CRIMES IN WEST VIRGINIA

2013



42nd EDITION

Earl Ray Tomblin Governor Colonel C. R. "Jay" Smithers Superintendent

Crime in West Virginia 2013

Table of Contents

Foreword	1
Introduction	2
Collection Design	
Implementation	
Participation	
Methodology	5
Population and Number of Officers by Agency	6
Crime Rate	20
Section I	138
Number of Incidents, Offenses, Persons Victimized and Known Offenders	139
Number of Incidents, Offenses, Persons Victimized and Known Offenders	
(Crime against Persons) (Table)	157
Number of Incidents, Offenses, Persons Victimized and Known Offenders	
(Crime against Property)(Table)	158
Number of Incidents, Offenses, Persons Victimized and Known Offenders	
(Crime against Society) (Table)	159
Incidents	
Number of Incidents by Time of Day (Chart)	160
Number of Incidents by Time of Day (Table)	161
Offenses by Exceptional Clearance	162
Exceptional Clearance Basis (Chart)	
Offenses by Exceptional Clearance (Table)	162
Offenses	164
Number and Percent of Offenses Completed and Attempted (Table)	
Percent Distribution of Location by Type of Crime (Table)	
Number of Offenses by Weapons, Selected Offenses (Table)	
Victims	167
Number of Victims by Type (Table)	167
Number of Violent Crime Victims by Age, Sex and Race (Table)	
Number of Persons Victimized by Offenses and Resident Status (Table)	
Property	
Value of Property Loss Due to Criminal Action, Property Type (Table)	174
Value of Property Recovered or Seized by Law Enforcement Agencies,	
Property Type (Table)	175
Offenders	176
Number of Known Offenders per Incident (Table)	176
Offender Race versus Victim Race, Violent Crime (Table)	
Number of Persons Arrested: Types of Weapons Possessed,	
Offenses (Table)	179
Group "B" Arrestee Count and Offenses (Table)	

Section II – Jurisdictional Reporting	
Age and Sex of Victims Known to Law Enforcement, Crimes Against	
Persons and Property (Table)	
Age and Sex of Offenders Known to Law Enforcement, Crimes Against	
Persons and Property (Table).	237
Offenses (Group "A") by Agency (Table)	
Arrests (Group "A" and "B") by Agency (Table)	537
Section III – Special Reports	664
Seized Drug Report Summary (Table).	665
Domestic Violence	
Domestic Violence	669
Offenses and Time of Day (Table)	670
Offenses and Incident Month (Table)	671
Offenses and Victim to Offender Relationships (Table)	
Victim/Offender Relationship and Weapon Used During	
Offense (Table).	674
Victim Offense/Age and Characteristics (Table)	676
Domestic Violence by Agency (Table)	
Sexual Assault	
Sexual Assault	
Adult versus Juvenile Offenders	
Offenders Reported and Arrested (Chart)	
Adult versus Juvenile Victims (Table)	
Offender Relationship – Adult vs. Juvenile (Table)	701
Victim's Relationship to Offender (Chart)	702
Location (Chart)	703
Weapons Used (Chart)	704
Hate/Bias Crimes	
Hate/Bias Crimes	
Agencies Reporting Hate Crimes by Bias Motivation (Table)	706
Location of Hate Crime Incidents by Bias Motivation (Table)	707
Number of Incidents by Bias Motivation and Type of	
Offense (Table)	709
Incidents, Offenses, Known Offenders and Victims by Bias	
Motivation (Table)	712
Appendix	
Offense Definitions	714

Foreword

Over a decade ago, the National Incident-Based Reporting System (NIBRS) was developed as the "new" Uniform Crime Reporting (UCR) Program. Since that time, the agencies whose data appear in this publication have made the transition to the "new" system, leading the way to more relevant, flexible and reliable criminal justice statistics for the state as well as the nation. In many instances, the transitions were difficult and placed a strain on already tight information management resources. The presentations in this document represent the results of that extraordinary effort.

NIBRS and its state equivalent, West Virginia Incident-Based Reporting (WV-IBR), were developed to provide more and better information about crime. The presentations in this document illustrate only the barest potential of the system. As participation grows throughout the law enforcement community, so will the utility of the data and the ability to do complex analysis on a wide array of criminal justice issues. That ability will bring with it an understanding of crime never before possible. For taking the first steps toward making NIBRS and WV-IBR a reality, the chiefs, sheriffs, superintendents and directors of the law enforcement agencies are to be commended. They are leaders not only with vision, but with the commitment to continue law enforcement's advancement in all areas of information technology. Field officers that had to adapt to new reporting forms and procedures are also to be commended, as they are the true source of the information contained in this annual report.

INTRODUCTION

The National Incident-Based Reporting System, or NIBRS, was developed in response to law enforcement's call for more and better crime statistics. The Uniform Crime Reporting (UCR) Program had served law enforcement well since 1930, but the advent of computers, coupled with the evolution in the nature of criminality in the Nation and State, resulted in a need for modernization. The FBI, with support and funding from the Bureau of Justice Statistics, undertook the redesign process, and in 1989 after years of study and testing, launched NIBRS or the new UCR. States soon began implementing the new system that collects incident-based data as opposed to summary counts and addresses a wide array of offenses and details about crime and its nature.

West Virginia responded to need to modernize crime reporting by converting from the summary based collection system to an incident-based reporting (IBR) system. The state program is known as West Virginia Incident-Based Reporting (WV-IBR). This effort was greatly aided by funding from the

US Bureau of Justice Statistics and the WV Division of Criminal Justice Services (WVDCJS). In September of 1998, West Virginia became the sixteenth state to receive NIBRS certification by the FBI. As of January 1, 1999, West Virginia fully committed to IBR by only accepting data in the WV-IBR format. Full conversion and adjustment to the new system is still ongoing.

Collection Design

NIBRS and WV-IBR collects information on each single incident and arrest within 22 crime categories composed of 46 offense types (known as Group A offenses). For each occurrence known to the police within these categories, incident, offense, victim property, offender and arrestee information is sent first to the state UCR program, where it is reviewed before being forwarded to the FBI and the WV Statistical Analysis Center (SAC).

Most of the general concepts for collecting, scoring and reporting UCR data are retained in NIBRS. Unlike the historical UCR system under which data were summarized monthly, NIBRS data are sent incident by incident, or disaggregated, lending great flexibility in terms of data compilation and analysis. The design of NIBRS allows extraction of information formerly collected through the summarized system to maintain the integrity of summary UCR's long-running statistical series on crime.

Implementation

NIBRS is designed to be a byproduct of a modern automated law enforcement law enforcement information system. It is incident-based, as are law enforcement records. Because NIBRS solicits considerably more detail about each criminal incident than did summary UCR, it is necessary, however that automated records systems be established or modified to extract the needed information from police records at the local level. These local agency systems must meet both NIBRS and the state-specific requirements (WV-IBR) that address state-level criminal justice issues.

Before a local agency begins submitting data to WV-IBR and the FBI, the agency must demonstrate its ability to meet NIBRS and WV-IBR reporting requirements. All agencies whose data appear in this document have successfully demonstrated that their record systems are capable of producing reliable crime information in the NIBRS and WV-IBR format.

PARTICIPATION

For various reasons, the following agencies were unable or unwilling to submit <u>any</u> data in 2013.

Sheriff Departments:

Calhoun County SO Clay County SO Gilmer County SO Lincoln County SO Pendleton County SO Tucker County SO Webster County SO

Police Departments:

Albright PD Anawalt PD Anmore PD Athens PD Barrackville PD Bayard PD Belle PD Bethany PD Bethlehem PD Bluefield College PD Bradshaw PD Bramwell PD Burnsville PD Cameron PD Capon Bridge PD Ceredo PD Chesapeake PD Clearview PD Clendenin PD Davy PD Delbarton PD East Bank PD Fairview PD Farmington PD Flatwoods PD Follansbee PD Gary PD Gassaway PD Gilbert PD Glenville State College PD Grant Town PD Grantsville PD Handley PD Hartford PD Henderson PD Hundred PD laegar PD Junior PD Kermit PD Keystone PD Kimball PD Logan PD Madison PD Mannington PD Marlinton PD Masontown PD Matewan PD McMechen PD Mitchell Heights PD Montgomery PD Mullins PD New Cumberland PD New Haven PD North Fork PD Paden City PD Parsons PD Pennsboro PD Petersburg PD Peterstown PD

Piedmont PD Pineville PD Poca PD Pratt PD Ranson PD Rhodell PD **Richwood PD** Ridgeley PD Rivesville PD Rowlesburg PD Salem PD Smithers PD St. Marvs PD Stonewood PD Sutton PD Sylvester PD Terra Alta PD Triadelphia PD Village of Windsor Heights PD War PD Wardensville PD Wayne PD Webster Springs PD West Hamlin PD West Liberty College PD West Logan PD West Milford PD Westover PD Whitesville PD

Agencies reporting <u>6</u> months of data or less are as follows:

Police Departments:

Ansted PD Belington PD Berkeley Springs PD Eleanor PD Gauley Bridge PD Kanawha County Parks PD Kingwood PD Lumberport PD Matoaka PD Monongah PD New Martinsville PD Nutterfort PD Rainelle PD Reedsville PD Romney PD West Liberty PD WVU Tech PD

METHODOLOGY

Tables and narrative comments addressing the volume and types of criminal incidents reported to WV-IBR and the FBI in **2013** are presented throughout this document.

Criminal incidents in NIBRS are classified as crimes against persons, crimes against property and crimes against society.¹ Incidents can involve more than one offense, victim or offender. For counting purposes, one offense is counted for each victim of *crimes against persons* (assault offenses, homicide offenses, kidnapping/abduction, and sex offenses, forcible and non-forcible). Regardless of the number of victims, one offense is counted for each distinct incident of *crimes against property* (bribery, burglary/breaking and entering, counterfeiting/forgery, destruction/damage/vandalism of property, embezzlement, extortion/blackmail, fraud offenses, larceny/theft offenses, motor vehicle theft, robbery, stolen property offenses) and *crimes against society* (drug/narcotic offenses, gambling offenses, pornography/obscene material, prostitution

offenses and weapon law violations). Violent crimes are murder, forcible sex offenses, assault offenses, kidnapping/abduction and robbery. Robbery is a violent crime against property as it involves force or threat of force but its objective is to obtain money or property.

While "counting" in summary UCR was for the most part straight forward, NIBRS introduces a myriad of data aggregation or "counting" possibilities. In this document, the principles outlined in "Methods for Understanding and Analyzing NIBRS Data²" were followed. The "unit of count" varies from table to table, or even by column within tables. Explanatory notes accompany each table to clarify the method of aggregation.

IBR data are collected for 22 crime categories composed of 46 specific offenses (known as Group "A" offenses). For each offense known to police within these categories, incident, victim, property, offender and arrest information is gathered.

¹ See Appendix 1 for offense definitions.

² Yoshio Akiyama and James Nolan, "Methods for Understanding and Analyzing NIBRS Data," *Journal of Quantitative Criminology*, June 1999

POPULATION AND NUMBER OF OFFICERS BY AGENCY

2013

<u>County</u> Barbour	Department Name	<u>Pc</u>	pulation	<u># Male Officers</u>	<u># Female Officers</u>
	Barbour Co SO Belington PD Philippi PD DNR - 1 - Barbour FIRE MARSHAL - Barbour Philippi SP		11,585 1,920 2,944	9 3 6 2 0 5	0 0 0 0 0 0
Borkolov		Totals:	16,449	25	0
Berkeley	Martinsburg SP BCI - Martinsburg Berkeley Co SO Martinsburg PD DNR - 2 - Berkeley FIRE MARSHAL - Berkeley tf Eastern Panhandle Drug & Vio		90,223 17,589	24 10 54 45 1 0 10	1 0 3 3 0 0 0 0
Boone		Totals:	107,812	144	7
	Boone Co SO Madison PD Whitesville PD DNR - 5 - Boone Danville PD Sylvester PD FIRE MARSHAL - Boone Madison SP Whitesville SP	Totals:	20,034 3,046 498 682 159 24,419	22 6 3 1 2 1 0 7 4 46	1 0 0 0 0 0 0 0 0 0
Braxton			,•		
	Sutton SP Braxton Co SO Gassaway PD Sutton PD Burnsville PD DNR - 3 - Braxton FIRE MARSHAL - Braxton	Totals:	12,053 899 982 501 14,435	7 8 1 1 1 2 0 20	0 0 0 0 0 0 0 0

<u>County</u> Brooke	Department Name	<u>Po</u>	pulation	<u># Male Officers</u>	<u># Female Officers</u>
	Brooke Co SO Follansbee PD		12,563	16 7	0
	Wellsburg PD		2,949 2,760	6	0 0
	DNR - 1 - Brooke		2,700	1	0
	Bethany PD		1,030	0	0
	FIRE MARSHAL - Brooke			0	0
	Village of Beech Bottom PD		514	0	0
	Wellsburg SP			4	0
		Totals:	19,816	34	0
Cabell					
	Huntington SP			11	1
	Cabell CO SO		45,098	42	0
	Barboursville PD		4,099	18	0
	Huntington PD		45,369	97	5
	Milton PD		2,525	5	0
	Marshall Univ Police DNR - 5 - Cabell			21 3	1 0
	FIRE MARSHAL - Cabell			0	0
	tf Huntington Drug & Vio Crime			2	0
		-	07.004		-
		Totals:	97,091	199	7
Calhoun					
	Calhoun Co SO		7,035	1	0
	Grantsville PD		555	2	0
	DNR - 6 - Calhoun			1	0
	FIRE MARSHAL - Calhoun			0	0
	Grantsville SP			4	0
		Totals:	7,590	8	0
Clay					
	Clay SP			7	0
	Clay Co SO		9,266	5	0
	DNR - 3 - Clay			1	0
	FIRE MARSHAL - Clay			0	0
		Totals:	9,266	13	0
Doddridge					
	Doddridge Co SO		7,342	5	1
	West Union PD		821	1	0
	DNR - 6 - Doddridge			1	0
	FIRE MARSHAL - Doddridge			0	0
	West Union SP			4	0
		Totals:	8,163	11	1

<u>County</u> Fayette	Department Name	<u>Po</u>	pulation	# Male Officers	# Female Officers
	Gauley Bridge SP			4	0
	Oak Hill SP			9	0
	Turnpike - Fayette			0	0
	Fayette Co SO		30,003	29	2
	Ansted PD		1,406	2	0
	Fayetteville PD		2,888	8	1
	Montgomery PD		662	5	0
	Mount Hope PD		1,398	5	0
	Oak Hill PD		7,709	13	1
	Smithers PD		805	3	0
	WVU Tech-Security			6	0
	DNR - 4 - Fayette			3	0
	Gauley Bridge PD		609	1	0
	FIRE MARSHAL - Fayette			0	0
		Totals:	45,480	88	4
Gilmer					
	Gilmer Co SO		7,180	5	0
	Glenville PD		1,553	3	0
	Glenville State College		,	3	0
	DNR - 6 - Gilmer			1	0
	FIRE MARSHAL - Gilmer			0	0
	Glenville SP			5	0
		Totals:	8,733	17	0
Grant					
	Petersburg SP			0	0
	Grant Co SO		9,069	8	0
	Petersburg PD		2,464	2	0
	DNR - 2 - Grant			2	0
	Bayard PD		284	0	0
	FIRE MARSHAL - Grant			0	0
	tf Potomac Highland Drug & Vio			3	0
		Totals:	11,817	15	0
Greenbrier					
	Greenbrier Co SO		25,187	27	2
	Lewisburg PD		3,981	12	0
	Rainelle PD		1,492	2	0
	Ronceverte PD		1,778	6	0
	White Sulphur Springs PD		2,467	5	0
	DNR - 4 - Greenbrier			3	0
	FIRE MARSHAL - Greenbrier			0	0
	tf Greenbrier Co Drug			2	1
	Rainelle SP			4	0
	Lewisburg SP			6	0
		Totals:	34,905	67	3

<u>County</u> Hampshire	Department Name	<u>Po</u>	pulation	<u># Male Officers</u>	<u># Female Officers</u>
	Romney SP			9	0
	Hampshire Co SO		21,447	16	1
	Romney PD DNR - 2 - Hampshire		1,806	3 5	0 0
	Capon Bridge PD		354	2	0
	FIRE MARSHAL - Hampshire		001	0	0
		Totals:	23,607	35	1
Hancock					
	Hancock Co SO		11,075	26	0
	Chester PD		2,543	5	1
	Weirton PD		15,468	35	1
	New Cumberland PD		1,082	2	0
	DNR - 1 - Hancock			0	0
	FIRE MARSHAL - Hancock			0	0
	tf Hancock-Brooke Drug			6	0
	New Cumberland SP			2	0
11		Totals:	30,168	76	2
Hardy					
	Moorefield SP			6	0
	Hardy Co SO		11,031	9	0
	Moorefield PD		2,492	7	1
	Wardensville PD		274	1	1
	DNR - 2 - Hardy			2	0
	FIRE MARSHAL - Hardy			0	0
		Totals:	13,797	25	2
Harrison					
	Harrison Co SO		34,839	45	0
	Bridgeport PD		8,425	28	0
	Clarksburg PD		16,389	42	2
	Salem PD		1,570	1	0
	Shinnston PD		2,192	7	0
	Stonewood PD		1,784	2	0
	Anmoore PD Nutter Fort PD		770	2 6	0 0
	Lumberport PD		1,580 880	2	0
	West Milford PD		623	2 0	0
	DNR - 1 - Harrison		020	2	0
	FIRE MARSHAL - Harrison			0	0
	tf Harrison Co Drug & Vio Crime			7	0
	Bridgeport SP			10	0
		Totals:	69,052	154	2

<u>County</u>	Department Name	<u>Po</u>	pulation	# Male Officers	# Female Officers
Jackson					
	Ripley SP			4	1
	Jackson Co SO		22,098	15	0
	Ravenswood PD		3,852	9	0
	Ripley PD		3,249	7	0
	DNR - 6 - Jackson			2	0
	FIRE MARSHAL - Jackson			0	0
	т	otals:	29,199	37	1
Jefferson					
	Jefferson Co SO		41,146	26	2
	Charles Town PD		5,421	15	0
	Shepherdstown PD		2,149	5	0
	Ranson PD		4,684	11	2
	Harpers Ferry PD		1,339	4	0
	DNR - 2 - Jefferson			2	0
	Shepherd University			8	1
	FIRE MARSHAL - Jefferson			0	0
	Kearneysville SP			15	0
	т	otals:	54,739	86	5

<u>County</u>	Department Name	<u>Pc</u>	pulation	# Male Officers	# Female Officers
Kanawha					
	Quincy SP WV State Police Hdqts So Charleston SP			10 645 18	0 20 1
	BCI - SO Charleston Turnpike - Kanawha ICAC Unit			3 27 16	1 0 3
	Kanawha Co SO Belle PD Charleston PD		92,838 1,243 50,919	96 4 151	8 0 7
	Dunbar PD Nitro PD St Albans PD		7,834 5,972 10,952	14 16 22	0 0 1
	South Charleston PD Chesapeake PD Marmet PD		13,308 1,537 1,489	39 3 5	1 0 0
	East Bank PD Glasgow PD Clendenin PD		956 894 1,213	0 3 4	0 0 0
	Cedar Grove PD Pratt PD		982 594	4 1	0 0
	Handley PD WV State University DNR - 5 - Kanawha		342	1 5 7	0 0 0
	FIRE MARSHAL - Kanawha Kanawha Co Parks Protective Services-Capitol tf Metro Drug Enforcement			41 3 12 17	1 0 0 1
		Totals:	191,073	1,167	44
Lewis					
	Lewis Co SO Weston PD DNR - 3 - Lewis FIRE MARSHAL - Lewis		12,276 4,076	14 5 3 0	0 1 0 0
	Weston SP			5	0
Lincoln		Totals:	16,352	27	1
	Hamlin SP Lincoln Co SO Hamlin PD DNR - 5 - Lincoln FIRE MARSHAL - Lincoln		20,457 1,136	12 7 5 2 0	0 0 0 0
		Totals:	21,593	26	0

<u>County</u>	Department Name	<u>Po</u>	pulation	<u># Male Officers</u>	# Female Officers
Logan					
	Logan Co SO		31,491	17	1
	Logan PD		1,727	8	0
	Man PD		737	2	0
	Chapmanville PD		1,264	5	0
	DNR - 5 - Logan			2	0
	West Logan PD		416	1	0
	Mitchell Heights PD		316	0	0
	FIRE MARSHAL - Logan			0	0
	tf US 119 Task Force			4	0
	Logan SP			15	1
		Totals:	35,951	54	2
Marion					
	Fairmont SP			6	1
	BCI - Fairmont			8	0
	Marion Co SO		30,508	35	0
	Fairmont PD		18,740	34	1
	Mannington PD		2,071	3	1
	Rivesville PD		943	2	0
	Monongah PD		1,052	1	0
	Fairview PD		412	1	0
	Farmington PD		379	1	0
	Grant Town PD		614	1	0
	DNR - 1 - Marion			5	0
	Barrackville PD		1,308	0	0
	Fairmont Campus Police			7	0
	FIRE MARSHAL - Marion			0	0
	TF3 RIVERS			2	0
	White Hall PD		660	3	0
		Totals:	56,687	109	3
Marshall					
	Marshall Co SO		17,423	27	1
	Benwood PD		1,389	6	0
	Cameron PD		925	3	0
	Glen Dale PD		1,494	6	0
	Mc Mechen PD		1,883	3	0
	Moundsville PD		9,130	17	1
	DNR - 1 - Marshall			2	0
	FIRE MARSHAL - Marshall			0	0
	Moundsville SP			7	0
		Totals:	32,244	71	2

<u>County</u> Mason	Department Name	<u>Po</u>	pulation	<u># Male Officers</u>	# Female Officers
	Point Pleasant SP Mason Co SO Point Pleasant PD New Haven PD Mason PD Henderson PD Hartford PD DNR - 5 - Mason FIRE MARSHAL - Mason		19,441 4,300 1,538 956 269 607	5 12 9 3 3 1 0 1 0	0 0 0 0 0 0 0 0 0 0 0
		Totals:	27,111	34	0
McDowell					
	McDowell Co SO Keystone PD War PD Welch PD Anawalt PD Gary PD North Fork PD Davy PD Kimball PD Iaeger PD DNR - 4 - McDowell FIRE MARSHAL - McDowell Bradshaw PD Welch SP	Totals:	14,943 268 808 2,303 217 928 406 402 186 289 321 321	14 0 2 7 1 2 1 1 1 1 1 1 1 9 41	0 0 0 0 0 0 0 0 0 0 0 0 0 0 0 0 0 0 0
Mercer					
	Turnpike - Mercer Princeton SP BCI - Bluefield Mercer Co SO Athens PD Bluefield PD Princeton PD Matoaka PD Bramwell PD Concord College Security Bluefield College DNR - 4 - Mercer FIRE MARSHAL - Mercer tf So Regional Drug & Vio Crime	Totals:	43,918 1,051 10,517 6,474 222 369 62,551	0 16 8 26 1 19 19 1 1 5 1 3 0 8 108	0 0 1 0 0 0 0 0 0 1 1 1 0 0 0 0 3

<u>County</u>	Department Name	Pc	pulation	# Male Officers	# Female Officers
Mineral					
	Mineral Co SO		21,005	12	0
	Keyser PD		5,307	8	1
	Piedmont PD		857	1	0
	Ridgeley PD		660	2	0
	Potomac State College Police			3	1
	DNR - 2 - Mineral			2	0
	FIRE MARSHAL - Mineral			0	0
	Keyser SP			8	1
		Totals:	27,829	36	3
Mingo					
	Gilbert SP			1	0
	Williamson SP			9	1
	Mingo Co SO		20,930	20	0
	Gilbert PD		432	4	0
	Williamson PD		3,069	8	0
	Kermit PD		389	1	0
	Delbarton PD		562	3	0
	Matewan PD		475	2	0
	DNR - 5 - Mingo			1	0
	FIRE MARSHAL - Mingo			0	0
		Totals:	25,857	49	1
Monongalia	1				
	Monongalia Co SO		62,112	35	2
	Morgantown PD		31,406	63	3
	Star City PD		1,904	4	1
	Westover PD		4,135	6	1
	WV University - Police			41	8
	DNR - 1 - Monongalia			2	0
	Granville PD		802	10	1
	FIRE MARSHAL - Monongalia			0	0
	tf Monongalia Valley Drug			0	0
	Morgantown SP			22	1
		Totals:	100,359	183	17
Monroe					
	Union SP			4	0
	Monroe Co SO		13,240	7	0
	Alderson PD		983	2	0
	Peterstown PD			0	0
	DNR - 4 - Monroe			1	0
	FIRE MARSHAL - Monroe			0	0
		Totals:	14,223	14	0

<u>County</u>	Department Name	<u>Po</u>	pulation	<u># Male Officers</u>	# Female Officers
Morgan					
	Morgan Co SO		16,330	11	0
	Berkeley Springs (BATH) PD		614	2	0
	Paw Paw PD		498	2	0
	DNR - 2 - Morgan			0	0
	FIRE MARSHAL - Morgan			0	0
	Berkeley Springs SP			5	0
		Totals:	17,442	20	0
Nicholas					
	Richwood SP			3	0
	Summersville SP			4	0
	Nicholas Co SO		20,598	26	0
	Richwood PD		2,036	3	0
	Summersville PD		3,569	17	0
	DNR - 3 - Nicholas			1	0
	FIRE MARSHAL - Nicholas			0	0
	tf Central WV Drug			2	0
		Totals:	26,203	56	0
Ohio					
	Ohio Co SO		10,701	32	1
	Wheeling PD		28,356	76	5
	Triadelphia PD		794	1	0
	Bethlehem PD		2,471	4	0
	West Liberty PD		1,538	0	0
	Valley Grove PD			0	0
	West Liberty College			5	0
	DNR - 1 - Ohio			1	0
	Clearview PD		554	0	0
	FIRE MARSHAL - Ohio			0	0
	tf Ohio Valley Drug & Vio Crime			5	0
	BCI - Wheeling			3	0
	Wheeling SP			6	0
		Totals:	44,414	133	6
Pendleton					
	Franklin SP			3	0
	Pendleton Co SO		7,517	3	0
	DNR - 2 - Pendleton			1	0
	FIRE MARSHAL - Pendleton			0	0
		Totals:	7,517	7	0

<u>County</u>	Department Name	<u>Po</u>	pulation	# Male Officers	# Female Officers
Pleasants					
	Pleasants Co SO		5,747	5	1
	St Marys PD		1,847	6	0
	DNR - 6 - Pleasants			1	0
	FIRE MARSHAL - Pleasants			0	0
	St Marys SP			4	1
		Totals:	7,594	16	2
Pocahonta	5				
	Marlinton SP			4	0
	Pocahontas Co SO		7,633	10	0
	Marlinton PD		1,049	0	0
	DNR - 3 - Pocahontas			2	0
	FIRE MARSHAL - Pocahontas			0	0
		Totals:	8,682	16	0
Preston					
	Preston Co SO		27,406	14	2
	Kingwood PD		2,960	2	0
	Terra Alta PD		1,494	1	0
	Rowlesburg PD		588	0	0
	Masontown PD		550	1	0
	Reedsville PD		600	1	0
	DNR - 1 - Preston			2	0
	FIRE MARSHAL - Preston			0	0
	Albright PD		300	0	0
	Kingwood SP			7	0
		Totals:	33,898	28	2
Putnam					
	Winfield SP			5	1
	Putnam Co SO		44,225	35	2
	Hurricane PD		6,382	16	0
	Winfield PD		2,339	4	0
	Eleanor PD		1,559	2	0
	Poca PD		992	0	0
	DNR - 5 - Putnam			6	0
	FIRE MARSHAL - Putnam			0	0
		Totals:	55,497	68	3

<u>County</u> Raleigh	Department Name	<u>Po</u>	pulation	<u># Male Officers</u>	<u># Female Officers</u>
	Raleigh Co SO		58,494	43	1
	Beckley PD		17,593	47	2
	Mabscott PD		1,398	2	0
	Sophia PD		1,336	3	0
	Rhodell PD		173	1	0
	DNR - 4 - Raleigh			3	0
	FIRE MARSHAL - Raleigh			0	0
	tf TRIDENT****-DISBANDED 4/2009			0	0
	Turnpike - Raleigh			0	0
	Beckley SP			14	0
	BCI - Beckley			3	1
		Totals:	78,994	116	4
Randolph					
	Elkins SP			15	0
	Randolph Co SO		22,176	13	0
	Elkins PD		7,183	10	0
	DNR - 3 - Randolph			2	0
	FIRE MARSHAL - Randolph			0	0
		Totals:	29,359	40	0
Ritchie					
	Ritchie Co SO		7,243	7	0
	Harrisville PD		1,819	1	0
	Pennsboro PD		1,110	0	0
	DNR - 6 - Ritchie			0	0
	FIRE MARSHAL - Ritchie			0	0
	Harrisville SP			4	0
		Totals:	10,172	12	0
Roane					
	Spencer SP			7	0
	Roane Co SO		12,364	6	0
	Spencer PD		2,238	4	0
	DNR - 6 - Roane			1	0
	FIRE MARSHAL - Roane			0	0
		Totals:	14,602	18	0
Summers					
	Summers Co SO		11,062	6	0
	Hinton PD		2,604	6	0
	DNR - 4 - Summers			3	0
	FIRE MARSHAL - Summers			0	0
	Hinton SP			4	0
		Totals:	13,666	19	0

Department Name	<u>Po</u>	pulation	<u># Male Officers</u>	# Female Officers
Grafton SP Taylor Co SO Grafton PD DNR - 1 - Taylor FIRE MARSHAL - Taylor		11,830 5,183	3 7 6 2 0	0 0 0 0 0
	Totals:	17,013	18	0
Tucker Co SO Parsons PD DNR - 1 - Tucker FIRE MARSHAL - Tucker Parsons SP		5,525 1,424	4 1 1 0 4	0 0 0 0 0
	Totals:	6,949	10	0
Tyler Co SO Paden City PD Sistersville PD DNR - 6 - Tyler FIRE MARSHAL - Tyler	Totals:	6,810 2,601 1,357 10,768	7 4 4 1 0 16	0 0 0 0 0
		·		
Upshur Co SO Buckhannon PD DNR - 3 - Upshur Co FIRE MARSHAL - Upshur Buckhannon SP BCI - Buckhannon		18,882 5,649	12 9 5 0 7 3	0 0 0 0 0 0
	Totals:	24,531	36	0
Wayne SP Wayne Co SO Ceredo PD Kenova PD Wayne PD Fort Gay PD DNR - 5 - Wayne FIRE MARSHAL - Wayne	Totals:	30,959 1,402 3,119 1,392 687 37,559	9 19 6 1 3 2 0 46	0 1 0 0 0 0 0 0 1
	Grafton SP Taylor Co SO Grafton PD DNR - 1 - Taylor FIRE MARSHAL - Taylor Tucker Co SO Parsons PD DNR - 1 - Tucker FIRE MARSHAL - Tucker Parsons SP Tyler Co SO Paden City PD Sistersville PD DNR - 6 - Tyler FIRE MARSHAL - Tyler Upshur Co SO Buckhannon PD DNR - 3 - Upshur Co FIRE MARSHAL - Upshur Buckhannon SP BCI - Buckhannon Wayne SP Wayne Co SO Ceredo PD Kenova PD Wayne PD Fort Gay PD DNR - 5 - Wayne	Grafton SP Taylor Co SO Grafton PD DNR - 1 - Taylor FIRE MARSHAL - Taylor Totals: Tucker Co SO Parsons PD DNR - 1 - Tucker FIRE MARSHAL - Tucker Parsons SP Totals: Tyler Co SO Paden City PD Sistersville PD DNR - 6 - Tyler FIRE MARSHAL - Tyler Upshur Co SO Buckhannon PD DNR - 3 - Upshur Co FIRE MARSHAL - Upshur Buckhannon SP BCI - Buckhannon Wayne SP Wayne Co SO Ceredo PD Kenova PD Wayne PD Fort Gay PD DNR - 5 - Wayne FIRE MARSHAL - Wayne	Grafton SP Taylor Co SO Grafton PD DNR - 1 - Taylor11,830 5,183DNR - 1 - Taylor FIRE MARSHAL - TaylorTotals:17,013Tucker Co SO Parsons PD DNR - 1 - Tucker FIRE MARSHAL - Tucker Parsons SP5,525 1,424Tyler Co SO Paden City PD Sistersville PD DNR - 6 - Tyler FIRE MARSHAL - Tyler6,840 2,601 2,601 1,357Upshur Co SO Parson SP6,810 2,601 2,601 1,357Upshur Co SO Buckhannon PD DNR - 3 - Upshur Co FIRE MARSHAL - Upshur Buckhannon SP BCI - Buckhannon18,882 5,649Wayne SP Wayne Co SO Ceredo PD Kenova PD DNR - 5 - Wayne FIRE MARSHAL - Wayne30,959 1,402 867	Grafton SP 3 Taylor Co SO 11,830 7 Grafton PD 5,183 6 DNR - 1 - Taylor 2 FIRE MARSHAL - Taylor 0 Totals: 17,013 Tucker Co SO 5,525 4 Parsons PD 1,424 1 DNR - 1 - Tucker 1 1 FIRE MARSHAL - Tucker 0 0 Parsons SP 4 0 Tyler Co SO 6,810 7 Paden City PD 2,601 4 Sistersville PD 1,357 4 DNR - 6 - Tyler 1 1 FIRE MARSHAL - Tyler 0 0 DNR - 3 - Upshur Co 5 6,649 9 DNR - 3 - Upshur Co 5 6 6 Buckhannon PD 5,649 9 0 DNR - 3 - Upshur Co 7 3 7 Buckhannon SP 7 7 8 BCI - Buckhannon 3 7 7 BCI - Buckhannon 3 7 7 BCI

<u>County</u> Webster	Department Name	<u>Pc</u>	opulation	# Male Officers	# Female Officers
	Webster Co SO		8,240	5	0
	Webster Springs PD		759	2	0
	Cowen PD			4	0
	DNR - 3 - Webster			2	0
	FIRE MARSHAL - Webster			0	0
	Upperglade SP			6	0
		Totals:	8,999	19	0
Wetzel					
	Hundred SP			2	0
	Paden City SP			3	0
	Wetzel Co SO		8,958	7	1
	Hundred PD		296	8	0
	New Martinsville PD		5,345	11	0
	DNR - 1 - Wetzel			1	0
	FIRE MARSHAL - Wetzel			0	0
		Totals:	14,599	32	1
Wirt					
	Wirt Co SO		5,877	3	0
	DNR - 6 - Wirt			1	0
	FIRE MARSHAL - Wirt			0	0
	Elizabeth SP			3	0
		Totals:	5,877	7	0
Wood					
	Parkersburg SP			8	1
	Wood Co SO		41,736	36	2
	Parkersburg PD		31,207	63	2
	Vienna PD		10,664	18	0
	Williamstown PD		2,912	6	0
	DNR - 6 - Wood			6	0
	FIRE MARSHAL - Wood			0	0
	tf Parkersburg Vio Crime Narc			5	0
Wyoming		Totals:	86,519	142	5
wyoning					
	Wyoming Co SO		19,575	21	0
	Mullens PD		1,521	3	0
	Pineville PD		650	3	0
	Oceana PD		1,355	5	0
	DNR - 4 - Wyoming			1	0
	FIRE MARSHAL - Wyoming Jesse SP			0 5	0 0
		Totals:	23,101	38	0
			•		
		Grand Totals:	1,843,394	3,932	136

Crime Rate

2013

Barbour

Barbour Co SO

Offense		Offense Count	Crime Rate (per	1,000 persons)
All Other Larceny		10	0.86	
Burglary/Breaking & Entering		12	1.04	
Destruction/Damage/Vandalism	of Property	7	0.60	
Drug/Narcotic Violations		3	0.26	
Impersonation		1	0.09	
Shoplifting		1	0.09	
Simple Assault		11	0.95	
Theft From Building		2	0.17	
Barbour Co SO	<u>In</u>	dex Offense Count 25	<u>Crime Rate</u> 2.16	Population 11,585
Belington PD				
Offense		Offense Count	Crime Rate (per	1,000 persons)
Aggravated Assault		1	0.52	<u> </u>
Belington PD	<u>In</u>	<u>dex Offense Count</u> 1	Crime Rate 0.52	Population 1,920
Philippi PD				
Offense		Offense Count	Crime Rate (per	1,000 persons)
Aggravated Assault		23	7.81	
All Other Larceny		6	2.04	
Burglary/Breaking & Entering		8	2.72	
Counterfeiting/Forgery		2	0.68	
Credit Card/Automatic Teller Fra	ud	1	0.34	
Destruction/Damage/Vandalism	of Property	6	2.04	
Drug/Narcotic Violations		6	2.04	
Embezzlement		1	0.34	
Forcible Rape		2	0.68	
Intimidation		1	0.34	
Shoplifting		9	3.06	
Stolen Property Offenses		2	0.68	
Weapon Law Violations		3	1.02	
Philippi PD	<u>In</u>	dex Offense Count 48	Crime Rate 16.30	Population 2,944

Philippi SP

Offense	Offense Count	Crime Rate (p	er 1,000 persons)
Aggravated Assault	1		N/A
All Other Larceny	8		N/A
Burglary/Breaking & Entering	22		N/A
Counterfeiting/Forgery	4		N/A
Credit Card/Automatic Teller Fraud	1		N/A
Destruction/Damage/Vandalism of Property	^t y 20		N/A
Drug Equipment Violations	2		N/A
Drug/Narcotic Violations	5		N/A
Embezzlement	1		N/A
False Pretenses/Swindle/Confidence Gam	e 2		N/A
Forcible Rape	3		N/A
Forcible Sodomy	1		N/A
Intimidation	5		N/A
Motor Vehicle Theft	3		N/A
Sexual Assault With An Object	5		N/A
Shoplifting	3		N/A
Simple Assault	25		N/A
Theft From Building	7		N/A
Theft From Motor Vehicle	4		N/A
Theft of Motor Vehicle Parts/Accessories	1		N/A
Philippi SP	Index Offense Count 52	Crime Rate	Population

Berkeley

Berkeley Co SO

Offense	Offense Count	Crime Rate (per 1,000 persons)
Aggravated Assault	52	0.58
All Other Larceny	459	5.09
Arson	4	0.04
Burglary/Breaking & Entering	319	3.54
Counterfeiting/Forgery	38	0.42
Credit Card/Automatic Teller Fraud	12	0.13
Destruction/Damage/Vandalism of Property	123	1.36
Drug/Narcotic Violations	131	1.45
Embezzlement	10	0.11
Extortion/Blackmail	1	0.01
False Pretenses/Swindle/Confidence Game	65	0.72
Forcible Fondling	13	0.14
Forcible Rape	16	0.18
Forcible Sodomy	1	0.01
Impersonation	1	0.01
Intimidation	6	0.07
Kidnaping/Abduction	3	0.03

	-		
Wire Fraud	1	0.01	
Weapon Law Violations	24	0.27	
Theft of Motor Vehicle Parts/Accessories	26	0.29	
Theft From Motor Vehicle	201	2.23	
Theft From Building	1	0.01	
Stolen Property Offenses	26	0.29	
Statutory Rape	2	0.02	
Simple Assault	376	4.17	
Shoplifting	230	2.55	
Robbery	22	0.24	
Pornography/Obscene Material	1	0.01	
Negligent Manslaughter	1	0.01	
Murder and Nonnegligent Manslaughter	1	0.01	
Motor Vehicle Theft	27	0.30	
	Murder and Nonnegligent Manslaughter Negligent Manslaughter Pornography/Obscene Material Robbery Shoplifting Simple Assault Statutory Rape Stolen Property Offenses Theft From Building Theft From Motor Vehicle Theft of Motor Vehicle Parts/Accessories	Murder and Nonnegligent Manslaughter1Negligent Manslaughter1Pornography/Obscene Material1Robbery22Shoplifting230Simple Assault376Statutory Rape2Stolen Property Offenses26Theft From Building1Theft From Motor Vehicle201Theft of Motor Vehicle Parts/Accessories26	Murder and Nonnegligent Manslaughter10.01Negligent Manslaughter10.01Pornography/Obscene Material10.01Robbery220.24Shoplifting2302.55Simple Assault3764.17Statutory Rape20.02Stolen Property Offenses260.29Theft From Building10.01Theft of Motor Vehicle2012.23Theft of Motor Vehicle Parts/Accessories260.29

	Index Offense Count	<u>Crime Rate</u>	Population 1
Berkeley Co SO	1,354	15.01	90,223
			·

DNR - 2 - Berkeley

Offense	Offense Count	Crime Rate (per 1,000 persons)
Drug/Narcotic Violations	1	N/A
Weapon Law Violations	3	N/A
DNR - 2 - Berkeley	<u>Index Offense Count</u> 0	Crime Rate Population

DNR - 2 - Berkeley

Martinsburg PD

Offense	Offense Count	Crime Rate (per 1,000 persons)
Aggravated Assault	44	2.50
All Other Larceny	283	16.09
Arson	4	0.23
Assisting or Promoting Prostitution	1	0.06
Burglary/Breaking & Entering	105	5.97
Counterfeiting/Forgery	33	1.88
Credit Card/Automatic Teller Fraud	15	0.85
Destruction/Damage/Vandalism of Property	110	6.25
Drug/Narcotic Violations	361	20.52
Embezzlement	19	1.08
False Pretenses/Swindle/Confidence Game	39	2.22
Forcible Fondling	3	0.17
Forcible Rape	5	0.28
Forcible Sodomy	1	0.06
Impersonation	1	0.06
Incest	1	0.06
Intimidation	17	0.97
Kidnaping/Abduction	1	0.06
Motor Vehicle Theft	31	1.76
Murder and Nonnegligent Manslaughter	1	0.06
Pornography/Obscene Material	1	0.06

Prostitution	12	0.68	
Robbery	29	1.65	
Shoplifting	399	22.68	
Simple Assault	241	13.70	
Stolen Property Offenses	43	2.44	
Theft From Motor Vehicle	90	5.12	
Theft of Motor Vehicle Parts/Accessories	10	0.57	
Weapon Law Violations	28	1.59	
Martinsburg PD	Index Offense Count 997	<u>Crime Rate</u> 56.68	Population 17,589

Martinsburg SP

Offense	Offense Count	Crime Rate (per 1,000 persons)
Aggravated Assault	32	N/A
All Other Larceny	165	N/A
Arson	2	N/A
Assisting or Promoting Prostitution	1	N/A
Burglary/Breaking & Entering	180	N/A
Counterfeiting/Forgery	16	N/A
Credit Card/Automatic Teller Fraud	21	N/A
Destruction/Damage/Vandalism of Property	180	N/A
Drug/Narcotic Violations	238	N/A
Embezzlement	6	N/A
False Pretenses/Swindle/Confidence Game	73	N/A
Forcible Fondling	4	N/A
Forcible Rape	7	N/A
Forcible Sodomy	3	N/A
Impersonation	13	N/A
Intimidation	112	N/A
Kidnaping/Abduction	1	N/A
Motor Vehicle Theft	57	N/A
Pornography/Obscene Material	3	N/A
Robbery	12	N/A
Sexual Assault With An Object	1	N/A
Shoplifting	141	N/A
Simple Assault	192	N/A
Statutory Rape	1	N/A
Stolen Property Offenses	23	N/A
Theft From Building	23	N/A
Theft From Motor Vehicle	102	N/A
Theft of Motor Vehicle Parts/Accessories	82	N/A
Weapon Law Violations	25	N/A
Wire Fraud	2	N/A
Martinsburg SP	dex Offense Count 801	Crime Rate Population

801

tf Eastern Panhandle Drug & Vio

Offense	Offense Count	Crime Rate (per	1,000 persons)
Betting/Wagering	14	N	/A
Counterfeiting/Forgery	2	Ν	/Α
Drug/Narcotic Violations	172	Ν	/Α
False Pretenses/Swindle/Confidence Game	2	Ν	/Α
Theft From Building	2	Ν	/A
tf Eastern Panhandle Drug & Vio	ndex Offense Count 2	Crime Rate	Population

Boone

Boone Co SO

Offense	Offense Count	Crime Rate (per 1,000 persons)
Aggravated Assault	13	0.65
All Other Larceny	63	3.14
Arson	1	0.05
Burglary/Breaking & Entering	30	1.50
Credit Card/Automatic Teller Fraud	1	0.05
Destruction/Damage/Vandalism of Property	25	1.25
Embezzlement	1	0.05
False Pretenses/Swindle/Confidence Game	3	0.15
Forcible Fondling	1	0.05
Intimidation	10	0.50
Motor Vehicle Theft	14	0.70
Sexual Assault With An Object	1	0.05
Shoplifting	2	0.10
Simple Assault	33	1.65

	Index Offense Count	Crime Rate	Population
Boone Co SO	122	6.09	20,034

Madison SP

Offense	Offense Count	Crime Rate (per 1,000 persons)
Aggravated Assault	15	N/A
All Other Larceny	88	N/A
Arson	1	N/A
Burglary/Breaking & Entering	43	N/A
Counterfeiting/Forgery	12	N/A
Destruction/Damage/Vandalism of Property	50	N/A
Drug Equipment Violations	10	N/A
Drug/Narcotic Violations	62	N/A
Embezzlement	2	N/A
False Pretenses/Swindle/Confidence Game	15	N/A
Forcible Fondling	3	N/A
Forcible Rape	2	N/A
Impersonation	4	N/A
Intimidation	20	N/A
Motor Vehicle Theft	21	N/A

Sexual Assault With An Object	4	Ν	/A
Shoplifting	23	Ν	/A
Simple Assault	79	Ν	/Α
Stolen Property Offenses	1	Ν	/Α
Theft From Coin Operated Machine or De	vice 1	Ν	/Α
Theft From Motor Vehicle	7	Ν	/Α
Theft of Motor Vehicle Parts/Accessories	31	Ν	/Α
Weapon Law Violations	4	Ν	/A
Madison SP	Index Offense Count 231	Crime Rate	Population

231

Whitesville SP

Offense	Offense Count	Crime Rate (per 1,000 persons)
Aggravated Assault	5	N/A
All Other Larceny	37	N/A
Burglary/Breaking & Entering	13	N/A
Counterfeiting/Forgery	2	N/A
Credit Card/Automatic Teller Fraud	1	N/A
Destruction/Damage/Vandalism of Property	27	N/A
Drug Equipment Violations	5	N/A
Drug/Narcotic Violations	28	N/A
False Pretenses/Swindle/Confidence Game	3	N/A
Intimidation	3	N/A
Motor Vehicle Theft	1	N/A
Robbery	1	N/A
Shoplifting	12	N/A
Simple Assault	13	N/A
Statutory Rape	1	N/A
Stolen Property Offenses	2	N/A
Theft From Motor Vehicle	2	N/A
Theft of Motor Vehicle Parts/Accessories	1	N/A
Weapon Law Violations	5	N/A
Whitesville SP	dex Offense Count 72	Crime Rate Population

Braxton

Braxton Co SO

Offense	Offense Count	Crime Rate (per 1,000 persons)
Aggravated Assault	13	1.08
All Other Larceny	36	2.99
Arson	1	0.08
Burglary/Breaking & Entering	32	2.65
Counterfeiting/Forgery	8	0.66
Destruction/Damage/Vandalism of Property	42	3.48
Drug/Narcotic Violations	16	1.33
False Pretenses/Swindle/Confidence Game	12	1.00

Forcible Fondling	3	0.25
Forcible Rape	1	0.08
Impersonation	4	0.33
Intimidation	16	1.33
Motor Vehicle Theft	3	0.25
Sexual Assault With An Object	1	0.08
Shoplifting	3	0.25
Simple Assault	25	2.07
Theft From Building	1	0.08
Theft From Motor Vehicle	5	0.41
Theft of Motor Vehicle Parts/Accessories	7	0.58

	Index Offense Count	Crime Rate	Population
Braxton Co SO	101	8.38	12,053

Sutton SP

Offense	Offense Count	Crime Rate (per 1,000 persons)
Aggravated Assault	11	N/A
All Other Larceny	11	N/A
Arson	1	N/A
Burglary/Breaking & Entering	27	N/A
Counterfeiting/Forgery	10	N/A
Destruction/Damage/Vandalism of Property	y 31	N/A
Drug Equipment Violations	8	N/A
Drug/Narcotic Violations	101	N/A
False Pretenses/Swindle/Confidence Game) 10	N/A
Forcible Fondling	8	N/A
Forcible Rape	2	N/A
Forcible Sodomy	1	N/A
Impersonation	1	N/A
Intimidation	10	N/A
Motor Vehicle Theft	5	N/A
Pocket-picking	2	N/A
Pornography/Obscene Material	3	N/A
Shoplifting	3	N/A
Simple Assault	36	N/A
Statutory Rape	4	N/A
Stolen Property Offenses	2	N/A
Theft From Building	21	N/A
Theft From Coin Operated Machine or Devi	ice 1	N/A
Theft From Motor Vehicle	4	N/A
Theft of Motor Vehicle Parts/Accessories	3	N/A
Weapon Law Violations	6	N/A
Sutton SP	ndex Offense Count 90	Crime Rate Population



Brooke Co SO

Offense	Offense Count	Crime Rate (per 1,000 persons)
Aggravated Assault	2	0.16
All Other Larceny	39	3.10
Burglary/Breaking & Entering	54	4.30
Counterfeiting/Forgery	1	0.08
Credit Card/Automatic Teller Fraud	1	0.08
Destruction/Damage/Vandalism of Property	38	3.02
Drug/Narcotic Violations	9	0.72
Embezzlement	1	0.08
Extortion/Blackmail	1	0.08
False Pretenses/Swindle/Confidence Game	6	0.48
Forcible Fondling	2	0.16
Forcible Rape	2	0.16
Impersonation	3	0.24
Intimidation	5	0.40
Kidnaping/Abduction	2	0.16
Motor Vehicle Theft	8	0.64
Murder and Nonnegligent Manslaughter	1	0.08
Purse-snatching	1	0.08
Robbery	2	0.16
Shoplifting	2	0.16
Simple Assault	74	5.89
Stolen Property Offenses	7	0.56
Theft From Building	10	0.80
Theft From Motor Vehicle	14	1.11
Theft of Motor Vehicle Parts/Accessories	1	0.08
Weapon Law Violations	6	0.48

	Index Offense Count	Crime Rate	Population
Brooke Co SO	136	10.83	12,563

Village of Beech Bottom PD

Offense	Offense Count	Crime Rate (per	r 1,000 persons)
Destruction/Damage/Vandalism of Property	/ 1	1.95	
False Pretenses/Swindle/Confidence Game	[;] 1	1.95	
Simple Assault	2	3.89	
Theft From Motor Vehicle	1	1.95	
Village of Beech Bottom PD	ndex Offense Count 1	<u>Crime Rate</u> 1.95	Population 514

Wellsburg PD

Offense	Offense Count	Crime Rate (per 1,000 persons)
All Other Larceny	11	3.99
Burglary/Breaking & Entering	11	3.99
Destruction/Damage/Vandalism of Property	16	5.80
Drug/Narcotic Violations	9	3.26
Embezzlement	1	0.36

False Pretenses/Swindle/Confidence Gan	ne 4	1.45	
Impersonation	2	0.72	
Intimidation	2	0.72	
Motor Vehicle Theft	2	0.72	
Shoplifting	6	2.17	
Simple Assault	34	12.32	
Theft From Building	2	0.72	
Theft From Motor Vehicle	1	0.36	
Theft of Motor Vehicle Parts/Accessories	1	0.36	
Weapon Law Violations	1	0.36	
Wellsburg PD	Index Offense Count 34	Crime Rate 12.32	Population 2,760

Wellsburg PD		1

Wellsburg SP

Offense	Offense Count	Crime Rate (per 1,000 persons)
Aggravated Assault	9	N/A
All Other Larceny	3	N/A
Burglary/Breaking & Entering	2	N/A
Counterfeiting/Forgery	2	N/A
Destruction/Damage/Vandalism of Property	5	N/A
Drug/Narcotic Violations	6	N/A
Embezzlement	2	N/A
False Pretenses/Swindle/Confidence Game	15	N/A
Forcible Rape	1	N/A
Impersonation	2	N/A
Intimidation	2	N/A
Sexual Assault With An Object	2	N/A
Shoplifting	1	N/A
Simple Assault	2	N/A
Stolen Property Offenses	1	N/A
Theft From Motor Vehicle	1	N/A
Theft of Motor Vehicle Parts/Accessories	3	N/A
Wellsburg SP	dex Offense Count 20	Crime Rate Population

Cabell

Barboursville PD

Offense	Offense Count	Crime Rate (per 1,000 persons)
Aggravated Assault	2	0.49
All Other Larceny	37	9.03
Burglary/Breaking & Entering	18	4.39
Counterfeiting/Forgery	7	1.71
Credit Card/Automatic Teller Fraud	7	1.71
Destruction/Damage/Vandalism of Property	25	6.10
Drug/Narcotic Violations	25	6.10
Embezzlement	13	3.17

False Pretenses/Swindle/Confidence Game	8	1.95	
Forcible Rape	1	0.24	
Intimidation	3	0.73	
Motor Vehicle Theft	3	0.73	
Shoplifting	230	56.11	
Simple Assault	55	13.42	
Theft From Building	19	4.64	
Theft From Coin Operated Machine or Device	1	0.24	
Theft From Motor Vehicle	14	3.42	
Theft of Motor Vehicle Parts/Accessories	3	0.73	
Weapon Law Violations	5	1.22	

	Index Offense Count	Crime Rate	Population
Barboursville PD	328	80.02	4,099

Cabell CO SO

Offense	Offense Count	Crime Rate (per 1	,000 persons)
Aggravated Assault	14	0.31	
All Other Larceny	208	4.61	
Arson	4	0.09	
Burglary/Breaking & Entering	212	4.70	
Counterfeiting/Forgery	4	0.09	
Credit Card/Automatic Teller Fraud	15	0.33	
Destruction/Damage/Vandalism of Property	211	4.68	
Drug/Narcotic Violations	56	1.24	
Embezzlement	10	0.22	
False Pretenses/Swindle/Confidence Game	38	0.84	
Forcible Fondling	6	0.13	
Forcible Rape	1	0.02	
Impersonation	11	0.24	
Intimidation	1	0.02	
Motor Vehicle Theft	38	0.84	
Pocket-picking	1	0.02	
Prostitution	1	0.02	
Purse-snatching	1	0.02	
Robbery	11	0.24	
Shoplifting	89	1.97	
Simple Assault	156	3.46	
Stolen Property Offenses	7	0.16	
Theft From Motor Vehicle	71	1.57	
Theft of Motor Vehicle Parts/Accessories	29	0.64	
Weapon Law Violations	13	0.29	
In	dex Offense Count	Crime Rate	Population
Cabell CO SO	675	14.97	45,098
DNR - 5 - Cabell			
Offense	Offense Count	Crime Rate (per 1	,000 persons)
Drug/Narcotic Violations	1	N/A	· · · · · ·

Weapon	Law	Violations
--------	-----	------------

2

0

Index Offense Count Crime Rate

N/A

Population

DNR - 5 - Cabell

Huntington PD

Offense	Offense Count	Crime Rate (per 1,000 persons
Aggravated Assault	35	0.77
All Other Larceny	827	18.23
Arson	10	0.22
Burglary/Breaking & Entering	569	12.54
Counterfeiting/Forgery	26	0.57
Credit Card/Automatic Teller Fraud	9	0.20
Destruction/Damage/Vandalism of Property	435	9.59
Drug/Narcotic Violations	89	1.96
Embezzlement	10	0.22
False Pretenses/Swindle/Confidence Game	83	1.83
Forcible Fondling	2	0.04
Forcible Rape	18	0.40
Impersonation	9	0.20
Kidnaping/Abduction	1	0.02
Motor Vehicle Theft	92	2.03
Murder and Nonnegligent Manslaughter	1	0.02
Prostitution	26	0.57
Robbery	50	1.10
Sexual Assault With An Object	13	0.29
Shoplifting	55	1.21
Simple Assault	364	8.02
Statutory Rape	1	0.02
Theft From Building	14	0.31
Theft From Motor Vehicle	436	9.61
Theft of Motor Vehicle Parts/Accessories	10	0.22
Weapon Law Violations	8	0.18
Ir	ndex Offense Count	Crime Rate Population

	Index Offense Count	Crime Rate	Population
Huntington PD	2,107	46.44	45,369

Huntington SP

Offense	Offense Count	Crime Rate (per 1,000 persons)
Aggravated Assault	26	N/A
All Other Larceny	244	N/A
Burglary/Breaking & Entering	54	N/A
Counterfeiting/Forgery	39	N/A
Destruction/Damage/Vandalism of Property	114	N/A
Drug Equipment Violations	4	N/A
Drug/Narcotic Violations	238	N/A
Embezzlement	14	N/A
False Pretenses/Swindle/Confidence Game	57	N/A
Forcible Fondling	4	N/A

Forcible Rape	2	N/A
Forcible Sodomy	2	N/A
Impersonation	12	N/A
Incest	1	N/A
Intimidation	21	N/A
Kidnaping/Abduction	1	N/A
Motor Vehicle Theft	17	N/A
Murder and Nonnegligent Manslaughter	2	N/A
Pornography/Obscene Material	2	N/A
Purse-snatching	1	N/A
Robbery	3	N/A
Sexual Assault With An Object	6	N/A
Shoplifting	352	N/A
Simple Assault	87	N/A
Stolen Property Offenses	12	N/A
Theft From Motor Vehicle	20	N/A
Theft of Motor Vehicle Parts/Accessories	1	N/A
Weapon Law Violations	12	N/A
Huntington SP	Index Offense Count 722	Crime Rate Population

Marshall Univ Police

Offense	Offense Count	Crime Rate (per 1,000 persons)
Aggravated Assault	12	N/A
All Other Larceny	18	N/A
Burglary/Breaking & Entering	1	N/A
Counterfeiting/Forgery	1	N/A
Destruction/Damage/Vandalism of Property	7	N/A
Drug/Narcotic Violations	19	N/A
False Pretenses/Swindle/Confidence Game	2	N/A
Forcible Fondling	1	N/A
Forcible Rape	1	N/A
Impersonation	1	N/A
Intimidation	4	N/A
Shoplifting	3	N/A
Simple Assault	3	N/A
Stolen Property Offenses	3	N/A
Weapon Law Violations	1	N/A
Marshall Univ Police	ndex Offense Count 35	Crime Rate Population

Milton PD

Offense	Offense Count	Crime Rate (per 1,000 persons)
Aggravated Assault	1	0.40
All Other Larceny	48	19.01
Arson	1	0.40
Burglary/Breaking & Entering	7	2.77

Counterfeiting/Forgery	2	0.79	
Credit Card/Automatic Teller Fraud	1	0.40	
Destruction/Damage/Vandalism of P	roperty 15	5.94	
Drug Equipment Violations	1	0.40	
Drug/Narcotic Violations	17	6.73	
Embezzlement	1	0.40	
Forcible Fondling	4	1.58	
Impersonation	1	0.40	
Intimidation	7	2.77	
Motor Vehicle Theft	5	1.98	
Robbery	1	0.40	
Sexual Assault With An Object	1	0.40	
Shoplifting	10	3.96	
Simple Assault	26	10.30	
Stolen Property Offenses	1	0.40	
Theft From Building	3	1.19	
Theft From Motor Vehicle	3	1.19	
Weapon Law Violations	2	0.79	
	Index Offense Count	Crime Deta	Demulation
Milton PD	Index Offense Count 78	Crime Rate 30.89	Population 2,525
		00.00	2,020

tf Huntington Drug & Vio Crime

Offense	Offense Count	Crime Rate (per	r 1,000 persons)
Burglary/Breaking & Entering	1	N	I/A
Drug/Narcotic Violations	56	Ν	I/A
Weapon Law Violations	4	N	I/A
tf Huntington Drug & Vio Crime	Index Offense Count 1	Crime Rate	Population

Calhoun

DNR - 6 - Calhoun

Drug Equipment Violations

Drug/Narcotic Violations

Offense	Offense Count	Crime Rate (per	^r 1,000 persons)
Weapon Law Violations	1		/A
DNR - 6 - Calhoun	Index Offense Count 0	Crime Rate	Population
Grantsville SP			
Offense	Offense Count	Crime Rate (per	1,000 persons)
Aggravated Assault	9	N	/A
All Other Larceny	19	Ν	/A
Arson	1	Ν	/A
Burglary/Breaking & Entering	13	Ν	/A
Counterfeiting/Forgery	4	Ν	/A
Destruction/Damage/Vandalism of Propert	у 26	Ν	/A

19

40

N/A

N/A

Embezzlement	4	N/A
False Pretenses/Swindle/Confidence Gan	ne 6	N/A
Forcible Fondling	2	N/A
Impersonation	1	N/A
Incest	1	N/A
Intimidation	8	N/A
Motor Vehicle Theft	6	N/A
Prostitution	1	N/A
Shoplifting	1	N/A
Simple Assault	26	N/A
Statutory Rape	1	N/A
Stolen Property Offenses	1	N/A
Theft From Building	2	N/A
Theft From Motor Vehicle	1	N/A
Theft of Motor Vehicle Parts/Accessories	3	N/A
Weapon Law Violations	5	N/A
Grantsville SP	Index Offense Count 54	Crime Rate Population

<u>Clay</u>

Clay	SP
Offonse	د

Offense	Offense Count	Crime Rate (per 1,000 persons
Aggravated Assault	14	N/A
All Other Larceny	24	N/A
Arson	2	N/A
Burglary/Breaking & Entering	26	N/A
Counterfeiting/Forgery	1	N/A
Credit Card/Automatic Teller Fraud	3	N/A
Destruction/Damage/Vandalism of Property	14	N/A
Drug Equipment Violations	4	N/A
Drug/Narcotic Violations	53	N/A
False Pretenses/Swindle/Confidence Game	3	N/A
Forcible Rape	2	N/A
Forcible Sodomy	1	N/A
Intimidation	4	N/A
Kidnaping/Abduction	1	N/A
Motor Vehicle Theft	7	N/A
Murder and Nonnegligent Manslaughter	1	N/A
Negligent Manslaughter	1	N/A
Pornography/Obscene Material	1	N/A
Robbery	1	N/A
Shoplifting	3	N/A
Simple Assault	26	N/A
Statutory Rape	1	N/A
Stolen Property Offenses	5	N/A
Theft From Coin Operated Machine or Device	1	N/A

Theft From Motor Vehicle	3	N	/A
Theft of Motor Vehicle Parts/Accessories	1	N	/A
Weapon Law Violations	4	N	/A
Clay SP	Index Offense Count 83	Crime Rate	Population

Doddridge

Doddridge Co SO

Offense	Offense Count	Crime Rate (per 1,000 persons)
Aggravated Assault	7	0.95
All Other Larceny	10	1.36
Burglary/Breaking & Entering	8	1.09
Counterfeiting/Forgery	6	0.82
Destruction/Damage/Vandalism of Property	4	0.54
Drug/Narcotic Violations	10	1.36
Forcible Fondling	1	0.14
Impersonation	1	0.14
Incest	2	0.27
Intimidation	9	1.23
Motor Vehicle Theft	1	0.14
Simple Assault	23	3.13
Theft From Building	2	0.27
Theft From Motor Vehicle	1	0.14
Theft of Motor Vehicle Parts/Accessories	2	0.27
Weapon Law Violations	4	0.54

	Index Offense Count	Crime Rate	Population
Doddridge Co SO	31	4.22	7,342

West Union SP

Offense	Offense Count	Crime Rate (per 1,000 persons)
Aggravated Assault	2	N/A
All Other Larceny	12	N/A
Burglary/Breaking & Entering	5	N/A
Counterfeiting/Forgery	1	N/A
Destruction/Damage/Vandalism of Property	19	N/A
Drug/Narcotic Violations	28	N/A
False Pretenses/Swindle/Confidence Game	2	N/A
Forcible Fondling	1	N/A
Forcible Sodomy	1	N/A
Impersonation	2	N/A
Intimidation	5	N/A
Motor Vehicle Theft	6	N/A
Murder and Nonnegligent Manslaughter	1	N/A
Pornography/Obscene Material	1	N/A
Sexual Assault With An Object	4	N/A
Simple Assault	22	N/A

Stolen Property Offenses	1	N	/A
Theft From Building	11	N	/A
Theft From Motor Vehicle	5	N	/A
West Union SP	Index Offense Count 42	Crime Rate	Population

Fayette

Ansted PD

Offense	Offense Count	Crime Rate (per	1,000 persons)
All Other Larceny	1	0.71	
Destruction/Damage/Vandalism of Property	У 1	0.71	
Forcible Fondling	1	0.71	
Ansted PD	<u>ndex Offense Count</u> 1	<u>Crime Rate</u> 0.71	Population 1,406
DNR - 4 - Fayette			
Offense	Offense Count	Crime Rate (per	1,000 persons)
Drug/Narcotic Violations	1	N	/A
Weapon Law Violations	1	N	/A
DNR - 4 - Fayette	ndex Offense Count 0	Crime Rate	Population

Fayette Co SO

Offense	Offense Count	Crime Rate (per 1,000 persons)
Aggravated Assault	46	1.53
All Other Larceny	78	2.60
Arson	9	0.30
Burglary/Breaking & Entering	164	5.47
Counterfeiting/Forgery	22	0.73
Credit Card/Automatic Teller Fraud	20	0.67
Destruction/Damage/Vandalism of Property	142	4.73
Drug Equipment Violations	4	0.13
Drug/Narcotic Violations	14	0.47
Embezzlement	6	0.20
False Pretenses/Swindle/Confidence Game	23	0.77
Forcible Fondling	6	0.20
Forcible Rape	1	0.03
Impersonation	1	0.03
Intimidation	44	1.47
Kidnaping/Abduction	4	0.13
Motor Vehicle Theft	23	0.77
Murder and Nonnegligent Manslaughter	1	0.03
Pornography/Obscene Material	1	0.03
Purse-snatching	1	0.03
Robbery	8	0.27
Sexual Assault With An Object	13	0.43

Shoplifting	6	0.20	
Simple Assault	225	7.50	
Stolen Property Offenses	9	0.30	
Theft From Building	82	2.73	
Theft From Motor Vehicle	44	1.47	
Theft of Motor Vehicle Parts/Accessories	18	0.60	
Weapon Law Violations	18	0.60	
Fayette Co SO	Index Offense Count 472	Crime Rate 15.73	Population 30,003

Fayetteville PD

Offense	Offense Count	Crime Rate (per 1,000 persons)
Aggravated Assault	1	0.35
All Other Larceny	15	5.19
Burglary/Breaking & Entering	10	3.46
Counterfeiting/Forgery	2	0.69
Destruction/Damage/Vandalism of Property	13	4.50
Drug/Narcotic Violations	7	2.42
Embezzlement	2	0.69
False Pretenses/Swindle/Confidence Game	3	1.04
Intimidation	1	0.35
Motor Vehicle Theft	1	0.35
Shoplifting	64	22.16
Simple Assault	8	2.77
Theft From Building	1	0.35
Theft From Motor Vehicle	7	2.42
Theft of Motor Vehicle Parts/Accessories	3	1.04

	Index Offense Count	Crime Rate	Population
Fayetteville PD	102	35.32	2,888

Gauley Bridge PD

Offense	Offense Count	Crime Rate (per 1,000 persons)
Aggravated Assault	1	1.64
All Other Larceny	2	3.28
Burglary/Breaking & Entering	1	1.64
Destruction/Damage/Vandalism of Property	3	4.93
Simple Assault	1	1.64

	Index Offense Count	Crime Rate	Population
Gauley Bridge PD	4	6.57	609

Gauley Bridge SP

Offense	Offense Count	Crime Rate (per 1,000 persons)
Aggravated Assault	8	N/A
All Other Larceny	19	N/A
Arson	1	N/A
Bribery	1	N/A
Burglary/Breaking & Entering	11	N/A

	Index Offense Count	Crime Rate Populatio
Theft of Motor Vehicle Parts/Accessories	3	N/A
Theft From Motor Vehicle	7	N/A
Theft From Building	2	N/A
Stolen Property Offenses	3	N/A
Simple Assault	17	N/A
Shoplifting	1	N/A
Robbery	1	N/A
Motor Vehicle Theft	4	N/A
Intimidation	5	N/A
False Pretenses/Swindle/Confidence Gam	ne 8	N/A
Embezzlement	1	N/A
Drug/Narcotic Violations	9	N/A
Destruction/Damage/Vandalism of Proper	^{-ty} 21	N/A
Credit Card/Automatic Teller Fraud	2	N/A
Counterfeiting/Forgery	3	N/A

	Index Offense Count	Crime Rate	Population
Gauley Bridge SP	56		

Mount Hope PD

Offense	Offense Count	Crime Rate (per 1,000 persons)
All Other Larceny	6	4.29
Burglary/Breaking & Entering	6	4.29
Destruction/Damage/Vandalism of Property	5	3.58
Drug/Narcotic Violations	10	7.15
Impersonation	2	1.43
Intimidation	1	0.72
Motor Vehicle Theft	3	2.15
Shoplifting	2	1.43
Simple Assault	8	5.72
Theft From Building	1	0.72
Theft From Motor Vehicle	2	1.43
	day Offenses Count	Origon Data Demulation

	Index Offense Count	Crime Rate	Population
Mount Hope PD	20	14.31	1,398

Oak Hill PD

Offense	Offense Count	Crime Rate (per 1,000 persons)
Aggravated Assault	16	2.08
All Other Larceny	115	14.92
Arson	4	0.52
Burglary/Breaking & Entering	58	7.52
Counterfeiting/Forgery	9	1.17
Credit Card/Automatic Teller Fraud	2	0.26
Destruction/Damage/Vandalism of Property	93	12.06
Drug Equipment Violations	11	1.43
Drug/Narcotic Violations	4	0.52
Embezzlement	2	0.26
False Pretenses/Swindle/Confidence Game	10	1.30

	Index Offense Count	Crimo Poto	Popula
Weapon Law Violations	7	0.91	
Theft of Motor Vehicle Parts/Accessories	12	1.56	
Theft From Motor Vehicle	24	3.11	
Theft From Coin Operated Machine or De	vice 1	0.13	
Theft From Building	1	0.13	
Stolen Property Offenses	7	0.91	
Simple Assault	64	8.30	
Shoplifting	35	4.54	
Robbery	6	0.78	
Murder and Nonnegligent Manslaughter	2	0.26	
Motor Vehicle Theft	12	1.56	
Intimidation	2	0.26	
Impersonation	2	0.26	
Forcible Rape	2	0.26	
Forcible Fondling	3	0.39	

	Index Offense Count	Crime Rate	Population
Oak Hill PD	284	36.84	7,709

Oak Hill SP

Offense	Offense Count	Crime Rate (per 1,000 persons)
Aggravated Assault	13	N/A
All Other Larceny	54	N/A
Arson	2	N/A
Burglary/Breaking & Entering	48	N/A
Counterfeiting/Forgery	13	N/A
Destruction/Damage/Vandalism of Property	/ 34	N/A
Drug Equipment Violations	3	N/A
Drug/Narcotic Violations	117	N/A
False Pretenses/Swindle/Confidence Game	⁹ 12	N/A
Forcible Fondling	2	N/A
Forcible Rape	2	N/A
Forcible Sodomy	3	N/A
Impersonation	9	N/A
Intimidation	29	N/A
Motor Vehicle Theft	12	N/A
Murder and Nonnegligent Manslaughter	1	N/A
Pornography/Obscene Material	1	N/A
Robbery	1	N/A
Simple Assault	23	N/A
Statutory Rape	1	N/A
Stolen Property Offenses	4	N/A
Theft From Building	8	N/A
Theft From Motor Vehicle	22	N/A
Theft of Motor Vehicle Parts/Accessories	4	N/A
Weapon Law Violations	9	N/A
Oak Hill SP	ndex Offense Count 165	Crime Rate Population

Turnpike - Fayette

Offense	Offense Count	Crime Rate (per	^r 1,000 persons)
All Other Larceny	1	N	/A
Counterfeiting/Forgery	2	N/A	
Drug/Narcotic Violations	29	Ν	/A
Weapon Law Violations	1	N	/A
Turnpike - Fayette	Index Offense Count 1	Crime Rate	Population

WVU Tech-Security

Offense	Offense Count	Crime Rate (per 1,000 persons)
All Other Larceny	2	N/A
Burglary/Breaking & Entering	1	N/A
Credit Card/Automatic Teller Fraud	1	N/A
Destruction/Damage/Vandalism of Property	3	N/A
Drug/Narcotic Violations	1	N/A
Intimidation	1	N/A
Stolen Property Offenses	1	N/A
WVU Tech-Security	ndex Offense Count 3	Crime Rate Population

<u>Gilmer</u>

Glenville PD

Offense	Offense Count	Crime Rate (per	1,000 persons)
Aggravated Assault	1	0.64	
Drug/Narcotic Violations	9	5.80	
Intimidation	3	1.93	
Motor Vehicle Theft	1	0.64	
Shoplifting	3	1.93	
Simple Assault	8	5.15	
Theft From Building	2	1.29	
Glenville PD	<u>Index Offense Count</u> 7	<u>Crime Rate</u> 4.51	Population 1,553

Glenville SP

Offense	Offense Count	Crime Rate (per 1,000 persons)
Aggravated Assault	6	N/A
All Other Larceny	33	N/A
Burglary/Breaking & Entering	14	N/A
Counterfeiting/Forgery	2	N/A
Destruction/Damage/Vandalism of Property	18	N/A
Drug Equipment Violations	8	N/A
Drug/Narcotic Violations	33	N/A
False Pretenses/Swindle/Confidence Game	5	N/A
Forcible Fondling	2	N/A

Impersonation	1	N	/A
Incest	3	N	/Α
Intimidation	26	N	/A
Kidnaping/Abduction	1	N	/A
Motor Vehicle Theft	6	N	/A
Pornography/Obscene Material	2	N	/A
Shoplifting	1	N	/A
Simple Assault	11	N	/A
Theft From Motor Vehicle	1	N/A	
Weapon Law Violations	5	N	/A
Glenville SP	Index Offense Count 61	Crime Rate	Population

Grant

DNR - 2	2 - Grant
---------	-----------

Offense	Offense Count	Crime Rate (per	r 1,000 persons)
Weapon Law Violations	1	N	I/A
DNR - 2 - Grant	Index Offense Count 0	Crime Rate	Population

Grant Co SO

Offense	Offense Count	Crime Rate (per	1,000 persons)
Aggravated Assault	3	0.33	
All Other Larceny	3	0.33	
Burglary/Breaking & Entering	7	0.77	
Destruction/Damage/Vandalism of Property	ty g	0.99	
Drug/Narcotic Violations	28	3.09	
False Pretenses/Swindle/Confidence Gam	e 2	0.22	
Impersonation	2	0.22	
Incest	1	0.11	
Intimidation	2	0.22	
Pornography/Obscene Material	2	0.22	
Purse-snatching	1	0.11	
Shoplifting	1	0.11	
Simple Assault	20	2.21	
Theft From Building	3	0.33	
Theft From Motor Vehicle	2	0.22	
Weapon Law Violations	2	0.22	
Grant Co SO	Index Offense Count 20	Crime Rate 2.21	Population 9,069
Petersburg SP			
Offense	Offense Count	Crime Rate (per	1,000 persons)
Aggravated Assault			

Offense	Offense Count	Crime Rate (per 1,000 persons
Aggravated Assault	6	N/A
All Other Larceny	17	N/A
Burglary/Breaking & Entering	19	N/A

Counterfeiting/Forgery	1	N	/A
Destruction/Damage/Vandalism of Proper	ty 29	N	/A
Drug/Narcotic Violations	12	N	/Α
False Pretenses/Swindle/Confidence Gan	ne <u>11</u>	N	/A
Forcible Fondling	6	N	/A
Forcible Rape	2	N	/A
Forcible Sodomy	1	N	/A
Impersonation	1	N	/A
Incest	1	N	/Α
Intimidation	9	N	/Α
Motor Vehicle Theft	6	N	/Α
Sexual Assault With An Object	2	N	/Α
Shoplifting	1	N	/Α
Simple Assault	28	N	/Α
Stolen Property Offenses	2	N	/Α
Theft From Motor Vehicle	5	N	/Α
Theft of Motor Vehicle Parts/Accessories	5	N	/Α
Weapon Law Violations	2	N	/Α
Petersburg SP	Index Offense Count 61	Crime Rate	Population
-	••		

tf Potomac Highland Drug & Vio

Offense	Offense Count	Crime Rate (per	r 1,000 persons)
Drug/Narcotic Violations	63	N	//A
tf Potomac Highland Drug & Vio	Index Offense Count 0	Crime Rate	Population

Greenbrier

DNR - 4 - Greenbrier

Offense	Offense Count	Crime Rate (per	r 1,000 persons)
Drug/Narcotic Violations	1	N	I/A
Weapon Law Violations	1	Ν	I/A
DNR - 4 - Greenbrier	Index Offense Count 0	Crime Rate	Population

Greenbrier Co SO

Offense	Offense Count	Crime Rate (per 1,000 persons)
Aggravated Assault	4	0.16
All Other Larceny	66	2.62
Arson	1	0.04
Burglary/Breaking & Entering	25	0.99
Counterfeiting/Forgery	2	0.08
Destruction/Damage/Vandalism of Property	32	1.27
Drug/Narcotic Violations	43	1.71
False Pretenses/Swindle/Confidence Game	1	0.04
Impersonation	1	0.04

Intimidation	6	0.24	
Motor Vehicle Theft	8	0.32	
Robbery	2	0.08	
Shoplifting	7	0.28	
Simple Assault	71	2.82	
Theft From Building	1	0.04	
Theft From Motor Vehicle	1	0.04	
Weapon Law Violations	2	0.08	
Greenbrier Co SO	Index Offense Count 114	Crime Rate 4.53	Population 25,187

Lewisburg PD

Offense	Offense Count	Crime Rate (per	1,000 persons)
Aggravated Assault	10	2.51	
All Other Larceny	3	0.75	
Burglary/Breaking & Entering	4	1.00	
Counterfeiting/Forgery	8	2.01	
Destruction/Damage/Vandalism of Property	20	5.02	
Drug Equipment Violations	7	1.76	
Drug/Narcotic Violations	38	9.55	
Embezzlement	3	0.75	
Extortion/Blackmail	1	0.25	
False Pretenses/Swindle/Confidence Game	19	4.77	
Forcible Fondling	1	0.25	
Forcible Rape	1	0.25	
Intimidation	6	1.51	
Motor Vehicle Theft	3	0.75	
Purse-snatching	2	0.50	
Shoplifting	70	17.58	
Simple Assault	19	4.77	
Theft From Building	27	6.78	
Theft From Motor Vehicle	11	2.76	
In	dex Offense Count	Crime Rate	Population

	Index Offense Count	Crime Rate	Population
Lewisburg PD	131	32.91	3,981

Lewisburg SP

Offense	Offense Count	Crime Rate (per 1,000 persons)
Aggravated Assault	8	N/A
All Other Larceny	59	N/A
Arson	1	N/A
Burglary/Breaking & Entering	21	N/A
Counterfeiting/Forgery	16	N/A
Credit Card/Automatic Teller Fraud	5	N/A
Destruction/Damage/Vandalism of Property	41	N/A
Drug Equipment Violations	1	N/A
Drug/Narcotic Violations	34	N/A
Embezzlement	2	N/A

False Pretenses/Swindle/Confidence Gar	ne 25	N	/A
Forcible Fondling	1	N	/A
Forcible Rape	1	N	/A
Forcible Sodomy	1	N	/A
Impersonation	8	N	/A
Incest	1	N	/Α
Intimidation	16	N	/A
Motor Vehicle Theft	3	N	/A
Sexual Assault With An Object	1	N	/A
Shoplifting	11	N	/A
Simple Assault	21	N	/A
Stolen Property Offenses	1	N	/A
Theft From Motor Vehicle	4	N	/A
Theft of Motor Vehicle Parts/Accessories	5	N	/A
Weapon Law Violations	2	N	/A
Wire Fraud	1	N	/A
Lewisburg SP	Index Offense Count 112	Crime Rate	Population

Rainelle PD

Offense	Offense Count	Crime Rate (per	r 1,000 persons)
Counterfeiting/Forgery	1	0.67	
Intimidation	1	0.67	
Simple Assault	2	1.34	
Rainelle PD	Index Offense Count 0	<u>Crime Rate</u> 0.00	Population 1,492

Rainelle SP

Offense	Offense Count	Crime Rate (per 1,000 persons)
All Other Larceny	47	N/A
Arson	1	N/A
Burglary/Breaking & Entering	19	N/A
Counterfeiting/Forgery	10	N/A
Credit Card/Automatic Teller Fraud	1	N/A
Destruction/Damage/Vandalism of Property	15	N/A
Drug Equipment Violations	7	N/A
Drug/Narcotic Violations	16	N/A
False Pretenses/Swindle/Confidence Game	11	N/A
Forcible Fondling	4	N/A
Forcible Rape	1	N/A
Impersonation	3	N/A
Intimidation	3	N/A
Motor Vehicle Theft	4	N/A
Pornography/Obscene Material	2	N/A
Shoplifting	2	N/A
Simple Assault	19	N/A
Stolen Property Offenses	2	N/A

Theft From Motor Vehicle	3	N	/Α
Theft of Motor Vehicle Parts/Accessories	5 1	N	/Α
Weapon Law Violations	4	N	/Α
Rainelle SP	Index Offense Count 77	Crime Rate	Population

Ronceverte PD

Offense	Offense Count	Crime Rate (per 1,000 persons)
Aggravated Assault	5	2.81
All Other Larceny	16	9.00
Burglary/Breaking & Entering	8	4.50
Destruction/Damage/Vandalism of Property	12	6.75
Drug/Narcotic Violations	7	3.94
False Pretenses/Swindle/Confidence Game	8	4.50
Forcible Fondling	1	0.56
Intimidation	2	1.12
Kidnaping/Abduction	1	0.56
Murder and Nonnegligent Manslaughter	1	0.56
Simple Assault	11	6.19
Statutory Rape	1	0.56
Theft From Building	18	10.12
Theft From Motor Vehicle	1	0.56
Theft of Motor Vehicle Parts/Accessories	1	0.56

	Index Offense Count	Crime Rate	Population
Ronceverte PD	50	28.12	1,778

tf Greenbrier Co Drug

Offense	Offense Count	Crime Rate (per	1,000 persons)
Drug/Narcotic Violations	64	N	/Α
tf Greenbrier Co Drug	Index Offense Count 0	<u>Crime Rate</u>	Population
White Sulphur Springs PD			
Offense	Offense Count	Crime Rate (per	1,000 persons)
Aggravated Assault	2	0.81	
Drug/Narcotic Violations	4	1.62	
Simple Assault	6	2.43	
Weapon Law Violations	1	0.41	
White Sulphur Springs PD	Index Offense Count 2	Crime Rate 0.81	Population 2,467

Hampshire

DNR - 2 - Hampshire

Offense	Offense Count	Crime Rate (per 1,000 persons)
Drug/Narcotic Violations	2	N/A
Weapon Law Violations	1	N/A

	Index Offense Count	Crime Rate	Population
DNR - 2 - Hampshire	0		

Hampshire Co SO

Hampshire Co SO			
Offense	Offense Count	Crime Rate (per 1,	000 persons)
Aggravated Assault	61	2.84	
All Other Larceny	28	1.31	
Arson	1	0.05	
Burglary/Breaking & Entering	44	2.05	
Counterfeiting/Forgery	8	0.37	
Destruction/Damage/Vandalism of Proper	ty 45	2.10	
Drug/Narcotic Violations	7	0.33	
Embezzlement	1	0.05	
False Pretenses/Swindle/Confidence Gam	le 3	0.14	
Forcible Fondling	1	0.05	
Forcible Rape	1	0.05	
Impersonation	1	0.05	
Intimidation	20	0.93	
Motor Vehicle Theft	2	0.09	
Sexual Assault With An Object	1	0.05	
Shoplifting	2	0.09	
Simple Assault	16	0.75	
Statutory Rape	1	0.05	
Stolen Property Offenses	1	0.05	
Theft From Building	18	0.84	
Theft From Motor Vehicle	1	0.05	
Theft of Motor Vehicle Parts/Accessories	2	0.09	
Weapon Law Violations	3	0.14	
Hampshire Co SO	Index Offense Count 159	Crime Rate 7.41	Population 21,447
Romney PD			
Offense	Offense Count	Crime Rate (per 1,	000 persons)
Aggravated Assault	1	0.55	· <u> </u>
Romney PD	Index Offense Count 1	Crime Rate 0.55	Population 1,806
Romney SP			
Offense	Offense Count	Crime Rate (per 1,	000 persons)
Aggravated Assault	9	N/A	
All Other Larceny	-		

Ollelise	Onense count	Crime Rate (per 1,000 persons)
Aggravated Assault	9	N/A
All Other Larceny	42	N/A
Arson	1	N/A
Burglary/Breaking & Entering	32	N/A
Counterfeiting/Forgery	17	N/A
Destruction/Damage/Vandalism of Property	53	N/A
Drug Equipment Violations	1	N/A
Drug/Narcotic Violations	26	N/A

Embezzlement	2	N/A
False Pretenses/Swindle/Confidence Gan	ne 11	N/A
Forcible Fondling	1	N/A
Forcible Rape	5	N/A
Forcible Sodomy	2	N/A
Impersonation	2	N/A
Intimidation	35	N/A
Kidnaping/Abduction	1	N/A
Motor Vehicle Theft	4	N/A
Murder and Nonnegligent Manslaughter	1	N/A
Pornography/Obscene Material	1	N/A
Shoplifting	8	N/A
Simple Assault	59	N/A
Statutory Rape	1	N/A
Stolen Property Offenses	5	N/A
Theft From Motor Vehicle	4	N/A
Theft of Motor Vehicle Parts/Accessories	17	N/A
Weapon Law Violations	6	N/A
Romney SP	Index Offense Count 122	Crime Rate Population

Hancock

Chester PD

Offense	Offense Count	Crime Rate (per	1,000 persons)
Aggravated Assault	1	0.39	
All Other Larceny	11	4.33	
Burglary/Breaking & Entering	3	1.18	
Counterfeiting/Forgery	1	0.39	
Credit Card/Automatic Teller Fraud	1	0.39	
Destruction/Damage/Vandalism of Proper	ty 2	0.79	
False Pretenses/Swindle/Confidence Gam	e 1	0.39	
Robbery	1	0.39	
Simple Assault	11	4.33	
Statutory Rape	1	0.39	
Stolen Property Offenses	3	1.18	
Theft From Building	1	0.39	
Theft From Motor Vehicle	3	1.18	
Chester PD	Index Offense Count 20	Crime Rate 7.86	Population 2,543
Hancock Co SO			
Offense	Offense Count	Crime Rate (per	1,000 persons)
Aggravated Assault	4	0.36	- /
All Other Larceny	31	2.80	
Arson	2	0.18	
Burglary/Breaking & Entering	43	3.88	

Counterfeiting/Forgery	12	1.08	
Credit Card/Automatic Teller Fraud	3	0.27	
Destruction/Damage/Vandalism of Proper	ty 6	0.54	
Drug/Narcotic Violations	11	0.99	
False Pretenses/Swindle/Confidence Gam	ne 7	0.63	
Forcible Fondling	2	0.18	
Forcible Rape	3	0.27	
Intimidation	1	0.09	
Motor Vehicle Theft	7	0.63	
Pornography/Obscene Material	1	0.09	
Robbery	2	0.18	
Shoplifting	3	0.27	
Simple Assault	57	5.15	
Statutory Rape	3	0.27	
Stolen Property Offenses	6	0.54	
Theft From Building	5	0.45	
Theft From Motor Vehicle	6	0.54	
Weapon Law Violations	3	0.27	
Hancock Co SO	Index Offense Count 104	<u>Crime Rate</u> 9.39	Population 11,075

New Cumberland SP

Offense	Offense Count	Crime Rate (per 1,000 persons)
Aggravated Assault	1	N/A
All Other Larceny	6	N/A
Arson	1	N/A
Burglary/Breaking & Entering	4	N/A
Counterfeiting/Forgery	2	N/A
Destruction/Damage/Vandalism of Property	/ 5	N/A
Drug/Narcotic Violations	2	N/A
Embezzlement	2	N/A
False Pretenses/Swindle/Confidence Game	, 7	N/A
Forcible Fondling	1	N/A
Forcible Rape	1	N/A
Impersonation	1	N/A
Intimidation	9	N/A
Simple Assault	4	N/A
Stolen Property Offenses	1	N/A
Theft From Building	1	N/A
Theft of Motor Vehicle Parts/Accessories	11	N/A
Wire Fraud	1	N/A
New Cumberland SP	ndex Offense Count 24	Crime Rate Population
tf Hancock-Brooke Drug		
Offense	Offense Count	Crime Rate (per 1,000 persons)
Drug/Nerostia Violationa		,

Offense	Offense Count	Crime Rate (per 1,000 persons
Drug/Narcotic Violations	35	N/A

False Pretenses/Swindle/Confidence Gan	ne 1	Ν	/A
Pornography/Obscene Material	1	Ν	/A
Weapon Law Violations	1	Ν	/A
tf Hancock-Brooke Drug	Index Offense Count 0	Crime Rate	Population

tf Hancock-Brooke Drug

Weirton PD		
Offense	Offense Count	Crime Rate (per 1,000 persons)
Aggravated Assault	5	0.32
All Other Larceny	97	6.27
Arson	1	0.06
Burglary/Breaking & Entering	46	2.97
Counterfeiting/Forgery	7	0.45
Credit Card/Automatic Teller Fraud	16	1.03
Destruction/Damage/Vandalism of Property	65	4.20
Drug Equipment Violations	1	0.06
Drug/Narcotic Violations	15	0.97
Embezzlement	2	0.13
False Pretenses/Swindle/Confidence Game	12	0.78
Forcible Fondling	2	0.13
Forcible Rape	1	0.06
Intimidation	1	0.06
Motor Vehicle Theft	5	0.32
Murder and Nonnegligent Manslaughter	1	0.06
Robbery	5	0.32
Shoplifting	131	8.47
Simple Assault	147	9.50
Statutory Rape	2	0.13
Stolen Property Offenses	15	0.97
Theft From Building	1	0.06
Theft From Motor Vehicle	16	1.03
Theft of Motor Vehicle Parts/Accessories	1	0.06
Weapon Law Violations	6	0.39
Weirton PD	dex Offense Count 309	Crime RatePopulation19.9815,468

Hardy

DNR - 2 - Hardy

Offense	Offense Count	Crime Rate (per 1,000 persons)
Drug/Narcotic Violations	2	N/A
Weapon Law Violations	1	N/A
DNR - 2 - Hardy	<u>Index Offense Coun</u> 0	t Crime Rate Population
Hardy Co SO		
Offense	Offense Count	Crime Rate (per 1,000 persons)

Aggravated Assault	10	0.91	
All Other Larceny	6	0.54	
Burglary/Breaking & Entering	3	0.27	
Counterfeiting/Forgery	2	0.18	
Destruction/Damage/Vandalism of Proper	ty 7	0.63	
Drug/Narcotic Violations	1	0.09	
False Pretenses/Swindle/Confidence Gan	ne 1	0.09	
Forcible Fondling	1	0.09	
Forcible Rape	1	0.09	
Intimidation	1	0.09	
Motor Vehicle Theft	2	0.18	
Shoplifting	1	0.09	
Simple Assault	3	0.27	
Stolen Property Offenses	2	0.18	
Theft From Motor Vehicle	2	0.18	
Weapon Law Violations	1	0.09	
Hardy Co SO	Index Offense Count 25	Crime Rate 2.27	Population 11,031

Moorefield PD

Offense	Offense Count	Crime Rate (per 1,000 persons)
Aggravated Assault	11	4.41	-
All Other Larceny	6	2.41	
Arson	2	0.80	
Burglary/Breaking & Entering	4	1.61	
Counterfeiting/Forgery	4	1.61	
Credit Card/Automatic Teller Fraud	1	0.40	
Destruction/Damage/Vandalism of Property	′ 1	0.40	
Drug/Narcotic Violations	6	2.41	
False Pretenses/Swindle/Confidence Game	1	0.40	
Intimidation	2	0.80	
Motor Vehicle Theft	2	0.80	
Shoplifting	26	10.43	
Theft From Building	1	0.40	
Weapon Law Violations	1	0.40	
Moorefield PD	ndex Offense Count 50	Crime RatePopulation20.062,492	

Moorefield SP

Offense	Offense Count	Crime Rate (per 1,000 persons)
Aggravated Assault	7	N/A
All Other Larceny	11	N/A
Burglary/Breaking & Entering	22	N/A
Counterfeiting/Forgery	2	N/A
Destruction/Damage/Vandalism of Property	21	N/A
Drug/Narcotic Violations	17	N/A
False Pretenses/Swindle/Confidence Game	14	N/A

Forcible Fondling	2	N/A	
Forcible Rape	3	N/A	
Impersonation	2	N/A	
Intimidation	8	N/A	
Motor Vehicle Theft	3	N/A	
Pornography/Obscene Material	1	N/A	
Sexual Assault With An Object	2	N/A	
Shoplifting	1	N/A	
Simple Assault	52	N/A	
Stolen Property Offenses	5	N/A	
Theft From Building	1	N/A	
Theft From Motor Vehicle	3	N/A	
Theft of Motor Vehicle Parts/Accessories	4	N/A	
Weapon Law Violations	6	N/A	
Moorefield SP	Index Offense Count 55	Crime Rate	Population

<u>Harrison</u>

Offense	Offense Count	Crime Rate (per 1,000 persons)
Aggravated Assault	11	1.31
All Other Larceny	81	9.61
Assisting or Promoting Prostitution	1	0.12
Burglary/Breaking & Entering	28	3.32
Counterfeiting/Forgery	20	2.37
Credit Card/Automatic Teller Fraud	22	2.61
Destruction/Damage/Vandalism of Property	40	4.75
Drug Equipment Violations	1	0.12
Drug/Narcotic Violations	61	7.24
Embezzlement	9	1.07
False Pretenses/Swindle/Confidence Game	15	1.78
Forcible Fondling	1	0.12
Forcible Rape	1	0.12
Impersonation	2	0.24
Intimidation	11	1.31
Kidnaping/Abduction	1	0.12
Motor Vehicle Theft	6	0.71
Pornography/Obscene Material	7	0.83
Prostitution	1	0.12
Purse-snatching	6	0.71
Shoplifting	98	11.63
Simple Assault	63	7.48
Stolen Property Offenses	1	0.12
Theft From Building	9	1.07
Theft From Motor Vehicle	25	2.97
Theft of Motor Vehicle Parts/Accessories	7	0.83

Weapon Law Violations	10	1.19	
Bridgeport PD	Index Offense Count	<u>Crime Rate</u>	Population
	272	32.28	8,425

Bridgeport SP

Offense	Offense Count	Crime Rate (per 1,000 persons)
Aggravated Assault	7	N/A
All Other Larceny	85	N/A
Arson	1	N/A
Burglary/Breaking & Entering	50	N/A
Counterfeiting/Forgery	19	N/A
Destruction/Damage/Vandalism of Property	82	N/A
Drug/Narcotic Violations	53	N/A
Embezzlement	2	N/A
Extortion/Blackmail	1	N/A
False Pretenses/Swindle/Confidence Game	7	N/A
Forcible Fondling	1	N/A
Forcible Rape	2	N/A
Impersonation	3	N/A
Incest	1	N/A
Intimidation	7	N/A
Kidnaping/Abduction	2	N/A
Motor Vehicle Theft	20	N/A
Prostitution	1	N/A
Sexual Assault With An Object	2	N/A
Shoplifting	9	N/A
Simple Assault	42	N/A
Statutory Rape	1	N/A
Stolen Property Offenses	8	N/A
Theft From Motor Vehicle	1	N/A
Theft of Motor Vehicle Parts/Accessories	29	N/A
Weapon Law Violations	6	N/A
Bridgeport SP	<u>dex Offense Count</u> 203	Crime Rate Population

Clarksburg PD

Offense	Offense Count	Crime Rate (per 1,000 persons)
Aggravated Assault	39	2.38
All Other Larceny	268	16.35
Arson	2	0.12
Burglary/Breaking & Entering	82	5.00
Counterfeiting/Forgery	19	1.16
Credit Card/Automatic Teller Fraud	25	1.53
Destruction/Damage/Vandalism of Property	190	11.59
Drug/Narcotic Violations	66	4.03
Embezzlement	5	0.31
False Pretenses/Swindle/Confidence Game	35	2.14

Forcible Fondling	10	0.61	
Forcible Rape	8	0.49	
Forcible Sodomy	1	0.06	
Impersonation	6	0.37	
Intimidation	17	1.04	
Kidnaping/Abduction	1	0.06	
Motor Vehicle Theft	17	1.04	
Murder and Nonnegligent Manslaughter	1	0.06	
Pornography/Obscene Material	1	0.06	
Robbery	10	0.61	
Sexual Assault With An Object	4	0.24	
Shoplifting	256	15.62	
Simple Assault	219	13.36	
Stolen Property Offenses	3	0.18	
Theft From Motor Vehicle	35	2.14	
Weapon Law Violations	10	0.61	
Clarksburg PD	Index Offense Count 716	Crime Rate 43.69	Population 16,389
-		10100	10,000

Harrison Co SO

Offense	Offense Count	Crime Rate (per 1,000 persons)
Aggravated Assault	49	1.41
All Other Larceny	161	4.62
Arson	5	0.14
Burglary/Breaking & Entering	98	2.81
Counterfeiting/Forgery	16	0.46
Credit Card/Automatic Teller Fraud	5	0.14
Destruction/Damage/Vandalism of Property	94	2.70
Drug Equipment Violations	1	0.03
Drug/Narcotic Violations	73	2.10
Embezzlement	6	0.17
False Pretenses/Swindle/Confidence Game	20	0.57
Forcible Fondling	6	0.17
Forcible Sodomy	1	0.03
Incest	2	0.06
Intimidation	5	0.14
Kidnaping/Abduction	1	0.03
Motor Vehicle Theft	24	0.69
Murder and Nonnegligent Manslaughter	1	0.03
Pornography/Obscene Material	2	0.06
Robbery	8	0.23
Sexual Assault With An Object	5	0.14
Shoplifting	35	1.00
Simple Assault	98	2.81
Stolen Property Offenses	4	0.11
Theft From Building	3	0.09
Theft From Coin Operated Machine or Device	e 4	0.11

Theft From Motor Vehicle	7	0.20	
Theft of Motor Vehicle Parts/Accessories	3	0.09	
Weapon Law Violations	4	0.11	
Harrison Co SO	Index Offense Count 393	Crime Rate 11.28	Population 34,839
Lumberport PD			
Offense	Offense Count	Crime Rate (per	1,000 persons)
Drug/Narcotic Violations	6	6.82	
Simple Assault	2	2.27	
Weapon Law Violations	1	1.14	
Lumberport PD	Index Offense Count 0	<u>Crime Rate</u> 0.00	Population 880
Nutter Fort PD			
Offense	Offense Count	Crime Rate (per	1.000 persons)
All Other Larceny	2	1.27	·····
Drug Equipment Violations	-	0.63	
Shoplifting	2	1.27	
Nutter Fort PD	Index Offense Count 4	Crime Rate 2.53	Population 1,580
Shinnston PD			
Offense	Offense Count	Crime Rate (per	1,000 persons)
Aggravated Assault	2	0.91	
All Other Larceny	31	14.14	
Burglary/Breaking & Entering	5	2.28	
Counterfeiting/Forgery	2	0.91	
Destruction/Damage/Vandalism of Proper	rty 15	6.84	
Drug Equipment Violations	2	0.91	
Drug/Narcotic Violations	7	3.19	
False Pretenses/Swindle/Confidence Gan	ne 2	0.91	
Impersonation	1	0.46	
Simple Assault	14	6.39	
Shinnston PD	Index Offense Count 38	Crime Rate 17.34	Population 2,192
Jackson			
DNR - 6 - Jackson			
Offense	Offense Count	Crime Rate (per	1,000 persons)
Drug/Narcotic Violations	1	N//	A
DNR - 6 - Jackson	Index Offense Count 0	<u>Crime Rate</u>	Population
Jackson Co SO			
Offense	Offense Count	Crime Rate (per	1,000 persons)
			- *

Aggravated Assault	64	2.90	
All Other Larceny	44	1.99	
Arson	1	0.05	
Burglary/Breaking & Entering	27	1.22	
Counterfeiting/Forgery	7	0.32	
Credit Card/Automatic Teller Fraud	•		
	2	0.09	
Destruction/Damage/Vandalism of Property	13	0.59	
Drug/Narcotic Violations	15	0.68	
Embezzlement	1	0.05	
False Pretenses/Swindle/Confidence Game	3	0.14	
Forcible Fondling	4	0.18	
Forcible Rape	2	0.09	
Intimidation	4	0.18	
Motor Vehicle Theft	2	0.09	
Negligent Manslaughter	1	0.05	
Simple Assault	15	0.68	
Stolen Property Offenses	3	0.14	
Theft From Building	1	0.05	
Weapon Law Violations	-		
	4	0.18	

	Index Offense Count	Crime Rate	Population
Jackson Co SO	140	6.34	22,098

Ravenswood PD

Offense	Offense Count	Crime Rate (per 1,000 persons)
Burglary/Breaking & Entering	9	2.34
Counterfeiting/Forgery	3	0.78
Destruction/Damage/Vandalism of Property	27	7.01
Drug/Narcotic Violations	33	8.57
False Pretenses/Swindle/Confidence Game	10	2.60
Impersonation	4	1.04
Intimidation	7	1.82
Pornography/Obscene Material	1	0.26
Shoplifting	17	4.41
Simple Assault	18	4.67
Theft From Building	18	4.67
Theft From Motor Vehicle	1	0.26

	Index Offense Count	Crime Rate	Population
Ravenswood PD	45	11.68	3,852

Ripley PD

Offense	Offense Count	Crime Rate (per 1,000 persons)	
Aggravated Assault	5	1.54	
All Other Larceny	5	1.54	
Arson	1	0.31	
Forcible Fondling	2	0.62	
Intimidation	5	1.54	
Shoplifting	3	0.92	

Simple Assault	17	5.23	
Theft From Building	2	0.62	
Ripley PD	Index Offense Count 15	Crime Rate 4.62	Population 3,249

Ripley SP

Offense	Offense Count	Crime Rate (per 1,000 persons)
Aggravated Assault	2	N/A
All Other Larceny	27	N/A
Burglary/Breaking & Entering	46	N/A
Counterfeiting/Forgery	2	N/A
Credit Card/Automatic Teller Fraud	1	N/A
Destruction/Damage/Vandalism of Property	47	N/A
Drug Equipment Violations	2	N/A
Drug/Narcotic Violations	37	N/A
False Pretenses/Swindle/Confidence Game	8	N/A
Forcible Fondling	2	N/A
Forcible Sodomy	1	N/A
Impersonation	4	N/A
Intimidation	37	N/A
Kidnaping/Abduction	1	N/A
Motor Vehicle Theft	9	N/A
Murder and Nonnegligent Manslaughter	1	N/A
Pornography/Obscene Material	2	N/A
Purse-snatching	1	N/A
Sexual Assault With An Object	1	N/A
Shoplifting	2	N/A
Simple Assault	30	N/A
Stolen Property Offenses	2	N/A
Theft From Motor Vehicle	8	N/A
Theft of Motor Vehicle Parts/Accessories	18	N/A
Weapon Law Violations	3	N/A
Wire Fraud	2	N/A
Ripley SP	ndex Offense Count 114	Crime Rate Population

<u>Jefferson</u>

Charles Town PD

Offense	Offense Count	Crime Rate (per 1,000 persons)
Aggravated Assault	8	1.48
All Other Larceny	23	4.24
Arson	1	0.18
Burglary/Breaking & Entering	21	3.87
Counterfeiting/Forgery	8	1.48
Destruction/Damage/Vandalism of Property	28	5.17
Drug/Narcotic Violations	15	2.77

False Pretenses/Swindle/Confidence Game	4	0.74
Forcible Rape	1	0.18
Motor Vehicle Theft	1	0.18
Pocket-picking	1	0.18
Purse-snatching	2	0.37
Robbery	2	0.37
Shoplifting	2	0.37
Simple Assault	21	3.87
Statutory Rape	1	0.18
Stolen Property Offenses	1	0.18
Theft From Building	9	1.66
Theft From Motor Vehicle	18	3.32
Theft of Motor Vehicle Parts/Accessories	2	0.37

	Count Crime Rate	<u>Population</u>
Charles Town PD 90	16.60	5,421

DNR - 2 - Jefferson

Offense	Offense Count	Crime Rate (per 1,000 persons)
Drug/Narcotic Violations	1	N/A
DNR - 2 - Jefferson	Index Offense Count 0	Crime Rate Population

Harpers Ferry PD

Offense	Offense Count	Crime Rate (per 1	,000 persons)
Aggravated Assault	1	0.75	
Burglary/Breaking & Entering	1	0.75	
Destruction/Damage/Vandalism of Property	6	4.48	
Drug/Narcotic Violations	5	3.73	
False Pretenses/Swindle/Confidence Game	1	0.75	
Intimidation	2	1.49	
Simple Assault	4	2.99	
Theft From Building	1	0.75	
Harpers Ferry PD	ndex Offense Count 3	Crime Rate 2.24	Population 1,339

i iai	pers	 - I I J	/ I	

Jefferson Co SO

Offense	Offense Count	Crime Rate (per 1,000 persons)
Aggravated Assault	19	0.46
All Other Larceny	176	4.28
Burglary/Breaking & Entering	56	1.36
Counterfeiting/Forgery	16	0.39
Destruction/Damage/Vandalism of Property	97	2.36
Drug/Narcotic Violations	31	0.75
Embezzlement	2	0.05
False Pretenses/Swindle/Confidence Game	27	0.66
Forcible Fondling	5	0.12
Forcible Rape	2	0.05

	Index Offense Count	Crimo Poto	Population
Weapon Law Violations	5	0.12	
Theft of Motor Vehicle Parts/Accessories	2	0.05	
Theft From Motor Vehicle	34	0.83	
Theft From Building	50	1.22	
Stolen Property Offenses	1	0.02	
Simple Assault	79	1.92	
Shoplifting	57	1.39	
Sexual Assault With An Object	5	0.12	
Robbery	7	0.17	
Pornography/Obscene Material	3	0.07	
Motor Vehicle Theft	7	0.17	
Intimidation	11	0.27	
Impersonation	9	0.22	

	Index Offense Count	Crime Rate	Population
Jefferson Co SO	410	9.96	41,146

Kearneysville SP

Offense	Offense Count	Crime Rate (per 1,000 persons)
Aggravated Assault	26	N/A
All Other Larceny	28	N/A
Arson	1	N/A
Burglary/Breaking & Entering	62	N/A
Counterfeiting/Forgery	5	N/A
Credit Card/Automatic Teller Fraud	10	N/A
Destruction/Damage/Vandalism of Property	/ 80	N/A
Drug/Narcotic Violations	111	N/A
Embezzlement	1	N/A
False Pretenses/Swindle/Confidence Game	30	N/A
Forcible Fondling	3	N/A
Impersonation	3	N/A
Intimidation	40	N/A
Kidnaping/Abduction	1	N/A
Motor Vehicle Theft	21	N/A
Pornography/Obscene Material	1	N/A
Robbery	2	N/A
Sexual Assault With An Object	2	N/A
Shoplifting	55	N/A
Simple Assault	80	N/A
Stolen Property Offenses	10	N/A
Theft From Building	45	N/A
Theft From Motor Vehicle	25	N/A
Theft of Motor Vehicle Parts/Accessories	21	N/A
Weapon Law Violations	8	N/A
Kearneysville SP	ndex Offense Count 285	Crime Rate Population

Shepherd University

Offense	Offense Count	Crime Rate (per 1,000 persons)
Aggravated Assault	1	N/A
All Other Larceny	11	N/A
Burglary/Breaking & Entering	3	N/A
Destruction/Damage/Vandalism of Property	19	N/A
Drug/Narcotic Violations	9	N/A
Forcible Fondling	2	N/A
Forcible Rape	2	N/A
Intimidation	1	N/A
Robbery	1	N/A
Sexual Assault With An Object	1	N/A
Simple Assault	5	N/A
Theft From Building	1	N/A
Theft From Motor Vehicle	1	N/A
Theft of Motor Vehicle Parts/Accessories	1	N/A
In	day Offansa Count	Crime Rate Population

Shepherd UniversityIndex Offense CountCrime RatePopulation21

Shepherdstown PD

Offense	Offense Count	Crime Rate (per 1	,000 persons)
Aggravated Assault	2	0.93	
All Other Larceny	12	5.58	
Burglary/Breaking & Entering	3	1.40	
Counterfeiting/Forgery	1	0.47	
Destruction/Damage/Vandalism of Property	/ 13	6.05	
Drug/Narcotic Violations	1	0.47	
Motor Vehicle Theft	1	0.47	
Simple Assault	1	0.47	
Theft From Motor Vehicle	1	0.47	
Shepherdstown PD	ndex Offense Count 19	Crime Rate 8.84	Population 2,149

KANAWHA

BCI - SO Charleston

Offense	Offense Count	Crime Rate (per 1,000 persons)
Betting/Wagering	1	N/A
Drug/Narcotic Violations	8	N/A
False Pretenses/Swindle/Confidence Game) 1	N/A
Sexual Assault With An Object	1	N/A
Theft From Building	3	N/A
BCI - SO Charleston	ndex Offense Count 3	Crime Rate Population
Cedar Grove PD		
Offense	Offense Count	Crime Rate (per 1,000 persons)
Aggravated Assault	5	5.09

All Other Larceny	13	13.24	
Burglary/Breaking & Entering	6	6.11	
Counterfeiting/Forgery	1	1.02	
Destruction/Damage/Vandalism of Propert	Y 9	9.16	
Drug Equipment Violations	3	3.05	
Drug/Narcotic Violations	9	9.16	
Forcible Rape	1	1.02	
Intimidation	4	4.07	
Motor Vehicle Theft	1	1.02	
Shoplifting	2	2.04	
Simple Assault	22	22.40	
Stolen Property Offenses	2	2.04	
Cedar Grove PD	Index Offense Count 28	Crime Rate 28.51	Population 982

Charleston PD

Offense	Offense Count	Crime Rate (per 1,000 persons)
Aggravated Assault	299	5.87
All Other Larceny	870	17.09
Arson	21	0.41
Assisting or Promoting Prostitution	42	0.82
Burglary/Breaking & Entering	679	13.33
Counterfeiting/Forgery	85	1.67
Credit Card/Automatic Teller Fraud	123	2.42
Destruction/Damage/Vandalism of Property	569	11.17
Drug Equipment Violations	85	1.67
Drug/Narcotic Violations	704	13.83
Embezzlement	55	1.08
Extortion/Blackmail	1	0.02
False Pretenses/Swindle/Confidence Game	91	1.79
Forcible Fondling	23	0.45
Forcible Rape	9	0.18
Forcible Sodomy	16	0.31
Impersonation	30	0.59
Intimidation	176	3.46
Kidnaping/Abduction	10	0.20
Motor Vehicle Theft	168	3.30
Murder and Nonnegligent Manslaughter	1	0.02
Pornography/Obscene Material	4	0.08
Purse-snatching	6	0.12
Robbery	114	2.24
Sexual Assault With An Object	16	0.31
Shoplifting	1,048	20.58
Simple Assault	1,037	20.37
Statutory Rape	4	0.08
Stolen Property Offenses	72	1.41
Theft From Building	63	1.24

Theft From Motor Vehicle	383	7.52	
Theft of Motor Vehicle Parts/Accessories	34	0.67	
Weapon Law Violations	104	2.04	
Charleston PD	Index Offense Count 3,674	Crime Rate 72.15	Population 50,919
DNR - 5 - Kanawha			
Offense	Offense Count	Crime Rate (per	1,000 persons)
Simple Assault	1	N/	A
Weapon Law Violations	1	N/	A
DNR - 5 - Kanawha	Index Offense Count 0	Crime Rate	Population

Dunbar PD

Offense	Offense Count	Crime Rate (per	1 000 persons)
Aggravated Assault	14	1.79	<u>,,,,,,,,,,,,,,,,,,,,,,,,,,,,,,,,,,,,,</u>
All Other Larceny	103	13.15	
Arson	1	0.13	
Burglary/Breaking & Entering	61	7.79	
Counterfeiting/Forgery	5	0.64	
Credit Card/Automatic Teller Fraud	8	1.02	
Destruction/Damage/Vandalism of Propert	-	7.28	
Drug Equipment Violations	7	0.89	
Drug/Narcotic Violations	61	7.79	
Embezzlement	2	0.26	
False Pretenses/Swindle/Confidence Game		1.02	
Forcible Fondling	1	0.13	
Forcible Rape	1	0.13	
Forcible Sodomy	1	0.13	
Intimidation	2	0.26	
Kidnaping/Abduction	2	0.26	
Motor Vehicle Theft	15	1.91	
Murder and Nonnegligent Manslaughter	1	0.13	
Robbery	7	0.89	
Sexual Assault With An Object	1	0.13	
Simple Assault	88	11.23	
Stolen Property Offenses	5	0.64	
Theft From Building	5	0.64	
Theft From Motor Vehicle	23	2.94	
Theft of Motor Vehicle Parts/Accessories	4	0.51	
Weapon Law Violations	12	1.53	
	ndex Offense Count	Crime Rate	Population
Dunbar PD	234	29.87	7,834
Glasgow PD			
Offense	Offense Count	Crime Rate (per	1,000 persons)
Aggravated Assault	1	1.12	· · /

All Other Larceny	17	19.02	
Burglary/Breaking & Entering	6	6.71	
Destruction/Damage/Vandalism of Propert	У 9	10.07	
Drug/Narcotic Violations	2	2.24	
False Pretenses/Swindle/Confidence Gam	e 1	1.12	
Impersonation	1	1.12	
Intimidation	2	2.24	
Motor Vehicle Theft	2	2.24	
Sexual Assault With An Object	1	1.12	
Simple Assault	10	11.19	
	Index Offense Count	Crime Rate	Population

26

29.08

894

ICAC Unit

Glasgow PD

Offense	Offense Count	Crime Rate (per 1,000 persons)
Aggravated Assault	19	 N/A
Drug Equipment Violations	1	N/A
Drug/Narcotic Violations	1	N/A
Forcible Fondling	28	N/A
Forcible Rape	16	N/A
Forcible Sodomy	7	N/A
Incest	6	N/A
Intimidation	4	N/A
Pornography/Obscene Material	114	N/A
Prostitution	1	N/A
Sexual Assault With An Object	1	N/A
Simple Assault	5	N/A
Weapon Law Violations	1	N/A
ICAC Unit	Index Offense Count 35	Crime Rate Population

Kanawha Co Parks

Offense	Offense Count	Crime Rate (per 1,000 persons)
Burglary/Breaking & Entering	1	N/A
Theft From Building	2	N/A
Kanawha Co Parks	Index Offense Count 3	Crime Rate Population

Kanawha Co SO

Offense	Offense Count	Crime Rate (per 1,000 persons)
Aggravated Assault	135	1.45
All Other Larceny	435	4.69
Arson	15	0.16
Assisting or Promoting Prostitution	1	0.01
Burglary/Breaking & Entering	485	5.22
Counterfeiting/Forgery	66	0.71
Credit Card/Automatic Teller Fraud	48	0.52

Destruction/Damage/Vandalism of Property	341	3.67	
Drug Equipment Violations	44	0.47	
Drug/Narcotic Violations	140	1.51	
Embezzlement	12	0.13	
Extortion/Blackmail	1	0.01	
False Pretenses/Swindle/Confidence Game	30	0.32	
Forcible Fondling	27	0.29	
Forcible Rape	11	0.12	
Forcible Sodomy	1	0.01	
Impersonation	2	0.02	
Intimidation	_ 49	0.53	
Kidnaping/Abduction	5	0.05	
Motor Vehicle Theft	137	1.48	
Murder and Nonnegligent Manslaughter	8	0.09	
Pornography/Obscene Material	14	0.15	
Prostitution	1	0.01	
Robbery	30	0.32	
Sexual Assault With An Object	13	0.14	
Shoplifting	77	0.83	
Simple Assault	796	8.57	
Statutory Rape	3	0.03	
Stolen Property Offenses	86	0.93	
Theft From Building	7	0.08	
Theft From Coin Operated Machine or Device	1	0.01	
Theft From Motor Vehicle	156	1.68	
Theft of Motor Vehicle Parts/Accessories	11	0.12	
Weapon Law Violations	70	0.75	
le d	offense Count	Crime Dete	Dem

	Index Offense Count	Crime Rate	Population
Kanawha Co SO	1,493	16.08	92,838

Marmet PD

Offense	Offense Count	Crime Rate (per 1,000 p	persons)
All Other Larceny	15	10.07	
Burglary/Breaking & Entering	7	4.70	
Destruction/Damage/Vandalism of Propert	^{су} 1	0.67	
Motor Vehicle Theft	1	0.67	
Robbery	3	2.01	
Shoplifting	1	0.67	
Simple Assault	1	0.67	
Statutory Rape	1	0.67	
Theft From Motor Vehicle	3	2.01	
Marmet PD	Index Offense Count 30		l <u>lation</u> 489
Nitro PD			
Offense	Offense Count	Crime Rate (per 1,000 p	persons)
Aggravated Assault	12	2.01	<u> </u>

All Other Larceny	76	12.73	
Arson	1	0.17	
Burglary/Breaking & Entering	52	8.71	
Counterfeiting/Forgery	15	2.51	
Credit Card/Automatic Teller Fraud	11	1.84	
Destruction/Damage/Vandalism of Proper	rty 41	6.87	
Drug Equipment Violations	4	0.67	
Drug/Narcotic Violations	66	11.05	
Embezzlement	2	0.33	
False Pretenses/Swindle/Confidence Gan	ne 15	2.51	
Forcible Fondling	2	0.33	
Forcible Rape	2	0.33	
Forcible Sodomy	1	0.17	
Impersonation	1	0.17	
Intimidation	3	0.50	
Kidnaping/Abduction	1	0.17	
Motor Vehicle Theft	12	2.01	
Purse-snatching	1	0.17	
Shoplifting	167	27.96	
Simple Assault	55	9.21	
Stolen Property Offenses	7	1.17	
Theft From Building	5	0.84	
Theft From Motor Vehicle	13	2.18	
Theft of Motor Vehicle Parts/Accessories	1	0.17	
Weapon Law Violations	7	1.17	
Wire Fraud	2	0.33	
	Index Offense Count	Crime Rate	Population
Nitro PD	341	57.10	5,972

Quincy SP

Offense	Offense Count	Crime Rate (per 1,000 persons)
Aggravated Assault	12	N/A
All Other Larceny	128	N/A
Arson	4	N/A
Burglary/Breaking & Entering	37	N/A
Counterfeiting/Forgery	24	N/A
Credit Card/Automatic Teller Fraud	5	N/A
Destruction/Damage/Vandalism of Property	57	N/A
Drug Equipment Violations	28	N/A
Drug/Narcotic Violations	135	N/A
Embezzlement	4	N/A
False Pretenses/Swindle/Confidence Game	8	N/A
Forcible Fondling	1	N/A
Impersonation	5	N/A
Intimidation	32	N/A
Kidnaping/Abduction	1	N/A
Motor Vehicle Theft	18	N/A

Robbery	1	N/A
Sexual Assault With An Object	3	N/A
Shoplifting	40	N/A
Simple Assault	39	N/A
Stolen Property Offenses	6	N/A
Theft From Building	3	N/A
Theft From Motor Vehicle	8	N/A
Theft of Motor Vehicle Parts/Accessories	8	N/A
Weapon Law Violations	5	N/A
Quincy SP	Index Offense Count 255	Crime Rate Population

So Charleston SP

Offense	Offense Count	Crime Rate (per 1,000 persons)
Aggravated Assault	24	N/A
All Other Larceny	105	N/A
Arson	2	N/A
Burglary/Breaking & Entering	68	N/A
Counterfeiting/Forgery	40	N/A
Credit Card/Automatic Teller Fraud	7	N/A
Destruction/Damage/Vandalism of Proper	^{ty} 131	N/A
Drug Equipment Violations	73	N/A
Drug/Narcotic Violations	227	N/A
Embezzlement	3	N/A
False Pretenses/Swindle/Confidence Gam	e 114	N/A
Forcible Fondling	4	N/A
Forcible Rape	4	N/A
Forcible Sodomy	1	N/A
Impersonation	15	N/A
Intimidation	33	N/A
Kidnaping/Abduction	2	N/A
Motor Vehicle Theft	34	N/A
Pornography/Obscene Material	5	N/A
Robbery	2	N/A
Sexual Assault With An Object	2	N/A
Shoplifting	17	N/A
Simple Assault	95	N/A
Statutory Rape	1	N/A
Stolen Property Offenses	35	N/A
Theft From Motor Vehicle	19	N/A
Theft of Motor Vehicle Parts/Accessories	242	N/A
Weapon Law Violations	4	N/A
So Charleston SP	Index Offense Count 515	Crime Rate Population
South Charleston PD		
Offense	Offense Count	Crime Rate (per 1,000 persons)

Aggravated Assault	63	4.73
All Other Larceny	238	17.88
Arson		
Assisting or Promoting Prostitution	1	0.08
	3	0.23
Burglary/Breaking & Entering	85	6.39
Counterfeiting/Forgery	37	2.78
Credit Card/Automatic Teller Fraud	30	2.25
Destruction/Damage/Vandalism of Property	119	8.94
Drug Equipment Violations	34	2.55
Drug/Narcotic Violations	249	18.71
Embezzlement	11	0.83
False Pretenses/Swindle/Confidence Game	27	2.03
Forcible Fondling	4	0.30
Forcible Sodomy	2	0.15
Intimidation	22	1.65
Kidnaping/Abduction	3	0.23
Motor Vehicle Theft	26	1.95
Murder and Nonnegligent Manslaughter	1	0.08
Robbery	16	1.20
Sexual Assault With An Object	2	0.15
Shoplifting	207	15.55
Simple Assault	190	14.28
Stolen Property Offenses	27	2.03
Theft From Building	7	0.53
Theft From Motor Vehicle	56	4.21
Theft of Motor Vehicle Parts/Accessories	4	0.30
Weapon Law Violations	17	1.28

	Index Offense Count	Crime Rate	Population
South Charleston PD	703	52.83	13,308

St Albans PD

Offense	Offense Count	Crime Rate (per 1,000 persons)
Aggravated Assault	35	3.20
All Other Larceny	142	12.97
Arson	4	0.37
Burglary/Breaking & Entering	72	6.57
Counterfeiting/Forgery	20	1.83
Credit Card/Automatic Teller Fraud	18	1.64
Destruction/Damage/Vandalism of Property	72	6.57
Drug Equipment Violations	41	3.74
Drug/Narcotic Violations	174	15.89
Embezzlement	1	0.09
False Pretenses/Swindle/Confidence Game	14	1.28
Forcible Fondling	3	0.27
Impersonation	2	0.18
Intimidation	7	0.64
Kidnaping/Abduction	2	0.18

Motor Vehicle Theft	27	2.47	
Pornography/Obscene Material	5	0.46	
Prostitution	1	0.09	
Purse-snatching	2	0.18	
Robbery	12	1.10	
Sexual Assault With An Object	4	0.37	
Shoplifting	164	14.97	
Simple Assault	70	6.39	
Stolen Property Offenses	32	2.92	
Theft From Building	4	0.37	
Theft From Motor Vehicle	58	5.30	
Theft of Motor Vehicle Parts/Accessories	4	0.37	
Weapon Law Violations	20	1.83	

	Index Offense Count	Crime Rate	Population
St Albans PD	520	47.48	10,952

tf Metro Drug Enforcement

Offense	Offense Count	Crime Rate (per	r 1,000 persons)
Drug Equipment Violations	35	N	I/A
Drug/Narcotic Violations	203	Ν	I/A
Weapon Law Violations	2	N	I/A
tf Metro Drug Enforcement	Index Offense Count 0	Crime Rate	Population

Turnpike - Kanawha

Offense	Offense Count	Crime Rate (per 1,000 persons)
All Other Larceny	2	N/A
Counterfeiting/Forgery	1	N/A
Destruction/Damage/Vandalism of Property	′ 5	N/A
Drug/Narcotic Violations	17	N/A
Embezzlement	1	N/A
Intimidation	2	N/A
Simple Assault	2	N/A
Stolen Property Offenses	2	N/A
II Turnpike - Kanawha	ndex Offense Count 2	Crime Rate Population

WV State University

Offense	Offense Count	Crime Rate (per 1,000 persons)
All Other Larceny	15	N/A
Assisting or Promoting Prostitution	1	N/A
Burglary/Breaking & Entering	9	N/A
Counterfeiting/Forgery	1	N/A
Destruction/Damage/Vandalism of Property	7	N/A
Drug/Narcotic Violations	1	N/A
False Pretenses/Swindle/Confidence Game	1	N/A
Forcible Fondling	1	N/A

Intimidation	3	N/A
Motor Vehicle Theft	1	N/A
Pornography/Obscene Material	1	N/A
Prostitution	1	N/A
Robbery	1	N/A
Simple Assault	14	N/A
Stolen Property Offenses	1	N/A
Theft From Motor Vehicle	2	N/A
Weapon Law Violations	2	N/A
WV State University	Index Offense Count 28	Crime Rate Population

Lewis

Lewis Co SO

Offense	Offense Count	Crime Rate (per 1,000 persons)
All Other Larceny	25	2.04
Burglary/Breaking & Entering	22	1.79
Counterfeiting/Forgery	7	0.57
Destruction/Damage/Vandalism of Property	17	1.38
Drug/Narcotic Violations	72	5.87
Embezzlement	1	0.08
False Pretenses/Swindle/Confidence Game	4	0.33
Forcible Rape	1	0.08
Impersonation	2	0.16
Kidnaping/Abduction	1	0.08
Motor Vehicle Theft	1	0.08
Shoplifting	6	0.49
Simple Assault	2	0.16
Theft From Building	9	0.73
Theft From Motor Vehicle	2	0.16
Weapon Law Violations	1	0.08
Lewis Co SO	ndex Offense Count 66	Crime RatePopulation5.3812,276

Weston PD

Offense	Offense Count	Crime Rate (per 1,000 persons)
Aggravated Assault	2	0.49
All Other Larceny	3	0.74
Burglary/Breaking & Entering	1	0.25
Credit Card/Automatic Teller Fraud	2	0.49
Drug/Narcotic Violations	4	0.98
Forcible Fondling	1	0.25
Intimidation	5	1.23
Motor Vehicle Theft	1	0.25
Murder and Nonnegligent Manslaughter	1	0.25
Shoplifting	4	0.98

Simple Assault	18	4.42	
Weapon Law Violations	1	0.25	
Weston PD	Index Offense Count 12	Crime Rate 2.94	Population 4,076

Weston SP

Offense	Offense Count	Crime Rate (per 1,000 persons)	
Aggravated Assault	20	N/A	
All Other Larceny	51	N/A	
Burglary/Breaking & Entering	23	N/A	
Counterfeiting/Forgery	12	N/A	
Credit Card/Automatic Teller Fraud	1	N/A	
Destruction/Damage/Vandalism of Property	35	N/A	
Drug Equipment Violations	3	N/A	
Drug/Narcotic Violations	44	N/A	
Embezzlement	2	N/A	
False Pretenses/Swindle/Confidence Game	13	N/A	
Forcible Fondling	2	N/A	
Forcible Rape	2	N/A	
Impersonation	1	N/A	
Intimidation	13	N/A	
Motor Vehicle Theft	3	N/A	
Pornography/Obscene Material	1	N/A	
Shoplifting	46	N/A	
Simple Assault	51	N/A	
Stolen Property Offenses	2	N/A	
Theft From Building	1	N/A	
Theft From Motor Vehicle	14	N/A	
Theft of Motor Vehicle Parts/Accessories	1	N/A	
Weapon Law Violations	5	N/A	
Weston SP	ndex Offense Count 161	Crime Rate Population	

<u>Lincoln</u>

Hamlin PD

Offense	Offense Count	Crime Rate (per 1,000 persons)
Aggravated Assault	18	15.85
All Other Larceny	23	20.25
Burglary/Breaking & Entering	13	11.44
Destruction/Damage/Vandalism of Property	12	10.56
Drug/Narcotic Violations	5	4.40
Forcible Fondling	1	0.88
Shoplifting	3	2.64
Simple Assault	2	1.76
Stolen Property Offenses	1	0.88
Theft From Motor Vehicle	3	2.64

Hamlin PD	Index Offense Count 60	Crime Rate 52.82	Population 1,136
Hamlin SP			
Offense	Offense Count	Crime Rate (per	1,000 persons)
Aggravated Assault	17		/A
All Other Larceny	148	N	/A
Arson	4	Ν	/Α
Burglary/Breaking & Entering	55	N	/A
Counterfeiting/Forgery	5	N	/A
Destruction/Damage/Vandalism of Prope	rty 94	N	/A
Drug Equipment Violations	10	Ν	/Α
Drug/Narcotic Violations	94	Ν	/A
Embezzlement	1	Ν	/A
False Pretenses/Swindle/Confidence Gan	ne 2	Ν	/A
Forcible Fondling	3	Ν	/A
Forcible Rape	3	Ν	/A
Forcible Sodomy	2	Ν	/A
Impersonation	1	Ν	/A
Intimidation	8	Ν	/A
Motor Vehicle Theft	36	Ν	/A
Pornography/Obscene Material	1	Ν	/A
Robbery	1	Ν	/A
Sexual Assault With An Object	6	Ν	/A
Shoplifting	11	Ν	/A
Simple Assault	90	Ν	/A
Stolen Property Offenses	2	Ν	/A
Theft From Motor Vehicle	1	Ν	/A
Theft of Motor Vehicle Parts/Accessories	19	Ν	/A
Weapon Law Violations	9	Ν	/A
Wire Fraud	1	Ν	/Α
Hamlin SP	Index Offense Count 291	Crime Rate	Population

Logan

Chapmanville PD

Offense	Offense Count	Crime Rate (per 1,000 persons)
Aggravated Assault	2	1.58
All Other Larceny	14	11.08
Burglary/Breaking & Entering	2	1.58
Counterfeiting/Forgery	1	0.79
Destruction/Damage/Vandalism of Property	13	10.28
Drug Equipment Violations	4	3.16
Drug/Narcotic Violations	82	64.87
Embezzlement	1	0.79
False Pretenses/Swindle/Confidence Game	9	7.12

Intimidation	1	0.79	
Motor Vehicle Theft	4	3.16	
Shoplifting	17	13.45	
Simple Assault	9	7.12	
Stolen Property Offenses	1	0.79	
Theft From Building	2	1.58	
Theft From Motor Vehicle	4	3.16	
Theft of Motor Vehicle Parts/Accessories	2	1.58	
Weapon Law Violations	2	1.58	
			Described

	Index Offense Count	Crime Rate	Population
Chapmanville PD	47	37.18	1,264

DNR - 5 - Logan

Offense	Offense Count	Crime Rate (per	1,000 persons)
Drug/Narcotic Violations	2	N	/A
DNR - 5 - Logan	Index Offense Count 0	Crime Rate	Population

Logan Co SO

Offense	Offense Count	Crime Rate (per 1,000 persons)
Aggravated Assault	88	2.79
All Other Larceny	59	1.87
Arson	1	0.03
Burglary/Breaking & Entering	19	0.60
Counterfeiting/Forgery	8	0.25
Destruction/Damage/Vandalism of Property	14	0.44
Drug/Narcotic Violations	15	0.48
Embezzlement	2	0.06
False Pretenses/Swindle/Confidence Game	5	0.16
Impersonation	4	0.13
Intimidation	4	0.13
Kidnaping/Abduction	1	0.03
Motor Vehicle Theft	9	0.29
Shoplifting	3	0.10
Theft From Motor Vehicle	1	0.03
Weapon Law Violations	4	0.13

	Index Offense Count	Crime Rate	Population
Logan Co SO	179	5.68	31,491

Logan SP

Offense	Offense Count	Crime Rate (per 1,000 persons)
Aggravated Assault	57	N/A
All Other Larceny	58	N/A
Arson	3	N/A
Assisting or Promoting Prostitution	5	N/A
Burglary/Breaking & Entering	126	N/A
Counterfeiting/Forgery	15	N/A

Destruction/Damage/Vandalism of Proper	rty 137	N/A
Drug Equipment Violations	6	N/A
Drug/Narcotic Violations	281	N/A
Embezzlement	2	N/A
Extortion/Blackmail	1	N/A
False Pretenses/Swindle/Confidence Gan	ne 21	N/A
Forcible Rape	3	N/A
Impersonation	6	N/A
Intimidation	27	N/A
Kidnaping/Abduction	1	N/A
Motor Vehicle Theft	60	N/A
Murder and Nonnegligent Manslaughter	3	N/A
Pornography/Obscene Material	1	N/A
Prostitution	2	N/A
Robbery	9	N/A
Sexual Assault With An Object	5	N/A
Shoplifting	27	N/A
Simple Assault	163	N/A
Stolen Property Offenses	5	N/A
Theft From Building	111	N/A
Theft From Motor Vehicle	14	N/A
Theft of Motor Vehicle Parts/Accessories	99	N/A
Weapon Law Violations	12	N/A
Wire Fraud	25	N/A
Logan SP	Index Offense Count 567	Crime Rate Population

tf US 119 Task Force

Offense	Offense Count	Crime Rate (per	r 1,000 persons)
Assisting or Promoting Prostitution	7	N	I/A
Drug Equipment Violations	1	Ν	I/A
Drug/Narcotic Violations	65	Ν	I/A
Weapon Law Violations	2	Ν	I/A
tf US 119 Task Force	Index Offense Count 0	Crime Rate	Population

Marion

BCI - Fairmont

Offense	Offense Count	Crime Rate (per 1,000 persons)
Drug/Narcotic Violations	25	N/A
BCI - Fairmont	<u>Index Offense Count</u> 0	<u>Crime Rate</u> Population
DNR - 1 - Marion		
Offense	Offense Count	Crime Rate (per 1,000 persons)
Drug/Narcotic Violations	1	N/A

	Index Offense Count	<u>Crime Rate</u>	Population [Variable]
DNR - 1 - Marion	0		

Fairmont Campus Police

Offense	Offense Count	Crime Rate (per 1,000 persons)
Burglary/Breaking & Entering	6	N/A
Counterfeiting/Forgery	2	N/A
Destruction/Damage/Vandalism of Property	/ 19	N/A
Drug Equipment Violations	13	N/A
Drug/Narcotic Violations	29	N/A
False Pretenses/Swindle/Confidence Game	[,] 1	N/A
Motor Vehicle Theft	2	N/A
Robbery	2	N/A
Simple Assault	6	N/A
Theft From Building	34	N/A
Theft From Motor Vehicle	5	N/A
Weapon Law Violations	2	N/A
Fairmont Campus Police	ndex Offense Count 49	Crime Rate Population

Fairmont PD

Offense	Offense Count	Crime Rate (per 1,000 persons)
Aggravated Assault	17	0.91
All Other Larceny	98	5.23
Arson	7	0.37
Burglary/Breaking & Entering	121	6.46
Counterfeiting/Forgery	20	1.07
Credit Card/Automatic Teller Fraud	2	0.11
Destruction/Damage/Vandalism of Property	115	6.14
Drug Equipment Violations	2	0.11
Drug/Narcotic Violations	33	1.76
Embezzlement	4	0.21
False Pretenses/Swindle/Confidence Game	9	0.48
Forcible Fondling	5	0.27
Forcible Rape	4	0.21
Impersonation	1	0.05
Intimidation	12	0.64
Motor Vehicle Theft	18	0.96
Pornography/Obscene Material	2	0.11
Prostitution	2	0.11
Robbery	10	0.53
Shoplifting	42	2.24
Simple Assault	137	7.31
Statutory Rape	4	0.21
Stolen Property Offenses	8	0.43
Theft From Building	10	0.53
Theft From Coin Operated Machine or Devic	e 3	0.16

Theft From Motor Vehicle	67	3.58
Theft of Motor Vehicle Parts/Accessories	5	0.27
Weapon Law Violations		•
Heapon Law Violations	9	0.48
	Index Offense Count	Crime Rate Population
Fairmont PD	395	21.08 18,740
Fairmont SP		
Offense	Offense Count	Crime Rate (per 1,000 persons)
Aggravated Assault	9	N/A
All Other Larceny	37	N/A
Burglary/Breaking & Entering	21	N/A
Counterfeiting/Forgery	4	N/A
Credit Card/Automatic Teller Fraud	3	N/A
Destruction/Damage/Vandalism of Propert	У 46	N/A
Drug/Narcotic Violations	19	N/A
Embezzlement	2	N/A
False Pretenses/Swindle/Confidence Game	e 20	N/A
Forcible Fondling	6	N/A
Forcible Rape	3	N/A
Impersonation	3	N/A
Intimidation	12	N/A
Kidnaping/Abduction	1	N/A
Motor Vehicle Theft	5	N/A

	5	IN/	A
Pornography/Obscene Material	3	N	/Α
Robbery	1	N	/Α
Sexual Assault With An Object	1	N	/Α
Shoplifting	2	N	/Α
Simple Assault	15	N	/A
Stolen Property Offenses	1	N	/A
Theft From Building	1	N	/A
Theft From Motor Vehicle	5	N	/A
Theft of Motor Vehicle Parts/Accessories	14	N	/Α
Fairmont SP	Index Offense Count 98	Crime Rate	Population

Marion Co SO

Offense	Offense Count	Crime Rate (per 1,000 persons)
Aggravated Assault	77	2.52
All Other Larceny	22	0.72
Arson	2	0.07
Burglary/Breaking & Entering	42	1.38
Counterfeiting/Forgery	6	0.20
Credit Card/Automatic Teller Fraud	3	0.10
Destruction/Damage/Vandalism of Property	24	0.79
Drug Equipment Violations	1	0.03
Drug/Narcotic Violations	157	5.15
False Pretenses/Swindle/Confidence Game	6	0.20

3	0.10	
2	0.07	
18	0.59	
1	0.03	
3	0.10	
1	0.03	
1	0.03	
1	0.03	
1	0.03	
5	0.16	
1	0.03	
11	0.36	
Index Offense Count 148	<u>Crime Rate</u> 4.85	Population 30,508
	2 18 1 3 1 1 1 1 5 1 5 1 1 11 <u>Index Offense Count</u>	2 0.07 18 0.59 1 0.03 3 0.10 1 0.03 1 0.03 1 0.03 1 0.03 1 0.03 1 0.03 1 0.03 1 0.03 1 0.03 1 0.03 1 0.03 1 0.03 1 0.03 1 0.03 1 0.03 1 0.03 1 0.36 Index Offense Count Crime Rate

TF--3 RIVERS

Offense	Offense Count	Crime Rate (per	1,000 persons)
Drug/Narcotic Violations	21	N	/A
False Pretenses/Swindle/Confidence Game	[;] 1	Ν	/Α
Prostitution	1	Ν	/A
<u>II</u>	ndex Offense Count	Crime Rate	Population

0

TF--3 RIVERS

Offense	Offense Count	Crime Rate (per 1,000 persons
Aggravated Assault	3	4.55
Burglary/Breaking & Entering	1	1.52
Counterfeiting/Forgery	1	1.52
Drug/Narcotic Violations	1	1.52
False Pretenses/Swindle/Confidence Game	4	6.06
Motor Vehicle Theft	1	1.52
Robbery	1	1.52
Shoplifting	3	4.55
Theft From Building	2	3.03
Theft From Motor Vehicle	1	1.52
White Hall PD	idex Offense Count 12	<u>Crime Rate</u> <u>Population</u> 18.18 660

Marshall

Benwood PD		
Offense	Offense Count	Crime Rate (per 1,000 persons)
Aggravated Assault	2	1.44
Counterfeiting/Forgery	1	0.72
Simple Assault	7	5.04

Benwood PD	Index Offense Count 2	<u>Crime Rate</u> 1.44	Population 1,389
Glen Dale PD			
Offense	Offense Count	Crime Rate (pe	r 1,000 persons)
Aggravated Assault	7	4.69	
All Other Larceny	7	4.69	
Burglary/Breaking & Entering	6	4.02	
Counterfeiting/Forgery	1	0.67	

Glen Dale PD	Index Offense Count 23	<u>Crime Rate</u> 15.39	<u>Population</u> 1,494
Simple Assault	7	4.69	
Shoplifting	1	0.67	
Motor Vehicle Theft	2	1.34	
False Pretenses/Swindle/Confidence Gar	ne 1	0.67	
Drug/Narcotic Violations	3	2.01	
Destruction/Damage/Vandalism of Prope	rty 1	0.67	
900	I	0.07	

Marshall Co SO

Offense	Offense Count	Crime Rate (per 1,000 persons)
Aggravated Assault	32	1.84
All Other Larceny	64	3.67
Burglary/Breaking & Entering	73	4.19
Counterfeiting/Forgery	4	0.23
Credit Card/Automatic Teller Fraud	1	0.06
Destruction/Damage/Vandalism of Property	/ 81	4.65
Drug/Narcotic Violations	23	1.32
Embezzlement	1	0.06
False Pretenses/Swindle/Confidence Game	3	0.17
Forcible Fondling	3	0.17
Forcible Rape	3	0.17
Forcible Sodomy	1	0.06
Intimidation	6	0.34
Motor Vehicle Theft	13	0.75
Pocket-picking	2	0.11
Pornography/Obscene Material	1	0.06
Robbery	1	0.06
Shoplifting	1	0.06
Simple Assault	69	3.96
Stolen Property Offenses	1	0.06
Theft From Building	19	1.09
Theft From Motor Vehicle	6	0.34
Weapon Law Violations	4	0.23
Marshall Co SO	ndex Offense Count 214	Crime RatePopulation12.2817,423

Moundsville PD

Offense	Offense Count	Crime Rate (per	1,000 persons)
Aggravated Assault	27	2.96	
All Other Larceny	106	11.61	
Arson	3	0.33	
Assisting or Promoting Prostitution	3	0.33	
Burglary/Breaking & Entering	71	7.78	
Counterfeiting/Forgery	12	1.31	
Credit Card/Automatic Teller Fraud	20	2.19	
Destruction/Damage/Vandalism of Property	153	16.76	
Drug/Narcotic Violations	38	4.16	
Embezzlement	9	0.99	
False Pretenses/Swindle/Confidence Game	18	1.97	
Forcible Fondling	4	0.44	
Forcible Rape	3	0.33	
Impersonation	1	0.11	
Intimidation	11	1.20	
Kidnaping/Abduction	3	0.33	
Motor Vehicle Theft	12	1.31	
Pocket-picking	2	0.22	
Pornography/Obscene Material	3	0.33	
Purse-snatching	2	0.22	
Robbery	3	0.33	
Sexual Assault With An Object	1	0.11	
Shoplifting	157	17.20	
Simple Assault	154	16.87	
Statutory Rape	6	0.66	
Stolen Property Offenses	29	3.18	
Theft From Building	30	3.29	
Theft From Coin Operated Machine or Device	c€ 2	0.22	
Theft From Motor Vehicle	46	5.04	
Theft of Motor Vehicle Parts/Accessories	6	0.66	
Weapon Law Violations	9	0.99	
Welfare Fraud	1	0.11	
In	dex Offense Count	Crime Rate	Population

	Index Offense Count	Crime Rate	Population
Moundsville PD	467	51.15	9,130

Moundsville SP

Offense	Offense Count	Crime Rate (per 1,000 persons)
Aggravated Assault	4	N/A
All Other Larceny	14	N/A
Burglary/Breaking & Entering	4	N/A
Counterfeiting/Forgery	5	N/A
Destruction/Damage/Vandalism of Property	12	N/A
Drug/Narcotic Violations	97	N/A
Embezzlement	2	N/A
Extortion/Blackmail	1	N/A
False Pretenses/Swindle/Confidence Game	4	N/A

Forcible Fondling	1	N	/A
Forcible Rape	1	N	/Α
Forcible Sodomy	3	N	/Α
Impersonation	5	N	/Α
Intimidation	19	N	/Α
Motor Vehicle Theft	1	N	/Α
Robbery	1	N	/Α
Simple Assault	14	N	/Α
Statutory Rape	1	N	/Α
Theft From Building	5	N	/Α
Theft of Motor Vehicle Parts/Accessories	4	N	/Α
Weapon Law Violations	3	N	/Α
Moundsville SP	Index Offense Count 34	Crime Rate	Population

<u>Mason</u>

Mason Co SO

Offense	Offense Count	Crime Rate (per 1,000 persons)
Aggravated Assault	6	0.31
All Other Larceny	8	0.41
Arson	1	0.05
Credit Card/Automatic Teller Fraud	2	0.10
Destruction/Damage/Vandalism of Property	27	1.39
Drug Equipment Violations	1	0.05
Drug/Narcotic Violations	10	0.51
False Pretenses/Swindle/Confidence Game	2	0.10
Forcible Fondling	5	0.26
Intimidation	4	0.21
Motor Vehicle Theft	14	0.72
Murder and Nonnegligent Manslaughter	1	0.05
Sexual Assault With An Object	1	0.05
Shoplifting	3	0.15
Simple Assault	23	1.18
Theft From Building	105	5.40
Theft From Motor Vehicle	4	0.21

	Index Offense Count	Crime Rate	Population
Mason Co SO	141	7.25	19,441

Mason PD

Offense	Offense Count	Crime Rate (per 1,000 persons)
Aggravated Assault	1	1.05
All Other Larceny	6	6.28
Burglary/Breaking & Entering	1	1.05
Counterfeiting/Forgery	1	1.05
Destruction/Damage/Vandalism of Property	2	2.09
Drug Equipment Violations	1	1.05

Masar DD	Index Offense Count	Crime Rate	Population
Weapon Law Violations	1	1.05	
Simple Assault	4	4.18	
Robbery	1	1.05	
Intimidation	1	1.05	
Drug/Narcotic Violations	7	7.32	

9

9.41

956

Mason PD

Point Pleasant PD

Offense	Offense Count	Crime Rate (per 1,	000 persons)
Aggravated Assault	2	0.47	
All Other Larceny	60	13.95	
Arson	1	0.23	
Burglary/Breaking & Entering	21	4.88	
Counterfeiting/Forgery	7	1.63	
Credit Card/Automatic Teller Fraud	1	0.23	
Destruction/Damage/Vandalism of Property	/ 49	11.40	
Drug Equipment Violations	2	0.47	
Drug/Narcotic Violations	19	4.42	
False Pretenses/Swindle/Confidence Game	2	0.47	
Forcible Fondling	1	0.23	
Intimidation	4	0.93	
Motor Vehicle Theft	6	1.40	
Shoplifting	12	2.79	
Simple Assault	38	8.84	
Statutory Rape	1	0.23	
Stolen Property Offenses	2	0.47	
Theft From Building	2	0.47	
Theft From Motor Vehicle	11	2.56	
Weapon Law Violations	1	0.23	
Point Pleasant PD	ndex Offense Count	Crime Rate	Population

Point Pleasant PD	
-------------------	--

Point Pleasant SP

Offense	Offense Count	Crime Rate (per 1,000 persons)
Aggravated Assault	9	N/A
All Other Larceny	45	N/A
Burglary/Breaking & Entering	33	N/A
Counterfeiting/Forgery	5	N/A
Credit Card/Automatic Teller Fraud	1	N/A
Destruction/Damage/Vandalism of Property	26	N/A
Drug Equipment Violations	6	N/A
Drug/Narcotic Violations	22	N/A
False Pretenses/Swindle/Confidence Game	15	N/A
Forcible Rape	4	N/A
Forcible Sodomy	1	N/A
Impersonation	2	N/A

114

26.51

4,300

Intimidation	10	Ν	/A
Motor Vehicle Theft	15	Ν	/A
Pornography/Obscene Material	1	Ν	/A
Robbery	1	Ν	/A
Sexual Assault With An Object	1	Ν	/A
Shoplifting	4	Ν	/A
Simple Assault	28	Ν	/A
Stolen Property Offenses	3	Ν	/A
Theft From Motor Vehicle	6	Ν	/A
Theft of Motor Vehicle Parts/Accessories	2	Ν	/A
Weapon Law Violations	1	Ν	/A
Point Pleasant SP	Index Offense Count 119	Crime Rate	Population

```
119
```

McDowell

DNR - 4 - McDowell

Offense	Offense Count	Crime Rate (per	r 1,000 persons)
Drug/Narcotic Violations	3	N	I/A
Weapon Law Violations	2	N	I/A
	Index Offense Count	Crime Rate	Population

0

DNR - 4 - McDowell

McDowell Co SO		
Offense	Offense Count	Crime Rate (per 1,000 persons)
Aggravated Assault	15	1.00
All Other Larceny	51	3.41
Arson	3	0.20
Assisting or Promoting Prostitution	3	0.20
Burglary/Breaking & Entering	49	3.28
Counterfeiting/Forgery	5	0.33
Credit Card/Automatic Teller Fraud	2	0.13
Destruction/Damage/Vandalism of Property	36	2.41
Drug Equipment Violations	1	0.07
Drug/Narcotic Violations	49	3.28
Embezzlement	1	0.07
False Pretenses/Swindle/Confidence Game	3	0.20
Forcible Fondling	1	0.07
Forcible Rape	1	0.07
Intimidation	8	0.54
Kidnaping/Abduction	1	0.07
Motor Vehicle Theft	8	0.54
Murder and Nonnegligent Manslaughter	3	0.20
Prostitution	2	0.13
Robbery	2	0.13
Shoplifting	1	0.07
Simple Assault	98	6.56

Weapon Law Violations	14	0.94	
Theft From Motor Vehicle	1	0.07	
Theft From Building	4	0.27	
Stolen Property Offenses	25	1.67	

McDowell Co SO	Index Offense Count	Crime Rate	Population
	135	9.03	14,943

Welch PD

Offense	Offense Count	Crime Rate (per 1,000 persons)
Aggravated Assault	11	4.78
All Other Larceny	3	1.30
Destruction/Damage/Vandalism of Property	2	0.87
Drug/Narcotic Violations	6	2.61
Embezzlement	1	0.43
Murder and Nonnegligent Manslaughter	1	0.43
Shoplifting	2	0.87
Simple Assault	1	0.43
Theft From Building	2	0.87
Weapon Law Violations	1	0.43
Welch PD	idex Offense Count 19	Crime RatePopulation8.252,303

	Index Offense Count	Crime Rate
Welch PD	19	8.25

Welch SP

Offense	Offense Count	Crime Rate (per 1,000 persons)
Aggravated Assault	16	N/A
All Other Larceny	128	N/A
Arson	8	N/A
Burglary/Breaking & Entering	81	N/A
Counterfeiting/Forgery	10	N/A
Credit Card/Automatic Teller Fraud	2	N/A
Destruction/Damage/Vandalism of Property	72	N/A
Drug/Narcotic Violations	32	N/A
False Pretenses/Swindle/Confidence Game	8	N/A
Forcible Fondling	4	N/A
Forcible Rape	3	N/A
Impersonation	3	N/A
Incest	1	N/A
Intimidation	36	N/A
Motor Vehicle Theft	16	N/A
Murder and Nonnegligent Manslaughter	1	N/A
Pornography/Obscene Material	2	N/A
Robbery	1	N/A
Sexual Assault With An Object	5	N/A
Shoplifting	5	N/A
Simple Assault	120	N/A
Stolen Property Offenses	4	N/A
Theft From Motor Vehicle	17	N/A

Welch SP

<u>Mercer</u>

BCI - Bluefield			
Offense	Offense Count	Crime Rate (per	1,000 persons)
Drug/Narcotic Violations	306	N/A	
Prostitution	6	N/A	
BCI - Bluefield	Index Offense Count 0	Crime Rate	Population
Bluefield PD			
Offense	Offense Count	Crime Rate (per	1,000 persons)
Aggravated Assault	29	2.76	· · ·
All Other Larceny	193	18.35	
Arson	6	0.57	
Burglary/Breaking & Entering	144	13.69	
Counterfeiting/Forgery	12	1.14	
Credit Card/Automatic Teller Fraud	12	1.14	
Destruction/Damage/Vandalism of Prope		11.32	
Drug/Narcotic Violations	62	5.90	
Embezzlement	6	0.57	
False Pretenses/Swindle/Confidence Gar	-	2.09	
Forcible Fondling	2	0.19	
Forcible Rape	2	0.19	
Forcible Sodomy	3	0.29	
Impersonation	2	0.19	
Intimidation	_ 19	1.81	
Kidnaping/Abduction	1	0.10	
Motor Vehicle Theft	36	3.42	
Pornography/Obscene Material	1	0.10	
Robbery	11	1.05	
Sexual Assault With An Object	3	0.29	
Shoplifting	30	2.85	
Simple Assault	145	13.79	
Stolen Property Offenses	17	1.62	
Theft From Building	41	3.90	
Theft From Motor Vehicle	57	5.42	
Theft of Motor Vehicle Parts/Accessories		0.29	
Weapon Law Violations	9	0.86	
Bluefield PD	Index Offense Count 546	Crime Rate 51.92	Population 10,517
Concord College Security			
Offense	Offense Count	Crime Rate (per	1,000 persons)

Population

6

268

Index Offense Count Crime Rate

N/A

Burglary/Breaking & Entering	11	Ν	/A
Destruction/Damage/Vandalism of Prope	rty 1	Ν	/A
Drug/Narcotic Violations	4	Ν	/A
False Pretenses/Swindle/Confidence Gar	ne ₁	Ν	/A
Forcible Rape	1	Ν	/A
Sexual Assault With An Object	1	Ν	/A
Theft From Building	2	Ν	/Α
Concord College Security	Index Offense Count 14	Crime Rate	Population

Mercer Co SO

Offense	Offense Count	Crime Rate (per	1,000 persons)
Aggravated Assault	20	0.46	
All Other Larceny	17	0.39	
Arson	3	0.07	
Burglary/Breaking & Entering	115	2.62	
Counterfeiting/Forgery	9	0.20	
Credit Card/Automatic Teller Fraud	1	0.02	
Destruction/Damage/Vandalism of Propert	У 105	2.39	
Drug/Narcotic Violations	24	0.55	
Embezzlement	1	0.02	
False Pretenses/Swindle/Confidence Game	9 17	0.39	
Forcible Fondling	1	0.02	
Forcible Sodomy	1	0.02	
Impersonation	4	0.09	
Intimidation	11	0.25	
Kidnaping/Abduction	1	0.02	
Motor Vehicle Theft	20	0.46	
Pornography/Obscene Material	6	0.14	
Robbery	6	0.14	
Sexual Assault With An Object	2	0.05	
Shoplifting	21	0.48	
Simple Assault	80	1.82	
Stolen Property Offenses	4	0.09	
Theft From Building	59	1.34	
Theft From Motor Vehicle	58	1.32	
Theft of Motor Vehicle Parts/Accessories	21	0.48	
Weapon Law Violations	4	0.09	
Mercer Co SO	ndex Offense Count 337	Crime Rate 7.67	Population 43,918
Princeton PD			

Offense	Offense Count	Crime Rate (per 1,000 persons)
Aggravated Assault	47	7.26
All Other Larceny	78	12.05
Arson	2	0.31
Assisting or Promoting Prostitution	1	0.15

Burglary/Breaking & Entering	93	14.37	
Counterfeiting/Forgery	22	3.40	
Credit Card/Automatic Teller Fraud	11	1.70	
Destruction/Damage/Vandalism of Proper		24.41	
Drug/Narcotic Violations	80	12.36	
Embezzlement	3	0.46	
Extortion/Blackmail	1	0.15	
False Pretenses/Swindle/Confidence Gam	ne 7	1.08	
Forcible Fondling	1	0.15	
Impersonation	1	0.15	
Intimidation	6	0.93	
Kidnaping/Abduction	1	0.15	
Motor Vehicle Theft	8	1.24	
Pornography/Obscene Material	2	0.31	
Prostitution	13	2.01	
Purse-snatching	4	0.62	
Robbery	4	0.62	
Shoplifting	96	14.83	
Simple Assault	113	17.45	
Stolen Property Offenses	11	1.70	
Theft From Building	55	8.50	
Theft From Motor Vehicle	73	11.28	
Theft of Motor Vehicle Parts/Accessories	19	2.93	
Weapon Law Violations	12	1.85	
Wire Fraud	1	0.15	
Princeton PD	Index Offense Count 477	Crime Rate 73.68	Population 6,474

Princeton SP

Offense	Offense Count	Crime Rate (per 1,000 persons)
Aggravated Assault	21	N/A
All Other Larceny	203	N/A
Arson	1	N/A
Burglary/Breaking & Entering	90	N/A
Counterfeiting/Forgery	32	N/A
Destruction/Damage/Vandalism of Property	119	N/A
Drug/Narcotic Violations	66	N/A
Embezzlement	9	N/A
False Pretenses/Swindle/Confidence Game	29	N/A
Forcible Fondling	1	N/A
Forcible Rape	5	N/A
Impersonation	16	N/A
Incest	1	N/A
Intimidation	46	N/A
Motor Vehicle Theft	24	N/A
Murder and Nonnegligent Manslaughter	1	N/A
Pornography/Obscene Material	2	N/A

Robbery	6	Ν	/A
Sexual Assault With An Object	1	Ν	/A
Shoplifting	47	Ν	/A
Simple Assault	123	Ν	/A
Stolen Property Offenses	6	Ν	/A
Theft From Building	2	Ν	/A
Theft From Motor Vehicle	81	Ν	/A
Theft of Motor Vehicle Parts/Accessories	1	Ν	/A
Weapon Law Violations	5	Ν	/A
Princeton SP	Index Offense Count 481	Crime Rate	Population

481

Turnpike - Mercer

Offense	Offense Count	Crime Rate (per	r 1,000 persons)
Destruction/Damage/Vandalism of Property	/ 1	N	I/A
Drug/Narcotic Violations	8	Ν	I/A
Simple Assault	1	Ν	I/A
Stolen Property Offenses	1	Ν	I/A
II Turnpike - Mercer	ndex Offense Count 0	Crime Rate	Population

<u>Mineral</u>

DNR - 2 - Mineral

Offense	Offense Count	Crime Rate (per	1,000 persons)
Drug/Narcotic Violations	5	N	/A
DNR - 2 - Mineral	Index Offense Count 0	Crime Rate	Population

Keyser PD

Offense	Offense Count	Crime Rate (per 1,000 persons)
Aggravated Assault	5	0.94
All Other Larceny	2	0.38
Burglary/Breaking & Entering	11	2.07
Destruction/Damage/Vandalism of Property	21	3.96
Drug Equipment Violations	5	0.94
Drug/Narcotic Violations	40	7.54
False Pretenses/Swindle/Confidence Game	3	0.57
Forcible Fondling	1	0.19
Forcible Rape	1	0.19
Robbery	1	0.19
Sexual Assault With An Object	2	0.38
Shoplifting	21	3.96
Simple Assault	41	7.73
Theft From Building	41	7.73
Theft From Motor Vehicle	27	5.09
Theft of Motor Vehicle Parts/Accessories	4	0.75

Keyser PD	Index Offense Count 113	Crime Rate 21.29	Population 5,307
Keyser SP			
Offense	Offense Count	Crime Rate (per	r 1,000 persons)
Aggravated Assault	20	N	I/A
All Other Larceny	91	Ν	I/A
Arson	1	Ν	I/A
Burglary/Breaking & Entering	61	Ν	I/A
Counterfeiting/Forgery	12	Ν	I/A
Credit Card/Automatic Teller Fraud	2	Ν	I/A
Destruction/Damage/Vandalism of Proper	rty 86	Ν	I/A
Drug Equipment Violations	2	Ν	I/A
Drug/Narcotic Violations	50	Ν	I/A
Embezzlement	4	Ν	I/A
Extortion/Blackmail	1	Ν	I/A
False Pretenses/Swindle/Confidence Gan	ne 41	Ν	I/A
Forcible Fondling	8	Ν	I/A
Forcible Rape	3	Ν	I/A
Impersonation	5	Ν	I/A
Intimidation	14	Ν	I/A
Kidnaping/Abduction	1	Ν	I/A
Motor Vehicle Theft	17	Ν	I/A
Robbery	3	Ν	I/A
Sexual Assault With An Object	1	Ν	I/A
Shoplifting	33	Ν	I/A
Simple Assault	77	Ν	I/A
Stolen Property Offenses	5	Ν	I/A
Theft From Building	3	Ν	I/A
Theft From Motor Vehicle	15	Ν	I/A
Theft of Motor Vehicle Parts/Accessories	6	Ν	I/A
Weapon Law Violations	3	Ν	I/A
Keyser SP	Index Offense Count 252	Crime Rate	Population

Mineral Co SO

Offense	Offense Count	Crime Rate (per 1,000 persons)
Aggravated Assault	16	0.76
All Other Larceny	10	0.48
Arson	4	0.19
Burglary/Breaking & Entering	43	2.05
Counterfeiting/Forgery	7	0.33
Credit Card/Automatic Teller Fraud	2	0.10
Destruction/Damage/Vandalism of Property	22	1.05
Drug Equipment Violations	4	0.19
Drug/Narcotic Violations	42	2.00
False Pretenses/Swindle/Confidence Game	8	0.38

Forcible Fondling	4	0.19	
Forcible Sodomy	1	0.05	
Intimidation	5	0.24	
Kidnaping/Abduction	1	0.05	
Motor Vehicle Theft	8	0.38	
Robbery	6	0.29	
Sexual Assault With An Object	1	0.05	
Shoplifting	36	1.71	
Simple Assault	118	5.62	
Stolen Property Offenses	2	0.10	
Theft From Building	40	1.90	
Theft From Motor Vehicle	18	0.86	
Theft of Motor Vehicle Parts/Accessories	1	0.05	
Weapon Law Violations	2	0.10	
	Index Offense Count	Crime Rate	Populatio

	Index Offense Count	Crime Rate	Population
Mineral Co SO	178	8.47	21,005

Potomac State College Police

Offense	Offense Count	Crime Rate (per	1,000 persons)
All Other Larceny	5	N	/A
Burglary/Breaking & Entering	6	Ν	/A
Credit Card/Automatic Teller Fraud	1	Ν	/A
Destruction/Damage/Vandalism of Propert	Y 3	Ν	/A
Drug/Narcotic Violations	14	Ν	/A
Potomac State College Police	Index Offense Count 11	Crime Rate	Population

Mingo

Gilbert SP

Dffense	Offense Count	Crime Rate (per 1,000 persons)
Aggravated Assault	5	N/A
All Other Larceny	17	N/A
Burglary/Breaking & Entering	9	N/A
Counterfeiting/Forgery	3	N/A
Destruction/Damage/Vandalism of Property	11	N/A
Drug/Narcotic Violations	14	N/A
False Pretenses/Swindle/Confidence Game	1	N/A
Intimidation	8	N/A
Murder and Nonnegligent Manslaughter	1	N/A
Pocket-picking	1	N/A
Purse-snatching	2	N/A
Simple Assault	8	N/A
Stolen Property Offenses	2	N/A
Theft of Motor Vehicle Parts/Accessories	2	N/A
Weapon Law Violations	2	N/A

	Index Offense Count	Crime Rate	Population
Gilbert SP	37		

Mingo Co SO

Offense	Offense Count	Crime Rate (per 1,000 persons)
Aggravated Assault	6	0.29
Burglary/Breaking & Entering	2	0.10
Destruction/Damage/Vandalism of Property	/ 9	0.43
Drug/Narcotic Violations	1	0.05
Intimidation	13	0.62
Kidnaping/Abduction	1	0.05
Motor Vehicle Theft	1	0.05
Robbery	1	0.05
Simple Assault	43	2.05
Theft From Motor Vehicle	1	0.05
Theft of Motor Vehicle Parts/Accessories	1	0.05
Weapon Law Violations	1	0.05
Mingo Co SO	ndex Offense Count 12	Crime Rate Population 0.57 20,930

Williamson PD

Offense	Offense Count	Crime Rate (per 1,000 persons)
Aggravated Assault	3	0.98
All Other Larceny	27	8.80
Burglary/Breaking & Entering	8	2.61
Counterfeiting/Forgery	1	0.33
Credit Card/Automatic Teller Fraud	3	0.98
Destruction/Damage/Vandalism of Property	16	5.21
Drug/Narcotic Violations	22	7.17
Embezzlement	1	0.33
False Pretenses/Swindle/Confidence Game	3	0.98
Forcible Fondling	1	0.33
Forcible Rape	1	0.33
Intimidation	1	0.33
Murder and Nonnegligent Manslaughter	1	0.33
Robbery	5	1.63
Sexual Assault With An Object	1	0.33
Shoplifting	1	0.33
Simple Assault	40	13.03
Theft From Building	2	0.65
Theft From Coin Operated Machine or Device	^{;€} 1	0.33
Theft From Motor Vehicle	1	0.33
Weapon Law Violations	4	1.30
Williamson PD	<u>dex Offense Count</u> 50	Crime RatePopulation16.293,069

Williamson SP

Offense	Offense Count	Crime Rate (per 1,000 persons)
Aggravated Assault	52	N/A
All Other Larceny	100	N/A
Arson	3	N/A
Burglary/Breaking & Entering	67	N/A
Counterfeiting/Forgery	6	N/A
Credit Card/Automatic Teller Fraud	1	N/A
Destruction/Damage/Vandalism of Property	y 74	N/A
Drug Equipment Violations	1	N/A
Drug/Narcotic Violations	36	N/A
False Pretenses/Swindle/Confidence Game	² 15	N/A
Forcible Fondling	4	N/A
Forcible Rape	4	N/A
Impersonation	21	N/A
Intimidation	43	N/A
Motor Vehicle Theft	28	N/A
Murder and Nonnegligent Manslaughter	1	N/A
Pornography/Obscene Material	1	N/A
Robbery	1	N/A
Sexual Assault With An Object	1	N/A
Shoplifting	1	N/A
Simple Assault	139	N/A
Statutory Rape	2	N/A
Stolen Property Offenses	3	N/A
Theft From Building	4	N/A
Theft From Motor Vehicle	9	N/A
Theft of Motor Vehicle Parts/Accessories	29	N/A
Weapon Law Violations	10	N/A
Williamson SP	ndex Offense Count	Crime Rate Population

Williamson SP

296

<u>Monongalia</u>

Granville PD

Offense	Offense Count	Crime Rate (per 1,000 persons)
Aggravated Assault	10	12.47
All Other Larceny	31	38.65
Burglary/Breaking & Entering	6	7.48
Counterfeiting/Forgery	2	2.49
Credit Card/Automatic Teller Fraud	4	4.99
Destruction/Damage/Vandalism of Property	10	12.47
Drug Equipment Violations	1	1.25
Drug/Narcotic Violations	12	14.96
Embezzlement	2	2.49
False Pretenses/Swindle/Confidence Game	3	3.74
Intimidation	2	2.49
Motor Vehicle Theft	1	1.25

Robbery	1	1.25	
Sexual Assault With An Object	1	1.25	
Shoplifting	88	109.73	
Simple Assault	2	2.49	
Theft From Building	2	2.49	
Theft From Motor Vehicle	1	1.25	
Cronville DD	Index Offense Count	Crime Rate	Population

	Index Offense Count	Crime Rate	Populat
Granville PD	140	174.56	802

Monongalia Co SO

Offense	Offense Count	Crime Rate (per 1,000 persons)
Aggravated Assault	74	1.19
All Other Larceny	241	3.88
Arson	1	0.02
Burglary/Breaking & Entering	81	1.30
Counterfeiting/Forgery	17	0.27
Credit Card/Automatic Teller Fraud	11	0.18
Destruction/Damage/Vandalism of Property	95	1.53
Drug/Narcotic Violations	45	0.72
Embezzlement	6	0.10
False Pretenses/Swindle/Confidence Game	18	0.29
Forcible Fondling	3	0.05
Forcible Rape	5	0.08
Impersonation	2	0.03
Intimidation	4	0.06
Motor Vehicle Theft	26	0.42
Murder and Nonnegligent Manslaughter	1	0.02
Pornography/Obscene Material	1	0.02
Robbery	3	0.05
Sexual Assault With An Object	3	0.05
Shoplifting	55	0.89
Simple Assault	16	0.26
Stolen Property Offenses	4	0.06
Theft From Building	3	0.05
Theft From Motor Vehicle	11	0.18
Weapon Law Violations	7	0.11

	Index Offense Count	Crime Rate	Population
Monongalia Co SO	500	8.05	62,112

Morgantown PD

Offense	Offense Count	Crime Rate (per 1,000 persons)
Aggravated Assault	42	1.34
All Other Larceny	240	7.64
Arson	3	0.10
Burglary/Breaking & Entering	222	7.07
Counterfeiting/Forgery	31	0.99
Credit Card/Automatic Teller Fraud	28	0.89

Destruction/Damage/Vandalism of Property	340	10.83
Drug Equipment Violations	15	0.48
Drug/Narcotic Violations	95	3.02
Embezzlement	13	0.41
Extortion/Blackmail	1	0.03
False Pretenses/Swindle/Confidence Game	25	0.80
Forcible Fondling	13	0.41
Forcible Rape	3	0.10
Forcible Sodomy	17	0.54
Impersonation	2	0.06
Intimidation	41	1.31
Motor Vehicle Theft	27	0.86
Pocket-picking	1	0.03
Purse-snatching	7	0.22
Robbery	34	1.08
Sexual Assault With An Object	4	0.13
Shoplifting	210	6.69
Simple Assault	149	4.74
Stolen Property Offenses	21	0.67
Theft From Building	29	0.92
Theft From Coin Operated Machine or Device	1	0.03
Theft From Motor Vehicle	123	3.92
Theft of Motor Vehicle Parts/Accessories	29	0.92
Weapon Law Violations	23	0.73

	Index Offense Count	Crime Rate	Population
Morgantown PD	968	30.82	31,406

Morgantown SP

Offense	Offense Count	Crime Rate (per 1,000 persons)
Aggravated Assault	24	N/A
All Other Larceny	227	N/A
Arson	2	N/A
Burglary/Breaking & Entering	139	N/A
Counterfeiting/Forgery	32	N/A
Destruction/Damage/Vandalism of Property	270	N/A
Drug Equipment Violations	3	N/A
Drug/Narcotic Violations	63	N/A
Embezzlement	8	N/A
Extortion/Blackmail	1	N/A
False Pretenses/Swindle/Confidence Game	28	N/A
Forcible Fondling	9	N/A
Forcible Rape	6	N/A
Forcible Sodomy	3	N/A
Impersonation	3	N/A
Incest	1	N/A
Intimidation	50	N/A
Kidnaping/Abduction	2	N/A

Motor Vehicle Theft	37	Ν	/A
Pornography/Obscene Material	1	Ν	/A
Robbery	6	Ν	/A
Sexual Assault With An Object	6	Ν	/A
Shoplifting	97	Ν	/A
Simple Assault	167	Ν	/A
Statutory Rape	1	Ν	/A
Stolen Property Offenses	2	Ν	/A
Theft From Building	4	Ν	/A
Theft From Coin Operated Machine or Dev	vice 1	Ν	/A
Theft From Motor Vehicle	197	Ν	/A
Theft of Motor Vehicle Parts/Accessories	8	Ν	/A
Weapon Law Violations	5	Ν	/A
Wire Fraud	2	Ν	/A
Morgantown SP	Index Offense Count 746	Crime Rate	Population

Population

Star City PD

Offense	Offense Count	Crime Rate (per 1,000 persons)
Aggravated Assault	5	2.63
Burglary/Breaking & Entering	2	1.05
Counterfeiting/Forgery	1	0.53
Credit Card/Automatic Teller Fraud	2	1.05
Destruction/Damage/Vandalism of Property	3	1.58
Drug/Narcotic Violations	2	1.05
False Pretenses/Swindle/Confidence Game	3	1.58
Robbery	2	1.05
Shoplifting	4	2.10
Theft From Building	1	0.53
Theft From Motor Vehicle	2	1.05
Weapon Law Violations	3	1.58

	Index Offense Count	Crime Rate	Population
Star City PD	16	8.40	1,904

WV University - Police

Offense	Offense Count	Crime Rate (per 1,000 persons)
Aggravated Assault	15	N/A
All Other Larceny	26	N/A
Arson	1	N/A
Burglary/Breaking & Entering	2	N/A
Counterfeiting/Forgery	4	N/A
Credit Card/Automatic Teller Fraud	1	N/A
Destruction/Damage/Vandalism of Property	58	N/A
Drug/Narcotic Violations	121	N/A
False Pretenses/Swindle/Confidence Game	2	N/A
Forcible Fondling	1	N/A
Forcible Rape	4	N/A

Intimidation	13	N	Ά
Motor Vehicle Theft	2	N	Ά
Robbery	1	N	Ά
Sexual Assault With An Object	1	N	Ά
Simple Assault	14	N	Ά
Stolen Property Offenses	1	N	Ά
Theft From Building	97	N	Ά
Theft From Coin Operated Machine or D	evice 1	N	Ά
Theft From Motor Vehicle	14	N	Ά
Weapon Law Violations	1	N	Ά
WV University - Police	Index Offense Count 162	Crime Rate	Population

Monroe

Alderson PD

Offense	Offense Count	Crime Rate (per	1,000 persons)
All Other Larceny	7	7.12	
Destruction/Damage/Vandalism of Property	3	3.05	
Drug/Narcotic Violations	10	10.17	
False Pretenses/Swindle/Confidence Game	3	3.05	
Intimidation	2	2.03	
Shoplifting	3	3.05	
Simple Assault	5	5.09	
Theft From Building	3	3.05	
Alderson PD	ndex Offense Count		Population
	13	13.22	983

Monroe Co SO

Offense	Offense Count	Crime Rate (per 1,000 persons)
Aggravated Assault	7	0.53
All Other Larceny	16	1.21
Burglary/Breaking & Entering	30	2.27
Destruction/Damage/Vandalism of Property	29	2.19
Drug/Narcotic Violations	6	0.45
False Pretenses/Swindle/Confidence Game	2	0.15
Impersonation	2	0.15
Intimidation	10	0.76
Shoplifting	2	0.15
Simple Assault	22	1.66
Theft From Building	22	1.66
Theft From Coin Operated Machine or Devic	e 3	0.23
Theft From Motor Vehicle	12	0.91
Theft of Motor Vehicle Parts/Accessories	1	0.08
Monroe Co SO	<u>dex Offense Count</u> 93	Crime RatePopulation7.0213,240

Union SP

Offense	Offense Count	Crime Rate (per 1,00	0 persons)
Aggravated Assault	10	N/A	
All Other Larceny	25	N/A	
Arson	1	N/A	
Burglary/Breaking & Entering	22	N/A	
Counterfeiting/Forgery	4	N/A	
Credit Card/Automatic Teller Fraud	4	N/A	
Destruction/Damage/Vandalism of Property	12	N/A	
Drug/Narcotic Violations	10	N/A	
False Pretenses/Swindle/Confidence Game	7	N/A	
Forcible Fondling	1	N/A	
Forcible Rape	3	N/A	
Impersonation	5	N/A	
Incest	1	N/A	
Intimidation	4	N/A	
Motor Vehicle Theft	8	N/A	
Murder and Nonnegligent Manslaughter	1	N/A	
Pornography/Obscene Material	3	N/A	
Simple Assault	20	N/A	
Stolen Property Offenses	2	N/A	
Theft From Building	1	N/A	
Theft From Motor Vehicle	7	N/A	
Theft of Motor Vehicle Parts/Accessories	3	N/A	
Weapon Law Violations	4	N/A	
Union SP	ndex Offense Count 80	Crime Rate Po	pulation

80

<u>Morgan</u>

Berkeley Springs (BATH) PD

Offense	Offense Count	Crime Rate (per	1,000 persons)
Counterfeiting/Forgery	1	1.63	
Berkeley Springs (BATH) PD	Index Offense Count 0	<u>Crime Rate</u> 0.00	Population 614
Berkeley Springs SP			
Offense	Offense Count	Crime Rate (per	1,000 persons)
Aggravated Assault	6	N	/A
All Other Larceny	40	N	/Α
Arson	1	N	/Α
Burglary/Breaking & Entering	42	N	/Α
Counterfeiting/Forgery	8	N	/Α
Destruction/Damage/Vandalism of Proper	ty 43	N	/A
Drug Equipment Violations	5	N	/A
Drug/Narcotic Violations	30	N	/A

False Pretenses/Swindle/Confidence Gar	no 44	N//A
Forcible Fondling		N/A
-	1	N/A
Forcible Rape	2	N/A
Impersonation	4	N/A
Intimidation	12	N/A
Kidnaping/Abduction	1	N/A
Motor Vehicle Theft	5	N/A
Pornography/Obscene Material	2	N/A
Shoplifting	8	N/A
Simple Assault	35	N/A
Statutory Rape	1	N/A
Stolen Property Offenses	1	N/A
Theft From Building	2	N/A
Theft From Motor Vehicle	6	N/A
Weapon Law Violations	2	N/A
Berkeley Springs SP	Index Offense Count 111	Crime Rate Population
DNR - 2 - Morgan		
Offense	Offense Count	Crime Rate (per 1,000 persons)
Weapon Law Violations	1	N/A
DNR - 2 - Morgan	Index Offense Count 0	Crime Rate Population

Morgan Co SO

Offense	Offense Count	Crime Rate (per 1,000 persons)
Aggravated Assault	33	2.02
All Other Larceny	35	2.14
Arson	1	0.06
Burglary/Breaking & Entering	24	1.47
Destruction/Damage/Vandalism of Property	19	1.16
Drug Equipment Violations	1	0.06
Drug/Narcotic Violations	38	2.33
False Pretenses/Swindle/Confidence Game	2	0.12
Forcible Fondling	3	0.18
Forcible Rape	6	0.37
Impersonation	2	0.12
Incest	1	0.06
Intimidation	11	0.67
Motor Vehicle Theft	2	0.12
Murder and Nonnegligent Manslaughter	1	0.06
Pornography/Obscene Material	2	0.12
Robbery	1	0.06
Shoplifting	1	0.06
Simple Assault	4	0.24
Theft From Motor Vehicle	1	0.06
Weapon Law Violations	5	0.31

Morgan Co SO	Index Offense Count 104	Crime Rate 6.37	Population 16,330
Paw Paw PD			
Offense	Offense Count	Crime Rate (per	1,000 persons)
Aggravated Assault	2	4.02	
All Other Larceny	6	12.05	
Arson	1	2.01	
Burglary/Breaking & Entering	3	6.02	
Destruction/Damage/Vandalism of Propert	У 3	6.02	
False Pretenses/Swindle/Confidence Game	e 2	4.02	
Paw Paw PD	Index Offense Count 11	Crime Rate 22.09	Population 498

<u>Nicholas</u>

Offense	Offense Count	Crime Rate (per 1,000 persons
Aggravated Assault	120	5.83
All Other Larceny	138	6.70
Burglary/Breaking & Entering	51	2.48
Counterfeiting/Forgery	2	0.10
Credit Card/Automatic Teller Fraud	8	0.39
Destruction/Damage/Vandalism of Property	y 36	1.75
Drug Equipment Violations	12	0.58
Drug/Narcotic Violations	18	0.87
False Pretenses/Swindle/Confidence Game	9	0.44
Forcible Fondling	4	0.19
Forcible Rape	3	0.15
Incest	4	0.19
Intimidation	16	0.78
Motor Vehicle Theft	6	0.29
Murder and Nonnegligent Manslaughter	1	0.05
Pornography/Obscene Material	1	0.05
Robbery	4	0.19
Shoplifting	24	1.17
Simple Assault	23	1.12
Stolen Property Offenses	5	0.24
Theft From Motor Vehicle	1	0.05
Weapon Law Violations	4	0.19
Nicholas Co SO	<u>ndex Offense Count</u> 348	Crime Rate Population 16.89 20,598
Richwood SP		
Offense	Offense Count	

Offense	Offense Count	Crime Rate (per 1,000 persons)
Aggravated Assault	3	N/A
All Other Larceny	5	N/A

Burglary/Breaking & Entering	7	N/A
Counterfeiting/Forgery	3	N/A
Credit Card/Automatic Teller Fraud	3	N/A
Destruction/Damage/Vandalism of Property	4	N/A
Drug/Narcotic Violations	14	N/A
False Pretenses/Swindle/Confidence Game	8	N/A
Forcible Fondling	11	N/A
Intimidation	2	N/A
Motor Vehicle Theft	3	N/A
Simple Assault	7	N/A
Theft From Motor Vehicle	2	N/A
Theft of Motor Vehicle Parts/Accessories	2	N/A

	Index Offense Count	Crime Rate	Population
Richwood SP	22		

Summersville PD

Offense	Offense Count	Crime Rate (per 1,000 persons)
Aggravated Assault	27	7.57
All Other Larceny	40	11.21
Burglary/Breaking & Entering	12	3.36
Counterfeiting/Forgery	2	0.56
Credit Card/Automatic Teller Fraud	4	1.12
Destruction/Damage/Vandalism of Property	18	5.04
Drug Equipment Violations	5	1.40
Drug/Narcotic Violations	50	14.01
Embezzlement	1	0.28
False Pretenses/Swindle/Confidence Game	4	1.12
Impersonation	1	0.28
Intimidation	6	1.68
Motor Vehicle Theft	4	1.12
Shoplifting	84	23.54
Simple Assault	11	3.08
Stolen Property Offenses	2	0.56
Theft From Motor Vehicle	1	0.28
Weapon Law Violations	3	0.84
Summersville PD	<u>dex Offense Count</u> 168	Crime RatePopulation47.073,569

Summersville SP

Offense	Offense Count	Crime Rate (per 1,000 persons)
Aggravated Assault	5	N/A
All Other Larceny	29	N/A
Arson	1	N/A
Burglary/Breaking & Entering	9	N/A
Counterfeiting/Forgery	30	N/A
Credit Card/Automatic Teller Fraud	4	N/A
Destruction/Damage/Vandalism of Property	7	N/A

Drug Equipment Violations	3	N/A	
Drug/Narcotic Violations	69	N/A	
False Pretenses/Swindle/Confidence Gan	••	N/A	
Forcible Fondling	2	N/A	
Forcible Rape	2	N/A	
Impersonation	2	N/A	
Intimidation	- 7	N/A	
Motor Vehicle Theft	3	N/A	
Shoplifting	3	N/A	
Simple Assault	5	N/A	
Stolen Property Offenses	1	N/A	
Theft From Building	1	N/A	
Theft From Motor Vehicle	14	N/A	
Weapon Law Violations	3	N/A	
Summersville SP	Index Offense Count 66	Crime Rate Population	
tf Central WV Drug			
Offense	Offense Count	Crime Rate (per 1,000 persons)	
Aggravated Assault	1	N/A	
Drug/Narcotic Violations	106	N/A	
Weapon Law Violations	1	N/A	
tf Central WV Drug	Index Offense Count 1	Crime Rate Population	

<u>Ohio</u>

Ohio Co SO

Offense	Offense Count	Crime Rate (per 1,000 persons)
Aggravated Assault	20	1.87
All Other Larceny	51	4.77
Burglary/Breaking & Entering	72	6.73
Counterfeiting/Forgery	6	0.56
Credit Card/Automatic Teller Fraud	2	0.19
Destruction/Damage/Vandalism of Property	28	2.62
Drug/Narcotic Violations	36	3.36
Embezzlement	2	0.19
False Pretenses/Swindle/Confidence Game	12	1.12
Forcible Fondling	2	0.19
Forcible Rape	3	0.28
Impersonation	1	0.09
Intimidation	7	0.65
Kidnaping/Abduction	1	0.09
Motor Vehicle Theft	9	0.84
Robbery	1	0.09
Shoplifting	119	11.12
Simple Assault	35	3.27

Stolen Property Offenses	1	0.09	
Theft From Building	17	1.59	
Theft From Coin Operated Machine or Dev		0.19	
Theft From Motor Vehicle	14	1.31	
Weapon Law Violations	4	0.37	
	-		
Ohio Co SO	Index Offense Count 308	<u>Crime Rate</u> 28.78	Population 10,701
tf Ohio Valley Drug & Vio Crim	ne		
Offense	Offense Count	Crime Rate (per	^r 1,000 persons)
Aggravated Assault	1		//A
Drug Equipment Violations	3		//A
Drug/Narcotic Violations	126		//A
tf Ohio Valley Drug & Vio Crime	Index Offense Count	Crime Rate	Population
	•		
West Liberty PD			
Offense	Offense Count	Crime Rate (per	r 1,000 persons)
Theft From Building	1	0.65	
	Index Offense Count	Crime Rate	Population
West Liberty PD	1	0.65	1,538
Wheeling PD	o <i>"</i> o i		
Offense	Offense Count		r 1,000 persons)
Aggravated Assault	173	6.10	
All Other Larceny	324	11.43	
Arson	1	0.04	
Assisting or Promoting Prostitution Burglary/Breaking & Entering	3	0.11	
Counterfeiting/Forgery	186	6.56	
Credit Card/Automatic Teller Fraud	22	0.78	
Destruction/Damage/Vandalism of Proper	31 tv 057	1.09	
Drug Equipment Violations		9.06	
Drug/Narcotic Violations	4	0.14	
Embezzlement	161 9	5.68 0.32	
False Pretenses/Swindle/Confidence Gam		1.52	
Forcible Fondling	6	0.21	
Forcible Rape	10	0.35	
Forcible Sodomy	1	0.04	
Impersonation	2	0.07	
Intimidation	85	3.00	
Kidnaping/Abduction	3	0.11	
Motor Vehicle Theft	28	0.99	
Murder and Nonnegligent Manslaughter	1	0.04	
Pornography/Obscene Material	2	0.07	
Prostitution	2	0.07	
Robbery	24	0.85	
		-	

Shoplifting	94	3.31	
Simple Assault	244	8.60	
Stolen Property Offenses	10	0.35	
Theft From Building	4	0.14	
Theft From Coin Operated Machine or De	vice 2	0.07	
Theft From Motor Vehicle	34	1.20	
Theft of Motor Vehicle Parts/Accessories	12	0.42	
Weapon Law Violations	18	0.63	
Wheeling PD	Index Offense Count 892	Crime Rate 31.46	Population 28,356

Wheeling SP

Offense	Offense Count	Crime Rate (per 1,000 persons)
Aggravated Assault	1	N/A
All Other Larceny	21	N/A
Assisting or Promoting Prostitution	2	N/A
Bribery	1	N/A
Burglary/Breaking & Entering	2	N/A
Counterfeiting/Forgery	1	N/A
Destruction/Damage/Vandalism of Property	′ 11	N/A
Drug/Narcotic Violations	124	N/A
Embezzlement	1	N/A
False Pretenses/Swindle/Confidence Game	15	N/A
Forcible Rape	2	N/A
Forcible Sodomy	1	N/A
Impersonation	2	N/A
Intimidation	10	N/A
Prostitution	2	N/A
Sexual Assault With An Object	1	N/A
Shoplifting	6	N/A
Simple Assault	12	N/A
Stolen Property Offenses	1	N/A
Theft From Building	1	N/A
Theft of Motor Vehicle Parts/Accessories	5	N/A
Weapon Law Violations	7	N/A
Wheeling SP	ndex Offense Count 38	Crime Rate Population

Pendleton

Franklin SP		
Offense	Offense Count	Crime Rate (per 1,000 persons)
Aggravated Assault	4	N/A
All Other Larceny	14	N/A
Burglary/Breaking & Entering	14	N/A
Counterfeiting/Forgery	2	N/A
Credit Card/Automatic Teller Fraud	1	N/A

Destruction/Damage/Vandalism of Prope	rty 11	Ν	/A
Drug Equipment Violations	5	N	/A
Drug/Narcotic Violations	9	Ν	/A
False Pretenses/Swindle/Confidence Gar	ne ₂	Ν	/A
Forcible Fondling	3	Ν	/A
Forcible Rape	2	Ν	/A
Intimidation	10	Ν	/A
Kidnaping/Abduction	1	Ν	/A
Motor Vehicle Theft	2	Ν	/A
Murder and Nonnegligent Manslaughter	1	Ν	/A
Shoplifting	5	N	/Α
Simple Assault	13	N	/Α
Stolen Property Offenses	1	N	/Α
Theft From Building	4	Ν	/A
Theft From Motor Vehicle	3	Ν	/Α
Weapon Law Violations	4	N	/Α
Franklin SP	Index Offense Count 49	Crime Rate	Population

Pleasants

Pleasants Co SO

Offense	Offense Count	Crime Rate (per 1,000 persons)
Aggravated Assault	2	0.35
All Other Larceny	10	1.74
Arson	1	0.17
Burglary/Breaking & Entering	4	0.70
Destruction/Damage/Vandalism of Property	2	0.35
False Pretenses/Swindle/Confidence Game	1	0.17
Forcible Rape	2	0.35
Forcible Sodomy	2	0.35
Motor Vehicle Theft	2	0.35
Shoplifting	2	0.35
Simple Assault	6	1.04
Theft From Building	2	0.35
Theft From Motor Vehicle	2	0.35

	Index Offense Count	Crime Rate	Population
Pleasants Co SO	26	4.52	5,747

St Marys SP

Offense	Offense Count	Crime Rate (per 1,000 persons)
Aggravated Assault	5	N/A
All Other Larceny	13	N/A
Burglary/Breaking & Entering	7	N/A
Credit Card/Automatic Teller Fraud	1	N/A
Destruction/Damage/Vandalism of Property	10	N/A
Drug Equipment Violations	1	N/A

Drug/Narcotic Violations	60	N/A
False Pretenses/Swindle/Confidence Gan	ne 5	N/A
Forcible Fondling	3	N/A
Forcible Rape	1	N/A
Intimidation	10	N/A
Motor Vehicle Theft	4	N/A
Simple Assault	24	N/A
Stolen Property Offenses	1	N/A
Weapon Law Violations	1	N/A
St Marys SP	Index Offense Count 30	Crime Rate Population

Pocahontas

Marlinton SP

Offense	Offense Count	Crime Rate (per 1,000 persons)
Aggravated Assault	4	N/A
All Other Larceny	33	N/A
Arson	3	N/A
Burglary/Breaking & Entering	30	N/A
Counterfeiting/Forgery	6	N/A
Destruction/Damage/Vandalism of Property	38	N/A
Drug Equipment Violations	2	N/A
Drug/Narcotic Violations	28	N/A
Embezzlement	1	N/A
False Pretenses/Swindle/Confidence Game	11	N/A
Forcible Fondling	1	N/A
Forcible Sodomy	1	N/A
Impersonation	1	N/A
Intimidation	14	N/A
Kidnaping/Abduction	1	N/A
Motor Vehicle Theft	3	N/A
Sexual Assault With An Object	1	N/A
Shoplifting	5	N/A
Simple Assault	34	N/A
Theft From Building	3	N/A
Theft From Coin Operated Machine or Devic	€ 1	N/A
Theft From Motor Vehicle	2	N/A
Marlinton SP	dex Offense Count	Crime Rate Population

	Index Offense Count	Crime Rate	Populatio
Marlinton SP	81		

Pocahontas Co SO

Offense	Offense Count	Crime Rate (per 1,000 persons)
Aggravated Assault	2	0.26
All Other Larceny	11	1.44
Arson	1	0.13
Burglary/Breaking & Entering	2	0.26

Counterfeiting/Forgery	1	0.13	
Destruction/Damage/Vandalism of Proper	rty 6	0.79	
Drug Equipment Violations	4	0.52	
Drug/Narcotic Violations	4	0.52	
False Pretenses/Swindle/Confidence Gan	ne 3	0.39	
Impersonation	1	0.13	
Intimidation	5	0.66	
Motor Vehicle Theft	2	0.26	
Shoplifting	1	0.13	
Simple Assault	15	1.97	
Theft From Building	1	0.13	
Theft From Motor Vehicle	2	0.26	
Theft of Motor Vehicle Parts/Accessories	1	0.13	
Weapon Law Violations	1	0.13	
Pocahontas Co SO	Index Offense Count 22	Crime Rate 2.88	Population 7,633

Preston

Kingwood PD

Offense	Offense Count	Crime Rate (per	1,000 persons)
All Other Larceny	1	0.34	
Burglary/Breaking & Entering	2	0.68	
Embezzlement	1	0.34	
False Pretenses/Swindle/Confidence Game	1	0.34	
Kingwood PD	dex Offense Count 3	Crime Rate 1.01	Population 2,960

Kingwood SP

Offense	Offense Count	Crime Rate (per 1,000 persons)
Aggravated Assault	9	N/A
All Other Larceny	65	N/A
Arson	2	N/A
Burglary/Breaking & Entering	53	N/A
Counterfeiting/Forgery	11	N/A
Destruction/Damage/Vandalism of Property	76	N/A
Drug Equipment Violations	1	N/A
Drug/Narcotic Violations	110	N/A
Embezzlement	2	N/A
False Pretenses/Swindle/Confidence Game	21	N/A
Forcible Fondling	3	N/A
Forcible Rape	3	N/A
Forcible Sodomy	1	N/A
Impersonation	3	N/A
Intimidation	15	N/A
Kidnaping/Abduction	2	N/A
Motor Vehicle Theft	13	N/A

Pornography/Obscene Material	1	N/A
Sexual Assault With An Object	1	N/A
Shoplifting	45	N/A
Simple Assault	74	N/A
Stolen Property Offenses	2	N/A
Theft From Building	2	N/A
Theft From Motor Vehicle	25	N/A
Weapon Law Violations	7	N/A
Kingwood SP	Index Offense Count 215	Crime Rate Population

Preston Co SO

Offense	Offense Count	Crime Rate (per	1,000 persons)
Aggravated Assault	42	1.53	
All Other Larceny	64	2.34	
Arson	1	0.04	
Burglary/Breaking & Entering	52	1.90	
Counterfeiting/Forgery	5	0.18	
Credit Card/Automatic Teller Fraud	2	0.07	
Destruction/Damage/Vandalism of Proper	ty 27	0.99	
Drug/Narcotic Violations	37	1.35	
False Pretenses/Swindle/Confidence Gam	e 3	0.11	
Forcible Fondling	1	0.04	
Forcible Rape	3	0.11	
Intimidation	23	0.84	
Kidnaping/Abduction	1	0.04	
Motor Vehicle Theft	19	0.69	
Robbery	1	0.04	
Shoplifting	11	0.40	
Simple Assault	6	0.22	
Stolen Property Offenses	3	0.11	
Theft From Building	3	0.11	
Theft From Coin Operated Machine or Dev	/ice 1	0.04	
Theft From Motor Vehicle	24	0.88	
Weapon Law Violations	8	0.29	
Preston Co SO	Index Offense Count 220	Crime Rate 8.03	Population 27,406
Reedsville PD			
Offense	Offense Count	Crime Rate (per	1,000 persons)
Shoplifting	1	1.67	
Reedsville PD	Index Offense Count 1	<u>Crime Rate</u> 1.67	Population 600

Putnam

DNR - 5 - Putnam

Offense	Offense Count	Crime Rate (per 1,000 persons	
Drug/Narcotic Violations	1	N/A	
Weapon Law Violations	1	N/A	
DNR - 5 - Putnam	Index Offense Count 0	Crime Rate	Population
Eleanor PD			
Offense	Offense Count	Crime Rate (per	1,000 persons)
Aggravated Assault	2	1.28	
All Other Larceny	2	1.28	
Burglary/Breaking & Entering	1	0.64	
Drug/Narcotic Violations	1	0.64	
Eleanor PD	Index Offense Count 5	Crime Rate 3.21	Population 1,559
Hurricane PD			
Offense	Offense Count	Crime Rate (per	1,000 persons)
Aggravated Assault	2	0.31	<u> </u>
All Other Larceny	58	9.09	
Assisting or Promoting Prostitution	2	0.31	
Burglary/Breaking & Entering	25	3.92	
Counterfeiting/Forgery	5	0.78	
Credit Card/Automatic Teller Fraud	5	0.78	
Destruction/Damage/Vandalism of F	Property 35	5.48	
Drug Equipment Violations	1	0.16	
Drug/Narcotic Violations	66	10.34	
Embezzlement	1	0.16	
False Pretenses/Swindle/Confidenc	e Game 7	1.10	
Forcible Rape	2	0.31	
Impersonation	4	0.63	
Intimidation	5	0.78	
Motor Vehicle Theft	3	0.47	
Sexual Assault With An Object	1	0.16	
Shoplifting	94	14.73	
Simple Assault	37	5.80	
Statutory Rape	1	0.16	
Stolen Property Offenses	5	0.78	
Theft From Building	4	0.63	
Theft From Motor Vehicle	18	2.82	
Theft of Motor Vehicle Parts/Access	sories 1	0.16	
Weapon Law Violations	1	0.16	
Wire Fraud	2	0.31	
Hurricane PD	Index Offense Count 207	Crime Rate 32.43	Population 6,382

Putnam Co SO

Offense

Offense Count

Crime Rate (per 1,000 persons)

Aggravated Assault		116	2.62
All Other Larceny		290	6.56
Arson		2	0.05
Burglary/Breaking & Ent	ering	65	1.47
Counterfeiting/Forgery		22	0.50
Credit Card/Automatic T	eller Fraud	11	0.25
Destruction/Damage/Var	ndalism of Property	102	2.31
Drug Equipment Violatio	ons	3	0.07
Drug/Narcotic Violations	5	36	0.81
Embezzlement		4	0.09
False Pretenses/Swindle	e/Confidence Game	15	0.34
Forcible Fondling		4	0.09
Forcible Rape		3	0.07
Impersonation		4	0.09
Intimidation		49	1.11
Kidnaping/Abduction		1	0.02
Motor Vehicle Theft		30	0.68
Pornography/Obscene M	laterial	3	0.07
Robbery		1	0.02
Shoplifting		37	0.84
Simple Assault		5	0.11
Stolen Property Offense	S	5	0.11
Theft From Motor Vehicl	e	31	0.70
Weapon Law Violations		2	0.05

	Index Offense Count	Crime Rate	Population
Putnam Co SO	573	12.96	44,225

Winfield PD

Offense

Offense	Offense Count	Crime Rate (per 1	,000 persons)
Aggravated Assault	4	1.71	
All Other Larceny	13	5.56	
Burglary/Breaking & Entering	2	0.86	
Counterfeiting/Forgery	4	1.71	
Destruction/Damage/Vandalism of Property	4	1.71	
Drug/Narcotic Violations	1	0.43	
Embezzlement	2	0.86	
Forcible Fondling	1	0.43	
Intimidation	10	4.28	
Motor Vehicle Theft	1	0.43	
Robbery	1	0.43	
Simple Assault	3	1.28	
Theft From Building	1	0.43	
Winfield PD	idex Offense Count 22	Crime Rate 9.41	Population 2,339
Winfield SP			

Offense Count

Crime Rate (per 1,000 persons)

Aggravated Assault	6	N/A
All Other Larceny	114	N/A
Arson	2	N/A
Burglary/Breaking & Entering	37	N/A
Counterfeiting/Forgery	36	N/A
Destruction/Damage/Vandalism of Proper	rty 29	N/A
Drug Equipment Violations	18	N/A
Drug/Narcotic Violations	81	N/A
Embezzlement	2	N/A
False Pretenses/Swindle/Confidence Gan	ne 15	N/A
Forcible Fondling	1	N/A
Forcible Rape	3	N/A
Forcible Sodomy	1	N/A
Impersonation	9	N/A
Intimidation	8	N/A
Motor Vehicle Theft	15	N/A
Pocket-picking	1	N/A
Pornography/Obscene Material	1	N/A
Robbery	4	N/A
Sexual Assault With An Object	2	N/A
Shoplifting	12	N/A
Simple Assault	24	N/A
Stolen Property Offenses	2	N/A
Theft From Motor Vehicle	14	N/A
Theft of Motor Vehicle Parts/Accessories	46	N/A
Weapon Law Violations	2	N/A
Winfield SP	Index Offense Count 252	Crime Rate Population

RALEIGH

Destruction/Damage/Vandalism of Property

BCI - Beckley

Offense	Offense Count	Crime Rate (per	r 1,000 persons)
Drug/Narcotic Violations	78	N/A	
Embezzlement	1	N/A	
BCI - Beckley	Index Offense Count 0	Crime Rate	Population
Beckley PD			
Offense	Offense Count	Crime Rate (per	r 1,000 persons)
Aggravated Assault	94	5.34	
All Other Larceny	390	22.17	
Arson	10	0.57	
Burglary/Breaking & Entering	314	17.85	
Counterfeiting/Forgery	43	2.44	
Credit Card/Automatic Teller Fraud	37	2.10	

485

27.57

Drug Equipment Violations	2	0.11
Drug/Narcotic Violations	443	25.18
Embezzlement	28	1.59
Extortion/Blackmail	1	0.06
False Pretenses/Swindle/Confidence Game	99	5.63
Forcible Fondling	11	0.63
Forcible Rape	19	1.08
Forcible Sodomy	1	0.06
Impersonation	27	1.53
Intimidation	155	8.81
Kidnaping/Abduction	7	0.40
Motor Vehicle Theft	31	1.76
Murder and Nonnegligent Manslaughter	1	0.06
Pocket-picking	3	0.17
Pornography/Obscene Material	1	0.06
Prostitution	5	0.28
Purse-snatching	5	0.28
Robbery	30	1.71
Sexual Assault With An Object	3	0.17
Shoplifting	596	33.88
Simple Assault	441	25.07
Statutory Rape	1	0.06
Stolen Property Offenses	10	0.57
Theft From Building	55	3.13
Theft From Coin Operated Machine or Device	2	0.11
Theft From Motor Vehicle	182	10.35
Theft of Motor Vehicle Parts/Accessories	15	0.85
Weapon Law Violations	42	2.39
Welfare Fraud	1	0.06

	Index Offense Count	Crime Rate	Population
Beckley PD	1,737	98.73	17,593

Beckley SP

Offense	Offense Count	Crime Rate (per 1,000 persons)
Aggravated Assault	25	N/A
All Other Larceny	138	N/A
Arson	1	N/A
Burglary/Breaking & Entering	95	N/A
Counterfeiting/Forgery	61	N/A
Destruction/Damage/Vandalism of Property	109	N/A
Drug Equipment Violations	30	N/A
Drug/Narcotic Violations	181	N/A
Embezzlement	13	N/A
Extortion/Blackmail	2	N/A
False Pretenses/Swindle/Confidence Game	62	N/A
Forcible Fondling	4	N/A
Forcible Rape	4	N/A

Forcible Sodomy	1	Ν	/A
Impersonation	38	Ν	/A
Incest	1	Ν	/A
Intimidation	21	Ν	/A
Kidnaping/Abduction	1	Ν	/A
Motor Vehicle Theft	25	Ν	/A
Murder and Nonnegligent Manslaughter	2	Ν	/A
Pornography/Obscene Material	3	Ν	/A
Robbery	7	Ν	/A
Sexual Assault With An Object	2	Ν	/A
Shoplifting	45	Ν	/A
Simple Assault	77	Ν	/A
Stolen Property Offenses	24	Ν	/A
Theft From Building	1	Ν	/A
Theft From Motor Vehicle	21	Ν	/A
Theft of Motor Vehicle Parts/Accessories	76	Ν	/A
Weapon Law Violations	17	Ν	/A
Beckley SP	Index Offense Count 439	Crime Rate	Population

DNR - 4 - Raleigh

Offense	Offense Count	Crime Rate (pe	r 1,000 persons)
Drug/Narcotic Violations	4	Ν	I/A
DNR - 4 - Raleigh	Index Offense Count 0	Crime Rate	Population

Mabscott PD

Offense	Offense Count	Crime Rate (per 1	,000 persons)
Aggravated Assault	2	1.43	
All Other Larceny	2	1.43	
Burglary/Breaking & Entering	10	7.15	
Destruction/Damage/Vandalism of Property	′ 18	12.88	
Drug Equipment Violations	2	1.43	
Drug/Narcotic Violations	6	4.29	
Intimidation	8	5.72	
Motor Vehicle Theft	1	0.72	
Robbery	1	0.72	
Simple Assault	8	5.72	
Theft From Building	8	5.72	
Theft From Motor Vehicle	1	0.72	
Theft of Motor Vehicle Parts/Accessories	2	1.43	
Mabscott PD	ndex Offense Count 27	<u>Crime Rate</u> 19.31	Population 1,398
Raleigh Co SO			
Offense	Offense Count	Crime Rate (per 1	,000 persons)
Aggravated Assault	97	1.66	

All Other Larceny	411	7.03
Arson	4	0.07
Burglary/Breaking & Entering	462	7.90
Counterfeiting/Forgery	39	0.67
Credit Card/Automatic Teller Fraud	2	0.03
Destruction/Damage/Vandalism of Property	352	6.02
Drug/Narcotic Violations	94	1.61
Embezzlement	15	0.26
False Pretenses/Swindle/Confidence Game	58	0.99
Forcible Fondling	10	0.17
Forcible Rape	6	0.10
Forcible Sodomy	1	0.02
Impersonation	25	0.43
Intimidation	65	1.11
Kidnaping/Abduction	1	0.02
Motor Vehicle Theft	82	1.40
Murder and Nonnegligent Manslaughter	3	0.05
Purse-snatching	1	0.02
Robbery	26	0.44
Sexual Assault With An Object	10	0.17
Shoplifting	127	2.17
Simple Assault	301	5.15
Statutory Rape	4	0.07
Stolen Property Offenses	37	0.63
Theft From Building	7	0.12
Theft From Motor Vehicle	96	1.64
Theft of Motor Vehicle Parts/Accessories	5	0.09
Weapon Law Violations	23	0.39

	Index Offense Count	Crime Rate	Population
Raleigh Co SO	1,323	22.62	58,494

Sophia PD

Offense	Offense Count	Crime Rate (per 1,000 persons)
All Other Larceny	13	9.73
Burglary/Breaking & Entering	10	7.49
Counterfeiting/Forgery	2	1.50
Destruction/Damage/Vandalism of Property	24	17.96
Drug/Narcotic Violations	7	5.24
Embezzlement	1	0.75
False Pretenses/Swindle/Confidence Game	2	1.50
Intimidation	6	4.49
Motor Vehicle Theft	1	0.75
Robbery	1	0.75
Shoplifting	11	8.23
Simple Assault	10	7.49
Theft From Building	2	1.50
Theft From Coin Operated Machine or Device	^e 1	0.75

Theft From Motor Vehicle	19	14.22	
Theft of Motor Vehicle Parts/Accessories	3	2.25	
Sophia PD	Index Offense Count 61	Crime Rate 45.66	Population 1,336
Turnpike - Raleigh			
Offense	Offense Count	Crime Rate (per	1,000 persons)
All Other Larceny	6	N	/A
Counterfeiting/Forgery	4	N	/Α
Destruction/Damage/Vandalism of Propert	ty 5	N	/Α
Drug Equipment Violations	1	N	/Α
Drug/Narcotic Violations	50	N	/Α
False Pretenses/Swindle/Confidence Gam	e 1	N	/Α
Motor Vehicle Theft	1	N	/Α
Simple Assault	3	N	/Α
Stolen Property Offenses	5	N	/Α
Theft From Motor Vehicle	1	N	/Α
Weapon Law Violations	2	N	/Α
Turnpike - Raleigh	Index Offense Count 8	Crime Rate	Population

Randolph

Elkins PD

Offense	Offense Count	Crime Rate (per 1,000 persons)
Aggravated Assault	61	8.49
All Other Larceny	175	24.36
Burglary/Breaking & Entering	57	7.94
Counterfeiting/Forgery	6	0.84
Credit Card/Automatic Teller Fraud	3	0.42
Destruction/Damage/Vandalism of Property	141	19.63
Drug Equipment Violations	1	0.14
Drug/Narcotic Violations	15	2.09
False Pretenses/Swindle/Confidence Game	3	0.42
Forcible Fondling	2	0.28
Forcible Rape	1	0.14
Intimidation	4	0.56
Motor Vehicle Theft	3	0.42
Robbery	6	0.84
Shoplifting	35	4.87
Simple Assault	24	3.34
Theft From Motor Vehicle	16	2.23
Weapon Law Violations	2	0.28
Elkins PD	idex Offense Count 354	Crime Rate Population 49.28 7,183

Elkins SP

Offense	Offense Count	Crime Rate (per 1,000 persons)
Aggravated Assault	16	N/A
All Other Larceny	128	N/A
Arson	2	N/A
Assisting or Promoting Prostitution	1	N/A
Burglary/Breaking & Entering	78	N/A
Counterfeiting/Forgery	22	N/A
Credit Card/Automatic Teller Fraud	5	N/A
Destruction/Damage/Vandalism of Property	/ 83	N/A
Drug Equipment Violations	4	N/A
Drug/Narcotic Violations	109	N/A
Embezzlement	7	N/A
False Pretenses/Swindle/Confidence Game) 16	N/A
Forcible Fondling	7	N/A
Forcible Rape	4	N/A
Forcible Sodomy	3	N/A
Impersonation	5	N/A
Incest	2	N/A
Intimidation	36	N/A
Kidnaping/Abduction	1	N/A
Motor Vehicle Theft	12	N/A
Pocket-picking	1	N/A
Prostitution	1	N/A
Robbery	2	N/A
Sexual Assault With An Object	3	N/A
Shoplifting	68	N/A
Simple Assault	65	N/A
Stolen Property Offenses	11	N/A
Theft From Building	3	N/A
Theft From Motor Vehicle	7	N/A
Weapon Law Violations	14	N/A
Elkins SP	ndex Offense Count 319	Crime Rate Population

Randolph Co SO

Offense	Offense Count	Crime Rate (per 1,000 persons)
Aggravated Assault	43	1.94
All Other Larceny	43	1.94
Burglary/Breaking & Entering	26	1.17
Counterfeiting/Forgery	1	0.05
Credit Card/Automatic Teller Fraud	3	0.14
Destruction/Damage/Vandalism of Property	20	0.90
Drug/Narcotic Violations	13	0.59
False Pretenses/Swindle/Confidence Game	1	0.05
Forcible Fondling	1	0.05
Intimidation	8	0.36
Motor Vehicle Theft	2	0.09

Pornography/Obscene Material	1	0.05	
Shoplifting	4	0.18	
Simple Assault	1	0.05	
Stolen Property Offenses	1	0.05	
Randolph Co SO	Index Offense Count 118	Crime Rate 5.32	Population 22,176

Ritchie

Harrisville PD

Offense	Offense Count	Crime Rate (per 1,	000 persons)
Aggravated Assault	1	0.55	
All Other Larceny	3	1.65	
Burglary/Breaking & Entering	1	0.55	
Destruction/Damage/Vandalism of Property	5	2.75	
Drug Equipment Violations	4	2.20	
Simple Assault	1	0.55	
Theft From Building	2	1.10	
Harrisville PD	ndex Offense Count 7	Crime Rate 3.85	Population 1,819

Harrisville SP

Offense	Offense Count	Crime Rate (per 1,000 persons)
Aggravated Assault	4	N/A
All Other Larceny	18	N/A
Burglary/Breaking & Entering	10	N/A
Counterfeiting/Forgery	2	N/A
Destruction/Damage/Vandalism of Property	18	N/A
Drug Equipment Violations	1	N/A
Drug/Narcotic Violations	19	N/A
False Pretenses/Swindle/Confidence Game	1	N/A
Forcible Fondling	4	N/A
Intimidation	5	N/A
Kidnaping/Abduction	1	N/A
Motor Vehicle Theft	3	N/A
Murder and Nonnegligent Manslaughter	1	N/A
Simple Assault	29	N/A
Theft From Building	3	N/A
Theft From Motor Vehicle	9	N/A
Weapon Law Violations	4	N/A
Harrisville SP	dex Offense Count 48	Crime Rate Population

Ritchie Co SO

Offense	Offense Count	Crime Rate (per 1,000 persons)
Aggravated Assault	4	0.55
All Other Larceny	11	1.52

Burglary/Breaking & Entering	14	1.93	
Counterfeiting/Forgery	3	0.41	
Destruction/Damage/Vandalism of Prope	rty 17	2.35	
Drug/Narcotic Violations	6	0.83	
Embezzlement	1	0.14	
False Pretenses/Swindle/Confidence Gan	ne 2	0.28	
Intimidation	4	0.55	
Murder and Nonnegligent Manslaughter	1	0.14	
Purse-snatching	1	0.14	
Sexual Assault With An Object	1	0.14	
Simple Assault	16	2.21	
Theft From Building	8	1.10	
Theft From Motor Vehicle	2	0.28	
Theft of Motor Vehicle Parts/Accessories	4	0.55	
Ritchie Co SO	Index Offense Count 45	<u>Crime Rate</u> 6.21	Population 7,243

Roane

DNR - 6 - Roane			
Offense	Offense Count	Crime Rate (per	r 1,000 persons)
Drug/Narcotic Violations	1	N	I/A
DNR - 6 - Roane	Index Offense Count 0	Crime Rate	Population

Roane Co SO

Offense	Offense Count	Crime Rate (per 1,000 persons)
Aggravated Assault	14	1.13
All Other Larceny	54	4.37
Counterfeiting/Forgery	5	0.40
Destruction/Damage/Vandalism of Property	/ 14	1.13
Drug/Narcotic Violations	11	0.89
False Pretenses/Swindle/Confidence Game	3	0.24
Forcible Fondling	2	0.16
Forcible Rape	2	0.16
Impersonation	1	0.08
Intimidation	3	0.24
Kidnaping/Abduction	1	0.08
Motor Vehicle Theft	7	0.57
Murder and Nonnegligent Manslaughter	2	0.16
Shoplifting	1	0.08
Simple Assault	33	2.67
Weapon Law Violations	1	0.08
Roane Co SO	ndex Offense Count 80	<u>Crime Rate</u> <u>Population</u> 6.47 12,364

Spencer PD

Offense	Offense Count	Crime Rate (per 1,000 persons)
All Other Larceny	25	11.17
Bribery	1	0.45
Burglary/Breaking & Entering	14	6.26
Counterfeiting/Forgery	5	2.23
Destruction/Damage/Vandalism of Proper	ty 8	3.57
Drug/Narcotic Violations	18	8.04
False Pretenses/Swindle/Confidence Gam	e 2	0.89
Forcible Rape	1	0.45
Intimidation	5	2.23
Motor Vehicle Theft	1	0.45
Sexual Assault With An Object	1	0.45
Shoplifting	62	27.70
Simple Assault	13	5.81
Theft From Building	6	2.68
Theft From Motor Vehicle	1	0.45
Spencer PD	Index Offense Count 110	<u>Crime Rate</u> <u>Population</u> 49.15 2,238

Spencer SP

Offense	Offense Count	Crime Rate (per 1,000 persons)
Aggravated Assault	6	N/A
All Other Larceny	15	N/A
Burglary/Breaking & Entering	13	N/A
Counterfeiting/Forgery	9	N/A
Destruction/Damage/Vandalism of Property	39	N/A
Drug Equipment Violations	11	N/A
Drug/Narcotic Violations	69	N/A
False Pretenses/Swindle/Confidence Game	9	N/A
Forcible Fondling	2	N/A
Forcible Rape	1	N/A
Intimidation	1	N/A
Kidnaping/Abduction	1	N/A
Motor Vehicle Theft	6	N/A
Pornography/Obscene Material	3	N/A
Sexual Assault With An Object	2	N/A
Shoplifting	8	N/A
Simple Assault	34	N/A
Stolen Property Offenses	4	N/A
Theft of Motor Vehicle Parts/Accessories	8	N/A
Weapon Law Violations	2	N/A
Spencer SP	ndex Offense Count 57	Crime Rate Population

Summers

Hinton PD

Offense	Offense Count	Crime Rate (per 1,000 persons)
Aggravated Assault	3	1.15
All Other Larceny	10	3.84
Arson	2	0.77
Assisting or Promoting Prostitution	1	0.38
Burglary/Breaking & Entering	33	12.67
Counterfeiting/Forgery	1	0.38
Credit Card/Automatic Teller Fraud	4	1.54
Destruction/Damage/Vandalism of Property	43	16.51
Drug/Narcotic Violations	20	7.68
False Pretenses/Swindle/Confidence Game	4	1.54
Forcible Fondling	1	0.38
Intimidation	4	1.54
Motor Vehicle Theft	3	1.15
Robbery	1	0.38
Shoplifting	17	6.53
Simple Assault	45	17.28
Stolen Property Offenses	60	23.04
Theft From Building	11	4.22
Theft From Motor Vehicle	10	3.84
Weapon Law Violations	2	0.77
Hinton PD	ndex Offense Count 88	Crime RatePopulation33.792,604

Hinton SP

ninton SP		
Offense	Offense Count	Crime Rate (per 1,000 persons)
Aggravated Assault	1	N/A
All Other Larceny	24	N/A
Burglary/Breaking & Entering	29	N/A
Counterfeiting/Forgery	2	N/A
Credit Card/Automatic Teller Fraud	1	N/A
Destruction/Damage/Vandalism of Property	14	N/A
Drug Equipment Violations	3	N/A
Drug/Narcotic Violations	111	N/A
False Pretenses/Swindle/Confidence Game	5	N/A
Forcible Rape	3	N/A
Forcible Sodomy	1	N/A
Impersonation	6	N/A
Incest	1	N/A
Intimidation	3	N/A
Kidnaping/Abduction	1	N/A
Motor Vehicle Theft	7	N/A
Shoplifting	1	N/A
Simple Assault	7	N/A
Theft From Motor Vehicle	13	N/A
Theft of Motor Vehicle Parts/Accessories	1	N/A
Weapon Law Violations	1	N/A

Hinton SP	Index Offense Count 79	Crime Rate	Population
Summers Co SO			
Offense	Offense Count	Crime Rate (per	1,000 persons)
Burglary/Breaking & Entering	1	0.09	
Destruction/Damage/Vandalism of Proper	ty 6	0.54	
False Pretenses/Swindle/Confidence Gam	e 1	0.09	
Intimidation	2	0.18	
Simple Assault	18	1.63	
Stolen Property Offenses	1	0.09	
	Index Offense Count	Crime Rate	Population

1

11,062

0.09

Taylor

Summers Co SO

Grafton PD

Offense	Offense Count	Crime Rate (per 1,000 persons)
Aggravated Assault	3	0.58
All Other Larceny	4	0.77
Burglary/Breaking & Entering	4	0.77
Destruction/Damage/Vandalism of Property	1	0.19
Drug/Narcotic Violations	8	1.54
False Pretenses/Swindle/Confidence Game	2	0.39
Intimidation	1	0.19
Shoplifting	2	0.39
Simple Assault	13	2.51
Theft From Motor Vehicle	2	0.39

	Index Offense Count	Crime Rate	Population
Grafton PD	15	2.89	5,183

Grafton SP

Offense	Offense Count	Crime Rate (per 1,000 persons)
All Other Larceny	1	N/A
Burglary/Breaking & Entering	2	N/A
Counterfeiting/Forgery	2	N/A
Destruction/Damage/Vandalism of Property	′ 1	N/A
Intimidation	2	N/A
Simple Assault	9	N/A
Theft From Building	1	N/A
Theft From Motor Vehicle	1	N/A
Theft of Motor Vehicle Parts/Accessories	1	N/A
Grafton SP	ndex Offense Count 6	Crime Rate Population
Taylor Co SO		
Offense	Offense Count	Crime Rate (per 1,000 persons)

All Other Larceny	6	0.51	
Burglary/Breaking & Entering	6	0.51	
Destruction/Damage/Vandalism of Prope	rty g	0.76	
False Pretenses/Swindle/Confidence Gan	ne 1	0.08	
Intimidation	3	0.25	
Motor Vehicle Theft	2	0.17	
Simple Assault	2	0.17	
Theft From Motor Vehicle	3	0.25	
Taylor Co SO	Index Offense Count 17	Crime Rate 1.44	Population 11,830

Tucker

Parsons SP

Offense	Offense Count	Crime Rate (per 1,000 persons)
Aggravated Assault	5	N/A
All Other Larceny	14	N/A
Burglary/Breaking & Entering	10	N/A
Counterfeiting/Forgery	2	N/A
Destruction/Damage/Vandalism of Property	21	N/A
Drug/Narcotic Violations	14	N/A
Embezzlement	2	N/A
False Pretenses/Swindle/Confidence Game	5	N/A
Forcible Fondling	1	N/A
Impersonation	1	N/A
Intimidation	14	N/A
Motor Vehicle Theft	3	N/A
Sexual Assault With An Object	1	N/A
Simple Assault	23	N/A
Theft From Building	2	N/A
Theft of Motor Vehicle Parts/Accessories	1	N/A
Weapon Law Violations	1	N/A
Parsons SP	ndex Offense Count 35	Crime Rate Population

Tyler

Sistersville PD

Offense	Offense Count	Crime Rate (per 1,000 persons)
Aggravated Assault	3	2.21
All Other Larceny	3	2.21
Burglary/Breaking & Entering	6	4.42
Counterfeiting/Forgery	1	0.74
Destruction/Damage/Vandalism of Property	9	6.63
False Pretenses/Swindle/Confidence Game	4	2.95
Intimidation	2	1.47
Pornography/Obscene Material	1	0.74

Robbery	1	0.74	
Shoplifting	1	0.74	
Simple Assault	6	4.42	
Theft From Motor Vehicle	1	0.74	
Theft of Motor Vehicle Parts/Accessories	1	0.74	

	Index Offense Count	Crime Rate	Population
Sistersville PD	16	11.79	1,357

Tyler Co SO

Offense	Offense Count	Crime Rate (per 1,000 persons)
Aggravated Assault	8	1.17
All Other Larceny	19	2.79
Arson	1	0.15
Burglary/Breaking & Entering	10	1.47
Counterfeiting/Forgery	2	0.29
Destruction/Damage/Vandalism of Property	27	3.96
Drug/Narcotic Violations	18	2.64
False Pretenses/Swindle/Confidence Game	2	0.29
Forcible Fondling	3	0.44
Forcible Rape	1	0.15
Forcible Sodomy	1	0.15
Intimidation	3	0.44
Murder and Nonnegligent Manslaughter	1	0.15
Pornography/Obscene Material	1	0.15
Shoplifting	3	0.44
Simple Assault	7	1.03
Theft From Building	5	0.73
Theft From Motor Vehicle	4	0.59
Theft of Motor Vehicle Parts/Accessories	2	0.29
Weapon Law Violations	3	0.44
Tyler Co SO	dex Offense Count 53	Crime RatePopulation7.786,810

UPSHUR

BCI -	Buckhannon
-------	------------

Offense	Offense Count	Crime Rate (per 1,000 persons)	
Drug/Narcotic Violations	10	N	I/A
BCI - Buckhannon	Index Offense Count 0	Crime Rate	Population
Buckhannon PD			
Offense	Offense Count	Crime Rate (pe	r 1,000 persons)
Aggravated Assault	6	1.06	
All Other Larceny	43	7.61	
Burglary/Breaking & Entering	33	5.84	
Counterfeiting/Forgery	2	0.35	

	Index Offense Count	Crime Rate	Popula
Weapon Law Violations	3	0.53	
Theft of Motor Vehicle Parts/Accessories	3	0.53	
Theft From Motor Vehicle	26	4.60	
Theft From Building	13	2.30	
Statutory Rape	1	0.18	
Simple Assault	48	8.50	
Shoplifting	122	21.60	
Purse-snatching	1	0.18	
Motor Vehicle Theft	9	1.59	
Kidnaping/Abduction	1	0.18	
Intimidation	5	0.89	
Forcible Rape	2	0.35	
False Pretenses/Swindle/Confidence Gan	ne 10	1.77	
Drug/Narcotic Violations	34	6.02	
Destruction/Damage/Vandalism of Proper	rty 75	13.28	

	Index Offense Count	Crime Rate	Population
Buckhannon PD	258	45.67	5,649

Buckhannon SP

Offense	Offense Count	Crime Rate (per 1,000 persons)
Aggravated Assault	8	N/A
All Other Larceny	57	N/A
Arson	2	N/A
Burglary/Breaking & Entering	25	N/A
Counterfeiting/Forgery	15	N/A
Destruction/Damage/Vandalism of Property	У 50	N/A
Drug Equipment Violations	7	N/A
Drug/Narcotic Violations	7	N/A
False Pretenses/Swindle/Confidence Game	e 11	N/A
Forcible Fondling	2	N/A
Forcible Sodomy	1	N/A
Impersonation	1	N/A
Incest	1	N/A
Intimidation	3	N/A
Motor Vehicle Theft	6	N/A
Robbery	1	N/A
Sexual Assault With An Object	1	N/A
Shoplifting	4	N/A
Simple Assault	35	N/A
Stolen Property Offenses	2	N/A
Theft From Motor Vehicle	4	N/A
Theft of Motor Vehicle Parts/Accessories	21	N/A
Weapon Law Violations	3	N/A
Buckhannon SP	ndex Offense Count 126	Crime Rate Population

Upshur Co SO

Offense	Offense Count	Crime Rate (per 1,000 persons)
All Other Larceny	27	1.43
Burglary/Breaking & Entering	17	0.90
Counterfeiting/Forgery	6	0.32
Credit Card/Automatic Teller Fraud	1	0.05
Destruction/Damage/Vandalism of Property	23	1.22
Drug/Narcotic Violations	13	0.69
False Pretenses/Swindle/Confidence Game	2	0.11
Impersonation	1	0.05
Intimidation	2	0.11
Motor Vehicle Theft	2	0.11
Simple Assault	39	2.07
Statutory Rape	2	0.11
Stolen Property Offenses	3	0.16
Theft From Building	5	0.26
Theft From Motor Vehicle	5	0.26
Theft of Motor Vehicle Parts/Accessories	2	0.11
Weapon Law Violations	2	0.11
Upshur Co SO	<u>dex Offense Count</u> 58	Crime RatePopulation3.0718,882

<u>Wayne</u>

Fort Gay PD

Offense	Offense Count	Crime Rate (per 1,000 persons)
All Other Larceny	6	8.73
Burglary/Breaking & Entering	2	2.91
Drug/Narcotic Violations	2	2.91
Motor Vehicle Theft	1	1.46
Robbery	1	1.46
Simple Assault	5	7.28
Theft From Building	1	1.46
Theft From Motor Vehicle	4	5.82
Fort Gay PD	Index Offense Count 15	Crime RatePopulation21.83687

Kenova PD

Offense	Offense Count	Crime Rate (per 1,000 persons)
Aggravated Assault	3	0.96
All Other Larceny	87	27.89
Arson	2	0.64
Burglary/Breaking & Entering	14	4.49
Counterfeiting/Forgery	2	0.64
Destruction/Damage/Vandalism of Property	30	9.62
Drug/Narcotic Violations	35	11.22
False Pretenses/Swindle/Confidence Game	6	1.92
Intimidation	7	2.24

Motor Vehicle Theft	3	0.96	
Robbery	2	0.64	
Sexual Assault With An Object	2	0.64	
Shoplifting	4	1.28	
Simple Assault	12	3.85	
Stolen Property Offenses	1	0.32	
Theft From Motor Vehicle	10	3.21	
Theft of Motor Vehicle Parts/Accessories	1	0.32	
Weapon Law Violations	1	0.32	
Kenova PD	Index Offense Count 124	<u>Crime Rate</u> 39.76	Population 3,119

Wayne Co SO

Offense	Offense Count	Crime Rate (per 1,000 persons)
Aggravated Assault	30	0.97
All Other Larceny	97	3.13
Arson	1	0.03
Burglary/Breaking & Entering	78	2.52
Counterfeiting/Forgery	1	0.03
Credit Card/Automatic Teller Fraud	6	0.19
Destruction/Damage/Vandalism of Property	23	0.74
Drug Equipment Violations	1	0.03
Drug/Narcotic Violations	14	0.45
False Pretenses/Swindle/Confidence Game	1	0.03
Forcible Fondling	1	0.03
Forcible Rape	2	0.06
Impersonation	1	0.03
Intimidation	4	0.13
Motor Vehicle Theft	7	0.23
Robbery	4	0.13
Shoplifting	2	0.06
Simple Assault	16	0.52
Stolen Property Offenses	2	0.06
Theft From Motor Vehicle	5	0.16
Wayne Co SO	ndex Offense Count 225	Crime RatePopulation7.2730,959

Wayne SP

Offense	Offense Count	Crime Rate (per 1,000 persons)
Aggravated Assault	17	N/A
All Other Larceny	158	N/A
Arson	2	N/A
Burglary/Breaking & Entering	104	N/A
Counterfeiting/Forgery	11	N/A
Credit Card/Automatic Teller Fraud	8	N/A
Destruction/Damage/Vandalism of Property	105	N/A
Drug/Narcotic Violations	32	N/A

Embezzlement	2	Ν	/A
Extortion/Blackmail	1	Ν	/A
False Pretenses/Swindle/Confidence Gar	ne 8	Ν	/A
Forcible Fondling	2	N	/A
Forcible Rape	4	N	/A
Forcible Sodomy	1	N	/A
Impersonation	4	N	/A
Intimidation	16	N	/A
Kidnaping/Abduction	1	N	/A
Motor Vehicle Theft	27	Ν	/A
Murder and Nonnegligent Manslaughter	2	Ν	/A
Pornography/Obscene Material	2	Ν	/A
Robbery	1	Ν	/A
Sexual Assault With An Object	1	Ν	/A
Shoplifting	10	Ν	/A
Simple Assault	68	Ν	/A
Stolen Property Offenses	3	Ν	/A
Theft From Building	15	N	/A
Theft From Motor Vehicle	26	N/A	
Theft of Motor Vehicle Parts/Accessories	41	N/A	
Weapon Law Violations	2	Ν	/A
Wayne SP	Index Offense Count 405	Crime Rate	Population

<u>Webster</u>

Upperglade SP

Offense	Offense Count	Crime Rate (per 1,000 persons)
Aggravated Assault	27	N/A
All Other Larceny	13	N/A
Burglary/Breaking & Entering	9	N/A
Counterfeiting/Forgery	3	N/A
Destruction/Damage/Vandalism of Property	19	N/A
Drug/Narcotic Violations	88	N/A
False Pretenses/Swindle/Confidence Game	2	N/A
Forcible Fondling	4	N/A
Impersonation	3	N/A
ntimidation	10	N/A
Motor Vehicle Theft	2	N/A
Sexual Assault With An Object	1	N/A
Shoplifting	4	N/A
Simple Assault	5	N/A
Stolen Property Offenses	1	N/A
Theft From Building	1	N/A
Theft From Motor Vehicle	3	N/A
Theft of Motor Vehicle Parts/Accessories	1	N/A
Weapon Law Violations	9	N/A

Upperglade SP

Wetzel

Hundred	SP
110110100	

Offense	Offense Count	Crime Rate (per 1,000 persons)
Aggravated Assault	4	N/A
All Other Larceny	14	N/A
Arson	1	N/A
Burglary/Breaking & Entering	19	N/A
Counterfeiting/Forgery	1	N/A
Destruction/Damage/Vandalism of Property	11	N/A
Drug/Narcotic Violations	5	N/A
Embezzlement	1	N/A
False Pretenses/Swindle/Confidence Game	6	N/A
Impersonation	1	N/A
Intimidation	2	N/A
Motor Vehicle Theft	3	N/A
Simple Assault	14	N/A
Theft From Building	4	N/A
Theft From Motor Vehicle	1	N/A
Theft of Motor Vehicle Parts/Accessories	3	N/A

Ind	ex Offense Count	Crime Rate	Population
	48		

New Martinsville PD

Hundred SP

Offense	Offense Count	Crime Rate (per 1	,000 persons)
Aggravated Assault	1	0.19	
All Other Larceny	5	0.94	
Burglary/Breaking & Entering	2	0.37	
Counterfeiting/Forgery	1	0.19	
Destruction/Damage/Vandalism of Property	′ 3	0.56	
False Pretenses/Swindle/Confidence Game	1	0.19	
Intimidation	1	0.19	
Sexual Assault With An Object	1	0.19	
Shoplifting	3	0.56	
Simple Assault	3	0.56	
Theft From Motor Vehicle	1	0.19	
	ndex Offense Count	Crime Rate	Population
New Martinsville PD	12	2.25	5,345
Paden City SP			

Offense	Offense Count	Crime Rate (per 1,000 persons)
Aggravated Assault	7	
All Other Larceny	23	N/A

1

60

Population

Burglary/Breaking & Entering	12	N/A
Counterfeiting/Forgery	2	N/A
Credit Card/Automatic Teller Fraud	1	N/A
Destruction/Damage/Vandalism of Propert	У 9	N/A
Drug/Narcotic Violations	6	N/A
Embezzlement	3	N/A
False Pretenses/Swindle/Confidence Game	e 2	N/A
Forcible Rape	4	N/A
Intimidation	7	N/A
Kidnaping/Abduction	1	N/A
Motor Vehicle Theft	4	N/A
Sexual Assault With An Object	2	N/A
Shoplifting	1	N/A
Simple Assault	12	N/A
Theft From Motor Vehicle	1	N/A
Theft of Motor Vehicle Parts/Accessories	1	N/A
Weapon Law Violations	4	N/A

Index Offense Count Crime Rate 53

Population

Wetzel Co SO

Paden City SP

Offense	Offense Count	Crime Rate (per 1,000 persons)
Aggravated Assault	2	0.22
All Other Larceny	11	1.23
Burglary/Breaking & Entering	2	0.22
Counterfeiting/Forgery	3	0.33
Destruction/Damage/Vandalism of Property	11	1.23
Drug/Narcotic Violations	2	0.22
Forcible Fondling	1	0.11
Incest	1	0.11
Intimidation	2	0.22
Kidnaping/Abduction	1	0.11
Sexual Assault With An Object	1	0.11
Simple Assault	13	1.45
Statutory Rape	1	0.11
Wetzel Co SO	dex Offense Count	
	15	1.67 8,958

Wirt

DNR - 6 - Wirt		
Offense	Offense Count	Crime Rate (per 1,000 perso
Drug/Narcotic Violations	1	N/A
DNR - 6 - Wirt	<u>Index Offense Count</u> 0	Crime Rate Population

Elizabeth SP

Offense	Offense Count	Crime Rate (per 1,000 persons)
Aggravated Assault	6	N/A
All Other Larceny	19	N/A
Arson	2	N/A
Burglary/Breaking & Entering	32	N/A
Counterfeiting/Forgery	3	N/A
Destruction/Damage/Vandalism of Property	21	N/A
Drug Equipment Violations	3	N/A
Drug/Narcotic Violations	35	N/A
False Pretenses/Swindle/Confidence Game	3	N/A
Forcible Fondling	4	N/A
Forcible Rape	1	N/A
Forcible Sodomy	2	N/A
Impersonation	1	N/A
Intimidation	10	N/A
Kidnaping/Abduction	1	N/A
Motor Vehicle Theft	4	N/A
Pornography/Obscene Material	1	N/A
Robbery	1	N/A
Sexual Assault With An Object	2	N/A
Shoplifting	2	N/A
Simple Assault	23	N/A
Stolen Property Offenses	3	N/A
Theft From Building	3	N/A
Theft From Coin Operated Machine or Devic	e 2	N/A
Theft From Motor Vehicle	5	N/A
Theft of Motor Vehicle Parts/Accessories	3	N/A
Weapon Law Violations	2	N/A

Index Offense Count Crime Rate 78

Population

Elizabeth SP

Wirt Co SO		
Offense	Offense Count	Crime Rate (per 1,000 persons)
Aggravated Assault	6	1.02
All Other Larceny	16	2.72
Arson	1	0.17
Burglary/Breaking & Entering	15	2.55
Counterfeiting/Forgery	2	0.34
Destruction/Damage/Vandalism of Property	14	2.38
Drug/Narcotic Violations	1	0.17
False Pretenses/Swindle/Confidence Game	3	0.51
Incest	1	0.17
Intimidation	4	0.68
Motor Vehicle Theft	2	0.34
Shoplifting	1	0.17
Stolen Property Offenses	2	0.34
Theft From Building	1	0.17

Theft From Motor Vehicle	4	0.68	
Theft of Motor Vehicle Parts/Accessories	3	0.51	
Weapon Law Violations	1	0.17	
Wirt Co SO	Index Offense Count 48	Crime Rate 8.17	Population 5,877

DNR - 6 - Wood			
Dffense	Offense Count	Crime Rate (per	r 1,000 persons
Drug/Narcotic Violations	8		I/A
DNR - 6 - Wood	ndex Offense Count 0	Crime Rate	Population
Parkersburg PD			
Dffense	Offense Count	Crime Rate (per	r 1,000 persons
Aggravated Assault	97	3.11	
All Other Larceny	499	15.99	
Arson	27	0.87	
Burglary/Breaking & Entering	348	11.15	
Counterfeiting/Forgery	37	1.19	
Credit Card/Automatic Teller Fraud	49	1.57	
Destruction/Damage/Vandalism of Property		14.39	
Drug Equipment Violations	8	0.26	
Drug/Narcotic Violations	207	6.63	
Embezzlement	6	0.19	
False Pretenses/Swindle/Confidence Game	73	2.34	
Forcible Fondling	13	0.42	
Forcible Rape	23	0.74	
Forcible Sodomy	1	0.03	
Impersonation	10	0.32	
Intimidation	69	2.21	
Kidnaping/Abduction	15	0.48	
Motor Vehicle Theft	64	2.05	
Pornography/Obscene Material	3	0.10	
Purse-snatching	2	0.06	
Robbery	12	0.38	
Shoplifting	294	9.42	
Simple Assault	412	13.20	
Stolen Property Offenses	5	0.16	
Theft From Building	55	1.76	
Theft From Coin Operated Machine or Devic		0.10	
Theft From Motor Vehicle	201	6.44	
Theft of Motor Vehicle Parts/Accessories	10	0.32	
Weapon Law Violations	21	0.67	
Welfare Fraud	1	0.03	

Parkersburg PD	Index Offense Count 1,608	Crime Rate 51.53	Population 31,207
Parkersburg SP			
Offense	Offense Count	Crime Rate (per	1,000 persons)
Aggravated Assault	8	N	/A
All Other Larceny	66	Ν	/A
Bribery	1	Ν	/A
Burglary/Breaking & Entering	40	Ν	/A
Counterfeiting/Forgery	10	Ν	/A
Destruction/Damage/Vandalism of Proper	ty 36	N	/A
Drug Equipment Violations	14	N	/A
Drug/Narcotic Violations	97	N	/A
Embezzlement	2	N	/A
False Pretenses/Swindle/Confidence Gam	ne 14	N	/A
Forcible Fondling	2	N	/A
Impersonation	1	N	/A
Intimidation	9	N	/A
Kidnaping/Abduction	1	N	/A
Motor Vehicle Theft	7	N	/A
Sexual Assault With An Object	1	N	/A
Shoplifting	7	N	/A
Simple Assault	16	N	/A
Stolen Property Offenses	10	N	/A
Theft From Building	1	N	/A
Theft From Motor Vehicle	8	N	/A
Weapon Law Violations	5	N/A	
Wire Fraud	1	N	/A
Parkersburg SP	Index Offense Count 137	Crime Rate	<u>Population</u>

tf Parkersburg Vio Crime Narc

Offense	Offense Count	Crime Rate (per	1,000 persons)
Drug/Narcotic Violations	40	N	/A
Weapon Law Violations	1	N	/A
tf Parkersburg Vio Crime Narc	Index Offense Count 0	Crime Rate	Population

Vienna PD

Offense	Offense Count	Crime Rate (per 1,000 persons)
Aggravated Assault	9	0.84
All Other Larceny	107	10.03
Arson	1	0.09
Assisting or Promoting Prostitution	1	0.09
Burglary/Breaking & Entering	20	1.88
Counterfeiting/Forgery	15	1.41
Credit Card/Automatic Teller Fraud	7	0.66

Destruction/Damage/Vandalism of Prope	erty 32	3.00	
Drug/Narcotic Violations	22	2.06	
Embezzlement	16	1.50	
False Pretenses/Swindle/Confidence Ga	ime 2	0.19	
Forcible Fondling	1	0.09	
Impersonation	1	0.09	
Intimidation	5	0.47	
Motor Vehicle Theft	10	0.94	
Sexual Assault With An Object	1	0.09	
Shoplifting	208	19.50	
Simple Assault	53	4.97	
Stolen Property Offenses	1	0.09	
Theft From Motor Vehicle	18	1.69	
Weapon Law Violations	1	0.09	
	Index Offense Count	Crime Rate	Populatior

Vienna PDIndex Offense Count
372Crime Rate
34.88Population
10,664

Williamstown PD

Offense	Offense Count	Crime Rate (per 1,000 persons)
Aggravated Assault	7	2.40
All Other Larceny	5	1.72
Burglary/Breaking & Entering	2	0.69
Counterfeiting/Forgery	1	0.34
Destruction/Damage/Vandalism of Property	3	1.03
False Pretenses/Swindle/Confidence Game	2	0.69
Intimidation	2	0.69
Shoplifting	2	0.69
Simple Assault	2	0.69
Theft From Building	1	0.34
Theft From Motor Vehicle	1	0.34
Williamstown PD	<u>dex Offense Count</u> 18	Crime Rate Population 6.18 2,912

Wood Co SO

Offense	Offense Count	Crime Rate (per 1,000 persons)
Aggravated Assault	91	2.18
All Other Larceny	141	3.38
Arson	3	0.07
Burglary/Breaking & Entering	99	2.37
Counterfeiting/Forgery	10	0.24
Credit Card/Automatic Teller Fraud	6	0.14
Destruction/Damage/Vandalism of Property	100	2.40
Drug Equipment Violations	2	0.05
Drug/Narcotic Violations	41	0.98
Embezzlement	2	0.05
False Pretenses/Swindle/Confidence Game	18	0.43
Forcible Fondling	6	0.14

Forcible Rape	7	0.17	
Forcible Sodomy	1	0.02	
Impersonation	7	0.17	
Intimidation	21	0.50	
Kidnaping/Abduction	1	0.02	
Motor Vehicle Theft	18	0.43	
Pornography/Obscene Material	3	0.07	
Sexual Assault With An Object	3	0.07	
Shoplifting	14	0.34	
Simple Assault	58	1.39	
Stolen Property Offenses	3	0.07	
Theft From Building	8	0.19	
Theft From Motor Vehicle	37	0.89	
Theft of Motor Vehicle Parts/Accessories	2	0.05	
Weapon Law Violations	5	0.12	
Wood Co SO	Index Offense Count 417	<u>Crime Rate</u> 9.99	Population 41,736

Wyoming

DNR - 4 - Wyoming

Offense	Offense Count	Crime Rate (pe	r 1,000 persons)
Drug/Narcotic Violations	1	Ν	I/A
DNR - 4 - Wyoming	Index Offense Count 0	Crime Rate	Population

Jesse SP

Offense	Offense Count	Crime Rate (per 1,000 persons)
Aggravated Assault	6	N/A
All Other Larceny	35	N/A
Burglary/Breaking & Entering	16	N/A
Counterfeiting/Forgery	3	N/A
Destruction/Damage/Vandalism of Property	20	N/A
Drug/Narcotic Violations	21	N/A
False Pretenses/Swindle/Confidence Game	5	N/A
Forcible Fondling	2	N/A
Forcible Rape	2	N/A
Forcible Sodomy	1	N/A
Impersonation	3	N/A
Intimidation	7	N/A
Kidnaping/Abduction	1	N/A
Motor Vehicle Theft	2	N/A
Robbery	3	N/A
Sexual Assault With An Object	2	N/A
Shoplifting	1	N/A
Simple Assault	8	N/A
Theft From Building	1	N/A

Theft From Motor Vehicle	9	N	/A
Weapon Law Violations	4	N	/A
Jesse SP	Index Offense Count 75	Crime Rate	Population

Oceana PD

Offense	Offense Count	Crime Rate (per	1,000 persons)
Aggravated Assault	37	27.31	
All Other Larceny	64	47.23	
Burglary/Breaking & Entering	19	14.02	
Counterfeiting/Forgery	4	2.95	
Credit Card/Automatic Teller Fraud	2	1.48	
Destruction/Damage/Vandalism of Property	25	18.45	
Drug/Narcotic Violations	26	19.19	
False Pretenses/Swindle/Confidence Game	8	5.90	
Impersonation	1	0.74	
Intimidation	2	1.48	
Motor Vehicle Theft	1	0.74	
Shoplifting	53	39.11	
Simple Assault	5	3.69	
Stolen Property Offenses	2	1.48	
Theft From Motor Vehicle	2	1.48	
Weapon Law Violations	2	1.48	
In	day Offansa Count	Crime Rate	Population

	Index Offense Count	<u>Crime Rate</u>	Population
Oceana PD	176	129.89	1,355

Wyoming Co SO

Offense	Offense Count	Crime Rate (per 1,000 persons)
Aggravated Assault	99	5.06
All Other Larceny	41	2.09
Arson	1	0.05
Burglary/Breaking & Entering	91	4.65
Counterfeiting/Forgery	2	0.10
Destruction/Damage/Vandalism of Property	47	2.40
Drug/Narcotic Violations	5	0.26
False Pretenses/Swindle/Confidence Game	2	0.10
Forcible Fondling	3	0.15
Forcible Rape	1	0.05
Intimidation	1	0.05
Kidnaping/Abduction	1	0.05
Motor Vehicle Theft	9	0.46
Murder and Nonnegligent Manslaughter	1	0.05
Robbery	2	0.10
Shoplifting	3	0.15
Simple Assault	5	0.26
Stolen Property Offenses	4	0.20
Theft From Building	60	3.07

Theft From Motor Vehicle	12	0.61	
Theft of Motor Vehicle Parts/Accessories	6	0.31	
Wyoming Co SO	Index Offense Count 325	Crime Rate 16.60	Population 19,575



COUNTY	AGENCY	Population	Incidents	Offenses	Victims	Offenders
<u>Barbour</u>						
	Barbour Co SO	11,585	39	48	41	17
	Philippi PD	2,944	67	86	57	65
	Philippi SP	0	112	156	112	113
		14,529	218	290	210	195
<u>Berkeley</u>						
	Berkeley Co SO	90,223	2,061	2,707	1,874	1,745
	Martinsburg PD	17,589	1,782	2,622	1,166	2,097
	DNR - 2 - Berkeley	0	4	4	0	4
	tf Eastern Panhandle Drug & Vio	0	192	263	0	263
	Martinsburg SP	0	1,598	2,171	1,315	1,620
	—	107,812	5,637	7,767	4,355	5,729
<u>Boone</u>						
	Boone Co SO	20,034	198	201	192	120
	Madison SP	0	479	533	350	355
	Whitesville SP	0	131	198	102	198
		20,034	808	932	644	673
<u>Braxton</u>						
	Braxton Co SO	12,053	225	235	186	235
	Sutton SP	0	286	398	202	398
		12,053	511	633	388	633

COUNTY	AGENCY	Population	Incidents	Offenses	Victims	Offenders
<u>Brooke</u>						
	Brooke Co SO	12,563	262	366	296	366
	Wellsburg PD	2,760	89	126	80	126
	Wellsburg SP	0	59	63	43	63
	_	15,323	407	555	419	555
<u>Cabell</u>						
	Cabell CO SO	45,098	1,052	1,518	1,071	1,027
	Barboursville PD	4,099	448	648	187	534
	Huntington PD	45,369	3,159	3,384	2,805	1,347
	Milton PD	2,525	154	184	120	183
	Marshall Univ Police	0	67	132	70	132
	DNR - 5 - Cabell	0	3	3	0	3
	tf Huntington Drug & Vio Crime	0	56	110	0	110
	Huntington SP	0	1,268	1,594	648	1,203
		97,091	6,048	7,573	4,901	4,539
<u>Calhoun</u>						
	DNR - 6 - Calhoun	0	1	1	0	1
	Grantsville SP	0	181	222	120	171
			182	223	120	172
<u>Clay</u>						
	Clay SP	0	203	223	135	171
			203	223	135	171

COUNTY	AGENCY	Population	Incidents	Offenses	Victims	Offenders
<u>Doddrid</u>	<u>1e</u>					
	Doddridge Co SO	7,342	90	91	70	72
	West Union SP	0	128	128	86	85
		7,342	218	219	156	157
Fayette						
	Fayette Co SO	30,003	873	1,332	1,103	944
	Ansted PD	1,406	3	4	3	4
	Fayetteville PD	2,888	124	164	54	127
	Mount Hope PD	1,398	38	53	34	53
	Oak Hill PD	7,709	436	598	419	598
	WVU Tech-Security	0	7	11	5	11
	DNR - 4 - Fayette	0	2	2	0	2
	Gauley Bridge PD	609	8	8	7	8
	Gauley Bridge SP	0	112	156	118	112
	Oak Hill SP	0	403	495	273	348
	Turnpike - Fayette	0	33	37	0	37
		44,013	2,037	2,860	2,016	2,244
Kanawha	<u>l</u>					
	ICAC Unit	0	191	231	104	231
			191	231	104	231
<u>Gilmer</u>						
	Glenville PD	1,553	27	31	18	31
	Glenville SP	0	154	239	129	239
		1,553	181	270	147	270

COUNTY	AGENCY	Population	Incidents	Offenses	Victims	Offender
<u>Grant</u>						
	Grant Co SO	9,069	88	94	49	94
	DNR - 2 - Grant	0	1	1	0	1
	tf Potomac Highland Drug & Vio	0	63	77	0	77
	Petersburg SP	0	145	200	162	147
	—	9,069	297	372	211	319
<u>Greenbri</u>	er					
	Greenbrier Co SO	25,187	272	272	193	266
	Lewisburg PD	3,981	241	297	104	297
	Rainelle PD	1,492	4	4	4	4
	Ronceverte PD	1,778	90	101	71	98
	White Sulphur Springs PD	2,467	12	23	13	23
	DNR - 4 - Greenbrier	0	2	2	0	2
	tf Greenbrier Co Drug	0	64	64	0	63
	Lewisburg SP	0	272	300	194	197
	Rainelle SP	0	164	194	135	129
		34,905	1,121	1,257	714	1,079
<u>Hampshi</u>	re					
	Hampshire Co SO	21,447	228	337	279	204
	Romney PD	1,806	1	3	3	3
	DNR - 2 - Hampshire	0	3	3	0	3
	Romney SP	0	320	428	310	426
		23,253	552	771	592	636

COUNTY	AGENCY	Population	Incidents	Offenses	Victims	Offenders
<u>Hancock</u>						
	Hancock Co SO	11,075	212	245	187	245
	Chester PD	2,543	40	41	36	41
	Weirton PD	15,468	587	675	422	675
	tf Hancock-Brooke Drug	0	36	77	6	76
	New Cumberland SP	0	58	63	47	49
		29,086	933	1,101	698	1,086
<u>Hardy</u>						
	Hardy Co SO	11,031	40	55	46	40
	Moorefield PD	2,492	68	79	39	57
	DNR - 2 - Hardy	0	3	3	0	3
	Moorefield SP	0	165	305	235	256
		13,523	265	442	320	356
<u>Harrison</u>						
	Harrison Co SO	34,839	627	1,049	708	827
	Bridgeport PD	8,425	502	656	340	475
	Clarksburg PD	16,389	1,263	1,584	985	1,135
	Shinnston PD	2,192	79	88	58	61
	Nutter Fort PD	1,580	4	8	3	8
	Lumberport PD	880	9	9	2	9
	Bridgeport SP	0	415	515	361	514
		64,305	2,897	3,909	2,457	3,029

COUNTY	AGENCY	Population	Incidents	Offenses	Victims	Offenders
<u>Jackson</u>						
	Jackson Co SO	22,098	199	304	256	230
	Ravenswood PD	3,852	146	164	91	163
	Ripley PD	3,249	40	43	34	40
	DNR - 6 - Jackson	0	1	1	0	1
	Ripley SP	0	256	346	238	346
		29,199	642	858	619	780
<u>Jeffersor</u>	<u>1</u>					
	Jefferson Co SO	41,146	694	731	549	630
	Charles Town PD	5,421	169	185	129	139
	Shepherdstown PD	2,149	34	35	26	34
	Harpers Ferry PD	1,339	21	21	11	19
	DNR - 2 - Jefferson	0	1	1	0	1
	Shepherd University	0	58	67	36	67
	Kearneysville SP	0	608	836	512	635
		50,055	1,585	1,876	1,263	1,525

COUNTY	AGENCY	Population	Incidents	Offenses	Victims	Offender
Kanawha	<u>l</u>					
	Kanawha Co SO	92,838	2,858	4,768	3,552	3,554
	Charleston PD	50,919	6,332	10,657	6,438	8,544
	Dunbar PD	7,834	458	661	471	462
	Nitro PD	5,972	517	821	358	642
	St Albans PD	10,952	885	1,579	772	1,291
	South Charleston PD	13,308	1,281	2,587	1,331	2,160
	Marmet PD	1,489	31	36	34	36
	Glasgow PD	894	51	53	46	53
	Cedar Grove PD	982	77	84	65	84
	WV State University	0	57	78	44	54
	DNR - 5 - Kanawha	0	2	2	1	2
	Kanawha Co Parks	0	3	3	0	3
	tf Metro Drug Enforcement	0	238	360	0	358
	Quincy SP	0	546	799	351	628
	So Charleston SP	0	1,159	1,541	925	1,064
	Turnpike - Kanawha	0	32	36	10	36
	BCI - SO Charleston	0	14	14	2	14
		185,188	14,541	24,079	14,400	18,985
<u>_ewis</u>						
	Lewis Co SO	12,276	173	189	4	188
	Weston PD	4,076	42	47	35	47
	Weston SP	0	311	485	250	415
		16,352	526	721	289	650

COUNTY	AGENCY	Population	Incidents	Offenses	Victims	Offenders
<u>Lincoln</u>						
	Hamlin PD	1,136	69	85	66	62
	Hamlin SP	0	557	771	497	567
		1,136	626	856	563	629
<u>Logan</u>						
	Logan Co SO	31,491	217	271	211	228
	Chapmanville PD	1,264	166	176	45	176
	DNR - 5 - Logan	0	2	2	0	2
	tf US 119 Task Force	0	71	94	0	94
	Logan SP	0	1,176	1,733	1,101	1,733
		32,755	1,632	2,276	1,357	2,233
<u>McDowe</u>	<u>II</u>					
	McDowell Co SO	14,943	329	501	365	500
	Welch PD	2,303	30	31	14	31
	DNR - 4 - McDowell	0	5	5	0	5
	Welch SP	0	551	659	493	442
		17,246	915	1,196	872	978

COUNTY	AGENCY	Population	Incidents	Offenses	Victims	Offender
<u>Marion</u>						
	Marion Co SO	30,508	374	478	249	425
	Fairmont PD	18,740	696	1,011	729	1,011
	DNR - 1 - Marion	0	1	1	0	1
	Fairmont Campus Police	0	110	152	82	152
	TF3 RIVERS	0	23	25	1	25
	White Hall PD	660	18	20	4	17
	Fairmont SP	0	215	284	223	284
	BCI - Fairmont	0	25	33	0	33
		49,908	1,462	2,004	1,288	1,948
<u>Marshall</u>						
	Marshall Co SO	17,423	370	477	383	267
	Benwood PD	1,389	10	10	10	10
	Glen Dale PD	1,494	32	50	27	50
	Moundsville PD	9,130	892	1,098	708	1,098
	Moundsville SP	0	198	211	90	211
		29,436	1,500	1,846	1,218	1,636
<u>Mason</u>						
	Mason Co SO	19,441	217	229	193	107
	Point Pleasant PD	4,300	221	283	186	283
	Mason PD	956	26	28	16	26
	Point Pleasant SP	0	227	259	200	241
		24,697	691	799	595	657

COUNTY	AGENCY	Population	Incidents	Offenses	Victims	Offenders
<u>Mercer</u>						
	Mercer Co SO	43,918	539	762	587	761
	Bluefield PD	10,517	896	1,529	1,156	1,117
	Princeton PD	6,474	792	1,174	786	705
	Concord College Security	0	21	24	19	17
	Princeton SP	0	906	1,015	725	652
	Turnpike - Mercer	0	11	11	1	11
	BCI - Bluefield	0	312	334	0	334
	-	60,909	3,477	4,849	3,274	3,597
<u>Mineral</u>						
	Mineral Co SO	21,005	383	526	350	526
	Keyser PD	5,307	226	264	159	264
	Potomac State College Police	0	29	37	16	14
	DNR - 2 - Mineral	0	5	5	0	5
	Keyser SP	0	493	738	549	723
	-	26,312	1,136	1,570	1,074	1,532
<u>Mingo</u>						
	Mingo Co SO	20,930	78	85	79	73
	Williamson PD	3,069	125	205	133	185
	Williamson SP	0	587	851	695	737
	Gilbert SP	0	68	153	97	153
	_	23,999	856	1,294	1,004	1,148

COUNTY	AGENCY	Population	Incidents	Offenses	Victims	Offender
Mononga	alia					
	Monongalia Co SO	62,112	663	909	650	582
	Morgantown PD	31,406	1,610	2,459	1,628	1,786
	Star City PD	1,904	27	38	19	37
	WV University - Police	0	368	447	185	246
	Granville PD	802	169	210	58	150
	Morgantown SP	0	1,217	1,706	1,261	1,299
	-	96,224	4,034	5,769	3,801	4,100
<u>Monroe</u>						
	Monroe Co SO	13,240	162	167	148	165
	Alderson PD	983	34	36	17	36
	Union SP	0	142	173	137	117
	-	14,223	338	376	302	318
<u>Morgan</u>						
	Morgan Co SO	16,330	188	197	138	192
	Berkeley Springs (BATH) PD	614	1	1	1	1
	Paw Paw PD	498	12	18	13	10
	DNR - 2 - Morgan	0	1	1	0	1
	Berkeley Springs SP	0	234	352	229	352
		17,442	436	569	381	556

COUNTY	AGENCY	Population	Incidents	Offenses	Victims	Offender
<u>Nicholas</u>						
	Nicholas Co SO	20,598	433	682	521	556
	Summersville PD	3,569	250	351	106	308
	tf Central WV Drug	0	108	126	1	126
	Richwood SP	0	60	87	56	87
	Summersville SP	0	202	236	103	183
		24,167	1,053	1,482	787	1,260
<u>Ohio</u>						
	Ohio Co SO	10,701	420	568	285	369
	Wheeling PD	28,356	1,658	2,244	1,613	1,432
	West Liberty PD	1,538	1	2	0	2
	tf Ohio Valley Drug & Vio Crime	0	127	154	1	151
	Wheeling SP	0	220	311	74	280
		40,595	2,426	3,279	1,973	2,234
Pendleto	<u>n</u>					
	Franklin SP	0	98	166	120	141
	—		98	166	120	141
Pleasants	<u>5</u>					
	Pleasants Co SO	5,747	38	39	31	38
	St Marys SP	0	139	172	87	172
		5,747	177	211	118	210

COUNTY	AGENCY	Population	Incidents	Offenses	Victims	Offenders
Pocahon	<u>itas</u>					
	Pocahontas Co SO	7,633	56	101	71	91
	Marlinton SP	0	205	317	210	317
		7,633	261	418	281	408
<u>Preston</u>						
	Preston Co SO	27,406	301	443	306	275
	Kingwood PD	2,960	5	5	1	2
	Reedsville PD	600	1	1	0	1
	Kingwood SP	0	491	731	438	715
			798	1,180	745	993
<u>Putnam</u>						
	Putnam Co SO	44,225	726	1,021	781	777
	Hurricane PD	6,382	359	531	192	453
	Winfield PD	2,339	46	52	44	52
	Eleanor PD	1,559	6	6	4	6
	DNR - 5 - Putnam	0	2	2	0	2
	Winfield SP	0	433	572	349	394
		54,505	1,572	2,184	1,370	1,684

COUNTY	AGENCY	Population	Incidents	Offenses	Victims	Offender
<u>Raleigh</u>						
	Raleigh Co SO	58,494	1,981	3,299	2,412	2,207
	Beckley PD	17,593	3,191	4,818	2,850	3,613
	Mabscott PD	1,398	58	82	65	56
	Sophia PD	1,336	100	127	87	70
	DNR - 4 - Raleigh	0	4	4	0	4
	Beckley SP	0	905	1,374	807	992
	Turnpike - Raleigh	0	79	87	14	87
	BCI - Beckley	0	79	90	0	90
		78,821	6,396	9,881	6,235	7,119
Randolp	<u>h</u>					
	Randolph Co SO	22,176	149	214	160	151
	Elkins PD	7,183	460	679	526	336
	Elkins SP	0	610	863	504	664
		29,359	1,206	1,756	1,190	1,151
<u>Ritchie</u>						
	Ritchie Co SO	7,243	83	111	82	67
	Harrisville PD	1,819	14	25	19	18
	Harrisville SP	0	124	156	104	156
		9,062	221	292	205	241

COUNTY	AGENCY	Population	Incidents	Offenses	Victims	Offenders
<u>Roane</u>						
	Roane Co SO	12,364	151	160	130	109
	Spencer PD	2,238	160	188	65	188
	DNR - 6 - Roane	0	1	1	0	1
	Spencer SP	0	214	296	181	251
		14,602	526	645	376	549
Summer:	<u>s</u>					
	Summers Co SO	11,062	28	29	29	28
	Hinton PD	2,604	225	306	221	306
	Hinton SP	0	216	295	103	295
		13,666	469	630	353	629
<u>Brooke</u>						
	Village of Beech Bottom PD	514	5	5	4	5
		514	5	5	4	5
<u>Taylor</u>						
	Taylor Co SO	11,830	31	34	33	34
	Grafton PD	5,183	39	51	27	51
	Grafton SP	0	20	20	18	13
		17,013	90	105	78	98
<u>Tucker</u>						
	Parsons SP	0	104	150	99	114
			104	150	99	114

COUNTY	AGENCY	Population	Incidents	Offenses	Victims	Offender
Tyler						
	Tyler Co SO	6,810	121	121	88	119
	Sistersville PD	1,357	39	43	36	42
		8,167	160	164	124	161
<u>Upshur</u>						
	Upshur Co SO	18,882	145	161	122	161
	Buckhannon PD	5,649	410	553	285	553
	Buckhannon SP	0	239	319	240	211
	BCI - Buckhannon	0	10	11	0	11
		24,531	804	1,044	647	936
<u>Wayne</u>						
	Wayne Co SO	30,959	269	364	308	217
	Kenova PD	3,119	220	232	150	232
	Fort Gay PD	687	22	23	20	14
	Wayne SP	0	619	728	553	369
		34,765	1,122	1,347	1,031	832
<u>Webster</u>						
	Upperglade SP	0	184	325	141	298
			184	325	141	298

COUNTY	AGENCY	Population	Incidents	Offenses	Victims	Offender
<u>Wetzel</u>						
	Wetzel Co SO	8,958	49	51	41	46
	New Martinsville PD	5,345	20	21	18	10
	Paden City SP	0	91	118	83	79
	Hundred SP	0	84	119	96	86
	-	14,303	243	309	238	221
<u>Wirt</u>						
	Wirt Co SO	5,877	64	94	54	51
	DNR - 6 - Wirt	0	1	1	0	1
	Elizabeth SP	0	186	211	148	211
	-	5,877	251	306	202	263
<u>Wood</u>						
	Wood Co SO	41,736	638	939	704	543
	Parkersburg PD	31,207	2,758	3,618	2,495	2,043
	Vienna PD	10,664	512	636	238	384
	Williamstown PD	2,912	26	45	38	30
	DNR - 6 - Wood	0	8	8	0	8
	tf Parkersburg Vio Crime Narc	0	40	50	0	49
	Parkersburg SP	0	329	433	252	431
		86,519	4,311	5,729	3,727	3,488

COUNTY	AGENCY	Population	Incidents	Offenses	Victims	Offenders
Wyoming	2					
	Wyoming Co SO	19,575	391	403	352	235
	Oceana PD	1,355	218	302	144	259
	DNR - 4 - Wyoming	0	1	1	0	1
	Jesse SP	0	131	203	131	144
	-	20,930	741	909	627	639
	Grand Total:		78,124	113,083	71,558	87,020

Number of Incidents, Offenses, Persons Victimized and Known Offenders (*Crimes Against Persons*)

2013

<u>Offense Type</u>	Number of Incidents	Number of Offenses	Number of Persons Victimized	Number of Known Offenders
CRIMES AGAINST PERSONS				
Murder and Nonnegligent Manslaughter	63	90	88	83
Aggravated Assault	3,712	5,993	5,394	5,760
Simple Assault	10,903	15,317	14,059	15,068
Intimidation	2,312	3,139	2,486	3,071
Kidnaping/Abduction	116	190	179	182
Forcible Rape	348	400	395	374
Forcible Sodomy	102	162	157	155
Sexual Assault With An Object	216	247	243	236
Forcible Fondling	426	550	545	521
Incest	34	43	43	43
Statutory Rape	60	72	72	72

NOTES

<u>Number of Incidents</u>-Incidents involving more than one offense type are included in each appropriate category.

<u>Number of Offenses</u>-Includes attempts. One offense is counted for each victim of crimes against persons and each incident of crime against society. For crimes against property, one offense is counted for each distinct operation.

<u>Number of Persons Victimized</u>-Victims of more than one offense within an incident are counted in each appropriate category. Society is always the victim in crimes against society.

<u>Number of Known Offenders</u>-Known means at least one characteristic (age, sex or race) was reported. Offenders of more than offense type are included in each appropriate category.

Number of Incidents, Offenses, Persons Victimized and Known Offenders (Crimes Against Property)

2013

..

		Number	Number of	Number of
Offense Type	Number of Incidents	of Offenses	Persons Victimized	Known Offenders
CRIMES AGAINST PROPERTY				
Arson	260	348	253	215
Bribery	4	7	1	7
Burglary/Breaking & Entering	9,228	11,498	9,713	6,099
Counterfeiting/Forgery	1,619	2,061	1,287	1,685
Destruction/Damage/Vandalism of Property	10,214	12,727	9,799	7,632
Embezzlement	444	535	48	524
Extortion/Blackmail	16	24	21	22
False Pretenses/Swindle/Confidence Game	2,167	2,748	1,641	2,281
Credit Card/Automatic Teller Fraud	779	957	860	605
Impersonation	426	463	442	231
Welfare Fraud	3	7	2	7
Wire Fraud	41	44	41	36
Pocket-picking	15	17	12	11
Purse-snatching	50	57	57	40
Shoplifting	7,535	9,511	158	8,618
Theft From Building	1,596	1,846	1,378	1,221
Theft From Coin Operated Machine or Device	36	42	7	23
Theft From Motor Vehicle	3,894	4,449	4,124	1,413
Theft of Motor Vehicle Parts/Accessories	1,250	1,275	1,096	381
All Other Larceny	13,430	15,648	11,999	9,265
Motor Vehicle Theft	1,994	2,335	2,043	1,408
Robbery	637	1,239	994	1,071
Stolen Property Offenses	910	1,624	1,028	1,596

NOTES

<u>Number of Incidents</u>-Incidents involving more than one offense type are included in each appropriate category.

<u>Number of Offenses</u>-Includes attempts. One offense is counted for each victim of crimes against persons and each incident of crime against society. For crimes against property, one offense is counted for each distinct operation.

<u>Number of Persons Victimized</u>-Victims of more than one offense within an incident are counted in each appropriate category. Society is always the victim in crimes against society.

<u>Number of Known Offenders</u>-Known means at least one characteristic (age, sex or race) was reported. Offenders of more than offense type are included in each appropriate category.

Number of Incidents, Offenses, Persons Victimized and Known Offenders (*Crimes Against Society*)

2013

Offense Type	Number of Incidents	Number of Offenses	Number of Persons Victimized	Number of Known Offenders
CRIMES AGAINST SOCIETY				
Drug/Narcotic Violations	10,548	12,985		12,716
Drug Equipment Violations	698	1,176		1,151
Betting/Wagering	15	15		15
Pornography/Obscene Material	250	279		267
Prostitution	82	92		92
Assisting or Promoting Prostitution	79	106		106
Weapon Law Violations	993	1,216		1,168

NOTES

<u>Number of Incidents</u>-Incidents involving more than one offense type are included in each appropriate category.

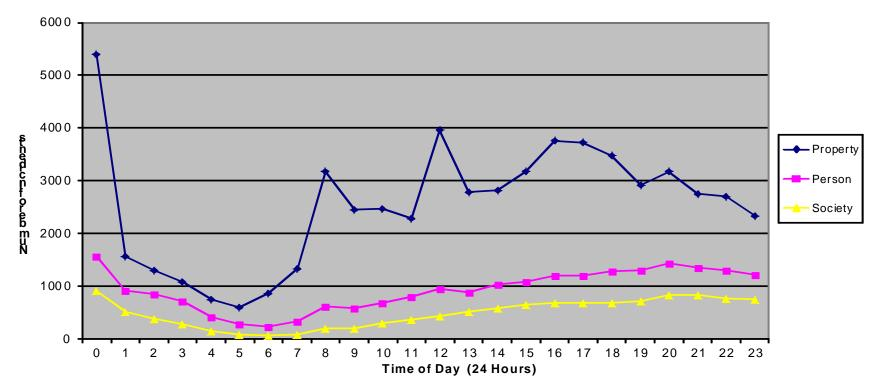
<u>Number of Offenses</u>-Includes attempts. One offense is counted for each victim of crimes against persons and each incident of crime against society. For crimes against property, one offense is counted for each distinct operation.

<u>Number of Persons Victimized</u>-Victims of more than one offense within an incident are counted in each appropriate category. Society is always the victim in crimes against society.

<u>Number of Known Offenders</u>-Known means at least one characteristic (age, sex or race) was reported. Offenders of more than offense type are included in each appropriate category.

Incidents:

Criminal incidents can involve multiple offenses, victims and offenders. Twenty-one percent (21%) of all incidents involved crimes against persons, sixty-four percent (64%) crimes against property, and fourteen percent (14%) crimes against society. More than forty-eight percent (48%) of all crimes committed against persons, property and society for the year 2013 were committed between the hours of 15:00 and 0:00.



Number of Incidents by Time of Day 2012

Number of Incidents by Time of Day

2013

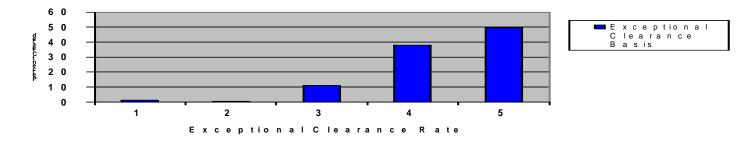
NOTE: An INCIDENT (or investigation) may involve more than one offense. This explains why totals vary in different reports. Times are listed in military time. Offenses that did not have a time reported were not included in this report.

	0.00	1.00	2.00	3.00	4.00	5.00	6.00	7.00	8.00	9.00	10.00	11.00	12.00	13.00	14.00	15.00	16.00	17.00	18.00	19.00	20.00	21.00	22.00	23.00	Total
Aggravated Assault	329	161	149	110	69	60	38	57	77	70	103	120	153	139	168	161	211	187	225	217	245	229	218	203	3,699
All Other Larceny	1,323	237	166	144	108	92	144	265	834	535	606	518	1,051	651	759	722	830	832	767	601	627	511	454	385	13,162
Arson	21	18	16	12	4	7	9	7	12	5	6	2	7	6	8	6	9	11	12	11	14	12	19	23	257
Assisting or Promoting	12	4	0	0	0	0	0	0	1	2	3	0	1	4	3	4	3	4	7	5	2	4	7	10	76
Betting/Wagering	3	1	1	0	1	0	0	0	0	0	0	1	1	1	0	0	2	1	0	0	2	0	1	0	15
Bribery	0	0	0	0	0	0	0	0	1	0	0	0	0	0	0	1	0	0	1	1	0	0	0	0	4
Burglary/Breaking &	794	191	169	168	136	107	221	303	539	352	361	317	676	434	438	443	572	516	501	348	414	390	337	290	9,017
Counterfeiting/Forgery	309	23	12	11	9	6	11	14	146	78	88	66	159	93	88	86	76	54	60	54	43	30	25	27	1,568
Credit Card/Automatic	119	11	9	10	5	1	7	9	47	27	48	32	87	38	41	43	48	39	28	25	22	17	10	15	738
Destruction/Damage/V	920	381	268	264	188	130	175	240	422	316	374	314	497	368	436	456	519	557	596	430	541	601	568	506	10,067
Drug Equipment	47	22	12	9	4	6	3	6	14	22	17	35	41	36	41	34	34	34	56	38	47	53	50	38	699
Drug/Narcotic	739	396	301	200	92	65	57	85	233	216	278	360	457	522	562	615	689	678	614	616	665	693	653	591	10,377
Embezzlement	82	4	4	1	1	1	3	8	33	24	21	14	40	30	27	25	27	25	17	9	13	5	10	7	431
Extortion/Blackmail	1	0	0	0	0	0	0	0	2	0	2	0	2	1	1	0	1	1	0	1	0	2	1	0	15
False	402	18	18	11	5	7	21	15	224	135	130	105	225	106	108	122	105	91	73	58	50	47	30	22	2,128
Forcible Fondling	91	8	5	9	3	2	4	7	35	23	20	15	36	19	17	16	22	10	17	15	24	9	17	13	437
Forcible Rape	90	11	5	8	5	3	6	7	11	7	7	5	16	9	19	11	14	15	21	16	14	13	24	13	350
Forcible Sodomy	24	7	5	1	2	0	0	1	1	2	3	3	3	5	8	4	5	2	2	3	6	4	8	2	101
Impersonation	161	3	1	1	1	0	1	2	42	19	31	21	45	22	21	17	19	10	13	6	8	6	2	3	455
Incest	11	0	1	0	0	0	0	3	5	1	3	0	0	0	0	0	1	1	3	1	1	1	0	2	34
Intimidation	219	65	66	35	26	22	20	34	101	96	82	102	112	102	103	118	148	122	136	133	136	105	112	101	2,296
Kidnaping/Abduction	6	6	3	2	3	1	1	2	6	3	4	4	9	5	6	9	4	5	7	7	3	7	6	3	112
Motor Vehicle Theft	182	74	60	40	38	31	34	51	118	76	52	53	106	56	72	84	96	116	92	87	100	96	120	122	1,956
Murder and	7	6	1	0	2	0	0	2	0	2	0	3	2	4	1	1	5	3	4	6	2	4	3	3	61
Negligent	2	0	0	0	0	0	0	0	0	0	0	0	0	0	0	0	0	1	0	0	0	0	0	0	3
Pocket-picking	1	0	0	0	0	0	0	0	1	0	0	1	2	1	0	1	0	3	2	0	1	1	1	0	15
Pornography/Obscene	77	3	3	3	2	4	5	7	17	16	7	8	11	9	11	6	13	4	11	5	13	4	8	6	253
Prostitution	5	1	0	1	0	0	0	0	2	2	0	2	4	4	0	2	11	5	6	11	6	8	5	7	82
Purse-snatching	1	2	1	0	0	0	0	0	1	2	1	5	4	4	3	1	6	5	3	5	1	1	2	2	50
Robbery	32	26	30	36	26	8	5	3	4	13	20	14	21	19	13	26	27	30	40	42	43	63	38	51	630
Sexual Assault With An	36	9	6	6	2	1	2	3	12	8	5	9	9	9	9	8	15	5	11	5	6	6	8	12	202
Shoplifting	127	78	63	44	27	23	30	33	72	120	171	286	438	579	652	769	801	716	679	638	542	350	203	113	7,554
Simple Assault	578	449	371	312	203	139	119	154	247	274	309	355	445	440	433	594	604	696	731	740	720	701	650	571	10,835
Statutory Rape	9	3	2	0	1	0	2	0	4	2	2	3	3	2	5	1	3	4	1	2	5	2	0	1	57
Stolen Property	88	13	17	13	8	8	7	14	47	33	50	46	69	46	57	73	60	52	52	33	34	35	28	17	900
Theft From Building	169	25	15	14	8	10	16	27	88	77	79	86	120	91	83	82	95	86	79	63	69	41	50	43	1,516
Theft From Coin	4	1	1	2	1	0	0	0	0	2	4	2	0	1	0	1	0	4	6	2	0	2	2	1	36
Theft From Motor	317	119	88	58	49	64	74	108	177	132	149	133	184	135	143	161	186	208	199	179	254	237	249	202	3,805
Theft of Motor Vehicle	217	16	10	8	10	15	25	32	132	46	53	39	87	49	45	50	60	69	72	39	53	56	29	32	1,244
Weapon Law	81	52	33	31	13	15	14	12	29	23	42	36	40	43	39	44	61	45	57	50	61	65	40	64	990
Welfare Fraud	1	1	0	0	0	0	0	0	0	0	0	1	0	0	0	0	0	0	0	0	0	0	0	0	3
Wire Fraud	15	2	1	0	0	0	0	0	2	0	1	1	3	1	2	1	2	1	5	1	1	1	0	0	40
Total	7,652	2,447	1,913	1,564	1,052	828	1,054	1,511	3,739	2,761	3,132	3,117	5,166	4,084	4,422	4,798	5,384	5,248	5,206	4,503	4,788	4,412	3,988	3,501	86,270

OFFENSES BY EXCEPTIONAL CLEARANCE 2013

Law enforcement agencies recorded clearances in 39% of all the criminal incidents reported under WV IBRS. Incidents are cleared by arrest (34.3% of all incidents) or exceptional means (2.5 % of all incidents) when some element beyond law enforcement precludes arrest, e.g. death of the offender. The most frequent basis for clearing incidents exceptionally was "victim refusing to cooperate".





Exceptional Clearance Basis, 2012

1. Death of Offender (1.5%) 2. Extradition Declined (0.3%)

3. Juvenile / No Custody (8.4%)

Forcible Sodomy

Impersonation

4. Prosecution Declined (39.4%)

5. Victim Refused to Cooperate (50.4%)

Victim Refused to

	Death of Offender	Extradition Denied	Juvenile/No Custody	Prosecution Declined
Aggravated Assault	5	0	12	66
All Other Larceny	3	1	7	70
Arson	0	0	1	0
Betting/Wagering	0	0	0	10
Bribery	0	0	0	1
Burglary/Breaking & Entering	0	0	5	18
Counterfeiting/Forgery	1	0	1	26
Credit Card/Automatic Teller Fraud	1	0	1	6

0

0

Offender	Denied	Custody	Declined	Refused to Cooperate	Total
5	0	12	66	46	129
3	1	7	70	145	226
0	0	1	0	1	2
0	0	0	10	0	10
0	0	0	1	0	1
0	0	5	18	49	72
1	0	1	26	34	62
1	0	1	6	12	20
1	0	27	66	100	194
3	2	15	25	0	45
0	0	0	5	3	8
0	0	0	0	1	1
1	0	1	78	47	127
0	0	1	26	6	33
0	0	2	16	21	39
	5 3 0 0 1 1 1 1 3 0 0 1 0 1 0	5 0 3 1 0 0 0 0 0 0 0 0 0 0 1 0 1 0 3 2 0 0 0 0 1 0 3 2 0 0 1 0 0 0 0 0 0 0 0 0	$\begin{array}{c ccccccccccccccccccccccccccccccccccc$	$\begin{array}{c ccccccccccccccccccccccccccccccccccc$	$r_{cooperate}$ Cooperate501266463177014500101000100000100051849101263410166100321525000053000011017847001266

0

0

2

0

8

5

4

10

14

	Death of Offender	Extradition Denied	Juvenile/No Custody	Prosecution Declined	Victim Refused to Cooperate	Total
Incest	1	0	1	3	0	5
Intimidation	2	1	6	66	99	174
Kidnaping/Abduction	0	0	0	2	2	4
Motor Vehicle Theft	1	0	11	20	41	73
Murder and Nonnegligent Manslaughter	4	0	0	2	0	6
Pocket-picking	0	0	0	1	0	1
Pornography/Obscene Material	0	1	14	18	2	35
Prostitution	0	0	0	1	0	1
Robbery	1	0	1	5	2	9
Sexual Assault With An Object	0	1	1	11	9	22
Shoplifting	0	0	11	2	9	22
Simple Assault	5	0	51	220	349	625
Statutory Rape	0	0	0	4	0	4
Stolen Property Offenses	0	0	0	6	4	10
Theft From Building	0	0	1	8	12	21
Theft From Motor Vehicle	0	0	1	3	7	11
Theft of Motor Vehicle Parts/Accessories	0	0	0	1	7	8
Weapon Law Violations	1	0	1	9	2	13
Wire Fraud	0	0	0	0	3	3
Total	30	6	174	808	1,027	2,045

<u>Offenses</u>

NIBRS agencies report various information relating to each of the 46 offense classes in NIBRS. As stated earlier, there can be multiple types of crimes within an incident, and offense-specific data are recorded for each.

Of the 87,820 NIBRS offenses reported 29.9% were crimes against persons, 64.6% were crimes against property and 14.5% were crimes against society. Larceny/theft was the most frequently reported crime, accounting for 35.7% of the total. Assault offenses accounted for 19.3% of all the offenses and destruction/damage/vandalism of property for 11.6%.

Number and Percent of Offenses Completed and Attempted

2013

<u>CrimeAgainst</u>	<u>TOTAL</u>	<u>% Completed</u>	<u>% Attempted</u>
Crimes Against Property	56,728	98.6	1.4
Crimes Against Persons	18,373	99.5	0.5
Crimes Against Society	12,719	99.6	0.4
Grand Total:	87,820	99.6	0.4

NOTES:

If there were more than one occurrence of the same offense type within an incident and one was completed, all are considered "completed".

<u>Crimes Against Persons</u> are murder, assault offenses, Kidnaping and sex offenses (forcible and non-forcible).

Crimes Against Property are arson, bribery, burglary, counterfeiting/forgery,

destruction/damage/vandalism, embezzlement, extortion/blackmail, fraud offenses, larceny-theft offenses, motor vehicle theft, robbery and stolen property offenses.

Crimes Against Society are drug /narcotic offenses, gambling offenses,

pornography/obscene material, prostitution offenses and weapon law violations.

In 2013, the greatest percentage of the offenses, 45.09% occurred in/on residential properties. 22.44% occurred in/on commercial properties, 15.09% on highways/roads/alleys/streets, 6.91% in parking lots/garages, and 2.04% at schools/colleges. The remaining offenses were widely distributed among various locations. Crimes against persons and crimes against property were most frequently committed in residences and crimes against society on the streets and highways.

Percent Distribution of Location by Type of Crime

Locations	Total	Crimes Against Persons	Crimes Against Property	Crimes Against Society
College/University	0.44%	0.32%	0.41 %	0.73%
Drug stores/Dr.'s Offices/Hospitals	1.26%	1.11%	1.44 %	0.67%
Food/Beverage/Lodging Facilities	2.94%	3.49%	2.88 %	2.38%
Government/Public Buildings	1.11%	1.99%	0.77 %	1.33%
Highway/Roads/Alleys	15.09%	13.37%	8.19 %	48.36%
Other Commercial Properties	2.25%	0.39%	3.29 %	0.28%
Other/Unknown	8.44%	6.06%	10.04 %	4.78%
Parking Lots/Garages	6.91%	4.04%	7.48 %	8.51%
Residences	45.09%	63.22%	43.35 %	26.69%
Retail Establishments	14.88%	3.17%	21.12 %	3.92%
School (other than College/University)	1.60%	2.85%	1.03 %	2.35%
Grand Total:	100.00%	100.00%	100.00%	100.00 %

2013

NOTES:

If there were more than one occurrence of the same offense type within an incident and one was completed, all are considered "completed".

<u>Crimes Against Persons</u> are murder, assault offenses, Kidnaping and sex offenses (forcible and non-forcible).

Crimes Against Property are arson, bribery, burglary, counterfeiting/forgery,

destruction/damage/vandalism, embezzlement, extortion/blackmail, fraud offenses, larceny-theft offenses, motor vehicle theft, robbery and stolen property offenses.

Crimes Against Society are drug /narcotic offenses, gambling offenses,

pornography/obscene material, prostitution offenses and weapon law violations.

<u>Retail establishments</u> include convenience store, department/discount store, gas/service station, grocery/supermarket, liquor store and specialty store.

Food/beverage/lodging facilities include bar/night club, hotel/motel and restaurant.

<u>Other commercial properties</u> include bank/savings and loan, commercial/office building and rental storage facility.

Government/public buildings include government/public building and jail/prison.

<u>Other/unknown</u> includes air/bus/train terminal, church/temple/synagogue, construction site, field/woods, lake/waterway and other/unknown.

Number of Offenses by Weapons, Selected Offenses

2013

OFFENSES	Number of Offenses	Firearms	Dangerous Weapons	Personal Weapons	Unknown Weapons	Other Weapons	None
Aggravated Assault	3,808	607	915	1,032	123	556	575
Forcible Fondling	426	1	1	211	32	15	166
Forcible Rape	347	5	6	174	23	13	126
Oral or Anal Sexual Assault	102	2	2	48	6	6	38
Kidnaping/ Abduction	120	15	10	40	10	8	37
Murder	64	36	12	3	6	7	0
Robbery	655	218	97	167	44	40	89
Sexual Assault with an Object	215	0	1	128	11	20	55

Weapons Used

Victims

In NIBRS, victims can be reported as persons, business, financial institutions, government, religious organizations or society as a whole. 61 of every 100 of the 92,827 reported crime victims were individuals (people). Following in terms of volume were businesses (17%), society/public (13%) and government (<1%).

The victims of crimes against persons are always individuals, and society is always the victim in crimes against society. Victims of crimes against property can be any victim type except society. Persons (individuals), however, were the dominant victim types in all crimes against property except embezzlement and bribery.

Number of Victims by Type

		Business	Finiancial Instituation	Government	Individual	Law Enforcement	Other	Religious Organization	Society/Public	Unknown	Total
Crimes Against Persons	ASSAULT OFFENSES	0	0	0	17,917	1,186	0	0	0	0	19,103
	HOMICIDE OFFENSES	0	0	0	74	0	0	0	0	0	74
	KIDNAPING/ABDUCTION	0	0	0	129	0	0	0	0	0	129
	SEX OFFENSES, FORCIBLE	0	0	0	1,178	0	0	0	0	0	1,178

		Business	Finiancial Instituation	Government	Individual	Law Enforcement	Other	Religious Organization	Society/Public	Unknown	Total
Crimes Against Persons	SEX OFFENSES, NONFORCIBLE	0	0	0	101	0	0	0	0	0	101
	Total	0	0	0	19,399	1,186	0	0	0	0	20,585
Crimes Against Property	ARSON	52	0	11	220	0	1	0	0	9	293
, iopolity	BRIBERY	0	0	3	1	0	0	0	0	0	4
	BURGLARY/BREAKING & ENTERING	1,219	5	55	8,463	0	61	73	0	30	9,906
	COUNTERFEITING/FORGERY	456	46	95	1,100	0	21	3	0	8	1,729
	DESTRUCTION/DAMAGE/VANDALIS M OF PROPERTY	1,840	23	302	8,556	10	106	95	0	35	10,967
	EMBEZZLEMENT	393	2	14	35	0	7	1	0	0	452
	EXTORTION/BLACKMAIL	0	0	0	16	0	0	0	0	0	16
	FRAUD OFFENSES	876	32	51	2,630	0	18	2	0	7	3,616
	LARCENY/THEFT OFFENSES	11,114	10	183	17,252	0	95	74	0	41	28,769
	MOTOR VEHICLE THEFT	198	1	10	1,818	0	4	2	0	3	2,036

		Business	Finiancial Instituation	Government	Individual	Law Enforcement	Other	Religious Organization	Society/Public	Unknown	Total
Crimes Against Property	ROBBERY	147	10	0	606	0	0	0	0	0	763
riopolity	STOLEN PROPERTY OFFENSES	232	0	43	668	0	6	0	0	25	974
	Total	16,527	129	767	41,365	10	319	250	0	158	59,525
Crimes Against Society	DRUG/NARCOTIC OFFENSES	0	0	0	0	0	0	0	11,299	0	11,299
Coolory	GAMBLING OFFENSES	0	0	0	0	0	0	0	15	0	15
	PORNOGRAPHY/OBSCENE MATERIAL	0	0	0	0	0	0	0	248	0	248
	PROSTITUTION OFFENSES	0	0	0	0	0	0	0	161	0	161
	WEAPON LAW VIOLATIONS	0	0	0	0	0	0	0	994	0	994
	Total	0	0	0	0	0	0	0	12,717	0	12,717
	Total	16,527	129	767	60,764	1,196	319	250	12,717	158	92,827

NOTE Victims of more than one offense type are included in each appropriate category.

According to NIBRS data reported, 22.2% of the persons victimized in 2013 were targets of crimes against persons and 64.1% victims of crimes against property.

Among all persons reported victimized, approximately 44% were males, 13% were under the age of 18 (juveniles) and 88% were white. And 58% of the victims were not injured, 8% received major injury and 34% received minor injury. Most persons were victimized in the localities in which they reside.

Number of Violent Crime Victims by Age, Sex and Race

			Female	•				Male							
Age	Black	Other	Unknow	White	Total	Black	Other	Unknow	White	Total	Black	Unknow	White	Total	Total
1-12	66	2	19	585	672	85	0	27	581	693	0	1	9	10	1,375
13-17	95	2	11	812	920	51	0	10	541	602	0	3	2	5	1,527
18-20	121	4	25	887	1,037	67	1	21	451	540	0	0	2	2	1,579
21-25	224	0	42	1,714	1,980	138	4	38	1,177	1,357	1	1	4	6	3,343
26-35	284	9	60	2,857	3,210	180	9	31	1,987	2,207	0	2	5	7	5,424
36-44	151	6	31	1,922	2,110	116	6	26	1,288	1,436	0	1	5	6	3,552
45-54	99	5	27	1,306	1,437	97	6	17	940	1,060	1	0	3	4	2,501
55-65	43	1	12	606	662	58	0	5	573	636	0	0	3	3	1,301

		Female					Male					Unknown				
	Black	Other	Unknow	White	Total	Black	Other	Unknow	White	Total	Black	Unknow	White	Total	Total	
Over 65	6	1	7	191	205	8	0	1	211	220	0	2	1	3	428	
Under 1	6	0	0	8	14	7	0	1	22	30	0	1	3	4	48	
Unknown	5	1	78	178	262	27	0	134	804	965	0	74	11	85	1,312	
Total	1,100	31	312	11,066	12,509	834	26	311	8,575	9,746	2	85	48	135	22,390	

NOTE:

<u>Violent Crimes</u> are murder, forcible sex offenses, kidnaping/abduction, assault offenses and robbery.

2013

NOTE:

<u>A Resident</u> is a person who maintains his/her permanent legal residence in the locality or jurisdiction where the incident took place. Victims of more than offense are counted in each appropriate category.

		NonResident	Resident	Unknown	Total
Crimes	ASSAULT OFFENSES	1,967	16,964	442	19,373
Against Persons	HOMICIDE OFFENSES	7	70	1	78
	KIDNAPING/ABDUCTION	19	118	1	138
	SEX OFFENSES, FORCIBLE	164	985	18	1,167
	SEX OFFENSES, NONFORCIBLE	7	92	2	101
	Total	2,164	18,229	464	20,857
Crimes Against	ARSON	24	184	8	216
Property	BRIBERY	0	1	0	1
	BURGLARY/BREAKING & ENTERING	623	7,145	69	7,837
	COUNTERFEITING/FORGERY	165	921	16	1,102
	DESTRUCTION/DAMAGE/VANDALISM OF	1,031	7,177	161	8,369
	EMBEZZLEMENT	1	36	1	38
	EXTORTION/BLACKMAIL	2	14	0	16
	FRAUD OFFENSES	375	2,134	38	2,547
	LARCENY/THEFT OFFENSES	2,099	13,566	185	15,850
	MOTOR VEHICLE THEFT	228	1,509	12	1,749
	ROBBERY	130	443	15	588
	STOLEN PROPERTY OFFENSES	125	552	61	738
	Total	4,803	33,682	566	39,051
	Total	6,967	51,911	1,030	59,908

PROPERTY

2013

Property

In NIBRS, property is reported as burned; counterfeited or forged; damaged/destroyed or vandalized; or stolen, embezzled, defrauded, etc. Law enforcement activity in relation to property is recorded as recovered (for property stolen) or seized (as in the case of proceeds from illegal gambling operation). The type of property involved, as well as its value, is recorded for each type of loss/activity.

The state's law enforcement agencies jointly reported \$98,538,520.00 in total property losses with \$81,363,507.00 (82.6%) stolen; \$936,809.00 (1.0%) counterfeited/forgery; \$12,576,840.00 (13%) damaged/destroyed or vandalized; and \$3,661,364.00 (3.7%) burned. Law enforcement agencies seized property valued at \$1,003,045.00 and recovered stolen property valued at \$10,590,953.00. These figures do not include seizures in connection with drug/narcotic violations.

By property type, one of the highest dollar losses due to thefts were recorded for motor vehicles, with automobiles composing the largest portion. Burning losses were highest for structures (dwellings, commercial buildings, etc.), and counterfeiting/forgery losses highest for negotiable instruments, such as bearer bonds or endorsed checks, money orders and traveler's checks. Among all types of property, the category "Other" resulted in the greatest dollar losses due to criminal activity.

Of the \$81,363,507.00 dollars worth of property that was stolen, embezzled, etc., the law enforcement departments reported recovering 13.0% or \$10,590,953.00. The most successful recovery rate was for "Motor Vehicles" with \$14,165,485.00 stolen and \$6,361,629.00 (45.0%) recovered. In addition to the recovery of property, the agencies reported seizing money valued at \$705,889.00 and computer/hardware/software at \$98,900.00.

	Burned	Counterfeited/Forged	Destroyed/Damaged/ Vandalized	Stolen/Etc.	Total
Computer/Hardware/ Software	\$0.00	\$1,665.00	\$36,412.00	\$1,980,324.00	\$2,018,401.00
Jewelry	\$0.00	\$1,800.00	\$16,785.00	\$5,510,038.00	\$5,528,623.00
Money	\$0.00	\$373,781.00	\$501.00	\$13,940,040.00	\$14,314,322.00
Motor Vehicle Parts or Accessories	\$4,601.00	\$103.00	\$1,601,871.00	\$1,163,645.00	\$2,770,220.00
Motor Vehicles	\$330,199.00	\$10.00	\$5,204,538.00	\$14,115,485.00	\$19,650,232.00
Negotiable Instruments	\$0.00	\$455,566.00	\$50.00	\$517,145.00	\$972,761.00
NonNegotiable Instruments	\$0.00	\$0.00	\$0.00	\$0.00	\$0.00
Other	\$126,459.00	\$103,883.00	\$3,104,685.00	\$37,918,363.00	\$41,253,390.00
Radios/TVs/VCR	\$0.00	\$0.00	\$76,251.00	\$1,819,283.00	\$1,895,534.00
Structures	\$3,196,955.00	\$0.00	\$2,508,087.00	\$42,368.00	\$5,747,410.00
Tools	\$3,150.00	\$0.00	\$27,610.00	\$4,113,547.00	\$4,144,307.00
Total	\$3,661,364.00	\$936,808.00	\$12,576,790.00	\$81,120,238.00	\$98,295,200.00

Value of Property Recovered or Seized by Law Enforcement Agencies, Property Type

	Recovered	Seized	Total
Computer/Hardware/Software	\$187,310.00	\$98,900.00	\$286,210.00
Jewelry	\$480,364.00	\$100.00	\$480,464.00
Money	\$296,015.00	\$705,889.00	\$1,001,904.00
Motor Vehicle Parts or Accessories	\$44,418.00	\$108.00	\$44,526.00
Motor Vehicles	\$6,331,629.00	\$81,706.00	\$6,413,335.00
Negotiable Instruments	\$4,707.00	\$865.00	\$5,572.00
NonNegotiable Instruments	\$0.00	\$0.00	\$0.00
Other	\$2,783,962.00	\$111,044.00	\$2,895,006.00
Radios/TVs/VCR	\$103,806.00	\$3,931.00	\$107,737.00
Structures	\$2,901.00	\$0.00	\$2,901.00
Tools	\$325,957.00	\$502.00	\$326,459.00
Total	\$10,561,069.00	\$1,003,045.00	\$11,564,114.00

<u>Offenders</u>

W VIBR contributors are asked to supply information known about offenders even though no arrests have ever been made. The offender data, therefore, include information about arrestees, fugitives or even persons whose identities are not known but witnesses or victims have supplied characteristics such as approximate age, sex and/or race. In a single incident, one offender may victimize several persons, several victimize one person, or several offenders may victimize several people. According to the 2013 W VIBR data, the average number of *Known* Offenders ranged from 0.30 a Theft of Motor Vehicle Parts / Accessories to 2.00 for Welfare Fraud.

Number of Known Offenders per Incident

Offense Type	Number of Incidents	Number of Known Offenders	Average Number of Known Offenders
Murder and Nonnegligent Manslaughter	63	67	1.06
Aggravated Assault	3,710	4,066	1.10
Simple Assault	10,902	11,892	1.09
Intimidation	2,311	2,402	1.04
Kidnaping/Abduction	116	137	1.18
Forcible Rape	346	340	0.98
Forcible Sodomy	101	105	1.04
Sexual Assault With An Object	214	220	1.03
Forcible Fondling	426	428	1.00
Incest	34	36	1.06
Statutory Rape	59	65	1.10
Arson	260	172	0.66
Bribery	4	6	1.50
Burglary/Breaking & Entering	9,227	5,286	0.57
Counterfeiting/Forgery	1,618	1,475	0.91
Destruction/Damage/Vandalism of Property	10,212	6,289	0.62
Embezzlement	442	496	1.12
False Pretenses/Swindle/Confidence Game	2,165	1,972	0.91
Credit Card/Automatic Teller Fraud	778	532	0.68
Impersonation	422	210	0.50
Welfare Fraud	3	6	2.00

Offense Type	Number of Incidents	Number of Known Offenders	Average Number of Known Offenders
Wire Fraud	41	36	0.88
Pocket-picking	15	10	0.67
Purse-snatching	50	40	0.80
Shoplifting	7,535	8,070	1.07
Theft From Building	1,596	1,134	0.71
Theft From Coin Operated Machine or Device	36	19	0.53
Theft From Motor Vehicle	3,894	1,206	0.31
Theft of Motor Vehicle Parts/Accessories	1,249	373	0.30
All Other Larceny	13,430	8,548	0.64
Motor Vehicle Theft	1,994	1,271	0.64
Robbery	637	751	1.18
Stolen Property Offenses	911	1,204	1.32
Drug/Narcotic Violations	10,546	12,713	1.21
Drug Equipment Violations	698	1,151	1.65
Betting/Wagering	15	15	1.00
Pornography/Obscene Material	248	263	1.06
Prostitution	82	92	1.12
Assisting or Promoting Prostitution	79	106	1.34
Weapon Law Violations	992	1,167	1.18
Others	16	18	1.13

NOTES:

<u>Number of Known Offenders per Incident</u> - Known means at least one characteristic (age, sex or race) of offender was reported. <u>Number of Known Offenders</u> - Offenders of more than one offense are included in each appropriate

category.

Offender Race versus Victim Race, Violent Crime

2013

		Offender Race, Percent Distribution					
VICTIM'S RACE	White	Black	American Indian/ Alaskan Native	Asian/ Pacific Islander	Unknown Race		
Black	26.0	65.0	0.0	1.0	8.0		
Unknown Race	45.0	31.0	0.0	0.0	24.0		
White	72.0	20.0	0.0	0.0	8.0		
Asian/ Pacific Islander	15.0	23.0	0.0	8.0	54.0		

NOTES

<u>Violent crimes</u> are murder, forcible sex offenses, assault offenses, kidnapping/abduction and robbery (a violent crime against property.) The race of offenders victimizing more than one person is included in each appropriate category.

Because of rounding percentages, this table may not add to 100.

Number of Persons Arrested: Types of Weapons Possessed, Offenses

		Club/Black-Jack/ Brass Knuckles	Firearm-Type Not Stated	Handgun	Lethal Cutting Instrument	Other Firearm	Rifle	Shotgun	Unarmed	Total
Crimes Against Persons	ASSAULT OFFENSES	30	20	63	171	7	14	18	9,787	10,110
	HOMICIDE OFFENSES	0	1	5	1	0	0	1	37	45
	KIDNAPING/ABDUCTION	0	0	3	3	0	0	0	66	72
	SEX OFFENSES, FORCIBLE	0	4	1	1	0	0	0	254	260
	SEX OFFENSES, NONFORCIBLE	0	0	0	0	0	0	0	50	50
	Total	30	25	72	176	7	14	19	10,194	10,537
Crimes Against Property	ARSON	0	0	0	1	0	0	0	58	59
	BRIBERY	0	0	0	0	0	0	0	1	1

		Club/Black-Jack/ Brass Knuckles	Firearm-Type Not Stated	Handgun	Lethal Cutting Instrument	Other Firearm	Rifle	Shotgun	Unarmed	Total
Crimes Against Property	BURGLARY/BREAKING & ENTERING	1	1	4	12	0	0	0	1,390	1,408
	COUNTERFEITING/FOR GERY	0	1	0	2	0	0	0	517	520
	DESTRUCTION/DAMAGE /VANDALISM OF PROPERTY	3	1	3	11	0	1	1	1,841	1,861
	EMBEZZLEMENT	0	0	0	0	0	0	0	227	227
	EXTORTION/BLACKMAIL	0	0	0	0	0	0	0	5	5
	FRAUD OFFENSES	0	0	0	0	0	0	0	805	805
	LARCENY/THEFT OFFENSES	2	2	3	36	0	1	0	8,411	8,455
	MOTOR VEHICLE THEFT	0	0	2	1	0	0	0	310	313
	ROBBERY	2	8	16	9	1	0	2	211	249
	STOLEN PROPERTY OFFENSES	0	2	13	2	0	0	2	687	706

		Club/Black-Jack/ Brass Knuckles	Firearm-Type Not Stated	Handgun	Lethal Cutting Instrument	Other Firearm	Rifle	Shotgun	Unarmed	Total
Crimes Against	Total	8	15	41	74	1	2	5	14,463	14,609
Crimes Against Society	DRUG/NARCOTIC OFFENSES	10	23	47	58	4	2	2	10,536	10,682
	GAMBLING OFFENSES	0	0	0	0	0	0	0	5	5
	PORNOGRAPHY/OBSCE NE MATERIAL	0	0	1	1	0	0	0	59	61
	PROSTITUTION OFFENSES	0	0	0	3	0	0	0	155	158
	WEAPON LAW VIOLATIONS	19	33	122	68	0	25	8	618	893
	Total	29	56	170	130	4	27	10	11,373	11,799
	Total	67	96	283	380	12	43	34	36,030	36,945

Group "B" Arrestee Count and Offenses

Offense Description	Number of Arres	ts/Offense
Bad Checks		353
Curfew/Loitering/Vagrancy Violatic	ons	135
Disorderly Conduct		1,763
Driving Under The Influence		8,011
Drunkenness		3,625
Family Offenses (Nonviolent)		127
Liquor Law Violations		2,959
Peeping Tom		3
Runaway		45
Trespass of Real Property		691
All Other Offenses		18,423
	Total Group "B"Arrests	36,135



The individual jurisdictional figures are shown in subsequent tables addressing cities, counties, universities and colleges and other law enforcement agencies. There are three sets of tables: one shows the number of incidents, offenses, victims and offenders recorded for each jurisdiction; the others, the age and sex of victims and of offenders for crimes against persons and property.

Due to the many factors than can affect the volume and type of crimes to vary from place to place, care must be exercised in making any comparisons among agencies. Population size is the only crime correlate used in this publication. While other factors are of equal concern, no attempt is made to relate them to the data presented in this document.

Age and Sex of Victims Known to Law Enforcement, Crimes Against Persons and Crimes Against Property

2013

NOTE: See Appendix for list and definitions of offenses. Larceny includes Motor Vehicle Theft

				Crime	es Agains	t Persons		(Crimes Aç	gainst Prop	erty	
		VICTIMS	Assault Offenses	Forcible Sex Offenses	Murder	Other Crimes Against Persons	Total	Burglary/ B&E	Larceny	Other Crimes Against Property	Total	Total
Barbour	Barbour Co	Adult Female	9	0	0	0	9	4	1	0	5	14
<u>County</u>	SO	Adult Male	2	0	0	0	2	8	9	6	23	25
		Juvenile Female	0	0	0	0	0	0	1	0	1	1
		Juvenile Male	0	0	0	0	0	0	1	0	1	1
		Total	11	0	0	0	11	12	12	6	30	41
	Philippi PD	Adult Female	12	2	0	0	14	3	2	3	8	22
		Adult Male	8	0	0	0	8	5	5	5	15	23
		Juvenile Female	2	0	0	0	2	0	0	1	1	3
		Juvenile Male	1	0	0	0	1	0	0	0	0	1
		Total	23	2	0	0	25	8	7	9	24	49
	Philippi SP	Adult Female	27	3	0	0	30	9	7	10	26	56
		Adult Male	6	1	0	0	7	10	15	12	37	44
		Juvenile Female	1	5	0	0	6	0	0	0	0	6
		Total	34	9	0	0	43	19	22	22	63	106
		Total	68	11	0	0	79	39	41	37	117	196

				Crime	es Agains	t Persons		(Crimes Ag	ainst Prop	erty	
			Assault Offenses	Forcible Sex Offenses	Murder	Other Crimes Against Persons	Total	Burglary/ B&E	Larceny	Other Crimes Against Property	Total	Total
Berkeley	Berkeley Co		1	0	0	0	1	0	1	1	2	3
<u>County</u>	SO	Adult Female	269	10	1	2	282	108	255	115	478	760
		Adult Male	177	0	0	0	177	170	341	101	612	789
		Juvenile Female	28	16	0	3	47	1	2	1	4	51
		Juvenile Male	20	5	0	1	26	0	9	3	12	38
		Total	495	31	1	6	533	279	608	221	1,108	1,641
	Martinsburg PD		0	0	0	0	0	0	1	0	1	1
		Adult Female	159	4	1	1	165	40	191	91	322	487
		Adult Male	111	0	0	1	112	45	152	82	279	391
		Juvenile Female	31	5	0	2	38	0	3	1	4	42
		Juvenile Male	24	2	0	1	27	0	6	3	9	36
		Total	325	11	1	5	342	85	353	177	615	957
	Martinsburg SP		0	0	0	0	0	0	16	0	16	16
	J.	Adult Female	182	5	0	1	188	60	158	125	343	531
		Adult Male	108	4	0	0	112	94	201	140	435	547
		Juvenile Female	15	5	0	1	21	1	1	5	7	28
		Juvenile Male	17	0	0	0	17	0	1	0	1	18
		Total	322	14	0	2	338	155	377	270	802	1,140
		Total	1,142	56	2	13	1,213	519	1,338	668	2,525	3,738
<u>Boone</u>	Boone Co	Adult Female	27	0	0	0	27	13	25	11	49	76

				Crime	es Agains	t Persons		(Crimes Ag	gainst Prop	erty	
			Assault Offenses	Forcible Sex Offenses	Murder	Other Crimes Against Persons	Total	Burglary/ B&E	Larceny	Other Crimes Against Property	Total	Total
Boone	Boone Co SO	Adult Male	24	0	0	0	24	16	45	14	75	99
<u>County</u>	50	Juvenile Female	2	2	0	0	4	0	2	0	2	6
		Juvenile Male	4	0	0	0	4	1	1	0	2	6
		Total	57	2	0	0	59	30	73	25	128	187
	Madison SP	Adult Female	59	0	0	0	59	14	40	33	87	146
		Adult Male	55	0	0	0	55	24	73	33	130	185
		Juvenile Female	7	4	0	0	11	0	0	0	0	11
		Juvenile Male	5	7	0	0	12	0	0	0	0	12
		Total	126	11	0	0	137	38	113	66	217	354
	Whitesville SP	Adult Female	15	0	0	0	15	5	12	14	31	46
		Adult Male	8	0	0	0	8	4	18	13	35	43
		Juvenile Female	0	0	0	1	1	0	0	0	0	1
		Juvenile Male	1	0	0	0	1	0	0	0	0	1
		Total	24	0	0	1	25	9	30	27	66	91
		Total	207	13	0	1	221	77	216	118	411	632
<u>Braxton</u> County	Braxton Co SO	Adult Female	30	4	0	0	34	9	16	26	51	85
		Adult Male	20	0	0	0	20	22	23	24	69	89
		Juvenile Female	4	1	0	0	5	0	0	0	0	5
		Total	54	5	0	0	59	31	39	50	120	179
	Sutton SP	Adult Female	17	1	0	0	18	8	16	19	43	61

				Crime	es Agains	t Persons		0	Crimes Ag	gainst Prop	erty	
			Assault Offenses	Forcible Sex Offenses	Murder	Other Crimes Against Persons	Total	Burglary/ B&E	Larceny	Other Crimes Against Property	Total	Total
<u>Braxton</u> County	Sutton SP	Adult Male	27	1	0	0	28	20	21	16	57	85
County		Juvenile Female	3	5	0	4	12	0	0	2	2	14
		Juvenile Male	7	2	0	0	9	0	0	1	1	10
		Total	54	9	0	4	67	28	37	38	103	170
		Total	108	14	0	4	126	59	76	88	223	349
Brooke County	Brooke Co SO	Adult Female	43	3	0	1	47	23	17	25	65	112
County	30	Adult Male	31	0	1	1	33	28	37	28	93	126
		Juvenile Female	4	1	0	0	5	0	0	0	0	5
		Juvenile Male	1	0	0	0	1	0	0	0	0	1
		Total	79	4	1	2	86	51	54	53	158	244
	Village of Beech	Adult Female	1	0	0	0	1	0	0	1	1	2
	Bottom PD	Adult Male	1	0	0	0	1	0	1	0	1	2
		Total	2	0	0	0	2	0	1	1	2	4
	Wellsburg PD	Adult Female	18	0	0	0	18	4	4	10	18	36
		Adult Male	13	0	0	0	13	5	6	8	19	32
		Juvenile Female	2	0	0	0	2	0	0	0	0	2
		Juvenile Male	5	0	0	0	5	0	0	1	1	6
		Total	38	0	0	0	38	9	10	19	38	76
	Wellsburg SP	Adult Female	4	2	0	0	6	1	1	12	14	20
		Adult Male	3	0	0	0	3	0	5	7	12	15

				Crime	es Agains	t Persons		(Crimes Ag	gainst Prop	erty	
			Assault Offenses	Forcible Sex Offenses	Murder	Other Crimes Against Persons	Total	Burglary/ B&E	Larceny	Other Crimes Against Property	Total	Total
<u>Brooke</u> County	Wellsburg SP	Juvenile Female	3	0	0	0	3	0	0	0	0	3
County	GF	Juvenile Male	2	1	0	0	3	0	0	0	0	3
		Total	12	3	0	0	15	1	6	19	26	41
		Total	131	7	1	2	141	61	71	92	224	365
<u>Cabell</u> County	Barboursvill e PD	Adult Female	38	0	0	0	38	8	43	20	71	109
County	erb	Adult Male	27	0	0	0	27	2	24	13	39	66
		Juvenile Female	1	1	0	0	2	0	0	0	0	2
		Juvenile Male	2	0	0	0	2	0	0	0	0	2
		Total	68	1	0	0	69	10	67	33	110	179
	Cabell CO SO	Adult Female	97	3	0	0	100	91	102	129	322	422
		Adult Male	68	0	0	0	68	113	177	119	409	477
		Juvenile Female	11	4	0	0	15	0	2	0	2	17
		Juvenile Male	15	0	0	0	15	1	2	1	4	19
		Total	191	7	0	0	198	205	283	249	737	935
	Huntington PD	Adult Female	231	20	1	0	252	230	600	278	1,108	1,360
		Adult Male	134	3	0	0	137	249	611	244	1,104	1,241
		Juvenile Female	14	9	0	2	25	0	4	1	5	30
		Juvenile Male	26	0	0	0	26	1	9	3	13	39
		Total	405	32	1	2	440	480	1,224	526	2,230	2,670
	Huntington	Adult Female	65	4	1	0	70	21	118	97	236	306

				Crime	es Agains	t Persons		(Crimes Ag	gainst Prop	erty	
			Assault Offenses	Forcible Sex Offenses	Murder	Other Crimes Against Persons	Total	Burglary/ B&E	Larceny	Other Crimes Against Property	Total	Total
<u>Cabell</u> <u>County</u>	Huntington SP	Adult Male	64	2	1	1	68	23	112	92	227	295
County	J SF	Juvenile Female	5	6	0	1	12	0	0	2	2	14
		Juvenile Male	9	1	0	0	10	0	2	1	3	13
		Total	143	13	2	2	160	44	232	192	468	628
	Marshall Univ Police	Adult Female	11	2	0	0	13	1	4	2	7	20
	Univ Police	Adult Male	5	0	0	0	5	0	9	4	13	18
		Juvenile Female	0	0	0	0	0	0	1	1	2	2
		Total	16	2	0	0	18	1	14	7	22	40
	Milton PD	Adult Female	15	0	0	0	15	2	16	3	21	36
		Adult Male	10	0	0	0	10	2	19	7	28	38
		Juvenile Female	1	4	0	0	5	0	0	0	0	5
		Total	26	4	0	0	30	4	35	10	49	79
		Total	849	59	3	4	915	744	1,855	1,017	3,616	4,531
<u>Calhoun</u> County	Grantsville SP	Adult Female	22	0	0	0	22	4	11	15	30	52
County	55	Adult Male	20	0	0	0	20	8	10	11	29	49
		Juvenile Female	1	0	0	2	3	0	0	0	0	3
		Juvenile Male	3	0	0	0	3	0	0	0	0	3
		Total	46	0	0	2	48	12	21	26	59	107
		Total	46	0	0	2	48	12	21	26	59	107
<u>Clay</u>	Clay SP	Adult Female	18	1	0	1	20	12	7	10	29	49

				Crime	es Agains	t Persons		(Crimes Ag	gainst Prop	erty	
			Assault Offenses	Forcible Sex Offenses	Murder	Other Crimes Against Persons	Total	Burglary/ B&E	Larceny	Other Crimes Against Property	Total	Total
<u>Clay</u> County	Clay SP	Adult Male	20	0	1	0	21	8	15	10	33	54
County		Juvenile Female	1	2	0	1	4	0	0	0	0	4
		Juvenile Male	2	0	0	0	2	0	1	0	1	3
		Total	41	3	1	2	47	20	23	20	63	110
		Total	41	3	1	2	47	20	23	20	63	110
<u>Doddridge</u> <u>County</u>	Doddridge Co SO	Adult Female	15	0	0	0	15	4	5	4	13	28
County	0.30	Adult Male	10	0	0	0	10	3	7	3	13	23
		Juvenile Female	9	1	0	2	12	0	0	0	0	12
		Total	34	1	0	2	37	7	12	7	26	63
	West Union SP	Adult Female	12	0	0	0	12	1	10	9	20	32
		Adult Male	13	4	1	0	18	4	17	9	30	48
		Juvenile Female	2	0	0	0	2	0	0	0	0	2
		Juvenile Male	2	0	0	0	2	0	0	0	0	2
		Total	29	4	1	0	34	5	27	18	50	84
		Total	63	5	1	2	71	12	39	25	76	147
<u>Fayette</u> <u>County</u>	Ansted PD Adult F	Adult Female	0	0	0	0	0	0	0	1	1	1
<u>county</u>		Total	0	0	0	0	0	0	0	1	1	1
	Fayette Co SO	Adult Female	190	4	0	2	196	64	77	95	236	432
		Adult Male	142	0	1	0	143	90	128	114	332	475
		Juvenile Female	17	14	0	2	33	2	0	3	5	38

				Crime	es Agains	t Persons		(Crimes Ag	gainst Prop	erty	
			Assault Offenses	Forcible Sex Offenses	Murder	Other Crimes Against Persons	Total	Burglary/ B&E	Larceny	Other Crimes Against Property	Total	Total
<u>Fayette</u> <u>County</u>	Fayette Co SO	Juvenile Male	16	2	0	0	18	0	2	1	3	21
County	30	Total	365	20	1	4	390	156	207	213	576	966
	Fayetteville PD	Adult Female	4	0	0	0	4	3	10	5	18	22
		Adult Male	2	0	0	0	2	5	10	6	21	23
		Juvenile Male	3	0	0	0	3	0	0	0	0	3
		Total	9	0	0	0	9	8	20	11	39	48
	Gauley Bridge PD		1	0	0	0	1	1	0	0	1	2
	Blidge PD	Adult Female	1	0	0	0	1	0	1	1	2	3
		Adult Male	0	0	0	0	0	0	0	2	2	2
		Total	2	0	0	0	2	1	1	3	5	7
	Gauley Bridge SP	Adult Female	11	0	0	0	11	4	7	12	23	34
	Dhage of	Adult Male	17	0	0	0	17	5	21	22	48	65
		Juvenile Female	4	0	0	0	4	0	0	0	0	4
		Total	32	0	0	0	32	9	28	34	71	103
	Mount Hope PD	Adult Female	5	0	0	0	5	3	6	4	13	18
		Adult Male	2	0	0	0	2	3	4	2	9	11
		Juvenile Male	1	0	0	0	1	0	0	0	0	1
		Total	8	0	0	0	8	6	10	6	22	30
	Oak Hill PD		0	0	0	0	0	1	1	0	2	2
		Adult Female	48	3	0	0	51	22	64	45	131	182

				Crime	es Agains	t Persons		(Crimes Ag	gainst Prop	erty	
			Assault Offenses	Forcible Sex Offenses	Murder	Other Crimes Against Persons	Total	Burglary/ B&E	Larceny	Other Crimes Against Property	Total	Total
Fayette	Oak Hill PD	Adult Male	31	0	2	0	33	23	61	50	134	167
<u>County</u>		Juvenile Female	4	2	0	0	6	0	2	0	2	8
		Juvenile Male	5	0	0	0	5	0	1	1	2	7
		Total	88	5	2	0	95	46	129	96	271	366
	Oak Hill SP	Adult Female	33	0	0	0	33	19	38	30	87	120
		Adult Male	39	0	0	0	39	24	43	37	104	143
		Juvenile Female	2	2	0	1	5	0	0	1	1	6
		Juvenile Male	3	7	0	0	10	0	1	0	1	11
		Total	77	9	0	1	87	43	82	68	193	280
	WVU Tech-Securi	Adult Female	1	0	0	0	1	1	2	1	4	5
	ty	Total	1	0	0	0	1	1	2	1	4	5
		Total	582	34	3	5	624	270	479	433	1,182	1,806
<u>Gilmer</u> County	Glenville PD	Adult Female	8	0	0	0	8	0	2	0	2	10
County		Adult Male	3	0	0	0	3	0	0	0	0	3
		Juvenile Female	1	0	0	0	1	0	0	0	0	1
		Juvenile Male	1	0	0	0	1	0	0	0	0	1
		Total	13	0	0	0	13	0	2	0	2	15
	Glenville SP	Adult Female	33	1	0	1	35	4	10	12	26	61
		Adult Male	19	0	0	0	19	9	19	8	36	55
		Juvenile Female	0	2	0	4	6	0	0	0	0	6

				Crime	es Against	Persons		(Crimes Ag	gainst Prop	erty	
			Assault Offenses	Forcible Sex Offenses	Murder	Other Crimes Against Persons	Total	Burglary/ B&E	Larceny	Other Crimes Against Property	Total	Total
<u>Gilmer</u> County	Glenville SP	Total	52	3	0	5	60	13	29	20	62	122
<u>oounty</u>		Total	65	3	0	5	73	13	31	20	64	137
<u>Grant</u> County	Grant Co SO	Adult Female	13	0	0	1	14	1	2	3	6	20
County	30	Adult Male	10	0	0	0	10	5	4	4	13	23
		Juvenile Male	1	0	0	0	1	0	0	0	0	1
		Total	24	0	0	1	25	6	6	7	19	44
	Petersburg SP	Adult Female	26	1	0	0	27	11	5	17	33	60
		Adult Male	20	0	0	0	20	9	20	20	49	69
		Juvenile Female	7	5	0	1	13	0	0	0	0	13
		Juvenile Male	3	3	0	1	7	0	0	0	0	7
		Total	56	9	0	2	67	20	25	37	82	149
		Total	80	9	0	3	92	26	31	44	101	193
<u>Greenbrier</u> County	Greenbrier Co SO	Adult Female	44	0	0	0	44	5	29	9	43	87
<u></u>		Adult Male	28	0	0	0	28	19	35	20	74	102
		Juvenile Female	1	0	0	0	1	0	0	0	0	1
		Juvenile Male	3	0	0	0	3	0	1	0	1	4
		Total	76	0	0	0	76	24	65	29	118	194
	Lewisburg PD	Adult Female	23	0	0	0	23	1	19	13	33	56
		Adult Male	8	0	0	0	8	2	16	11	29	37
		Juvenile Female	3	2	0	0	5	0	0	0	0	5

				Crime	es Agains	t Persons		(Crimes Ag	gainst Prop	erty	
			Assault Offenses	Forcible Sex Offenses	Murder	Other Crimes Against Persons	Total	Burglary/ B&E	Larceny	Other Crimes Against Property	Total	Total
Greenbrier	Lewisburg PD	Juvenile Male	2	0	0	0	2	0	1	0	1	3
<u>County</u>	PD	Total	36	2	0	0	38	3	36	24	63	101
	Lewisburg SP	Adult Female	27	1	0	0	28	9	22	38	69	97
	SF	Adult Male	16	0	0	0	16	9	31	32	72	88
		Juvenile Female	2	0	0	1	3	0	0	1	1	4
		Juvenile Male	2	2	0	0	4	0	1	1	2	6
		Total	47	3	0	1	51	18	54	72	144	195
	Rainelle PD	Adult Female	3	0	0	0	3	0	0	1	1	4
		Total	3	0	0	0	3	0	0	1	1	4
	Rainelle SP		0	0	0	0	0	0	0	1	1	1
		Adult Female	14	2	0	0	16	6	16	15	37	53
		Adult Male	5	0	0	0	5	14	33	21	68	73
		Juvenile Female	0	1	0	0	1	0	0	0	0	1
		Juvenile Male	4	1	0	0	5	0	0	0	0	5
		Total	23	4	0	0	27	20	49	37	106	133
	Ronceverte PD	Adult Female	12	1	1	0	14	1	10	7	18	32
		Adult Male	6	0	0	0	6	4	12	5	21	27
		Juvenile Female	0	0	0	1	1	0	0	0	0	1
		Juvenile Male	1	0	0	0	1	0	0	0	0	1
		Total	19	1	1	1	22	5	22	12	39	61

				Crime	es Agains	t Persons		(Crimes Ag	gainst Prop	erty	
			Assault Offenses	Forcible Sex Offenses	Murder	Other Crimes Against Persons	Total	Burglary/ B&E	Larceny	Other Crimes Against Property	Total	Total
<u>Greenbrier</u> County	White Sulphur	Adult Female	5	0	0	0	5	0	0	0	0	5
County	Springs PD	Adult Male	3	0	0	0	3	0	0	0	0	3
		Total	8	0	0	0	8	0	0	0	0	8
		Total	212	10	1	2	225	70	226	175	471	696
<u>Hampshire</u> County	Hampshire Co SO		2	0	0	0	2	0	0	0	0	2
<u>oounty</u>	0000	Adult Female	47	2	0	0	49	17	15	19	51	100
		Adult Male	46	0	0	0	46	32	29	37	98	144
		Juvenile Female	12	1	0	1	14	0	0	0	0	14
		Juvenile Male	5	0	0	0	5	1	0	1	2	7
		Total	112	3	0	1	116	50	44	57	151	267
	Romney PD		1	0	0	0	1	0	0	0	0	1
		Adult Female	1	0	0	0	1	0	0	0	0	1
		Adult Male	1	0	0	0	1	0	0	0	0	1
		Total	3	0	0	0	3	0	0	0	0	3
	Romney SP	Adult Female	51	3	0	1	55	13	20	39	72	127
		Adult Male	70	0	0	0	70	20	42	37	99	169
		Juvenile Female	3	4	1	2	10	0	0	1	1	11
		Juvenile Male	6	2	0	0	8	0	0	0	0	8
		Total	130	9	1	3	143	33	62	77	172	315
		Total	245	12	1	4	262	83	106	134	323	585

				Crime	es Against	Persons		(Crimes Ag	gainst Prop	erty	
			Assault Offenses	Forcible Sex Offenses	Murder	Other Crimes Against Persons	Total	Burglary/ B&E	Larceny	Other Crimes Against Property	Total	Total
<u>Hancock</u> County	Chester PD	Adult Female	7	0	0	0	7	0	8	2	10	17
County		Adult Male	2	0	0	0	2	0	3	3	6	8
		Juvenile Female	0	0	0	1	1	0	0	0	0	1
		Total	9	0	0	1	10	0	11	5	16	26
	Hancock Co SO	Adult Female	36	1	0	0	37	15	12	13	40	77
	30	Adult Male	21	0	0	0	21	24	28	9	61	82
		Juvenile Female	0	3	0	3	6	0	0	0	0	6
		Juvenile Male	7	1	0	0	8	0	0	0	0	8
		Total	64	5	0	3	72	39	40	22	101	173
	New Cumberland	Adult Female	7	0	0	0	7	0	5	4	9	16
	SP	Adult Male	4	0	0	0	4	3	7	10	20	24
		Juvenile Female	1	1	0	0	2	0	0	1	1	3
		Juvenile Male	1	0	0	0	1	0	0	0	0	1
		Total	13	1	0	0	14	3	12	15	30	44
	tf Hancock-Br	Adult Female	0	0	0	0	0	0	0	1	1	1
	ooke Drug	Total	0	0	0	0	0	0	0	1	1	1
	Weirton PD		0	0	0	0	0	0	2	0	2	2
		Adult Female	78	0	0	0	78	14	54	61	129	207
		Adult Male	39	0	1	0	40	15	46	24	85	125
		Juvenile Female	16	3	1	2	22	0	2	1	3	25

				Crime	es Agains	t Persons		(Crimes Aç	gainst Prop	erty	
			Assault Offenses	Forcible Sex Offenses	Murder	Other Crimes Against Persons	Total	Burglary/ B&E	Larceny	Other Crimes Against Property	Total	Total
<u>Hancock</u> County	Weirton PD	Juvenile Male	15	0	0	0	15	0	0	2	2	17
County		Total	148	3	2	2	155	29	104	88	221	376
		Total	234	9	2	6	251	71	167	131	369	620
<u>Hardy</u> County	Hardy Co SO		1	0	0	0	1	0	0	0	0	1
County	50	Adult Female	7	1	0	0	8	1	3	5	9	17
		Adult Male	9	0	0	0	9	2	3	4	9	18
		Juvenile Female	0	1	0	0	1	0	0	0	0	1
		Total	17	2	0	0	19	3	6	9	18	37
	Moorefield PD	Adult Female	4	0	0	0	4	0	4	7	11	15
	FD	Adult Male	3	0	0	0	3	2	1	2	5	8
		Juvenile Female	3	0	0	0	3	0	1	0	1	4
		Juvenile Male	1	0	0	0	1	0	0	0	0	1
		Total	11	0	0	0	11	2	6	9	17	28
	Moorefield SP	Adult Female	48	3	0	0	51	12	13	23	48	99
	56	Adult Male	46	0	0	0	46	11	9	20	40	86
		Juvenile Female	8	4	0	0	12	0	0	0	0	12
		Juvenile Male	2	0	0	0	2	0	0	1	1	3
		Total	104	7	0	0	111	23	22	44	89	200
		Total	132	9	0	0	141	28	34	62	124	265
Harrison	Bridgeport		0	0	0	0	0	0	0	1	1	1

				Crime	es Agains	t Persons		(Crimes Ag	gainst Prop	erty	
			Assault Offenses	Forcible Sex Offenses	Murder	Other Crimes Against Persons	Total	Burglary/ B&E	Larceny	Other Crimes Against Property	Total	Total
Harrison	Bridgeport PD	Adult Female	48	2	0	1	51	9	50	36	95	146
<u>County</u>		Adult Male	29	0	0	0	29	17	49	37	103	132
		Juvenile Female	12	0	0	0	12	0	1	0	1	13
		Juvenile Male	8	0	0	0	8	0	1	1	2	10
		Total	97	2	0	1	100	26	101	75	202	302
	Bridgeport SP	Adult Female	29	1	0	0	30	19	52	44	115	145
	J.	Adult Male	27	0	0	1	28	32	56	50	138	166
		Juvenile Female	2	3	0	3	8	0	0	0	0	8
		Juvenile Male	1	1	0	0	2	0	0	2	2	4
		Total	59	5	0	4	68	51	108	96	255	323
	Clarksburg PD		1	0	0	0	1	0	0	0	0	1
		Adult Female	173	10	0	1	184	41	132	107	280	464
		Adult Male	118	1	4	0	123	26	132	98	256	379
		Juvenile Female	17	11	0	0	28	0	5	0	5	33
		Juvenile Male	19	2	0	0	21	0	4	4	8	29
	Juvenile Mal	Total	328	24	4	1	357	67	273	209	549	906
	Harrison Co SO	Adult Female	82	1	0	0	83	27	52	56	135	218
		Adult Male	76	0	0	1	77	60	93	57	210	287
	_	Juvenile Female	9	6	0	2	17	0	0	2	2	19
		Juvenile Male	15	6	1	1	23	0	1	2	3	26

				Crime	es Agains	st Persons		(Crimes A	gainst Prop	erty	
			Assault Offenses	Forcible Sex Offenses	Murder	Other Crimes Against Persons	Total	Burglary/ B&E	Larceny	Other Crimes Against Property	Total	Total
<u>Harrison</u> <u>County</u>	Harrison Co	Total	182	13	1	4	200	87	146	117	350	550
County	Lumberport	Adult Female	1	0	0	0	1	0	0	0	0	1
	PD	Total	1	0	0	0	1	0	0	0	0	1
	Nutter Fort PD	Adult Female	0	0	0	0	0	0	1	0	1	1
		Adult Male	0	0	0	0	0	0	2	0	2	2
		Total	0	0	0	0	0	0	3	0	3	3
	Shinnston PD	Adult Female	7	0	0	0	7	3	5	6	14	21
	PD	Adult Male	5	0	0	0	5	0	11	5	16	21
		Juvenile Female	2	0	0	0	2	0	0	0	0	2
		Juvenile Male	2	0	0	0	2	0	0	0	0	2
		Total	16	0	0	0	16	3	16	11	30	46
		Total	683	44	5	10	742	234	647	508	1,389	2,131
<u>Jackson</u> County	Jackson Co SO		3	0	0	0	3	0	0	0	0	3
County	50	Adult Female	51	2	0	0	53	7	17	17	41	94
		Adult Male	21	0	0	0	21	23	25	25	73	94
		Juvenile Female	7	5	0	0	12	0	0	0	0	12
		Juvenile Male	10	1	0	0	11	0	0	0	0	11
		Total	92	8	0	0	100	30	42	42	114	214
	Ravenswoo d PD	Adult Female	17	0	0	0	17	4	6	22	32	49
		Adult Male	3	0	0	0	3	4	6	14	24	27

				Crime	es Agains	t Persons		(Crimes Ag	gainst Prop	erty	
			Assault Offenses	Forcible Sex Offenses	Murder	Other Crimes Against Persons	Total	Burglary/ B&E	Larceny	Other Crimes Against Property	Total	Total
<u>Jackson</u> <u>County</u>	Ravenswoo d PD	Juvenile Female	4	0	0	0	4	0	0	1	1	5
County		Juvenile Male	2	0	0	0	2	0	0	1	1	3
		Total	26	0	0	0	26	8	12	38	58	84
	Ripley PD	Adult Female	17	0	0	0	17	0	0	0	0	17
		Adult Male	8	0	0	0	8	0	2	1	3	11
		Juvenile Female	0	2	0	0	2	0	0	0	0	2
		Juvenile Male	1	0	0	0	1	0	0	0	0	1
		Total	26	2	0	0	28	0	2	1	3	31
	Ripley SP	Adult Female	44	1	1	0	46	11	17	24	52	98
		Adult Male	24	1	1	0	26	28	36	31	95	121
		Juvenile Female	3	2	0	0	5	0	0	0	0	5
		Juvenile Male	3	2	0	1	6	0	0	0	0	6
		Total	74	6	2	1	83	39	53	55	147	230
		Total	218	16	2	1	237	77	109	136	322	559
<u>Jefferson</u> County	Charles Town PD	Adult Female	14	1	0	0	15	1	16	17	34	49
<u>county</u>	TOWITPD	Adult Male	11	0	0	0	11	14	32	8	54	65
		Juvenile Female	1	0	0	1	2	0	0	0	0	2
		Juvenile Male	4	0	0	0	4	0	0	0	0	4
		Total	30	1	0	1	32	15	48	25	88	120
	Harpers	Adult Female	6	0	0	0	6	1	0	1	2	8

				Crime	es Agains	t Persons		(Crimes Ag	gainst Prop	erty	
			Assault Offenses	Forcible Sex Offenses	Murder	Other Crimes Against Persons	Total	Burglary/ B&E	Larceny	Other Crimes Against Property	Total	Total
<u>Jefferson</u> <u>County</u>	Harpers Ferry PD	Adult Male	1	0	0	0	1	0	1	1	2	3
County	Felly PD	Total	7	0	0	0	7	1	1	2	4	11
	Jefferson		0	0	0	0	0	0	0	1	1	1
	Co SO	Adult Female	57	7	0	0	64	17	103	62	182	246
		Adult Male	29	1	0	0	30	33	118	58	209	239
		Juvenile Female	10	4	0	0	14	1	2	1	4	18
		Juvenile Male	7	1	0	0	8	0	1	0	1	9
		Total	103	13	0	0	116	51	224	122	397	513
	Kearneysvill e SP	Adult Female	81	1	0	1	83	27	50	56	133	216
	e or	Adult Male	52	0	0	0	52	31	68	74	173	225
		Juvenile Female	7	2	0	0	9	0	1	0	1	10
		Juvenile Male	10	3	0	0	13	0	0	1	1	14
		Total	150	6	0	1	157	58	119	131	308	465
	Shepherd University	Adult Female	3	5	0	0	8	1	8	6	15	23
	University	Adult Male	3	0	0	0	3	2	3	3	8	11
		Juvenile Male	0	0	0	0	0	0	1	0	1	1
		Total	6	5	0	0	11	3	12	9	24	35
	Shepherdst own PD	Adult Female	0	0	0	0	0	0	7	7	14	14
		Adult Male	2	0	0	0	2	0	6	4	10	12
		Total	2	0	0	0	2	0	13	11	24	26

				Crime	es Agains	st Persons		(Crimes Ag	ainst Prop	erty	
			Assault Offenses	Forcible Sex Offenses	Murder	Other Crimes Against Persons	Total	Burglary/ B&E	Larceny	Other Crimes Against Property	Total	Total
Jefferson		Total	298	25	0	2	325	128	417	300	845	1,170
Kanawha	BCI - SO Charleston	Adult Male	0	1	0	0	1	0	1	0	1	2
<u>County</u>	Chaneston	Total	0	1	0	0	1	0	1	0	1	2
	Cedar Grove PD		1	0	0	0	1	0	0	0	0	1
	GIOVE I D	Adult Female	19	1	0	0	20	3	9	5	17	37
		Adult Male	8	0	0	0	8	1	3	6	10	18
		Juvenile Male	2	0	0	0	2	0	0	0	0	2
		Total	30	1	0	0	31	4	12	11	27	58
	Charleston PD	Adult Female	915	30	0	8	953	296	647	474	1,417	2,370
		Adult Male	630	3	1	1	635	299	665	428	1,392	2,027
		Juvenile Female	100	25	0	6	131	2	17	12	31	162
		Juvenile Male	109	11	0	1	121	1	17	18	36	157
		Total	1,754	69	1	16	1,840	598	1,346	932	2,876	4,716
	DNR - 5 - Kanawha	Adult Male	1	0	0	0	1	0	0	0	0	1
	Kanawila	Total	1	0	0	0	1	0	0	0	0	1
	Dunbar PD		1	0	0	0	1	0	1	1	2	3
		Adult Female	55	1	1	1	58	29	53	46	128	186
		Adult Male	50	0	0	0	50	28	76	35	139	189
		Juvenile Female	5	3	0	1	9	0	1	0	1	10
		Juvenile Male	8	1	0	0	9	0	2	1	3	12

				Crime	es Agains	st Persons		(Crimes Ag	gainst Prop	erty	
			Assault Offenses	Forcible Sex Offenses	Murder	Other Crimes Against Persons	Total	Burglary/ B&E	Larceny	Other Crimes Against Property	Total	Total
<u>Kanawha</u> County	Dunbar PD	Total	119	5	1	2	127	57	133	83	273	400
County	Glasgow PD		0	0	0	0	0	0	0	1	1	1
	PD	Adult Female	12	1	0	0	13	2	7	4	13	26
		Adult Male	1	0	0	0	1	3	10	3	16	17
		Total	13	1	0	0	14	5	17	8	30	44
	ICAC Unit		1	0	0	0	1	0	0	0	0	1
		Adult Female	2	1	0	0	3	0	0	0	0	3
		Adult Male	0	1	0	1	2	0	0	0	0	2
		Juvenile Female	8	42	0	3	53	0	0	0	0	53
		Juvenile Male	12	15	0	1	28	0	0	0	0	28
		Total	23	59	0	5	87	0	0	0	0	87
	Kanawha Co SO		0	0	0	0	0	0	0	1	1	1
		Adult Female	653	18	1	2	674	188	265	258	711	1,385
		Adult Male	368	0	8	0	376	270	385	262	917	1,293
		Juvenile Female	50	36	1	5	92	2	2	5	9	101
		Juvenile Male	43	18	0	1	62	1	2	1	4	66
		Total	1,114	72	10	8	1,204	461	654	527	1,642	2,846
	Marmet PD	Adult Female	0	0	0	0	0	1	3	0	4	4
		Adult Male	0	0	0	0	0	2	3	1	6	6
		Juvenile Female	0	0	0	1	1	0	0	0	0	1

				Crime	es Agains	t Persons		(Crimes Ag	jainst Prop	erty	
			Assault Offenses	Forcible Sex Offenses	Murder	Other Crimes Against Persons	Total	Burglary/ B&E	Larceny	Other Crimes Against Property	Total	Total
<u>Kanawha</u> <u>County</u>	Marmet PD	Total	0	0	0	1	1	3	6	1	10	11
County	Nitro PD		1	0	0	0	1	0	0	0	0	1
		Adult Female	39	0	0	1	40	23	32	39	94	134
		Adult Male	25	0	0	0	25	23	50	27	100	125
		Juvenile Female	4	3	0	0	7	0	3	0	3	10
		Juvenile Male	8	2	0	0	10	3	3	1	7	17
		Total	77	5	0	1	83	49	88	67	204	287
	Quincy SP	Adult Female	38	1	0	0	39	13	47	35	95	134
		Adult Male	38	0	0	0	38	11	69	46	126	164
		Juvenile Female	5	2	0	1	8	0	0	1	1	9
		Juvenile Male	2	2	0	0	4	0	3	1	4	8
		Total	83	5	0	1	89	24	119	83	226	315
	So Charleston		0	0	0	0	0	0	1	0	1	1
	SP	Adult Female	79	3	0	0	82	22	78	125	225	307
		Adult Male	55	0	0	1	56	36	113	123	272	328
		Juvenile Female	6	5	0	0	11	0	1	0	1	12
		Juvenile Male	11	3	0	1	15	0	0	0	0	15
		Total	151	11	0	2	164	58	193	248	499	663
	South Charleston		0	0	0	0	0	1	0	0	1	1
	PD	Adult Female	162	3	0	6	171	43	127	92	262	433

				Crime	es Agains	t Persons		(Crimes Ag	ainst Prop	erty	
			Assault Offenses	Forcible Sex Offenses	Murder	Other Crimes Against Persons	Total	Burglary/ B&E	Larceny	Other Crimes Against Property	Total	Total
<u>Kanawha</u> <u>County</u>	South Charleston	Adult Male	142	1	0	2	145	38	126	102	266	411
County	PD	Juvenile Female	19	4	1	0	24	0	2	0	2	26
		Juvenile Male	20	3	0	1	24	0	3	0	3	27
		Total	343	11	1	9	364	82	258	194	534	898
	St Albans PD		1	0	0	0	1	0	0	0	0	1
		Adult Female	69	3	0	0	72	39	78	65	182	254
		Adult Male	39	0	0	1	40	36	124	78	238	278
		Juvenile Female	13	4	0	0	17	1	1	1	3	20
		Juvenile Male	2	2	0	0	4	0	1	2	3	7
		Total	124	9	0	1	134	76	204	146	426	560
	Turnpike - Kanawha	Adult Female	4	0	0	0	4	0	0	1	1	5
	Ranawiia	Adult Male	1	0	0	0	1	0	1	3	4	5
		Total	5	0	0	0	5	0	1	4	5	10
	WV State University	Adult Female	13	1	0	0	14	2	5	1	8	22
	Oniversity	Adult Male	6	0	0	0	6	1	5	3	9	15
		Total	19	1	0	0	20	3	10	4	17	37
		Total	3,856	250	13	46	4,165	1,420	3,042	2,308	6,770	10,935
<u>Lewis</u> <u>County</u>	Lewis Co SO	Juvenile Female	0	1	0	0	1	0	0	0	0	1
		Juvenile Male	2	0	0	0	2	0	0	0	0	2
		Total	2	1	0	0	3	0	0	0	0	3

				Crime	es Agains	t Persons		0	Crimes Ag	jainst Prop	erty	
			Assault Offenses	Forcible Sex Offenses	Murder	Other Crimes Against Persons	Total	Burglary/ B&E	Larceny	Other Crimes Against Property	Total	Total
Lewis County	Weston PD	Adult Female	20	0	0	0	20	0	2	0	2	22
County		Adult Male	6	0	1	0	7	0	2	2	4	11
		Juvenile Female	1	1	0	0	2	0	0	0	0	2
		Total	27	1	1	0	29	0	4	2	6	35
	Weston SP	Adult Female	50	1	0	0	51	8	10	20	38	89
		Adult Male	37	0	0	0	37	14	31	30	75	112
		Juvenile Female	5	3	0	0	8	0	0	0	0	8
		Juvenile Male	8	0	0	0	8	0	0	0	0	8
		Total	100	4	0	0	104	22	41	50	113	217
		Total	129	6	1	0	136	22	45	52	119	255
Lincoln County	Hamlin PD	Adult Female	5	0	0	0	5	4	6	7	17	22
<u>oounty</u>		Adult Male	11	0	0	0	11	4	15	5	24	35
		Juvenile Female	2	1	0	0	3	0	0	0	0	3
		Juvenile Male	3	0	0	0	3	0	0	0	0	3
		Total	21	1	0	0	22	8	21	12	41	63
	Hamlin SP	Adult Female	74	1	0	0	75	26	70	41	137	212
		Adult Male	46	1	0	0	47	26	101	50	177	224
		Juvenile Female	5	10	0	0	15	0	0	0	0	15
		Juvenile Male	4	2	0	0	6	0	1	1	2	8
		Total	129	14	0	0	143	52	172	92	316	459

				Crime	es Agains	t Persons		(Crimes Ag	gainst Prop	erty	
			Assault Offenses	Forcible Sex Offenses	Murder	Other Crimes Against Persons	Total	Burglary/ B&E	Larceny	Other Crimes Against Property	Total	Total
Lincoln		Total	150	15	0	0	165	60	193	104	357	522
<u>Logan</u> <u>County</u>	Chapmanvil le PD	Adult Female	5	0	0	0	5	0	10	6	16	21
<u>county</u>		Adult Male	5	0	0	0	5	1	10	5	16	21
		Juvenile Male	2	0	0	0	2	0	0	0	0	2
		Total	12	0	0	0	12	1	20	11	32	44
	Logan Co SO		1	0	0	0	1	1	0	0	1	2
		Adult Female	51	0	0	0	51	8	22	7	37	88
		Adult Male	34	0	0	1	35	6	30	18	54	89
		Juvenile Female	1	0	0	0	1	0	0	0	0	1
		Juvenile Male	1	0	0	0	1	0	0	0	0	1
		Total	88	0	0	1	89	15	52	25	92	181
	Logan SP	Adult Female	171	4	0	0	175	38	115	91	244	419
		Adult Male	139	0	3	0	142	70	177	101	348	490
		Juvenile Female	8	3	0	0	11	0	0	2	2	13
		Juvenile Male	12	0	0	0	12	0	1	1	2	14
		Total	330	7	3	0	340	108	293	195	596	936
		Total	430	7	3	1	441	124	365	231	720	1,161
<u>Marion</u> County	Fairmont Campus	Adult Female	2	0	0	0	2	6	23	10	39	41
	Police	Adult Male	5	0	0	0	5	3	15	10	28	33
		Juvenile Female	0	0	0	0	0	0	1	0	1	1

				Crime	es Agains	t Persons		(Crimes Ag	gainst Prop	erty	
			Assault Offenses	Forcible Sex Offenses	Murder	Other Crimes Against Persons	Total	Burglary/ B&E	Larceny	Other Crimes Against Property	Total	Total
<u>Marion</u> County	Fairmont	Total	7	0	0	0	7	9	39	20	68	75
County	Fairmont PD		0	0	0	0	0	2	0	0	2	2
	PD	Adult Female	88	2	0	0	90	59	76	59	194	284
		Adult Male	83	1	0	0	84	68	91	75	234	318
		Juvenile Female	13	5	0	5	23	0	0	0	0	23
		Juvenile Male	5	2	0	0	7	1	1	1	3	10
		Total	189	10	0	5	204	130	168	135	433	637
	Fairmont SP	Adult Female	17	1	0	0	18	8	20	41	69	87
		Adult Male	9	0	0	0	9	12	31	28	71	80
		Juvenile Female	7	6	0	1	14	0	2	0	2	16
		Juvenile Male	2	3	0	0	5	0	0	0	0	5
		Total	35	10	0	1	46	20	53	69	142	188
	Marion Co SO	Adult Female	52	1	0	0	53	12	7	14	33	86
		Adult Male	39	0	0	1	40	16	7	14	37	77
		Juvenile Female	4	4	0	0	8	0	2	0	2	10
		Juvenile Male	3	1	0	0	4	0	0	0	0	4
		Total	98	6	0	1	105	28	16	28	72	177
	White Hall PD	Adult Female	3	0	0	0	3	0	1	0	1	4
		Total	3	0	0	0	3	0	1	0	1	4
		Total	332	26	0	7	365	187	277	252	716	1,081

				Crime	es Agains	t Persons		(Crimes Ag	gainst Prop	erty	
			Assault Offenses	Forcible Sex Offenses	Murder	Other Crimes Against Persons	Total	Burglary/ B&E	Larceny	Other Crimes Against Property	Total	Total
<u>Marshall</u> <u>County</u>	Benwood PD	Adult Female	4	0	0	0	4	0	0	0	0	4
County	FD	Adult Male	3	0	0	0	3	0	0	0	0	3
		Juvenile Female	2	0	0	0	2	0	0	0	0	2
		Total	9	0	0	0	9	0	0	0	0	9
	Glen Dale PD	Adult Female	7	0	0	0	7	3	3	2	8	15
		Adult Male	8	0	0	0	8	3	1	1	5	13
		Total	15	0	0	0	15	6	4	3	13	28
	Marshall Co SO	Adult Female	65	2	0	0	67	24	25	27	76	143
		Adult Male	39	0	0	0	39	40	49	37	126	165
		Juvenile Female	5	3	0	0	8	0	1	1	2	10
		Juvenile Male	14	1	0	0	15	0	0	0	0	15
		Total	123	6	0	0	129	64	75	65	204	333
	Moundsville PD		0	0	0	0	0	1	0	0	1	1
		Adult Female	75	1	0	1	77	22	73	80	175	252
		Adult Male	72	0	0	0	72	36	94	99	229	301
		Juvenile Female	23	6	0	6	35	0	4	1	5	40
		Juvenile Male	20	0	0	3	23	0	1	0	1	24
		Total	190	7	0	10	207	59	172	180	411	618
	Moundsville SP	Adult Female	19	0	0	0	19	1	11	13	25	44
		Adult Male	20	2	0	0	22	2	7	13	22	44

				Crime	es Agains	t Persons		(Crimes Ag	gainst Prop	erty	
			Assault Offenses	Forcible Sex Offenses	Murder	Other Crimes Against Persons	Total	Burglary/ B&E	Larceny	Other Crimes Against Property	Total	Total
Marshall	Moundsville	Juvenile Female	1	3	0	1	5	0	0	0	0	5
<u>County</u>	58	Total	40	5	0	1	46	3	18	26	47	93
		Total	377	18	0	11	406	132	269	274	675	1,081
Mason	Mason Co SO	Adult Female	16	0	0	0	16	0	42	13	55	71
<u>County</u>	50	Adult Male	8	0	1	0	9	0	78	15	93	102
		Juvenile Female	4	5	0	0	9	0	1	0	1	10
		Juvenile Male	6	1	0	0	7	0	1	0	1	8
		Total	34	6	1	0	41	0	122	28	150	191
	Mason PD	Adult Female	4	0	0	0	4	0	2	1	3	7
		Adult Male	0	0	0	0	0	0	2	2	4	4
		Total	4	0	0	0	4	0	4	3	7	11
	Point Pleasant	Adult Female	22	0	0	0	22	8	27	18	53	75
	PD	Adult Male	14	0	0	0	14	5	31	21	57	71
		Juvenile Female	2	1	0	1	4	0	0	0	0	4
		Juvenile Male	3	0	0	0	3	0	1	0	1	4
		Total	41	1	0	1	43	13	59	39	111	154
	Point Pleasant	Adult Female	27	2	0	0	29	11	30	21	62	91
	SP	Adult Male	13	0	0	0	13	20	29	22	71	84
		Juvenile Female	1	3	0	0	4	0	0	0	0	4
		Juvenile Male	2	1	0	0	3	0	0	0	0	3

				Crime	es Agains	t Persons		(Crimes Ag	gainst Prop	erty	
			Assault Offenses	Forcible Sex Offenses	Murder	Other Crimes Against Persons	Total	Burglary/ B&E	Larceny	Other Crimes Against Property	Total	Total
<u>Mason</u> County	Point	Total	43	6	0	0	49	31	59	43	133	182
County		Total	122	13	1	1	137	44	244	113	401	538
<u>McDowell</u> <u>County</u>	McDowell Co SO		0	0	0	0	0	0	2	0	2	2
County	0000	Adult Female	58	1	0	0	59	24	22	25	71	130
		Adult Male	50	0	3	0	53	28	23	38	89	142
		Juvenile Female	1	1	0	1	3	0	0	0	0	3
		Juvenile Male	6	0	0	0	6	0	0	0	0	6
		Total	115	2	3	1	121	52	47	63	162	283
	Welch PD	Adult Female	8	0	0	0	8	0	0	1	1	9
		Adult Male	4	0	1	0	5	0	0	0	0	5
		Total	12	0	1	0	13	0	0	1	1	14
	Welch SP	Adult Female	103	4	0	1	108	32	48	55	135	243
		Adult Male	57	1	0	0	58	35	60	34	129	187
		Juvenile Female	9	6	0	0	15	0	0	0	0	15
		Juvenile Male	15	1	0	0	16	0	0	0	0	16
		Total	184	12	0	1	197	67	108	89	264	461
		Total	311	14	4	2	331	119	155	153	427	758
<u>Mercer</u> County	Bluefield PD		0	0	0	0	0	2	0	2	4	4
<u></u>		Adult Female	148	5	0	0	153	50	122	104	276	429
		Adult Male	70	0	0	1	71	75	166	106	347	418

				Crime	es Agains	t Persons		0	Crimes Ag	ainst Prop	erty	
			Assault Offenses	Forcible Sex Offenses	Murder	Other Crimes Against Persons	Total	Burglary/ B&E	Larceny	Other Crimes Against Property	Total	Total
<u>Mercer</u> <u>County</u>	Bluefield PD	Juvenile Female	5	13	0	0	18	0	6	1	7	25
County		Juvenile Male	8	5	0	0	13	2	1	3	6	19
		Total	231	23	0	1	255	129	295	216	640	895
	Concord College	Adult Female	0	2	0	0	2	2	2	0	4	6
	Security	Adult Male	0	0	0	0	0	12	0	0	12	12
		Total	0	2	0	0	2	14	2	0	16	18
	Mercer Co SO	Adult Female	72	1	0	0	73	33	56	51	140	213
		Adult Male	42	0	0	0	42	61	96	62	219	261
		Juvenile Female	11	2	0	1	14	0	0	0	0	14
		Juvenile Male	6	0	0	0	6	0	1	2	3	9
		Total	131	3	0	1	135	94	153	115	362	497
	Princeton PD	Adult Female	108	0	0	1	109	60	113	109	282	391
		Adult Male	66	0	0	0	66	33	102	91	226	292
		Juvenile Female	13	1	0	0	14	1	4	1	6	20
		Juvenile Male	19	0	0	1	20	0	2	0	2	22
		Total	206	1	0	2	209	94	221	201	516	725
	Princeton SP	Adult Female	103	4	1	0	108	37	103	78	218	326
		Adult Male	89	0	0	0	89	50	152	84	286	375
		Juvenile Female	4	2	0	1	7	0	5	5	10	17
		Juvenile Male	8	1	0	0	9	0	7	1	8	17

				Crime	es Agains	t Persons		(Crimes Ag	gainst Prop	erty	
			Assault Offenses	Forcible Sex Offenses	Murder	Other Crimes Against Persons	Total	Burglary/ B&E	Larceny	Other Crimes Against Property	Total	Total
<u>Mercer</u> County	Princeton	Total	204	7	1	1	213	87	267	168	522	735
County	Turnpike - Mercer	Adult Male	0	0	0	0	0	0	0	1	1	1
	Mercer	Total	0	0	0	0	0	0	0	1	1	1
		Total	772	36	1	5	814	418	938	701	2,057	2,871
<u>Mineral</u> County	Keyser PD	Adult Female	20	2	0	0	22	4	26	10	40	62
County		Adult Male	24	0	0	0	24	2	37	4	43	67
		Juvenile Female	0	2	0	0	2	0	0	0	0	2
		Juvenile Male	2	0	0	0	2	0	0	0	0	2
		Total	46	4	0	0	50	6	63	14	83	133
	Keyser SP	Adult Female	67	6	0	1	74	25	49	59	133	207
		Adult Male	75	0	0	0	75	35	68	65	168	243
		Juvenile Female	10	4	0	0	14	1	3	1	5	19
		Juvenile Male	8	4	0	0	12	0	0	0	0	12
		Total	160	14	0	1	175	61	120	125	306	481
	Mineral Co SO	Adult Female	84	1	0	0	85	15	30	15	60	145
		Adult Male	51	0	0	1	52	24	34	19	77	129
		Juvenile Female	5	5	0	0	10	0	1	0	1	11
		Juvenile Male	4	0	0	0	4	0	1	0	1	5
		Total	144	6	0	1	151	39	66	34	139	290
	Potomac		0	0	0	0	0	1	0	0	1	1

				Crime	es Agains	t Persons		(Crimes Ag	jainst Prop	erty	
			Assault Offenses	Forcible Sex Offenses	Murder	Other Crimes Against Persons	Total	Burglary/ B&E	Larceny	Other Crimes Against Property	Total	Total
<u>Mineral</u> County	Potomac State	Adult Female	0	0	0	0	0	1	3	0	4	4
County	College	Adult Male	0	0	0	0	0	4	2	2	8	8
		Total	0	0	0	0	0	6	5	2	13	13
		Total	350	24	0	2	376	112	254	175	541	917
<u>Mingo</u> County	Gilbert SP	Adult Female	12	0	0	0	12	5	8	4	17	29
County		Adult Male	17	0	1	0	18	3	12	7	22	40
		Juvenile Male	1	0	0	0	1	0	0	0	0	1
		Total	30	0	1	0	31	8	20	11	39	70
	Mingo Co SO	Adult Female	41	0	0	1	42	0	1	4	5	47
		Adult Male	22	0	0	0	22	2	2	6	10	32
		Total	63	0	0	1	64	2	3	10	15	79
	Williamson PD	Adult Female	23	1	0	0	24	3	9	13	25	49
		Adult Male	22	0	1	0	23	4	14	15	33	56
		Juvenile Female	3	2	0	0	5	0	0	0	0	5
		Juvenile Male	3	2	0	0	5	0	1	0	1	6
		Total	51	5	1	0	57	7	24	28	59	116
	Williamson SP		1	0	0	0	1	0	0	0	0	1
		Adult Female	155	3	0	0	158	20	61	61	142	300
		Adult Male	103	0	1	0	104	40	88	59	187	291
		Juvenile Female	16	7	0	1	24	0	2	2	4	28

				Crime	es Agains	t Persons		(Crimes Ag	gainst Prop	erty	
			Assault Offenses	Forcible Sex Offenses	Murder	Other Crimes Against Persons	Total	Burglary/ B&E	Larceny	Other Crimes Against Property	Total	Total
<u>Mingo</u>	Williamson SP	Juvenile Male	8	1	0	1	10	1	1	1	3	13
<u>County</u>	58	Total	283	11	1	2	297	61	152	123	336	633
		Total	427	16	3	3	449	78	199	172	449	898
<u>Monongalia</u>	Granville PD	Adult Female	6	0	0	0	6	3	19	6	28	34
<u>County</u>	PD	Adult Male	4	0	0	0	4	3	5	5	13	17
		Juvenile Female	1	0	0	0	1	0	0	0	0	1
		Juvenile Male	0	1	0	0	1	0	0	0	0	1
		Total	11	1	0	0	12	6	24	11	41	53
	Monongalia Co SO		0	0	0	0	0	0	1	0	1	1
	0000	Adult Female	51	6	1	0	58	36	119	57	212	270
		Adult Male	50	0	0	0	50	54	126	66	246	296
		Juvenile Female	5	4	0	0	9	0	3	0	3	12
		Juvenile Male	4	1	0	0	5	0	0	1	1	6
		Total	110	11	1	0	122	90	249	124	463	585
	Morgantown PD		2	0	0	0	2	0	1	0	1	3
		Adult Female	92	32	0	0	124	103	200	154	457	581
		Adult Male	159	1	0	0	160	157	209	231	597	757
		Juvenile Female	4	3	0	0	7	1	4	1	6	13
		Juvenile Male	11	1	0	0	12	0	4	1	5	17
		Total	268	37	0	0	305	261	418	387	1,066	1,371

				Crime	es Agains	t Persons		(Crimes Ag	gainst Prop	erty	
			Assault Offenses	Forcible Sex Offenses	Murder	Other Crimes Against Persons	Total	Burglary/ B&E	Larceny	Other Crimes Against Property	Total	Total
<u>Monongalia</u> County	Morgantown SP	Adult Female	163	6	0	2	171	62	187	155	404	575
County	J.	Adult Male	108	0	0	0	108	67	231	136	434	542
		Juvenile Female	8	8	0	2	18	0	0	1	1	19
		Juvenile Male	4	8	0	1	13	0	0	0	0	13
		Total	283	22	0	5	310	129	418	292	839	1,149
	Star City PD	Adult Female	2	0	0	0	2	0	1	2	3	5
		Adult Male	1	0	0	0	1	1	2	4	7	8
		Juvenile Female	1	0	0	0	1	0	0	0	0	1
		Total	4	0	0	0	4	1	3	6	10	14
	WV University -	Adult Female	24	4	0	0	28	0	33	7	40	68
	Police	Adult Male	18	0	0	0	18	1	66	9	76	94
		Juvenile Female	1	2	0	0	3	0	0	0	0	3
		Juvenile Male	1	0	0	0	1	0	0	0	0	1
		Total	44	6	0	0	50	1	99	16	116	166
		Total	720	77	1	5	803	488	1,211	836	2,535	3,338
Monroe County	Alderson PD	Adult Female	5	0	0	0	5	0	3	1	4	9
County		Adult Male	2	0	0	0	2	0	3	0	3	5
		Total	7	0	0	0	7	0	6	1	7	14
	Monroe Co SO	Adult Female	19	0	0	0	19	6	16	8	30	49
		Adult Male	12	0	0	0	12	21	31	19	71	83

				Crime	es Agains	t Persons		(Crimes Ag	gainst Prop	erty	
			Assault Offenses	Forcible Sex Offenses	Murder	Other Crimes Against Persons	Total	Burglary/ B&E	Larceny	Other Crimes Against Property	Total	Total
<u>Monroe</u> County	Monroe Co SO	Juvenile Female	4	0	0	0	4	0	0	0	0	4
County	50	Juvenile Male	3	0	0	0	3	0	1	0	1	4
		Total	38	0	0	0	38	27	48	27	102	140
	Union SP	Adult Female	24	1	0	0	25	10	13	8	31	56
		Adult Male	7	0	1	0	8	8	25	22	55	63
		Juvenile Female	1	3	0	1	5	1	0	0	1	6
		Juvenile Male	2	0	0	0	2	0	0	0	0	2
		Total	34	4	1	1	40	19	38	30	87	127
		Total	79	4	1	1	85	46	92	58	196	281
<u>Morgan</u> <u>County</u>	Berkeley Springs	Adult Female	0	0	0	0	0	0	0	1	1	1
County	(BATH) PD	Total	0	0	0	0	0	0	0	1	1	1
	Berkeley Springs SP	Adult Female	31	0	0	0	31	10	19	16	45	76
	Springs SP	Adult Male	16	0	0	0	16	29	21	31	81	97
		Juvenile Female	4	4	0	2	10	0	0	0	0	10
		Juvenile Male	4	0	0	1	5	0	1	2	3	8
		Total	55	4	0	3	62	39	41	49	129	191
	Morgan Co SO	Adult Female	32	3	0	0	35	5	16	10	31	66
		Adult Male	11	0	1	0	12	18	17	10	45	57
		Juvenile Female	3	7	0	0	10	0	0	1	1	11
		Total	46	10	1	0	57	23	33	21	77	134

				Crime	es Agains	t Persons		(Crimes Ag	gainst Prop	erty	
			Assault Offenses	Forcible Sex Offenses	Murder	Other Crimes Against Persons	Total	Burglary/ B&E	Larceny	Other Crimes Against Property	Total	Total
<u>Morgan</u>	Paw Paw PD	Adult Female	2	0	0	0	2	2	3	3	8	10
<u>County</u>	PD	Adult Male	0	0	0	0	0	1	2	0	3	3
		Total	2	0	0	0	2	3	5	3	11	13
		Total	103	14	1	3	121	65	79	74	218	339
<u>Nicholas</u> <u>County</u>	Nicholas Co SO	Adult Female	94	0	0	1	95	19	52	28	99	194
County	30	Adult Male	64	1	1	1	67	26	63	29	118	185
		Juvenile Female	9	4	0	3	16	0	0	1	1	17
		Juvenile Male	14	4	0	0	18	0	4	2	6	24
		Total	181	9	1	5	196	45	119	60	224	420
	Richwood SP	Adult Female	8	1	0	0	9	2	2	4	8	17
	5	Adult Male	7	1	0	0	8	3	9	10	22	30
		Juvenile Female	0	2	0	0	2	0	0	0	0	2
		Juvenile Male	1	0	0	0	1	0	0	0	0	1
		Total	16	4	0	0	20	5	11	14	30	50
	Summersvill e PD	Adult Female	27	0	0	0	27	2	13	14	29	56
	erb	Adult Male	23	0	0	0	23	3	15	6	24	47
		Juvenile Female	1	0	0	0	1	0	0	0	0	1
		Juvenile Male	2	0	0	0	2	0	0	0	0	2
		Total	53	0	0	0	53	5	28	20	53	106
	Summersvill	Adult Female	3	1	0	0	4	2	10	25	37	41

				Crime	es Agains	t Persons		(Crimes Ag	gainst Prop	erty	
			Assault Offenses	Forcible Sex Offenses	Murder	Other Crimes Against Persons	Total	Burglary/ B&E	Larceny	Other Crimes Against Property	Total	Total
<u>Nicholas</u> <u>County</u>	Summersvill e SP	Adult Male	12	0	0	0	12	7	24	14	45	57
County	e Sr	Juvenile Female	1	2	0	0	3	0	0	0	0	3
		Juvenile Male	1	1	0	0	2	0	0	0	0	2
		Total	17	4	0	0	21	9	34	39	82	103
		Total	267	17	1	5	290	64	192	133	389	679
<u>Ohio</u> County	Ohio Co SO		1	0	0	0	1	0	2	1	3	4
County		Adult Female	34	4	0	1	39	22	25	34	81	120
		Adult Male	27	0	0	0	27	23	55	26	104	131
		Juvenile Female	5	2	0	0	7	0	0	0	0	7
		Juvenile Male	5	0	0	0	5	0	1	0	1	6
		Total	72	6	0	1	79	45	83	61	189	268
	tf Ohio Valley Drug	Adult Female	1	0	0	0	1	0	0	0	0	1
	& Vio Crime	Total	1	0	0	0	1	0	0	0	0	1
	Wheeling PD		2	0	0	0	2	2	2	5	9	11
	FD	Adult Female	288	12	0	1	301	78	176	172	426	727
		Adult Male	218	0	2	2	222	104	174	177	455	677
		Juvenile Female	26	5	0	0	31	0	3	3	6	37
		Juvenile Male	38	1	0	0	39	1	8	4	13	52
		Total	572	18	2	3	595	185	363	361	909	1,504
	Wheeling	Adult Female	9	2	0	0	11	2	8	10	20	31

				Crime	es Agains	t Persons		(Crimes Ag	gainst Prop	erty	
			Assault Offenses	Forcible Sex Offenses	Murder	Other Crimes Against Persons	Total	Burglary/ B&E	Larceny	Other Crimes Against Property	Total	Total
<u>Ohio</u>	Wheeling	Adult Male	14	0	0	0	14	0	15	15	30	44
<u>County</u>	58	Juvenile Female	0	1	0	0	1	0	0	1	1	2
		Juvenile Male	2	0	0	0	2	0	1	0	1	3
		Total	25	3	0	0	28	2	24	26	52	80
		Total	670	27	2	4	703	232	470	448	1,150	1,853
Pendleton	Franklin SP	Adult Female	19	2	1	1	23	4	7	6	17	40
<u>County</u>		Adult Male	13	0	1	1	15	10	12	9	31	46
		Juvenile Female	3	2	0	0	5	0	0	1	1	6
		Juvenile Male	4	2	0	0	6	0	3	2	5	11
		Total	39	6	2	2	49	14	22	18	54	103
		Total	39	6	2	2	49	14	22	18	54	103
<u>Pleasants</u> <u>County</u>	Pleasants Co SO	Adult Female	1	1	0	0	2	2	0	3	5	7
County		Adult Male	4	1	0	0	5	1	8	0	9	14
		Juvenile Female	0	2	0	0	2	0	0	0	0	2
		Juvenile Male	1	0	0	0	1	0	0	0	0	1
		Total	6	4	0	0	10	3	8	3	14	24
	St Marys SP	Adult Female	16	0	0	0	16	2	6	7	15	31
		Adult Male	19	0	0	0	19	2	7	7	16	35
		Juvenile Female	3	2	0	0	5	0	0	0	0	5
		Juvenile Male	5	2	0	0	7	0	0	0	0	7

				Crime	es Agains	t Persons		(Crimes Ag	gainst Prop	erty	
			Assault Offenses	Forcible Sex Offenses	Murder	Other Crimes Against Persons	Total	Burglary/ B&E	Larceny	Other Crimes Against Property	Total	Total
<u>Pleasants</u> <u>County</u>	St Marys	Total	43	4	0	0	47	4	13	14	31	78
<u>oounty</u>		Total	49	8	0	0	57	7	21	17	45	102
<u>Pocahontas</u> <u>County</u>	Marlinton SP	Adult Female	31	0	0	0	31	9	10	16	35	66
County	JF	Adult Male	24	1	0	1	26	16	18	29	63	89
		Juvenile Female	3	2	0	0	5	1	0	1	2	7
		Juvenile Male	7	0	0	0	7	0	1	0	1	8
		Total	65	3	0	1	69	26	29	46	101	170
	Pocahontas Co SO		5	0	0	0	5	0	2	2	4	9
	0000	Adult Female	11	0	0	0	11	1	3	3	7	18
		Adult Male	6	0	0	0	6	1	5	6	12	18
		Juvenile Female	0	0	0	0	0	1	1	0	2	2
		Juvenile Male	1	0	0	0	1	1	1	0	2	3
		Total	23	0	0	0	23	4	12	11	27	50
		Total	88	3	0	1	92	30	41	57	128	220
<u>Preston</u> County	Kingwood PD	Adult Male	0	0	0	0	0	1	0	0	1	1
County		Total	0	0	0	0	0	1	0	0	1	1
	Kingwood SP	Adult Female	65	1	0	1	67	22	29	46	97	164
		Adult Male	29	0	0	0	29	36	63	58	157	186
		Juvenile Female	10	6	0	2	18	0	1	0	1	19
		Juvenile Male	6	1	0	0	7	0	0	1	1	8

				Crime	es Agains	t Persons		(Crimes Ag	gainst Prop	erty	
			Assault Offenses	Forcible Sex Offenses	Murder	Other Crimes Against Persons	Total	Burglary/ B&E	Larceny	Other Crimes Against Property	Total	Total
Preston County	Kingwood	Total	110	8	0	3	121	58	93	105	256	377
County	Preston Co SO		1	0	0	0	1	1	1	0	2	3
	30	Adult Female	33	1	0	0	34	22	34	15	71	105
		Adult Male	43	0	0	0	43	26	70	19	115	158
		Juvenile Female	1	3	0	1	5	0	1	0	1	6
		Juvenile Male	2	0	0	0	2	0	0	0	0	2
		Total	80	4	0	1	85	49	106	34	189	274
		Total	190	12	0	4	206	108	199	139	446	652
<u>Putnam</u> County	Eleanor PD		0	0	0	0	0	0	1	0	1	1
oounty		Adult Female	0	0	0	0	0	0	1	0	1	1
		Adult Male	0	0	0	0	0	1	0	0	1	1
		Juvenile Female	1	0	0	0	1	0	0	0	0	1
		Total	1	0	0	0	1	1	2	0	3	4
	Hurricane PD	Adult Female	15	1	0	1	17	9	28	24	61	78
		Adult Male	11	0	0	0	11	13	26	19	58	69
		Juvenile Female	2	2	0	1	5	0	1	0	1	6
		Juvenile Male	3	0	0	0	3	0	0	0	0	3
		Total	31	3	0	2	36	22	55	43	120	156
	Putnam Co SO		8	0	0	0	8	1	8	2	11	19
		Adult Female	93	3	0	0	96	23	122	66	211	307

				Crime	es Against	Persons		0	Crimes Ag	gainst Prop	erty	
			Assault Offenses	Forcible Sex Offenses	Murder	Other Crimes Against Persons	Total	Burglary/ B&E	Larceny	Other Crimes Against Property	Total	Total
<u>Putnam</u> County	Putnam Co SO	Adult Male	74	0	0	0	74	42	197	72	311	385
County	30	Juvenile Female	10	5	0	1	16	0	0	0	0	16
		Juvenile Male	13	1	0	0	14	0	3	1	4	18
		Total	198	9	0	1	208	66	330	141	537	745
	Winfield PD	Adult Female	8	0	0	0	8	0	5	6	11	19
		Adult Male	2	0	0	0	2	0	7	1	8	10
		Juvenile Female	1	0	0	0	1	0	0	0	0	1
		Juvenile Male	2	0	0	0	2	0	0	0	0	2
		Total	13	0	0	0	13	0	12	7	19	32
	Winfield SP	Adult Female	28	3	0	0	31	15	76	41	132	163
		Adult Male	7	0	0	0	7	19	83	32	134	141
		Juvenile Female	2	3	0	0	5	0	0	2	2	7
		Juvenile Male	3	0	0	0	3	0	1	2	3	6
		Total	40	6	0	0	46	34	160	77	271	317
	Total	283	18	0	3	304	123	559	268	950	1,254	
<u>Raleigh</u> <u>County</u>	Beckley PD		1	0	0	0	1	0	0	1	1	2
		Adult Female	426	23	0	6	455	123	301	309	733	1,188
		Adult Male	259	1	1	2	263	149	302	296	747	1,010
		Juvenile Female	36	15	0	1	52	3	6	3	12	64
		Juvenile Male	52	2	0	1	55	2	7	3	12	67

				Crime	es Agains	t Persons		(Crimes Ag	gainst Prop	erty	
			Assault Offenses	Forcible Sex Offenses	Murder	Other Crimes Against Persons	Total	Burglary/ B&E	Larceny	Other Crimes Against Property	Total	Total
<u>Raleigh</u> County	Beckley PD	Total	774	41	1	10	826	277	616	612	1,505	2,331
County	Beckley SP		0	0	0	0	0	0	0	1	1	1
		Adult Female	67	2	1	0	70	31	72	133	236	306
		Adult Male	58	4	0	0	62	53	130	132	315	377
		Juvenile Female	7	8	0	2	17	0	2	0	2	19
		Juvenile Male	7	2	2	1	12	1	1	1	3	15
		Total	139	16	3	3	161	85	205	267	557	718
	Mabscott PD	Adult Female	11	0	0	0	11	7	5	10	22	33
		Adult Male	8	0	0	0	8	2	8	9	19	27
		Juvenile Male	0	0	0	0	0	0	1	0	1	1
		Total	19	0	0	0	19	9	14	19	42	61
	Raleigh Co SO	Adult Female	302	15	1	0	318	161	212	210	583	901
		Adult Male	199	1	3	0	203	237	313	247	797	1,000
		Juvenile Female	26	10	0	5	41	0	2	2	4	45
		Juvenile Male	32	1	0	0	33	1	0	4	5	38
		Total	559	27	4	5	595	399	527	463	1,389	1,984
	Sophia PD	Adult Female	9	0	0	0	9	3	15	9	27	36
		Adult Male	7	0	0	0	7	4	18	12	34	41
		Juvenile Female	1	0	0	0	1	0	1	0	1	2
		Juvenile Male	1	0	0	0	1	0	1	1	2	3

				Crime	es Agains	t Persons		(Crimes Ag	ainst Prop	erty	
			Assault Offenses	Forcible Sex Offenses	Murder	Other Crimes Against Persons	Total	Burglary/ B&E	Larceny	Other Crimes Against Property	Total	Total
<u>Raleigh</u> <u>County</u>	Sophia PD	Total	18	0	0	0	18	7	35	22	64	82
<u>county</u>	Turnpike -	Adult Female	1	0	0	0	1	0	1	1	2	3
	Raleigh	Adult Male	0	0	0	0	0	0	5	1	6	6
		Total	1	0	0	0	1	0	6	2	8	9
		Total	1,510	84	8	18	1,620	777	1,403	1,385	3,565	5,185
<u>Randolph</u> County	Elkins PD	Adult Female	49	1	0	0	50	30	95	61	186	236
<u>county</u>		Adult Male	40	2	0	0	42	18	76	66	160	202
		Juvenile Female	12	0	0	0	12	0	6	2	8	20
		Juvenile Male	11	2	0	0	13	1	0	0	1	14
		Total	112	5	0	0	117	49	177	129	355	472
	Elkins SP	Adult Female	69	1	0	1	71	19	61	56	136	207
		Adult Male	39	3	0	2	44	43	65	66	174	218
		Juvenile Female	8	10	0	3	21	0	0	1	1	22
		Juvenile Male	9	2	0	0	11	0	1	0	1	12
		Total	125	16	0	6	147	62	127	123	312	459
	Randolph		4	0	0	0	4	0	0	0	0	4
	Co SO	Adult Female	37	1	0	0	38	12	13	11	36	74
		Adult Male	19	0	0	0	19	11	19	11	41	60
		Juvenile Female	2	0	0	0	2	0	0	0	0	2
		Juvenile Male	5	0	0	0	5	0	2	0	2	7

				Crime	es Agains	t Persons		(Crimes Ag	gainst Prop	erty	
			Assault Offenses	Forcible Sex Offenses	Murder	Other Crimes Against Persons	Total	Burglary/ B&E	Larceny	Other Crimes Against Property	Total	Total
<u>Randolph</u> <u>County</u>	Randolph	Total	67	1	0	0	68	23	34	22	79	147
<u>oounty</u>		Total	304	22	0	6	332	134	338	274	746	1,078
<u>Ritchie</u> County	Harrisville PD	Adult Female	0	0	0	0	0	0	2	4	6	6
County		Adult Male	1	0	0	0	1	0	2	1	3	4
		Juvenile Male	4	0	0	0	4	0	0	0	0	4
		Total	5	0	0	0	5	0	4	5	9	14
	Harrisville SP	Adult Female	14	0	0	1	15	2	10	1	13	28
		Adult Male	23	1	1	1	26	5	14	13	32	58
		Juvenile Female	0	1	0	0	1	0	0	1	1	2
		Juvenile Male	1	1	0	0	2	0	1	0	1	3
		Total	38	3	1	2	44	7	25	15	47	91
	Ritchie Co SO	Adult Female	10	0	0	0	10	4	7	9	20	30
		Adult Male	11	0	1	0	12	8	14	7	29	41
		Juvenile Female	2	0	0	0	2	0	0	0	0	2
		Juvenile Male	1	0	0	0	1	0	0	0	0	1
		Total	24	0	1	0	25	12	21	16	49	74
		Total	67	3	2	2	74	19	50	36	105	179
<u>Roane</u> County	Roane Co SO	Adult Female	14	0	2	1	17	0	13	7	20	37
<u>oounty</u>		Adult Male	18	0	0	0	18	0	23	10	33	51
		Juvenile Female	4	4	0	0	8	0	0	0	0	8

				Crime	es Against	Persons		0	Crimes Ag	gainst Prop	erty	
			Assault Offenses	Forcible Sex Offenses	Murder	Other Crimes Against Persons	Total	Burglary/ B&E	Larceny	Other Crimes Against Property	Total	Total
<u>Roane</u> County	Roane Co SO	Juvenile Male	5	0	0	0	5	0	0	0	0	5
County	30	Total	41	4	2	1	48	0	36	17	53	101
	Spencer PD	Adult Female	10	0	0	0	10	5	7	6	18	28
		Adult Male	4	0	0	0	4	8	7	6	21	25
		Juvenile Female	2	2	0	0	4	0	0	0	0	4
		Juvenile Male	1	0	0	0	1	0	0	0	0	1
		Total	17	2	0	0	19	13	14	12	39	58
	Spencer SP	Adult Female	24	4	0	1	29	6	8	18	32	61
		Adult Male	12	0	0	0	12	7	15	33	55	67
		Juvenile Female	3	1	0	0	4	0	0	0	0	4
		Juvenile Male	7	1	0	0	8	0	1	0	1	9
		Total	46	6	0	1	53	13	24	51	88	141
		Total	104	12	2	2	120	26	74	80	180	300
<u>Summers</u> <u>County</u>	Hinton PD	Adult Female	31	1	0	0	32	8	10	38	56	88
<u></u>		Adult Male	24	0	0	0	24	22	20	59	101	125
		Juvenile Female	1	0	0	0	1	0	0	0	0	1
		Juvenile Male	1	0	0	0	1	0	0	0	0	1
		Total	57	1	0	0	58	30	30	97	157	215
	Hinton SP	Adult Female	5	0	0	1	6	10	8	4	22	28
		Adult Male	7	0	0	0	7	16	24	12	52	59

				Crime	es Agains	t Persons		(Crimes A	gainst Prop	erty	
			Assault Offenses	Forcible Sex Offenses	Murder	Other Crimes Against Persons	Total	Burglary/ B&E	Larceny	Other Crimes Against Property	Total	Total
<u>Summers</u> County	Hinton SP	Juvenile Female	0	3	0	1	4	0	0	0	0	4
County		Juvenile Male	0	1	0	0	1	0	1	0	1	2
		Total	12	4	0	2	18	26	33	16	75	93
	Summers Co SO	Adult Female	16	0	0	0	16	1	0	3	4	20
	0.30	Adult Male	2	0	0	0	2	0	0	4	4	6
		Total	18	0	0	0	18	1	0	7	8	26
		Total	87	5	0	2	94	57	63	120	240	334
<u>Taylor</u> County	Grafton PD	Adult Female	9	0	0	0	9	1	1	0	2	11
County		Adult Male	2	0	0	0	2	0	1	0	1	3
		Juvenile Female	3	0	0	0	3	0	0	0	0	3
		Juvenile Male	1	0	0	0	1	0	0	0	0	1
		Total	15	0	0	0	15	1	2	0	3	18
	Grafton SP	Adult Female	5	0	0	0	5	1	1	2	4	9
		Adult Male	6	0	0	0	6	0	3	0	3	9
		Total	11	0	0	0	11	1	4	2	7	18
	Taylor Co SO	Adult Female	1	0	0	0	1	0	0	1	1	2
		Adult Male	0	0	0	0	0	0	0	2	2	2
		Total	1	0	0	0	1	0	0	3	3	4
		Total	27	0	0	0	27	2	6	5	13	40
<u>Tucker</u>	Parsons SP	Adult Female	16	1	0	0	17	2	6	8	16	33

				Crime	es Agains	t Persons		(Crimes Ag	gainst Prop	erty	
			Assault Offenses	Forcible Sex Offenses	Murder	Other Crimes Against Persons	Total	Burglary/ B&E	Larceny	Other Crimes Against Property	Total	Total
Tucker	Parsons SP	Adult Male	19	0	0	0	19	5	5	16	26	45
<u>County</u>		Juvenile Female	7	1	0	0	8	0	0	0	0	8
		Juvenile Male	7	0	0	0	7	0	1	1	2	9
		Total	49	2	0	0	51	7	12	25	44	95
		Total	49	2	0	0	51	7	12	25	44	95
<u>Tyler</u> County	Sistersville PD	Adult Female	8	0	0	0	8	1	4	7	12	20
<u>county</u>		Adult Male	2	0	0	0	2	4	1	2	7	9
		Juvenile Female	1	0	0	0	1	0	0	0	0	1
		Juvenile Male	1	0	0	0	1	0	0	0	0	1
		Total	12	0	0	0	12	5	5	9	19	31
	Tyler Co SO	Adult Female	6	3	0	0	9	3	10	17	30	39
		Adult Male	5	0	1	0	6	5	17	10	32	38
		Juvenile Female	1	1	0	0	2	0	0	0	0	2
		Juvenile Male	4	1	0	0	5	0	0	0	0	5
		Total	16	5	1	0	22	8	27	27	62	84
		Total	28	5	1	0	34	13	32	36	81	115
<u>Upshur</u> County	Buckhanno n PD	Adult Female	33	1	0	1	35	12	39	28	79	114
Jounty		Adult Male	30	0	0	0	30	16	45	33	94	124
		Juvenile Female	2	1	0	1	4	0	0	0	0	4
		Juvenile Male	4	0	0	0	4	0	1	1	2	6

				Crime	es Agains	t Persons		(Crimes Ag	ainst Prop	erty	
			Assault Offenses	Forcible Sex Offenses	Murder	Other Crimes Against Persons	Total	Burglary/ B&E	Larceny	Other Crimes Against Property	Total	Total
<u>Upshur</u> County	Buckhanno	Total	69	2	0	2	73	28	85	62	175	248
County	Buckhanno n SP	Adult Female	34	1	0	0	35	11	31	28	70	105
	11 5P	Adult Male	12	1	0	0	13	14	42	34	90	103
		Juvenile Female	4	2	0	2	8	0	0	2	2	10
		Juvenile Male	5	0	0	0	5	0	1	0	1	6
		Total	55	4	0	2	61	25	74	64	163	224
	Upshur Co SO	Adult Female	20	0	0	0	20	5	12	18	35	55
	30	Adult Male	11	0	0	0	11	9	19	9	37	48
		Juvenile Female	4	0	0	1	5	0	0	0	0	5
		Juvenile Male	5	0	0	0	5	0	0	0	0	5
		Total	40	0	0	1	41	14	31	27	72	113
		Total	164	6	0	5	175	67	190	153	410	585
<u>Wayne</u> County	Fort Gay PD	Adult Female	3	0	0	0	3	2	5	0	7	10
County		Adult Male	2	0	0	0	2	0	5	1	6	8
		Total	5	0	0	0	5	2	10	1	13	18
	Kenova PD	Adult Female	11	0	0	0	11	5	32	16	53	64
		Adult Male	10	0	0	0	10	7	40	17	64	74
		Juvenile Female	0	1	0	0	1	0	1	0	1	2
		Total	21	1	0	0	22	12	73	33	118	140
	Wayne Co	Adult Female	33	1	0	0	34	20	27	9	56	90

				Crime	es Agains	t Persons		(Crimes Aç	gainst Prop	erty	
			Assault Offenses	Forcible Sex Offenses	Murder	Other Crimes Against Persons	Total	Burglary/ B&E	Larceny	Other Crimes Against Property	Total	Total
<u>Wayne</u> County	Wayne Co SO	Adult Male	13	0	0	0	13	45	66	17	128	141
County	50	Juvenile Female	3	2	0	0	5	0	0	0	0	5
		Juvenile Male	1	0	0	0	1	0	0	0	0	1
		Total	50	3	0	0	53	65	93	26	184	237
	Wayne SP	Adult Female	57	4	0	0	61	40	69	47	156	217
		Adult Male	42	0	2	0	44	46	140	52	238	282
		Juvenile Female	6	1	0	1	8	0	2	0	2	10
		Juvenile Male	6	1	0	0	7	0	2	0	2	9
		Total	111	6	2	1	120	86	213	99	398	518
		Total	187	10	2	1	200	165	389	159	713	913
<u>Webster</u> County	Upperglade SP	Adult Female	31	1	0	0	32	2	6	13	21	53
County		Adult Male	23	0	0	0	23	7	12	14	33	56
		Juvenile Female	1	2	0	0	3	0	0	0	0	3
		Juvenile Male	2	2	0	0	4	0	0	0	0	4
		Total	57	5	0	0	62	9	18	27	54	116
		Total	57	5	0	0	62	9	18	27	54	116
<u>Wetzel</u> <u>County</u>	Hundred SP	Adult Female	10	0	0	0	10	5	7	4	16	26
County		Adult Male	8	0	0	0	8	14	15	10	39	47
		Juvenile Female	3	0	0	0	3	0	1	0	1	4
		Juvenile Male	1	0	0	0	1	0	0	0	0	1

				Crime	es Agains	t Persons		(Crimes A	gainst Prop	erty	
			Assault Offenses	Forcible Sex Offenses	Murder	Other Crimes Against Persons	Total	Burglary/ B&E	Larceny	Other Crimes Against Property	Total	Total
Wetzel County	Hundred SP	Total	22	0	0	0	22	19	23	14	56	78
County	New	Adult Female	1	1	0	0	2	0	0	1	1	3
	Martinsville PD	Adult Male	1	0	0	0	1	1	2	2	5	6
		Total	2	1	0	0	3	1	2	3	6	9
	Paden City SP	Adult Female	15	0	0	1	16	3	9	2	14	30
	3F	Adult Male	10	0	0	0	10	9	14	7	30	40
		Juvenile Female	1	4	0	0	5	0	0	0	0	5
		Juvenile Male	1	1	0	0	2	0	0	0	0	2
		Total	27	5	0	1	33	12	23	9	44	77
	Wetzel Co SO	Adult Female	11	1	0	1	13	0	1	6	7	20
	00	Adult Male	4	0	0	0	4	2	4	2	8	12
		Juvenile Female	1	0	0	2	3	0	0	0	0	3
		Total	16	1	0	3	20	2	5	8	15	35
		Total	67	7	0	4	78	34	53	34	121	199
Wirt County	Elizabeth SP		0	1	0	0	1	0	0	0	0	1
		Adult Female	24	0	0	1	25	7	11	14	32	57
		Adult Male	10	0	0	0	10	22	15	10	47	57
		Juvenile Female	1	4	0	0	5	0	0	0	0	5
		Juvenile Male	1	2	0	0	3	1	0	0	1	4
		Total	36	7	0	1	44	30	26	24	80	124

				Crime	es Agains	t Persons		(Crimes Ag	jainst Prop	erty	
			Assault Offenses	Forcible Sex Offenses	Murder	Other Crimes Against Persons	Total	Burglary/ B&E	Larceny	Other Crimes Against Property	Total	Total
Wirt County	Wirt Co SO	Adult Female	5	0	0	0	5	3	7	4	14	19
		Adult Male	2	0	0	0	2	8	12	7	27	29
		Juvenile Female	1	0	0	1	2	0	0	0	0	2
		Total	8	0	0	1	9	11	19	11	41	50
		Total	44	7	0	2	53	41	45	35	121	174
Wood County	Parkersburg PD		3	0	0	0	3	0	0	0	0	3
oounty		Adult Female	320	15	0	9	344	143	339	271	753	1,097
		Adult Male	238	0	0	3	241	175	325	256	756	997
		Juvenile Female	41	17	0	4	62	3	3	6	12	74
		Juvenile Male	30	4	0	0	34	2	11	8	21	55
		Total	632	36	0	16	684	323	678	541	1,542	2,226
	Parkersburg SP		0	0	0	0	0	0	1	0	1	1
		Adult Female	21	1	0	1	23	13	29	38	80	103
		Adult Male	7	0	0	0	7	19	41	29	89	96
		Juvenile Female	3	2	0	0	5	1	0	1	2	7
		Juvenile Male	6	0	0	0	6	0	0	0	0	6
		Total	37	3	0	1	41	33	71	68	172	213
	Vienna PD		0	0	0	0	0	0	2	0	2	2
		Adult Female	35	0	0	0	35	10	42	20	72	107
		Adult Male	31	0	0	0	31	9	31	21	61	92

				Crime	es Agains	t Persons		(Crimes Ag	jainst Prop	erty	
			Assault Offenses	Forcible Sex Offenses	Murder	Other Crimes Against Persons	Total	Burglary/ B&E	Larceny	Other Crimes Against Property	Total	Total
<u>Wood</u> <u>County</u>	Vienna PD	Juvenile Female	4	1	0	0	5	0	2	0	2	7
County		Juvenile Male	2	0	0	0	2	0	0	0	0	2
		Total	72	1	0	0	73	19	77	41	137	210
	Williamstow n PD		1	0	0	0	1	0	0	0	0	1
		Adult Female	5	0	0	0	5	0	1	1	2	7
		Adult Male	7	0	0	0	7	1	5	2	8	15
		Juvenile Male	1	0	0	0	1	0	0	0	0	1
		Total	14	0	0	0	14	1	6	3	10	24
	Wood Co SO		0	0	0	0	0	2	3	0	5	5
		Adult Female	99	4	0	0	103	30	66	43	139	242
		Adult Male	74	0	0	0	74	64	116	79	259	333
		Juvenile Female	11	9	0	1	21	0	1	0	1	22
		Juvenile Male	8	4	0	0	12	0	2	3	5	17
		Total	192	17	0	1	210	96	188	125	409	619
	Tot	Total	947	57	0	18	1,022	472	1,020	778	2,270	3,292
Wyoming County	Jesse SP	Adult Female	14	1	0	1	16	3	9	10	22	38
County		Adult Male	9	0	0	1	10	12	22	18	52	62
		Juvenile Female	1	5	0	0	6	0	0	0	0	6
		Juvenile Male	0	3	0	0	3	0	0	0	0	3
		Total	24	9	0	2	35	15	31	28	74	109

				Crime	es Agains	t Persons		C	Crimes Ag	ainst Prop	perty	
			Assault Offenses	Forcible Sex Offenses	Murder	Other Crimes Against Persons	Total	Burglary/ B&E	Larceny	Other Crimes Against Property	Total	Total
Wyoming	Oceana PD	Adult Female	25	0	0	0	25	5	20	10	35	60
<u>County</u>		Adult Male	24	0	0	0	24	8	21	19	48	72
		Juvenile Female	1	0	0	0	1	0	0	0	0	1
		Juvenile Male	2	0	0	0	2	0	0	0	0	2
		Total	52	0	0	0	52	13	41	29	83	135
	Wyoming Co SO	Adult Female	64	3	1	1	69	34	36	16	86	155
		Adult Male	36	0	0	0	36	49	72	28	149	185
		Juvenile Female	3	0	0	0	3	0	0	0	0	3
		Juvenile Male	2	0	0	0	2	0	0	0	0	2
		Total	105	3	1	1	110	83	108	44	235	345
		Total	181	12	1	3	197	111	180	101	392	589
	Total			1,187	72	237	20,467	8,370	18,667	13,865	40,902	61,369

Age and Sex Of Offenders Known to Law Enforcement, Crimes Against Persons and Crimes Against Property

2013

See Appendix for list and definitions of offenses. *Larceny* includes *Motor Vehicle Theft*

NOTE:

				Crimes	s Agains	Persons		Cr	imes Aga	ainst Prop	erty	
	(OFFENDERS	Assault Offenses	Forcible Sex Offenses	Murder	Other Crimes Against Persons	Total	Burglary/ B&E	Larceny	Other Crimes Against Property	Total	Total
Barbour	Barbour Co	Adult Female	2	0	0	0	2	0	0	0	0	2
County	SO	Adult Male	8	0	0	0	8	1	2	0	3	11
		Total	10	0	0	0	10	1	2	0	3	13
	Philippi PD		0	0	0	0	0	0	0	1	1	1
		Adult Female	5	0	0	0	5	0	3	1	4	9
		Adult Male	13	1	0	0	14	4	10	7	21	35
		Juvenile Female	3	0	0	0	3	0	0	0	0	3
		Juvenile Male	1	0	0	0	1	0	0	1	1	2
		Total	22	1	0	0	23	4	13	10	27	50
	Philippi SP	Adult Female	5	0	0	0	5	0	4	6	10	15
		Adult Male	25	7	0	0	32	4	9	14	27	59
		Juvenile Female	1	0	0	0	1	0	0	0	0	1
		Juvenile Male	2	1	0	0	3	1	0	1	2	5
		Total	33	8	0	0	41	5	13	21	39	80

				Crimes	s Agains [.]	t Persons		Cr	imes Ag	ainst Prop	erty	
			Assault Offenses	Forcible Sex Offenses	Murder	Other Crimes Against Persons	Total	Burglary/ B&E	Larceny	Other Crimes Against Property	Total	Total
Barbour	-	Total	65	9	0	0	74	10	28	31	69	143
Berkeley	Berkeley Co	Adult Female	121	2	0	1	124	17	173	65	255	379
County	SO	Adult Male	307	16	1	5	329	72	242	142	456	785
		Juvenile Female	12	0	0	0	12	0	4	2	6	18
		Juvenile Male	17	4	0	0	21	9	21	9	39	60
		Total	457	22	1	6	486	98	440	218	756	1,242
	Martinsburg PD		0	0	0	0	0	0	1	0	1	1
		Adult Female	66	0	0	1	67	13	233	71	317	384
		Adult Male	219	6	1	1	227	31	295	191	517	744
		Juvenile Female	22	0	0	0	22	2	27	3	32	54
		Juvenile Male	15	1	0	0	16	1	35	16	52	68
		Total	322	7	1	2	332	47	591	281	919	1,251
	Martinsburg SP		0	0	0	0	0	1	0	0	1	1
	JF	Adult Female	83	1	0	1	85	6	110	50	166	251
		Adult Male	232	11	0	1	244	63	183	181	427	671
		Juvenile Female	16	0	0	0	16	0	11	9	20	36
		Juvenile Male	9	1	0	1	11	7	8	8	23	34
		Total	340	13	0	3	356	77	312	248	637	993
	tf Eastern Panhandle	Adult Female	0	0	0	0	0	0	2	1	3	3
	Drug & Vio	Adult Male	0	0	0	0	0	0	2	3	5	5

				Crimes	s Agains	t Persons		Cr	imes Aga	ainst Prop	erty	
			Assault Offenses	Forcible Sex Offenses	Murder	Other Crimes Against Persons	Total	Burglary/ B&E	Larceny	Other Crimes Against Property	Total	Total
Berkeley	tf Eastern	Total	0	0	0	0	0	0	4	4	8	8
County	Т	otal	1,119	42	2	11	1,174	222	1,347	751	2,320	3,494
Boone County	Boone Co SO	Adult Female	15	0	0	0	15	1	9	2	12	27
County		Adult Male	38	2	0	0	40	5	21	13	39	79
		Juvenile Female	2	0	0	0	2	0	0	0	0	2
		Juvenile Male	0	0	0	0	0	0	0	1	1	1
		Total	55	2	0	0	57	6	30	16	52	109
	Madison SP	Adult Female	30	1	0	0	31	0	27	14	41	72
		Adult Male	78	3	0	0	81	16	34	26	76	157
		Juvenile Female	2	0	0	0	2	0	1	0	1	3
		Juvenile Male	7	5	0	0	12	1	2	3	6	18
		Total	117	9	0	0	126	17	64	43	124	250
	Whitesville SP	Adult Female	4	0	0	0	4	1	6	6	13	17
	55	Adult Male	16	0	0	1	17	3	21	19	43	60
		Juvenile Male	0	0	0	0	0	0	2	0	2	2
		Total	20	0	0	1	21	4	29	25	58	79
	Т	otal	192	11	0	1	204	27	123	84	234	438
Braxton County	Braxton Co SO	Adult Female	13	1	0	0	14	2	5	9	16	30
County		Adult Male	32	2	0	0	34	4	8	14	26	60
		Juvenile Female	2	0	0	0	2	0	0	1	1	3

				Crimes	s Agains	t Persons		Cr	imes Ag	ainst Prop	erty	
			Assault Offenses	Forcible Sex Offenses	Murder	Other Crimes Against Persons	Total	Burglary/ B&E	Larceny	Other Crimes Against Property	Total	Total
Braxton	Braxton Co	Juvenile Male	2	1	0	0	3	0	0	0	0	3
County	SO	Total	49	4	0	0	53	6	13	24	43	96
	Sutton SP	Adult Female	12	0	0	0	12	2	4	14	20	32
		Adult Male	48	8	0	4	60	8	19	29	56	116
		Juvenile Female	0	0	0	0	0	0	1	0	1	1
		Juvenile Male	3	4	0	0	7	0	2	3	5	12
		Total	63	12	0	4	79	10	26	46	82	161
	Г	otal	112	16	0	4	132	16	39	70	125	257
Brooke County	Brooke Co SO		0	0	0	0	0	1	0	1	2	2
County	30	Adult Female	19	1	0	1	21	5	15	13	33	54
		Adult Male	58	4	1	2	65	21	28	26	75	140
		Juvenile Male	3	0	0	0	3	0	0	0	0	3
		Total	80	5	1	3	89	27	43	40	110	199
	Village of Beech	Adult Female	1	0	0	0	1	0	0	0	0	1
	Bottom PD	Adult Male	1	0	0	0	1	0	0	1	1	2
		Total	2	0	0	0	2	0	0	1	1	3
	Wellsburg PD	Adult Female	13	0	0	0	13	2	6	5	13	26
		Adult Male	17	0	0	0	17	1	9	11	21	38
		Juvenile Female	4	0	0	0	4	0	1	0	1	5
		Juvenile Male	1	0	0	0	1	0	1	0	1	2

				Crimes	s Agains	t Persons		Cr	imes Ag	ainst Prop	erty	
			Assault Offenses	Forcible Sex Offenses	Murder	Other Crimes Against Persons	Total	Burglary/ B&E	Larceny	Other Crimes Against Property	Total	Total
Brooke	Wellsburg PD	Total	35	0	0	0	35	3	17	16	36	71
County	Wellsburg SP	Adult Female	6	0	0	0	6	0	1	10	11	17
		Adult Male	5	2	0	0	7	2	1	12	15	22
		Juvenile Female	2	0	0	0	2	0	0	0	0	2
		Juvenile Male	0	1	0	0	1	0	0	0	0	1
		Total	13	3	0	0	16	2	2	22	26	42
	1	otal	130	8	1	3	142	32	62	79	173	315
Cabell County	Barboursville PD	Adult Female	14	0	0	0	14	0	168	11	179	193
County		Adult Male	32	0	0	0	32	1	114	14	129	161
		Juvenile Female	2	0	0	0	2	0	16	0	16	18
		Juvenile Male	6	0	0	0	6	0	4	3	7	13
		Total	54	0	0	0	54	1	302	28	331	385
	Cabell CO SO	Adult Female	31	1	0	0	32	18	77	37	132	164
	00	Adult Male	102	4	0	0	106	56	120	102	278	384
		Juvenile Female	4	0	0	0	4	2	3	2	7	11
		Juvenile Male	23	1	0	0	24	4	5	5	14	38
		Total	160	6	0	0	166	80	205	146	431	597
	Huntington PD	Adult Female	79	2	0	0	81	26	127	77	230	311
		Adult Male	259	27	0	1	287	82	241	131	454	741
		Juvenile Female	8	0	0	0	8	0	5	2	7	15

				Crimes	s Agains	t Persons		Cr	imes Aga	ainst Prop	erty	
			Assault Offenses	Forcible Sex Offenses	Murder	Other Crimes Against Persons	Total	Burglary/ B&E	Larceny	Other Crimes Against Property	Total	Total
Cabell	Huntington	Juvenile Male	28	2	0	1	31	7	10	9	26	57
County	PD	Total	374	31	0	2	407	115	383	219	717	1,124
	Huntington	Adult Female	38	0	0	0	38	4	250	54	308	346
	SP	Adult Male	106	10	3	2	121	11	193	74	278	399
		Juvenile Female	3	0	0	0	3	0	16	4	20	23
		Juvenile Male	9	3	0	0	12	0	12	3	15	27
		Total	156	13	3	2	174	15	471	135	621	795
	Marshall Univ Police	Adult Female	9	0	0	0	9	0	1	1	2	11
	Folice	Adult Male	10	3	0	0	13	1	13	16	30	43
		Juvenile Male	0	0	0	0	0	0	21	7	28	28
		Total	19	3	0	0	22	1	35	24	60	82
	Milton PD	Adult Female	8	0	0	0	8	1	16	3	20	28
		Adult Male	19	2	0	0	21	4	12	7	23	44
		Juvenile Female	1	0	0	0	1	0	1	0	1	2
		Juvenile Male	0	2	0	0	2	0	0	0	0	2
		Total	28	4	0	0	32	5	29	10	44	76
	tf Huntington Drug & Vio	Adult Female	0	0	0	0	0	1	0	0	1	1
	Crime	Adult Male	0	0	0	0	0	1	0	0	1	1
		Total	0	0	0	0	0	2	0	0	2	2
	T	otal	791	57	3	4	855	219	1,425	562	2,206	3,061

				Crimes	s Against	t Persons		Cr	imes Aga	ainst Prop	erty	
			Assault Offenses	Forcible Sex Offenses	Murder	Other Crimes Against Persons	Total	Burglary/ B&E	Larceny	Other Crimes Against Property	Total	Total
Calhoun	Grantsville	Adult Female	9	0	0	0	9	0	1	4	5	14
County	SP	Adult Male	35	0	0	2	37	4	5	12	21	58
		Juvenile Male	0	0	0	0	0	0	2	2	4	4
		Total	44	0	0	2	46	4	8	18	30	76
	т	otal	44	0	0	2	46	4	8	18	30	76
Clay County	Clay SP	Adult Female	8	1	0	0	9	3	5	3	11	20
County		Adult Male	33	1	1	2	37	5	12	10	27	64
		Juvenile Male	1	0	0	0	1	0	1	0	1	2
		Total	42	2	1	2	47	8	18	13	39	86
	Т	otal	42	2	1	2	47	8	18	13	39	86
Doddridge County	Doddridge Co SO	Adult Female	7	0	0	1	8	0	2	3	5	13
County	00	Adult Male	24	1	0	1	26	4	4	3	11	37
		Juvenile Female	4	0	0	0	4	0	0	1	1	5
		Juvenile Male	2	0	0	0	2	0	1	0	1	3
		Total	37	1	0	2	40	4	7	7	18	58
	West Union SP	Adult Female	5	2	0	0	7	0	5	4	9	16
		Adult Male	19	3	1	0	23	2	7	3	12	35
		Juvenile Male	1	0	0	0	1	0	0	0	0	1
		Total	25	5	1	0	31	2	12	7	21	52
	Т	otal	62	6	1	2	71	6	19	14	39	110

				Crimes	s Against	Persons		Cr	imes Aga	ainst Prop	erty	
			Assault Offenses	Forcible Sex Offenses	Murder	Other Crimes Against Persons	Total	Burglary/ B&E	Larceny	Other Crimes Against Property	Total	Total
Fayette	Fayette Co	Adult Female	82	1	0	2	85	14	42	36	92	177
County	SO	Adult Male	225	13	1	3	242	56	81	91	228	470
		Juvenile Female	2	0	0	0	2	0	1	1	2	4
		Juvenile Male	6	2	0	0	8	0	0	3	3	11
		Total	315	16	1	5	337	70	124	131	325	662
	Fayetteville PD	Adult Female	1	0	0	0	1	1	40	2	43	44
		Adult Male	4	0	0	0	4	3	40	8	51	55
		Juvenile Male	1	0	0	0	1	0	0	0	0	1
		Total	6	0	0	0	6	4	80	10	94	100
	Gauley Bridge PD	Adult Male	2	0	0	0	2	0	1	2	3	5
	Dildge i D	Total	2	0	0	0	2	0	1	2	3	5
	Gauley Bridge SP	Adult Female	3	0	0	0	3	0	3	4	7	10
	Bluge SF	Adult Male	26	0	0	0	26	4	18	28	50	76
		Juvenile Male	1	0	0	0	1	0	0	0	0	1
		Total	30	0	0	0	30	4	21	32	57	87
	Mount Hope PD	Adult Female	3	0	0	0	3	1	4	0	5	8
		Adult Male	5	0	0	0	5	1	3	1	5	10
		Total	8	0	0	0	8	2	7	1	10	18
	Oak Hill PD		1	0	0	0	1	0	0	0	0	1
		Adult Female	15	0	0	0	15	2	33	23	58	73

				Crimes	s Against	t Persons		Cr	imes Ag	ainst Prop	erty	
			Assault Offenses	Forcible Sex Offenses	Murder	Other Crimes Against Persons	Total	Burglary/ B&E	Larceny	Other Crimes Against Property	Total	Total
Fayette	Oak Hill PD	Adult Male	61	3	2	0	66	17	55	43	115	181
County		Juvenile Female	0	0	0	0	0	0	1	1	2	2
		Juvenile Male	3	0	0	0	3	0	1	6	7	10
		Total	80	3	2	0	85	19	90	73	182	267
	Oak Hill SP	Adult Female	14	0	1	0	15	6	15	12	33	48
		Adult Male	51	5	0	1	57	15	16	23	54	111
		Juvenile Female	1	0	0	0	1	0	0	0	0	1
		Juvenile Male	1	2	0	0	3	1	1	0	2	5
		Total	67	7	1	1	76	22	32	35	89	165
	Turnpike - Fayette		0	0	0	0	0	0	1	2	3	3
	Fayelle	Total	0	0	0	0	0	0	1	2	3	3
	WVU Tech-Security	Adult Female	0	0	0	0	0	0	1	0	1	1
	Tech-Security	Adult Male	0	0	0	0	0	0	1	4	5	5
		Total	0	0	0	0	0	0	2	4	6	6
	Т	otal	508	26	4	6	544	121	358	290	769	1,313
Gilmer County	Glenville PD	Adult Female	3	0	0	0	3	0	1	0	1	4
Jounty		Adult Male	9	0	0	0	9	0	4	0	4	13
		Juvenile Male	1	0	0	0	1	0	0	0	0	1
		Total	13	0	0	0	13	0	5	0	5	18
	Glenville SP	Adult Female	14	0	0	0	14	1	6	4	11	25

				Crimes	s Against	Persons		Cr	imes Ag	ainst Prop	erty	
			Assault Offenses	Forcible Sex Offenses	Murder	Other Crimes Against Persons	Total	Burglary/ B&E	Larceny	Other Crimes Against Property	Total	Total
Gilmer	Glenville SP	Adult Male	30	2	0	4	36	0	10	11	21	57
County		Juvenile Male	3	0	0	0	3	0	0	3	3	6
		Total	47	2	0	4	53	1	16	18	35	88
	г	otal	60	2	0	4	66	1	21	18	40	106
Grant County	Grant Co SO	Adult Female	4	0	0	0	4	0	3	1	4	8
County		Adult Male	20	0	0	1	21	2	3	7	12	33
		Juvenile Male	1	0	0	0	1	0	0	1	1	2
		Total	25	0	0	1	26	2	6	9	17	43
	Petersburg SP	Adult Female	10	1	0	0	11	2	5	2	9	20
		Adult Male	29	5	0	1	35	5	15	17	37	72
		Juvenile Female	3	1	0	0	4	0	0	0	0	4
		Juvenile Male	1	1	0	0	2	0	0	1	1	3
		Total	43	8	0	1	52	7	20	20	47	99
	Т	otal	68	8	0	2	78	9	26	29	64	142
Greenbrier County	Greenbrier Co SO	Adult Female	13	0	0	0	13	0	9	5	14	27
County	00.00	Adult Male	59	0	0	0	59	2	15	9	26	85
		Juvenile Female	4	0	0	0	4	0	0	0	0	4
		Juvenile Male	3	0	0	0	3	0	0	1	1	4
		Total	79	0	0	0	79	2	24	15	41	120
	Lewisburg PD	Adult Female	10	0	0	0	10	0	58	12	70	80

				Crimes	s Agains [.]	t Persons		Cr	imes Aga	ainst Prop	erty	
			Assault Offenses	Forcible Sex Offenses	Murder	Other Crimes Against Persons	Total	Burglary/ B&E	Larceny	Other Crimes Against Property	Total	Total
Greenbrier	Lewisburg PD	Adult Male	23	2	0	0	25	0	44	30	74	99
County		Juvenile Female	0	0	0	0	0	0	6	0	6	6
		Juvenile Male	0	0	0	0	0	0	1	2	3	3
		Total	33	2	0	0	35	0	109	44	153	188
	Lewisburg SP	Adult Female	10	0	0	0	10	8	14	20	42	52
		Adult Male	29	3	0	1	33	5	23	32	60	93
		Juvenile Female	2	0	0	0	2	0	0	0	0	2
		Juvenile Male	2	0	0	0	2	0	0	2	2	4
		Total	43	3	0	1	47	13	37	54	104	151
	Rainelle PD	Adult Female	0	0	0	0	0	0	0	1	1	1
		Adult Male	3	0	0	0	3	0	0	0	0	3
		Total	3	0	0	0	3	0	0	1	1	4
	Rainelle SP	Adult Female	6	0	0	0	6	1	10	9	20	26
		Adult Male	15	4	0	0	19	6	16	14	36	55
		Juvenile Male	1	0	0	0	1	0	0	0	0	1
		Total	22	4	0	0	26	7	26	23	56	82
	Ronceverte PD	Adult Female	2	0	1	1	4	0	6	5	11	15
		Adult Male	12	1	0	0	13	0	14	9	23	36
		Juvenile Male	1	0	0	0	1	0	0	1	1	2
		Total	15	1	1	1	18	0	20	15	35	53

				Crimes	s Against	Persons		Cr	imes Aga	ainst Prop	erty	
			Assault Offenses	Forcible Sex Offenses	Murder	Other Crimes Against Persons	Total	Burglary/ B&E	Larceny	Other Crimes Against Property	Total	Total
Greenbrier	White	Adult Female	2	0	0	0	2	0	0	0	0	2
County	Sulphur Springs PD	Adult Male	8	0	0	0	8	0	0	0	0	8
		Total	10	0	0	0	10	0	0	0	0	10
	-	Fotal	205	10	1	2	218	22	216	152	390	608
Hampshire County	Hampshire Co SO	Adult Female	19	0	0	1	20	4	2	7	13	33
County	00.00	Adult Male	61	1	0	1	63	12	22	19	53	116
		Juvenile Female	2	0	0	0	2	0	0	0	0	2
		Juvenile Male	2	0	0	0	2	3	0	3	6	8
		Total	84	1	0	2	87	19	24	29	72	159
	Romney PD	Adult Male	1	0	0	0	1	0	0	0	0	1
		Total	1	0	0	0	1	0	0	0	0	1
	Romney SP	Adult Female	30	0	0	0	30	1	6	14	21	51
		Adult Male	77	4	1	2	84	8	15	32	55	139
		Juvenile Female	1	0	0	0	1	0	0	0	0	1
		Juvenile Male	6	3	0	0	9	1	0	4	5	14
		Total	114	7	1	2	124	10	21	50	81	205
	-	Гotal	199	8	1	4	212	29	45	79	153	365
Hancock County	Chester PD	Adult Female	2	0	0	0	2	0	2	0	2	4
county		Adult Male	9	0	0	1	10	2	7	6	15	25
		Total	11	0	0	1	12	2	9	6	17	29

				Crimes	s Against	Persons		Cr	imes Aga	ainst Prop	erty	
			Assault Offenses	Forcible Sex Offenses	Murder	Other Crimes Against Persons	Total	Burglary/ B&E	Larceny	Other Crimes Against Property	Total	Total
Hancock	Hancock Co	Adult Female	16	0	0	0	16	4	8	13	25	41
County	SO	Adult Male	39	3	0	3	45	8	27	17	52	97
		Juvenile Female	1	0	0	0	1	0	0	0	0	1
		Juvenile Male	4	1	0	0	5	0	0	0	0	5
		Total	60	4	0	3	67	12	35	30	77	144
	New Cumberland	Adult Female	1	1	0	0	2	0	2	8	10	12
	SP	Adult Male	13	0	0	0	13	1	2	6	9	22
		Juvenile Male	1	0	0	0	1	0	0	0	0	1
		Total	15	1	0	0	16	1	4	14	19	35
	tf Hancock-Bro	Adult Male	0	0	0	0	0	0	0	3	3	3
	oke Drug	Total	0	0	0	0	0	0	0	3	3	3
	Weirton PD		1	0	0	0	1	0	0	1	1	2
		Adult Female	30	0	0	0	30	5	94	24	123	153
		Adult Male	90	4	1	1	96	21	77	38	136	232
		Juvenile Female	7	0	0	0	7	0	3	1	4	11
		Juvenile Male	17	0	0	0	17	0	6	0	6	23
		Total	145	4	1	1	151	26	180	64	270	421
	ר	otal	231	9	1	5	246	41	228	117	386	632
Hardy County	Hardy Co SO	Adult Female	5	0	0	0	5	0	1	2	3	8
		Adult Male	13	2	0	0	15	0	3	5	8	23

				Crimes	s Agains	t Persons		Cr	imes Aga	ainst Prop	erty	
			Assault Offenses	Forcible Sex Offenses	Murder	Other Crimes Against Persons	Total	Burglary/ B&E	Larceny	Other Crimes Against Property	Total	Total
Hardy	Hardy Co SO	Juvenile Male	0	0	0	0	0	0	1	0	1	1
County		Total	18	2	0	0	20	0	5	7	12	32
	Moorefield	Adult Female	4	0	0	0	4	1	13	2	16	20
	PD	Adult Male	7	0	0	0	7	0	7	6	13	20
		Juvenile Female	1	0	0	0	1	0	5	0	5	6
		Juvenile Male	1	0	0	0	1	0	4	0	4	5
		Total	13	0	0	0	13	1	29	8	38	51
	Moorefield SP	Adult Female	14	0	0	0	14	2	5	15	22	36
	58	Adult Male	58	6	0	0	64	6	8	14	28	92
		Juvenile Male	4	0	0	0	4	0	0	0	0	4
		Total	76	6	0	0	82	8	13	29	50	132
	T	otal	107	8	0	0	115	9	47	44	100	215
Harrison	Bridgeport PD	Adult Female	24	0	0	0	24	1	77	23	101	125
County		Adult Male	57	2	0	1	60	10	65	38	113	173
		Juvenile Female	1	0	0	0	1	0	8	1	9	10
		Juvenile Male	1	0	0	0	1	0	8	2	10	11
		Total	83	2	0	1	86	11	158	64	233	319
	Bridgeport SP	Adult Female	10	0	0	0	10	5	11	19	35	45
		Adult Male	46	6	0	5	57	18	38	35	91	148
		Juvenile Female	1	1	0	0	2	0	0	0	0	2

				Crimes	s Against	Persons		Cr	imes Aga	ainst Prop	erty	
			Assault Offenses	Forcible Sex Offenses	Murder	Other Crimes Against Persons	Total	Burglary/ B&E	Larceny	Other Crimes Against Property	Total	Total
Harrison	Bridgeport SP	Juvenile Male	1	0	0	1	2	0	3	4	7	9
County		Total	58	7	0	6	71	23	52	58	133	204
	Clarksburg	Adult Female	73	1	0	0	74	6	169	26	201	275
	PD	Adult Male	184	13	1	1	199	20	195	102	317	516
		Juvenile Female	8	1	0	0	9	1	10	6	17	26
		Juvenile Male	13	4	0	0	17	3	15	9	27	44
		Total	278	19	1	1	299	30	389	143	562	861
	Harrison Co SO	Adult Female	35	2	1	2	40	17	67	29	113	153
	30	Adult Male	129	6	0	4	139	76	91	85	252	391
		Juvenile Female	2	0	0	0	2	0	2	0	2	4
		Juvenile Male	4	5	0	0	9	1	3	1	5	14
		Total	170	13	1	6	190	94	163	115	372	562
	Lumberport PD	Adult Male	2	0	0	0	2	0	0	0	0	2
		Total	2	0	0	0	2	0	0	0	0	2
	Nutter Fort PD	Adult Female	0	0	0	0	0	0	2	0	2	2
		Adult Male	0	0	0	0	0	0	2	0	2	2
		Total	0	0	0	0	0	0	4	0	4	4
	Shinnston PD	Adult Female	1	0	0	0	1	0	12	1	13	14
		Adult Male	11	0	0	0	11	1	8	7	16	27
		Juvenile Female	0	0	0	0	0	0	0	2	2	2

				Crimes	s Against	Persons		Cr	imes Aga	ainst Prop	erty	
			Assault Offenses	Forcible Sex Offenses	Murder	Other Crimes Against Persons	Total	Burglary/ B&E	Larceny	Other Crimes Against Property	Total	Total
Harrison	Shinnston	Juvenile Male	3	0	0	0	3	0	1	0	1	4
County	PD	Total	15	0	0	0	15	1	21	10	32	47
	1	Total	606	41	2	14	663	159	787	390	1,336	1,999
Jackson County	Jackson Co SO	Adult Female	13	1	0	0	14	2	4	7	13	27
County		Adult Male	61	3	0	0	64	12	27	10	49	113
		Juvenile Female	1	0	0	0	1	0	0	0	0	1
		Juvenile Male	5	1	0	0	6	0	0	0	0	6
		Total	80	5	0	0	85	14	31	17	62	147
	Ravenswood PD	Adult Female	9	0	0	0	9	0	8	7	15	24
		Adult Male	14	0	0	0	14	3	18	10	31	45
		Juvenile Female	3	0	0	0	3	0	2	2	4	7
		Juvenile Male	0	0	0	0	0	0	1	5	6	6
		Total	26	0	0	0	26	3	29	24	56	82
	Ripley PD	Adult Female	3	0	0	0	3	0	4	0	4	7
		Adult Male	26	2	0	0	28	0	2	0	2	30
		Juvenile Female	0	0	0	0	0	0	2	0	2	2
		Juvenile Male	0	0	0	0	0	0	1	0	1	1
		Total	29	2	0	0	31	0	9	0	9	40
	Ripley SP	Adult Female	9	0	0	1	10	1	5	13	19	29
		Adult Male	52	3	1	0	56	5	10	17	32	88

				Crimes	s Against	t Persons		Cr	imes Ag	ainst Prop	erty	
			Assault Offenses	Forcible Sex Offenses	Murder	Other Crimes Against Persons	Total	Burglary/ B&E	Larceny	Other Crimes Against Property	Total	Total
Jackson	Ripley SP	Juvenile Male	1	1	0	0	2	3	2	4	9	11
County		Total	62	4	1	1	68	9	17	34	60	128
	г	otal	197	11	1	1	210	26	86	75	187	397
Jefferson	Charles Town PD	Adult Female	6	0	0	0	6	0	7	8	15	21
County		Adult Male	17	1	0	0	18	4	10	14	28	46
		Juvenile Female	6	0	0	0	6	0	1	0	1	7
		Juvenile Male	2	0	0	0	2	0	2	1	3	5
		Total	31	1	0	0	32	4	20	23	47	79
	Harpers Ferry PD	Adult Female	1	0	0	0	1	0	0	1	1	2
	FD	Adult Male	5	0	0	0	5	0	0	4	4	9
		Juvenile Male	0	0	0	0	0	0	0	1	1	1
		Total	6	0	0	0	6	0	0	6	6	12
	Jefferson Co SO		0	0	0	0	0	0	1	0	1	1
	30	Adult Female	19	1	0	0	20	4	51	25	80	100
		Adult Male	69	10	0	0	79	9	74	24	107	186
		Juvenile Female	2	0	0	0	2	0	1	0	1	3
		Juvenile Male	8	0	0	0	8	1	4	3	8	16
		Total	98	11	0	0	109	14	131	52	197	306
	Kearneysville SP	Adult Female	27	1	0	0	28	4	56	12	72	100
	35	Adult Male	110	4	0	0	114	14	54	46	114	228

				Crimes	s Against	Persons		Cr	imes Ag	ainst Prop	erty	
			Assault Offenses	Forcible Sex Offenses	Murder	Other Crimes Against Persons	Total	Burglary/ B&E	Larceny	Other Crimes Against Property	Total	Total
Jefferson	Kearneysville	Juvenile Female	0	0	0	0	0	0	2	1	3	3
County	SP	Juvenile Male	5	0	0	0	5	1	1	7	9	14
		Total	142	5	0	0	147	19	113	66	198	345
	Shepherd	Adult Female	2	0	0	0	2	0	1	2	3	5
	University	Adult Male	6	4	0	0	10	1	0	4	5	15
		Total	8	4	0	0	12	1	1	6	8	20
	Shepherdsto wn PD	Adult Female	0	0	0	0	0	0	2	2	4	4
		Adult Male	2	0	0	0	2	1	1	2	4	6
		Total	2	0	0	0	2	1	3	4	8	10
	1	otal	287	21	0	0	308	39	268	157	464	772
Kanawha	BCI - SO	Adult Female	0	0	0	0	0	0	0	1	1	1
County	Charleston	Adult Male	0	1	0	0	1	0	3	0	3	4
		Total	0	1	0	0	1	0	3	1	4	5
	Cedar Grove PD	Adult Female	7	0	0	0	7	0	6	1	7	14
		Adult Male	22	0	0	0	22	1	5	5	11	33
		Juvenile Male	2	0	0	0	2	1	0	0	1	3
		Total	31	0	0	0	31	2	11	6	19	50
	Charleston PD		3	0	0	0	3	1	8	4	13	16
		Adult Female	417	3	0	0	420	41	817	225	1,083	1,503
		Adult Male	1,066	41	1	15	1,123	190	844	426	1,460	2,583

				Crimes	s Agains	t Persons		Cr	imes Aga	ainst Prop	erty	
			Assault Offenses	Forcible Sex Offenses	Murder	Other Crimes Against Persons	Total	Burglary/ B&E	Larceny	Other Crimes Against Property	Total	Total
Kanawha	Charleston	Juvenile Female	41	0	0	0	41	0	34	13	47	88
County	PD	Juvenile Male	75	9	0	1	85	36	57	50	143	228
		Total	1,602	53	1	16	1,672	268	1,760	718	2,746	4,418
	DNR - 5 - Kanawha	Adult Male	1	0	0	0	1	0	0	0	0	1
	Nallawila	Total	1	0	0	0	1	0	0	0	0	1
	Dunbar PD	Adult Female	39	0	0	0	39	6	11	17	34	73
		Adult Male	62	1	1	1	65	12	43	34	89	154
		Juvenile Female	3	0	0	0	3	0	2	2	4	7
		Juvenile Male	2	2	0	0	4	0	1	1	2	6
		Total	106	3	1	1	111	18	57	54	129	240
	Glasgow PD	Adult Female	3	0	0	0	3	0	3	1	4	7
		Adult Male	9	0	0	0	9	2	8	4	14	23
		Juvenile Male	0	0	0	0	0	3	0	0	3	3
		Total	12	0	0	0	12	5	11	5	21	33
	ICAC Unit	Adult Female	11	1	0	0	12	0	0	0	0	12
		Adult Male	14	30	0	4	48	0	0	0	0	48
		Juvenile Female	2	0	0	1	3	0	0	0	0	3
		Juvenile Male	3	13	0	0	16	0	0	0	0	16
		Total	30	44	0	5	79	0	0	0	0	79
	Kanawha Co	Adult Female	276	3	3	1	283	36	133	124	293	576

				Crimes	s Against	Persons		Cr	imes Aga	ainst Prop	erty	
			Assault Offenses	Forcible Sex Offenses	Murder	Other Crimes Against Persons	Total	Burglary/ B&E	Larceny	Other Crimes Against Property	Total	Total
Kanawha	Kanawha Co	Adult Male	743	25	6	6	780	118	227	277	622	1,402
County	SO	Juvenile Female	23	0	0	0	23	3	9	1	13	36
		Juvenile Male	23	8	0	0	31	7	8	11	26	57
		Total	1,065	36	9	7	1,117	164	377	413	954	2,071
	Marmet PD	Adult Male	1	0	0	0	1	0	0	1	1	2
		Total	1	0	0	0	1	0	0	1	1	2
	Nitro PD		1	0	0	0	1	0	0	1	1	2
		Adult Female	21	0	0	0	21	3	146	14	163	184
		Adult Male	45	3	0	1	49	7	103	32	142	191
		Juvenile Female	1	0	0	0	1	0	3	0	3	4
		Juvenile Male	6	0	0	0	6	4	6	2	12	18
		Total	74	3	0	1	78	14	258	49	321	399
	Quincy SP	Adult Female	22	1	0	0	23	3	41	28	72	95
		Adult Male	72	1	0	1	74	15	69	41	125	199
		Juvenile Male	1	1	0	0	2	0	4	0	4	6
		Total	95	3	0	1	99	18	114	69	201	300
	So Charleston	Adult Female	32	2	0	2	36	4	32	54	90	126
	SP	Adult Male	124	6	0	1	131	16	54	109	179	310
		Juvenile Female	1	0	0	0	1	0	0	1	1	2
		Juvenile Male	1	0	0	0	1	0	1	3	4	5

				Crimes	s Against	Persons		Cr	imes Aga	ainst Prop	erty	
			Assault Offenses	Forcible Sex Offenses	Murder	Other Crimes Against Persons	Total	Burglary/ B&E	Larceny	Other Crimes Against Property	Total	Total
Kanawha	So	Total	158	8	0	3	169	20	87	167	274	443
County	South		0	0	0	0	0	0	1	0	1	1
	Charleston PD	Adult Female	76	1	0	0	77	4	161	79	244	321
		Adult Male	201	5	0	3	209	22	202	117	341	550
		Juvenile Female	10	0	0	0	10	2	8	3	13	23
		Juvenile Male	12	0	0	0	12	2	10	4	16	28
		Total	299	6	0	3	308	30	382	203	615	923
	St Albans PD	Adult Female	38	0	0	1	39	11	117	29	157	196
		Adult Male	73	5	0	1	79	30	147	88	265	344
		Juvenile Female	6	0	0	0	6	0	10	1	11	17
		Juvenile Male	9	0	0	0	9	5	9	11	25	34
		Total	126	5	0	2	133	46	283	129	458	591
	Turnpike - Kanawha		0	0	0	0	0	0	2	5	7	7
	Ranawna	Adult Female	0	0	0	0	0	0	0	1	1	1
		Adult Male	4	0	0	0	4	0	0	3	3	7
		Total	4	0	0	0	4	0	2	9	11	15
	WV State University	Adult Female	3	0	0	0	3	0	0	0	0	3
	University	Adult Male	13	1	0	0	14	2	3	5	10	24
		Total	16	1	0	0	17	2	3	5	10	27
	Т	otal	3,620	163	11	39	3,833	587	3,348	1,829	5,764	9,597

				Crimes	s Against	Persons		Cr	imes Aga	ainst Prop	erty	
			Assault Offenses	Forcible Sex Offenses	Murder	Other Crimes Against Persons	Total	Burglary/ B&E	Larceny	Other Crimes Against Property	Total	Total
Lewis	Lewis Co SO	Adult Female	0	0	0	0	0	3	11	6	20	20
County		Adult Male	0	1	0	1	2	7	18	10	35	37
		Juvenile Male	2	0	0	0	2	0	0	0	0	2
		Total	2	1	0	1	4	10	29	16	55	59
	Weston PD	Adult Female	7	0	0	0	7	0	3	2	5	12
		Adult Male	18	1	1	0	20	2	4	0	6	26
		Juvenile Male	0	0	0	0	0	0	1	0	1	1
		Total	25	1	1	0	27	2	8	2	12	39
	Weston SP	Adult Female	14	0	0	0	14	0	41	13	54	68
		Adult Male	65	3	0	0	68	12	50	39	101	169
		Juvenile Female	0	0	0	0	0	0	1	0	1	1
		Juvenile Male	4	1	0	0	5	0	2	0	2	7
		Total	83	4	0	0	87	12	94	52	158	245
	7	Total	110	6	1	1	118	24	131	70	225	343
Lincoln County	Hamlin PD	Adult Female	3	0	0	0	3	1	7	3	11	14
County		Adult Male	8	0	0	0	8	4	13	4	21	29
		Juvenile Female	5	0	0	0	5	0	0	0	0	5
		Juvenile Male	3	1	0	0	4	0	0	0	0	4
		Total	19	1	0	0	20	5	20	7	32	52
	Hamlin SP	Adult Female	16	0	0	0	16	14	41	21	76	92

				Crimes	s Against	Persons		Cr	imes Ag	ainst Prop	erty	
			Assault Offenses	Forcible Sex Offenses	Murder	Other Crimes Against Persons	Total	Burglary/ B&E	Larceny	Other Crimes Against Property	Total	Total
Lincoln	Hamlin SP	Adult Male	96	13	0	0	109	24	69	34	127	236
County		Juvenile Male	5	0	0	0	5	0	1	2	3	8
		Total	117	13	0	0	130	38	111	57	206	336
	Г	otal	136	14	0	0	150	43	131	64	238	388
Logan	Chapmanville PD	Adult Female	1	0	0	0	1	0	11	2	13	14
County		Adult Male	9	0	0	0	9	0	12	11	23	32
		Juvenile Male	1	0	0	0	1	0	1	0	1	2
		Total	11	0	0	0	11	0	24	13	37	48
	Logan Co SO		0	0	0	0	0	0	2	0	2	2
		Adult Female	24	0	0	1	25	3	7	13	23	48
		Adult Male	66	0	0	0	66	11	34	13	58	124
		Juvenile Female	0	0	0	0	0	0	1	0	1	1
		Juvenile Male	0	0	0	0	0	0	1	0	1	1
		Total	90	0	0	1	91	14	45	26	85	176
	Logan SP	Adult Female	76	6	1	0	83	11	42	38	91	174
		Adult Male	191	5	2	2	200	52	98	99	249	449
		Juvenile Female	2	0	0	0	2	0	1	0	1	3
		Juvenile Male	3	1	0	0	4	0	0	1	1	5
		Total	272	12	3	2	289	63	141	138	342	631
	T	Total	373	12	3	3	391	77	210	177	464	855

				Crimes	s Against	Persons		Cr	imes Ag	ainst Prop	erty	
			Assault Offenses	Forcible Sex Offenses	Murder	Other Crimes Against Persons	Total	Burglary/ B&E	Larceny	Other Crimes Against Property	Total	Total
Marion	Fairmont		0	0	0	0	0	0	0	1	1	1
County	Campus Police	Adult Female	0	0	0	0	0	0	3	1	4	4
		Adult Male	7	0	0	0	7	2	4	2	8	15
		Total	7	0	0	0	7	2	7	4	13	20
	Fairmont PD		1	0	0	0	1	0	2	2	4	5
		Adult Female	47	0	0	0	47	6	21	27	54	101
		Adult Male	112	5	0	3	120	18	58	59	135	255
		Juvenile Female	5	0	0	0	5	0	0	1	1	6
		Juvenile Male	4	0	0	1	5	2	2	6	10	15
		Total	169	5	0	4	178	26	83	95	204	382
	Fairmont SP	Adult Female	8	1	0	0	9	2	3	10	15	24
		Adult Male	26	4	0	2	32	8	17	25	50	82
		Juvenile Female	3	0	0	0	3	0	0	0	0	3
		Juvenile Male	4	1	0	0	5	0	2	3	5	10
		Total	41	6	0	2	49	10	22	38	70	119
	Marion Co SO	Adult Female	22	0	0	0	22	2	7	8	17	39
		Adult Male	81	4	0	1	86	17	10	24	51	137
		Juvenile Female	0	0	0	0	0	0	1	0	1	1
		Juvenile Male	5	2	0	0	7	0	1	3	4	11
		Total	108	6	0	1	115	19	19	35	73	188

				Crimes	s Agains [.]	t Persons		Cr	imes Ag	ainst Prop	erty	
			Assault Offenses	Forcible Sex Offenses	Murder	Other Crimes Against Persons	Total	Burglary/ B&E	Larceny	Other Crimes Against Property	Total	Total
Marion	TF3	Adult Male	0	0	0	0	0	0	0	1	1	1
County	RIVERS	Total	0	0	0	0	0	0	0	1	1	1
	White Hall PD	Adult Female	0	0	0	0	0	0	4	1	5	5
		Adult Male	2	0	0	0	2	1	2	5	8	10
		Total	2	0	0	0	2	1	6	6	13	15
	Г	otal	327	17	0	7	351	58	137	179	374	725
Marshall County	Benwood PD	Adult Female	3	0	0	0	3	0	0	0	0	3
County		Adult Male	6	0	0	0	6	0	0	1	1	7
		Total	9	0	0	0	9	0	0	1	1	10
	Glen Dale PD	Adult Female	3	0	0	0	3	0	1	1	2	5
		Adult Male	9	0	0	0	9	3	2	1	6	15
		Juvenile Male	1	0	0	0	1	0	1	0	1	2
		Total	13	0	0	0	13	3	4	2	9	22
	Marshall Co SO	Adult Female	11	0	0	0	11	1	9	5	15	26
		Adult Male	81	3	0	0	84	13	21	24	58	142
		Juvenile Female	0	0	0	0	0	0	0	1	1	1
		Juvenile Male	13	3	0	0	16	0	1	1	2	18
		Total	105	6	0	0	111	14	31	31	76	187
	Moundsville PD		0	0	0	0	0	1	3	1	5	5
		Adult Female	65	0	0	1	66	2	112	23	137	203

				Crimes	s Against	Persons		Cr	imes Aga	ainst Prop	erty	
			Assault Offenses	Forcible Sex Offenses	Murder	Other Crimes Against Persons	Total	Burglary/ B&E	Larceny	Other Crimes Against Property	Total	Total
Marshall	Moundsville	Adult Male	102	5	0	5	112	11	86	56	153	265
County	PD	Juvenile Female	16	0	0	0	16	0	10	1	11	27
		Juvenile Male	8	1	0	1	10	2	8	12	22	32
		Total	191	6	0	7	204	16	219	93	328	532
	Moundsville SP		0	0	0	0	0	0	6	1	7	7
	55	Adult Female	6	1	0	0	7	0	4	9	13	20
		Adult Male	31	4	0	1	36	4	15	21	40	76
		Total	37	5	0	1	43	4	25	31	60	103
	-	Fotal	355	17	0	8	380	37	279	158	474	854
Mason County	Mason Co SO	Adult Female	4	0	0	0	4	0	13	4	17	21
County		Adult Male	28	4	1	0	33	0	23	6	29	62
		Juvenile Female	1	0	0	0	1	0	0	0	0	1
		Juvenile Male	2	2	0	0	4	0	0	0	0	4
		Total	35	6	1	0	42	0	36	10	46	88
	Mason PD	Adult Female	1	0	0	0	1	0	2	1	3	4
		Adult Male	5	0	0	0	5	1	3	1	5	10
		Total	6	0	0	0	6	1	5	2	8	14
	Point Pleasant PD	Adult Female	5	0	0	0	5	3	12	13	28	33
		Adult Male	29	0	0	1	30	4	15	12	31	61
		Juvenile Male	2	0	0	0	2	0	1	4	5	7

				Crimes	s Against	t Persons		Cr	imes Ag	ainst Prop	erty	
			Assault Offenses	Forcible Sex Offenses	Murder	Other Crimes Against Persons	Total	Burglary/ B&E	Larceny	Other Crimes Against Property	Total	Total
Mason	Point	Total	36	0	0	1	37	7	28	29	64	101
County	Point	Adult Female	13	0	0	0	13	2	9	6	17	30
	Pleasant SP	Adult Male	32	6	0	0	38	8	16	16	40	78
		Juvenile Female	1	0	0	0	1	0	0	1	1	2
		Juvenile Male	3	0	0	0	3	0	3	5	8	11
		Total	49	6	0	0	55	10	28	28	66	121
	٢	fotal	126	12	1	1	140	18	97	69	184	324
McDowell	McDowell Co SO		1	0	0	0	1	1	3	0	4	5
County	30	Adult Female	28	0	0	0	28	6	6	15	27	55
		Adult Male	82	1	2	1	86	21	27	41	89	175
		Juvenile Male	0	0	0	0	0	4	0	6	10	10
		Total	111	1	2	1	115	32	36	62	130	245
	Welch PD	Adult Female	4	0	1	0	5	0	4	1	5	10
		Adult Male	8	0	0	0	8	0	4	2	6	14
		Total	12	0	1	0	13	0	8	3	11	24
	Welch SP		2	1	0	0	3	0	0	1	1	4
		Adult Female	29	1	0	0	30	6	18	19	43	73
		Adult Male	141	9	1	1	152	16	42	44	102	254
		Juvenile Female	1	0	0	0	1	0	1	0	1	2
		Juvenile Male	2	0	0	0	2	1	0	1	2	4

				Crimes	s Against	Persons		Cr	imes Aga	ainst Prop	erty	
			Assault Offenses	Forcible Sex Offenses	Murder	Other Crimes Against Persons	Total	Burglary/ B&E	Larceny	Other Crimes Against Property	Total	Total
McDowell	Welch SP	Total	175	11	1	1	188	23	61	65	149	337
County	٢	otal	298	12	4	2	316	55	105	130	290	606
Mercer County	Bluefield PD		8	0	0	0	8	0	1	3	4	12
County		Adult Female	46	3	0	1	50	13	79	58	150	200
		Adult Male	154	12	0	0	166	63	140	97	300	466
		Juvenile Female	3	0	0	0	3	0	0	1	1	4
		Juvenile Male	5	0	0	0	5	2	7	3	12	17
		Total	216	15	0	1	232	78	227	162	467	699
	Concord College	Adult Female	0	0	0	0	0	0	2	0	2	2
	Security	Adult Male	0	2	0	0	2	1	0	1	2	4
		Total	0	2	0	0	2	1	2	1	4	6
	Mercer Co SO		0	0	0	0	0	0	3	2	5	5
	30	Adult Female	22	0	0	0	22	8	29	17	54	76
		Adult Male	76	1	0	0	77	33	48	48	129	206
		Juvenile Female	5	0	0	0	5	1	0	1	2	7
		Juvenile Male	6	2	0	1	9	8	2	5	15	24
		Total	109	3	0	1	113	50	82	73	205	318
	Princeton PD	Adult Female	47	0	0	0	47	7	74	26	107	154
		Adult Male	119	0	0	1	120	25	76	75	176	296
		Juvenile Female	6	0	0	0	6	1	0	0	1	7

				Crimes	s Agains	t Persons		Cr	imes Aga	ainst Prop	erty	
			Assault Offenses	Forcible Sex Offenses	Murder	Other Crimes Against Persons	Total	Burglary/ B&E	Larceny	Other Crimes Against Property	Total	Total
Mercer	Princeton PD	Juvenile Male	14	0	0	0	14	0	9	1	10	24
County		Total	186	0	0	1	187	33	159	102	294	481
	Princeton SP		0	0	0	0	0	5	14	13	32	32
		Adult Female	40	0	1	0	41	7	55	34	96	137
		Adult Male	147	5	0	0	152	29	91	76	196	348
		Juvenile Female	5	0	0	0	5	0	3	1	4	9
		Juvenile Male	6	1	0	1	8	0	0	3	3	11
		Total	198	6	1	1	206	41	163	127	331	537
	Turnpike - Mercer		0	0	0	0	0	0	0	1	1	1
	Mercer	Adult Male	1	0	0	0	1	0	0	1	1	2
		Total	1	0	0	0	1	0	0	2	2	3
	-	Fotal	710	26	1	4	741	203	633	467	1,303	2,044
Mineral County	Keyser PD	Adult Female	12	0	0	0	12	0	14	3	17	29
County		Adult Male	34	3	0	0	37	1	35	15	51	88
		Juvenile Female	0	0	0	0	0	0	2	0	2	2
		Juvenile Male	0	1	0	0	1	0	2	0	2	3
		Total	46	4	0	0	50	1	53	18	72	122
	Keyser SP	Adult Female	34	3	0	0	37	1	31	29	61	98
		Adult Male	81	8	0	1	90	16	62	68	146	236
		Juvenile Female	3	0	0	0	3	1	2	1	4	7

				Crimes	s Against	Persons		Cr	imes Ag	ainst Prop	erty	
			Assault Offenses	Forcible Sex Offenses	Murder	Other Crimes Against Persons	Total	Burglary/ B&E	Larceny	Other Crimes Against Property	Total	Total
Mineral	Keyser SP	Juvenile Male	3	1	0	0	4	1	7	2	10	14
County		Total	121	12	0	1	134	19	102	100	221	355
	Mineral Co	Adult Female	31	0	0	1	32	6	44	6	56	88
	SO	Adult Male	108	4	0	0	112	30	45	29	104	216
		Juvenile Female	1	0	0	0	1	1	3	0	4	5
		Juvenile Male	6	2	0	0	8	5	10	0	15	23
		Total	146	6	0	1	153	42	102	35	179	332
	Potomac State College	Adult Male	0	0	0	0	0	3	0	2	5	5
	Police	Total	0	0	0	0	0	3	0	2	5	5
	Т	otal	313	22	0	2	337	65	257	155	477	814
Mingo	Gilbert SP	Adult Female	3	0	0	0	3	1	2	3	6	9
County		Adult Male	21	0	1	0	22	7	17	17	41	63
		Juvenile Female	1	0	0	0	1	0	0	0	0	1
		Juvenile Male	1	0	0	0	1	0	0	0	0	1
		Total	26	0	1	0	27	8	19	20	47	74
	Mingo Co SO	Adult Female	7	0	0	1	8	0	0	1	1	9
		Adult Male	56	0	0	1	57	1	1	2	4	61
		Total	63	0	0	2	65	1	1	3	5	70
	Williamson PD	Adult Female	11	0	0	0	11	3	7	13	23	34
		Adult Male	33	2	1	0	36	11	21	7	39	75

				Crimes	s Against	Persons		Cr	imes Aga	ainst Prop	erty	
			Assault Offenses	Forcible Sex Offenses	Murder	Other Crimes Against Persons	Total	Burglary/ B&E	Larceny	Other Crimes Against Property	Total	Total
Mingo	Williamson	Juvenile Male	1	0	0	0	1	0	1	2	3	4
County	PD	Total	45	2	1	0	48	14	29	22	65	113
	Williamson SP	Adult Female	73	2	0	1	76	10	32	34	76	152
		Adult Male	160	9	1	1	171	22	68	41	131	302
		Juvenile Female	3	0	0	0	3	0	1	2	3	6
		Juvenile Male	6	0	0	0	6	1	2	3	6	12
		Total	242	11	1	2	256	33	103	80	216	472
	-	Fotal	376	13	3	4	396	56	152	125	333	729
Monongalia	Granville PD	Adult Female	2	0	0	0	2	0	57	5	62	64
County		Adult Male	10	1	0	0	11	1	37	5	43	54
		Juvenile Female	0	0	0	0	0	0	2	0	2	2
		Juvenile Male	0	0	0	0	0	0	2	0	2	2
		Total	12	1	0	0	13	1	98	10	109	122
	Monongalia Co SO		0	0	0	0	0	0	9	1	10	10
		Adult Female	14	1	0	0	15	2	41	20	63	78
		Adult Male	68	7	1	0	76	23	102	63	188	264
		Juvenile Female	5	0	0	0	5	0	1	2	3	8
		Juvenile Male	5	1	0	0	6	3	0	4	7	13
		Total	92	9	1	0	102	28	153	90	271	373
	Morgantown		0	0	0	0	0	1	0	1	2	2

				Crimes	s Agains	t Persons		Cr	imes Aga	ainst Prop	erty	
			Assault Offenses	Forcible Sex Offenses	Murder	Other Crimes Against Persons	Total	Burglary/ B&E	Larceny	Other Crimes Against Property	Total	Total
	Morgantown	Adult Female	35	1	0	0	36	11	112	44	167	203
Monongalia County	PD	Adult Male	179	26	0	0	205	72	164	160	396	601
		Juvenile Female	5	0	0	0	5	0	17	1	18	23
		Juvenile Male	12	1	0	0	13	6	7	7	20	33
		Total	231	28	0	0	259	90	300	213	603	862
	Morgantown SP		9	2	0	1	12	21	70	45	136	148
		Adult Female	57	1	0	0	58	5	56	31	92	150
		Adult Male	192	13	0	4	209	30	132	96	258	467
		Juvenile Female	3	0	0	0	3	0	1	0	1	4
		Juvenile Male	2	4	0	0	6	1	5	4	10	16
		Total	263	20	0	5	288	57	264	176	497	785
	Star City PD		0	0	0	0	0	0	1	0	1	1
		Adult Female	0	0	0	0	0	1	4	4	9	9
		Adult Male	5	0	0	0	5	1	2	6	9	14
		Total	5	0	0	0	5	2	7	10	19	24
	WV University -		0	0	0	0	0	0	0	1	1	1
	Police	Adult Female	5	0	0	0	5	0	4	1	5	10
		Adult Male	25	5	0	0	30	0	21	10	31	61
		Juvenile Male	0	0	0	0	0	0	0	1	1	1
		Total	30	5	0	0	35	0	25	13	38	73

				Crimes	Agains	t Persons		Cr	imes Ag	ainst Prop	erty	
			Assault Offenses	Forcible Sex Offenses	Murder	Other Crimes Against Persons	Total	Burglary/ B&E	Larceny	Other Crimes Against Property	Total	Total
	-	Fotal	633	63	1	5	702	178	847	512	1,537	2,239
Monroe	Alderson PD	Adult Female	2	0	0	0	2	0	7	3	10	12
County		Adult Male	5	0	0	0	5	0	4	2	6	11
		Total	7	0	0	0	7	0	11	5	16	23
	Monroe Co SO	Adult Female	11	0	0	0	11	2	5	5	12	23
	30	Adult Male	26	0	0	0	26	2	9	3	14	40
		Juvenile Male	0	0	0	0	0	0	0	4	4	4
		Total	37	0	0	0	37	4	14	12	30	67
	Union SP	Total Adult Female	7	0	1	0	8	1	3	6	10	18
		Adult Male	29	1	1	0	31	6	17	17	40	71
		Juvenile Male	0	4	0	1	5	0	0	1	1	6
		Total	36	5	2	1	44	7	20	24	51	95
	7	Fotal	80	5	2	1	88	11	45	41	97	185
Morgan County	Berkeley Springs	Adult Female	0	0	0	0	0	0	0	1	1	1
County	(BATH) PD	Total	0	0	0	0	0	0	0	1	1	1
	Berkeley Springs SP		0	0	0	0	0	0	0	1	1	1
	Opinigs Of	rings SP Adult Female	13	0	0	1	14	3	15	12	30	44
		Adult Male	36	2	0	1	39	15	23	15	53	92
		Juvenile Female	1	0	0	0	1	0	0	0	0	1
		Juvenile Male	7	0	0	0	7	1	2	4	7	14

				Crimes	s Against	Persons		Cr	imes Ag	ainst Prop	erty	
			Assault Offenses	Forcible Sex Offenses	Murder	Other Crimes Against Persons	Total	Burglary/ B&E	Larceny	Other Crimes Against Property	Total	Total
Morgan	Berkeley	Total	57	2	0	2	61	19	40	32	91	152
County	Morgan Co	Adult Female	8	0	0	0	8	2	6	4	12	20
	SO	Adult Male	35	3	0	0	38	7	3	4	14	52
		Juvenile Male	0	3	0	0	3	0	0	0	0	3
		Total	43	6	0	0	49	9	9	8	26	75
	Paw Paw PD	Adult Female	0	0	0	0	0	0	0	2	2	2
		Adult Male	2	0	0	0	2	1	2	1	4	6
		Juvenile Male	0	0	0	0	0	0	1	1	2	2
		Total	2	0	0	0	2	1	3	4	8	10
	٢	Total	102	8	0	2	112	29	52	45	126	238
Nicholas	Nicholas Co SO	Adult Female	50	0	0	1	51	4	38	11	53	104
County	30	Adult Male	117	6	1	3	127	21	64	34	119	246
		Juvenile Female	2	0	0	0	2	0	0	0	0	2
		Juvenile Male	9	0	0	0	9	0	3	3	6	15
		Total	178	6	1	4	189	25	105	48	178	367
	Richwood SP	Adult Female	5	0	0	0	5	2	4	7	13	18
		Adult Male	8	4	0	0	12	7	1	5	13	25
		Total	13	4	0	0	17	9	5	12	26	43
	Summersville PD	Adult Female	12	0	0	0	12	2	75	9	86	98
		Adult Male	31	0	0	0	31	3	47	13	63	94

				Crimes	s Agains	t Persons		Cr	imes Ag	ainst Prop	erty	
			Assault Offenses	Forcible Sex Offenses	Murder	Other Crimes Against Persons	Total	Burglary/ B&E	Larceny	Other Crimes Against Property	Total	Total
Nicholas	Summersville	Juvenile Female	1	0	0	0	1	0	0	0	0	1
County	PD	Juvenile Male	1	0	0	0	1	0	2	1	3	4
		Total	45	0	0	0	45	5	124	23	152	197
	Summersville SP	Adult Female	3	0	0	0	3	0	4	2	6	9
	58	Adult Male	12	4	0	0	16	2	12	56	70	86
		Juvenile Female	1	0	0	0	1	0	0	0	0	1
		Total	16	4	0	0	20	2	16	58	76	96
	tf Central WV Drug	Adult Male	1	0	0	0	1	0	0	0	0	1
	Diug	Total	1	0	0	0	1	0	0	0	0	1
	1	fotal	253	14	1	4	272	41	250	141	432	704
Ohio	Ohio Co SO	Adult Female	12	0	0	0	12	8	24	9	41	53
County		Adult Male	45	5	0	1	51	40	56	24	120	171
		Juvenile Female	4	0	0	0	4	0	7	0	7	11
		Juvenile Male	1	0	0	0	1	2	10	3	15	16
		Total	62	5	0	1	68	50	97	36	183	251
	tf Ohio Valley Drug & Vio	Adult Male	1	0	0	0	1	0	0	0	0	1
	Crime	Total	1	0	0	0	1	0	0	0	0	1
	West Liberty PD	Adult Male	0	0	0	0	0	0	2	0	2	2
		Total	0	0	0	0	0	0	2	0	2	2
	Wheeling PD		2	0	0	0	2	0	0	0	0	2

				Crimes	s Against	t Persons		Cr	imes Ag	ainst Prop	erty	
			Assault Offenses	Forcible Sex Offenses	Murder	Other Crimes Against Persons	Total	Burglary/ B&E	Larceny	Other Crimes Against Property	Total	Total
Ohio	Wheeling PD	Adult Female	107	0	0	2	109	11	92	54	157	266
County		Adult Male	347	10	2	0	359	59	132	125	316	675
		Juvenile Female	12	0	0	0	12	3	7	5	15	27
		Juvenile Male	15	1	0	0	16	4	9	11	24	40
		Total	483	11	2	2	498	77	240	195	512	1,010
	Wheeling SP	Adult Female	2	0	0	0	2	0	6	5	11	13
		Adult Male	19	3	0	0	22	0	5	22	27	49
		Juvenile Female	2	0	0	0	2	0	1	0	1	3
		Juvenile Male	0	0	0	0	0	0	1	0	1	1
		Total	23	3	0	0	26	0	13	27	40	66
	Г	otal	569	19	2	3	593	127	352	258	737	1,330
Pendleton County	Franklin SP		1	0	0	0	1	0	0	0	0	1
County		Adult Female	6	0	0	0	6	2	10	6	18	24
		Adult Male	22	4	1	1	28	4	9	6	19	47
		Juvenile Male	2	1	0	0	3	2	3	2	7	10
		Total	31	5	1	1	38	8	22	14	44	82
	Г	otal	31	5	1	1	38	8	22	14	44	82
Pleasants County	Pleasants Co SO	Adult Female	1	0	0	0	1	0	2	0	2	3
County		Adult Male	4	4	0	0	8	1	3	1	5	13
		Juvenile Male	2	0	0	0	2	1	1	0	2	4

				Crimes	s Against	Persons		Cr	imes Aga	ainst Prop	erty	
			Assault Offenses	Forcible Sex Offenses	Murder	Other Crimes Against Persons	Total	Burglary/ B&E	Larceny	Other Crimes Against Property	Total	Total
Pleasants	Pleasants Co	Total	7	4	0	0	11	2	6	1	9	20
County	St Marys SP	Adult Female	9	0	0	0	9	2	4	3	9	18
		Adult Male	24	1	0	0	25	2	6	4	12	37
		Juvenile Female	3	0	0	0	3	0	0	2	2	5
		Juvenile Male	2	3	0	0	5	1	3	1	5	10
		Total	38	4	0	0	42	5	13	10	28	70
	г	otal	45	8	0	0	53	7	19	11	37	90
Pocahontas	Marlinton SP	Adult Female	13	0	0	1	14	3	8	9	20	34
County		Adult Male	46	3	0	0	49	11	17	24	52	101
		Juvenile Female	2	0	0	0	2	0	0	2	2	4
		Juvenile Male	0	0	0	0	0	0	6	3	9	9
		Total	61	3	0	1	65	14	31	38	83	148
	Pocahontas Co SO		3	0	0	0	3	0	0	2	2	5
		Adult Female	5	0	0	0	5	1	4	0	5	10
		Adult Male	13	0	0	0	13	2	9	5	16	29
		Juvenile Male	2	0	0	0	2	0	2	0	2	4
		Total	23	0	0	0	23	3	15	7	25	48
	Т	otal	84	3	0	1	88	17	46	45	108	196
Preston County	Kingwood PD	Adult Male	0	0	0	0	0	0	0	2	2	2
County		Total	0	0	0	0	0	0	0	2	2	2

				Crimes	s Against	t Persons		Cr	imes Ag	ainst Prop	erty	
			Assault Offenses	Forcible Sex Offenses	Murder	Other Crimes Against Persons	Total	Burglary/ B&E	Larceny	Other Crimes Against Property	Total	Total
Preston	Kingwood SP		0	1	0	0	1	0	0	0	0	1
County		Adult Female	26	1	0	0	27	2	56	20	78	105
		Adult Male	59	5	0	2	66	16	34	38	88	154
		Juvenile Female	4	0	0	0	4	0	3	0	3	7
		Juvenile Male	6	1	0	0	7	2	1	6	9	16
		Total	95	8	0	2	105	20	94	64	178	283
	Preston Co SO		0	0	0	0	0	0	0	2	2	2
	30	Adult Female	19	0	0	0	19	5	11	8	24	43
		Adult Male	50	3	0	0	53	21	27	19	67	120
		Juvenile Female	0	0	0	0	0	2	0	0	2	2
		Juvenile Male	0	1	0	0	1	3	1	3	7	8
		Total	69	4	0	0	73	31	39	32	102	175
	Reedsville PD	Adult Female	0	0	0	0	0	0	1	0	1	1
	FD	Total	0	0	0	0	0	0	1	0	1	1
	Т	otal	164	12	0	2	178	51	134	98	283	461
Putnam	Eleanor PD	Adult Male	1	0	0	0	1	0	1	0	1	2
County		Juvenile Female	1	0	0	0	1	0	0	0	0	1
		Juvenile Male	0	0	0	0	0	1	0	0	1	1
		Total	2	0	0	0	2	1	1	0	2	4
	Hurricane PD	Adult Female	8	0	0	0	8	1	70	19	90	98

				Crimes	s Agains	t Persons		Cr	imes Ag	ainst Prop	erty	
			Assault Offenses	Forcible Sex Offenses	Murder	Other Crimes Against Persons	Total	Burglary/ B&E	Larceny	Other Crimes Against Property	Total	Total
Putnam	Hurricane PD	Adult Male	31	1	0	0	32	6	79	21	106	138
County		Juvenile Female	1	0	0	0	1	0	2	0	2	3
		Juvenile Male	3	1	0	0	4	1	2	6	9	13
		Total	43	2	0	0	45	8	153	46	207	252
	Putnam Co SO		7	0	0	0	7	16	111	43	170	177
	30	Adult Female	32	0	0	0	32	4	36	23	63	95
		Adult Male	108	5	0	1	114	22	128	61	211	325
		Juvenile Female	5	0	0	0	5	0	0	1	1	6
		Juvenile Male	4	1	0	0	5	1	1	2	4	9
		Total	156	6	0	1	163	43	276	130	449	612
	Winfield PD	Adult Female	3	0	0	0	3	1	1	6	8	11
		Adult Male	11	0	0	0	11	0	2	7	9	20
		Total	14	0	0	0	14	1	3	13	17	31
	Winfield SP	Adult Female	6	0	0	0	6	3	31	29	63	69
		Adult Male	31	5	0	0	36	10	36	39	85	121
		Juvenile Female	1	0	0	0	1	0	0	0	0	1
		Juvenile Male	0	1	0	0	1	0	2	0	2	3
		Total	38	6	0	0	44	13	69	68	150	194
	Г	otal	253	14	0	1	268	66	502	257	825	1,093
Raleigh	BCI - Beckley	Adult Male	0	0	0	0	0	0	0	2	2	2

				Crimes	s Against	Persons		Cr	imes Aga	ainst Prop	erty	
			Assault Offenses	Forcible Sex Offenses	Murder	Other Crimes Against Persons	Total	Burglary/ B&E	Larceny	Other Crimes Against Property	Total	Total
Raleigh	BCI - Beckley	Total	0	0	0	0	0	0	0	2	2	2
County	Beckley PD		1	0	0	0	1	0	0	0	0	1
		Adult Female	179	1	0	1	181	17	422	137	576	757
		Adult Male	455	23	1	10	489	64	366	235	665	1,154
		Juvenile Female	15	1	0	0	16	2	43	10	55	71
		Juvenile Male	38	2	0	0	40	8	22	18	48	88
		Total	688	27	1	11	727	91	853	400	1,344	2,071
	Beckley SP		1	0	0	0	1	0	0	1	1	2
		Adult Female	24	0	1	1	26	1	47	53	101	127
		Adult Male	95	12	2	1	110	32	95	144	271	381
		Juvenile Female	0	0	0	0	0	0	0	1	1	1
		Juvenile Male	8	0	0	0	8	1	5	1	7	15
		Total	128	12	3	2	145	34	147	200	381	526
	Mabscott PD	Adult Female	3	0	0	0	3	1	2	1	4	7
		Adult Male	16	0	0	0	16	4	6	6	16	32
		Total	19	0	0	0	19	5	8	7	20	39
	Raleigh Co SO		2	0	0	0	2	1	7	2	10	12
		Adult Female	129	0	0	0	129	28	122	76	226	355
		Adult Male	340	14	4	3	361	107	233	224	564	925
		Juvenile Female	6	0	0	0	6	1	8	3	12	18

				Crimes	s Against	t Persons		Cr	imes Aga	ainst Prop	erty	
			Assault Offenses	Forcible Sex Offenses	Murder	Other Crimes Against Persons	Total	Burglary/ B&E	Larceny	Other Crimes Against Property	Total	Total
Raleigh	Raleigh Co	Juvenile Male	16	1	0	3	20	9	20	6	35	55
County	SO	Total	493	15	4	6	518	146	390	311	847	1,365
	Sophia PD	Adult Female	2	0	0	0	2	0	8	4	12	14
		Adult Male	12	0	0	0	12	0	10	4	14	26
		Juvenile Female	0	0	0	0	0	2	0	2	4	4
		Juvenile Male	2	0	0	0	2	3	1	3	7	9
		Total	16	0	0	0	16	5	19	13	37	53
	Turnpike - Raleigh		0	0	0	0	0	0	4	7	11	11
	Raleigh	Adult Female	1	0	0	0	1	0	0	2	2	3
		Adult Male	2	0	0	0	2	0	4	6	10	12
		Total	3	0	0	0	3	0	8	15	23	26
		Total	1,347	54	8	19	1,428	281	1,425	948	2,654	4,082
Randolph County	Elkins PD	Adult Female	26	1	0	0	27	2	30	18	50	77
County		Adult Male	52	2	0	0	54	7	50	31	88	142
		Juvenile Female	2	0	0	0	2	0	0	2	2	4
		Juvenile Male	12	0	0	0	12	1	4	9	14	26
		Total	92	3	0	0	95	10	84	60	154	249
	Elkins SP	Adult Female	40	2	0	0	42	6	61	32	99	141
		Adult Male	81	11	0	3	95	23	87	66	176	271
		Juvenile Female	1	0	0	0	1	0	3	1	4	5

				Crimes	s Agains	Persons		Cr	imes Aga	ainst Prop	erty	
			Assault Offenses	Forcible Sex Offenses	Murder	Other Crimes Against Persons	Total	Burglary/ B&E	Larceny	Other Crimes Against Property	Total	Total
Randolph	Elkins SP	Juvenile Male	2	5	0	0	7	3	11	2	16	23
County		Total	124	18	0	3	145	32	162	101	295	440
	Randolph Co SO	Adult Female	21	0	0	0	21	3	7	2	12	33
	50	Adult Male	36	0	0	0	36	9	14	5	28	64
		Juvenile Female	0	0	0	0	0	0	2	0	2	2
		Juvenile Male	1	0	0	0	1	0	0	0	0	1
		Total	58	0	0	0	58	12	23	7	42	100
	г	otal	274	21	0	3	298	54	269	168	491	789
Ritchie County	Harrisville PD	Adult Female	0	0	0	0	0	0	1	0	1	1
County		Adult Male	2	0	0	0	2	0	1	2	3	5
		Total	2	0	0	0	2	0	2	2	4	6
	Harrisville SP		0	0	0	0	0	1	0	0	1	1
		Adult Female	11	0	0	0	11	0	0	2	2	13
		Adult Male	36	5	1	2	44	1	8	7	16	60
		Juvenile Male	0	0	0	0	0	1	1	1	3	3
		Total	47	5	1	2	55	3	9	10	22	77
	Ritchie Co SO	Adult Female	7	1	0	0	8	0	1	1	2	10
		Adult Male	20	1	0	0	21	3	3	10	16	37
		Total	27	2	0	0	29	3	4	11	18	47
	Г	otal	76	7	1	2	86	6	15	23	44	130

				Crimes	s Agains	t Persons		Cr	imes Ag	ainst Prop	erty	
			Assault Offenses	Forcible Sex Offenses	Murder	Other Crimes Against Persons	Total	Burglary/ B&E	Larceny	Other Crimes Against Property	Total	Total
Roane	Roane Co SO	Adult Female	10	0	0	0	10	0	7	2	9	19
County		Adult Male	32	3	2	1	38	0	15	5	20	58
		Juvenile Female	2	0	0	0	2	0	0	0	0	2
		Juvenile Male	6	0	0	0	6	0	0	0	0	6
		Total	50	3	2	1	56	0	22	7	29	85
	Spencer PD	Adult Female	6	0	0	0	6	0	59	3	62	68
		Adult Male	11	2	0	0	13	10	35	3	48	61
		Juvenile Female	3	0	0	0	3	0	4	1	5	8
		Juvenile Male	0	0	0	0	0	1	4	2	7	7
		Total	20	2	0	0	22	11	102	9	122	144
	Spencer SP	Adult Female	14	2	0	0	16	1	8	9	18	34
		Adult Male	26	3	0	2	31	3	12	42	57	88
		Juvenile Female	0	0	0	0	0	1	1	1	3	3
		Juvenile Male	0	0	0	0	0	0	0	16	16	16
		Total	40	5	0	2	47	5	21	68	94	141
	т	otal	110	10	2	3	125	16	145	84	245	370
Summers County	Hinton PD	Adult Female	21	0	0	0	21	3	10	23	36	57
Jounty		Adult Male	29	1	0	0	30	5	18	34	57	87
		Juvenile Male	3	0	0	0	3	0	0	2	2	5
		Total	53	1	0	0	54	8	28	59	95	149

				Crimes	s Agains [.]	t Persons		Cr	imes Aga	ainst Prop	erty	
			Assault Offenses	Forcible Sex Offenses	Murder	Other Crimes Against Persons	Total	Burglary/ B&E	Larceny	Other Crimes Against Property	Total	Total
Summers	Hinton SP	Adult Female	5	0	0	0	5	0	2	5	7	12
County		Adult Male	7	4	0	2	13	7	11	9	27	40
		Juvenile Male	0	0	0	0	0	0	1	0	1	1
		Total	12	4	0	2	18	7	14	14	35	53
	Summers Co SO	Adult Female	5	0	0	0	5	0	0	0	0	5
	30	Adult Male	12	0	0	0	12	1	0	3	4	16
		Total	17	0	0	0	17	1	0	3	4	21
	Т	otal	82	5	0	2	89	16	42	76	134	223
Taylor County	Grafton PD	Adult Female	5	0	0	0	5	0	3	0	3	8
County		Adult Male	14	0	0	0	14	2	5	3	10	24
		Juvenile Male	0	0	0	0	0	1	0	0	1	1
		Total	19	0	0	0	19	3	8	3	14	33
	Grafton SP	Adult Female	1	0	0	0	1	0	1	0	1	2
		Adult Male	10	0	0	0	10	0	0	1	1	11
		Total	11	0	0	0	11	0	1	1	2	13
	Taylor Co SO	Adult Male	1	0	0	0	1	0	0	2	2	3
		Total	1	0	0	0	1	0	0	2	2	3
	т	otal	31	0	0	0	31	3	9	6	18	49
Tucker	Parsons SP	Adult Female	9	0	0	0	9	0	3	5	8	17
County		Adult Male	25	2	0	0	27	0	6	10	16	43

				Crimes	s Agains [.]	t Persons		Cr	imes Ag	ainst Prop	erty	
			Assault Offenses	Forcible Sex Offenses	Murder	Other Crimes Against Persons	Total	Burglary/ B&E	Larceny	Other Crimes Against Property	Total	Total
Tucker	Parsons SP	Juvenile Female	2	0	0	0	2	0	0	0	0	2
County		Juvenile Male	9	0	0	0	9	0	2	1	3	12
		Total	45	2	0	0	47	0	11	16	27	74
	-	Fotal	45	2	0	0	47	0	11	16	27	74
Tyler	Sistersville PD	Adult Female	4	0	0	0	4	0	0	2	2	6
County	FD	Adult Male	6	0	0	0	6	1	2	5	8	14
		Juvenile Male	1	0	0	0	1	0	0	0	0	1
		Total	11	0	0	0	11	1	2	7	10	21
	Tyler Co SO	Adult Female	5	0	0	0	5	0	5	2	7	12
		Adult Male	10	3	0	0	13	4	9	11	24	37
		Juvenile Male	3	1	0	0	4	0	0	0	0	4
		Total	18	4	0	0	22	4	14	13	31	53
	-	Гotal	29	4	0	0	33	5	16	20	41	74
Upshur County	Buckhannon PD	Adult Female	22	0	0	0	22	3	68	4	75	97
County		Adult Male	39	1	0	2	42	6	98	34	138	180
		Juvenile Female	2	0	0	0	2	0	5	0	5	7
		Juvenile Male	0	1	0	0	1	2	8	1	11	12
		Total	63	2	0	2	67	11	179	39	229	296
	Buckhannon SP	Adult Female	13	0	0	0	13	0	12	5	17	30
		Adult Male	33	4	0	1	38	13	31	36	80	118

				Crimes	s Against	Persons		Cr	imes Aga	ainst Prop	erty	
			Assault Offenses	Forcible Sex Offenses	Murder	Other Crimes Against Persons	Total	Burglary/ B&E	Larceny	Other Crimes Against Property	Total	Total
Upshur	Buckhannon	Juvenile Female	2	0	0	0	2	0	1	1	2	4
County	SP	Juvenile Male	3	0	0	0	3	2	3	2	7	10
		Total	51	4	0	1	56	15	47	44	106	162
	Upshur Co SO	Adult Female	10	0	0	0	10	1	1	6	8	18
	30	Adult Male	16	0	0	0	16	8	16	10	34	50
		Juvenile Female	6	0	0	0	6	0	0	0	0	6
		Juvenile Male	9	0	0	0	9	0	0	0	0	9
		Total	41	0	0	0	41	9	17	16	42	83
	Total		155	6	0	3	164	35	243	99	377	541
Wayne County	Fort Gay PD	Adult Female	2	0	0	0	2	0	2	1	3	5
County		Adult Male	3	0	0	0	3	0	2	1	3	6
		Total	5	0	0	0	5	0	4	2	6	11
	Kenova PD	Adult Female	6	0	0	0	6	1	17	3	21	27
		Adult Male	11	1	0	0	12	6	37	9	52	64
		Juvenile Male	0	0	0	0	0	0	2	0	2	2
		Total	17	1	0	0	18	7	56	12	75	93
	Wayne Co SO	Adult Female	12	0	0	0	12	9	8	6	23	35
		Adult Male	34	2	0	0	36	18	21	16	55	91
		Juvenile Female	2	0	0	0	2	1	0	2	3	5
		Juvenile Male	1	1	0	0	2	1	5	1	7	9


				Crimes	s Against	Persons		Cr				
			Assault Offenses	Forcible Sex Offenses	Murder	Other Crimes Against Persons	Total	Burglary/ B&E	Larceny	Other Crimes Against Property	Total	Total
Wayne	Wayne Co	Total	49	3	0	0	52	29	34	25	88	140
County	Wayne SP	Adult Female	23	0	1	0	24	3	24	21	48	72
		Adult Male	68	4	2	0	74	14	61	26	101	175
		Juvenile Female	2	0	0	0	2	1	1	1	3	5
		Juvenile Male	2	1	0	0	3	6	7	3	16	19
		Total	95	5	3	0	103	24	93	51	168	271
	Total		166	9	3	0	178	60	187	90	337	515
Webster County	Upperglade SP	Adult Female	9	0	0	0	9	3	3	2	8	17
County		Adult Male	40	5	0	0	45	6	9	13	28	73
		Juvenile Female	0	0	0	0	0	0	2	0	2	2
		Juvenile Male	4	0	0	0	4	0	1	2	3	7
		Total	53	5	0	0	58	9	15	17	41	99
	1	Total	53	5	0	0	58	9	15	17	41	99
Wetzel County	Hundred SP		0	0	0	0	0	0	0	1	1	1
County		Adult Female	8	0	0	0	8	4	4	7	15	23
		Adult Male	12	0	0	0	12	9	9	12	30	42
		Juvenile Male	3	0	0	0	3	0	0	0	0	3
		Total	23	0	0	0	23	13	13	20	46	69
	New Martinsville	Adult Male	3	0	0	0	3	0	1	0	1	4
	PD	Total	3	0	0	0	3	0	1	0	1	4

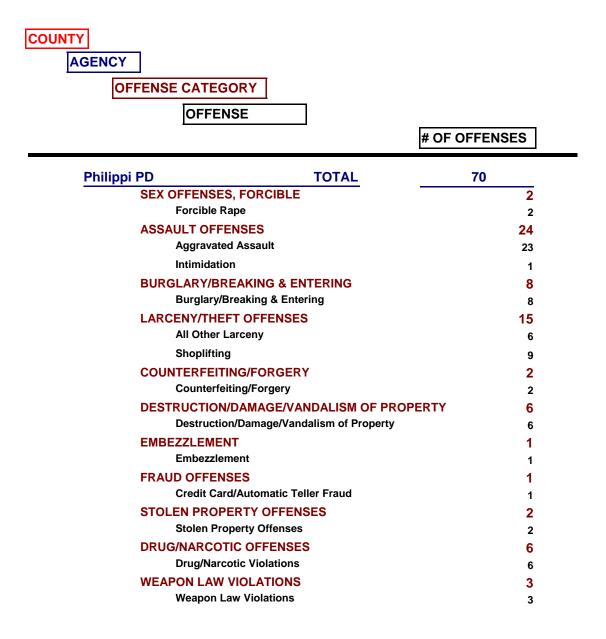
				Crimes	s Against	Persons		Cr	imes Ag	ainst Prop	erty	
			Assault Offenses	Forcible Sex Offenses	Murder	Other Crimes Against Persons	Total	Burglary/ B&E	Larceny	Other Crimes Against Property	Total	Total
Wetzel	Paden City	Adult Female	7	0	0	1	8	0	2	3	5	13
County	SP	Adult Male	21	5	0	0	26	4	8	5	17	43
		Total	28	5	0	1	34	4	10	8	22	56
	Wetzel Co SO	Adult Female	2	0	0	0	2	0	1	2	3	5
	30	Adult Male	15	1	0	3	19	1	1	5	7	26
		Total	17	1	0	3	21	1	2	7	10	31
	Total		71	6	0	4	81	18	26	35	79	160
Wirt County	Elizabeth SP		0	0	0	0	0	9	7	5	21	21
County		Adult Female	11	0	0	0	11	1	3	6	10	21
		Adult Male	30	1	0	1	32	10	9	14	33	65
		Juvenile Male	2	1	0	0	3	3	1	0	4	7
		Total	43	2	0	1	46	23	20	25	68	114
	Wirt Co SO	Adult Female	1	0	0	0	1	1	4	5	10	11
		Adult Male	6	0	0	1	7	0	7	13	20	27
		Juvenile Female	1	0	0	0	1	0	0	0	0	1
		Juvenile Male	1	0	0	0	1	0	0	2	2	3
		Total	9	0	0	1	10	1	11	20	32	42
	1	Total		2	0	2	56	24	31	45	100	156
Wood County	Parkersburg PD	Adult Female	108	3	0	2	113	27	145	77	249	362
county		Adult Male	415	24	0	11	450	92	239	203	534	984

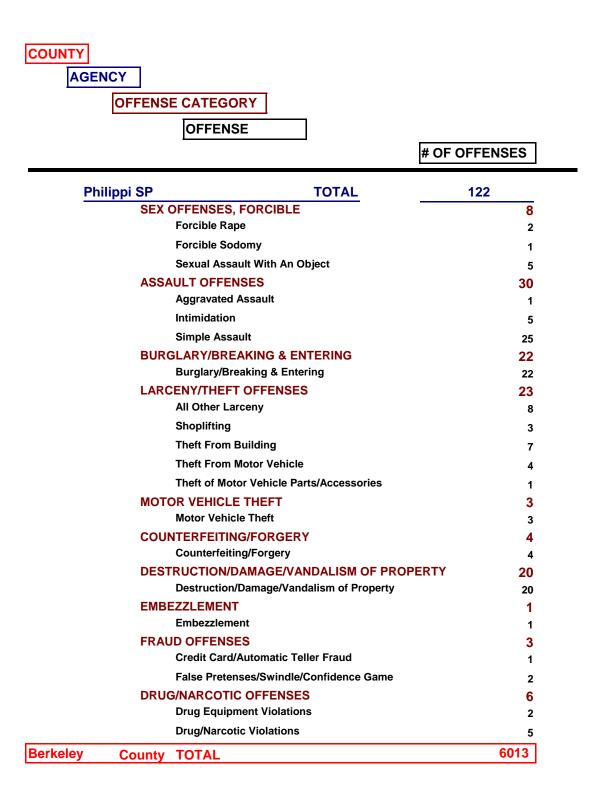
				Crimes	s Agains	Persons		Cr	imes Aga	ainst Prop	erty	
			Assault Offenses	Forcible Sex Offenses	Murder	Other Crimes Against Persons	Total	Burglary/ B&E	Larceny	Other Crimes Against Property	Total	Total
Wood	Parkersburg	Juvenile Female	26	0	0	0	26	3	19	4	26	52
County	PD	Juvenile Male	28	6	0	0	34	7	27	21	55	89
		Total	577	33	0	13	623	129	430	305	864	1,487
	Parkersburg SP		0	0	0	0	0	1	0	1	2	2
	58	Adult Female	10	0	0	0	10	1	16	18	35	45
		Adult Male	25	2	0	1	28	13	25	38	76	104
		Juvenile Female	0	0	0	0	0	0	0	2	2	2
		Juvenile Male	1	1	0	0	2	0	0	1	1	3
		Total	36	3	0	1	40	15	41	60	116	156
	Vienna PD		1	0	0	0	1	0	2	2	4	5
		Adult Female	17	0	0	0	17	1	43	26	70	87
		Adult Male	40	0	0	0	40	7	77	22	106	146
		Juvenile Female	3	1	0	0	4	0	41	0	41	45
		Juvenile Male	9	0	0	0	9	0	17	2	19	28
		Total	70	1	0	0	71	8	180	52	240	311
	Williamstown PD	Adult Female	8	0	0	0	8	1	1	0	2	10
		Adult Male	4	0	0	0	4	1	4	4	9	13
		Total	12	0	0	0	12	2	5	4	11	23
	Wood Co SO		1	0	0	0	1	0	0	0	0	1
		Adult Female	33	1	0	0	34	7	23	26	56	90

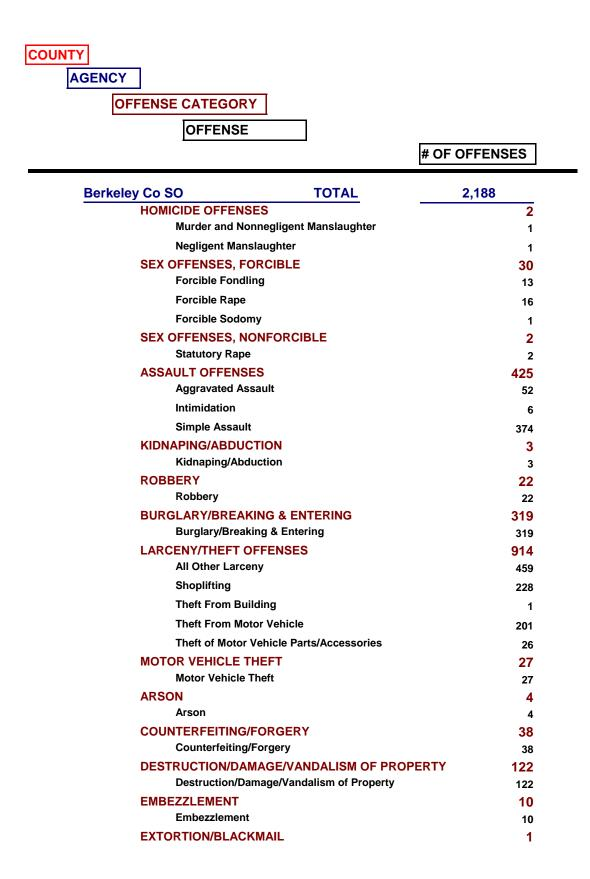
				Crimes	s Against	Persons		Crimes Against Property				
			Assault Offenses	Forcible Sex Offenses	Murder	Other Crimes Against Persons	Total	Burglary/ B&E	Larceny	Other Crimes Against Property	Total	Total
Wood	Wood Co SO	Adult Male	114	7	0	0	121	23	61	47	131	252
County		Juvenile Female	0	0	0	0	0	0	5	0	5	5
		Juvenile Male	9	2	0	0	11	3	7	12	22	33
		Total	157	10	0	0	167	33	96	85	214	381
	Total		852	47	0	14	913	187	752	506	1,445	2,358
Wyoming County	Jesse SP		1	0	0	0	1	0	0	1	1	2
County		Adult Female	7	0	0	1	8	1	3	5	9	17
		Adult Male	16	7	0	0	23	8	12	17	37	60
		Juvenile Male	0	3	0	0	3	0	0	0	0	3
		Total	24	10	0	1	35	9	15	23	47	82
	Oceana PD		0	0	0	0	0	0	1	0	1	1
		Adult Female	12	0	0	0	12	1	47	8	56	68
		Adult Male	29	0	0	0	29	9	63	26	98	127
		Juvenile Female	1	0	0	0	1	0	0	0	0	1
		Juvenile Male	3	0	0	0	3	0	1	4	5	8
		Total	45	0	0	0	45	10	112	38	160	205
	Wyoming Co SO	Adult Female	27	0	0	0	27	6	12	6	24	51
		Adult Male	76	3	1	1	81	35	36	23	94	175
		Juvenile Female	1	0	0	0	1	0	0	0	0	1
		Juvenile Male	1	0	0	0	1	0	1	0	1	2

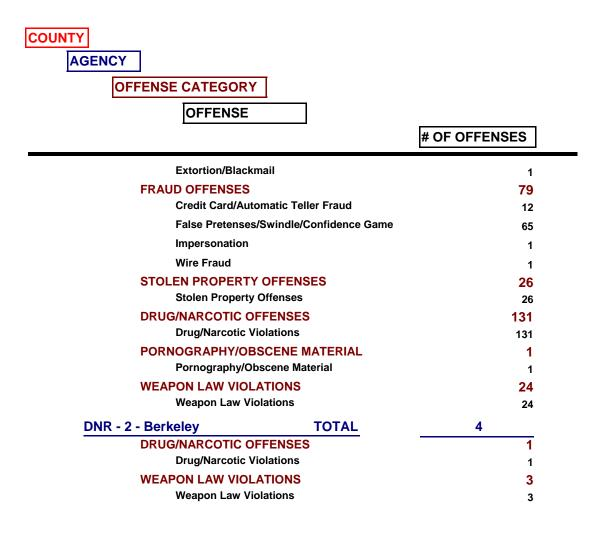
				Crimes	s Against	Persons		Cr				
			Assault Offenses	Forcible Sex Offenses	Murder	Other Crimes Against Persons	Total	Burglary/ B&E	Larceny	Other Crimes Against Property	Total	Total
Wyoming County	Wyoming Co	Total	105	3	1	1	110	41	49	29	119	229
County	Total		174	13	1	2	190	60	176	90	326	516
		Total	17,500	951	64	212	18,727	3,532	16,262	10,041	29,835	48,562

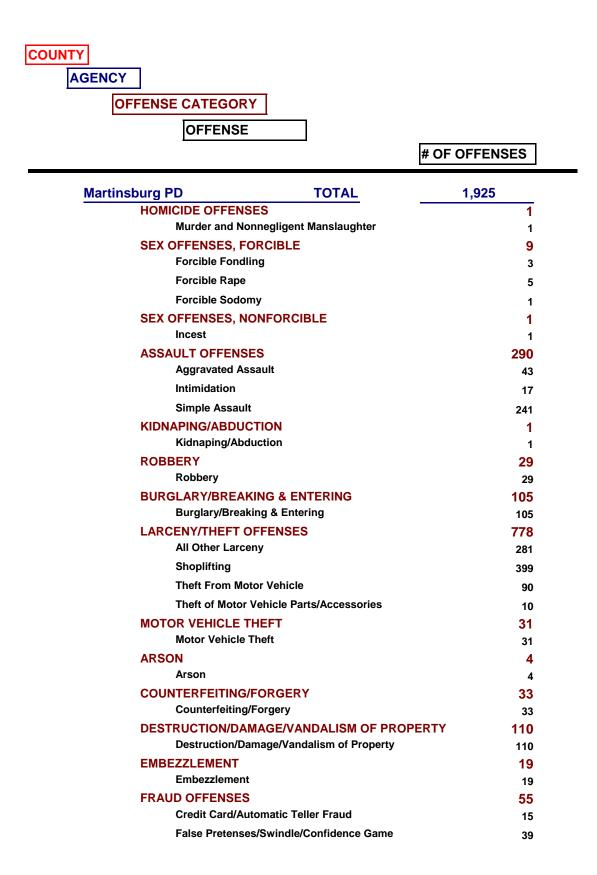


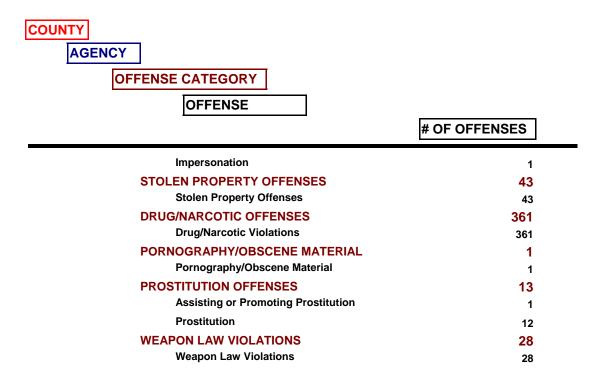


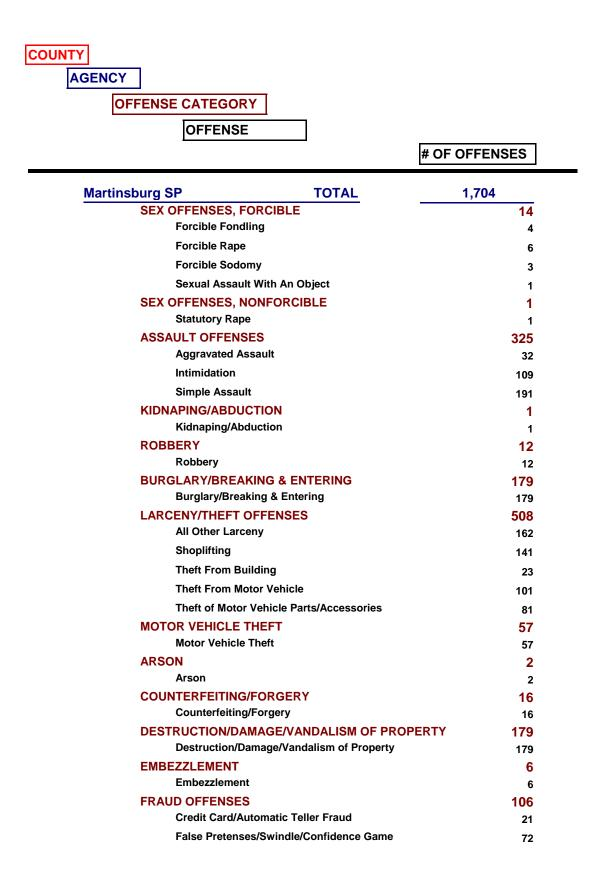


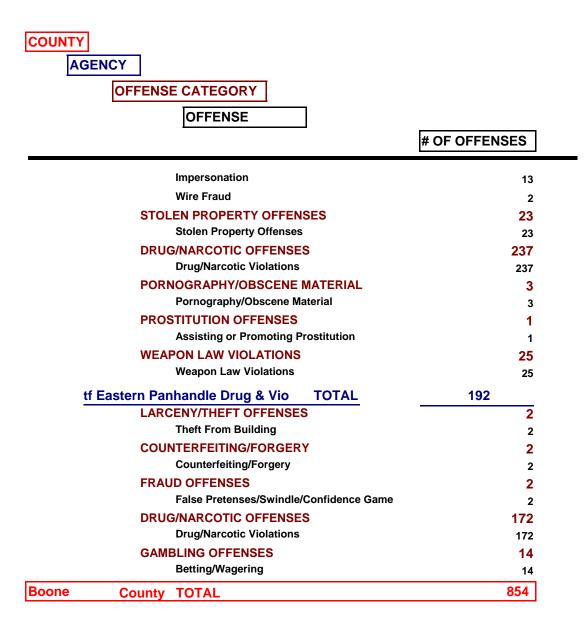


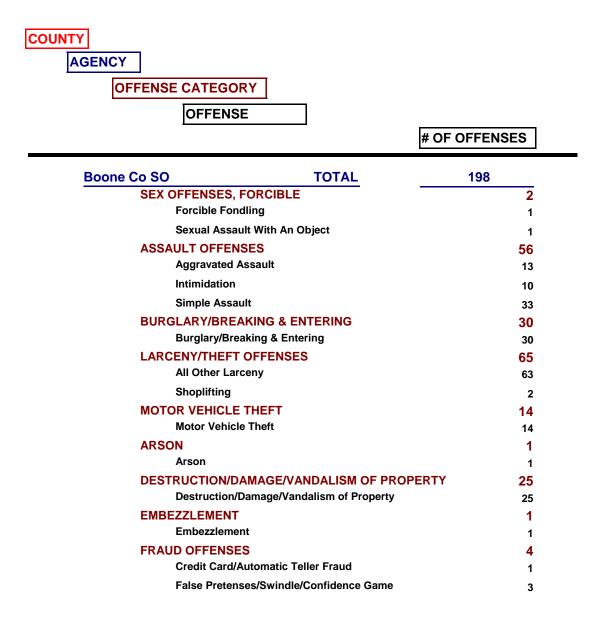


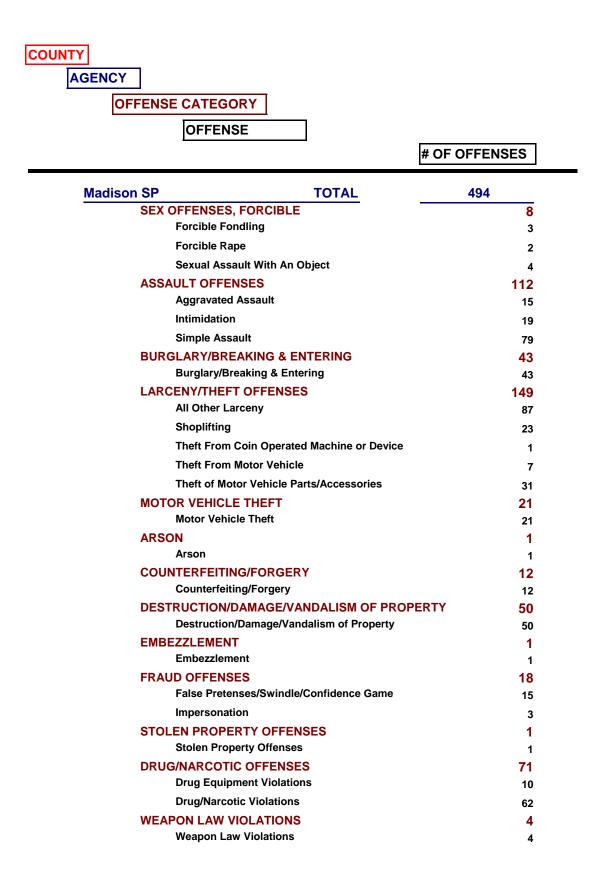


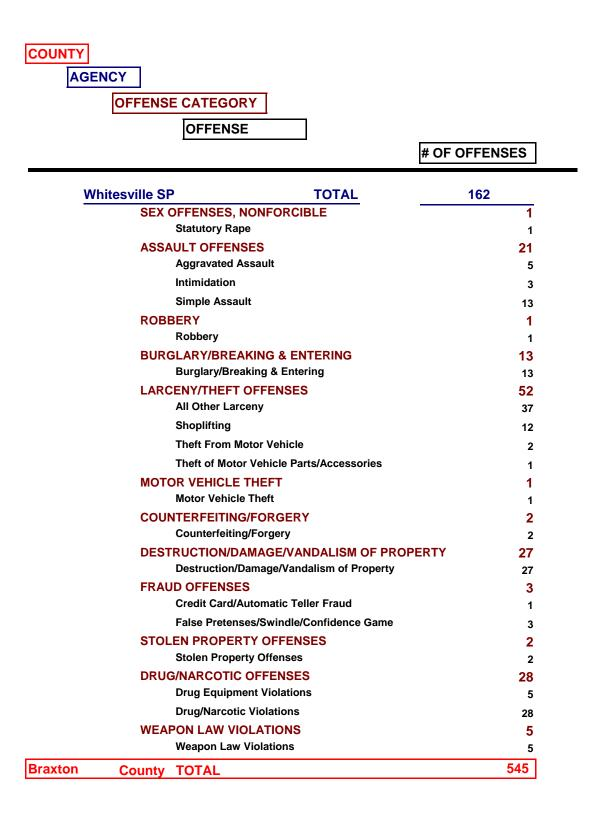


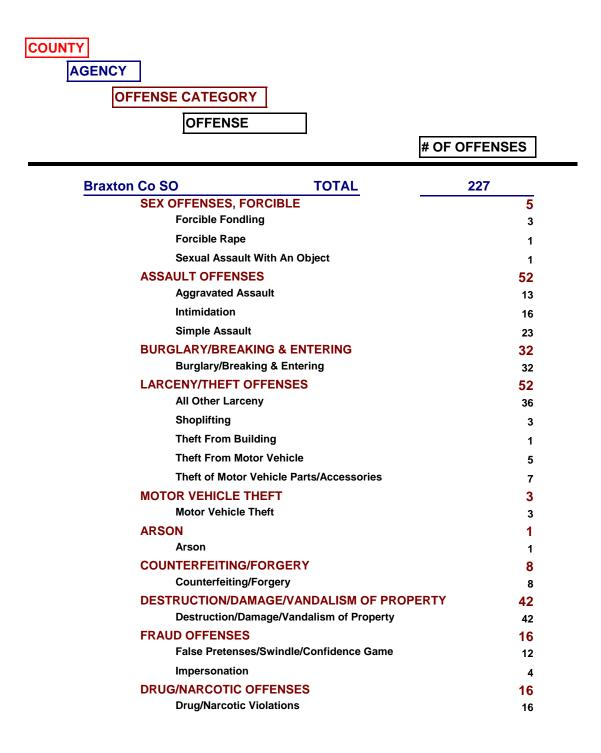


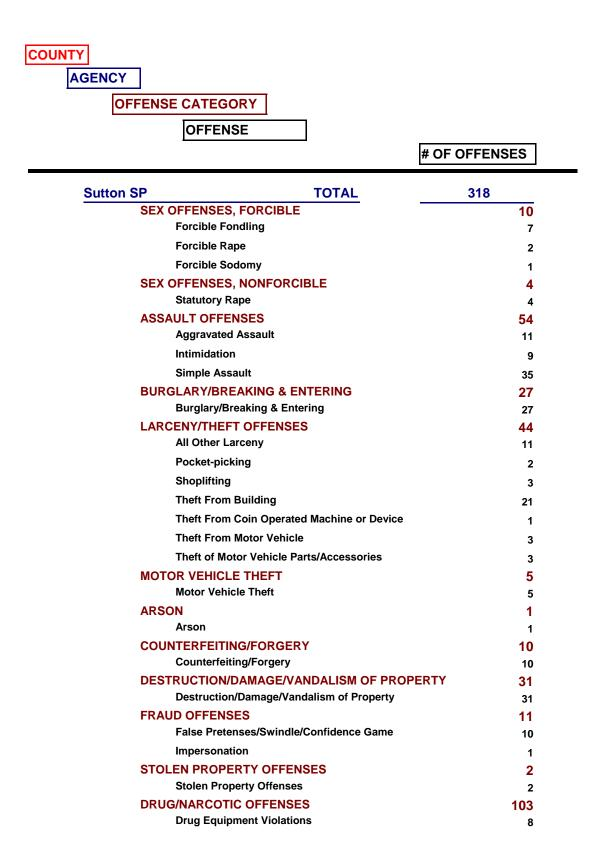


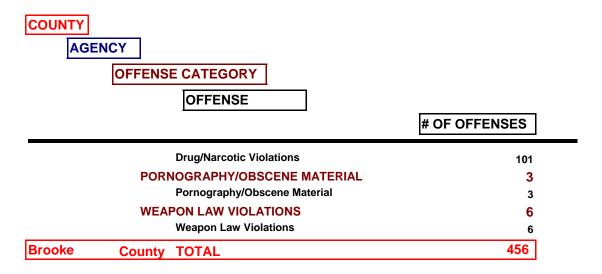


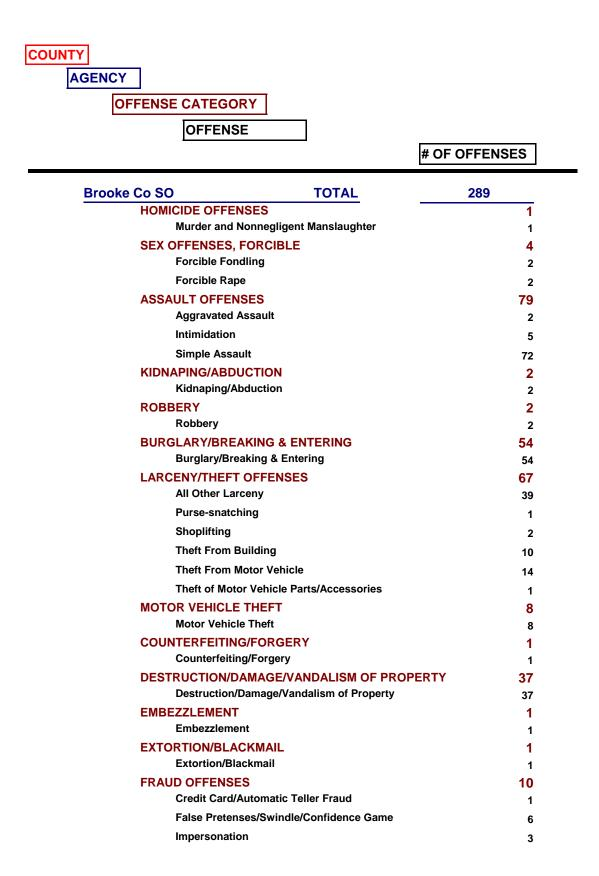


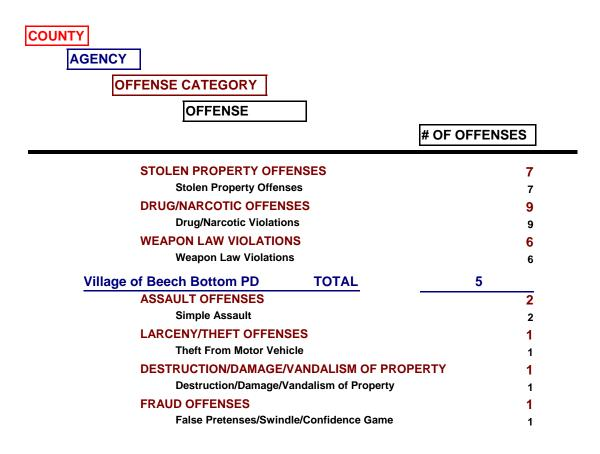


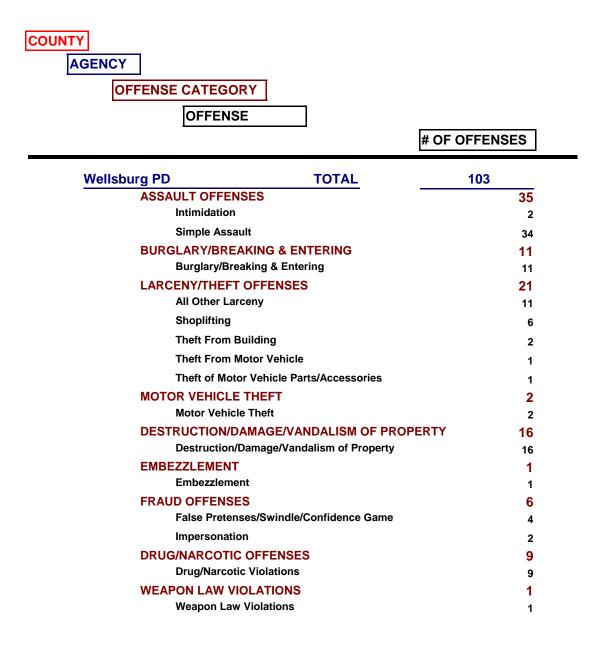


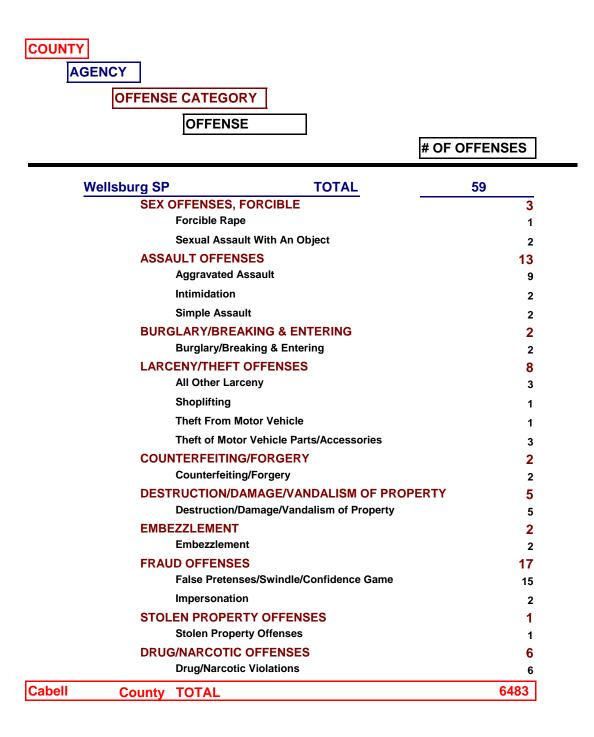


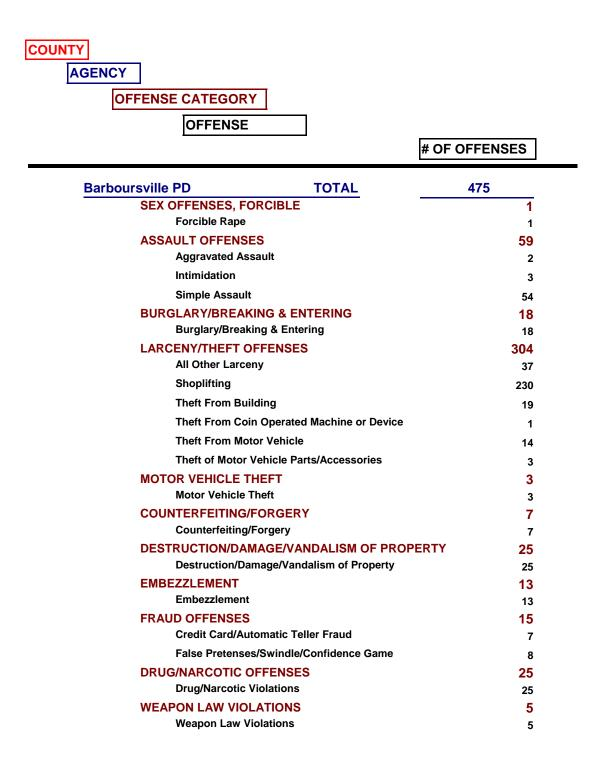


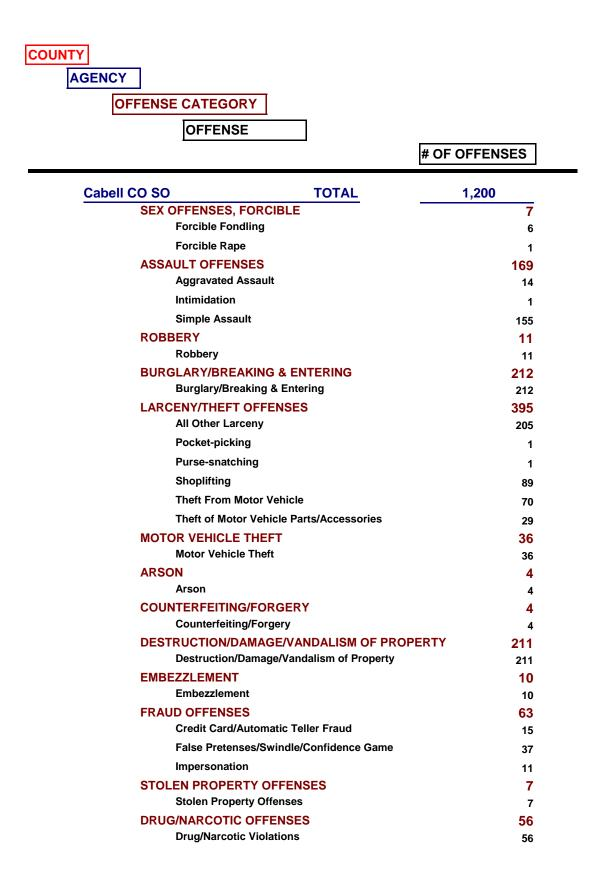


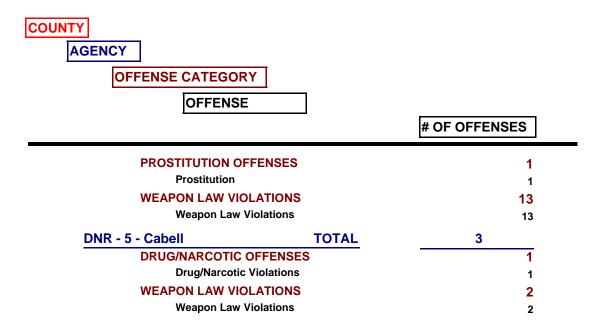


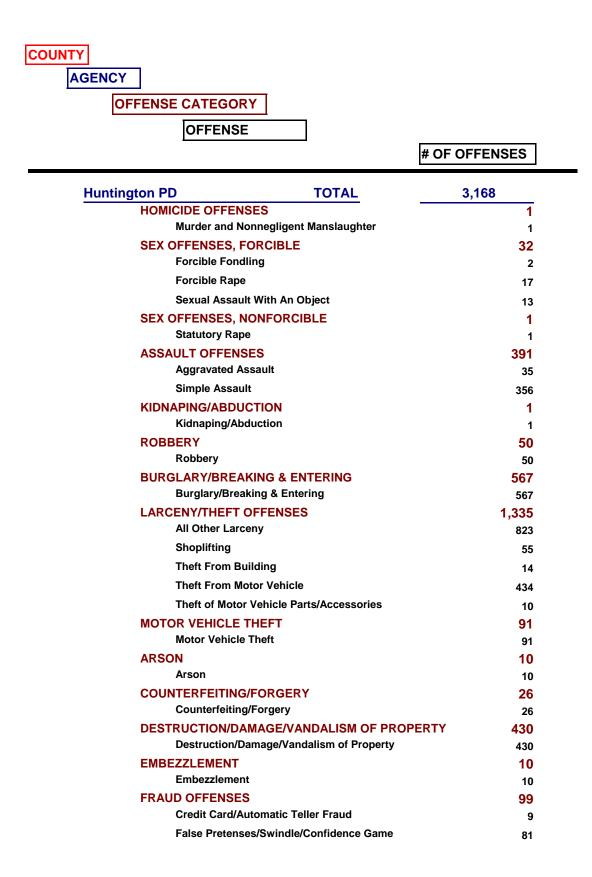


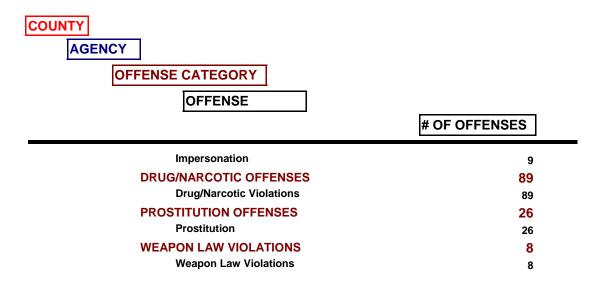


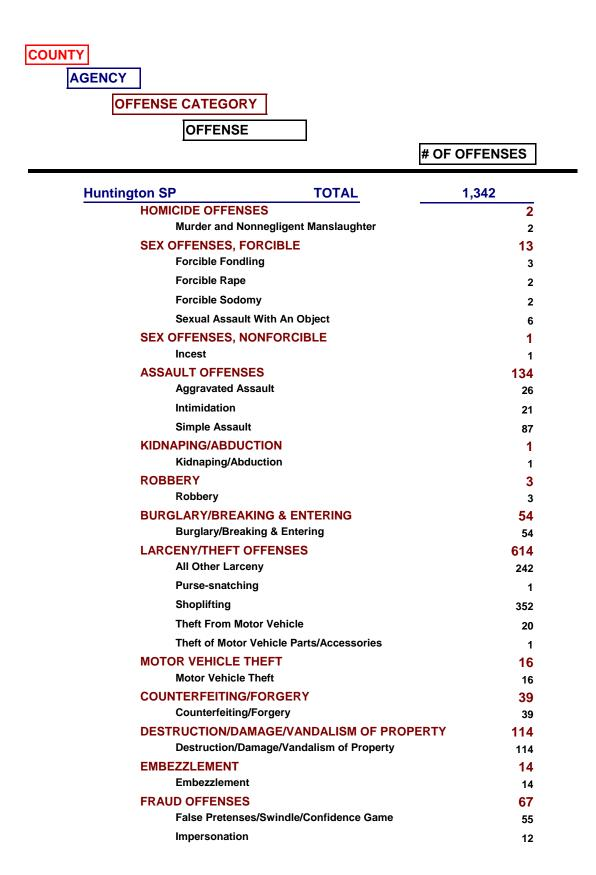


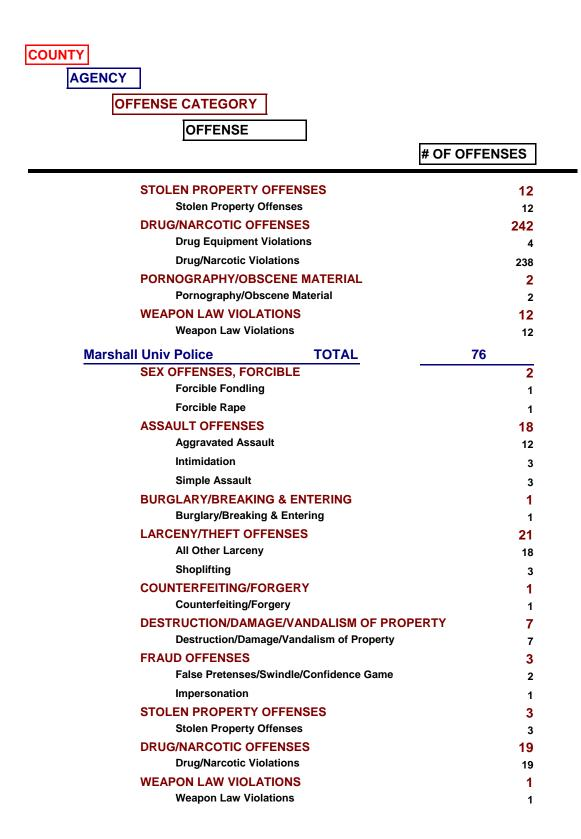


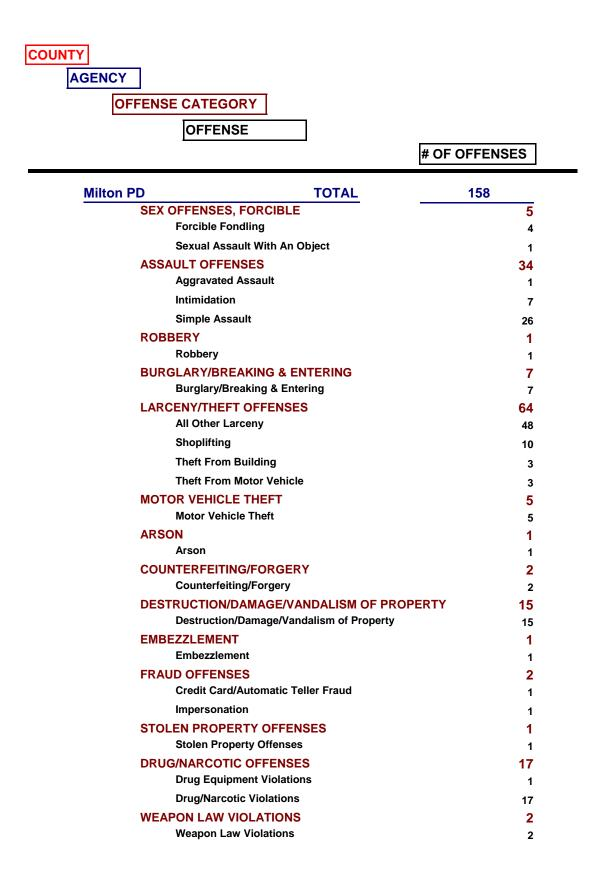







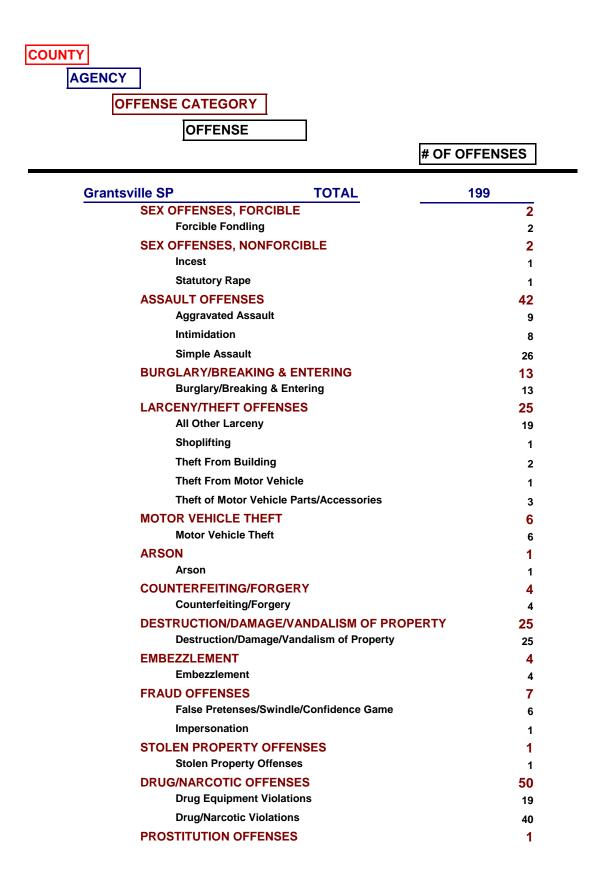


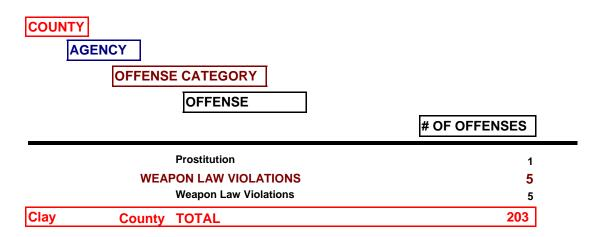


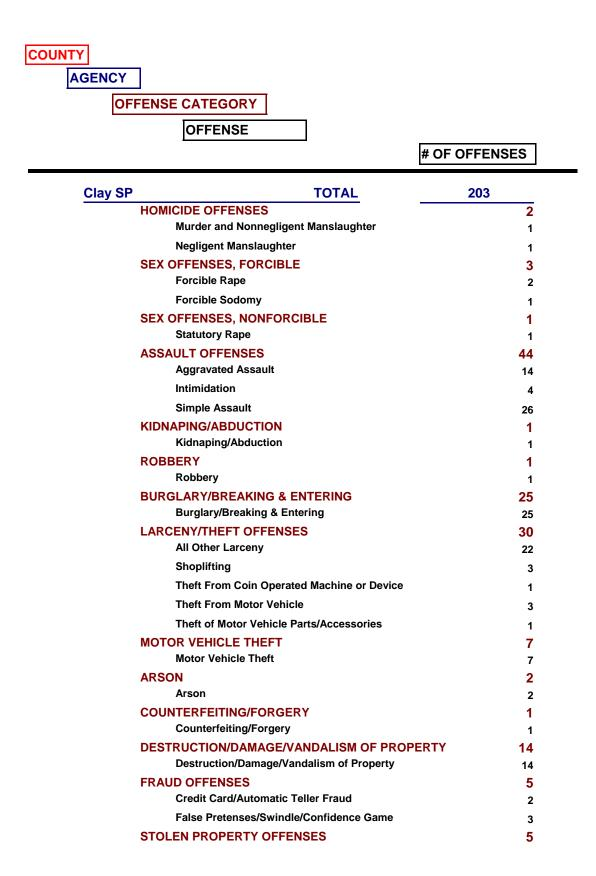


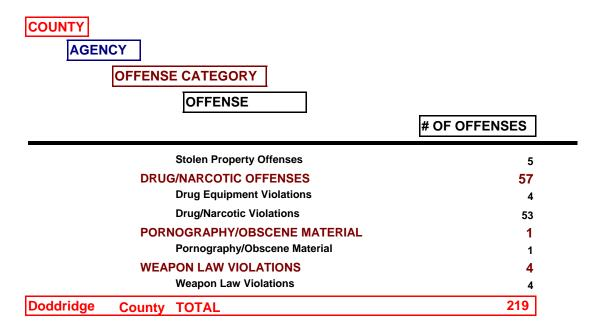
201	13
-----	----

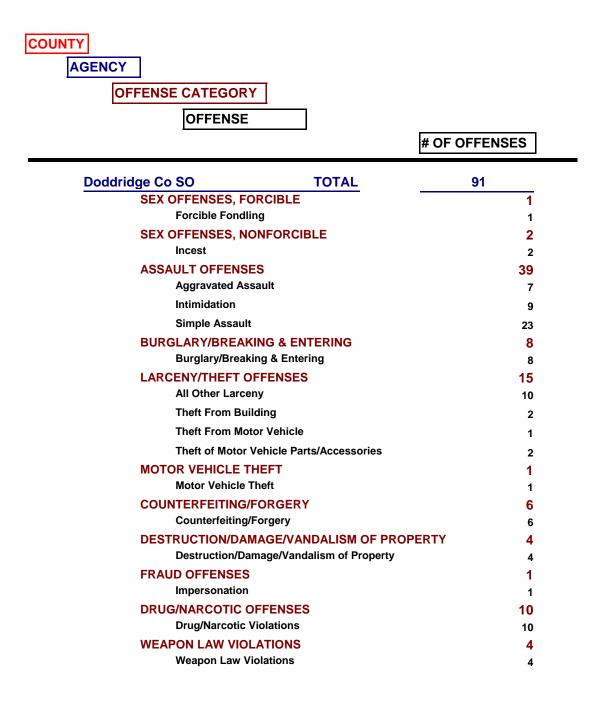


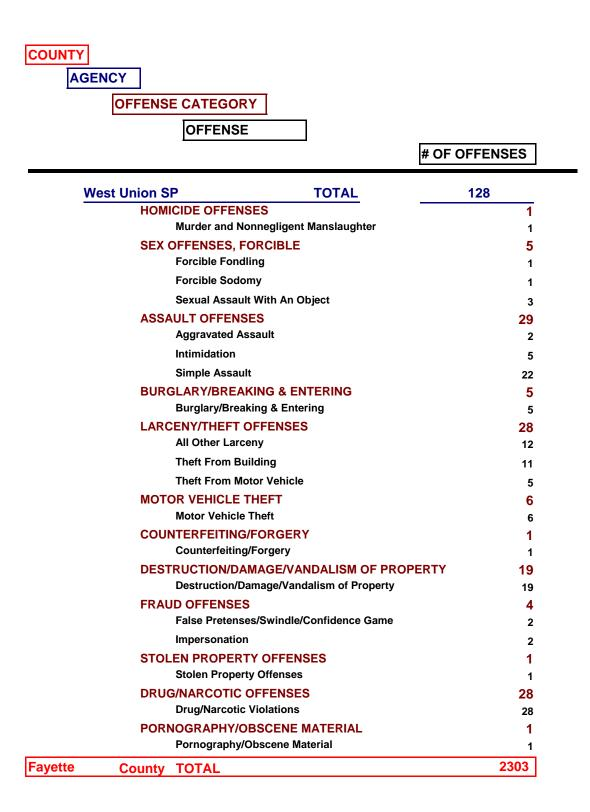


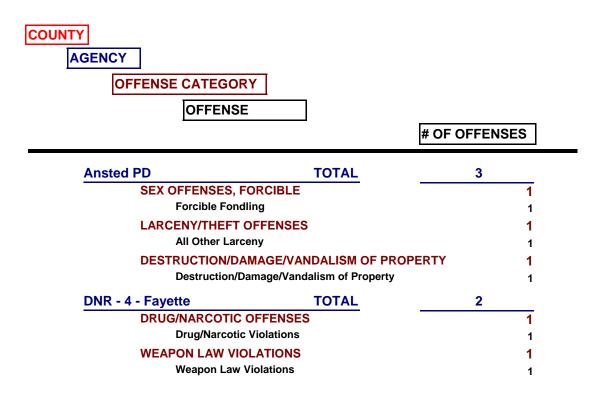


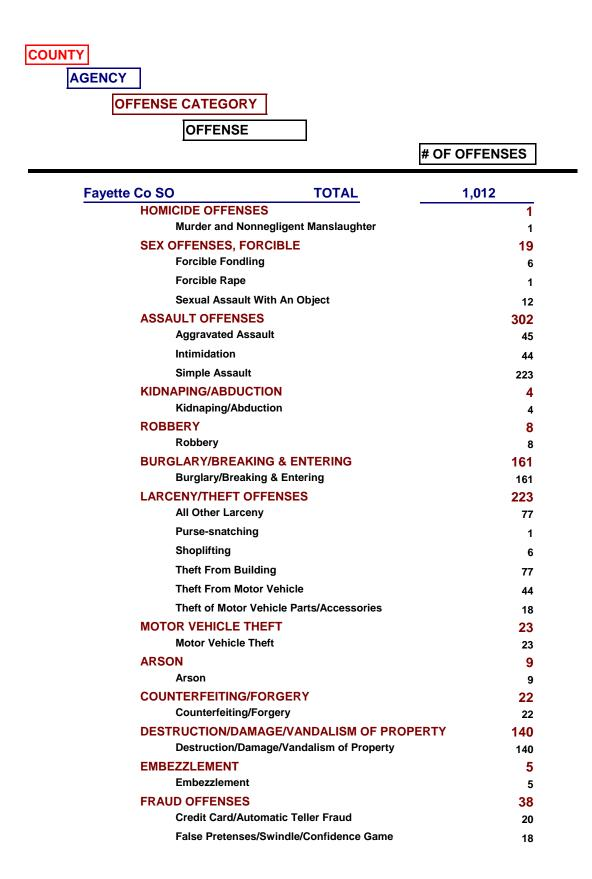


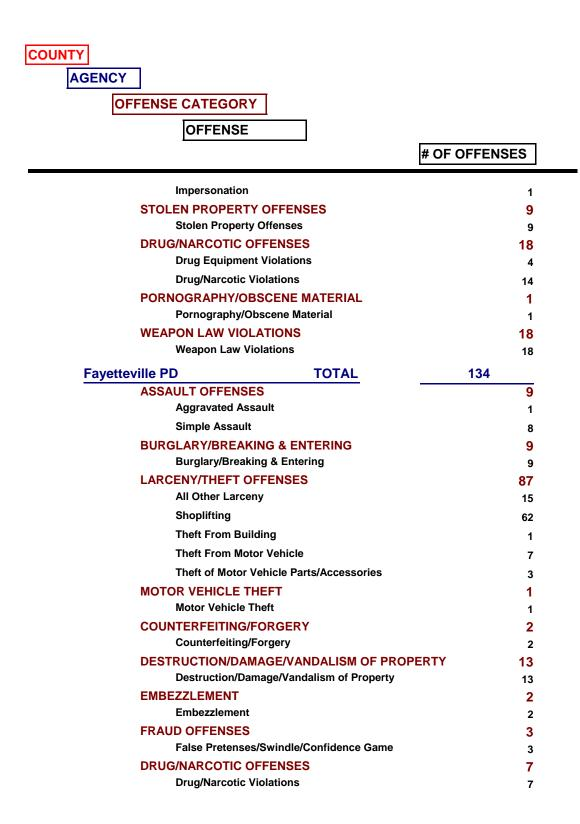


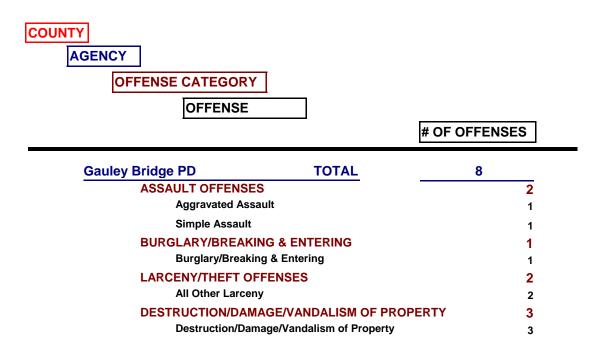


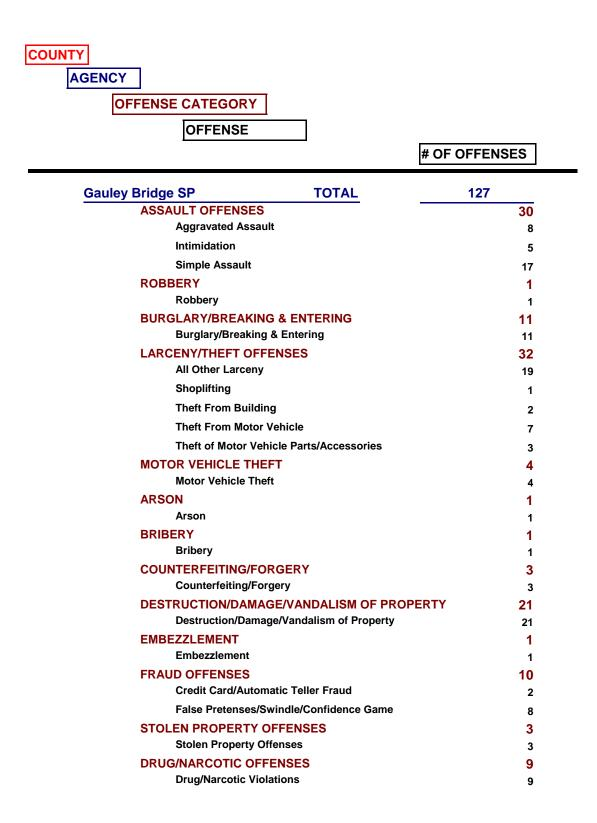





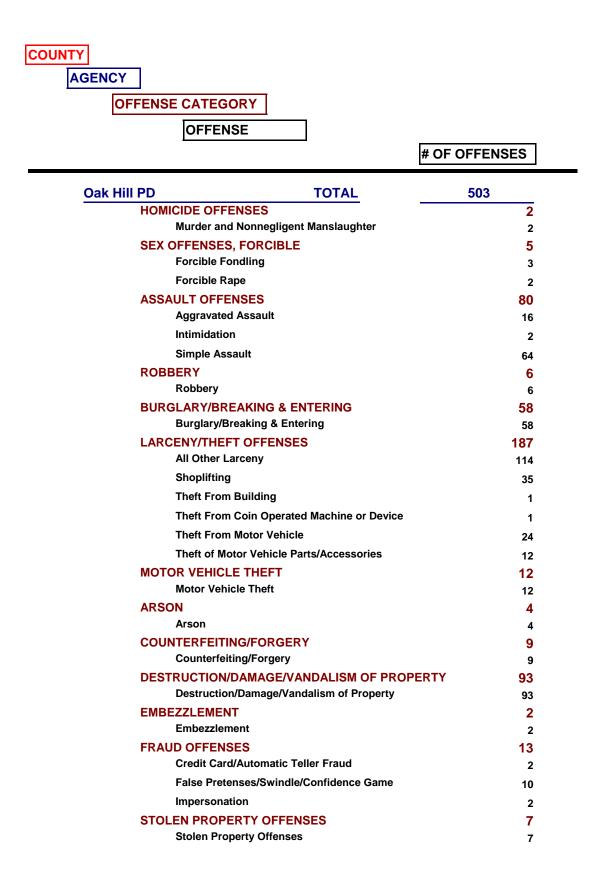


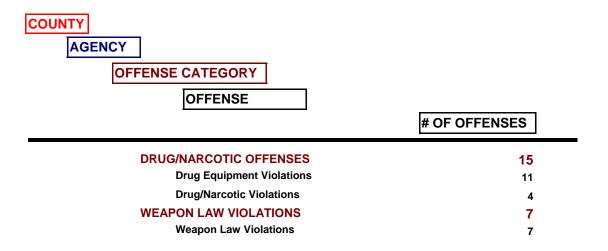


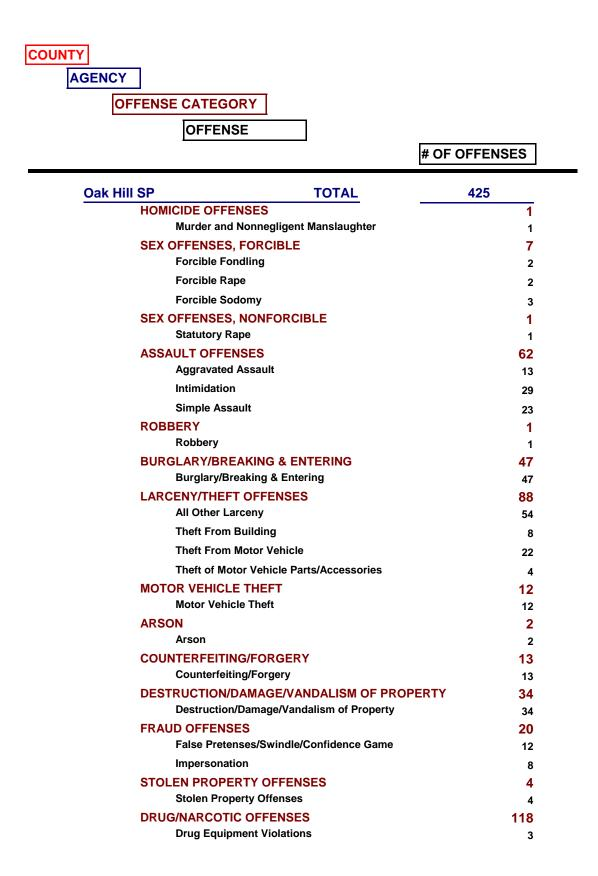


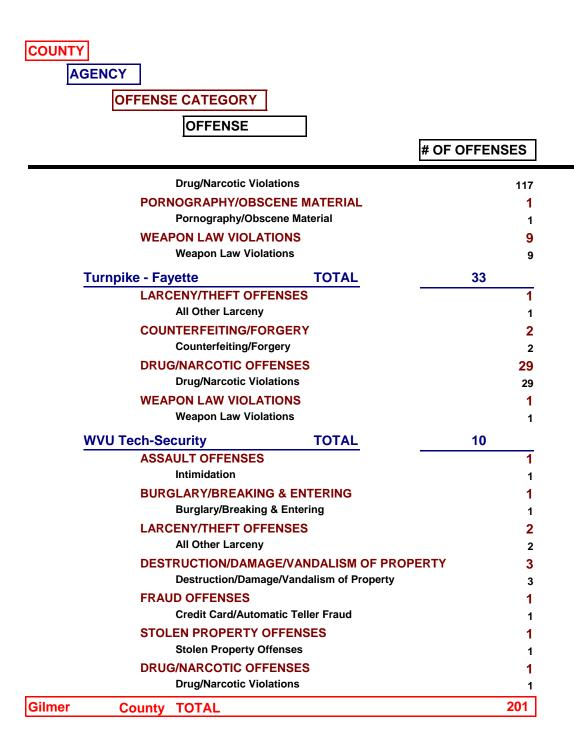





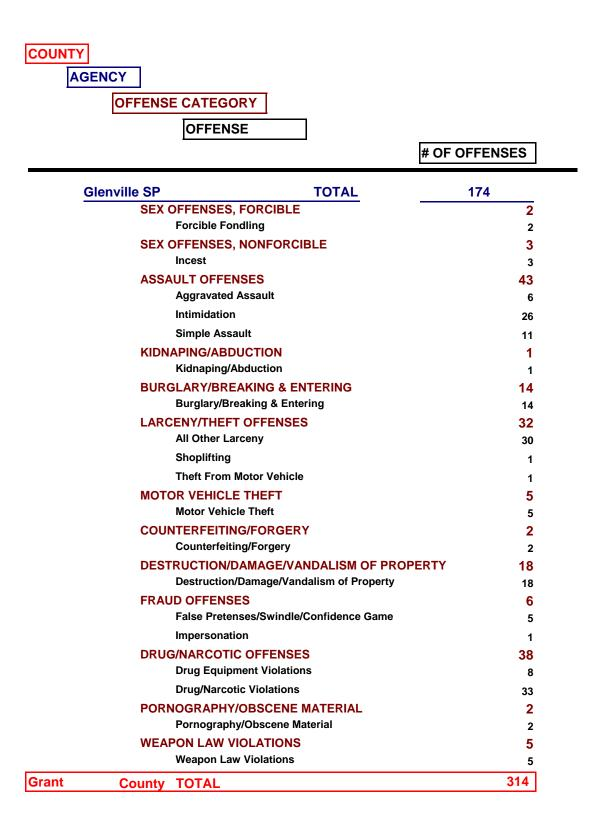


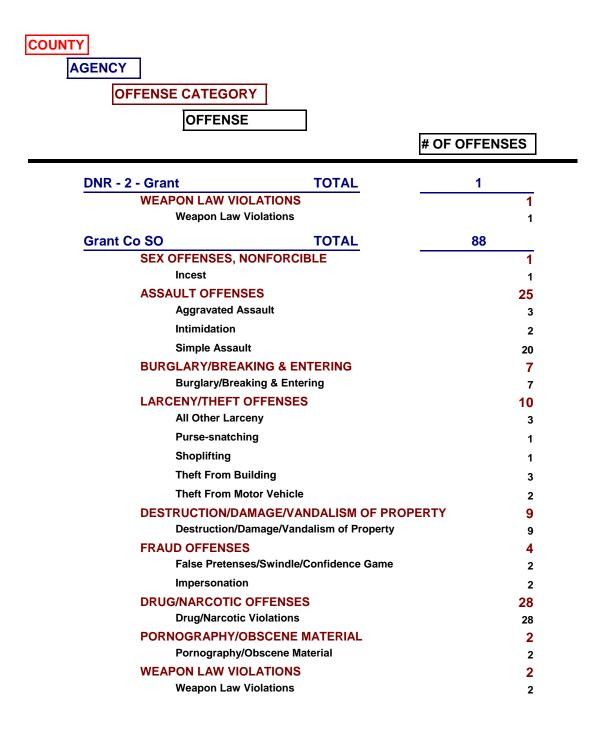


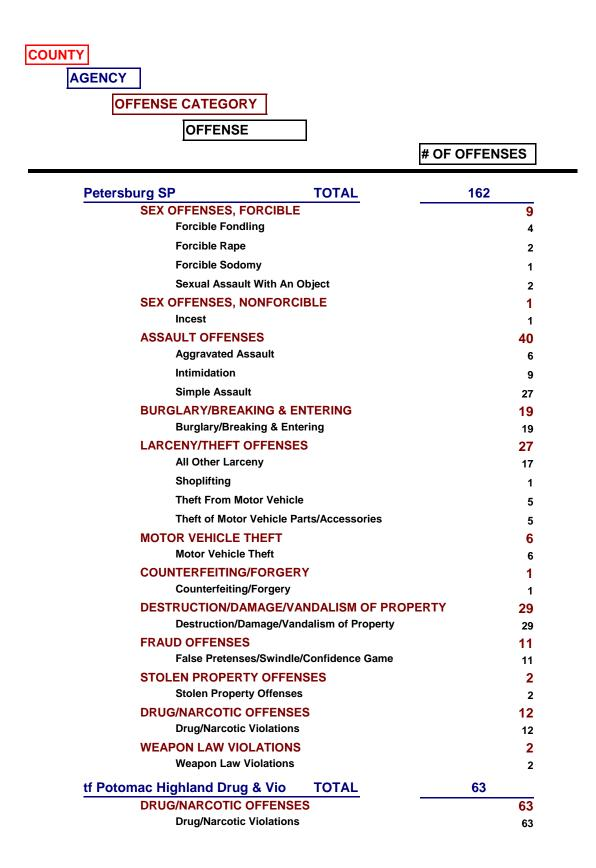


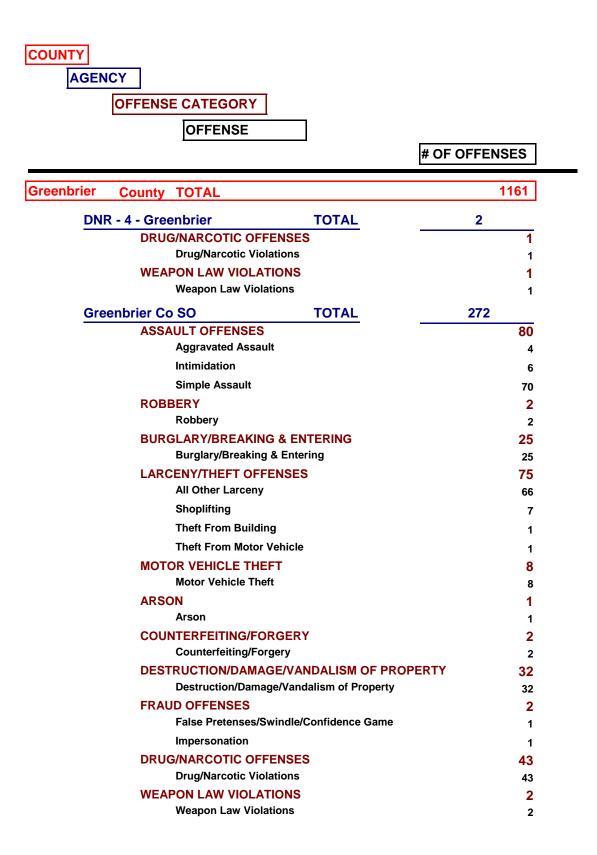


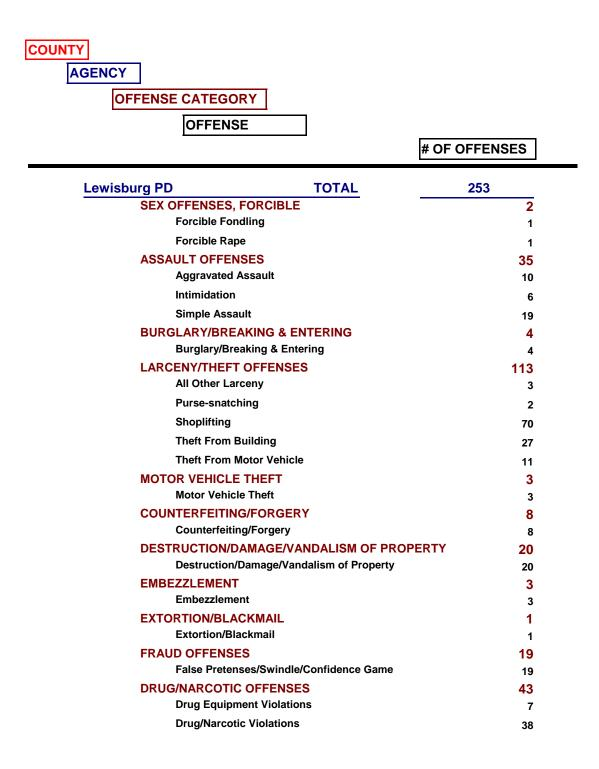


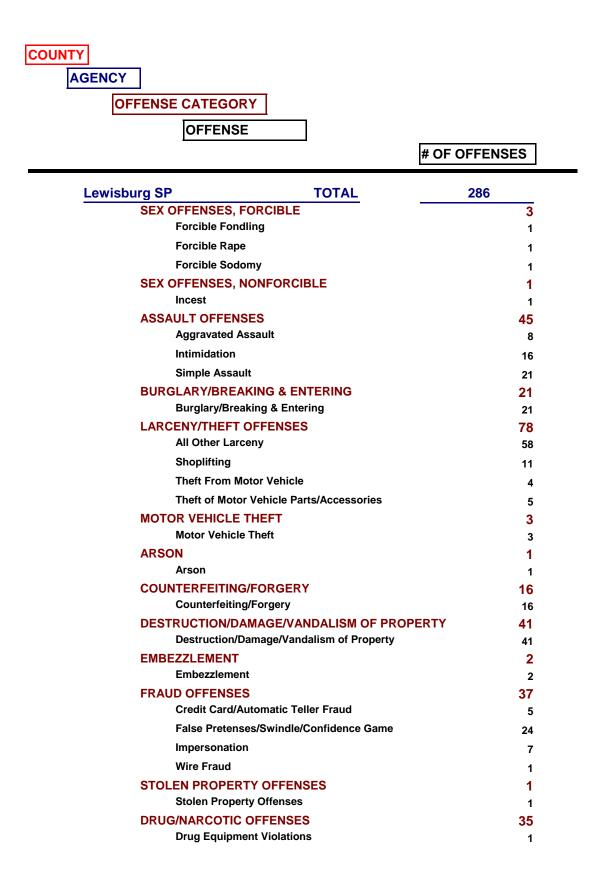


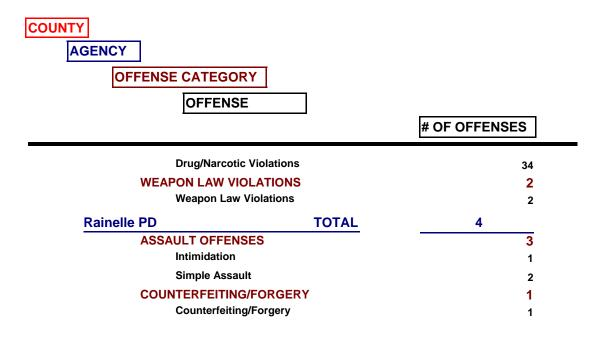


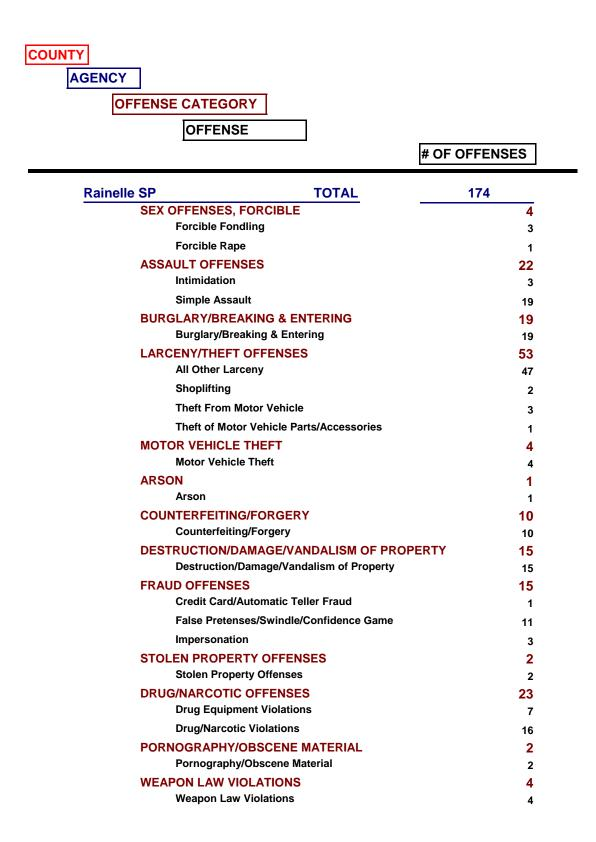


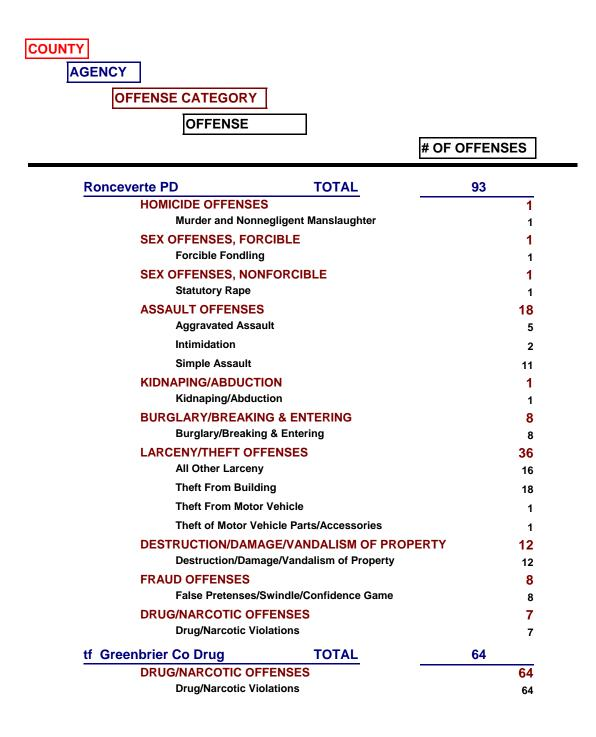




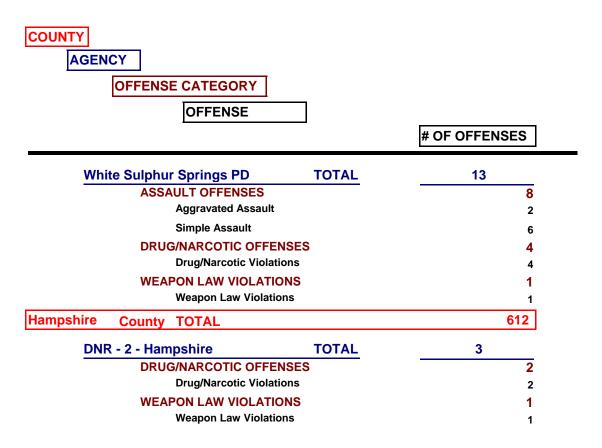


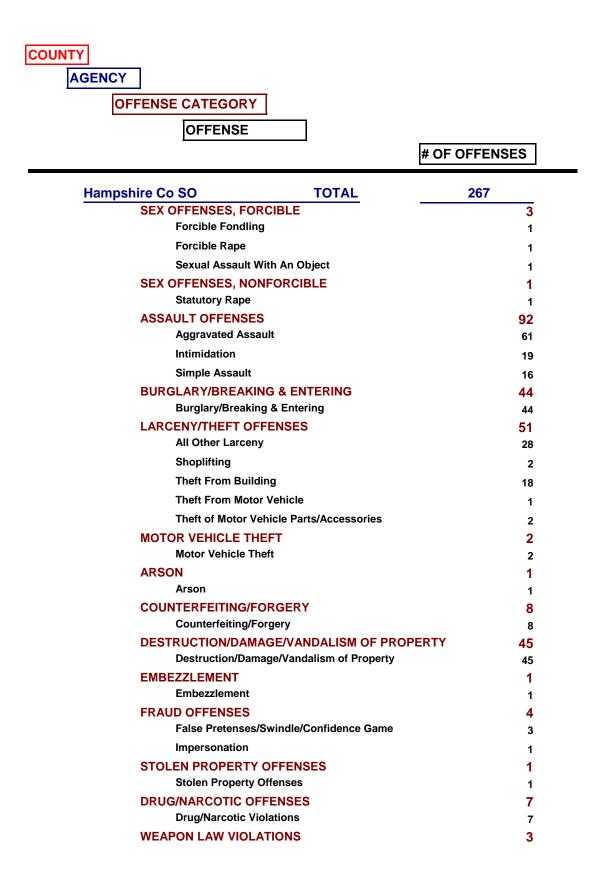





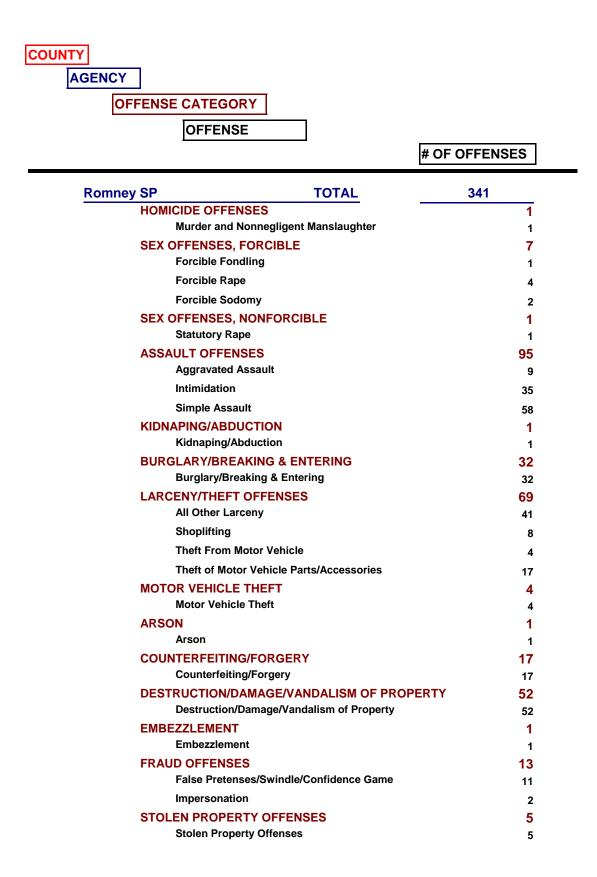


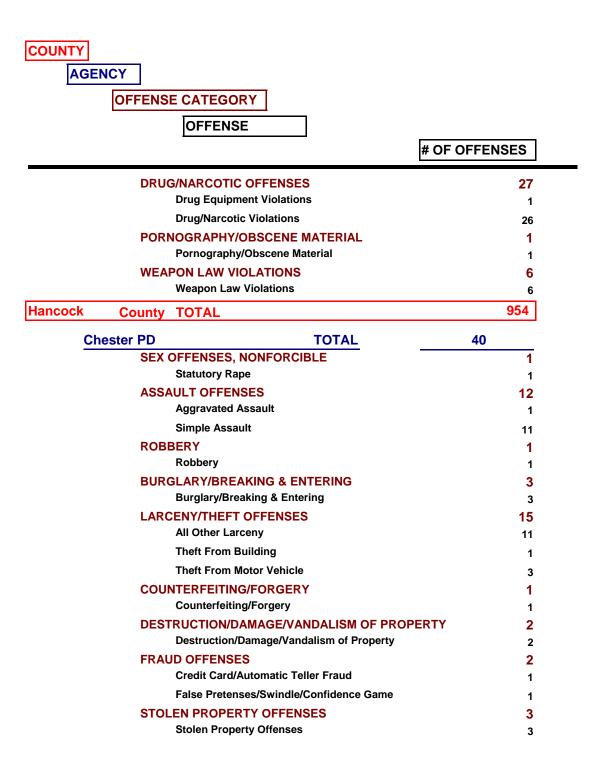
201	13
-----	----

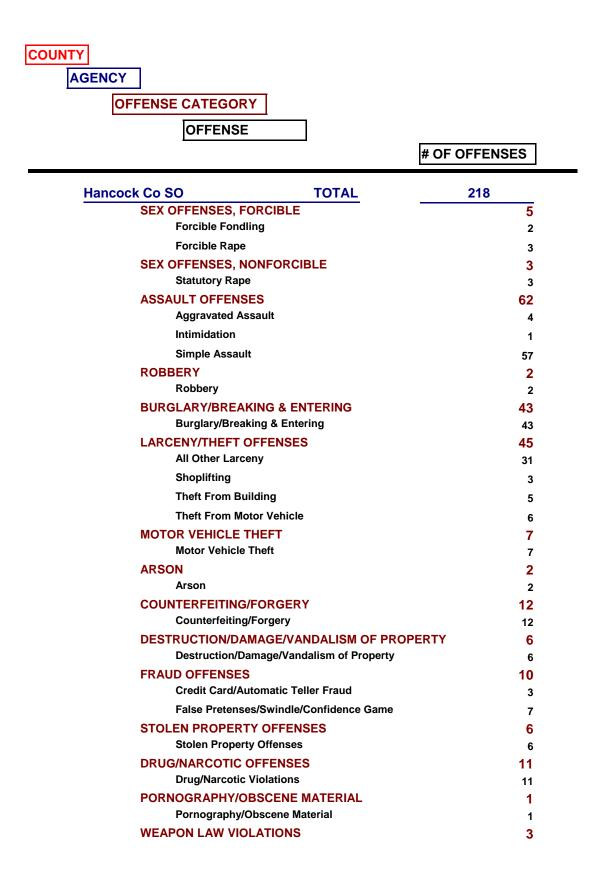


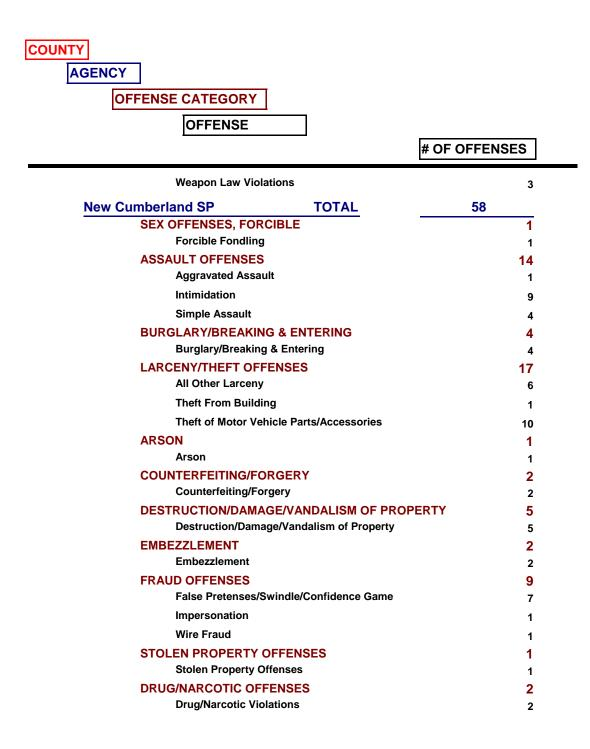


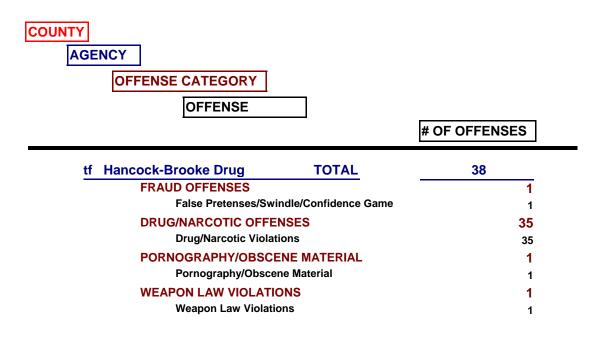


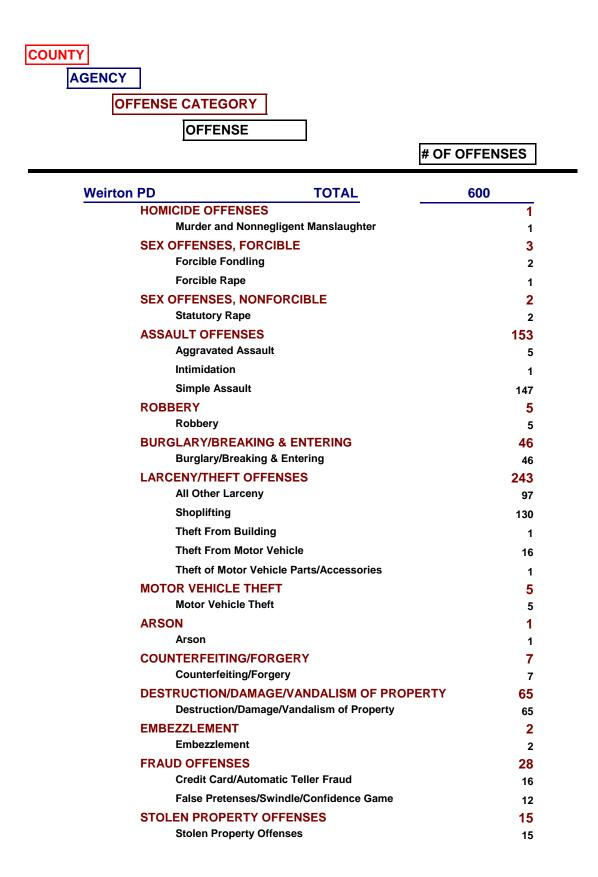


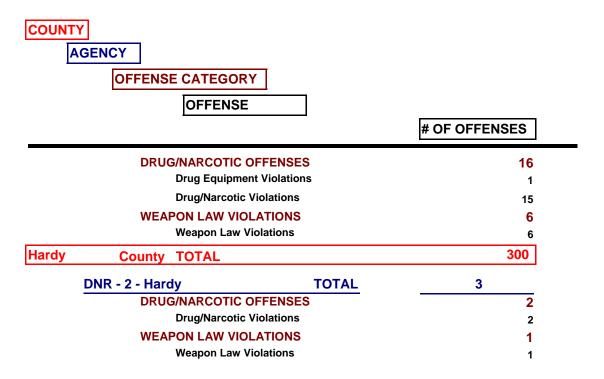


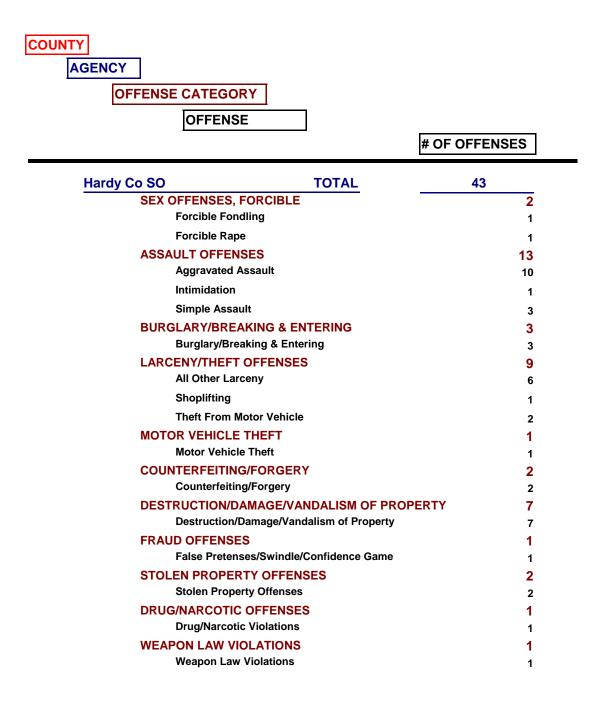


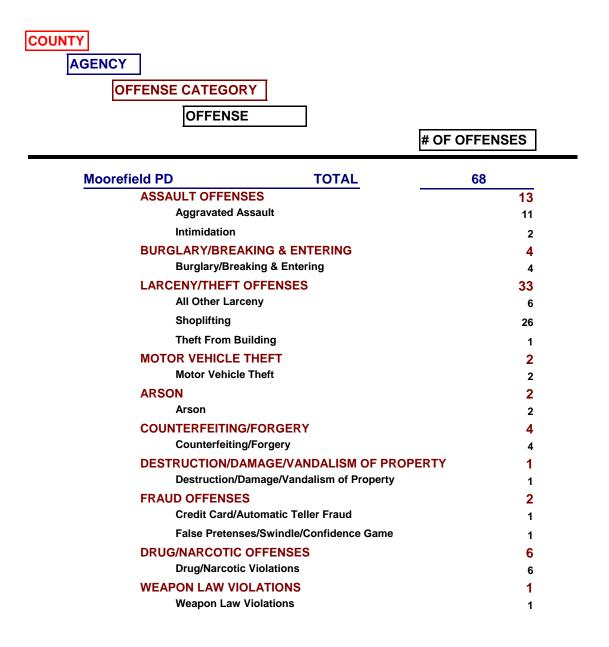


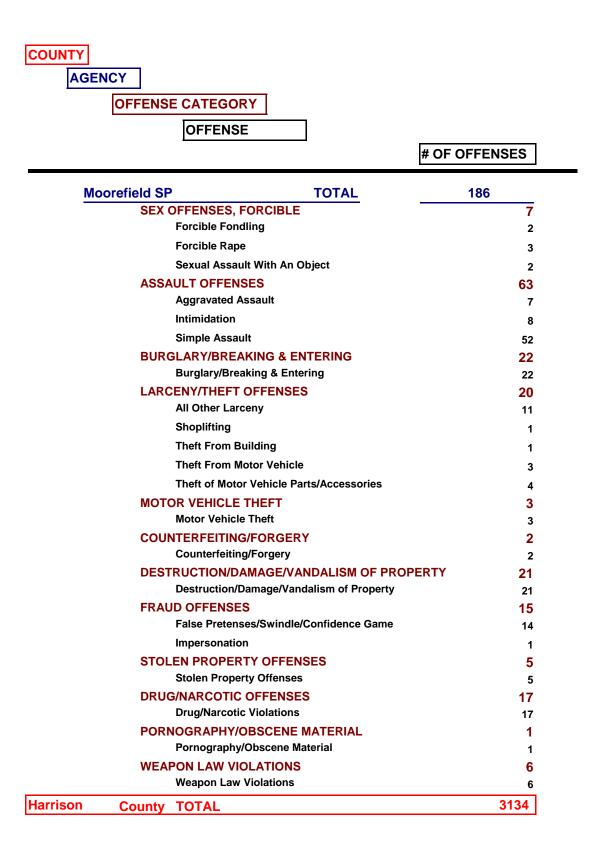


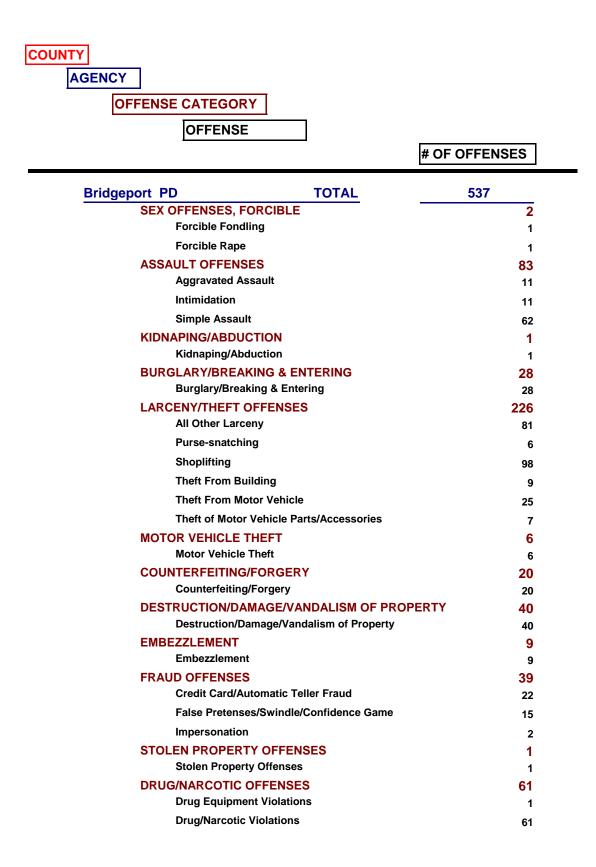




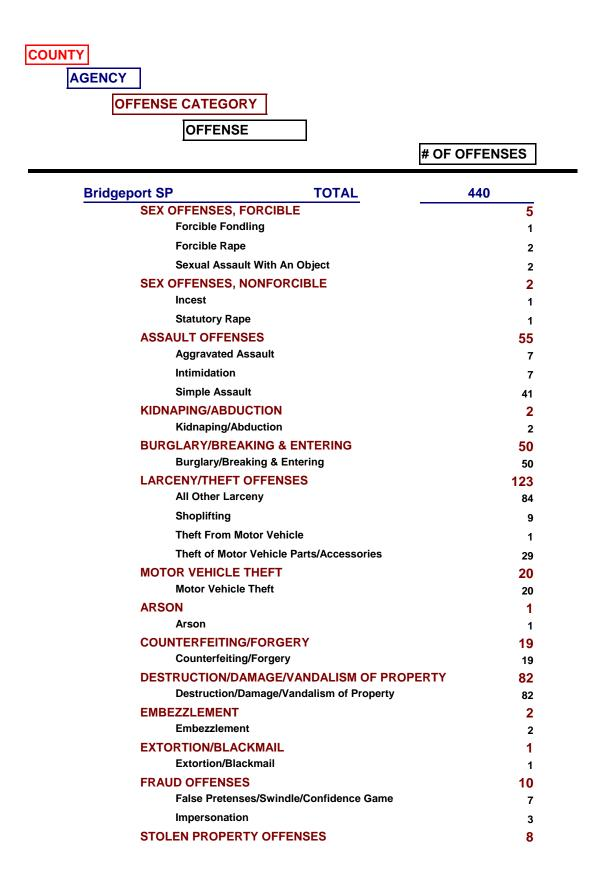


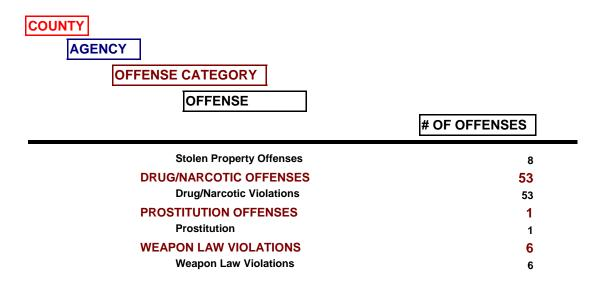


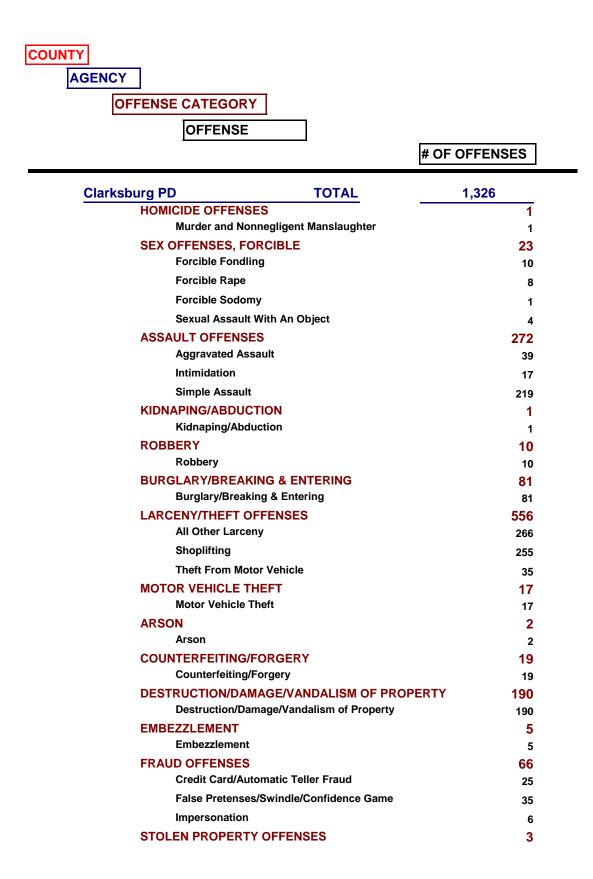




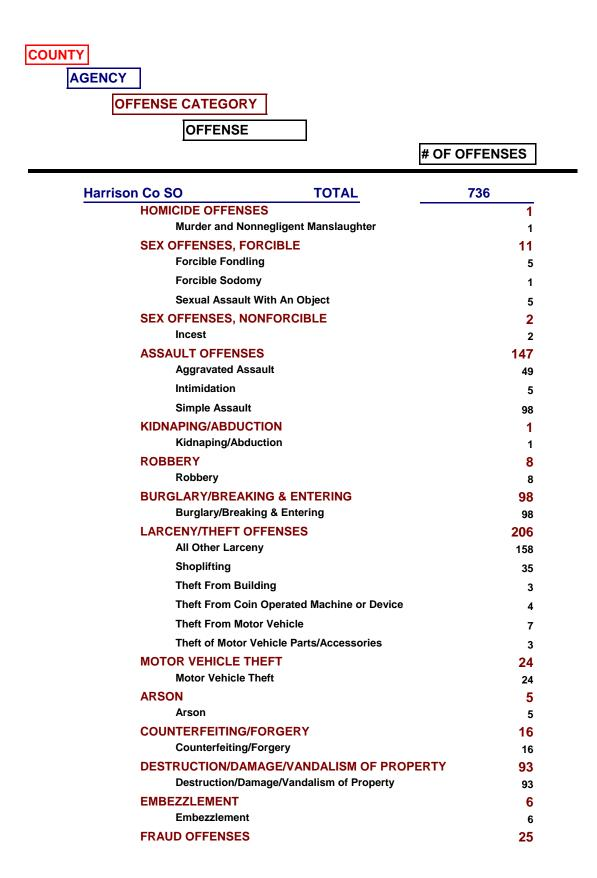


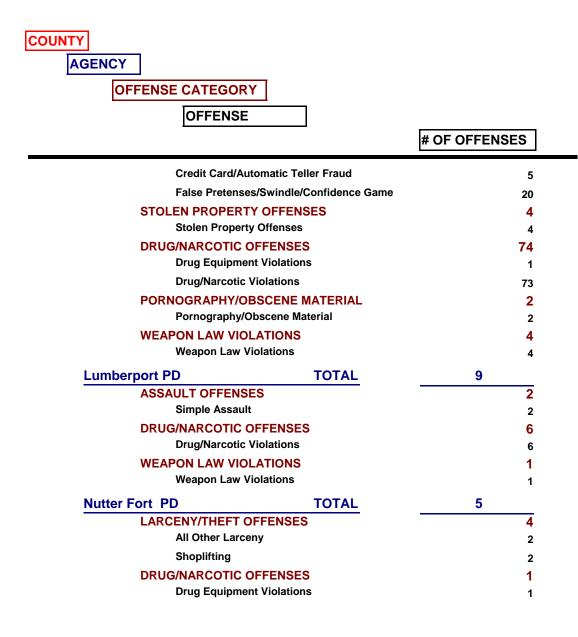


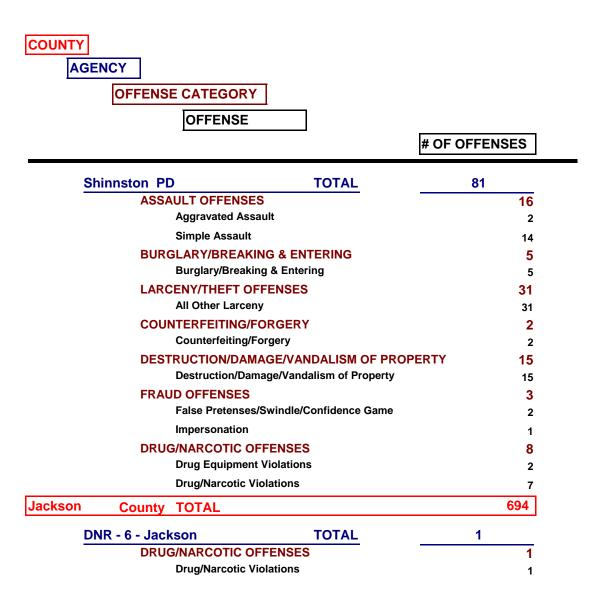


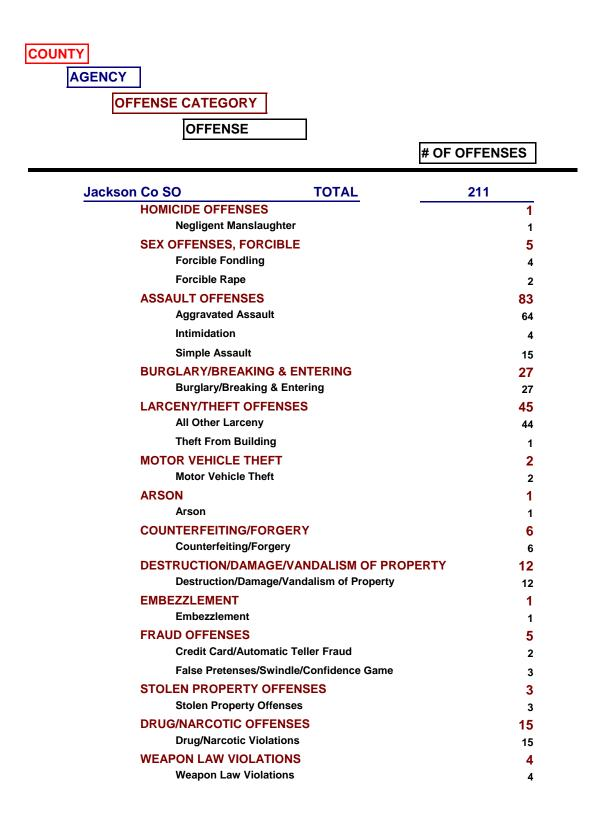


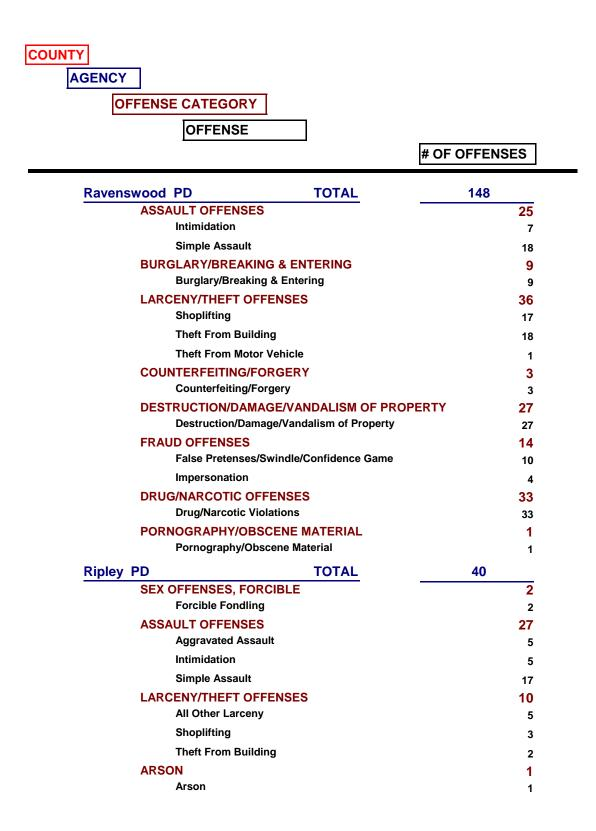


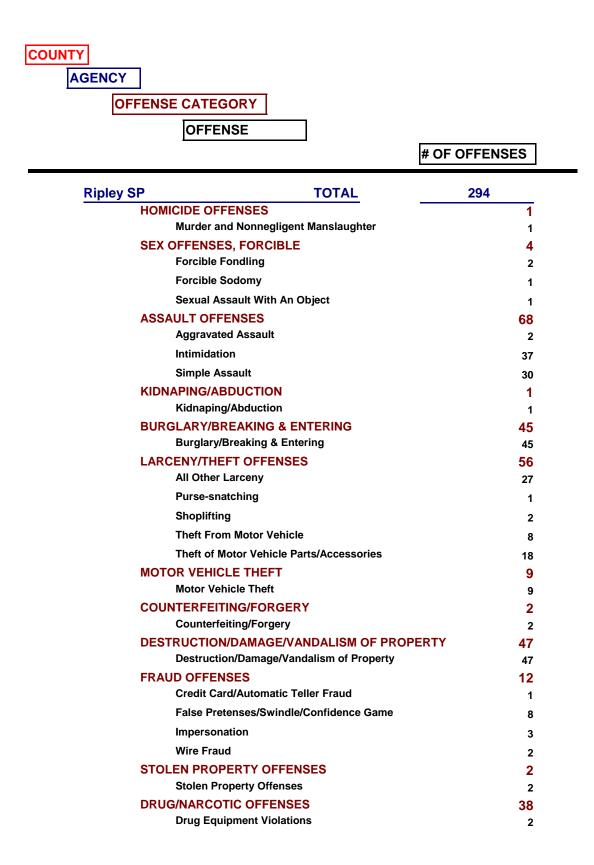


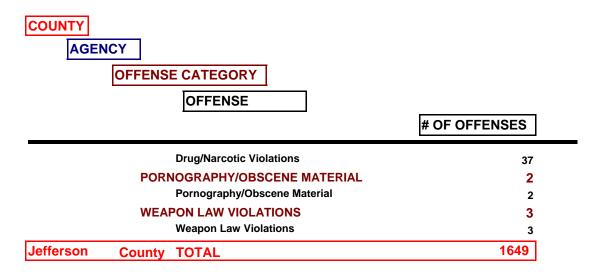


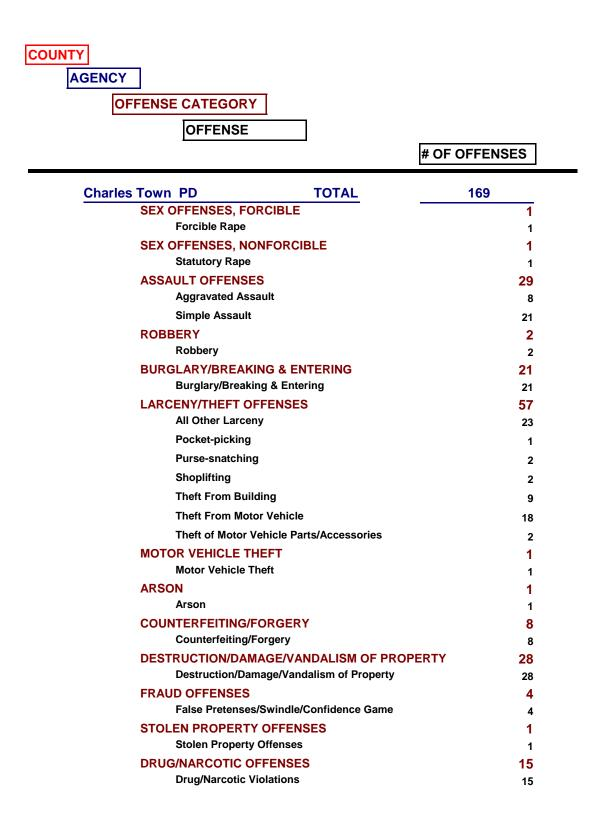


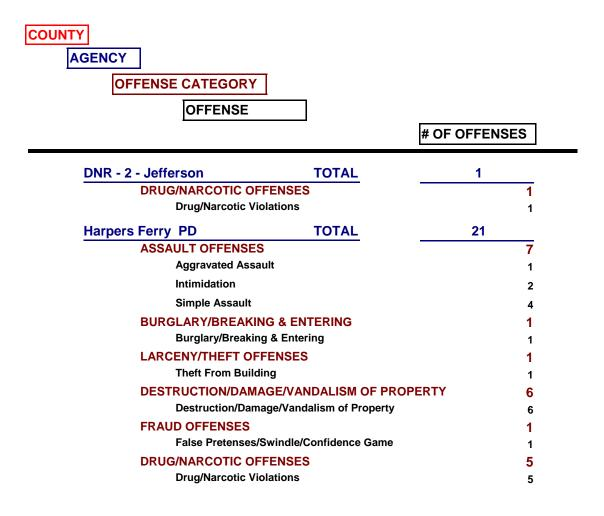


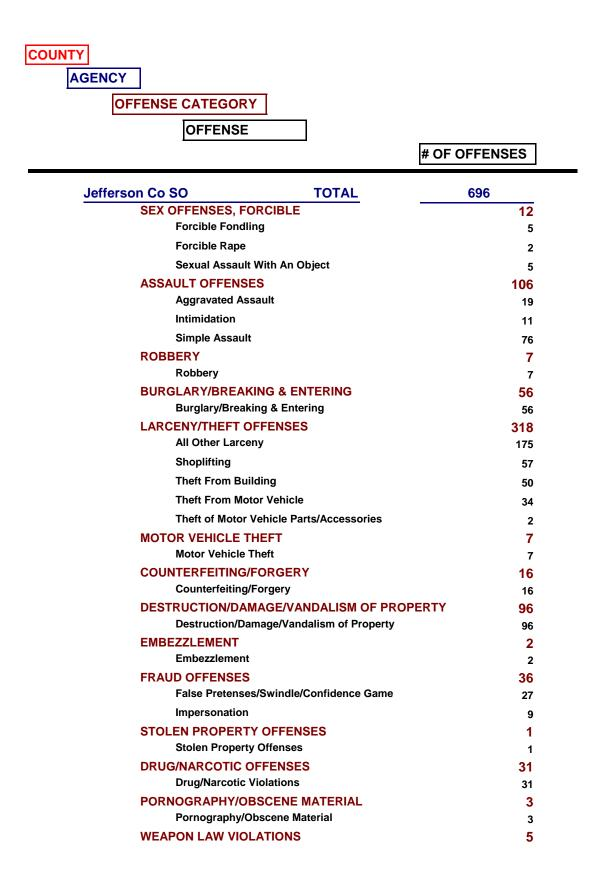





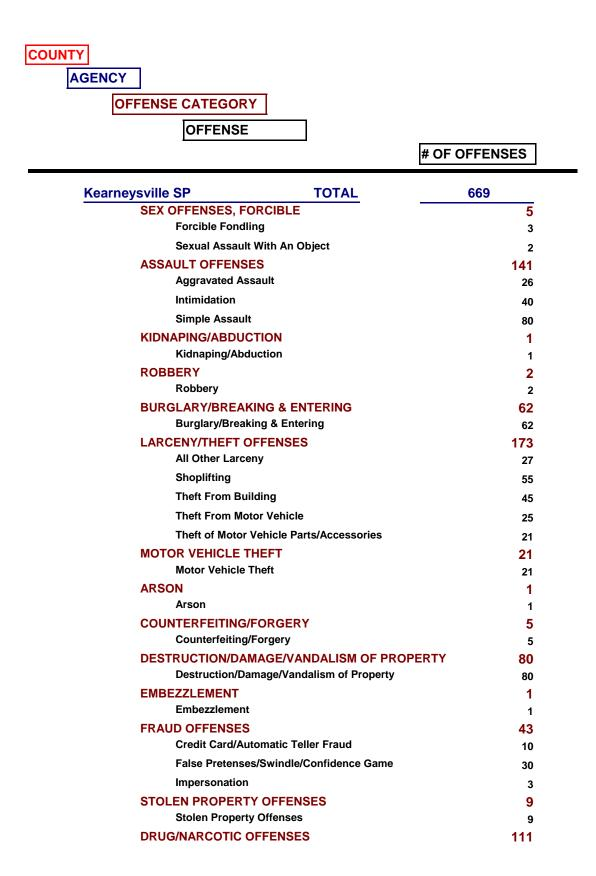


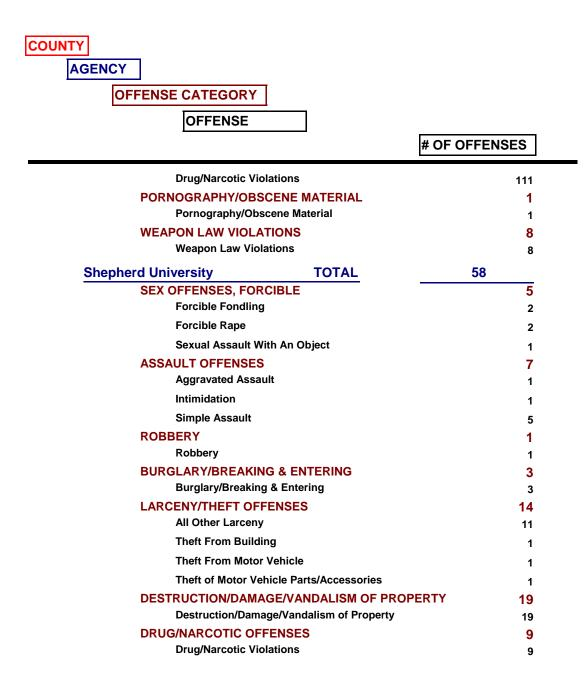


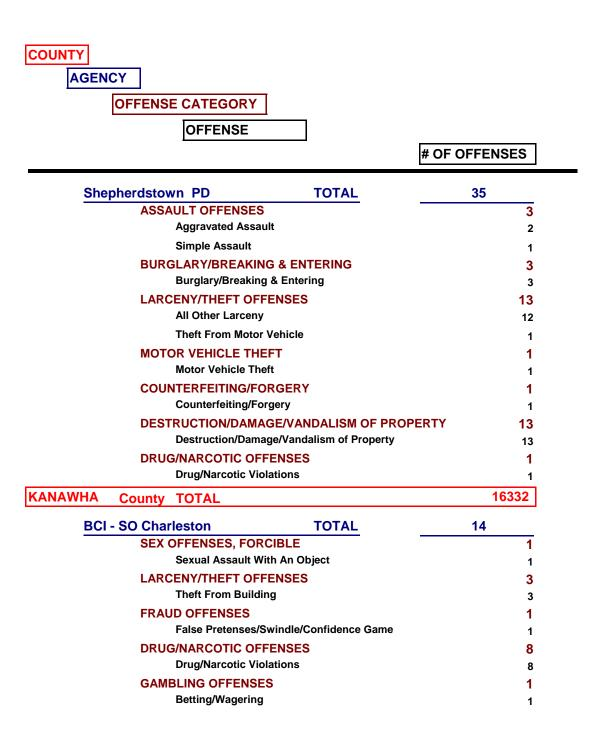


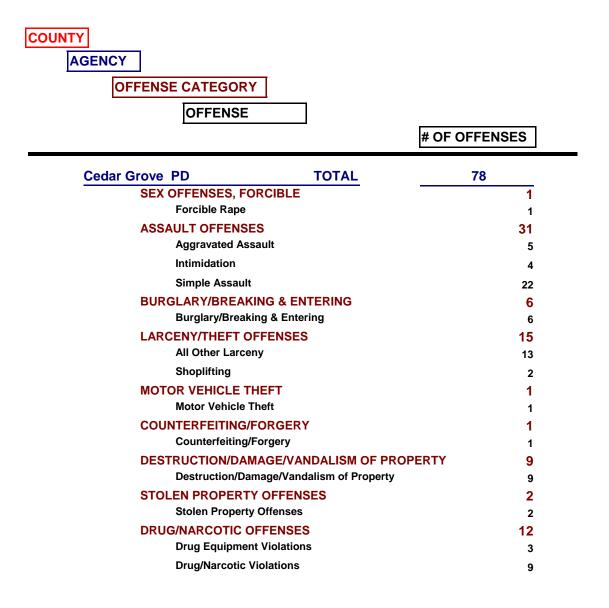


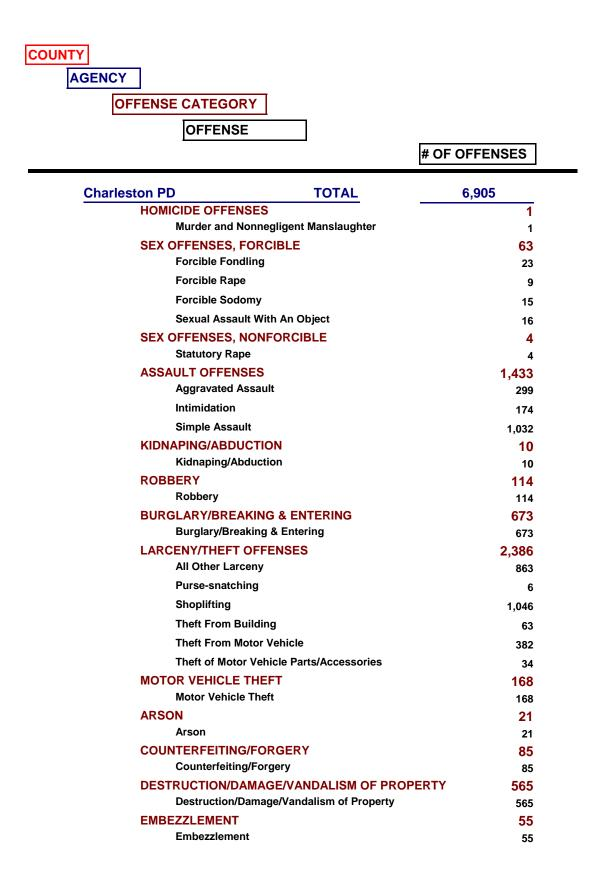


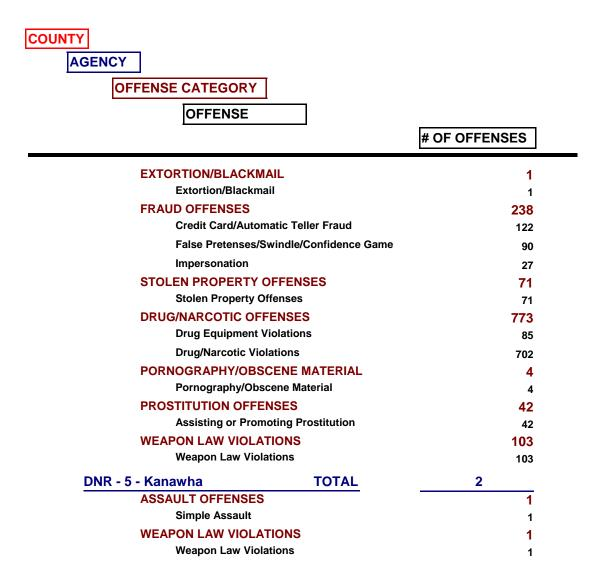


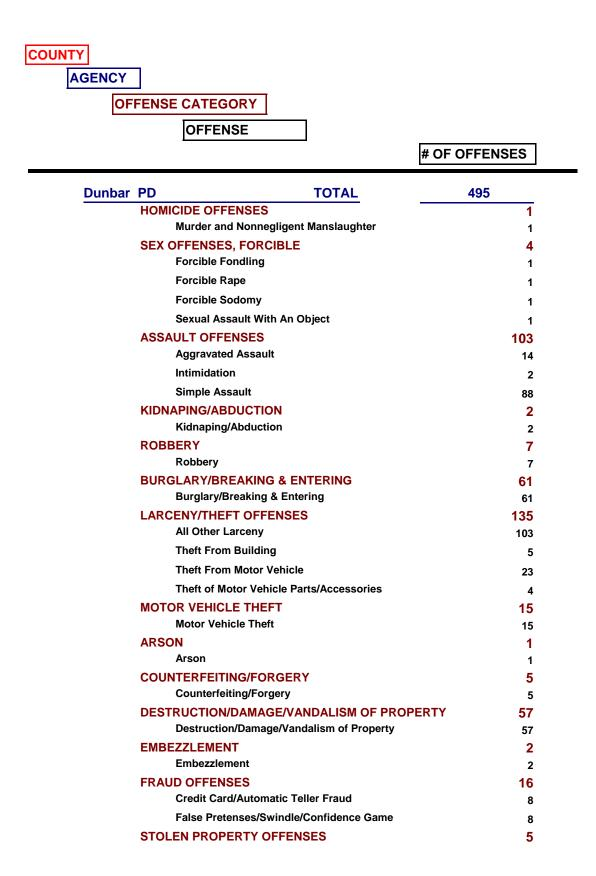


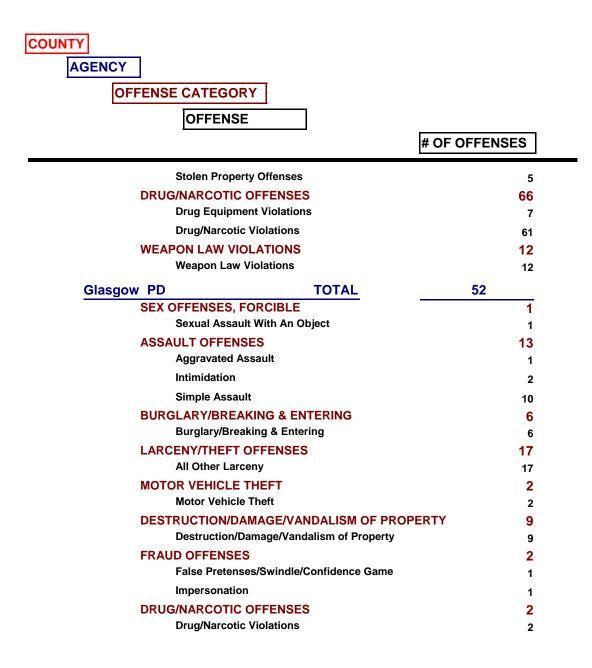


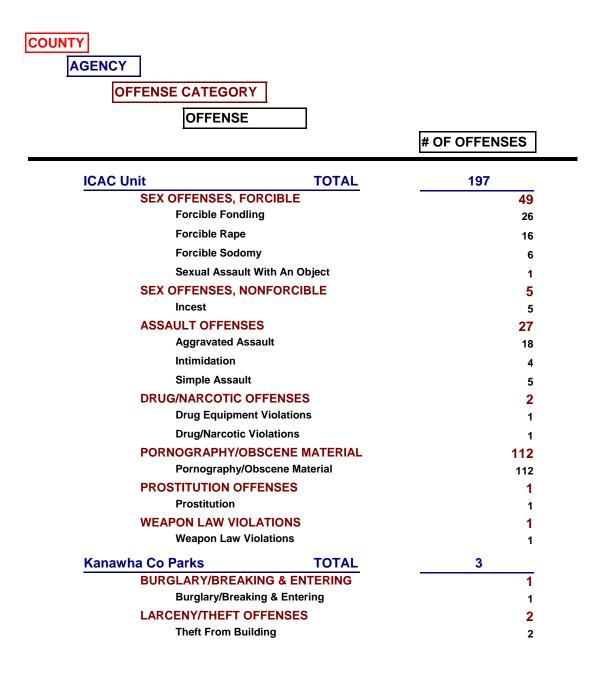


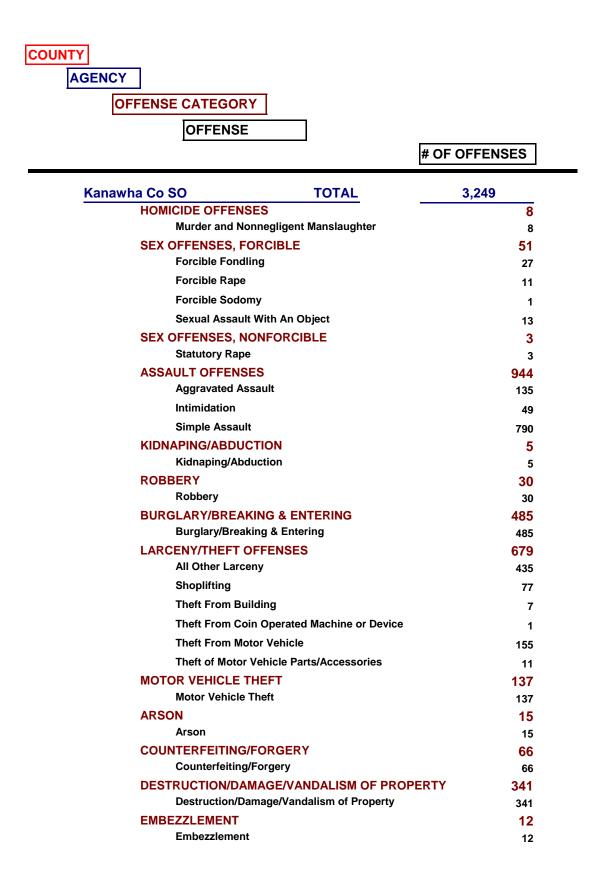


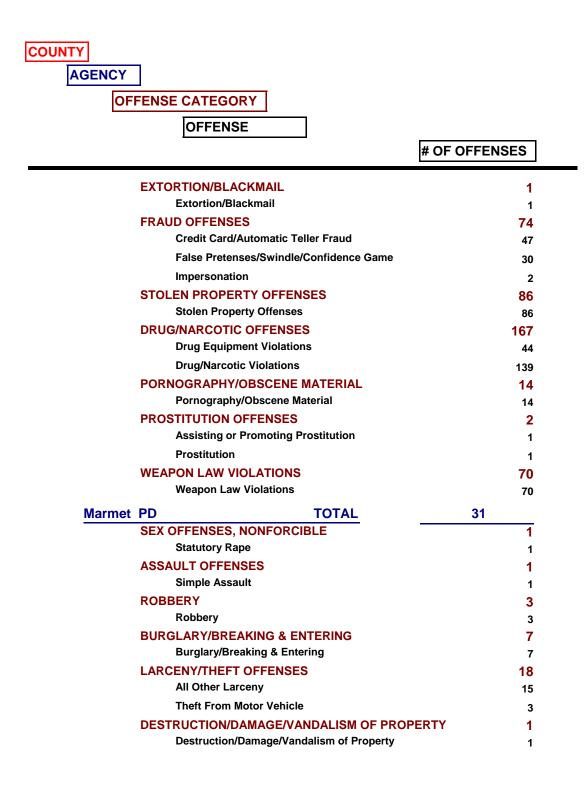


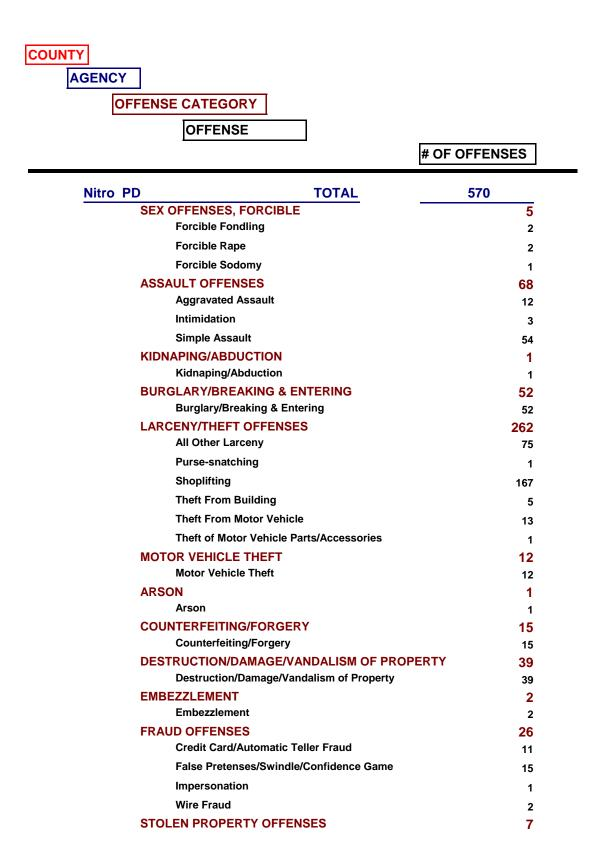


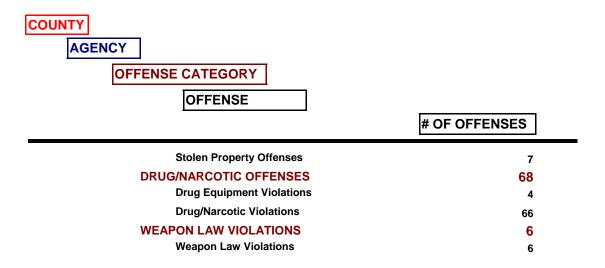


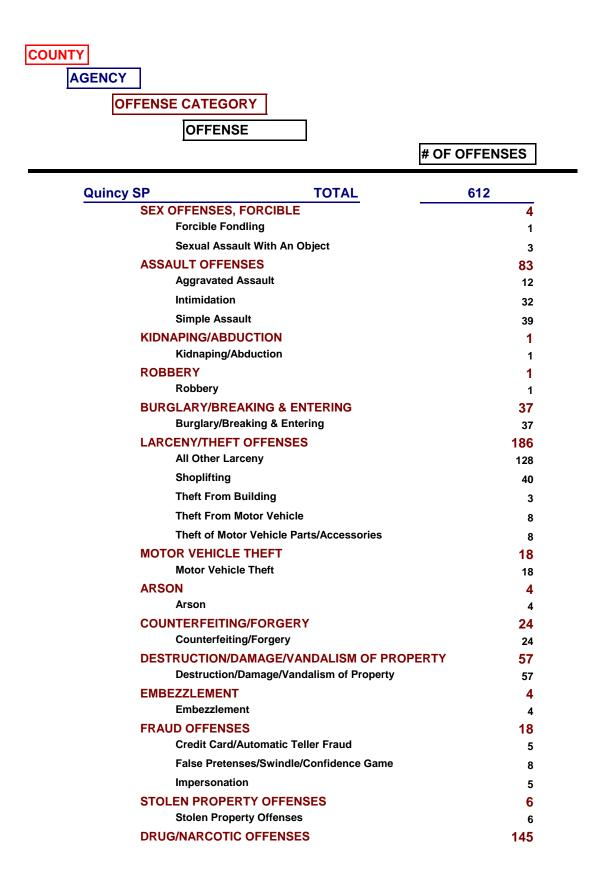




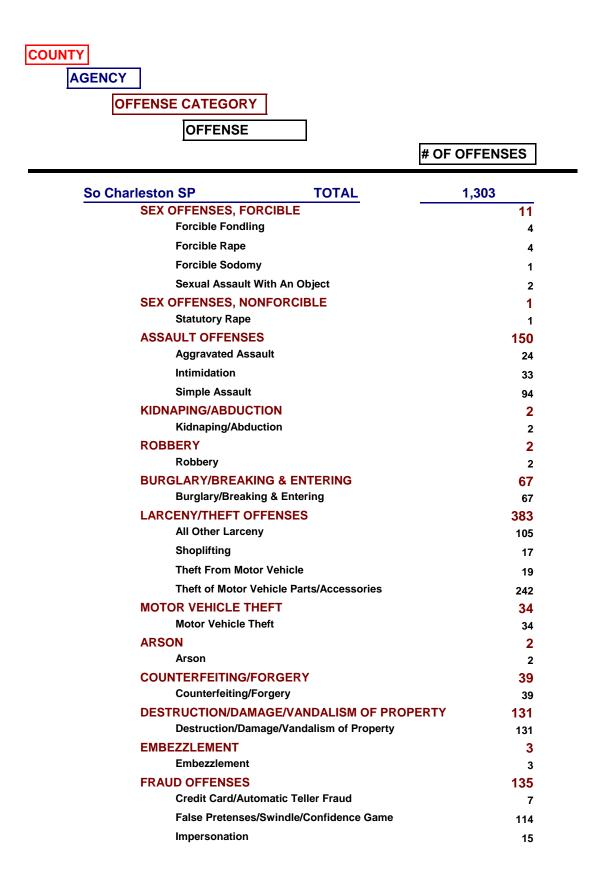


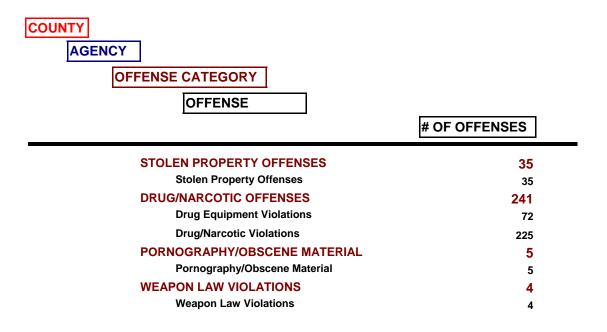


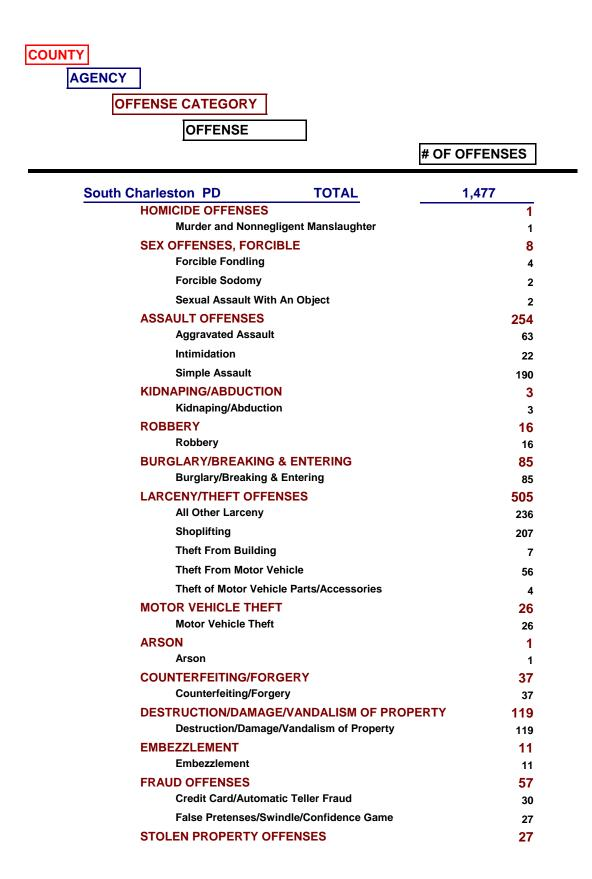


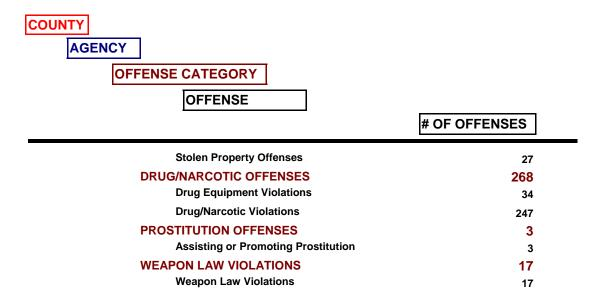


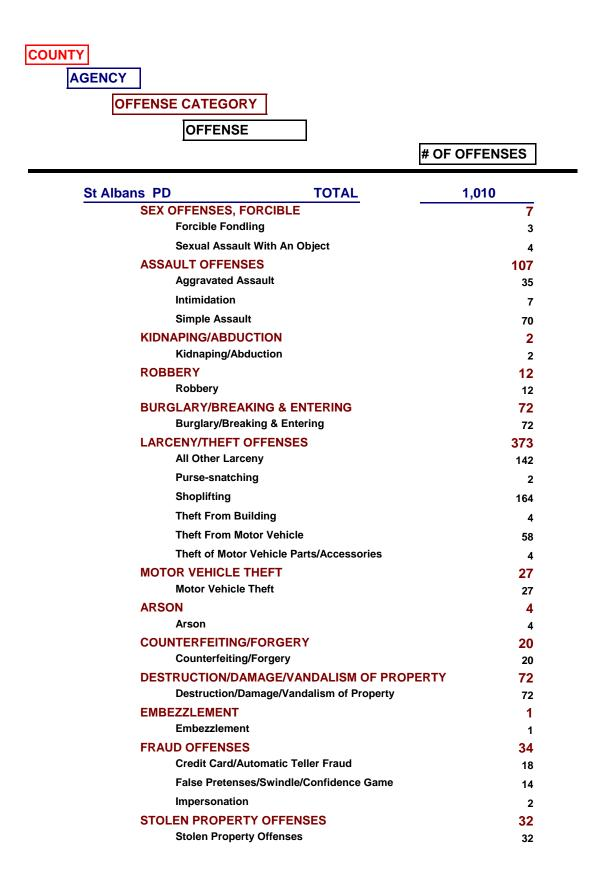


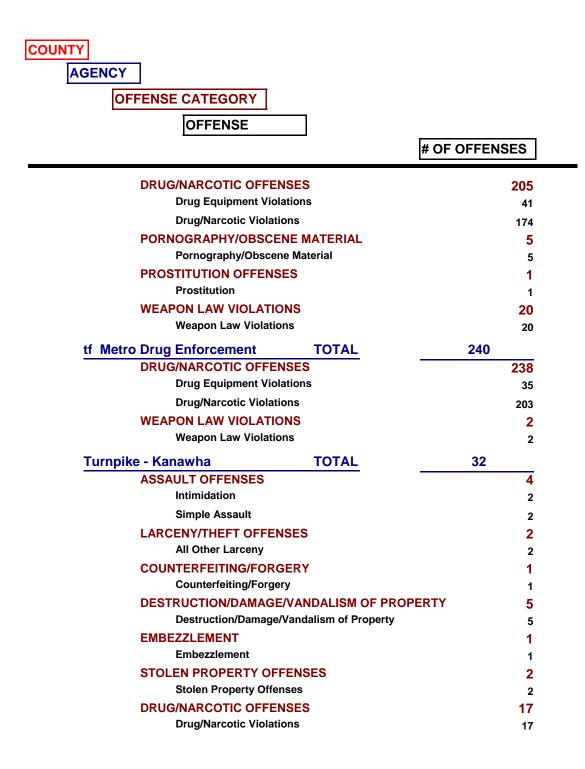


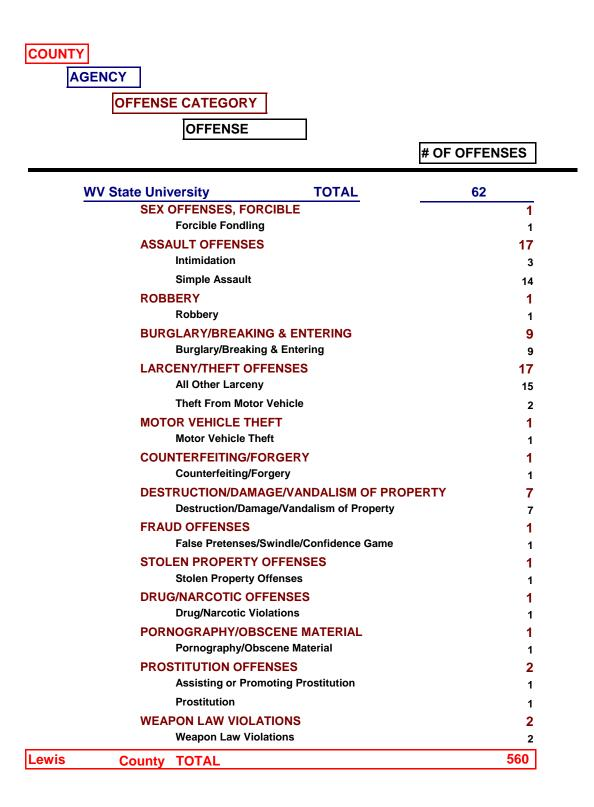


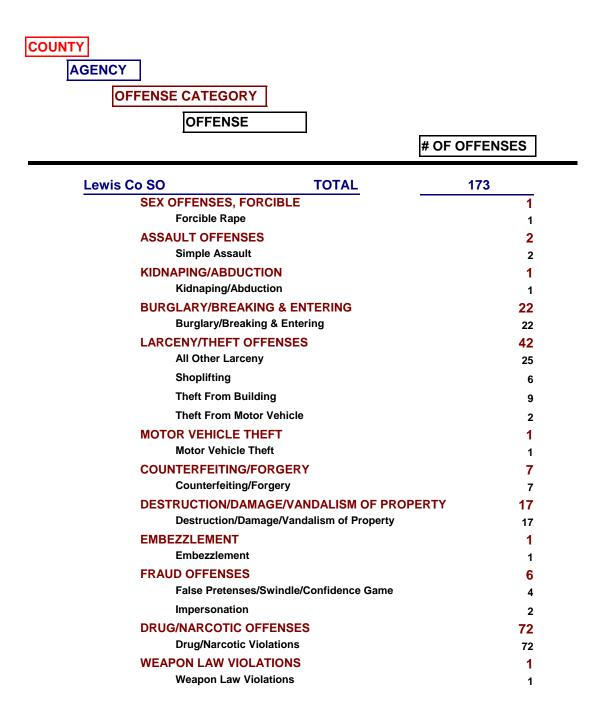


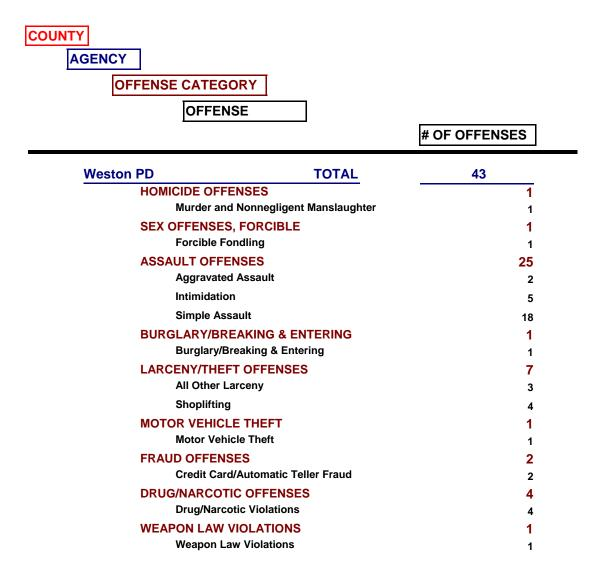


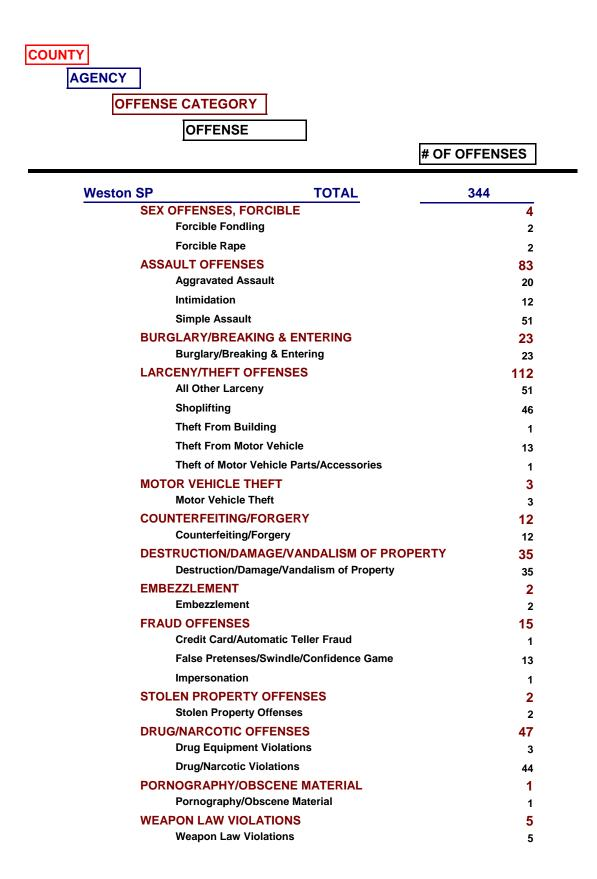





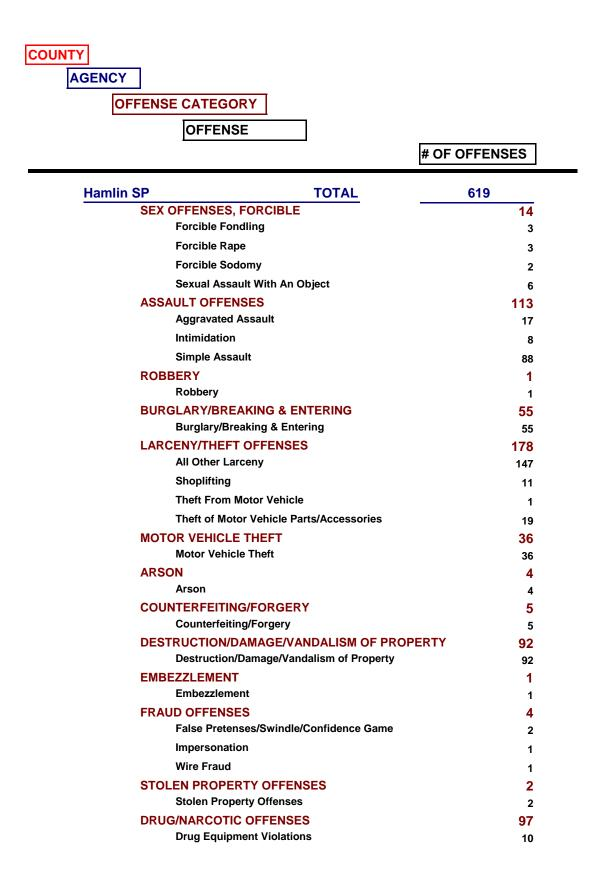


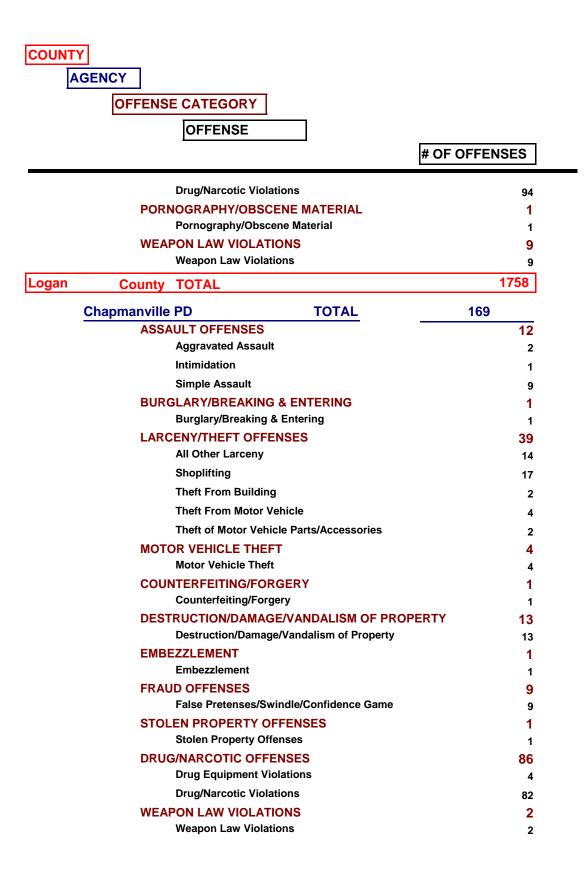


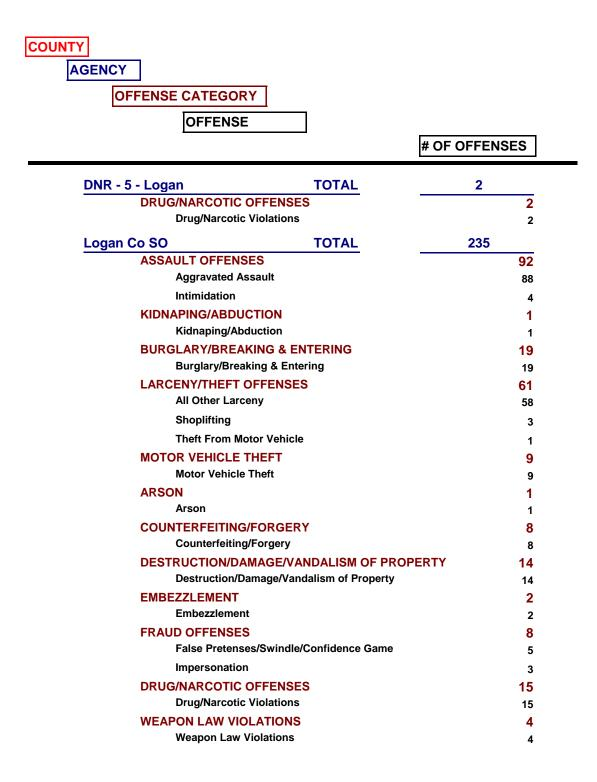


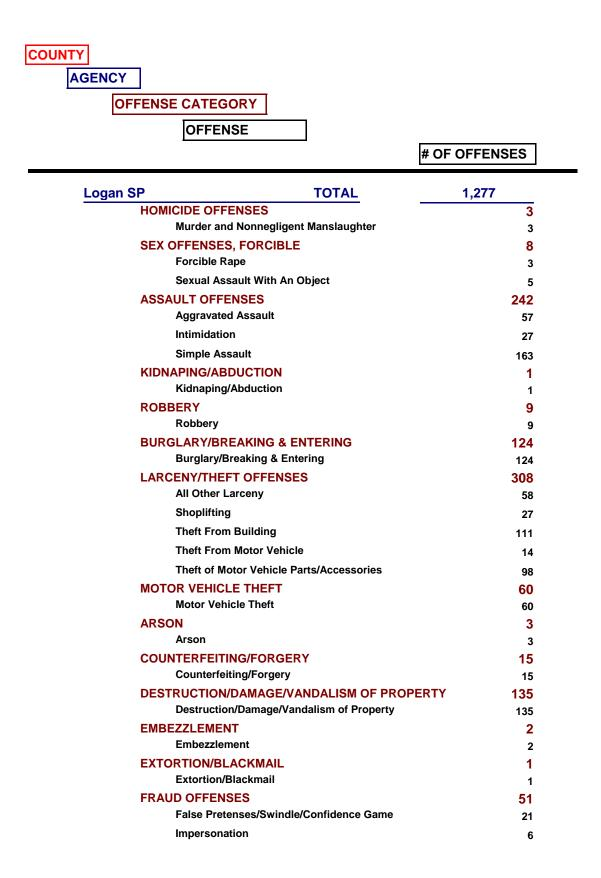


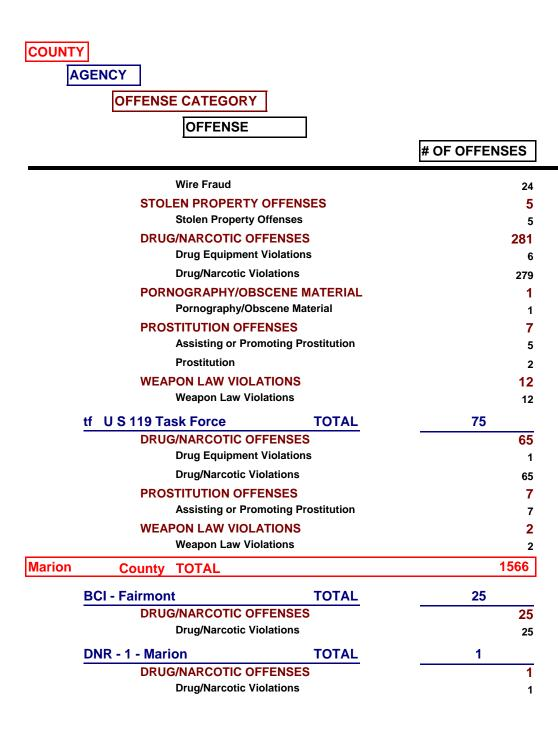


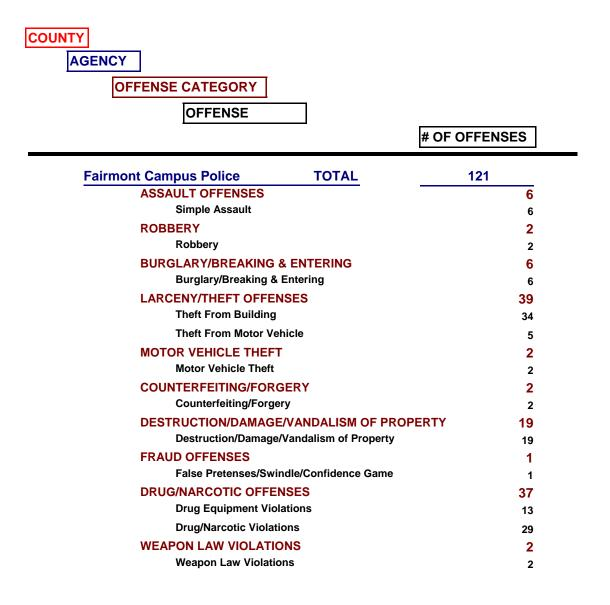


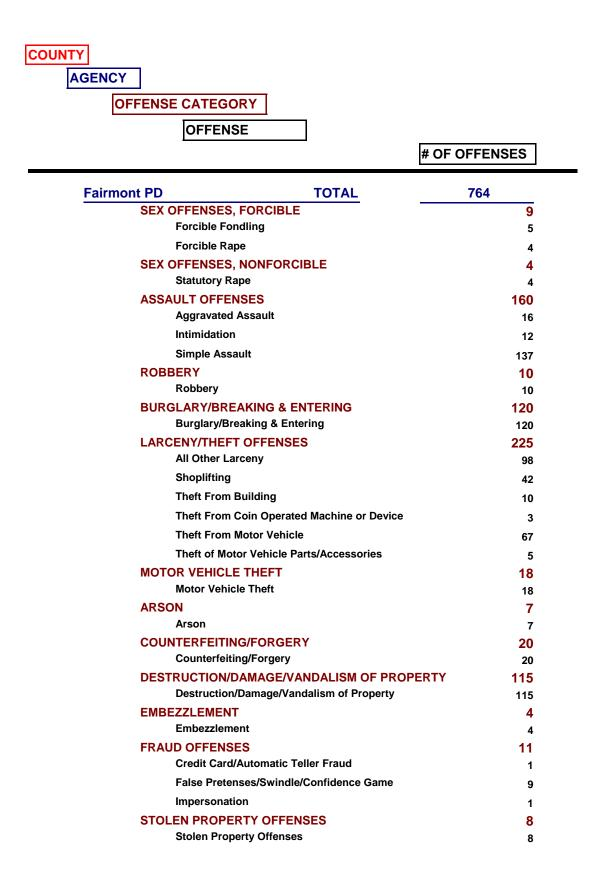


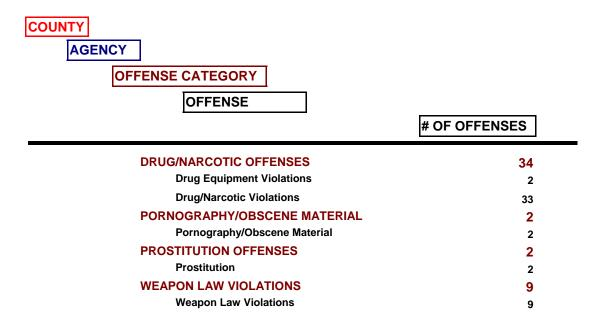


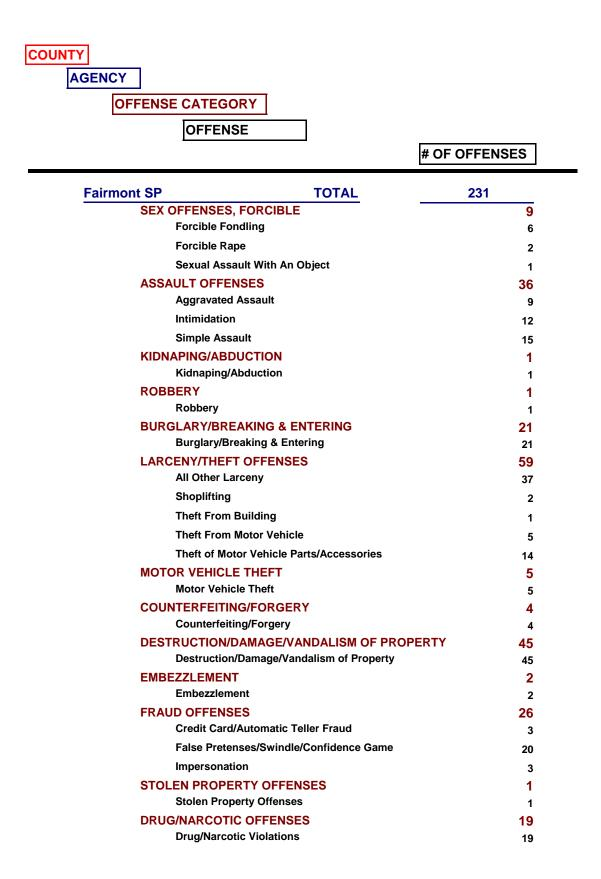


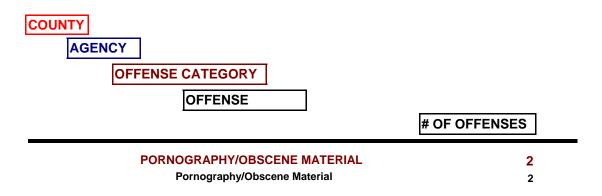


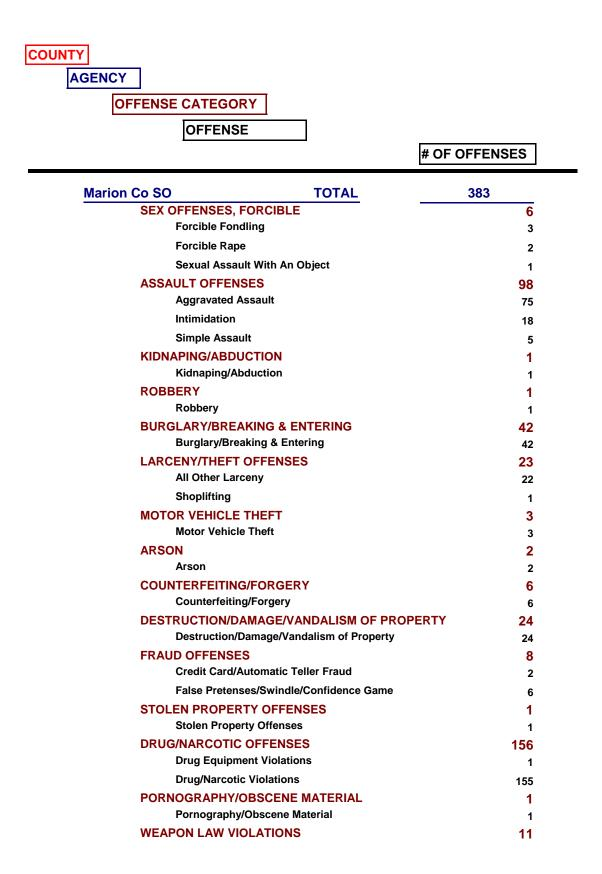


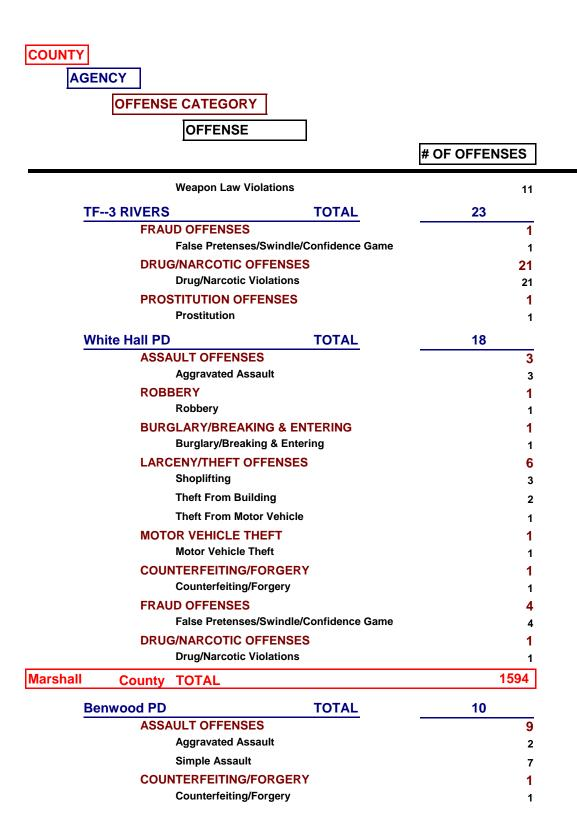





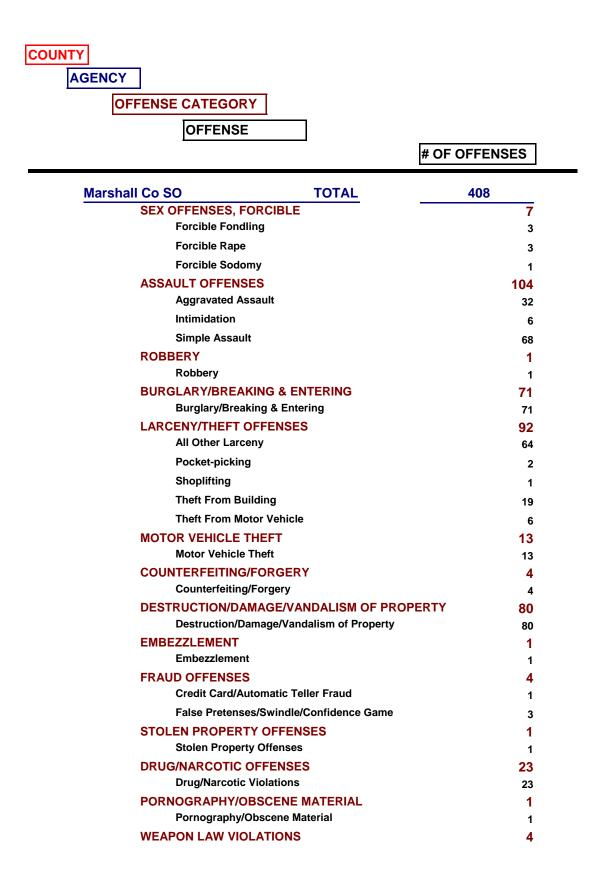





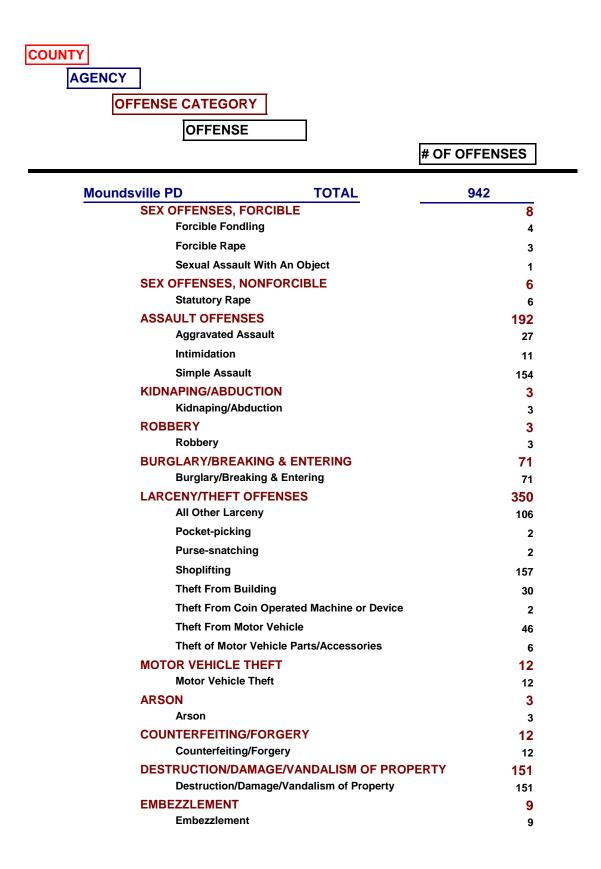


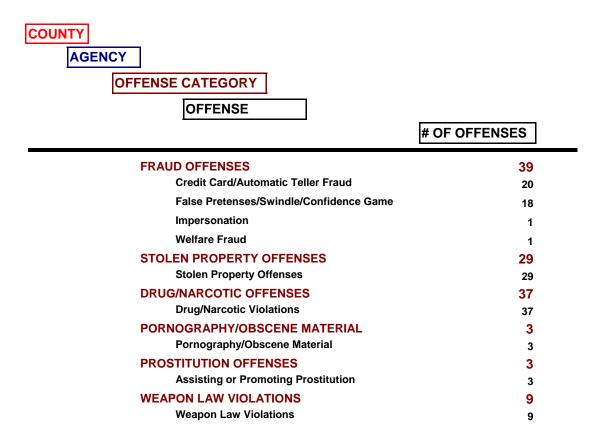


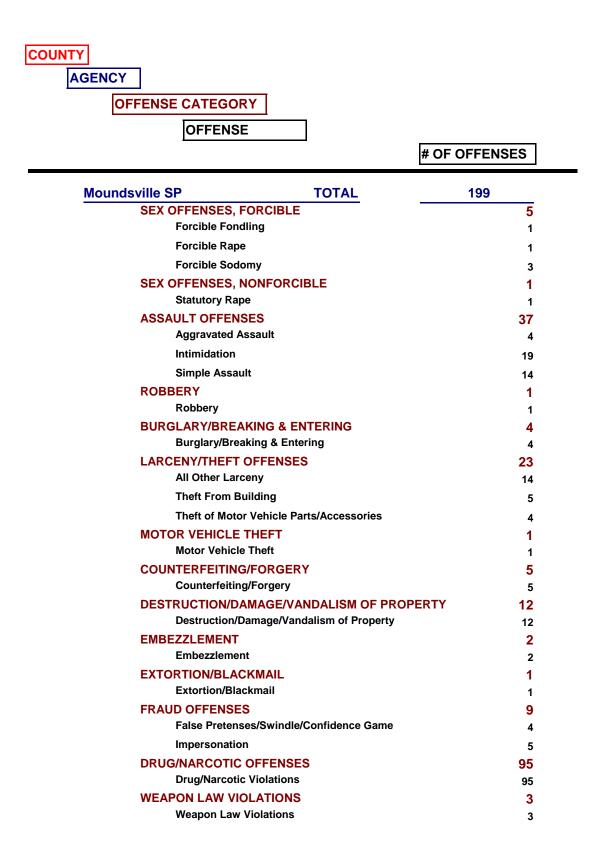


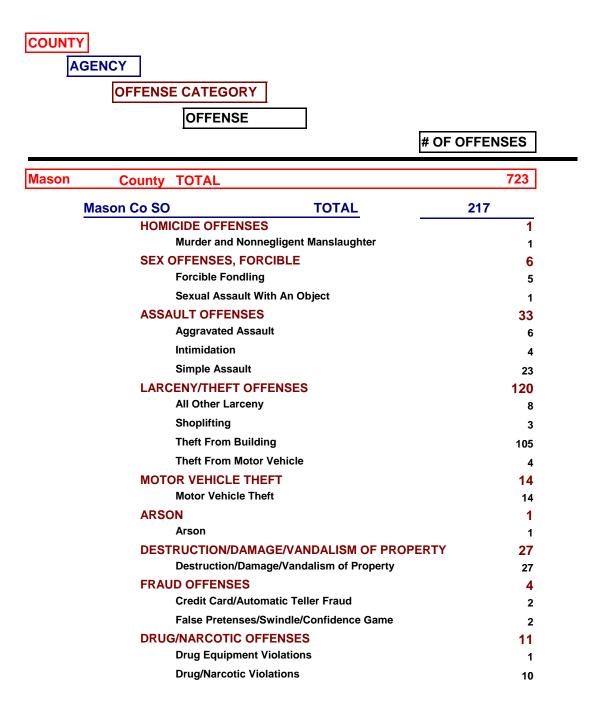


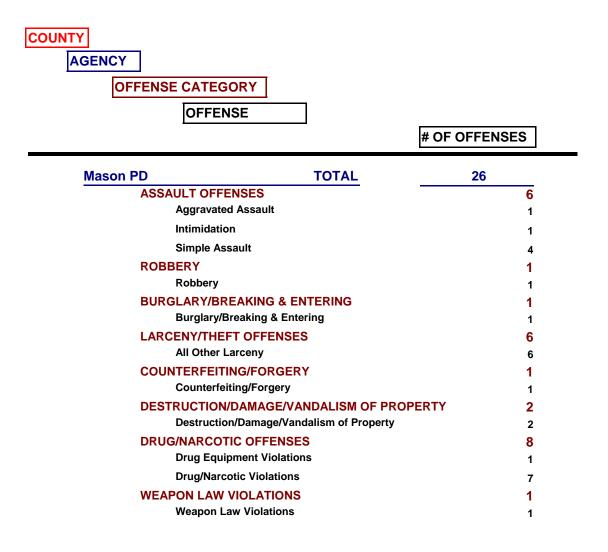


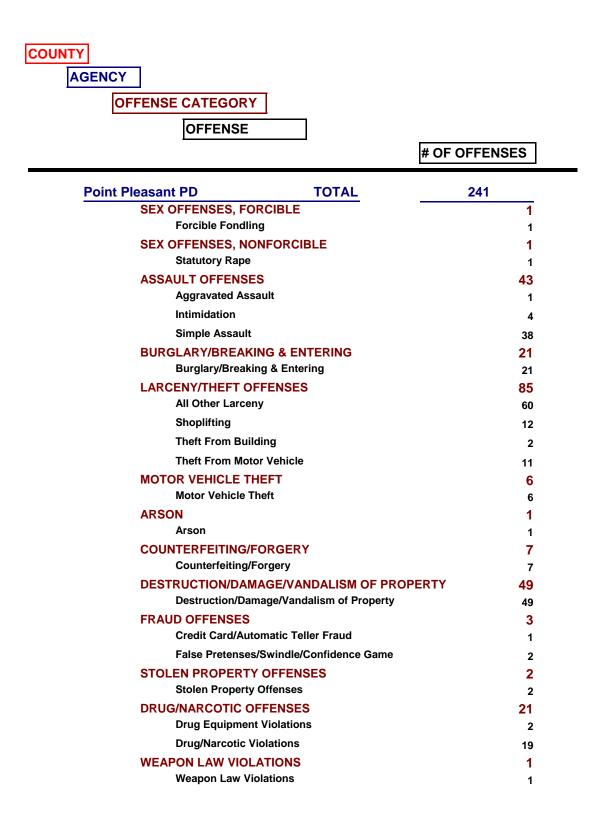


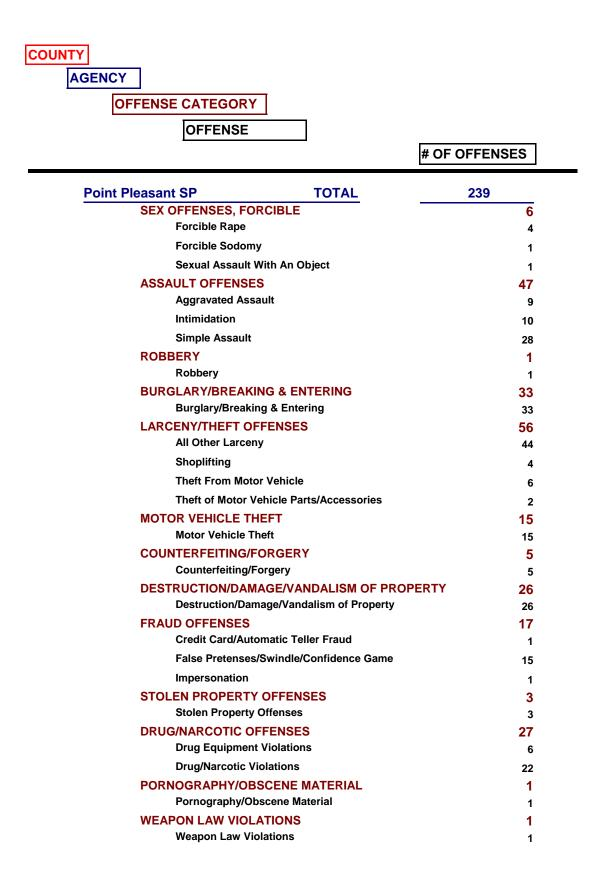


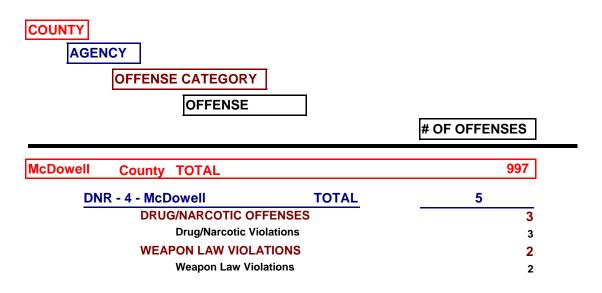


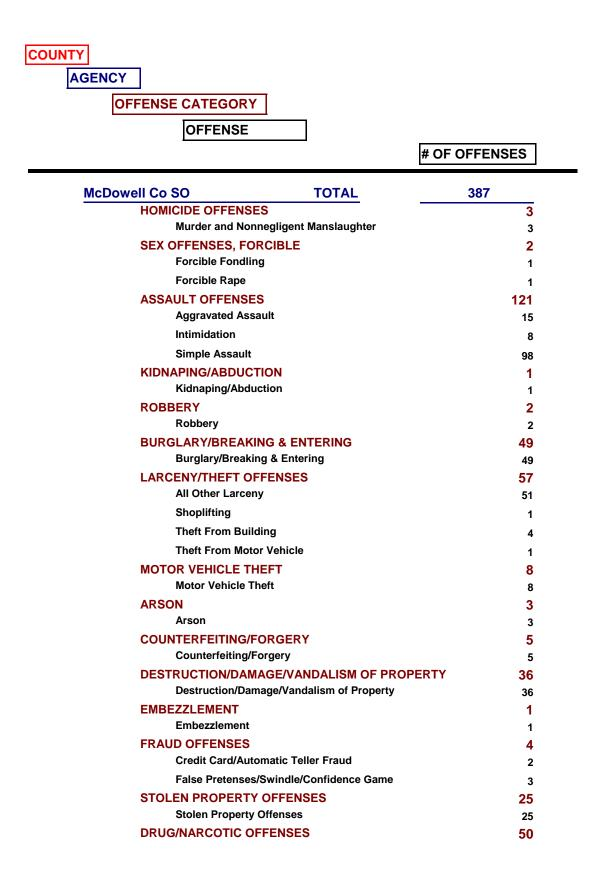


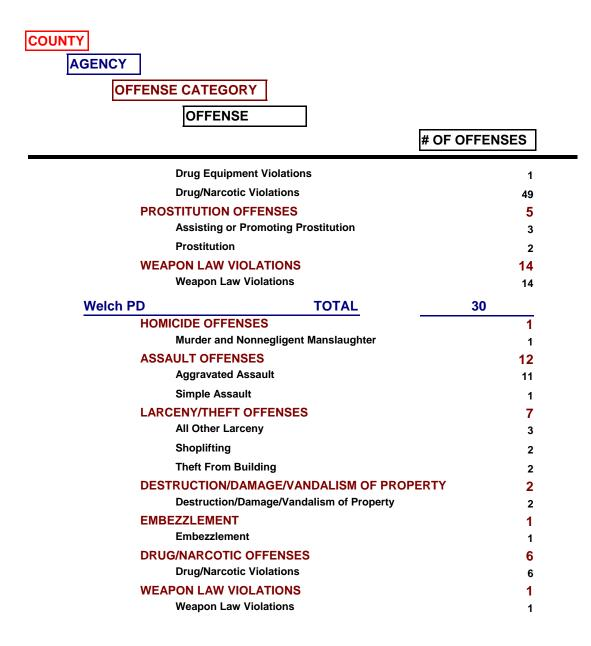


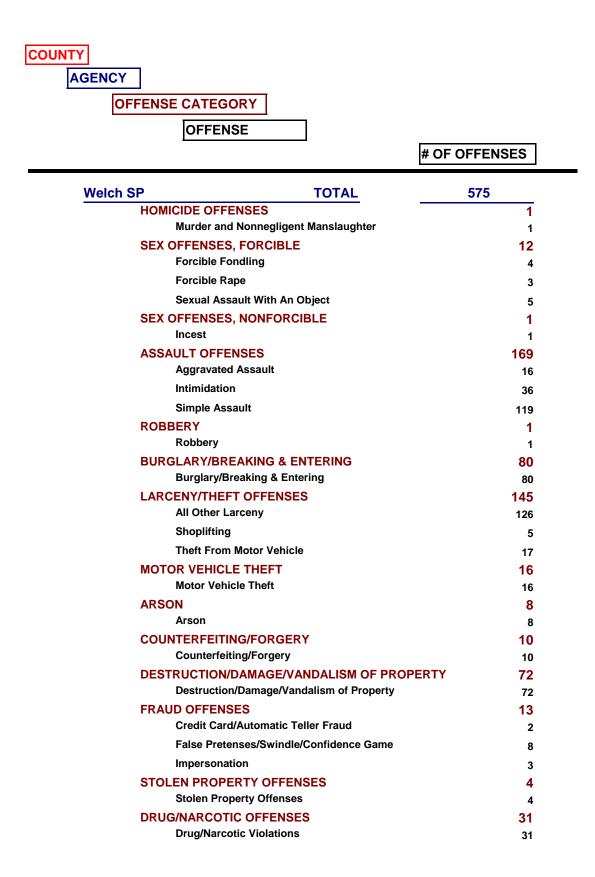





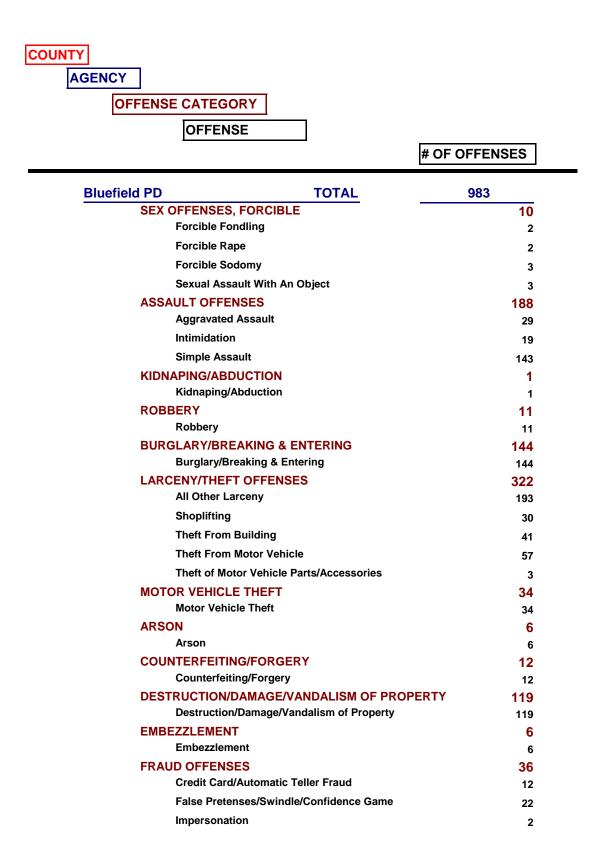


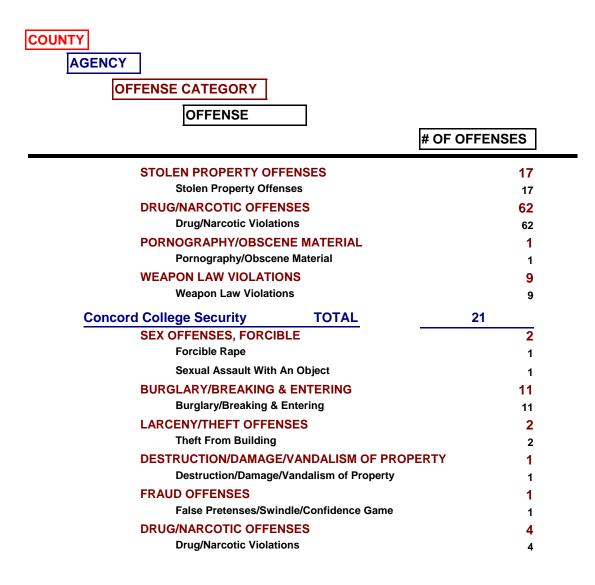


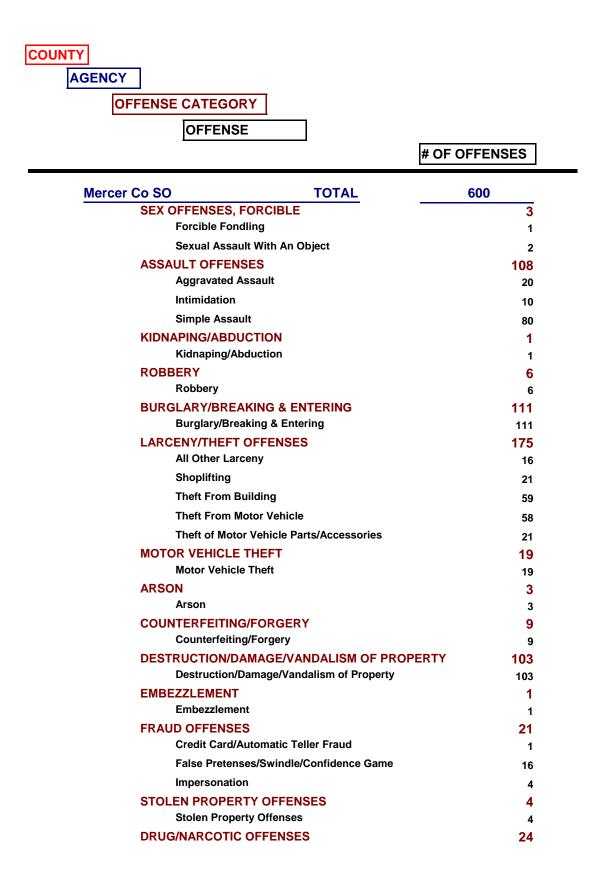


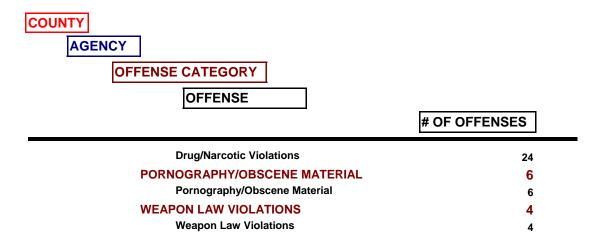


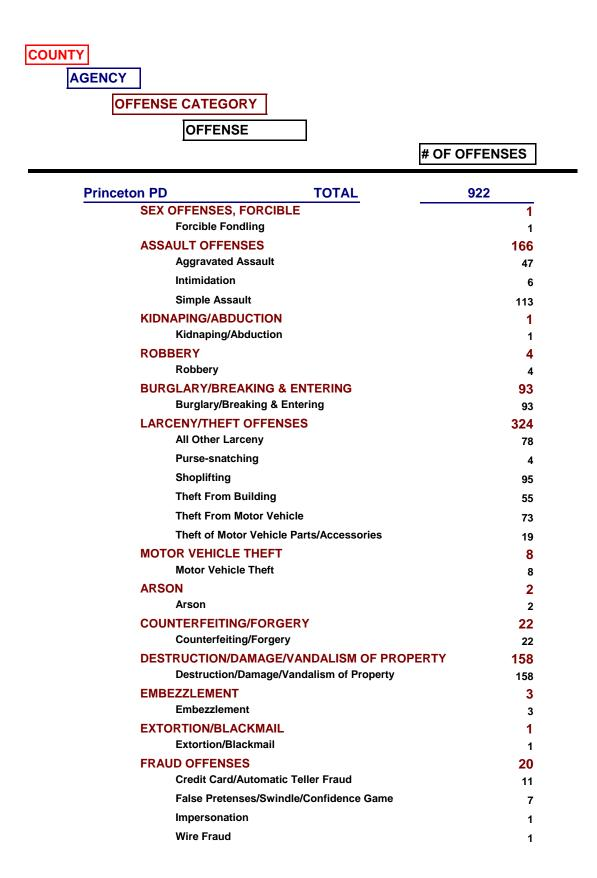


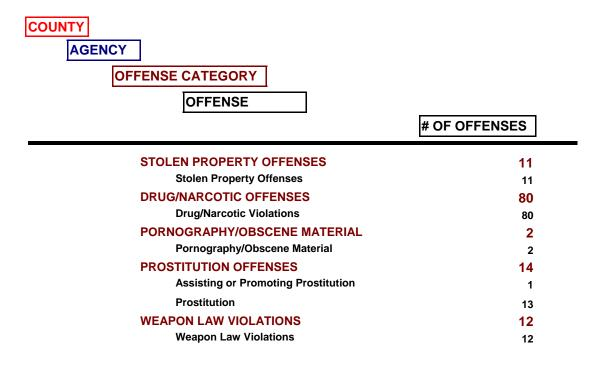


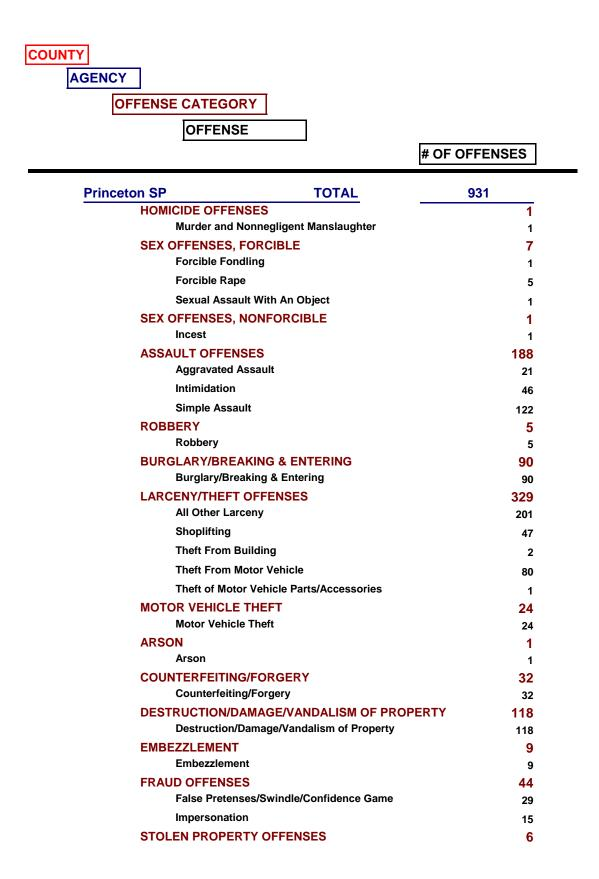


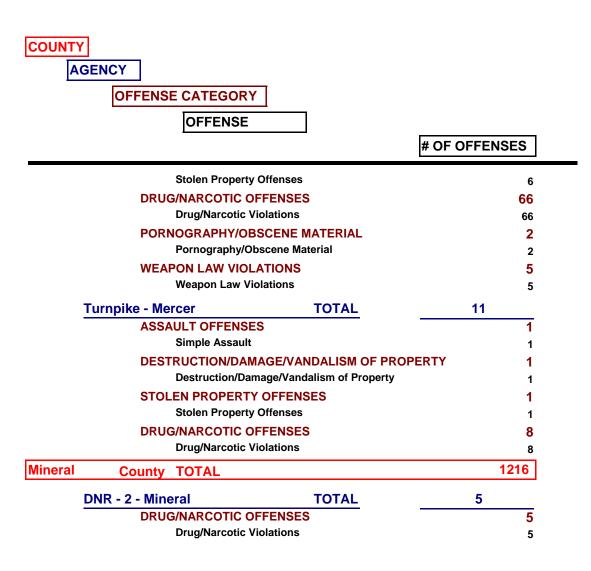


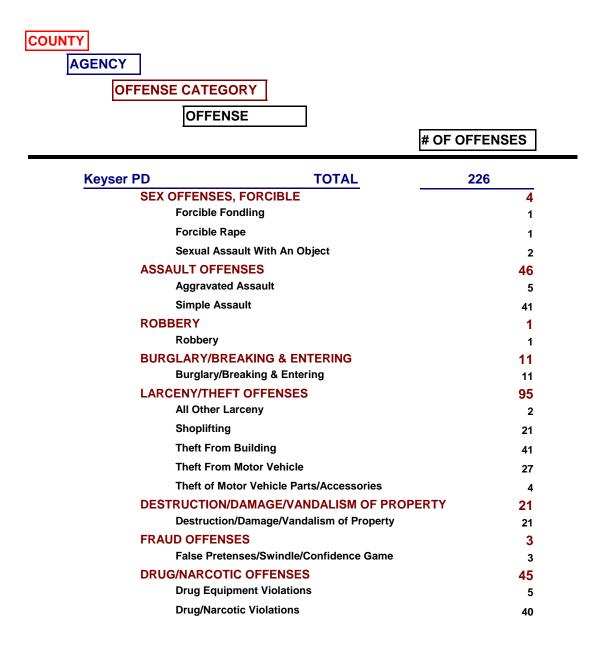


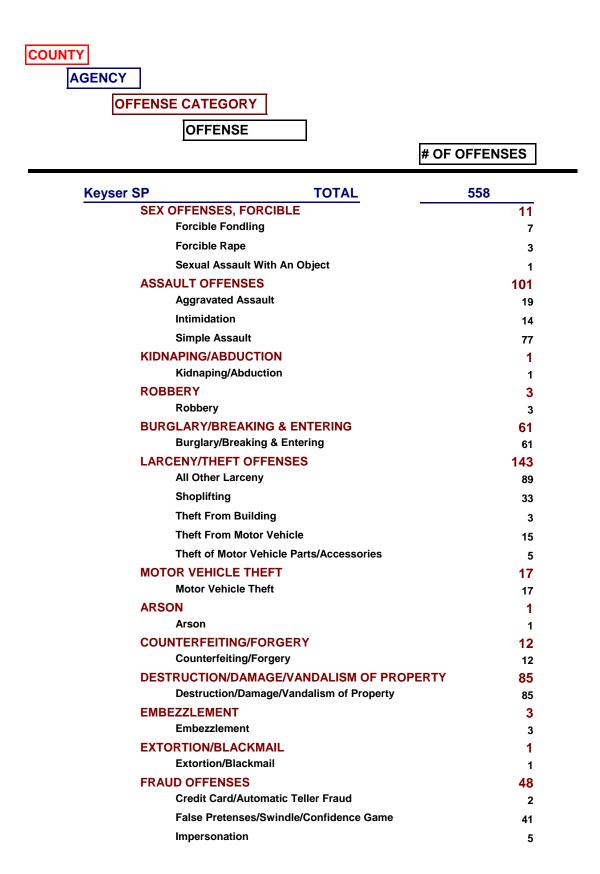


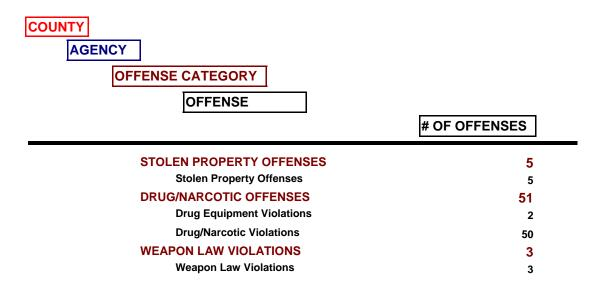


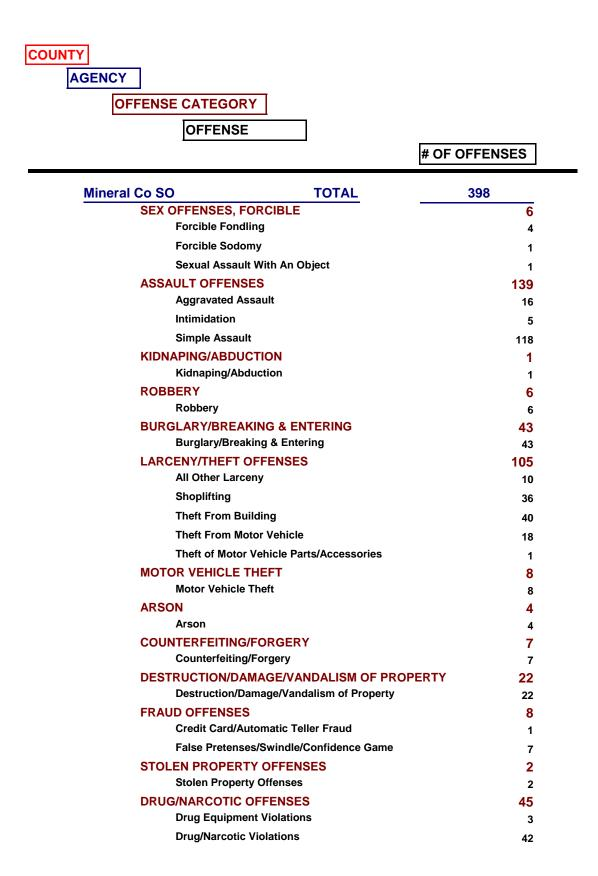


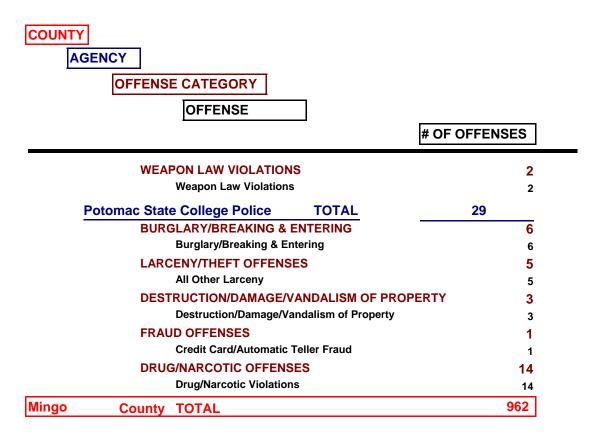


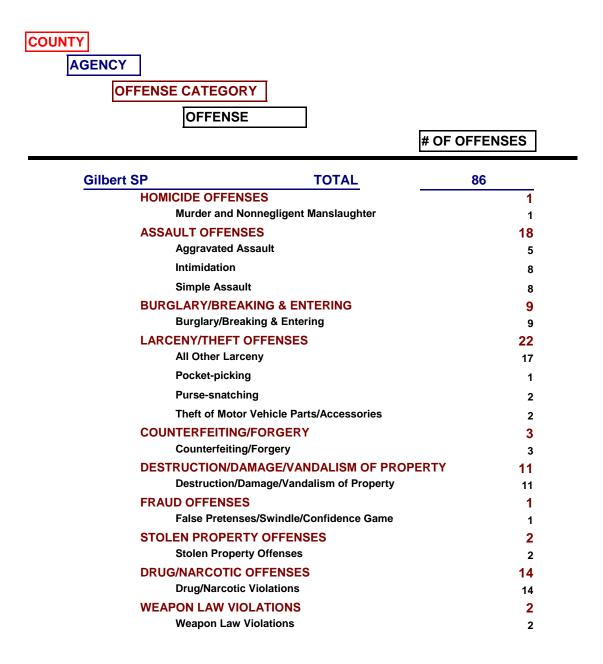


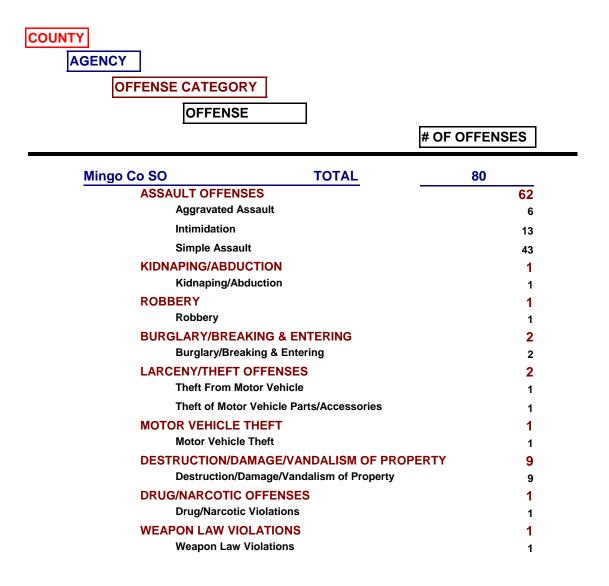


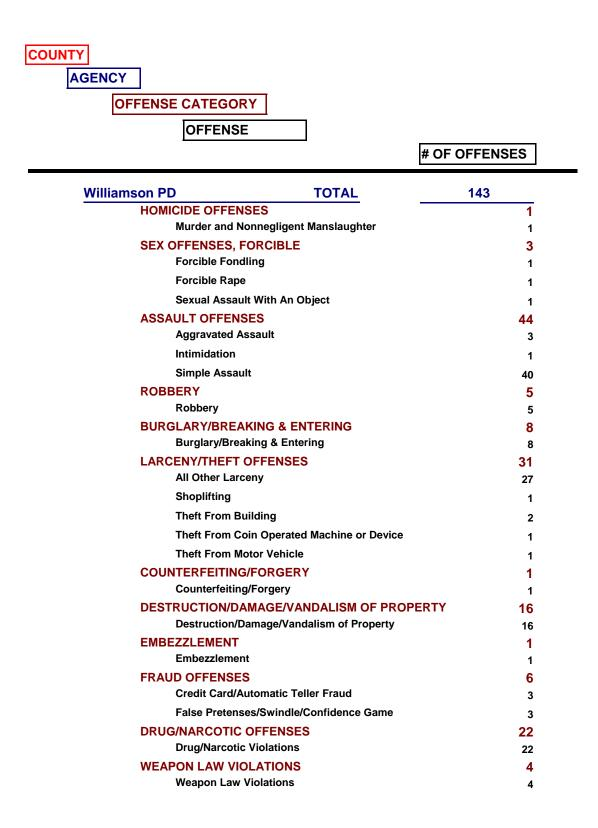


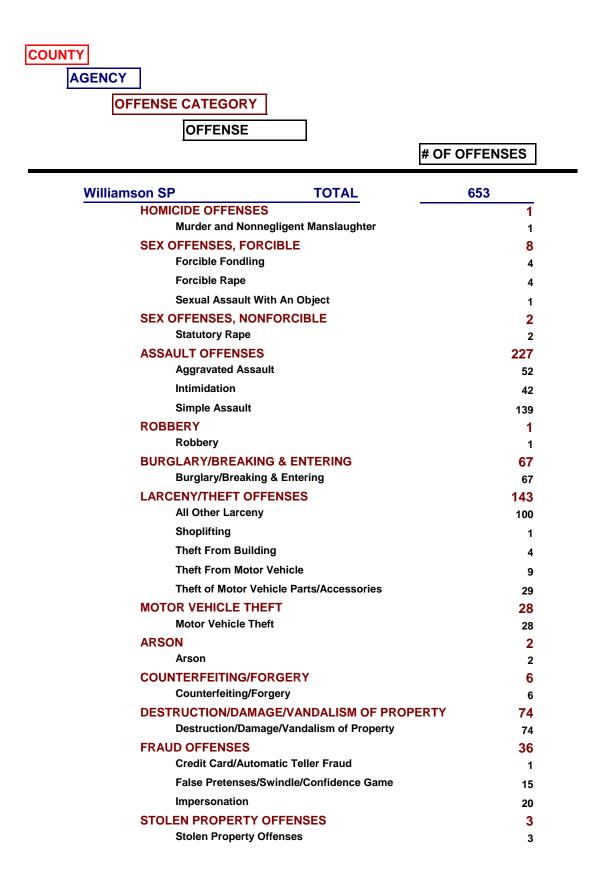





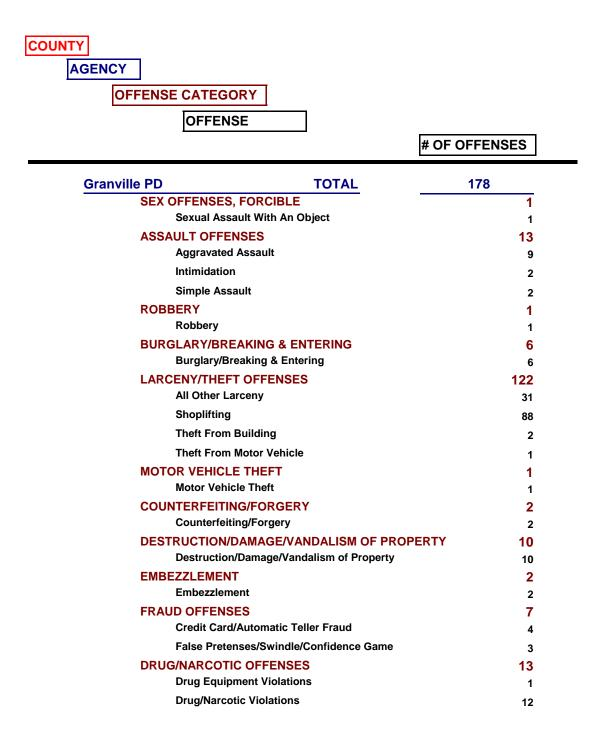


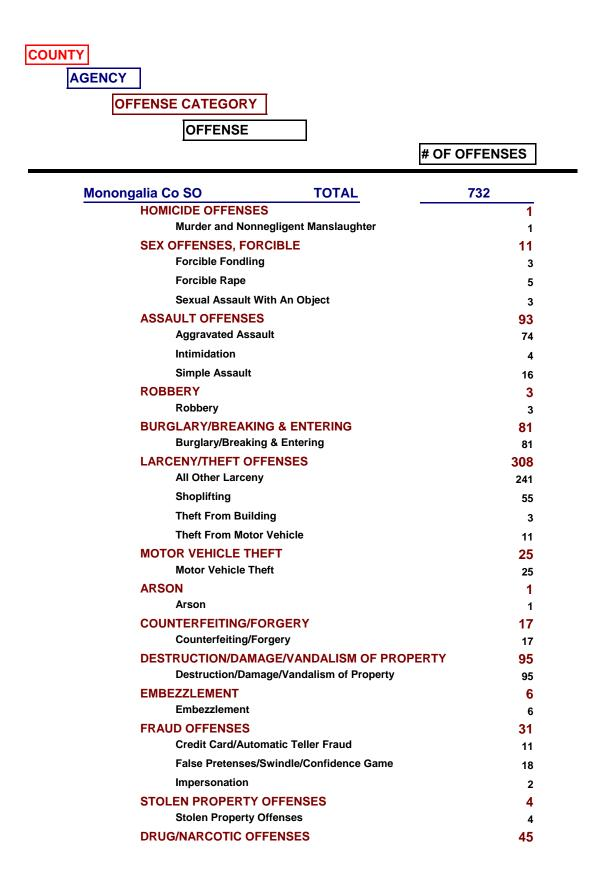


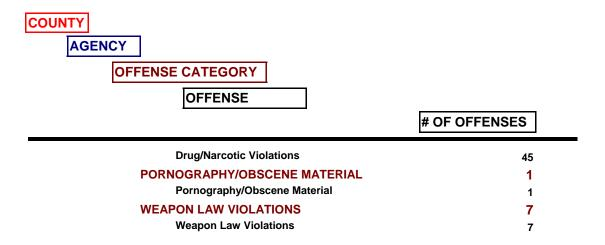


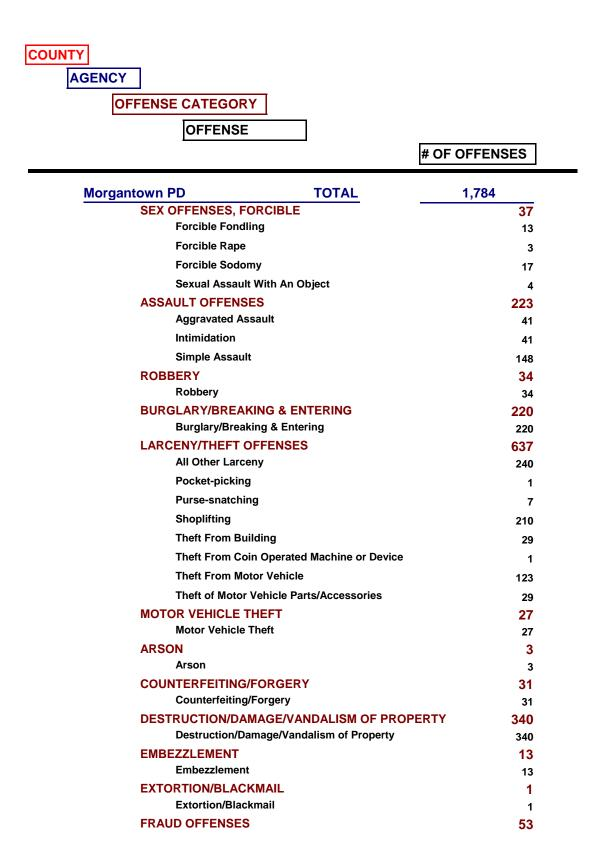


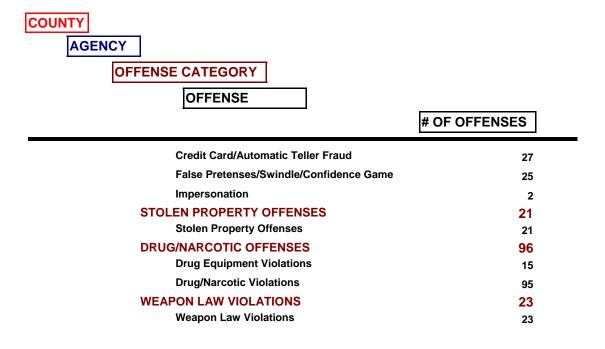


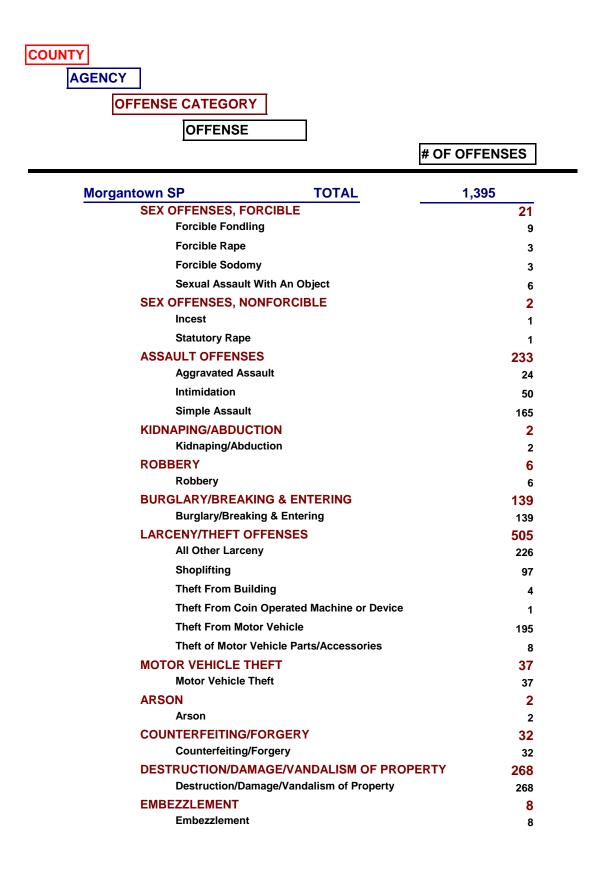


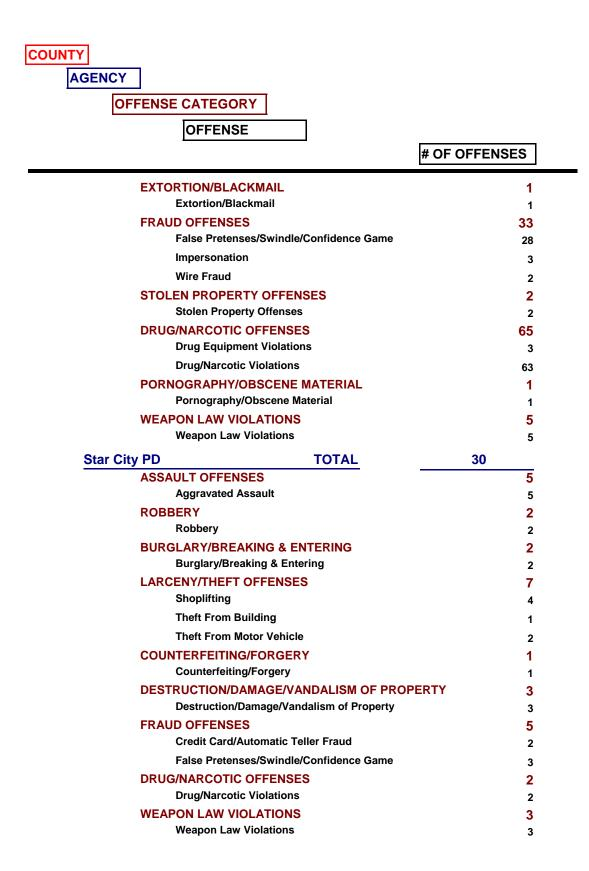


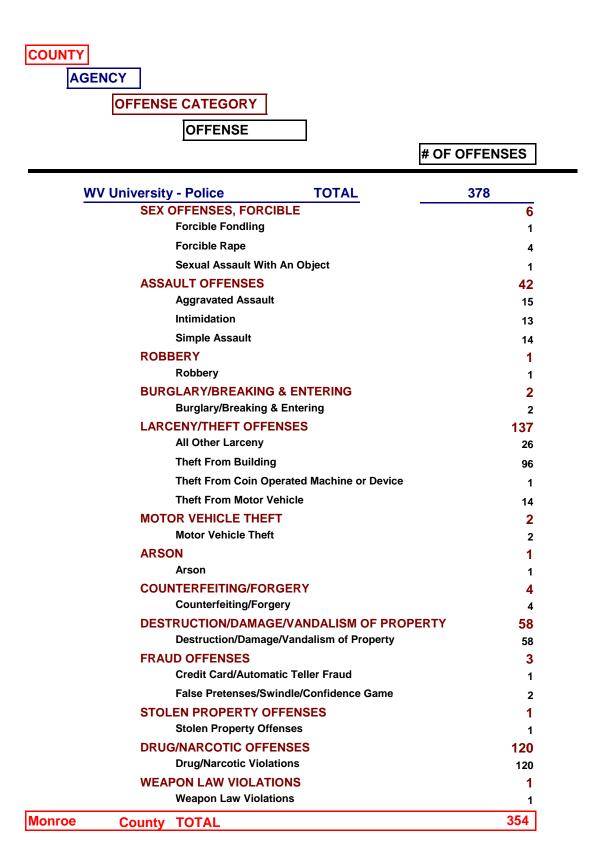


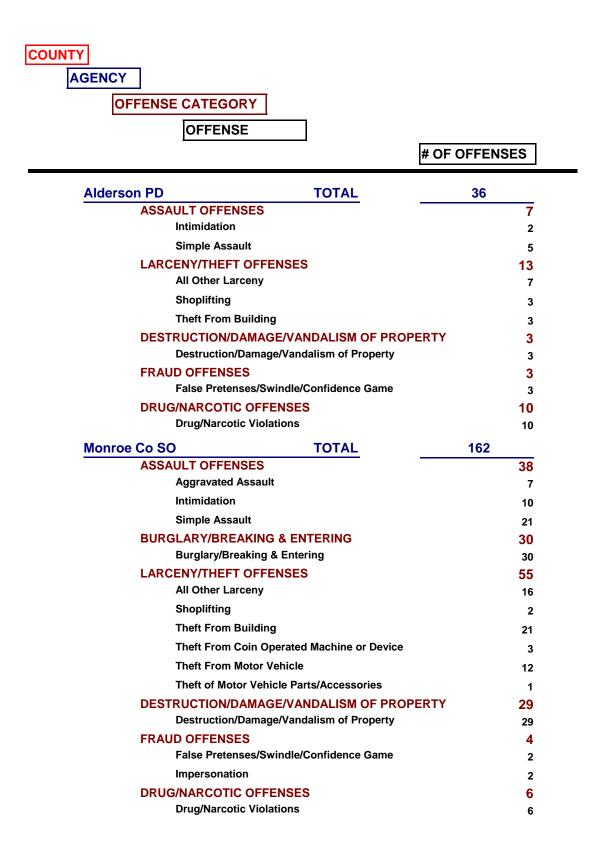


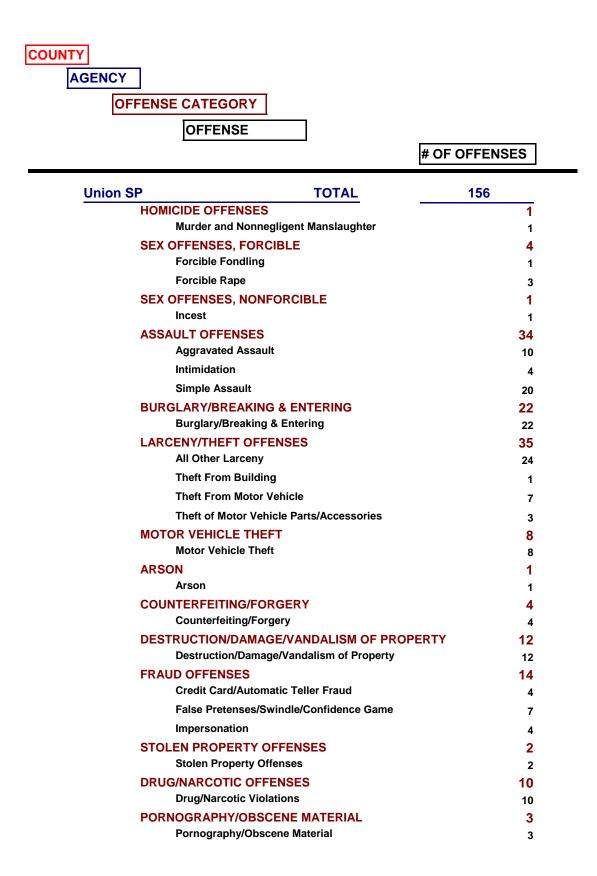


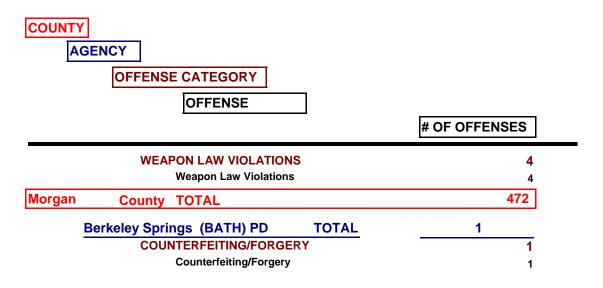


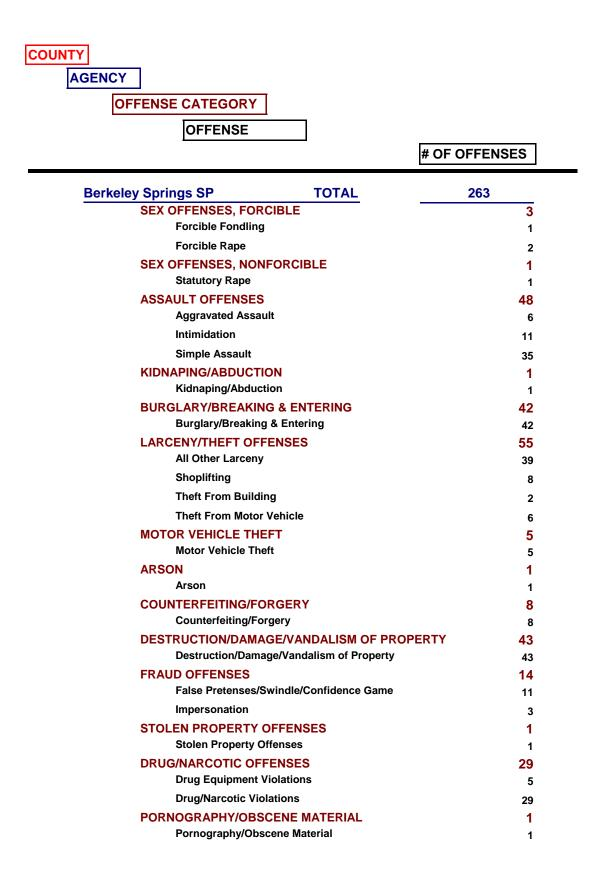





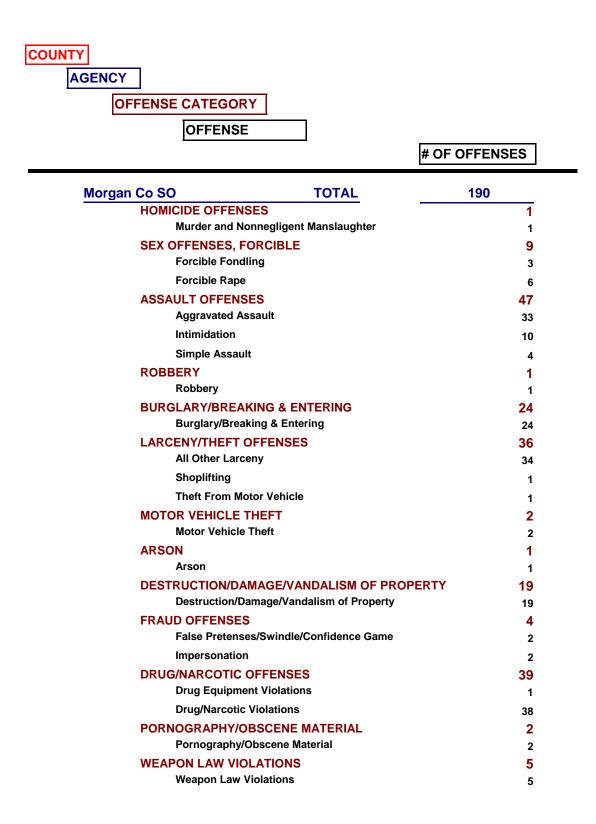


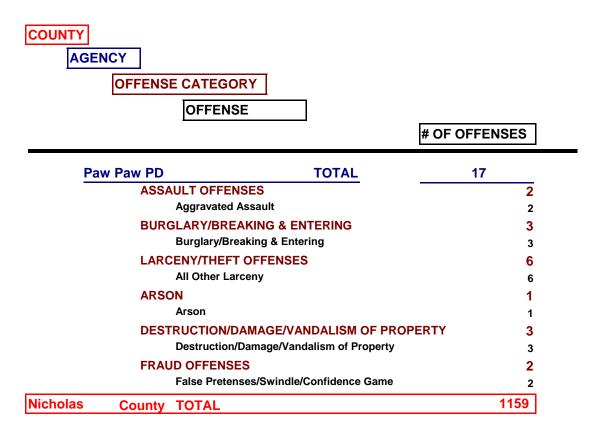


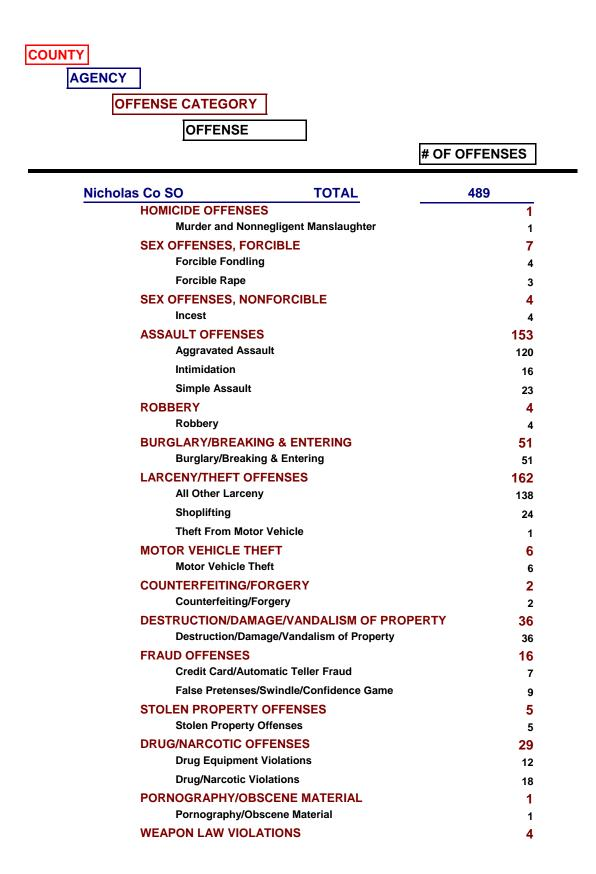


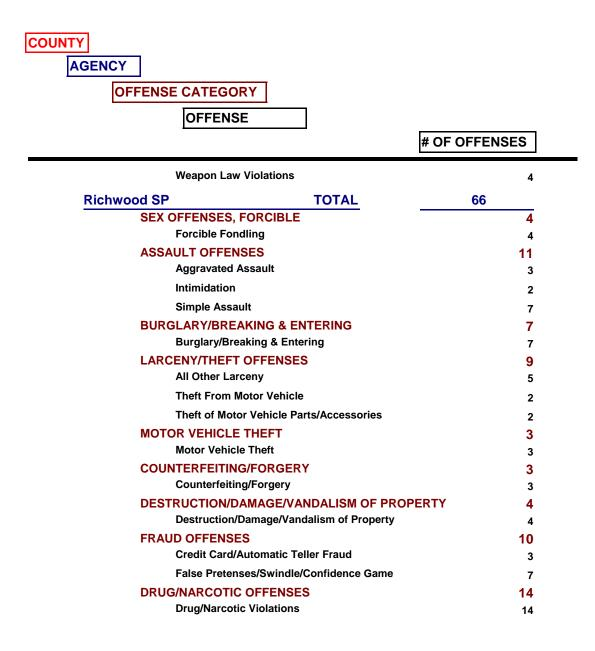


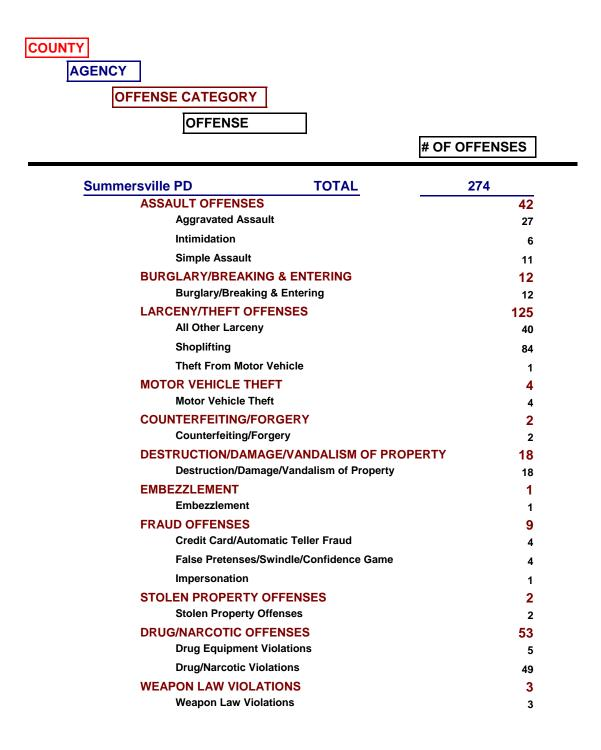


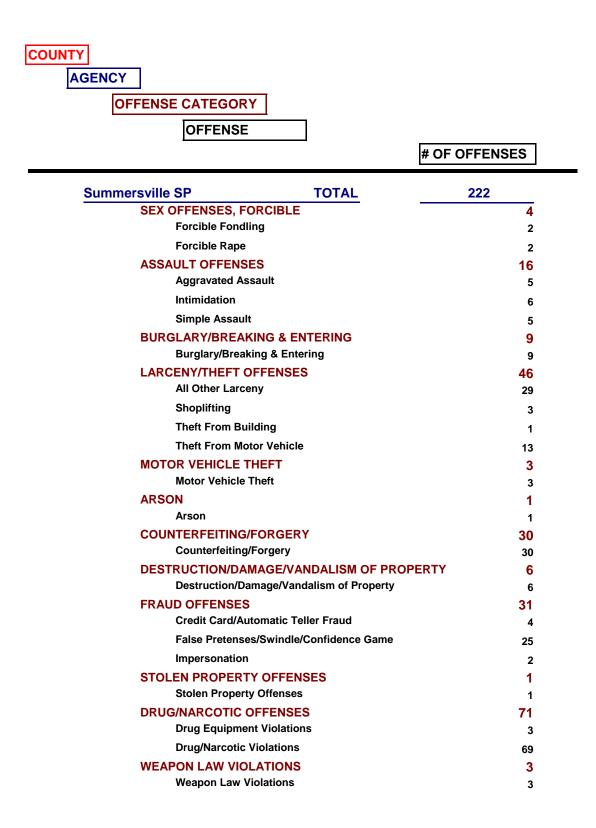


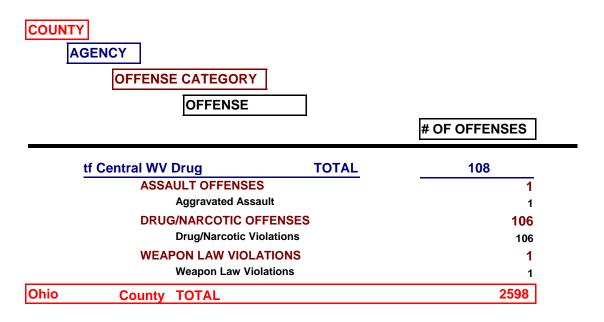


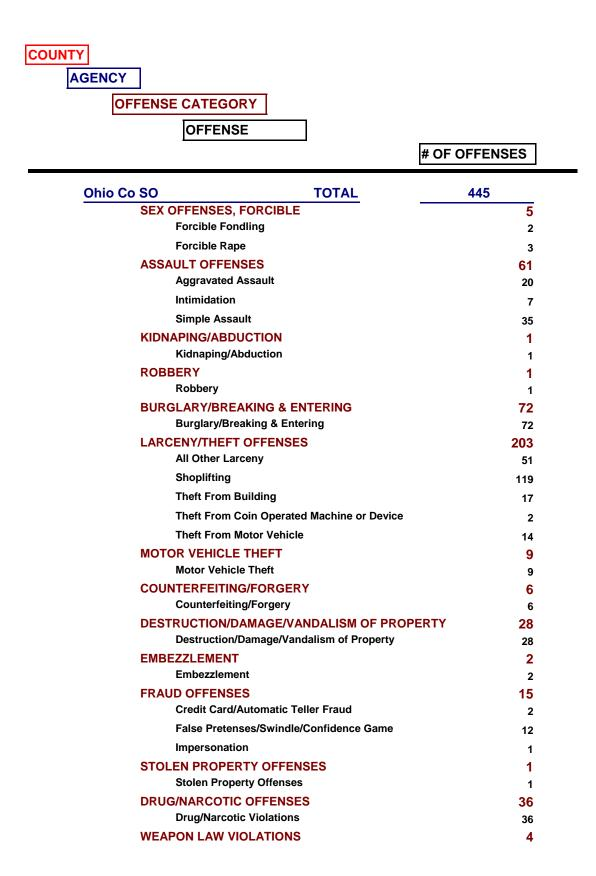





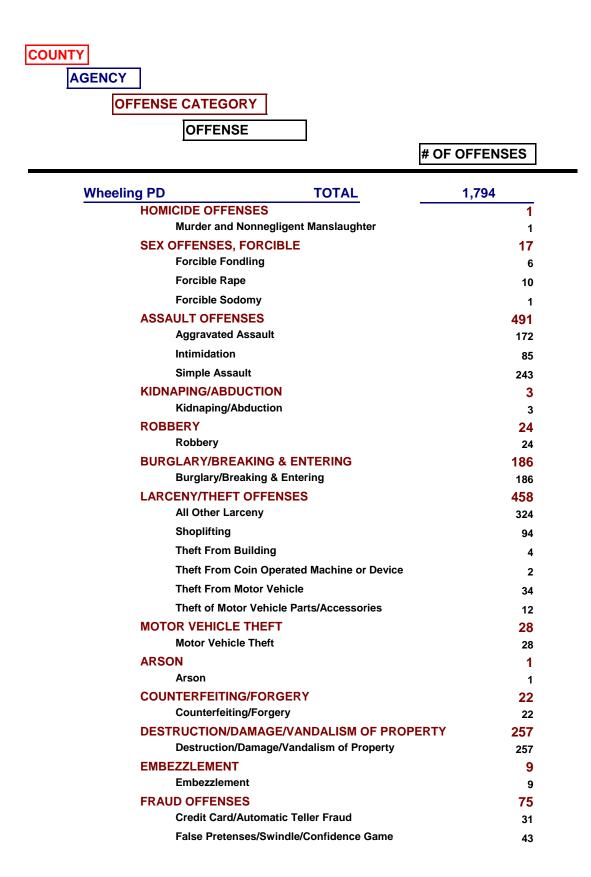


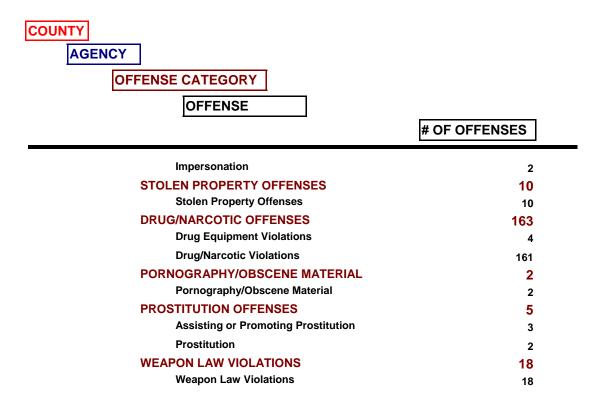


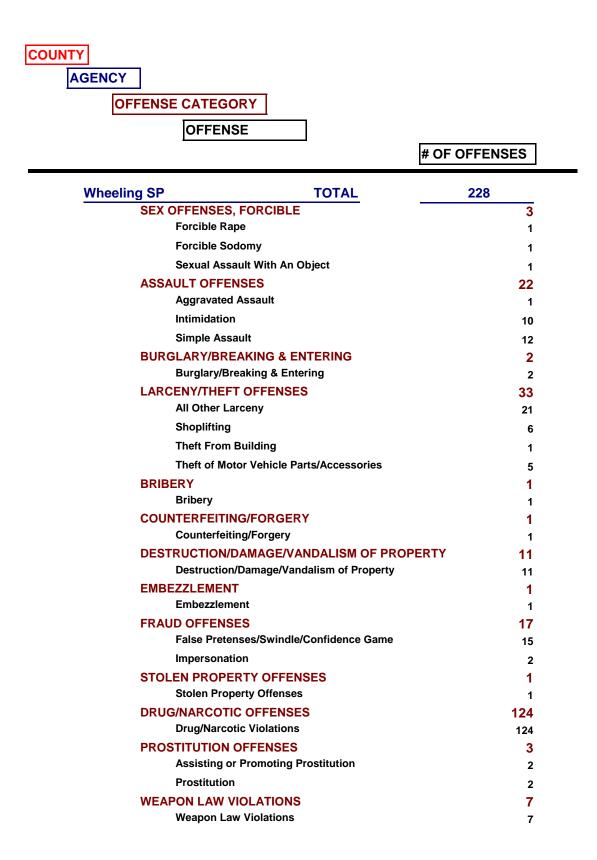


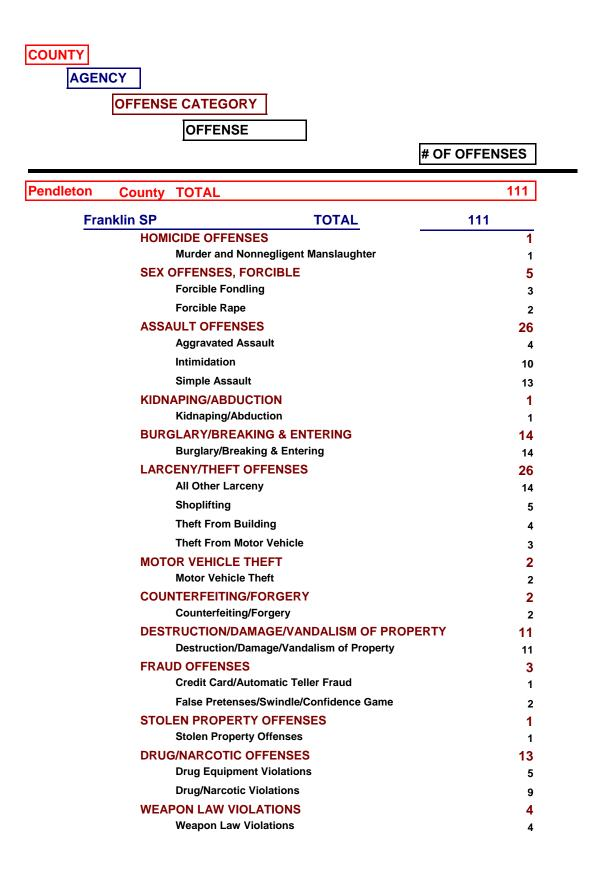


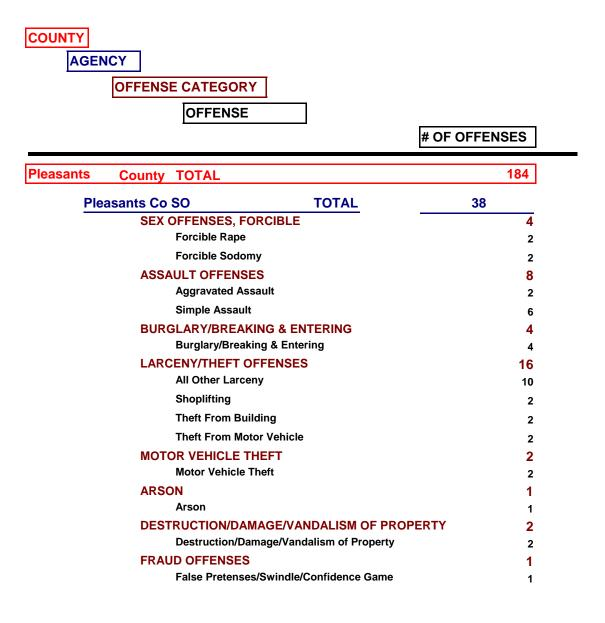


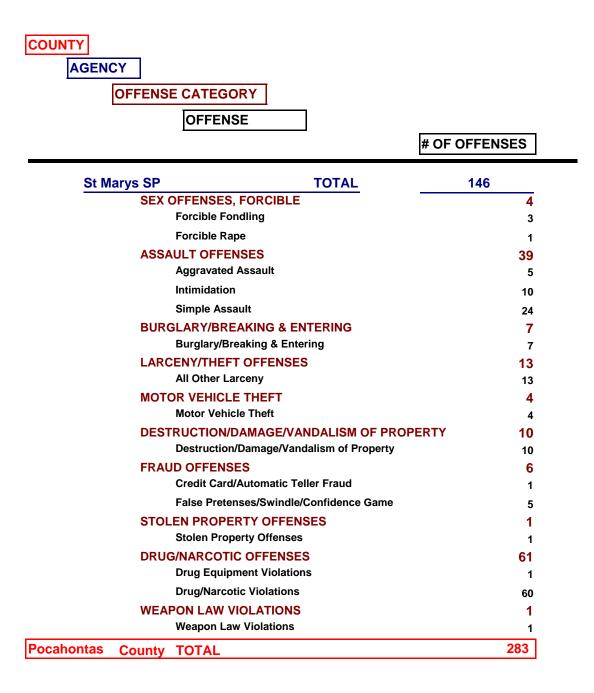


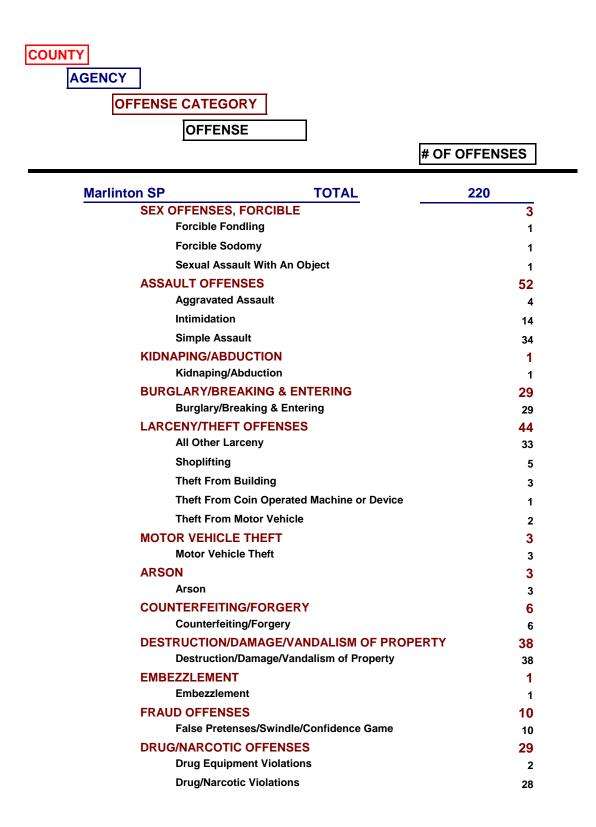


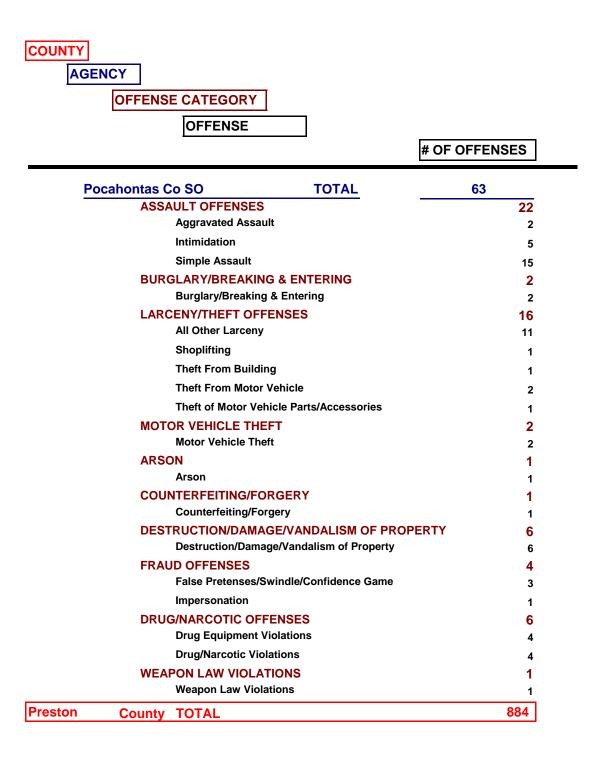


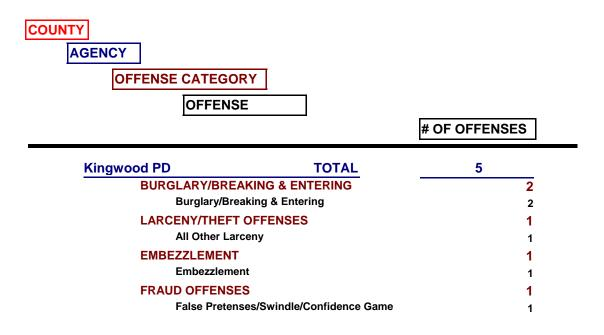


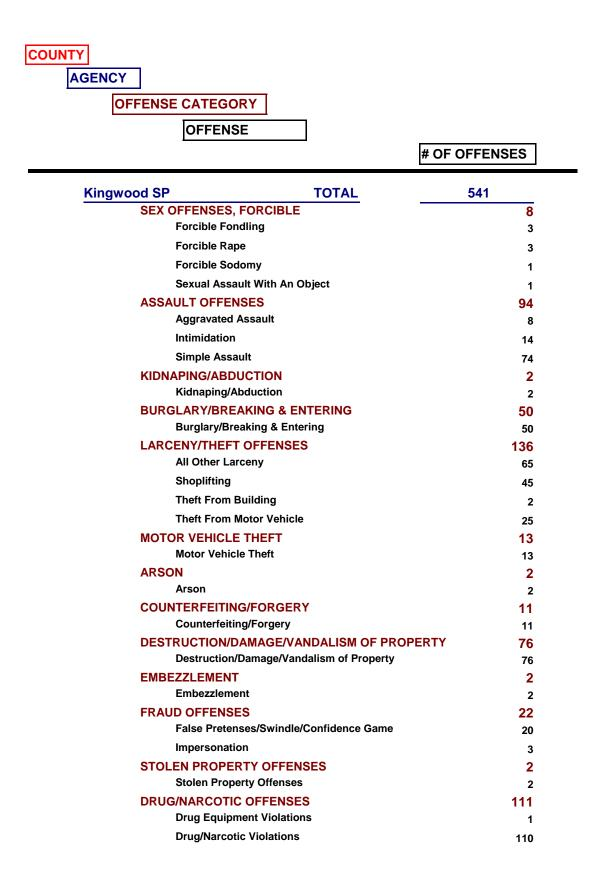


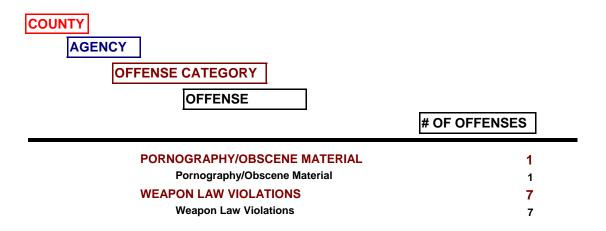


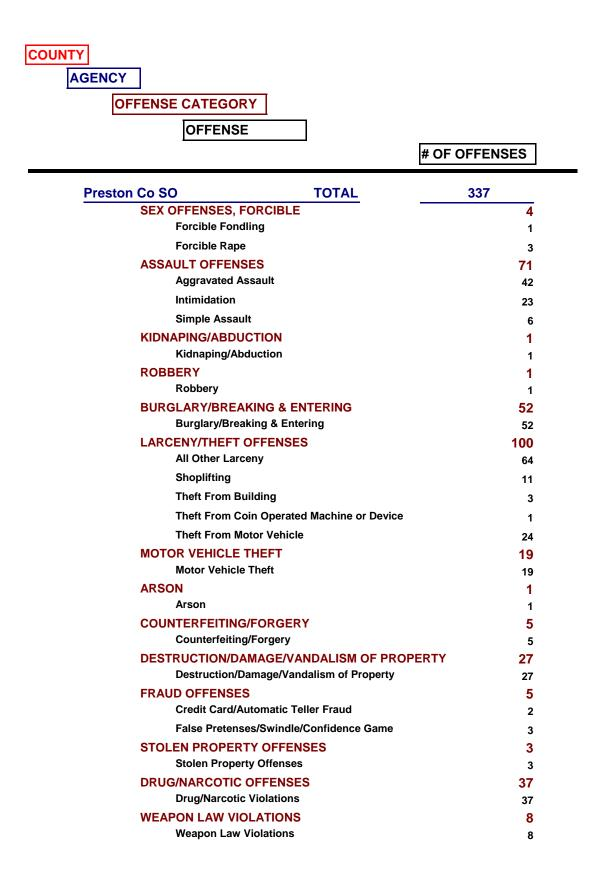


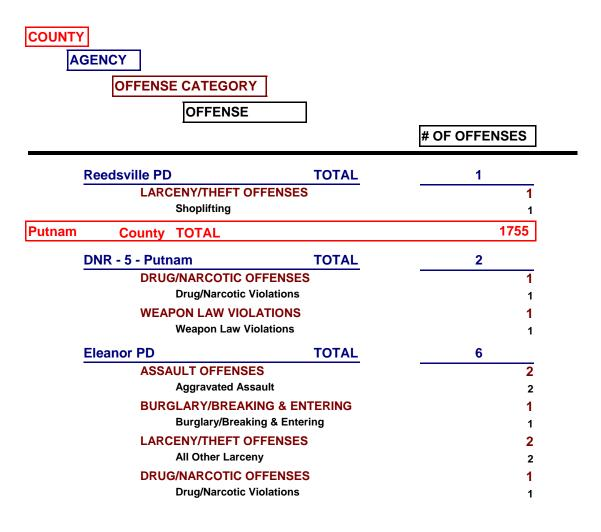


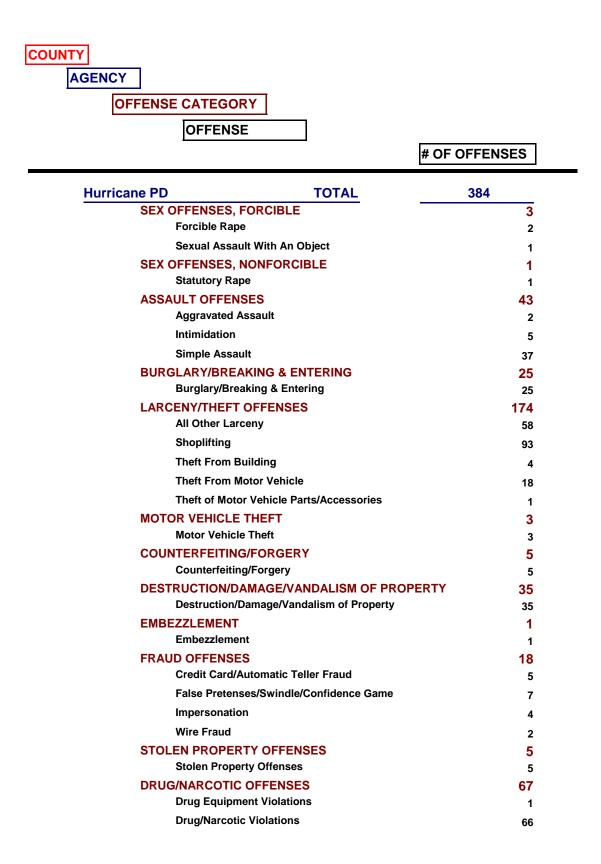




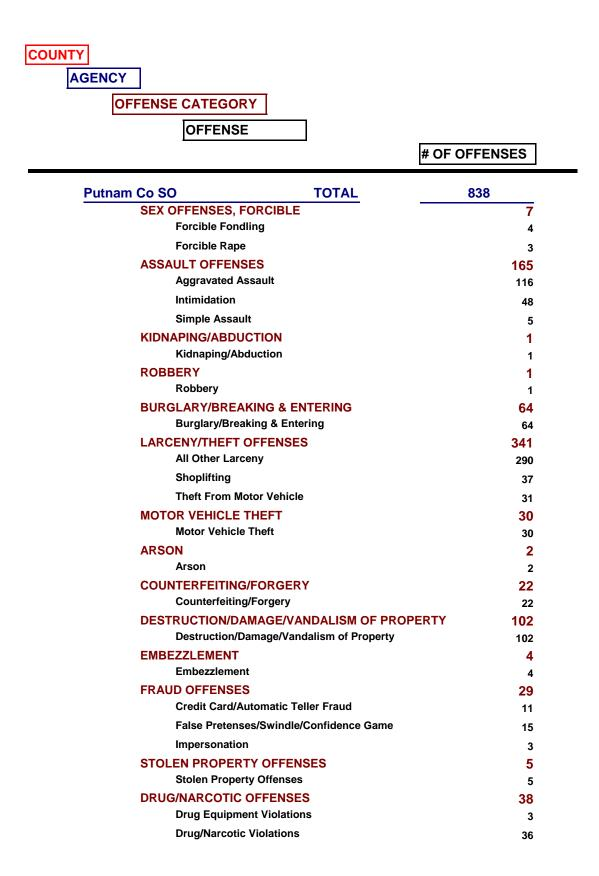


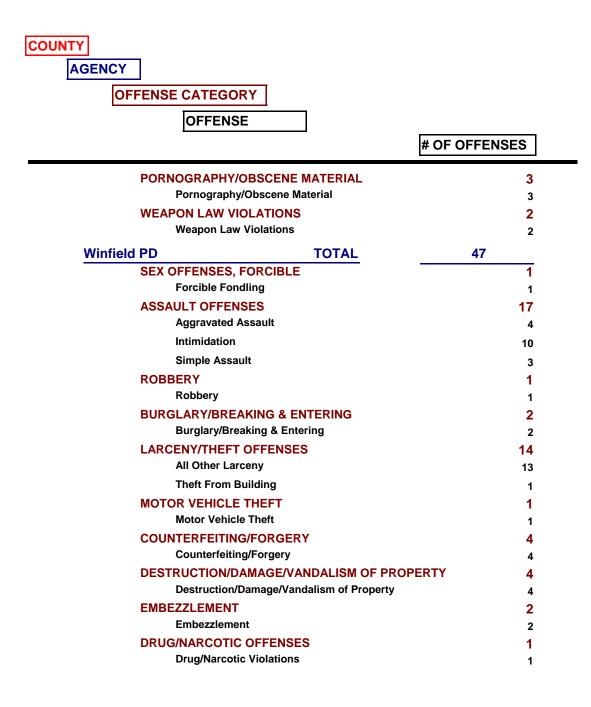


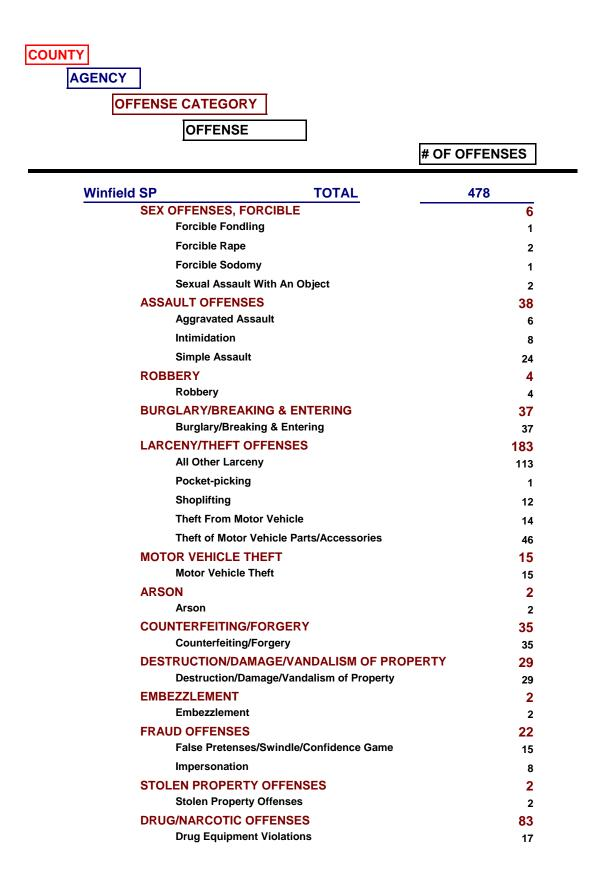





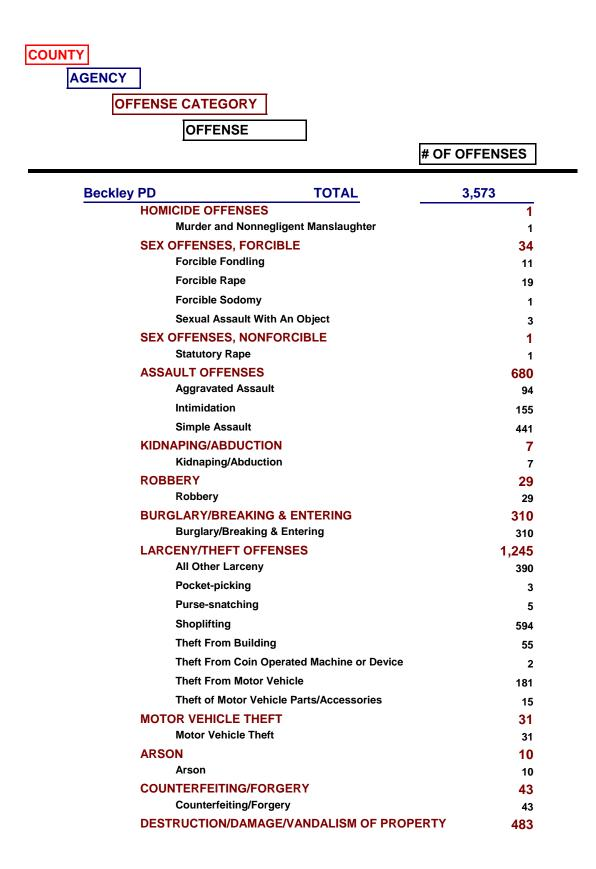


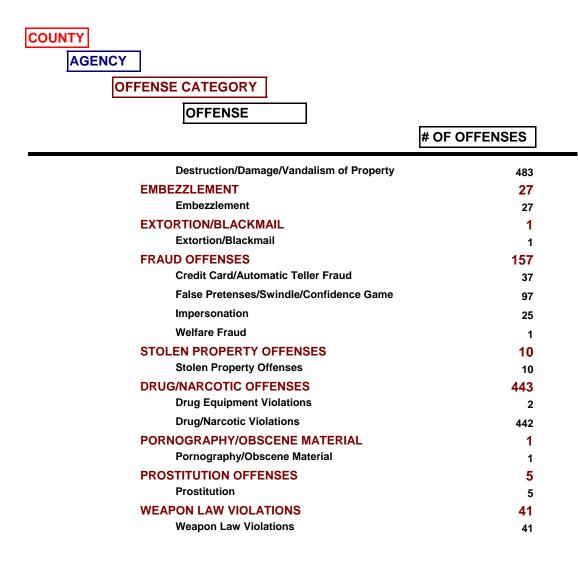


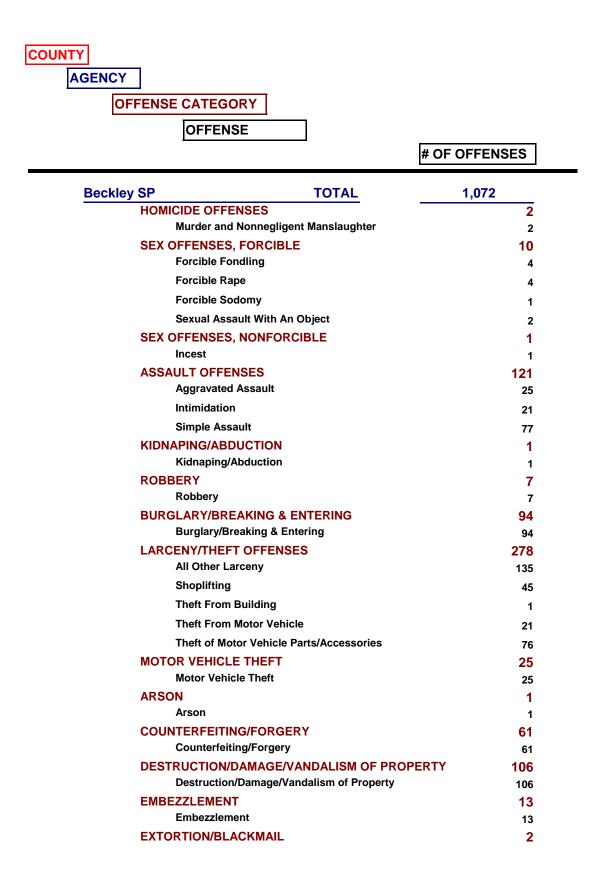


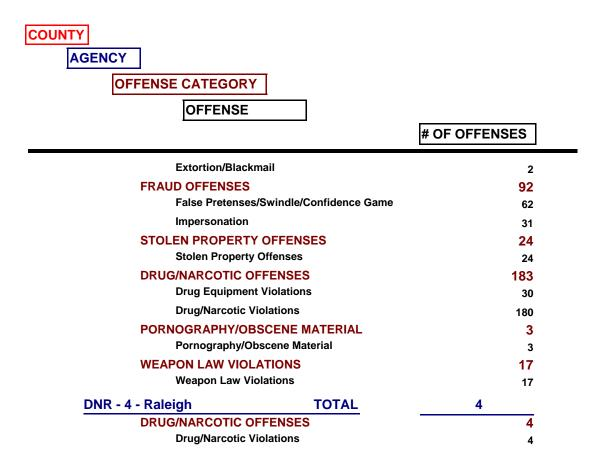


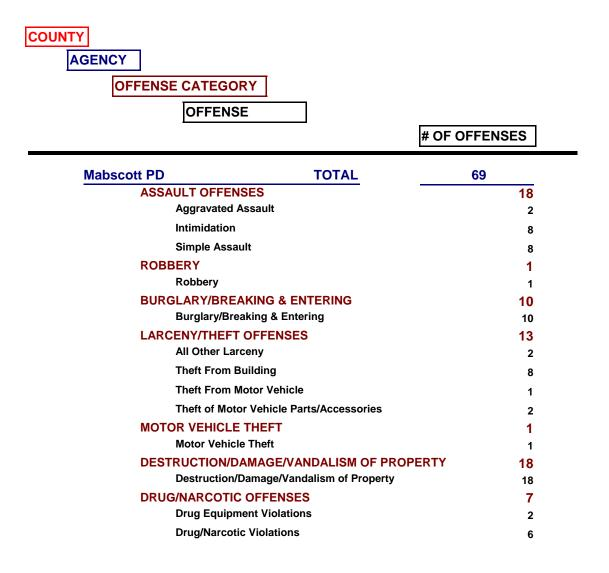


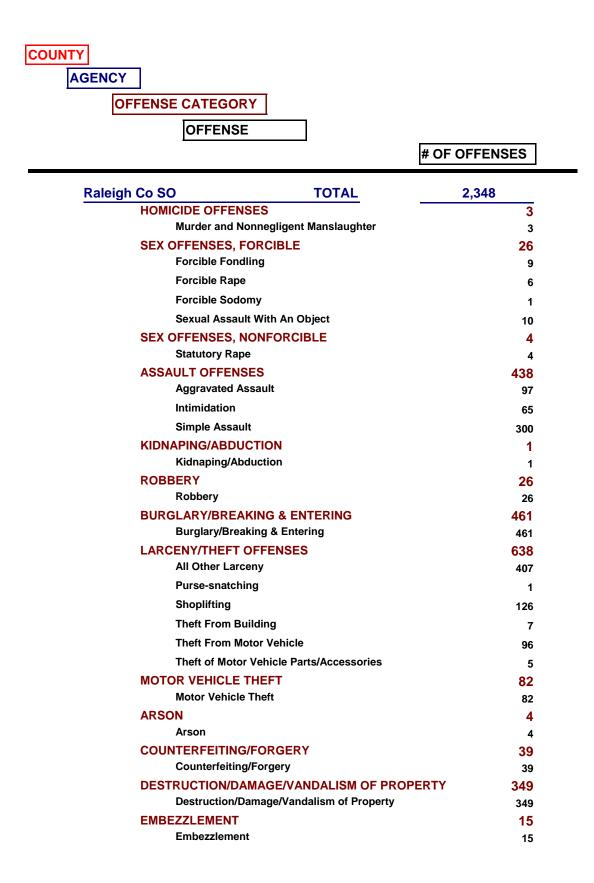


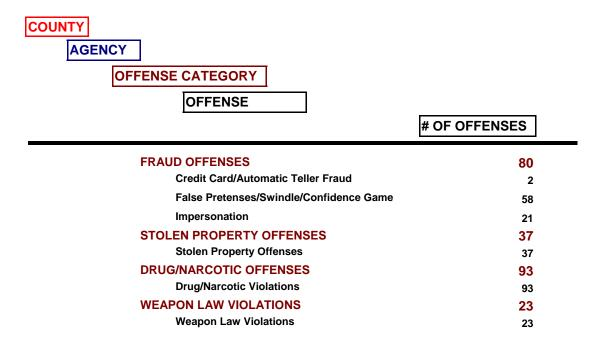


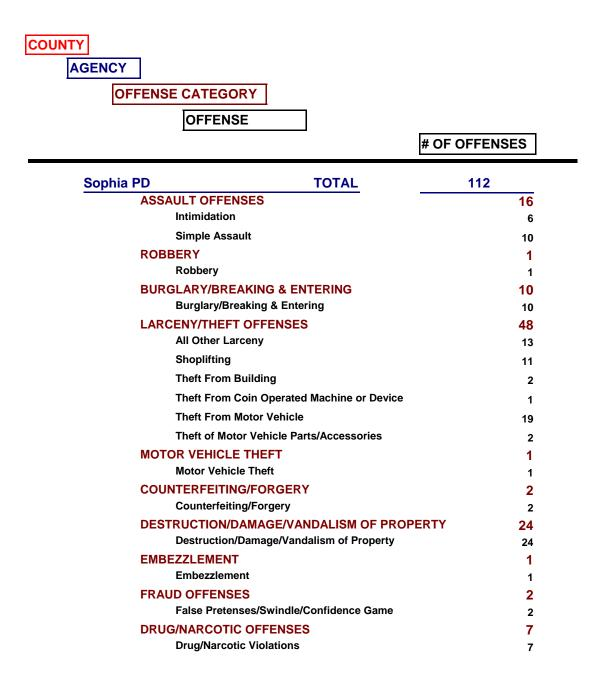


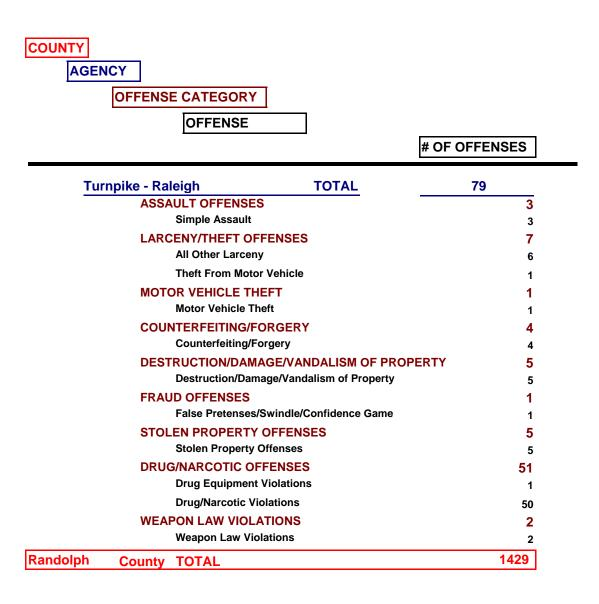


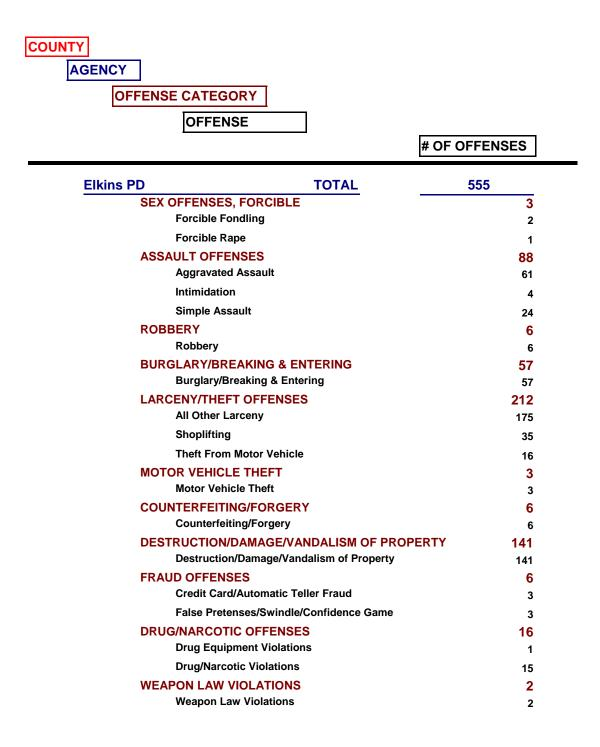


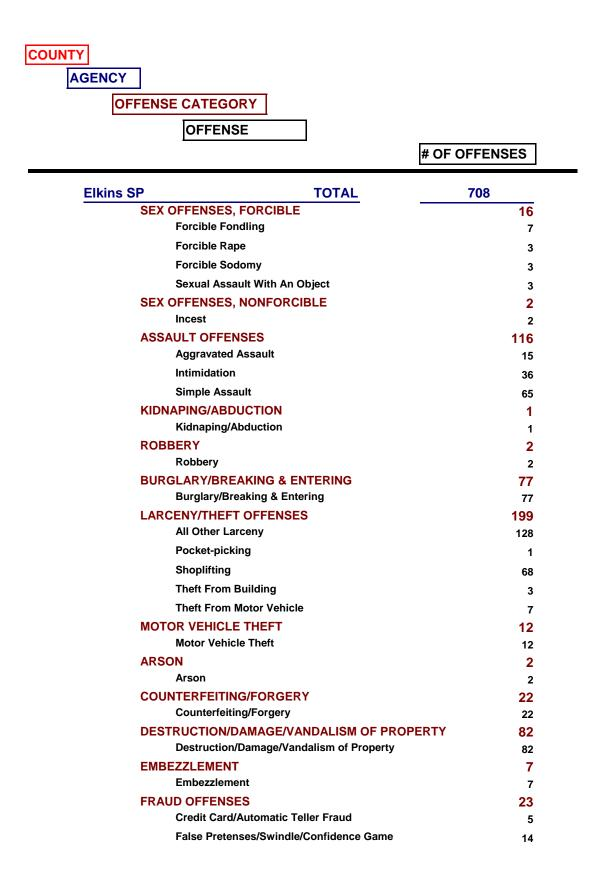




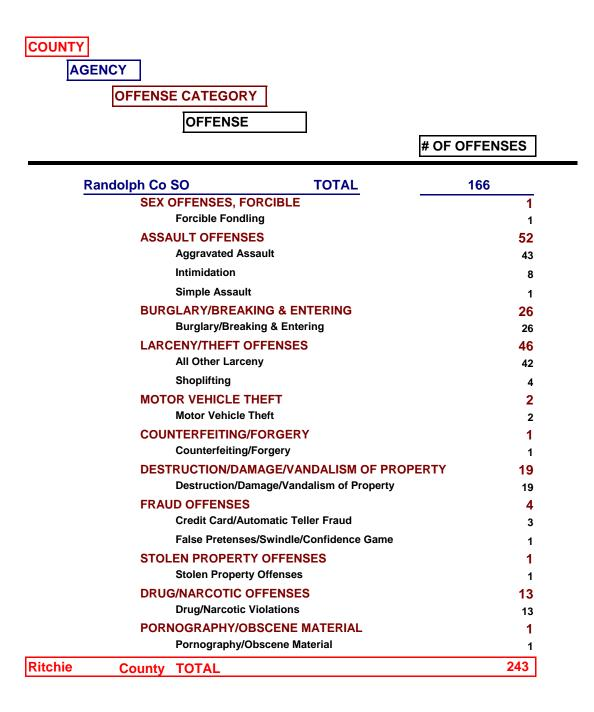


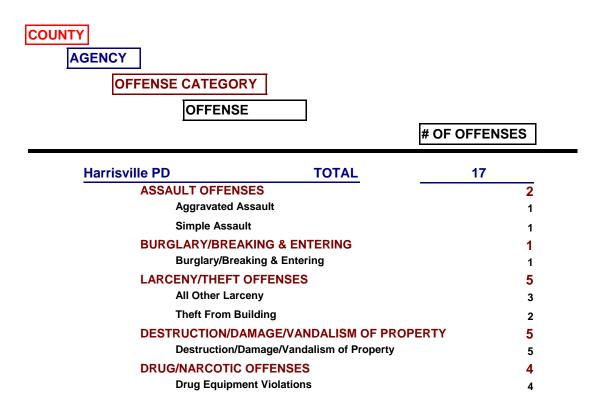


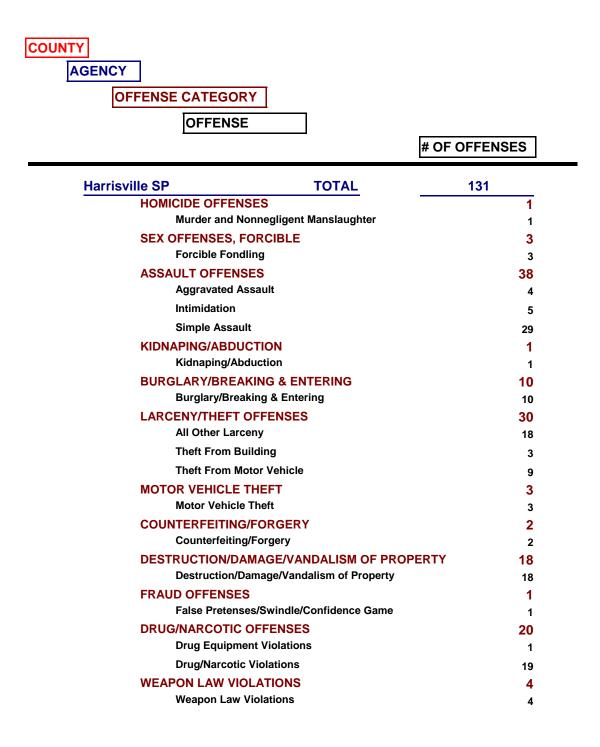


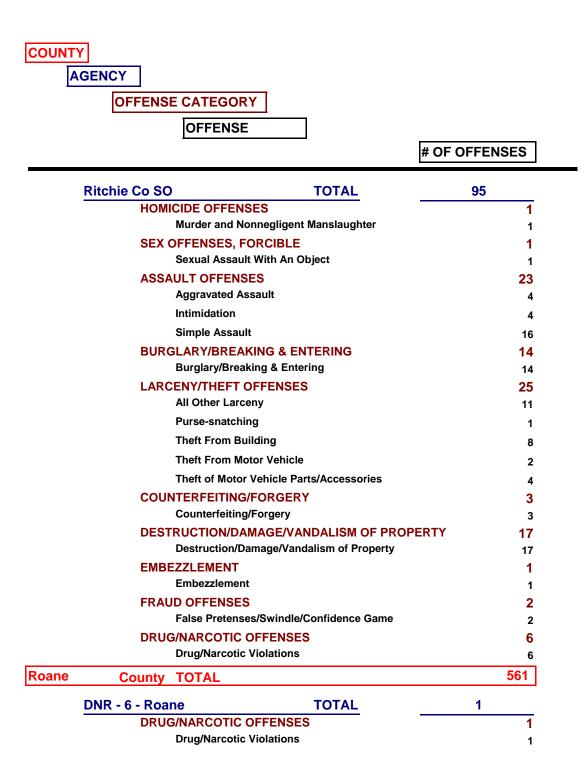


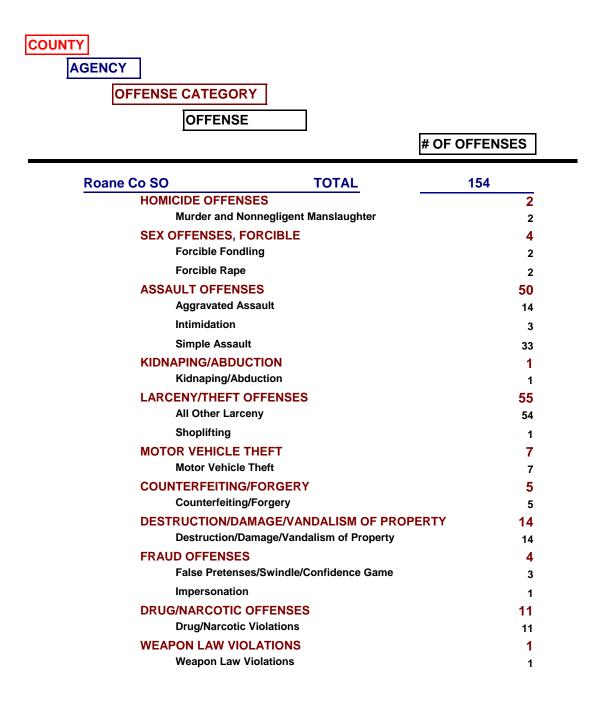


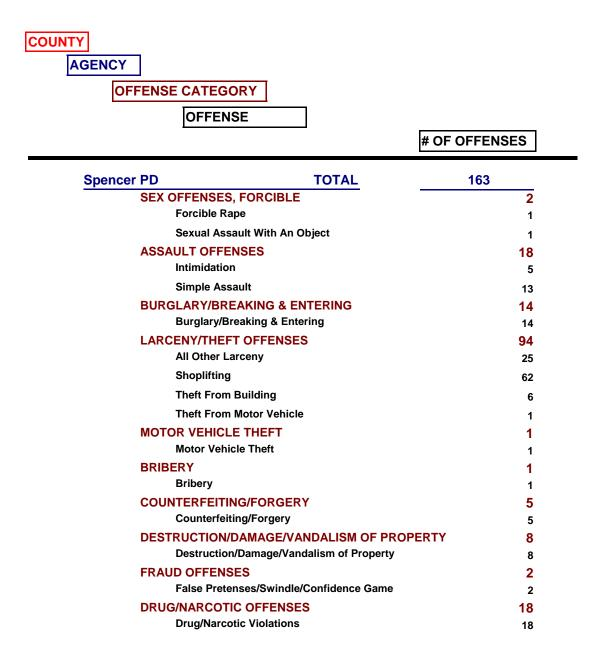


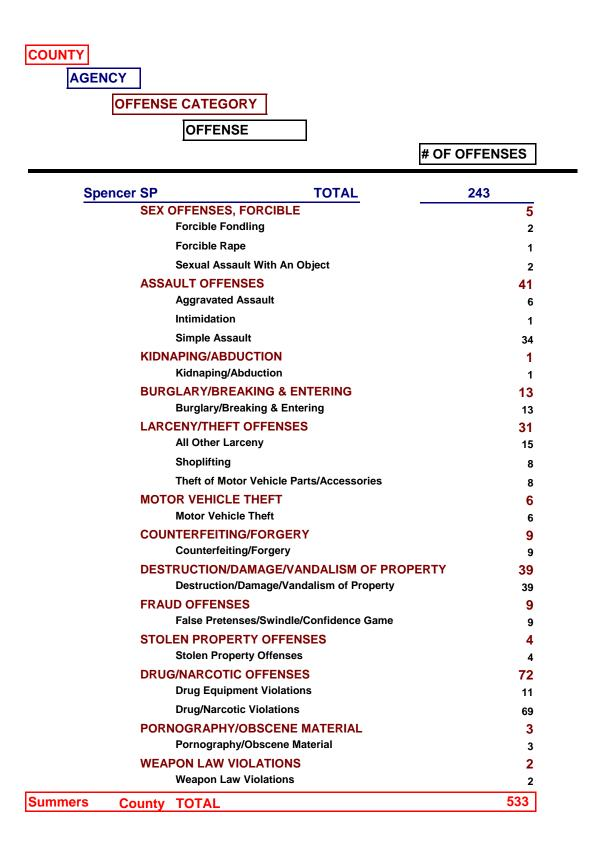


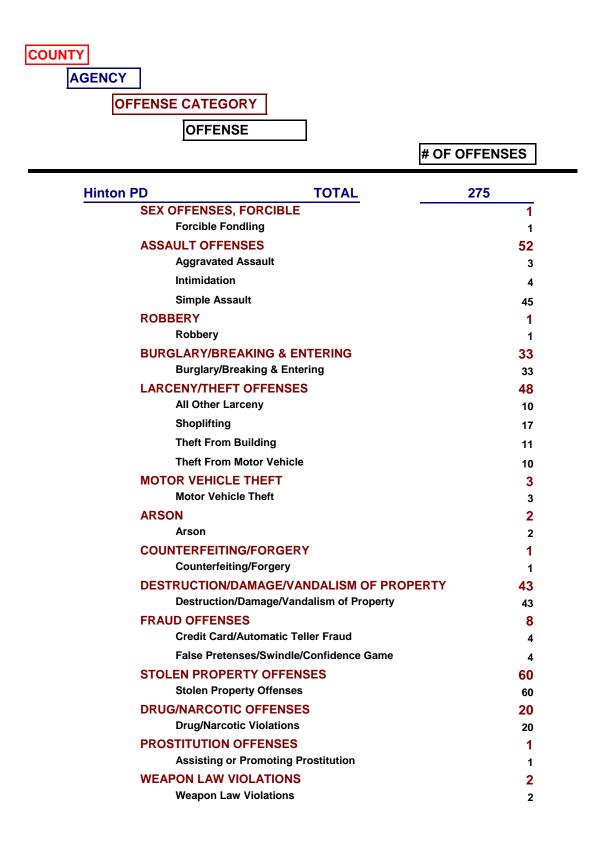


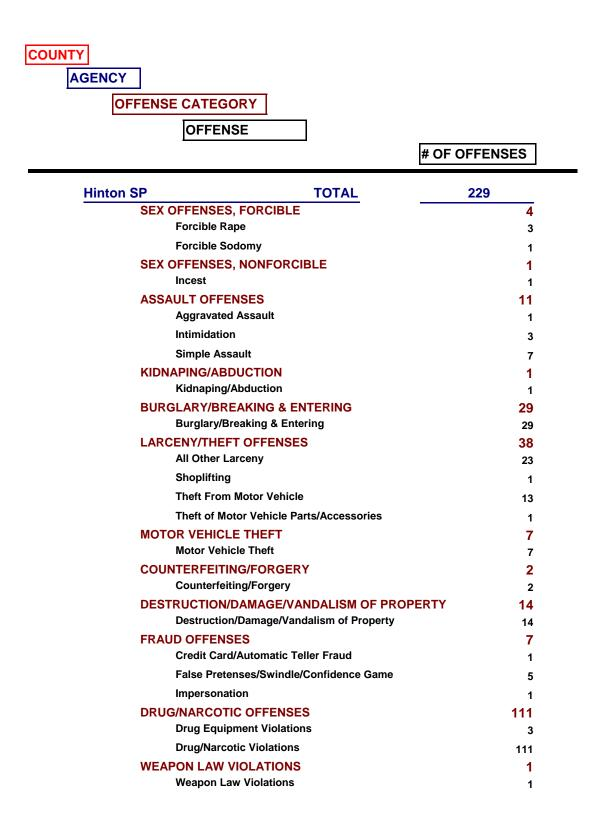


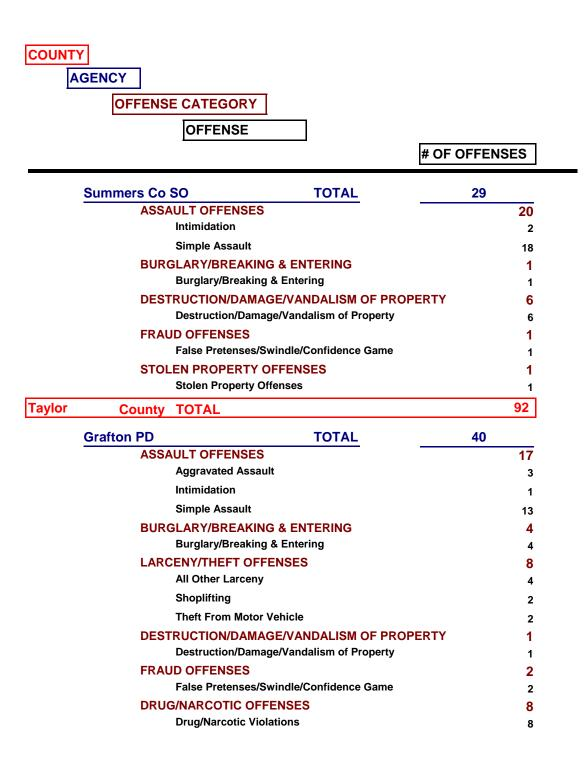


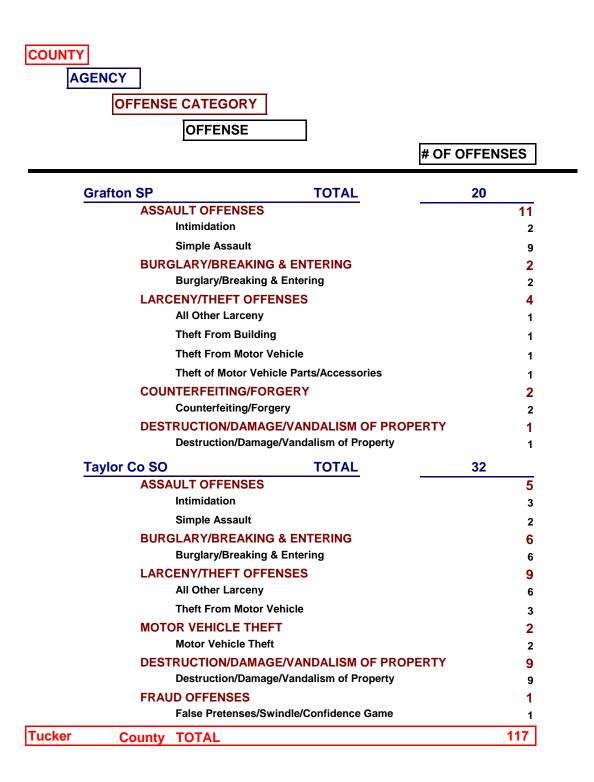


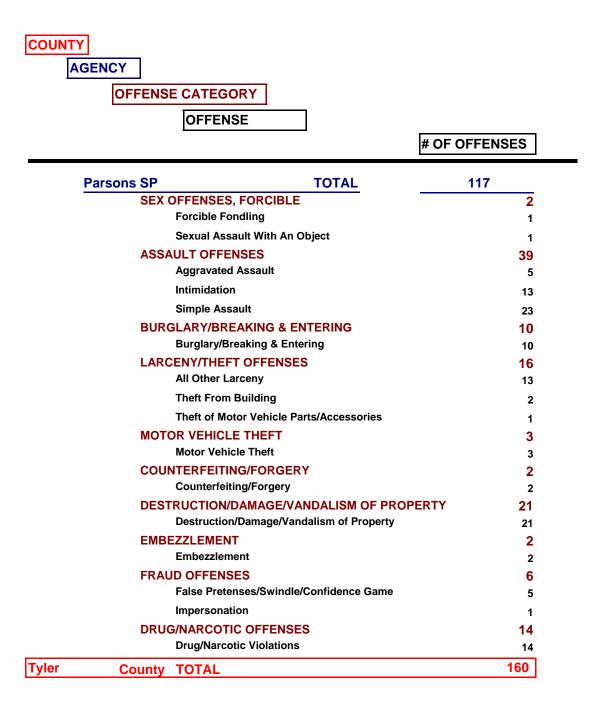


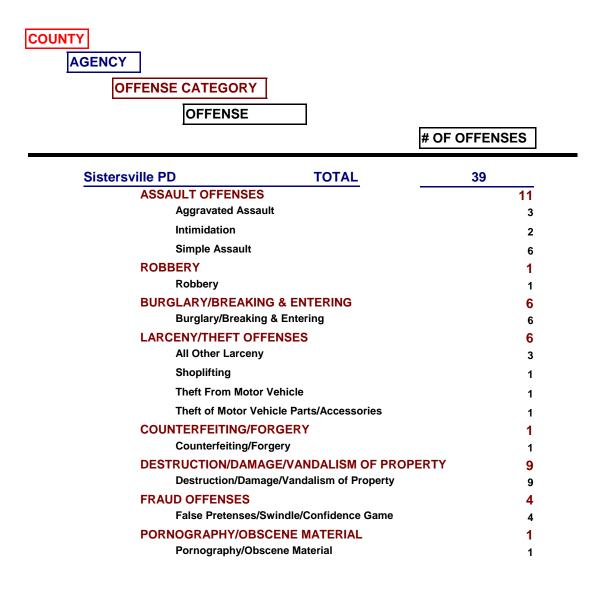


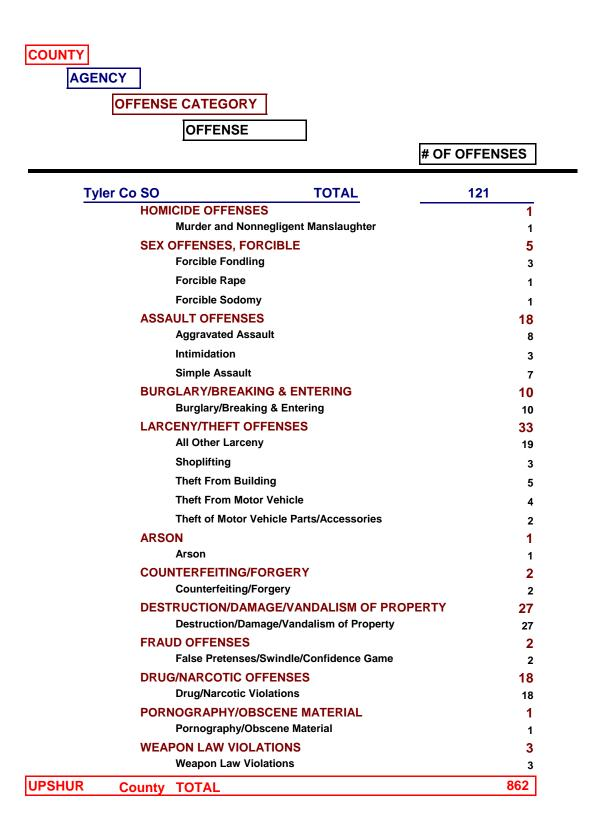


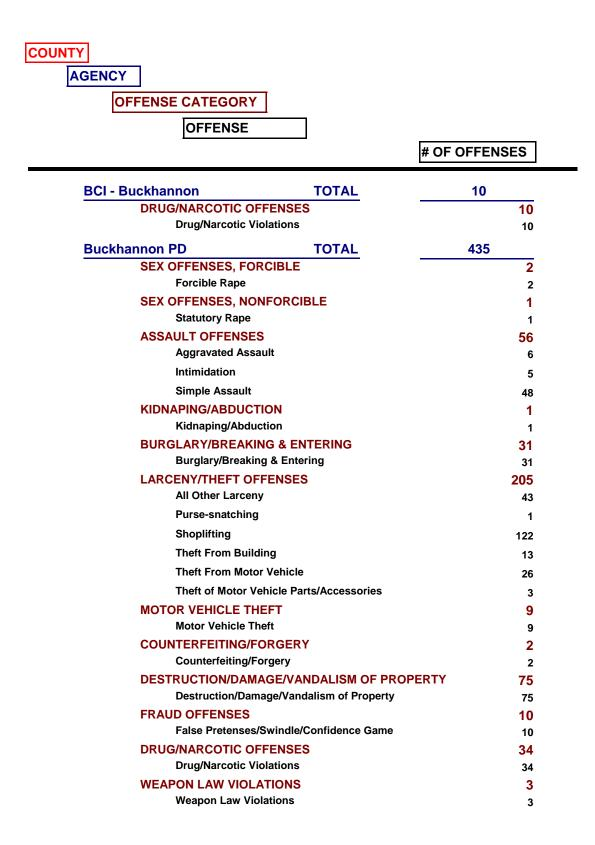


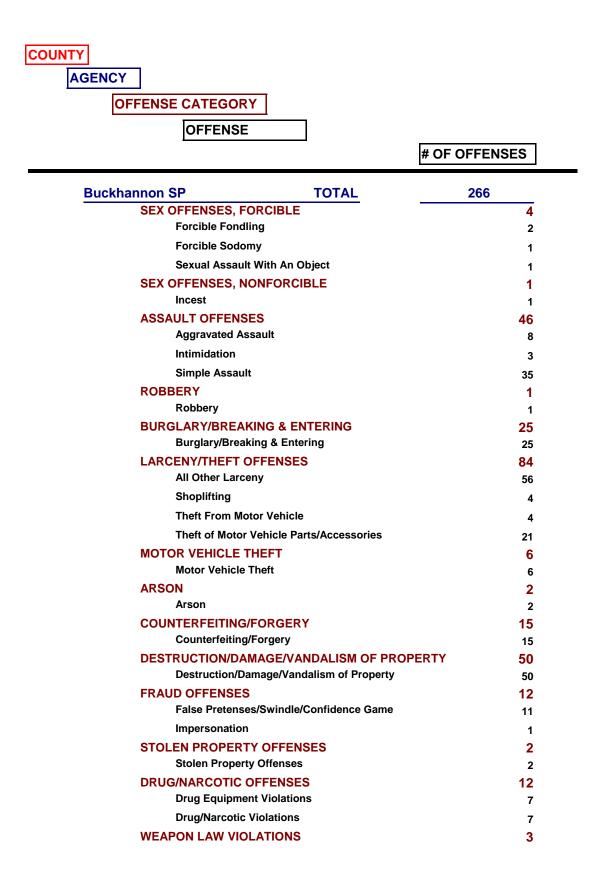


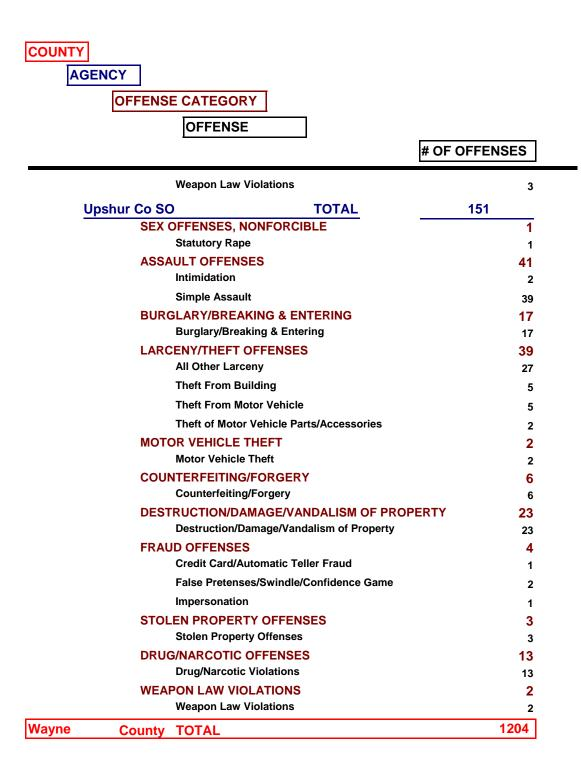


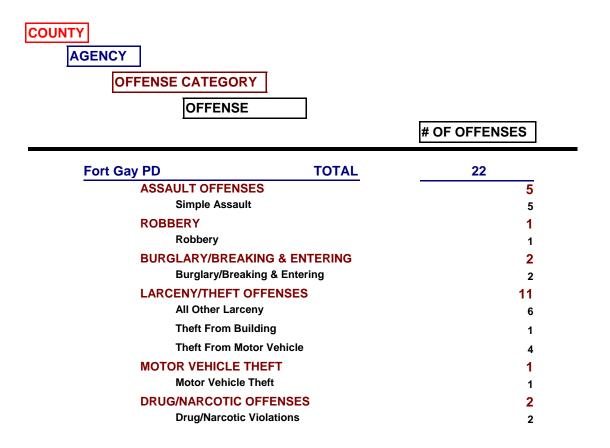


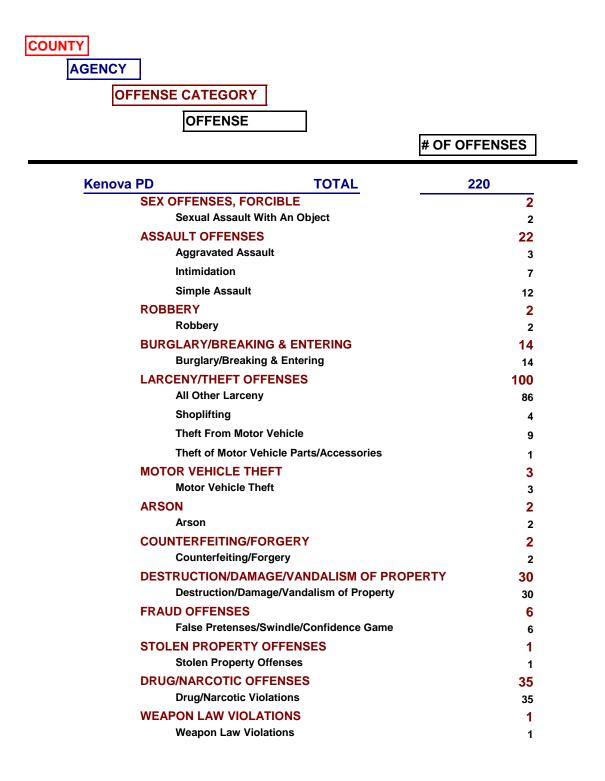


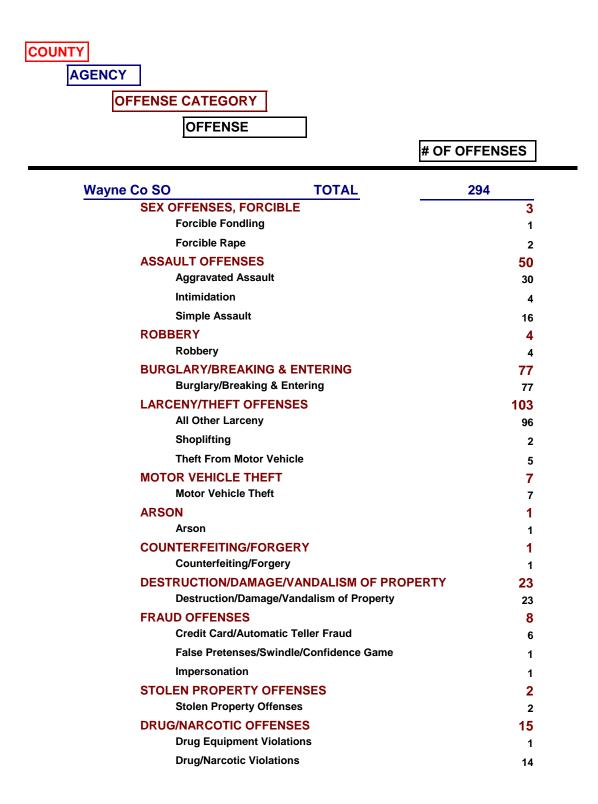


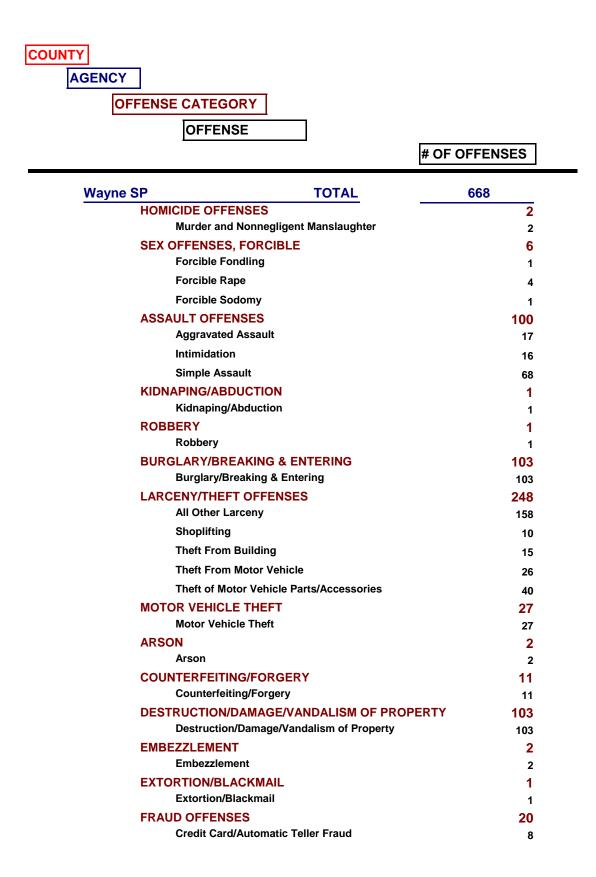


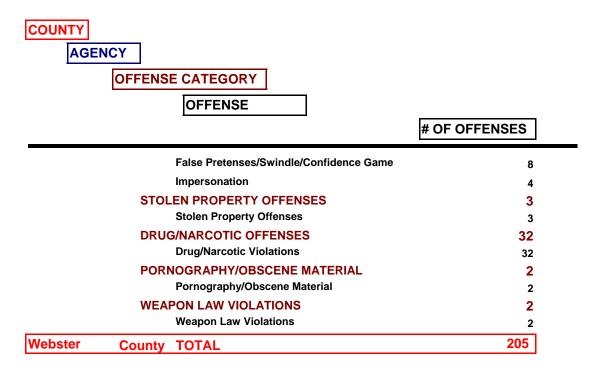


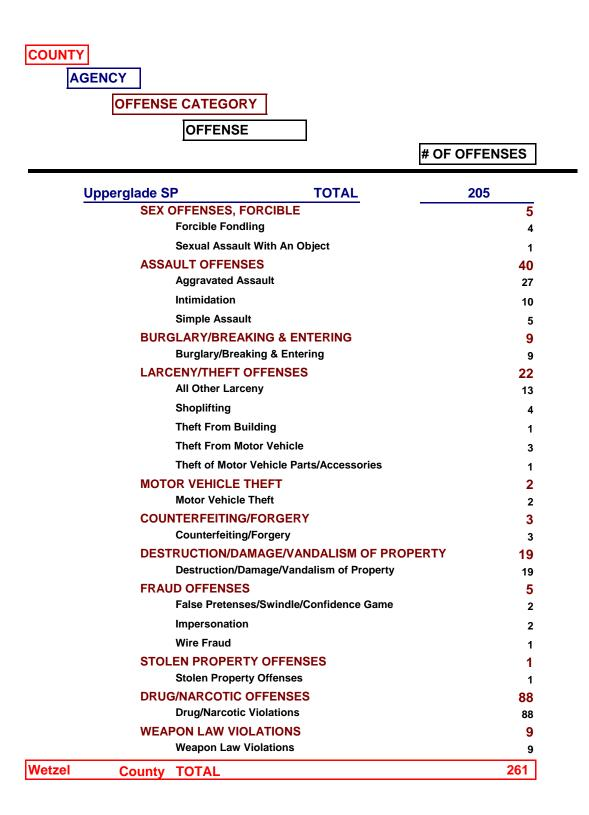


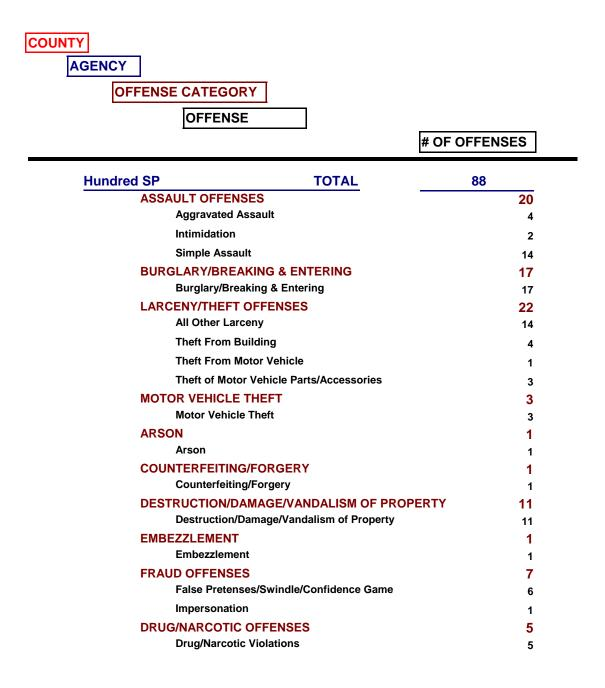


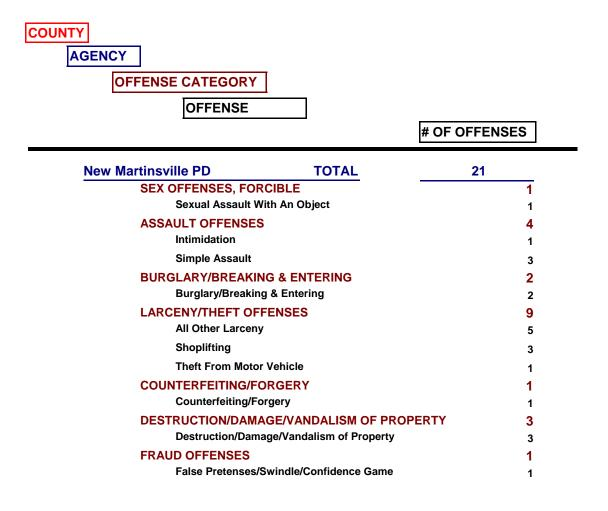


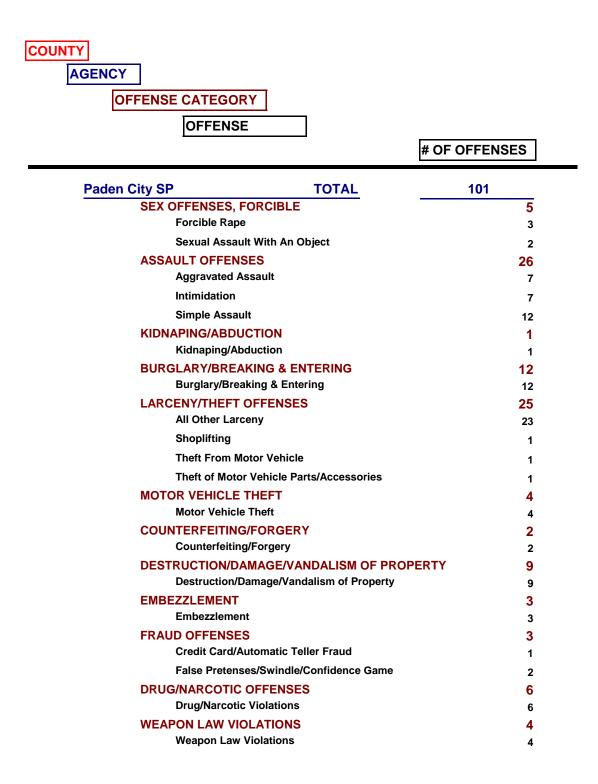


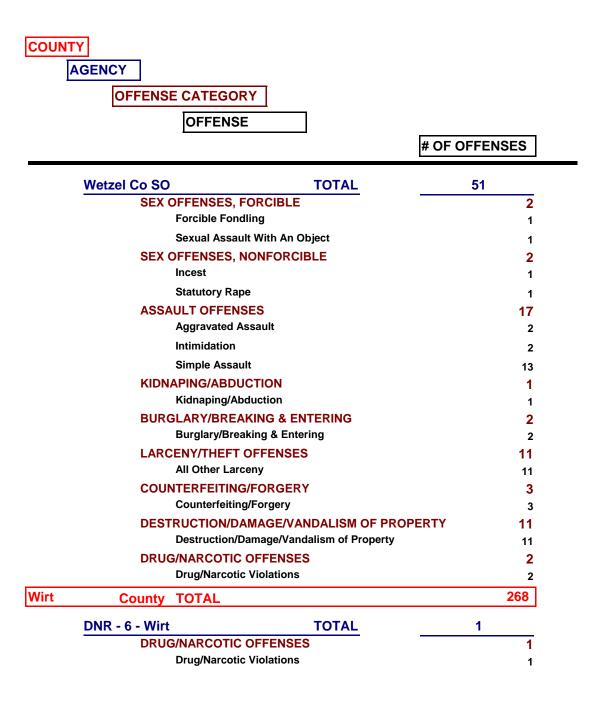


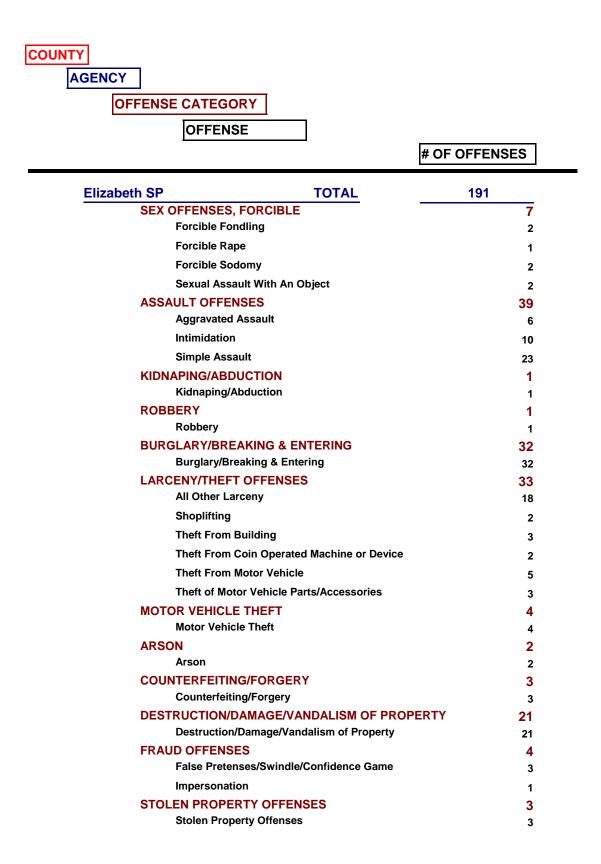


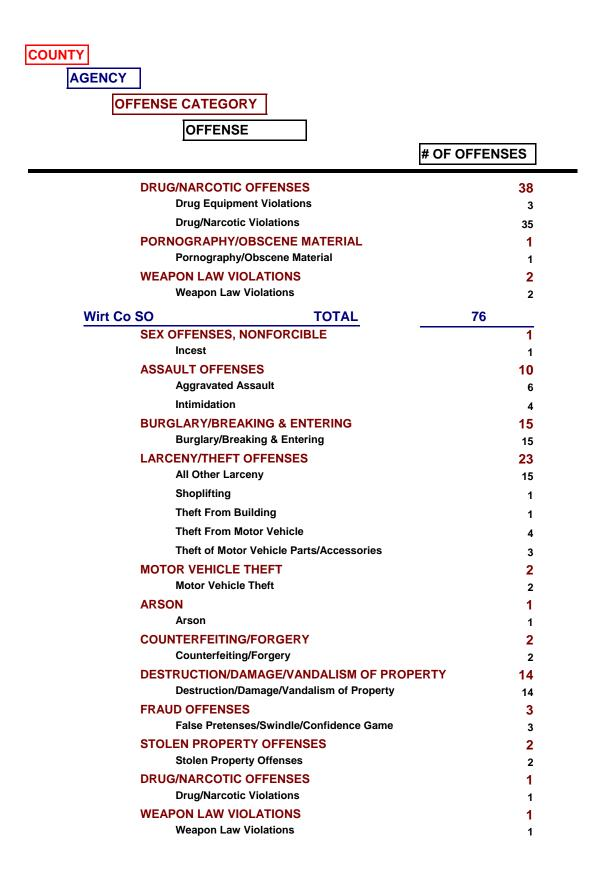


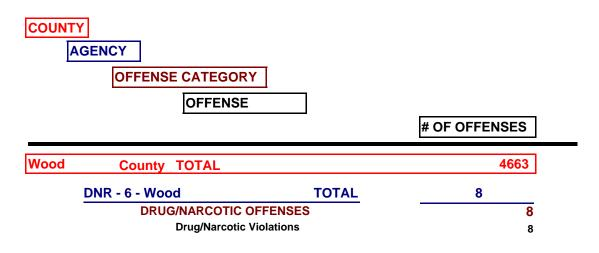


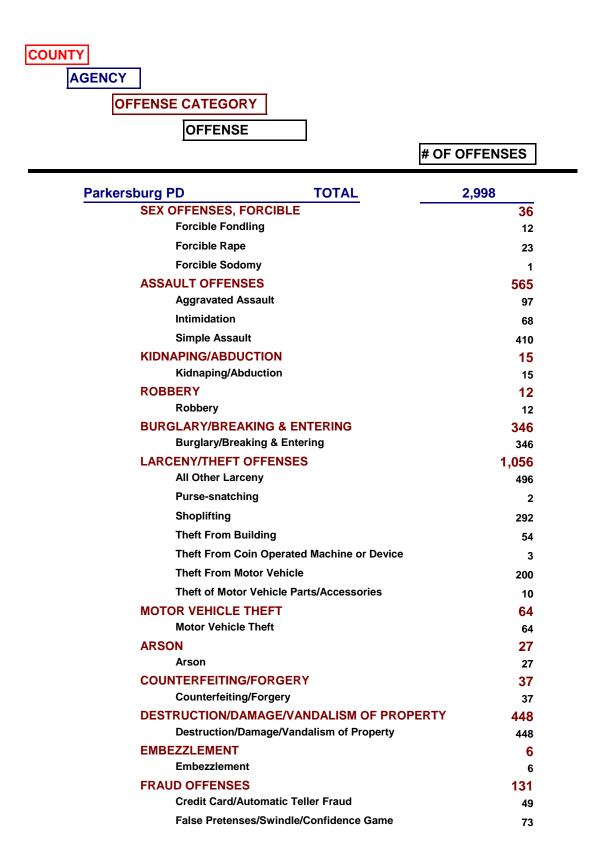


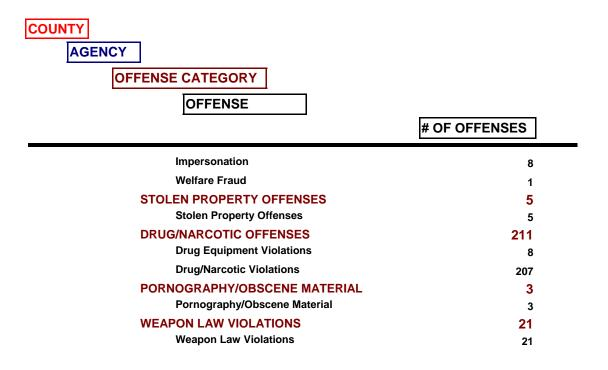


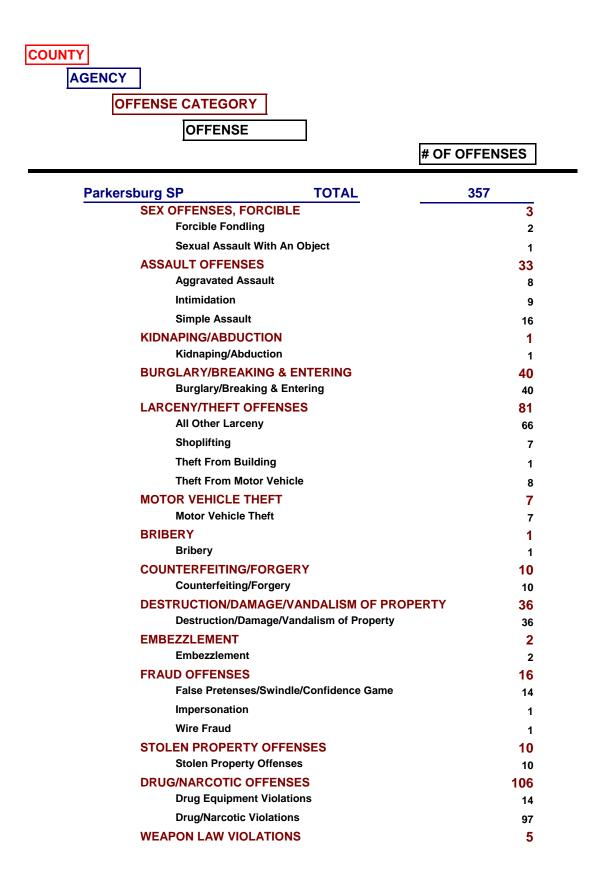


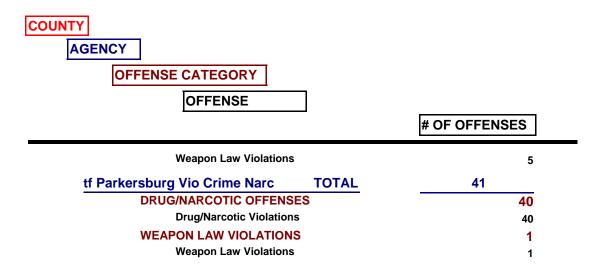


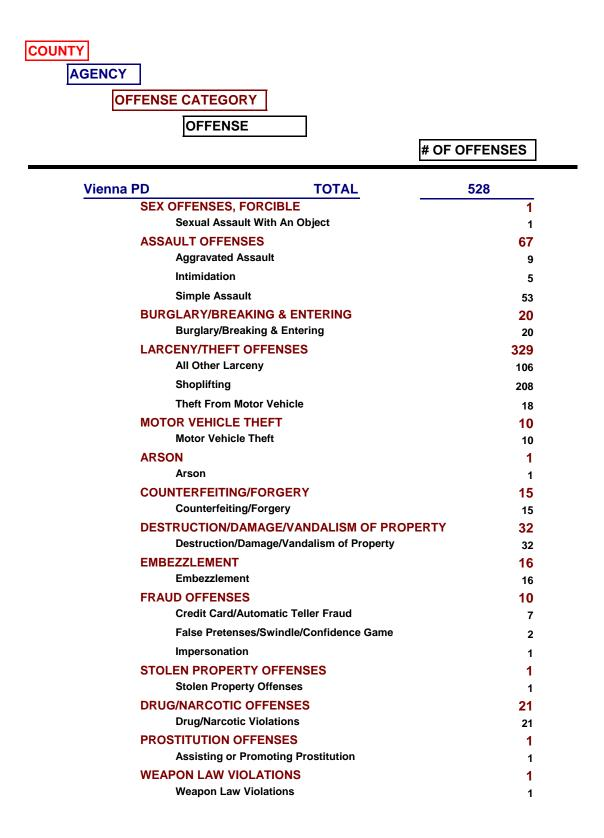


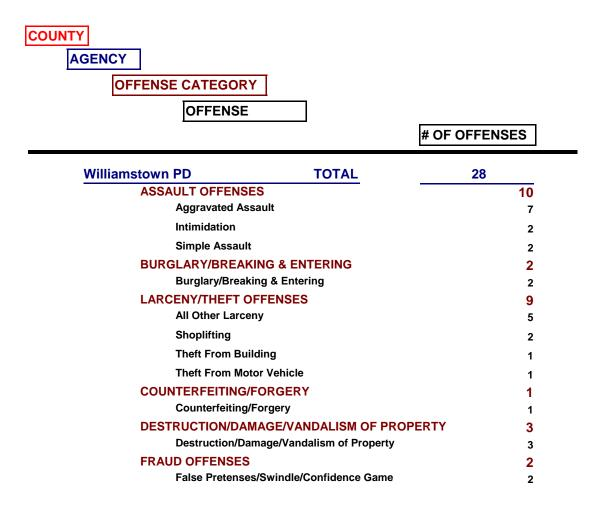


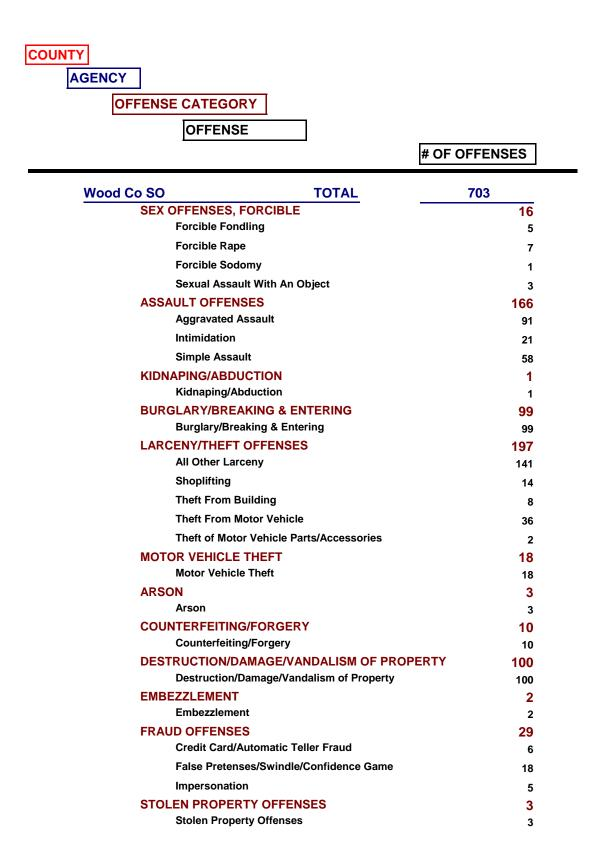





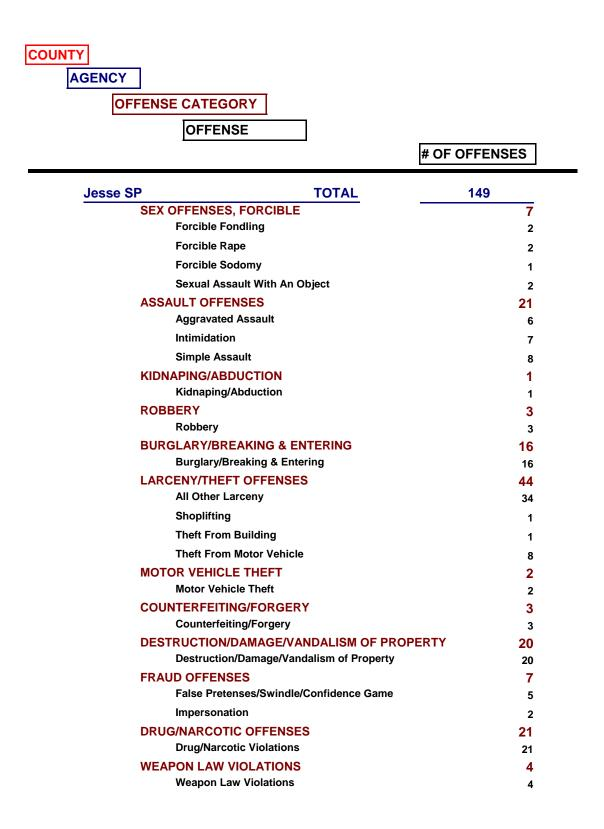


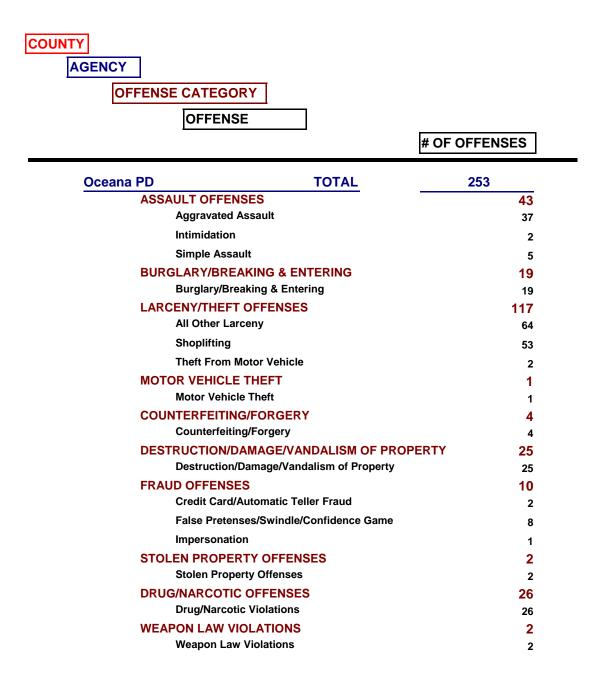


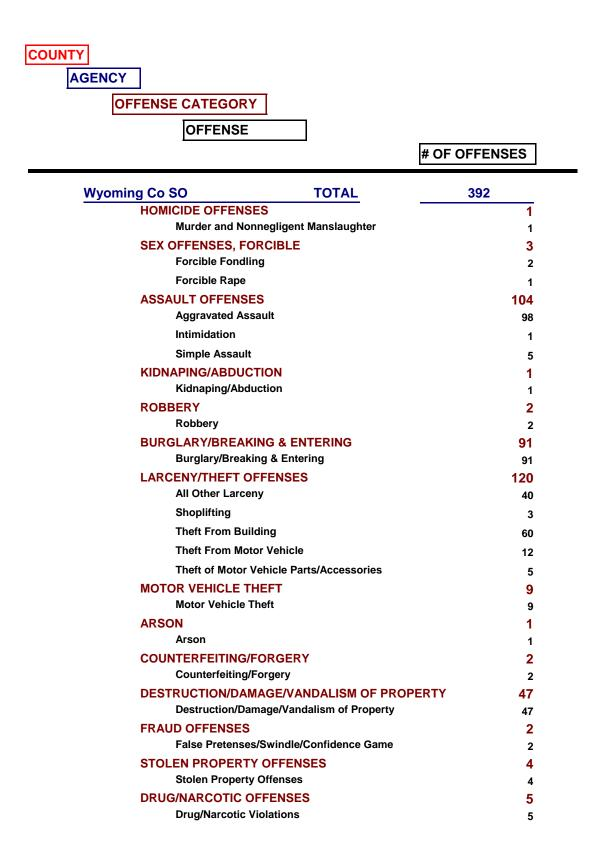













2013



78,124

		2013		
		# of ARRESTS	Adult Arrests	Juvenile Arrests
Barbour Co	unty			
Barbour Co SO				
Simple Assault		7	7	0
Burglary/Breaking & B	Entering	1	1	0
Drug/Narcotic Violatio	ons	3	3	0
All Other Offenses		3	3	0
Barbour Co SO	TOTAL	14	14	0
Belington PD				
Aggravated Assault		1	1	0
All Other Offenses		1	1	0
Belington PD	TOTAL	2	2	0
DNR - 1 - Barbou	r			
Peeping Tom		1	1	0
All Other Offenses		60	50	9
DNR - 1 - Barbour	TOTAL	61	51	9
Philippi PD				
Aggravated Assault		10	10	0
Intimidation		2	0	2
Burglary/Breaking & B	Entering	2	2	0
Destruction/Damage/	Vandalism of Property	1	1	0
Credit Card/Automati	c Teller Fraud	1	0	1
Shoplifting		7	7	0
Stolen Property Offer		3	3	0
Drug/Narcotic Violations		6	1	5
Weapon Law Violations		3	3	0
Disorderly Conduct		1	1	0
Driving Under The Influence		12	12	0
Drunkenness		1	1	0
Liquor Law Violations		2	0	2
All Other Offenses		4	4	0
Philippi PD	TOTAL	55	45	10

		# of ARRESTS	Adult Arrests	Juvenile Arrests
Philippi SP				
Forcible Rape		1	1	0
Incest		1	1	0
Statutory Rape		1	1	0
Aggravated Assault		3	3	0
Simple Assault		19	17	2
Intimidation		2	2	0
Burglary/Breaking & Ente	ering	4	2	2
Counterfeiting/Forgery		3	3	0
Destruction/Damage/Vandalism of Property		8	8	0
Credit Card/Automatic Teller Fraud		1	1	0
Theft From Building		3	3	0
Drug/Narcotic Violations		7	7	0
Drug Equipment Violations		5	5	0
Driving Under The Influe	nce	18	18	0
Drunkenness		1	1	0
Family Offenses (Nonvio	lent)	1	1	0
Liquor Law Violations		3	3	0
Runaway		1	0	1
All Other Offenses		20	20	0
Others		3	3	0
Philippi SP	TOTAL	105	100	5
Barbour County	TOTAL	237	212	24

	2013		
	# of ARRESTS	Adult Arrests	Juvenile Arrests
Berkeley Co SO			
Murder and Nonnegligent Manslaughter	· 1	1	0
Forcible Rape	5	5	0
Forcible Fondling	3	3	0
Aggravated Assault	30	30	0
Simple Assault	281	270	11
Intimidation	4	4	0
Kidnaping/Abduction	2	2	0
Robbery	10	10	0
Burglary/Breaking & Entering	31	31	0
Counterfeiting/Forgery	8	8	0
Destruction/Damage/Vandalism of Prop	erty 14	14	0
False Pretenses/Swindle/Confidence Ga	ame 9	9	0
Shoplifting	94	94	0
Theft From Motor Vehicle	3	3	0
Motor Vehicle Theft	5	5	0
Stolen Property Offenses	10	10	0
Drug/Narcotic Violations	107	105	2
Pornography/Obscene Material	1	1	0
Weapon Law Violations	8	7	1
Bad Checks	9	9	0
Disorderly Conduct	9	9	0
Driving Under The Influence	164	164	0
Drunkenness	4	4	0
All Other Offenses	162	162	0
Others	48	48	0
rkeley Co SO TOTAL	1,022	1,008	14
NR - 2 - Berkeley			
Drug/Narcotic Violations	1	1	0
Weapon Law Violations	2	2	0
All Other Offenses	132	128	4
R - 2 - Berkeley TOTAL	_ 135	131	4

	# of ARRESTS	Adult Arrests	Juvenile Arrest		
lartinsburg PD					
Murder and Nonnegligent Manslaughter	1	1	0		
Forcible Rape	2	2	0		
Aggravated Assault	30	27	3		
Simple Assault	221	194	27		
Intimidation	10	10	0		
Kidnaping/Abduction	1	1	0		
Robbery	23	23	0		
Arson	4	4	0		
Burglary/Breaking & Entering	25	23	2		
Counterfeiting/Forgery	9	9	0		
Destruction/Damage/Vandalism of Property	40	31	9		
False Pretenses/Swindle/Confidence Game	16	15	1		
Credit Card/Automatic Teller Fraud	4	4	0		
Shoplifting	392	348	44		
Theft From Motor Vehicle	1	0	1		
Motor Vehicle Theft	5	5	0		
Stolen Property Offenses	33	32	1		
Drug/Narcotic Violations	375	364	11		
Prostitution	12	12	0		
Assisting or Promoting Prostitution	1	1	0		
Weapon Law Violations	18	17	1		
Curfew/Loitering/Vagrancy Violations	6	0	6		
Disorderly Conduct	185	179	6		
Driving Under The Influence	113	113	0		
Drunkenness	355	353	2		
Family Offenses (Nonviolent)	4	4	0		
Liquor Law Violations	104	99	5		
Runaway	10	0	10		
Trespass of Real Property	41	41	0		
All Other Offenses	822	810	12		
Others	91	79	12		
rtinsburg PD TOTAL	2,954	2,801	153		

	# of ARRESTS	Adult Arrests	Juvenile Arrests
Martinsburg SP			
Forcible Rape	1	1	0
Forcible Sodomy	1	1	0
Forcible Fondling	3	3	0
Incest	1	1	0
Aggravated Assault	15	13	2
Simple Assault	112	99	13
Intimidation	73	69	2
Kidnaping/Abduction	1	1	0
Robbery	4	4	0
Arson	2	1	1
Burglary/Breaking & Entering	19	18	1
Counterfeiting/Forgery	4	4	0
Destruction/Damage/Vandalism of Property	34	29	5
False Pretenses/Swindle/Confidence Game	9	7	2
Credit Card/Automatic Teller Fraud	7	6	- 1
Shoplifting	114	102	12
Theft From Building	3	3	0
Theft From Motor Vehicle	4	4	0
Motor Vehicle Theft	7	6	1
Stolen Property Offenses	18	16	2
Drug/Narcotic Violations	223	217	6
Weapon Law Violations	16	16	0
Disorderly Conduct	10	10	0
Driving Under The Influence	195	193	2
Drunkenness	14	14	0
Family Offenses (Nonviolent)	3	3	0
Liquor Law Violations	14	10	4
Trespass of Real Property	2	2	0
All Other Offenses	152	147	4
Others	18	17	1
Martinsburg SP TOTAL	1,079	1,017	59
tf Eastern Panhandle Dru	·	·	
False Pretenses/Swindle/Confidence Game	1	1	0
Theft From Building	1	1	0
Drug/Narcotic Violations	195	194	1
Betting/Wagering	4	4	0
tf Eastern Panhandle Drug & VTOTAL	201	200	1
Berkeley County TOTAL	5,391	5,157	231
	0,001	0,101	
Boone County			

		2013		
		# of ARRESTS	Adult Arrests	Juvenile Arrests
DNR - 5 - Boone				
All Other Offenses		43	42	1
DNR - 5 - Boone	TOTAL	43	42	1
Madison SP				
Sexual Assault With An	Object	1	1	0
Forcible Fondling		1	1	0
Aggravated Assault		10	10	0
Simple Assault		42	40	2
Intimidation		13	13	0
Burglary/Breaking & En	tering	7	7	0
Counterfeiting/Forgery		4	4	0
Destruction/Damage/Vandalism of Property		5	2	3
False Pretenses/Swindle/Confidence Game		3	3	0
Impersonation		1	1	0
Shoplifting		18	16	2
Theft of Motor Vehicle I	Parts/Accessories	2	2	0
Motor Vehicle Theft		1	1	0
Drug/Narcotic Violation	S	52	51	1
Drug Equipment Violati	ons	8	8	0
Weapon Law Violations	3	3	2	1
Driving Under The Influence		11	11	0
Drunkenness		1	1	0
Liquor Law Violations		22	22	0
Trespass of Real Property		2	2	0
All Other Offenses		30	29	1
Others		11	11	0
Madison SP	TOTAL	248	238	10

	2013		
	# of ARRESTS	Adult Arrests	Juvenile Arrests
Whitesville SP			
Statutory Rape	1	1	0
Aggravated Assault	3	3	0
Simple Assault	13	13	0
Intimidation	2	2	0
Burglary/Breaking & Entering	3	3	0
Counterfeiting/Forgery	2	2	0
Destruction/Damage/Vandalism of Property	7	7	0
False Pretenses/Swindle/Confidence Game	1	1	0
Shoplifting	7	7	0
Stolen Property Offenses	1	1	0
Drug/Narcotic Violations	27	24	3
Weapon Law Violations	4	4	0
Disorderly Conduct	2	2	0
Driving Under The Influence	6	6	0
Drunkenness	2	2	0
Liquor Law Violations	3	3	0
Trespass of Real Property	2	2	0

7

3

96

387

7

3

93

373

0

0

3

14

County

County

TOTAL

TOTAL

All Other Offenses

Others

Boone

Braxton

Whitesville SP

	Γ	# of ARRESTS	Adult Arrests	Juvenile Arrests
Braxton Co SO				
Forcible Rape		1	1	0
Sexual Assault With An Object		1	1	0
Forcible Fondling		1	1	0
Aggravated Assault		4	4	0
Simple Assault		8	8	0
Intimidation		4	4	0
Burglary/Breaking & Entering		1	1	0
Counterfeiting/Forgery		3	3	0
Destruction/Damage/Vandalism o	f Property	3	2	1
False Pretenses/Swindle/Confider	nce Game	2	2	0
Shoplifting		2	2	0
Drug/Narcotic Violations		10	10	0
Driving Under The Influence		9	9	0
Drunkenness		2	2	0
Liquor Law Violations		1	0	1
Trespass of Real Property		4	4	0
All Other Offenses		18	18	0
Others		5	5	0
raxton Co SO T	OTAL	79	77	2

	# of ARRESTS	Adult Arrests	Juvenile Arrests
Sutton SP			
Forcible Rape	1	1	0
Forcible Fondling	3	0	3
Statutory Rape	4	4	0
Aggravated Assault	7	7	0
Simple Assault	32	32	0
Intimidation	7	6	1
Burglary/Breaking & Entering	5	5	0
Counterfeiting/Forgery	8	8	0
Destruction/Damage/Vandalism of Property	14	12	2
False Pretenses/Swindle/Confidence Game	4	4	0
Welfare Fraud	4	4	0
Pocket-picking	1	1	0
Shoplifting	3	2	1
Theft From Building	8	7	1
Theft of Motor Vehicle Parts/Accessories	1	1	0
Drug/Narcotic Violations	99	96	3
Drug Equipment Violations	5	5	0
Pornography/Obscene Material	1	1	0
Weapon Law Violations	1	1	0
Bad Checks	2	2	0
Disorderly Conduct	2	2	0
Driving Under The Influence	45	45	0
Drunkenness	10	10	0
Family Offenses (Nonviolent)	2	2	0
Liquor Law Violations	5	5	0
Trespass of Real Property	3	3	0
All Other Offenses	41	37	4
Others	2	2	0
Sutton SP TOTAL	320	305	15
Braxton County TOTAL	399	382	17
Brooke County			

20	1	3
20		•••

		# of ARRESTS	Adult Arrests	Juvenile Arrests
Brooke Co SO				JL
		4	4	
Murder and Nonneglige	nt Manslaughter	1	1	0
Forcible Rape		1	1	0
Aggravated Assault		1	1	0
Simple Assault		56	55	1
Intimidation		2	2	0
Burglary/Breaking & Ent		9	9	0
Destruction/Damage/Va	andalism of Property	4	4	0
Shoplifting		1	1	0
Theft From Building		3	3	0
Theft From Motor Vehic	le	7	7	0
Motor Vehicle Theft		2	2	0
Stolen Property Offense		2	2	0
Drug/Narcotic Violations		7	7	0
Weapon Law Violations		4	4	0
Disorderly Conduct		6	5	1
Driving Under The Influe	ence	21	21	0
Drunkenness		3	1	2
Trespass of Real Prope	erty	2	2	0
All Other Offenses		55	53	2
Others		10	10	0
Brooke Co SO	TOTAL	197	191	6
DNR - 1 - Brooke				
All Other Offenses		35	32	3
DNR - 1 - Brooke	TOTAL	35	32	3
Village of Beech B	ottom I			
Simple Assault		1	1	0
False Pretenses/Swindl	e/Confidence Game	1	1	0
All Other Offenses		5	5	0
Village of Beech Botton	n PD TOTAL	7	7	0
-				

		# of ARRESTS	Adult Arrests	Juvenile Arrest
Wellsburg PD				-
Simple Assault		25	23	2
Destruction/Damage/Vandalis	m of Property	3	3	0
False Pretenses/Swindle/Con		3	3	0
Shoplifting		5	5	0
Drug/Narcotic Violations		10	10	0
Disorderly Conduct		3	3	0
Driving Under The Influence		20	20	0
Drunkenness		5	5	0
Liquor Law Violations		2	2	0
Trespass of Real Property		1	1	0
All Other Offenses		35	35	0
Others		7	7	0
ellsburg PD	TOTAL	119	117	2
Vellsburg SP				
Sexual Assault With An Object	rt	1	1	0
Aggravated Assault		7	7	0
Simple Assault		2	1	1
Intimidation		1	1	0
Counterfeiting/Forgery		2	2	0
Shoplifting		1	1	0
Stolen Property Offenses		1	1	0
Drug/Narcotic Violations		8	8	0
Driving Under The Influence		13	13	0
Family Offenses (Nonviolent)		1	1	0
Liquor Law Violations		25	25	0
All Other Offenses		8	8	0
Others		1	1	0
ellsburg SP	TOTAL	71	70	1
rooke County	TOTAL	429	417	12

	2013		
	# of ARRESTS	Adult Arrests	Juvenile Arrests
Barboursville PD			
Aggravated Assault	1	1	0
Simple Assault	17	15	2
Counterfeiting/Forgery	1	1	0
Destruction/Damage/Vandalism of Property	1	1	0
False Pretenses/Swindle/Confidence Game	3	0	3
Shoplifting	244	225	19
Theft From Building	1	1	0
Drug/Narcotic Violations	19	19	0
Weapon Law Violations	2	2	0
Disorderly Conduct	1	1	0
Driving Under The Influence	15	15	0
Drunkenness	6	6	0
Family Offenses (Nonviolent)	1	1	0
Runaway	1	0	1
Trespass of Real Property	3	3	0
All Other Offenses	50	48	2
Others	2	2	0
Barboursville PD TOTAL	368	341	27
Cabell CO SO			
Aggravated Assault	9	6	3
Simple Assault	61	47	14
Robbery	1	1	0
Burglary/Breaking & Entering	8	7	1
Destruction/Damage/Vandalism of Property	7	6	1
Shoplifting	79	75	4
Theft From Motor Vehicle	2	2	0
Motor Vehicle Theft	1	1	0
Stolen Property Offenses	3	3	0
Drug/Narcotic Violations	54	49	5
Prostitution	2	2	0
Weapon Law Violations	8	7	1
Disorderly Conduct	13	13	0
Driving Under The Influence	25	25	0
Drunkenness	9	9	0
Liquor Law Violations	3	1	2
Trespass of Real Property	1	1	0
All Other Offenses	576	567	9
	10	9	-

872

831

41

Cabell CO SO

TOTAL

		# of ARRESTS	Adult Arrests	Juvenile Arrests
DNR - 5 - Cabell				
Drug/Narcotic Violations	3	1	1	0
Weapon Law Violations		2	2	0
All Other Offenses		191	177	13
NR - 5 - Cabell	TOTAL	194	180	13
Huntington PD				
Forcible Rape		1	1	0
Aggravated Assault		7	6	1
Simple Assault		89	76	13
Kidnaping/Abduction		1	0	1
Robbery		13	13	0
Burglary/Breaking & Ent	tering	22	21	1
Counterfeiting/Forgery		3	3	0
Destruction/Damage/Va	ndalism of Property	4	3	1
False Pretenses/Swindle	e/Confidence Game	3	3	0
Credit Card/Automatic Teller Fraud		1	1	0
Shoplifting		9	7	2
Motor Vehicle Theft		1	1	0
Stolen Property Offense	S	4	4	0
Drug/Narcotic Violations	3	82	71	11
Prostitution		9	8	1
Assisting or Promoting F	Prostitution	2	2	0
Weapon Law Violations		7	7	0
Bad Checks		3	3	0
Disorderly Conduct		70	70	0
Driving Under The Influe	ence	199	199	0
Drunkenness		43	43	0
Family Offenses (Nonviolent)		12	12	0
Liquor Law Violations		86	84	2
Trespass of Real Prope	rty	52	50	2
All Other Offenses		479	468	11
Others		19	18	1
untington PD	TOTAL	1,221	1,174	47

	# of ARRESTS	Adult Arrests	Juvenile Arrests
luntington SP			
Forcible Rape	1	1	0
Sexual Assault With An Object	1	1	0
Aggravated Assault	16	15	1
Simple Assault	56	51	5
Intimidation	8	7	1
Robbery	1	1	0
Burglary/Breaking & Entering	3	3	0
Counterfeiting/Forgery	7	7	0
Destruction/Damage/Vandalism of Property	/ 12	11	1
False Pretenses/Swindle/Confidence Game		5	0
Impersonation	1	1	0
Shoplifting	370	349	21
Theft From Motor Vehicle	2	2	0
Motor Vehicle Theft	3	3	0
Stolen Property Offenses	11	11	0
Drug/Narcotic Violations	231	224	7
Drug Equipment Violations	2	2	0
Pornography/Obscene Material	1	1	0
Weapon Law Violations	4	4	0
Bad Checks	1	1	0
Disorderly Conduct	14	13	1
Driving Under The Influence	35	35	0
Drunkenness	12	12	0
Family Offenses (Nonviolent)	2	2	0
Liquor Law Violations	18	18	0
Runaway	1	0	1
Trespass of Real Property	3	3	0
All Other Offenses	87	83	4
Others	20	19	1
ntington SP TOTAL	928	885	43

		2013		
		# of ARRESTS	Adult Arrests	Juvenile Arrests
Marshall Univ Police	9			
Forcible Rape		1	1	0
Aggravated Assault		7	7	0
Intimidation		1	1	0
Destruction/Damage/Vand		2	2	0
False Pretenses/Swindle/	Confidence Game	1	1	0
Shoplifting		3	3	0
Stolen Property Offenses		1	1	0
Drug/Narcotic Violations		23	23	0
Disorderly Conduct		6	6	0
Driving Under The Influen	ce	3	3	0
Drunkenness		4	4	0
Liquor Law Violations		51	51	0
All Other Offenses		5	5	0
Iarshall Univ Police	TOTAL	108	108	0
Milton PD				
Simple Assault		12	11	1
Intimidation		1	1	0
Burglary/Breaking & Enter	ring	2	2	0
Counterfeiting/Forgery		1	1	0
Shoplifting		3	3	0
Drug/Narcotic Violations		19	19	0
Weapon Law Violations		1	1	0
Disorderly Conduct		2	2	0
Driving Under The Influen	ce	12	12	0
All Other Offenses		32	32	0
lilton PD	TOTAL	85	84	1
tf Huntington Drug	& Vio			
Burglary/Breaking & Enter	ring	1	1	0
Drug/Narcotic Violations		79	78	1
Weapon Law Violations		3	3	0
All Other Offenses		21	21	0
f Huntington Drug & Vio	CrimTOTAL	104	103	1
Cabell County	TOTAL	3,880	3,706	173
Calhoun Coun	ty			
DNR - 6 - Calhoun				
Aggravated Assault		1	1	0
Weapon Law Violations		2	2	0
All Other Offenses		72	69	3
ONR - 6 - Calhoun	TOTAL	75	72	3

		# of ARRESTS	Adult Arrests	Juvenile Arrests
Grantsville SP				J
Forcible Rape		1	1	0
Sexual Assault With	n An Object	1	1	0
Incest		1	1	0
Statutory Rape		1	1	0
Aggravated Assault		8	8	0
Simple Assault		21	21	0
Intimidation		3	3	0
Burglary/Breaking &	& Entering	2	2	0
Destruction/Damag	e/Vandalism of Property	2	2	0
Stolen Property Off	enses	1	1	0
Drug/Narcotic Viola	tions	37	37	0
Drug Equipment Violations		16	16	0
Prostitution		1	1	0
Weapon Law Violat	ions	2	2	0
Driving Under The	nfluence	22	22	0
Drunkenness		2	2	0
Liquor Law Violation	าร	5	5	0
All Other Offenses		12	10	2
Others		3	3	0
Grantsville SP	TOTAL	141	139	2
Calhoun Cou	nty TOTAL	216	211	5
Clay C	ounty			

		# of ARRESTS	Adult Arrests	Juvenile Arrests
Clay SP				
Forcible Rape		1	1	0
Forcible Fondling		1	1	0
Aggravated Assault		9	9	0
Simple Assault		15	15	0
Intimidation		3	3	0
Kidnaping/Abduction		1	1	0
Arson		1	1	0
Burglary/Breaking & Enterir	ng	7	7	0
Destruction/Damage/Vanda	alism of Property	1	1	0
False Pretenses/Swindle/C	onfidence Game	1	1	0
Credit Card/Automatic Telle	er Fraud	1	1	0
Shoplifting		3	3	0
Stolen Property Offenses		4	4	0
Drug/Narcotic Violations		52	52	0
Drug Equipment Violations		5	4	0
Weapon Law Violations		3	3	0
Disorderly Conduct		2	2	0
Driving Under The Influence	9	27	26	0
Drunkenness		4	4	0
Liquor Law Violations		4	4	0
Trespass of Real Property		2	2	0
All Other Offenses		23	21	2
Others		6	5	1
Clay SP	TOTAL	176	171	3
Clay County	TOTAL	176	171	3
Doddridge Count	y			
DNR - 6 - Doddridge				
Driving Under The Influence	e	1	1	0
All Other Offenses		19	17	2
NR - 6 - Doddridge	TOTAL	20	18	2

	# of ARRESTS	Adult Arrests	Juvenile Arrests
Doddridge Co SO			
Incest	2	2	0
Aggravated Assault	1	1	0
Simple Assault	9	9	0
Intimidation	2	2	0
Burglary/Breaking & Entering	3	3	0
Counterfeiting/Forgery	1	1	0
False Pretenses/Swindle/Confidence Game	1	1	0
Impersonation	1	1	0
Motor Vehicle Theft	1	1	0
Drug/Narcotic Violations	3	3	0
Weapon Law Violations	4	4	0
Disorderly Conduct	1	1	0
Driving Under The Influence	13	13	0
Drunkenness	1	1	0
All Other Offenses	4	4	0
Doddridge Co SO TOTAL	47	47	0
West Union SP			
Simple Assault	11	11	0
Intimidation	2	2	0
Theft From Building	1	1	0
Stolen Property Offenses	1	1	0
Drug/Narcotic Violations	4	4	0
Driving Under The Influence	5	5	0
Liquor Law Violations	3	3	0
All Other Offenses	10	10	0
Others	3	3	0
West Union SP TOTAL	40	40	0
Doddridge County TOTAL	107	105	2
Fayette County			
DNR - 4 - Fayette			
Drug/Narcotic Violations	1	1	0
Weapon Law Violations	1	1	0
All Other Offenses	97	94	3
DNR - 4 - Fayette TOTAL	99	96	3

	2013		
	# of ARRESTS	Adult Arrests	Juvenile Arrests
ayette Co SO			
Murder and Nonnegligent Manslaughter	1	1	0
Sexual Assault With An Object	1	1	0
Forcible Fondling	2	2	0
Aggravated Assault	25	25	0
Simple Assault	146	146	0
Intimidation	41	41	0
Kidnaping/Abduction	2	2	0
Arson	3	3	0
Burglary/Breaking & Entering	16	16	0
Counterfeiting/Forgery	11	11	0
Destruction/Damage/Vandalism of Property	14	14	0
False Pretenses/Swindle/Confidence Game	3	3	0
Credit Card/Automatic Teller Fraud	1	1	0
Purse-snatching	1	1	0
Shoplifting	4	4	0
Theft From Building	15	15	0
Theft From Motor Vehicle	5	5	0
Theft of Motor Vehicle Parts/Accessories	1	1	0
Motor Vehicle Theft	5	5	0
Stolen Property Offenses	3	3	0
Drug/Narcotic Violations	10	10	0
Drug Equipment Violations	1	1	0
Weapon Law Violations	6	6	0
Disorderly Conduct	5	5	0
Driving Under The Influence	16	16	0
Drunkenness	1	1	0
All Other Offenses	13	13	0
Others	17	17	0

369

369

Fayette Co SO

TOTAL

		# of ARRESTS	Adult Arrests	Juvenile Arrests
Fayetteville PD			L	
Burglary/Breaking & Entering		4	4	•
Shoplifting	9	60	- 60	0
Theft From Motor Vehicle		1	1	0
Motor Vehicle Theft		1	1	0
Drug/Narcotic Violations		4	4	0
Disorderly Conduct		2	2	0
Driving Under The Influence		9	9	0
Drunkenness		2	2	0
Liquor Law Violations		- 1	-	0
All Other Offenses		1	0	0
Others		3	3	0
Fayetteville PD	TOTAL	88	87	1
Gauley Bridge PD	IOTAL		01	
Aggravated Assault		1	1	
		1	1	0
Simple Assault Destruction/Damage/Vandal	iom of Proporty	2	2	0
Drunkenness	ISIT OF FTOPERty	1	1	0
Gauley Bridge PD	TOTAL	5	5	0
Gauley Bridge SP		-		-
Aggravated Assault		2	2	•
Simple Assault		8	8	0
Intimidation		1	1	0
Burglary/Breaking & Entering	n	3	3	0
Counterfeiting/Forgery	9	1	1	0
Destruction/Damage/Vandal	ism of Property	1	1	0
False Pretenses/Swindle/Co		5	5	0
Credit Card/Automatic Telle		1	1	0
Stolen Property Offenses		1	1	0
Drug/Narcotic Violations		7	7	0
Driving Under The Influence		4	4	0
Drunkenness		1	1	0
All Other Offenses		16	16	0
Others		6	6	0
Gauley Bridge SP	TOTAL	57	57	0

		# of ARRESTS	Adult Arrests	Juvenile Arrests
Mount Hope PD				
Simple Assault		5	5	0
Burglary/Breaking & Er	ntering	1	1	0
Shoplifting	·	2	2	0
Drug/Narcotic Violation	IS	9	9	0
Disorderly Conduct		2	2	0
Driving Under The Influ	uence	1	1	0
All Other Offenses		9	9	0
Mount Hope PD	TOTAL	29	29	0
Oak Hill PD				
Murder and Nonneglige	ent Manslaughter	2	2	0
Forcible Fondling	5	1	1	0
Aggravated Assault		10	10	0
Simple Assault		47	46	1
Intimidation		1	1	0
Robbery		2	2	0
Arson		1	1	0
Burglary/Breaking & Er	ntering	5	4	1
Destruction/Damage/V		15	11	4
False Pretenses/Swind		3	3	0
Shoplifting		24	24	0
Theft From Motor Vehi	cle	4	4	0
Theft of Motor Vehicle	Parts/Accessories	1	1	0
Motor Vehicle Theft		3	3	0
Stolen Property Offens	ses	2	2	0
Drug/Narcotic Violation	าร	3	3	0
Drug Equipment Violat	ions	8	8	0
Weapon Law Violations	S	2	2	0
Disorderly Conduct		25	24	1
Driving Under The Influence		63	63	0
Drunkenness		22	22	0
Liquor Law Violations		1	1	0
Trespass of Real Property		11	11	0
All Other Offenses		77	77	0
Others		26	26	0
Oak Hill PD	TOTAL	359	352	7

		# of ARRESTS	Adult Arrests	Juvenile Arrests
Oak Hill SP				
Forcible Rape		2	2	0
Forcible Sodomy		2	2	0
Statutory Rape		1	1	0
Aggravated Assault		9	9	0
Simple Assault		17	17	0
Intimidation		20	20	0
Burglary/Breaking & Entering	ng	13	13	0
Counterfeiting/Forgery		2	2	0
Destruction/Damage/Vanda	alism of Property	1	1	0
False Pretenses/Swindle/C	onfidence Game	5	5	0
Shoplifting		1	1	0
Stolen Property Offenses		2	2	0
Drug/Narcotic Violations		25	25	0
Drug Equipment Violations		2	2	0
Pornography/Obscene Mat	erial	1	1	0
Weapon Law Violations		3	3	0
Disorderly Conduct		2	2	0
Driving Under The Influenc	e	45	45	0
All Other Offenses		6	6	0
Others		13	13	0
Dak Hill SP	TOTAL	172	172	0
Turnpike - Fayette				
Drug/Narcotic Violations		33	32	1
Weapon Law Violations		1	1	0
Driving Under The Influenc	e	5	5	0
All Other Offenses		2	2	0
urnpike - Fayette	TOTAL	41	40	1
WVU Tech-Security				
Drug/Narcotic Violations		1	1	0
Trespass of Real Property		1	1	0
Others		1	1	0
VVU Tech-Security	TOTAL	3	3	0
ayette County	TOTAL	1,222	1,210	12
Gilmer Count	у			
DNR - 6 - Gilmer				
Driving Under The Influence		1	1	0
All Other Offenses		8	8	0
NR - 6 - Gilmer	TOTAL	9	9	0

	# of ARRESTS	Adult Arrests	Juvenile Arrests
Glenville PD			
Aggravated Assault	1	1	0
Simple Assault	4	4	0
Intimidation	3	3	0
Shoplifting	2	2	0
Motor Vehicle Theft	1	1	0
Drug/Narcotic Violations	8	8	0
Driving Under The Influence	5	5	0
Liquor Law Violations	10	9	1
Trespass of Real Property	1	1	0
All Other Offenses	13	7	6
Glenville PD TOTAL	48	41	7
Glenville SP			
Forcible Fondling	2	2	0
Aggravated Assault	8	8	0
Simple Assault	10	9	1
Intimidation	17	14	3
Counterfeiting/Forgery	1	1	0
Destruction/Damage/Vandalism of Property	9	6	3
False Pretenses/Swindle/Confidence Game	2	2	0
Shoplifting	1	1	0
Motor Vehicle Theft	2	2	0
Drug/Narcotic Violations	33	32	1
Drug Equipment Violations	8	8	0
Weapon Law Violations	1	1	0
Bad Checks	27	27	0
Driving Under The Influence	12	12	0
Family Offenses (Nonviolent)	2	2	0
Liquor Law Violations	2	2	0
Runaway	1	0	1
Trespass of Real Property	3	3	0
All Other Offenses	54	53	1
Others	4	4	0
Glenville SP TOTAL	199	189	10
Gilmer County TOTAL	256	239	17
Grant County			

		# of ARRESTS	Adult Arrests	Juvenile Arrests
DNR - 2 - Grant				-
Weapon Law Violations		1	1	0
Trespass of Real Property	/	1	1	ů O
All Other Offenses		63	59	4
DNR - 2 - Grant	TOTAL	65	61	4
Grant Co SO				
Aggravated Assault		4	4	0
Simple Assault		20	19	1
Intimidation		3	3	0
Burglary/Breaking & Enter	ring	2	2	0
Destruction/Damage/Vand	dalism of Property	4	4	0
False Pretenses/Swindle/Confidence Game		2	2	0
Impersonation		1	0	1
Purse-snatching		1	1	0
Shoplifting		1	1	0
Theft From Building		1	1	0
Drug/Narcotic Violations		22	22	0
Weapon Law Violations		2	2	0
Bad Checks		1	1	0
Disorderly Conduct		2	2	0
Driving Under The Influence		9	9	0
All Other Offenses		9	9	0
Others		3	3	0
Grant Co SO	TOTAL	87	85	2

201	3
-----	---

			# of ARRESTS	Adult Arrests	Juvenile Arrests
Petersbur	rg SP				
Forcible Fo	ondling		1	1	0
Aggravated	d Assault		5	5	0
Simple Ass	sault		18	18	0
Intimidation	n		2	2	0
Burglary/B	reaking & Enteri	ng	2	2	0
Counterfeit	ting/Forgery		2	2	0
Destructior	n/Damage/Vanda	alism of Property	3	3	0
False Prete	enses/Swindle/C	onfidence Game	1	1	0
Shoplifting			1	1	0
Motor Vehi	icle Theft		2	2	0
Stolen Pro	perty Offenses		1	1	0
Drug/Narco	otic Violations		10	10	0
Weapon La	aw Violations		3	3	0
Driving Un	der The Influenc	e	12	12	0
Liquor Law	Violations		8	5	3
All Other C	Offenses		14	14	0
Others			5	5	0
Petersburg S	SP	TOTAL	90	87	3
tf Potoma	c Highland	Druç			
Drug/Narco	otic Violations		52	52	0
tf Potomac H	lighland Drug	& ViTOTAL	52	52	0
Grant	County	TOTAL	294	285	9
Greenbri	er Count	у			
DNR - 4 -	Greenbrier				
Drug/Narco	otic Violations		1	1	0
Weapon La	aw Violations		1	1	0
Peeping To	om		1	1	0
Trespass o	of Real Property		1	1	0
All Other C	Offenses		132	121	11
DNR - 4 - Gre	eenbrier	TOTAL	136	125	11
Greenbrie	er Co SO				
Simple Ass	sault		9	9	0
Robbery			1	1	0
-	otic Violations		2	2	0
Greenbrier C		TOTAL	12	12	0

	# of ARRESTS	Adult Arrests	Juvenile Arrests
_ewisburg PD			
Forcible Rape	1	1	0
Forcible Fondling	1	1	0
Aggravated Assault	8	8	0
Simple Assault	13	13	0
Intimidation	2	2	0
Counterfeiting/Forgery	3	3	0
Destruction/Damage/Vandalism of Propert	ty 7	7	0
False Pretenses/Swindle/Confidence Gam	ne 14	14	0
Shoplifting	72	70	2
Theft From Building	5	4	1
Theft From Motor Vehicle	5	5	0
Motor Vehicle Theft	1	1	0
Drug/Narcotic Violations	28	28	0
Drug Equipment Violations	8	8	0
Disorderly Conduct	8	8	0
Driving Under The Influence	82	81	1
Drunkenness	3	3	0
Trespass of Real Property	4	4	0
All Other Offenses	16	16	0
Others	4	4	0
wisburg PD TOTAL	285	281	4

	# of ARRESTS	Adult Arrests	Juvenile Arrests
Lewisburg SP			
Forcible Sodomy	1	1	0
Aggravated Assault	4	4	0
Simple Assault	7	7	0
Intimidation	8	8	0
Burglary/Breaking & Entering	5	5	0
Counterfeiting/Forgery	7	7	0
Destruction/Damage/Vandalism of Property	6	6	0
False Pretenses/Swindle/Confidence Game	3	3	0
Credit Card/Automatic Teller Fraud	1	1	0
Shoplifting	9	9	0
Drug/Narcotic Violations	30	28	2
Drug Equipment Violations	1	1	0
Weapon Law Violations	1	1	0
Disorderly Conduct	4	4	0
Driving Under The Influence	25	25	0
Drunkenness	9	9	0
Family Offenses (Nonviolent)	2	2	0
Liquor Law Violations	5	5	0
All Other Offenses	27	27	0
Others	4	4	0
ewisburg SP TOTAL	159	157	2
Rainelle PD			
Simple Assault	2	2	0
Intimidation	1	1	0
Drunkenness	2	2	0
ainelle PD TOTAL	5	5	0

	# of ARRESTS	Adult Arrests	Juvenile Arrests
Rainelle SP			
Simple Assault	12	12	0
Intimidation	2	2	0
Arson	1	1	0
Burglary/Breaking & Entering	4	4	0
Counterfeiting/Forgery	2	2	0
False Pretenses/Swindle/Confidence Game	1	1	0
Shoplifting	2	2	0
Theft of Motor Vehicle Parts/Accessories	1	1	0
Motor Vehicle Theft	1	1	0
Stolen Property Offenses	1	1	0
Drug/Narcotic Violations	16	16	0
Drug Equipment Violations	18	18	0
Weapon Law Violations	4	4	0
Driving Under The Influence	11	11	0
Drunkenness	2	2	0
All Other Offenses	8	8	0
Others	5	5	0
ainelle SP TOTAL	91	91	0
Ronceverte PD			
Aggravated Assault	5	4	1
Simple Assault	5	5	0
Intimidation	1	1	0
Theft From Building	3	3	0
Drug/Narcotic Violations	6	6	0
Bad Checks	1	1	0
Disorderly Conduct	1	1	0
Driving Under The Influence	8	8	0
Trespass of Real Property	1	1	0
All Other Offenses	12	12	0
Others	1	1	0
conceverte PD TOTAL	44	43	1
White Sulphur Springs PI			
Aggravated Assault	1	1	0
Simple Assault	6	6	0
Drug/Narcotic Violations	3	3	0
Weapon Law Violations	1	1	0
Driving Under The Influence	22	22	0
All Other Offenses	1	1	0
Vhite Sulphur Springs PD TOTAL	34	34	0
Greenbrier County TOTAL	766	748	18

		2013			
		# of ARRESTS	Adult Arrests	Juvenile Arrests	
Hampshire Coun	ity				
DNR - 2 - Hampshire	9				
Drug/Narcotic Violations		2	2	0	
Weapon Law Violations		1	1	0	
Drunkenness		1	1	0	
Trespass of Real Propert	у	2	2	0	
All Other Offenses		187	178	8	
DNR - 2 - Hampshire	TOTAL	193	184	8	
Hampshire Co SO					
Statutory Rape		2	2	0	
Aggravated Assault		53	52	1	
Simple Assault		8	8	0	
Intimidation		16	16	0	
Arson		1	1	0	
Burglary/Breaking & Ente	ring	11	11	0	
Counterfeiting/Forgery		6	6	0	
Destruction/Damage/Van	dalism of Property	3	3	0	
Impersonation		1	1	0	
Theft From Building		1	1	0	
Theft From Motor Vehicle	;	1	1	0	
Theft of Motor Vehicle Pa	arts/Accessories	2	2	0	
Drug/Narcotic Violations		7	7	0	
Drug Equipment Violation	IS	1	1	0	
Weapon Law Violations		1	1	0	
Driving Under The Influer	nce	6	6	0	
Liquor Law Violations		1	1	0	
Trespass of Real Propert	у	1	1	0	
All Other Offenses		22	22	0	
Others		9	9	0	
Hampshire Co SO	TOTAL	153	152	1	
Romney PD					
Aggravated Assault		1	1	0	
Driving Under The Influer	nce	2	2	0	
All Other Offenses		2	2	0	
Romney PD	TOTAL	5	5	0	
,		-	-	-	

	2013		
	# of ARRESTS	Adult Arrests	Juvenile Arrests
Romney SP			
Murder and Nonnegligent Manslaughter	1	1	0
Forcible Rape	2	2	0
Aggravated Assault	5	5	0
Simple Assault	41	40	1
Intimidation	25	25	0
Kidnaping/Abduction	1	1	0
Counterfeiting/Forgery	2	2	0
Destruction/Damage/Vandalism of Property	15	15	0
False Pretenses/Swindle/Confidence Game	1	1	0
Shoplifting	12	7	5
Motor Vehicle Theft	2	2	0
Stolen Property Offenses	1	1	0
Drug/Narcotic Violations	23	22	1
Weapon Law Violations	3	3	0
Driving Under The Influence	32	32	0
Drunkenness	10	10	0
Family Offenses (Nonviolent)	3	3	0
Liquor Law Violations	14	13	1
Trespass of Real Property	3	3	0
All Other Offenses	58	57	0
Others	5	5	0
omney SP TOTAL	259	250	8
ampshire County TOTAL	610	591	17

Hancock County

Chester PD				
Aggravated Assault		1	1	0
Simple Assault		8	8	0
Robbery		1	1	0
Burglary/Breaking & Ente	ering	1	1	0
Disorderly Conduct		2	2	0
Driving Under The Influe	nce	12	12	0
Drunkenness		2	2	0
Trespass of Real Proper	ty	1	1	0
All Other Offenses		6	6	0
Others		2	2	0
Chester PD	TOTAL	36	36	0
DNR - 1 - Hancock				
All Other Offenses		30	29	1
DNR - 1 - Hancock	TOTAL	30	29	1

		# of ARRESTS	Adult Arrests	Juvenile Arrests
Hancock Co SO				
Aggravated Assault		2	2	0
Simple Assault		14	14	0
Burglary/Breaking & Entering		2	2	0
Shoplifting		1	1	0
Motor Vehicle Theft		1	1	0
Stolen Property Offenses		2	2	0
Drug/Narcotic Violations		6	5	1
Weapon Law Violations		3	3	0
Disorderly Conduct		4	4	0
Driving Under The Influence		72	72	0
Family Offenses (Nonviolent)		1	1	0
Liquor Law Violations		2	2	0
Trespass of Real Property		2	2	0
All Other Offenses		21	21	0
Others		2	2	0
Hancock Co SO	TOTAL	135	134	1
New Cumberland SP				
Forcible Rape		1	1	0
Aggravated Assault		1	1	0
Simple Assault		3	3	0
Intimidation		2	2	0
Arson		1	1	0
False Pretenses/Swindle/Cont	fidence Game	1	1	0
Stolen Property Offenses		1	1	0
Drug/Narcotic Violations		2	2	0
Driving Under The Influence		74	74	0
Runaway		1	0	1
All Other Offenses		16	16	0
Others		2	2	0
New Cumberland SP	TOTAL	105	104	1
tf Hancock-Brooke Dr	ug			
		37	37	0
Drug/Narcotic Violations				
	al	1	1	0
Drug/Narcotic Violations Pornography/Obscene Materia Weapon Law Violations	al	1 1	1	0

		# of ARRESTS	Adult Arrests	Juvenile Arrests
Weirton PD				
Murder and Nonnegligent Mans	laughter	1	1	0
Forcible Fondling		1	1	0
Statutory Rape		2	2	0
Aggravated Assault		7	6	1
Simple Assault		72	59	13
Robbery		2	2	0
Arson		2	2	0
Burglary/Breaking & Entering		18	18	0
Destruction/Damage/Vandalism	of Property	7	6	1
False Pretenses/Swindle/Confid	dence Game	6	6	0
Credit Card/Automatic Teller Fr	aud	2	2	0
Shoplifting		128	122	6
Theft From Motor Vehicle		1	1	0
Stolen Property Offenses		6	6	0
Drug/Narcotic Violations		19	19	0
Drug Equipment Violations		1	1	0
Weapon Law Violations		5	4	1
Curfew/Loitering/Vagrancy Viol	ations	13	0	13
Disorderly Conduct		50	47	3
Driving Under The Influence		40	40	0
Drunkenness		41	41	0
Family Offenses (Nonviolent)		3	3	0
Liquor Law Violations		11	6	5
Runaway		2	0	2
Trespass of Real Property		7	6	1
All Other Offenses		112	100	12
Others		12	11	1
eirton PD	TOTAL	571	512	59
ancock County	TOTAL	916	854	62
ardy County				

Drug/Narcotic Violation	s	2	2	0
Weapon Law Violations	6	1	1	0
Trespass of Real Prope	erty	2	2	0
All Other Offenses		169	164	5
DNR - 2 - Hardy	TOTAL	174	169	5

		# of ARRESTS	Adult Arrests	Juvenile Arrests
Hardy Co SO				
Forcible Rape		1	1	0
Forcible Sodomy		1	1	0
Aggravated Assault		12	12	0
Simple Assault		3	3	0
Intimidation		1	1	0
Counterfeiting/Forgery		1	1	0
Destruction/Damage/Vanda	alism of Property	1	1	0
Shoplifting		1	1	0
Motor Vehicle Theft		1	1	0
Stolen Property Offenses		3	3	0
Weapon Law Violations		2	2	0
Bad Checks		1	1	0
Driving Under The Influence	е	6	6	0
Drunkenness		2	2	0
Trespass of Real Property		2	2	0
All Other Offenses		6	6	0
Others		2	2	0
ardy Co SO	TOTAL	46	46	0
Moorefield PD				
Aggravated Assault		8	8	0
Counterfeiting/Forgery		4	4	0
Destruction/Damage/Vanda	alism of Property	2	2	0
Impersonation		1	1	0
Shoplifting		14	12	2
Motor Vehicle Theft		1	1	0
Drug/Narcotic Violations		3	3	0
Weapon Law Violations		1	1	0
Bad Checks		1	1	0
Driving Under The Influence	е	11	11	0
Trespass of Real Property		1	1	0
All Other Offenses		8	7	1
Others		1	1	0
loorefield PD	TOTAL	56	53	3

2013

	# of ARRESTS	Adult Arrests	Juvenile Arrests
Moorefield SP			
Forcible Rape	2	2	0
Sexual Assault With An Object	1	1	0
Forcible Fondling	3	3	0
Aggravated Assault	5	5	0
Simple Assault	43	42	1
Intimidation	4	4	0
Burglary/Breaking & Entering	2	1	1
Destruction/Damage/Vandalism of Property	5	5	0
False Pretenses/Swindle/Confidence Game	1	1	0
Shoplifting	1	1	0
Theft From Building	1	1	0
Stolen Property Offenses	5	5	0
Drug/Narcotic Violations	13	12	1
Pornography/Obscene Material	1	1	0
Weapon Law Violations	6	6	0
Driving Under The Influence	23	21	2
Drunkenness	4	4	0
Family Offenses (Nonviolent)	3	3	0
Liquor Law Violations	14	11	3
Trespass of Real Property	5	5	0
All Other Offenses	10	10	0
Moorefield SP TOTAL	152	144	8
Hardy County TOTAL	428	412	16
Harrison County			

2	Λ	4	2
_	U		J

		# of ARRESTS	Adult Arrests	Juvenile Arrests
ridgeport PD				
Aggravated Assault	_	4	4	0
Simple Assault		44	43	1
Intimidation		2	2	0
Kidnaping/Abduction		1	1	0
Burglary/Breaking & Entering		3	3	0
Counterfeiting/Forgery		2	2	0
Destruction/Damage/Vandalism	of Property	5	4	1
False Pretenses/Swindle/Confid		3	3	0
Credit Card/Automatic Teller Fr	aud	3	3	0
Purse-snatching		1	1	0
Shoplifting		94	82	12
Theft From Motor Vehicle		3	3	0
Stolen Property Offenses		1	1	0
Drug/Narcotic Violations		56	56	0
Prostitution		1	1	0
Assisting or Promoting Prostitut	ion	1	1	0
Pornography/Obscene Material		6	5	1
Weapon Law Violations		5	2	3
Disorderly Conduct		8	8	0
Driving Under The Influence		39	39	0
Drunkenness		5	5	0
Liquor Law Violations		3	3	0
All Other Offenses		171	171	0
Others		20	18	2
dgeport PD	TOTAL	481	461	20

		# of ARRESTS	Adult Arrests	Juvenile Arrests
ridgeport SP				
Forcible Rape		1	1	0
Sexual Assault With An Object		1	1	0
Forcible Fondling		1	1	0
Incest		1	0	1
Aggravated Assault		4	4	0
Simple Assault		19	19	0
Intimidation		3	3	0
Kidnaping/Abduction		2	2	0
Burglary/Breaking & Entering		4	4	0
Counterfeiting/Forgery		3	3	0
Destruction/Damage/Vandalisr	n of Property	8	6	2
False Pretenses/Swindle/Confi	dence Game	4	3	0
Shoplifting		8	7	1
Motor Vehicle Theft		4	3	1
Stolen Property Offenses		4	4	0
Drug/Narcotic Violations		57	57	0
Weapon Law Violations		3	3	0
Disorderly Conduct		1	1	0
Driving Under The Influence		47	47	0
Drunkenness		5	5	0
Family Offenses (Nonviolent)		1	1	0
Liquor Law Violations		1	0	1
Runaway		2	0	2
Trespass of Real Property		3	3	0
All Other Offenses		35	33	2
Others		15	15	0
dgeport SP	TOTAL	237	226	10

		# of ARRESTS	Adult Arrests	Juvenile Arrests
Clarksburg PD				
Murder and Nonnegligen	t Manslaughter	1	1	0
Forcible Fondling		2	2	0
Aggravated Assault		19	19	0
Simple Assault		124	122	2
Intimidation		1	1	0
Kidnaping/Abduction		1	1	0
Robbery		2	2	0
Burglary/Breaking & Ente	ering	11	11	0
Counterfeiting/Forgery		4	4	0
Destruction/Damage/Var	ndalism of Property	16	16	0
False Pretenses/Swindle/Confidence Game		7	7	0
Credit Card/Automatic Te	eller Fraud	4	4	0
Impersonation		2	2	0
Shoplifting		190	190	0
Motor Vehicle Theft		4	4	0
Drug/Narcotic Violations		38	38	0
Weapon Law Violations		3	3	0
Disorderly Conduct		11	11	0
Driving Under The Influe	nce	97	97	0
Drunkenness		1	1	0
Trespass of Real Proper	ty	5	5	0
All Other Offenses		183	182	1
Others		17	17	0
larksburg PD	TOTAL	743	740	3
DNR - 1 - Harrison				
All Other Offenses		92	90	2
NR - 1 - Harrison	TOTAL	92	90	2

		# of ARRESTS	Adult Arrests	Juvenile Arrests
Harrison Co SO				
Sexual Assault With An Object		6	6	0
Forcible Fondling		1	0	1
Incest		4	1	3
Statutory Rape		1	1	0
Aggravated Assault		32	31	1
Simple Assault		71	70	1
Intimidation		3	3	0
Kidnaping/Abduction		1	1	0
Robbery		5	5	0
Burglary/Breaking & Entering		21	20	1
Counterfeiting/Forgery		2	2	0
Destruction/Damage/Vandalism of	Property	13	13	0
False Pretenses/Swindle/Confidence		7	7	0
Shoplifting		24	24	0
Theft From Motor Vehicle		2	2	0
Motor Vehicle Theft		4	4	0
Stolen Property Offenses		3	3	0
Drug/Narcotic Violations		66	66	0
Pornography/Obscene Material		2	2	0
Weapon Law Violations		1	1	0
Bad Checks		44	44	0
Disorderly Conduct		4	4	0
Driving Under The Influence		131	131	0
Drunkenness		1	1	0
Family Offenses (Nonviolent)		1	1	0
Trespass of Real Property		3	3	0
All Other Offenses		458	457	1
Others		20	20	0
larrison Co SO TC	DTAL	931	923	8
Lumberport PD				
Simple Assault		1	1	0
Driving Under The Influence		1	1	0
All Other Offenses		3	3	0
umberport PD TC	TAL	5	5	0
Nutter Fort PD				
Driving Under The Influence		2	2	0
All Other Offenses		1	1	ů 0
Others		1	1	0
	TAL	4	4	0
		7	7	v

		# of ARRESTS	Adult Arrests	Juvenile Arrests
Shinnston PD				
Aggravated Assault		1	1	0
Simple Assault		7	7	0
Destruction/Damage/Van	dalism of Property	1	1	0
False Pretenses/Swindle/	Confidence Game	1	1	0
Drug/Narcotic Violations		3	3	0
Driving Under The Influer	ICE	9	9	0
Drunkenness		1	1	0
All Other Offenses		20	19	1
Others		6	6	0
Shinnston PD	TOTAL	49	48	1
Harrison County	TOTAL	2,542	2,497	44
Jackson Coun	ty			
DNR - 6 - Jackson				
Drug/Narcotic Violations		1	1	0
All Other Offenses		107	103	2
ONR - 6 - Jackson	TOTAL	108	104	2
Jackson Co SO				
Forcible Rape		1	1	0
Forcible Fondling		1	1	0
Aggravated Assault		44	42	2
Simple Assault		9	8	1
Intimidation		1	1	0
Burglary/Breaking & Ente	rina	4	4	0
Counterfeiting/Forgery		2	2	0
Destruction/Damage/Van	dalism of Property	2	2	0
False Pretenses/Swindle/Confidence Game		1	- 1	0
Stolen Property Offenses		1	1	0
Drug/Narcotic Violations		6	6	0
Weapon Law Violations		2	2	0
Bad Checks		1	- 1	0
Disorderly Conduct		3	3	0
Driving Under The Influence		41	41	0
Liquor Law Violations		1	1	0
	v	1	1	0
Trespass of Real Propert			-	U
Trespass of Real Propert All Other Offenses	,	28	28	Λ
Trespass of Real Propert All Other Offenses Others	,	28 5	28 5	0 0

Ripley PDForcible Fondling110Aggravated Assault440Simple Assault11110Intimidation440Shoplifting110Theft From Building220Disorderly Conduct110Driving Under The Influence17161Drunkenness110All Other Offenses550Others220			# of ARRESTS	Adult Arrests	Juvenile Arrests
Intimidation 6 6 0 Burglary/Breaking & Entering 1 1 0 Shoplifting 1 1 0 Theft From Building 2 2 0 Drug/Narcotic Violations 19 19 0 Disorderly Conduct 1 1 0 Driving Under The Influence 6 6 0 Trespass of Real Property 1 1 0 All Other Offenses 4 4 0 Ravenswood PD TOTAL 48 48 0 Ripley PD Forcible Fondling 1 1 0 Aggravated Assault 11 11 0 1 Intimidation 4 4 0 Shoplifting 1 1 0 Theft From Building 2 2 0 0 1 0 Intimidation 4 4 0 1 0 0 1 0 Driving Under The Influence	Ravenswood PD				
Intimidation 6 6 0 Burglary/Breaking & Entering 1 1 0 Shoplifting 1 1 0 Theft From Building 2 2 0 Drug/Narcotic Violations 19 19 0 Disorderly Conduct 1 1 0 Driving Under The Influence 6 6 0 Trespass of Real Property 1 1 0 All Other Offenses 4 4 0 Ravenswood PD TOTAL 48 48 0 Ripley PD Forcible Fondling 1 1 0 Aggravated Assault 4 4 0 3 Simple Assault 11 11 0 1 1 0 Intimidation 4 4 0 3 3 0 0 Intimidation 2 2 0 0 0 0 0 0 0 0 0 0 <td>Simple Assault</td> <td></td> <td>7</td> <td>7</td> <td>0</td>	Simple Assault		7	7	0
Shoplifting 1 1 1 0 Theft From Building 2 2 0 Drug/Narcotic Violations 19 19 0 Disorderly Conduct 1 1 0 Driving Under The Influence 6 6 0 Trespass of Real Property 1 1 0 All Other Offenses 4 4 0 Ravenswood PD TOTAL 48 48 0 Ripley PD Forcible Fondling 1 1 0 Aggravated Assault 4 4 0 3 Simple Assault 11 11 0 1 0 Intimidation 4 4 0 3 3 0 Theft From Building 2 2 0 0 0 0 0 Driving Under The Influence 17 16 1 0 0 0 0 0 0 0 0 0 0 0			6	6	
Shoplifting 1 1 1 0 Theft From Building 2 2 0 Drug/Narcotic Violations 19 19 0 Disorderly Conduct 1 1 0 Driving Under The Influence 6 6 0 Trespass of Real Property 1 1 0 All Other Offenses 4 4 0 Ravenswood PD TOTAL 48 48 0 Ripley PD Forcible Fondling 1 1 0 Aggravated Assault 4 4 0 3 Simple Assault 11 11 0 1 0 Intimidation 4 4 0 3 3 0 Theft From Building 2 2 0 0 1 0 1 0 Driving Under The Influence 17 16 1 0 1 0 1 0 1 0 1 0 1	Burglary/Breaking & Entering		1	1	0
Drug/Narcotic Violations19190Disorderly Conduct110Driving Under The Influence660Trespass of Real Property110All Other Offenses440Ravenswood PDTOTAL48480Ripley PDTOTAL48480Forcible Fondling110Aggravated Assault440Simple Assault11110Intimidation440Shoplifting110Theft From Building220Disorderly Conduct110All Other Offenses550Others220	Shoplifting		1	1	0
Disgnetion from the110Disorderly Conduct1110Driving Under The Influence660Trespass of Real Property110All Other Offenses440Ravenswood PDTOTAL48480Ripley PDTOTAL48480Forcible Fondling110Aggravated Assault440Simple Assault11110Intimidation440Shoplifting110Theft From Building220Disorderly Conduct110Driving Under The Influence17161Drunkenness110All Other Offenses550Others220	Theft From Building		2	2	0
Driving Under The Influence660Trespass of Real Property110All Other Offenses440Ravenswood PDTOTAL48480Ripley PDTOTAL48480Forcible Fondling110Aggravated Assault440Simple Assault11110Intimidation440Shoplifting110Theft From Building220Disorderly Conduct110Driving Under The Influence17161Drunkenness110All Other Offenses550Others220	Drug/Narcotic Violations		19	19	0
Trespass of Real Property110All Other Offenses440Ravenswood PDTOTAL48480Ripley PDTOTAL48480Forcible Fondling110Aggravated Assault440Simple Assault11110Intimidation440Shoplifting110Theft From Building220Disorderly Conduct110Driving Under The Influence17161Drunkenness110All Other Offenses550Others220	Disorderly Conduct		1	1	0
All Other Offenses440Ravenswood PDTOTAL48480Ripley PDForcible Fondling110Aggravated Assault440Simple Assault11110Intimidation440Shoplifting110Theft From Building220Disorderly Conduct110Driving Under The Influence17161Drunkenness110All Other Offenses550Others220	Driving Under The Influence		6	6	0
Ravenswood PDTOTAL48480Ripley PDForcible Fondling110Aggravated Assault440Simple Assault11110Intimidation440Shoplifting110Theft From Building220Disorderly Conduct110Driving Under The Influence17161Drunkenness110All Other Offenses550Others220	Trespass of Real Property		1	1	0
Ripley PDForcible Fondling110Aggravated Assault440Simple Assault11110Intimidation440Shoplifting110Theft From Building220Disorderly Conduct110Driving Under The Influence17161Drunkenness110All Other Offenses550Others220	All Other Offenses		4	4	0
Forcible Fondling110Aggravated Assault440Simple Assault11110Intimidation440Shoplifting110Theft From Building220Disorderly Conduct110Driving Under The Influence17161Drunkenness110All Other Offenses550Others220	Ravenswood PD	TOTAL	48	48	0
Forcible Fondling110Aggravated Assault440Simple Assault11110Intimidation440Shoplifting110Theft From Building220Disorderly Conduct110Driving Under The Influence17161Drunkenness110All Other Offenses550Others220	Ripley PD				
Simple Assault11110Intimidation440Shoplifting110Theft From Building220Disorderly Conduct110Driving Under The Influence17161Drunkenness110All Other Offenses550Others220			1	1	0
Intimidation440Intimidation440Shoplifting110Theft From Building220Disorderly Conduct110Driving Under The Influence17161Drunkenness110All Other Offenses550Others220	Aggravated Assault		4	4	0
Shoplifting110Theft From Building220Disorderly Conduct110Driving Under The Influence17161Drunkenness110All Other Offenses550Others220	Simple Assault		11	11	0
Theft From Building220Disorderly Conduct110Driving Under The Influence17161Drunkenness110All Other Offenses550Others220	Intimidation		4	4	0
Disorderly Conduct110Driving Under The Influence17161Drunkenness110All Other Offenses550Others220	Shoplifting		1	1	0
Driving Under The Influence17161Drunkenness110All Other Offenses550Others220	Theft From Building		2	2	0
Drunkenness110Drunkenness550All Other Offenses220	Disorderly Conduct		1	1	0
All Other Offenses550Others220	Driving Under The Influence		17	16	1
Others 2 2 0	Drunkenness		1	1	0
	All Other Offenses		5	5	0
	Others		2	2	0
Cipley PD TOTAL 49 48 1	Ripley PD	TOTAL	49	48	1

		# of ARRESTS	Adult Arrests	Juvenile Arrests
Ripley SP				
Sexual Assault With An Object	<u>.</u>	1	1	0
Aggravated Assault		5	5	0
Simple Assault		13	13	0
Intimidation		6	6	0
Burglary/Breaking & Entering		2	2	0
Counterfeiting/Forgery		2	2	0
Destruction/Damage/Vandalisr	n of Property	2	2	0
Shoplifting		1	1	0
Theft From Motor Vehicle		1	1	0
Motor Vehicle Theft		1	1	0
Drug/Narcotic Violations		35	35	0
Drug Equipment Violations		1	1	0
Weapon Law Violations		1	1	0
Disorderly Conduct		1	1	0
Driving Under The Influence		14	13	1
Drunkenness		1	1	0
Liquor Law Violations		20	18	2
Trespass of Real Property		2	2	- 0
All Other Offenses		12	12	0
Others		1	1	0
ipley SP	TOTAL	122	119	3
ackson County	TOTAL	481	470	9
lefferson County				
Charles Town PD		<u>^</u>	<u>,</u>	
Aggravated Assault		6	6	0
Simple Assault		7	6	1
Burglary/Breaking & Entering		1	1	0
Counterfeiting/Forgery		5	5	0
Theft From Motor Vehicle		1	1	0
Drug/Narcotic Violations		11	11	0
Disorderly Conduct		1	0	1
Driving Under The Influence		62	60	2
Drunkenness		2	2	0
Trespass of Real Property		1	1	0
All Other Offenses		65	64	1
Others		4	4	0
harles Town PD	TOTAL	166	161	5

		2013		
		# of ARRESTS	Adult Arrests	Juvenile Arrests
DNR - 2 - Jefferson				
Drug/Narcotic Violations	_	1	1	0
All Other Offenses		208	203	4
ONR - 2 - Jefferson	TOTAL	209	204	4
Harpers Ferry PD				
Aggravated Assault	_	2	2	0
Simple Assault		2	2	0
Intimidation		1	1	0
Destruction/Damage/Vandalism	of Property	5	4	1
Drug/Narcotic Violations		5	5	0
Driving Under The Influence		10	10	0
Drunkenness		1	1	0
Liquor Law Violations		3	3	0
All Other Offenses		4	4	0
Others		2	2	0
larpers Ferry PD	TOTAL	35	34	1
Jefferson Co SO				
Aggravated Assault	_	6	6	0
Simple Assault		25	25	0
Intimidation		3	3	0
Burglary/Breaking & Entering		1	1	0
Shoplifting		1	1	0
Theft From Building		3	3	0
Drug/Narcotic Violations		10	10	0
Weapon Law Violations		1	1	0
Disorderly Conduct		2	2	0
Driving Under The Influence		110	109	1
Drunkenness		1	1	0
All Other Offenses		33	33	0
lefferson Co SO	TOTAL	196	195	1

	# of ARRESTS	Adult Arrests	Juvenile Arrests
Kearneysville SP			
Negligent Manslaughter	1	1	0
Sexual Assault With An Object	1	1	0
Aggravated Assault	22	22	0
Simple Assault	50	48	2
Intimidation	29	29	0
Robbery	1	1	0
Arson	1	1	0
Burglary/Breaking & Entering	6	5	1
Destruction/Damage/Vandalism of Property	9	6	3
False Pretenses/Swindle/Confidence Game	2	2	0
Credit Card/Automatic Teller Fraud	3	3	0
Impersonation	3	3	0
Shoplifting	60	59	1
Theft From Building	16	15	1
Theft From Motor Vehicle	1	1	0
Motor Vehicle Theft	2	2	0
Stolen Property Offenses	3	3	0
Drug/Narcotic Violations	109	106	3
Weapon Law Violations	2	1	1
Disorderly Conduct	4	4	0
Driving Under The Influence	178	177	1
Drunkenness	4	4	0
Family Offenses (Nonviolent)	1	1	0
Liquor Law Violations	15	11	4
Trespass of Real Property	7	7	0
All Other Offenses	40	40	0
Others	9	9	0
earneysville SP TOTAL	579	562	17
Shepherd University			
Simple Assault	2	2	0
Drug/Narcotic Violations	11	11	0
Driving Under The Influence	1	1	0
Liquor Law Violations	11	11	0
Trespass of Real Property	1	1	0
hepherd University TOTAL	26	26	0

		# of ARRESTS	Adult Arrests	Juvenile Arrests
Shepherdstown PD				
Aggravated Assault		1	1	0
Simple Assault		2	2	0
Burglary/Breaking & Entering		1	1	0
Counterfeiting/Forgery		1	1	0
Drunkenness		2	2	0
Liquor Law Violations		1	1	0
All Other Offenses		26	26	0
Shepherdstown PD	TOTAL	34	34	0
Jefferson County	TOTAL	1,245	1,216	28
KANAWHA County				
BCI - SO Charleston				
False Pretenses/Swindle/Conf	idence Game	1	1	0
Betting/Wagering		1	1	0
Family Offenses (Nonviolent)		1	1	0
Trespass of Real Property		2	2	0
BCI - SO Charleston	TOTAL	5	5	0
Cedar Grove PD				
Aggravated Assault		2	2	0
Simple Assault		3	2	1
Burglary/Breaking & Entering		1	0	1
Shoplifting		1	1	0
Stolen Property Offenses		1	1	0
Drug/Narcotic Violations		3	3	0
Drug Equipment Violations		4	4	0
Driving Under The Influence		2	2	0
Trespass of Real Property	-		1	0
All Other Offenses		4	4	0
Cedar Grove PD	TOTAL	22	20	2

	# of ARRESTS	Adult Arrests	Juvenile Arrest
Charleston PD			
Murder and Nonnegligent Manslaughter	3	3	0
Forcible Sodomy	3	1	2
Sexual Assault With An Object	1	1	0
Forcible Fondling	3	3	0
Aggravated Assault	133	129	4
Simple Assault	530	514	16
Intimidation	70	63	7
Kidnaping/Abduction	7	7	0
Robbery	37	30	7
Arson	1	1	0
Burglary/Breaking & Entering	61	53	8
Counterfeiting/Forgery	20	20	0
Destruction/Damage/Vandalism of Property	42	36	6
False Pretenses/Swindle/Confidence Game	16	15	1
Credit Card/Automatic Teller Fraud	9	9	0
Impersonation	1	1	0
Shoplifting	962	927	35
Theft From Building	2	2	0
Theft From Motor Vehicle	13	9	4
Theft of Motor Vehicle Parts/Accessories	5	5	0
Motor Vehicle Theft	3	3	0
Stolen Property Offenses	33	32	1
Drug/Narcotic Violations	716	688	28
Drug Equipment Violations	87	87	0
Assisting or Promoting Prostitution	50	50	0
Weapon Law Violations	31	29	2
Disorderly Conduct	25	22	3
Driving Under The Influence	494	492	2
Drunkenness	895	895	0
Family Offenses (Nonviolent)	1	1	0
Liquor Law Violations	5	5	0
Trespass of Real Property	38	36	2
All Other Offenses	2,253	2,215	38
Others	91	85	6
arleston PD TOTAL	6,641	6,469	172
NR - 5 - Kanawha			
Simple Assault	1	1	0
	4	4	•

Simple Assault		1
Weapon Law Violations		1
All Other Offenses		138
DNR - 5 - Kanawha	TOTAL	140

	# of ARRESTS	Adult Arrests	Juvenile Arrests
Dunbar PD			
Aggravated Assault	12	12	0
Simple Assault	34	34	0
Burglary/Breaking & Entering	5	5	0
Destruction/Damage/Vandalism of Property	4	4	0
False Pretenses/Swindle/Confidence Game	2	2	0
Theft From Motor Vehicle	1	1	0
Motor Vehicle Theft	1	1	0
Stolen Property Offenses	1	1	0
Drug/Narcotic Violations	39	35	4
Drug Equipment Violations	4	4	0
Weapon Law Violations	6	6	0
Driving Under The Influence	1	1	0
Drunkenness	1	1	0
Liquor Law Violations	1	0	1
All Other Offenses	6	6	0
Others	6	6	0
Dunbar PD TOTAL	124	119	5
Glasgow PD			
Simple Assault	2	2	0
Burglary/Breaking & Entering	1	0	1
Drug/Narcotic Violations	1	1	0
All Other Offenses	1	1	0
Glasgow PD TOTAL	5	4	1
ICAC Unit			
Forcible Rape	3	3	0
Forcible Sodomy	6	5	1
Sexual Assault With An Object	1	1	0
Forcible Fondling	5	5	0
Aggravated Assault	6	6	0
Simple Assault	2	2	0
Intimidation	2	1	1
Pornography/Obscene Material	22	21	1
Family Offenses (Nonviolent)	5	5	0
All Other Offenses	10	10	0
CAC Unit TOTAL	62	59	3

		2013				
		# of ARRESTS	Adult Arrests	Juvenile Arrests		
Kanawha Co SO						
Murder and Nonnegligen	t Manslaughter	2	2	0		
Forcible Rape		2	2	0		
Forcible Sodomy		1	1	0		
Sexual Assault With An O	Object	1	1	0		
Forcible Fondling		7	7	0		
Aggravated Assault		81	80	1		
Simple Assault		425	406	19		
Intimidation		12	12	0		
Kidnaping/Abduction		1	1	0		
Robbery		10	10	0		
Arson		3	3	0		
Burglary/Breaking & Ente	ering	37	35	2		
Counterfeiting/Forgery	U U	21	21	0		
Destruction/Damage/Var	ndalism of Property	21	21	0		
False Pretenses/Swindle		8	8	0		
Credit Card/Automatic Te		4	4	ů O		
Impersonation		1	1	ů O		
Shoplifting		62	57	5		
Theft From Motor Vehicle	9	4	4	0		
Theft of Motor Vehicle Pa		1	1	ů O		
Motor Vehicle Theft		17	16	1		
Stolen Property Offenses	3	43	43	0		
Drug/Narcotic Violations		129	122	0 7		
Drug Equipment Violation	ns	23	23	0		
Pornography/Obscene M		1	1	ů O		
Weapon Law Violations		20	20	ů O		
Bad Checks		2	2	0		
Disorderly Conduct		6	5	1		
Driving Under The Influe	nce	170	170	0		
Drunkenness		168	167	3 1		
Liquor Law Violations		8	6	2		
Runaway		1	0	1		
Trespass of Real Proper	tv	8	8	0		
All Other Offenses	-,	794	778	16		
Others		56	52	4		
anawha Co SO	TOTAL	2,150	2,090	4 60		
Marmet PD		·				
Shoplifting		1	1	0		
All Other Offenses		9	9	0		
larmet PD	TOTAL	10	10	0		

		# of ARRESTS	Adult Arrests	Juvenile Arrests
Nitro PD				<u></u>
Aggravated Assault		9	8	1
Simple Assault		20	19	1
Kidnaping/Abduction		1	1	0
Burglary/Breaking & Entering	q	6	6	0
Counterfeiting/Forgery		4	4	0
Destruction/Damage/Vandal	ism of Property	1	1	0
Shoplifting		158	158	0
Motor Vehicle Theft		4	4	0
Stolen Property Offenses		1	1	0
Drug/Narcotic Violations		55	55	0
Drug Equipment Violations		1	1	0
Weapon Law Violations		2	2	0
Curfew/Loitering/Vagrancy V	<i>'iolations</i>	1	0	1
Disorderly Conduct		1	1	0
Driving Under The Influence		10	10	0
Drunkenness		4	4	0
Trespass of Real Property		4	4	0
All Other Offenses		47	46	1
Others		6	6	0
itro PD	TOTAL	335	331	4

		# of ARRESTS	Adult Arrests	Juvenile Arrests
Quincy SP				
Aggravated Assault		12	12	0
Simple Assault		32	31	1
Intimidation		27	27	0
Kidnaping/Abduction		1	1	0
Robbery		3	3	0
Arson		3	3	0
Burglary/Breaking & Entering		7	7	0
Counterfeiting/Forgery		8	8	0
Destruction/Damage/Vandalism c	of Property	6	6	0
Shoplifting		31	31	0
Motor Vehicle Theft		4	3	0
Stolen Property Offenses		4	4	0
Drug/Narcotic Violations		144	143	1
Drug Equipment Violations		14	14	0
Weapon Law Violations		2	2	0
Disorderly Conduct		6	6	0
Driving Under The Influence		54	53	0
Drunkenness		12	12	0
Family Offenses (Nonviolent)		2	2	0
Liquor Law Violations		5	4	1
Trespass of Real Property		4	4	0
All Other Offenses		19	19	0
Others		26	26	0
uincy SP T	OTAL	426	421	3

	2013		
	# of ARRESTS	Adult Arrests	Juvenile Arrests
o Charleston SP			
Sexual Assault With An Object	4	4	0
Aggravated Assault	16	16	0
Simple Assault	67	67	0
Intimidation	4	4	0
Kidnaping/Abduction	1	1	0
Burglary/Breaking & Entering	13	12	0
Counterfeiting/Forgery	12	12	0
Destruction/Damage/Vandalism of Property	12	12	0
False Pretenses/Swindle/Confidence Game	8	7	0
Impersonation	1	1	0
Shoplifting	13	13	0
Theft of Motor Vehicle Parts/Accessories	2	2	0
Motor Vehicle Theft	5	5	0
Stolen Property Offenses	24	22	2
Drug/Narcotic Violations	243	241	2
Drug Equipment Violations	20	20	0
Weapon Law Violations	3	3	0
Disorderly Conduct	6	6	0
Driving Under The Influence	88	88	0
Drunkenness	16	16	0
Family Offenses (Nonviolent)	4	4	0
Liquor Law Violations	16	16	0
Trespass of Real Property	1	1	0
All Other Offenses	108	108	0
Others	14	14	0
Charleston SP TOTAL	701	695	4

	2010		
	# of ARRESTS	Adult Arrests	Juvenile Arrests
outh Charleston PD			
Aggravated Assault	31	29	2
Simple Assault	82	80	2
Intimidation	5	5	0
Kidnaping/Abduction	1	1	0
Robbery	8	8	0
Burglary/Breaking & Entering	12	12	0
Counterfeiting/Forgery	7	7	0
Destruction/Damage/Vandalism of Property	10	10	0
False Pretenses/Swindle/Confidence Game	9	9	0
Credit Card/Automatic Teller Fraud	2	2	0
Shoplifting	189	189	0
Theft From Motor Vehicle	2	2	0
Motor Vehicle Theft	1	1	0
Stolen Property Offenses	20	20	0
Drug/Narcotic Violations	294	290	4
Drug Equipment Violations	26	26	0
Assisting or Promoting Prostitution	2	2	0
Weapon Law Violations	3	3	0
Curfew/Loitering/Vagrancy Violations	11	1	10
Disorderly Conduct	8	8	0
Driving Under The Influence	106	105	1
Drunkenness	33	33	0
Liquor Law Violations	26	24	2
Runaway	1	0	1
Trespass of Real Property	8	8	0
All Other Offenses	203	202	1
Others	24	23	1
uth Charleston PD TOTAL	1,124	1,100	24

		# of ARRESTS	Adult Arrests	Juvenile Arrests
St Albans PD				
Forcible Fondling		1	1	0
Aggravated Assault		19	19	0
Simple Assault		28	28	0
Intimidation		3	3	0
Robbery		5	5	0
Burglary/Breaking & En	tering	10	10	0
Counterfeiting/Forgery		5	5	0
Destruction/Damage/Va	andalism of Property	7	7	0
False Pretenses/Swindl	e/Confidence Game	5	5	0
Credit Card/Automatic	Feller Fraud	1	1	0
Shoplifting		172	168	4
Theft From Building		1	1	0
Theft From Motor Vehic	le	4	4	0
Stolen Property Offense	es	9	9	0
Drug/Narcotic Violations	6	169	167	2
Drug Equipment Violation	ons	36	36	0
Prostitution		1	1	0
Pornography/Obscene	Material	1	1	0
Weapon Law Violations		8	8	0
Disorderly Conduct		3	3	0
Driving Under The Influe	ence	35	34	1
Drunkenness		23	23	0
Liquor Law Violations		20	20	0
Trespass of Real Prope	erty	3	3	0
All Other Offenses		281	278	3
Others		20	20	0
at Albans PD	TOTAL	870	860	10
tf Metro Drug Enfo	orceme			
Drug/Narcotic Violations	S	101	101	0
Drug Equipment Violation	ons	20	19	1
Weapon Law Violations		1	1	0
All Other Offenses		1	1	0
f Metro Drug Enforcen	nent TOTAL	123	122	1

			# of ARRESTS	Adult Arrests	Juvenile Arrests
Turnpike -	Kanawha				
Simple Assau			2	2	0
Intimidation			1	1	0
Stolen Prope	rty Offenses		2	2	0
Drug/Narcotic	c Violations		19	19	0
Driving Unde	r The Influenc	e	10	10	0
Drunkenness	;		2	2	0
All Other Offe	enses		5	5	0
Furnpike - Kan	awha	TOTAL	41	41	0
WV State U	niversity				
Simple Assau	ult		3	3	0
WV State Univ	ersity	TOTAL	3	3	0
Kanawha	County	TOTAL	12,782	12,473	304
_ewis	Count	у			
Weston PD					
Aggravated A	Assault		2	2	0
Simple Assau	ult		18	18	0
Intimidation			5	5	0
Burglary/Brea	aking & Enterii	ng	2	2	0
Credit Card/A	Automatic Telle	er Fraud	1	1	0
Shoplifting			4	3	1
Drug/Narcotic	c Violations		4	4	0
Weapon Law	Violations		1	1	0
Bad Checks			1	1	0
Disorderly Co			1	1	0
Driving Under The Influence		9	9	0	
Drunkenness		2	2	0	
Liquor Law Violations		10	6	4	
Trespass of Real Property		1	1	0	
All Other Offenses		2	2	0	
01			3	3	0
Others		TOTAL	•	-	U

			# of ARRESTS	Adult Arrests	Juvenile Arrests
Weston	SP				
Forcible	Fondling		1	1	0
	ted Assault		15	14	1
Simple A	Assault		37	37	0
Intimidat	tion		12	12	0
Burglary	/Breaking & Enteri	ng	7	7	0
Counterf	feiting/Forgery		8	8	0
Destruct	ion/Damage/Vand	alism of Property	11	11	0
	etenses/Swindle/C		9	9	0
Shopliftir	ng		49	46	3
Motor Ve	ehicle Theft		1	1	0
Stolen P	roperty Offenses		1	1	0
Drug/Na	rcotic Violations		45	40	5
Drug Eq	uipment Violations		6	6	0
Weapon	Law Violations		1	1	0
Bad Che	ecks		1	1	0
Driving L	Jnder The Influence	e	19	19	0
Liquor La	aw Violations		14	14	0
All Other	r Offenses		31	29	2
Others			20	20	0
Veston SP		TOTAL	288	277	11
ewis	County	TOTAL	354	338	16
_incoln	Count	у			
DNR - 5	- Lincoln				
Trespase	Trespass of Real Property		1	1	0
All Other	r Offenses		86	84	2
) NR - 5 - L	incoln	TOTAL	87	85	2

2013

	# of ARRESTS	Adult Arrests	Juvenile Arrests
Hamlin SP			
Forcible Rape	1	1	0
Forcible Fondling	1	1	0
Aggravated Assault	16	16	0
Simple Assault	66	62	4
Intimidation	5	5	0
Robbery	1	1	0
Burglary/Breaking & Entering	23	23	0
Counterfeiting/Forgery	2	2	0
Destruction/Damage/Vandalism of Property	11	11	0
False Pretenses/Swindle/Confidence Game	1	1	0
Shoplifting	9	9	0
Motor Vehicle Theft	4	4	0
Stolen Property Offenses	2	2	0
Drug/Narcotic Violations	115	112	3
Drug Equipment Violations	3	3	0
Weapon Law Violations	3	2	1
Disorderly Conduct	7	7	0
Driving Under The Influence	14	14	0
Drunkenness	10	10	0
Liquor Law Violations	10	9	1
Trespass of Real Property	4	4	0
All Other Offenses	49	49	0
Others	37	37	0
amlin SP TOTAL	394	385	9
incoln County TOTAL	481	470	11

ogan County

hapmanville PD			
Aggravated Assault	2	2	0
Simple Assault	4	4	0
Destruction/Damage/Vandalism of Proper	rty 1	1	0
Stolen Property Offenses	1	1	0
Drug/Narcotic Violations	25	25	0
Drug Equipment Violations	6	6	0
Disorderly Conduct	8	8	0
Driving Under The Influence	13	13	0
Drunkenness	2	2	0
All Other Offenses	5	5	0
Others	1	1	0
apmanville PD TOTAL	68	68	0

		# of ARRESTS	Adult Arrests	Juvenile Arrests
DNR - 5 - Logan				
Drug/Narcotic Violations		2	2	0
Trespass of Real Proper		1	1	ů O
All Other Offenses	,	78	76	2
DNR - 5 - Logan	TOTAL	81	79	2
Logan Co SO				
Aggravated Assault		53	53	0
Burglary/Breaking & Entering		5	5	0
Counterfeiting/Forgery		2	2	0
Destruction/Damage/Vandalism of Property		2	2	0
False Pretenses/Swindle	e/Confidence Game	1	1	0
Shoplifting		1	1	0
Motor Vehicle Theft		1	1	0
Drug/Narcotic Violations		5	5	0
Disorderly Conduct		4	4	0
Driving Under The Influe	nce	30	30	0
Drunkenness		3	3	0
Trespass of Real Property		6	6	0
All Other Offenses		30	30	0
Others		4	4	0
ogan Co SO	TOTAL	147	147	0

		# of ARRESTS	Adult Arrests	Juvenile Arrests
₋ogan SP				
Forcible Rape	_	2	1	1
Sexual Assault With An Object		1	0	1
Aggravated Assault		48	48	0
Simple Assault		125	124	1
Intimidation		18	18	0
Kidnaping/Abduction		1	1	0
Robbery		6	6	0
Arson		1	1	0
Burglary/Breaking & Entering		36	36	0
Counterfeiting/Forgery		5	5	0
Destruction/Damage/Vandalism	of Property	11	11	0
Extortion/Blackmail		1	1	0
False Pretenses/Swindle/Confid	lence Game	11	11	0
Wire Fraud		2	2	0
Shoplifting		23	23	0
Theft From Building		27	27	0
Theft From Motor Vehicle			2	0
Theft of Motor Vehicle Parts/Accessories		1	1	0
Motor Vehicle Theft		8	8	0
Stolen Property Offenses		4	4	0
Drug/Narcotic Violations		294	290	4
Drug Equipment Violations		2	2	0
Prostitution		2	2	0
Assisting or Promoting Prostitut	ion	4	4	0
Weapon Law Violations		5	5	0
Disorderly Conduct		6	6	0
Driving Under The Influence		51	51	0
Drunkenness		81	81	0
Family Offenses (Nonviolent)		2	2	0
Liquor Law Violations		31	23	8
Trespass of Real Property		5	5	0
All Other Offenses		72	72	0
Others		20	20	0
ogan SP	TOTAL	908	893	15
-		300	030	15
f US 119 Task Force	_	74	-4	
Drug/Narcotic Violations		71	71	0
Drug Equipment Violations		4	4	0
Assisting or Promoting Prostitution		6	6	0
Weapon Law Violations		1	1	0
All Other Offenses		3	3	0
U S 119 Task Force	TOTAL	85	85	0

2013)
------	---

			# of ARRESTS	Adult Arrests	Juvenile Arrests
Logan	County	TOTAL	1,289	1,272	17
Marion	Count	у			
BCI - Fair	rmont				
Drug/Narc	otic Violations		26	26	0
BCI - Fairmo	ont	TOTAL	26	26	0
DNR - 1 -	Marion				
Drug/Narc	otic Violations		1	1	0
All Other C	Offenses		88	85	2
DNR - 1 - Ma	rion	TOTAL	89	86	2
Fairmont	Campus Po	olice			
Simple As	sault		1	1	0
Robbery			1	1	0
Burglary/B	Breaking & Enterir	ng	1	1	0
Theft Fron	n Building		1	1	0
Drug/Narc	otic Violations		14	14	0
Disorderly			3	3	0
Driving Under The Influence		1	1	0	
Liquor Law Violations		5	5	0	
All Other Offenses		7	7	0	
Fairmont Ca	mpus Police	TOTAL	34	34	0

		# of ARRESTS	Adult Arrests	Juvenile Arrests
Fairmont PD				
Forcible Fondling		2	2	0
Aggravated Assault		12	11	1
Simple Assault		98	93	4
Intimidation		8	8	0
Robbery		2	2	0
Burglary/Breaking & Ente	ering	8	8	0
Counterfeiting/Forgery		1	1	0
Destruction/Damage/Van	dalism of Property	14	14	0
False Pretenses/Swindle/Confidence Game		2	2	0
Impersonation		1	1	0
Shoplifting		30	30	0
Theft From Building		3	3	0
Theft From Motor Vehicle	9	4	3	1
Drug/Narcotic Violations		26	24	2
Prostitution		3	3	0
Weapon Law Violations		5	3	2
Bad Checks		7	7	0
Disorderly Conduct		29	28	1
Driving Under The Influer	nce	53	53	0
Family Offenses (Nonviol	ent)	4	4	0
Liquor Law Violations		11	10	1
Runaway		5	0	5
Trespass of Real Property		7	7	0
All Other Offenses		246	246	0
Others		14	14	0
airmont PD	TOTAL	595	577	17

		# of ARRESTS	Adult Arrests	Juvenile Arrests
Fairmont SP	airmont SP			
Forcible Rape		2	2	0
Sexual Assault With	An Object	1	1	0
Forcible Fondling		3	2	1
Aggravated Assault		7	7	0
Simple Assault		9	9	0
Intimidation		5	5	0
Kidnaping/Abduction		2	2	0
Burglary/Breaking & Entering		3	3	0
Counterfeiting/Forgery		2	2	0
Destruction/Damage/Vandalism of Property		8	7	1
False Pretenses/Swir	ndle/Confidence Game	6	6	0
Credit Card/Automati	c Teller Fraud	1	1	0
Shoplifting		2	2	0
Motor Vehicle Theft		2	2	0
Stolen Property Offer	ises	1	1	0
Drug/Narcotic Violatio	ons	24	24	0
Driving Under The Inf	fluence	9	8	0
Drunkenness		2	2	0
Family Offenses (Nor	nviolent)	1	1	0
Liquor Law Violations		7	7	0
Trespass of Real Property		2	2	0
All Other Offenses		33	32	1
Others		9	9	0
airmont SP	TOTAL	141	137	3

		# of ARRESTS	Adult Arrests	Juvenile Arrests
Marion Co SO				
Forcible Rape		2	2	0
Sexual Assault With A	n Object	1	1	0
Forcible Fondling		2	1	1
Aggravated Assault		58	54	4
Simple Assault		4	4	0
Intimidation		13	13	0
Kidnaping/Abduction		1	1	0
Robbery		2	2	0
Arson		3	1	2
Burglary/Breaking & E	ntering	6	6	0
Counterfeiting/Forgery		2	2	0
Destruction/Damage/Vandalism of Property		5	5	0
False Pretenses/Swindle/Confidence Game		3	3	0
Shoplifting		1	1	0
Stolen Property Offens	ses	1	1	0
Drug/Narcotic Violation	ns	120	115	5
Drug Equipment Viola	tions	1	1	0
Pornography/Obscene	e Material	2	0	2
Weapon Law Violation	IS	9	9	0
Disorderly Conduct		13	13	0
Driving Under The Infl	uence	272	269	3
Drunkenness		10	10	0
Liquor Law Violations		20	19	1
Trespass of Real Prop	perty	2	2	0
All Other Offenses		106	102	4
Others		4	3	1
arion Co SO	TOTAL	663	640	23
F3 RIVERS				
Drug/Narcotic Violation	ns	3	3	0
Prostitution		2	2	0
3 RIVERS	TOTAL	5	5	0

			# of ARRESTS	Adult Arrests	Juvenile Arrests
White Hall	I PD				
Aggravated Assault			1	1	0
Robbery			1	1	0
Burglary/Br	eaking & Enterii	ng	1	1	0
Counterfeiti	ing/Forgery		1	1	0
False Prete	enses/Swindle/C	onfidence Game	1	1	0
Shoplifting			4	4	0
Theft From	Building		1	1	0
Drug/Narco	tic Violations		1	1	0
Disorderly (2	2	0
All Other Of	ffenses		2	2	0
White Hall PD)	TOTAL	15	15	0
Marion	County	TOTAL	1,568	1,520	45
Marshall	Count	у			
Benwood	PD				
Aggravated	Assault		2	2	0
Simple Ass	ault		7	7	0
Counterfeiti	ing/Forgery		1	1	0
Disorderly (Conduct		1	1	0
Drunkennes	SS		1	1	0
All Other Of	ffenses		3	3	0
Benwood PD		TOTAL	15	15	0
DNR - 1 - I	Marshall				
All Other Of	ffenses		24	19	5
DNR - 1 - Mar	shall	TOTAL	24	19	5
Glen Dale	PD				
Aggravated	Assault		6	5	1
Simple Ass	ault		3	3	0
Burglary/Br	eaking & Enterii	ng	2	2	0
Shoplifting			1	1	0
-	tic Violations		1	1	0
Driving Under The Influence		22	22	0	
Drunkenness		2	2	0	
Liquor Law			2	2	0
All Other Of			7	7	0
Glen Dale PD		TOTAL	46	45	1

		2013		
		# of ARRESTS	Adult Arrests	Juvenile Arrests
Marshall Co SO				
Aggravated Assault		20	17	3
Simple Assault		31	27	4
Intimidation		1	1	0
Burglary/Breaking & Entering		8	8	0
Destruction/Damage/Vandalism of Property		6	6	0
Shoplifting		1	1	0
Theft From Building		3	3	0
Stolen Property Offenses		2	2	0
Drug/Narcotic Violations		14	11	3
Weapon Law Violations		3	2	1
Bad Checks		2	2	0
Disorderly Conduct		5	0	5
Driving Under The Influence		41	41	0
Liquor Law Violations		4	1	3
Trespass of Real Property		1	1	0
All Other Offenses		92	74	18
Others		6	6	0
arshall Co SO	TOTAL	240	203	37

		2013		
		# of ARRESTS	Adult Arrests	Juvenile Arrests
loundsville PD				
Statutory Rape		3	3	0
Aggravated Assault		6	6	0
Simple Assault		54	49	5
Intimidation		6	5	1
Robbery		1	1	0
Burglary/Breaking & En	tering	6	6	0
Counterfeiting/Forgery		2	2	0
Destruction/Damage/Va	andalism of Property	4	4	0
False Pretenses/Swindl	e/Confidence Game	2	2	0
Credit Card/Automatic	Teller Fraud	7	7	0
Shoplifting		121	119	2
Theft From Building		5	5	0
Theft From Motor Vehic	cle	1	1	0
Motor Vehicle Theft		1	1	0
Stolen Property Offense	es	2	2	0
Drug/Narcotic Violation	S	24	22	2
Assisting or Promoting	Prostitution	3	3	0
Weapon Law Violations		3	3	0
Disorderly Conduct		19	19	0
Driving Under The Influ	ence	75	75	0
Drunkenness		72	72	0
Liquor Law Violations		21	19	2
Trespass of Real Property		16	16	0
All Other Offenses		71	67	4
Others		6	6	0
oundsville PD	TOTAL	531	515	16

		# of ARRESTS	Adult Arrests	Juvenile Arrests
Moundsville SP				-
Forcible Sodomy		1	1	0
Forcible Fondling		1	1	0
Aggravated Assault		2	2	0
Simple Assault		11	11	0
Intimidation		12	12	0
Robbery		1	1	0
Counterfeiting/Forgery		2	2	0
Destruction/Damage/Vand	dalism of Property	3	3	0
False Pretenses/Swindle/	Confidence Game	1	1	0
Theft From Building		2	2	0
Motor Vehicle Theft		1	1	0
Drug/Narcotic Violations		93	90	3
Weapon Law Violations		3	3	0
Bad Checks		1	1	0
Disorderly Conduct		2	2	0
Driving Under The Influen	се	33	33	0
Liquor Law Violations		38	37	1
All Other Offenses		15	15	0
Others		2	2	0
Moundsville SP	TOTAL	224	220	4
Marshall County	TOTAL	1,080	1,017	63
Mason Coun	ty			
DNR - 5 - Mason				
All Other Offenses		92	86	6
DNR - 5 - Mason	TOTAL	92	86	6
Mason Co SO				
Aggravated Assault		3	3	0
Simple Assault		7	7	0
Intimidation		1	1	0
Destruction/Damage/Vand	dalism of Property	1	1	0
Shoplifting		1	1	0
Theft From Building		3	3	0
Drug/Narcotic Violations		9	9	0
Drug Equipment Violations	S	4	4	0
Family Offenses (Nonviole		2	2	0
All Other Offenses	- /	6	6	0
Mason Co SO	TOTAL	37	37	0
	I VIAL			~

		# of ARRESTS	Adult Arrests	Juvenile Arrests
Mason PD				
Simple Assault		1	1	0
Intimidation		1	1	0
Burglary/Breaking & Entering		1	1	0
Drug Equipment Violations		1	1	0
Driving Under The Influence		3	3	0
Others		2	2	0
lason PD	TOTAL	9	9	0
Point Pleasant PD				
Simple Assault		16	16	0
Intimidation		2	2	0
Burglary/Breaking & Entering		4	4	0
Counterfeiting/Forgery		2	2	0
Shoplifting		10	10	0
Motor Vehicle Theft		1	1	0
Drug/Narcotic Violations		20	20	0
Drug Equipment Violations		1	1	0
Weapon Law Violations		1	1	0
Disorderly Conduct		4	4	0
Driving Under The Influence		9	9	0
Drunkenness		4	4	0
Liquor Law Violations		1	1	0
Trespass of Real Property		1	1	0
All Other Offenses		7	7	0
Others		5	5	0
oint Pleasant PD	TOTAL	88	88	0

			2013		
			# of ARRESTS	Adult Arrests	Juvenile Arrests
Point Plea	sant SP				
Forcible So	domy		1	1	0
Aggravated	Assault		2	2	0
Simple Assa	ault		17	17	0
Intimidation			4	4	0
Robbery			1	1	0
Burglary/Bre	eaking & Enteri	ng	6	6	0
Destruction/	/Damage/Vand	alism of Property	4	4	0
Shoplifting			4	4	0
Theft From	Motor Vehicle		1	1	0
Motor Vehic	cle Theft		2	2	0
Stolen Prop	erty Offenses		2	2	0
Drug/Narcot	tic Violations		18	18	0
Drug Equipr	ment Violations		6	6	0
Disorderly C	Conduct		3	3	0
Driving Und	er The Influenc	e	10	10	0
Drunkennes	s		5	5	0
Liquor Law	Violations		6	6	0
Trespass of	Real Property		1	1	0
All Other Of	fenses		16	16	0
Others			5	5	0
Point Pleasan	nt SP	TOTAL	114	114	0
Mason	County	TOTAL	340	334	6
McDowell	Count	У			
DNR - 4 - N	McDowell				
Drug/Narcot	tic Violations		3	3	0
Weapon La			2	2	0
All Other Of	fenses		55	53	2
DNR - 4 - McD)owoll	TOTAL	60	58	2

	2010					
	# of ARRESTS	Adult Arrests	Juvenile Arrests			
IcDowell Co SO						
Murder and Nonnegligent Manslaughter	2	2	0			
Forcible Fondling	1	1	0			
Aggravated Assault	11	11	0			
Simple Assault	55	54	1			
Intimidation	7	7	0			
Kidnaping/Abduction	1	1	0			
Arson	1	1	0			
Burglary/Breaking & Entering	11	11	0			
Counterfeiting/Forgery	1	1	0			
Destruction/Damage/Vandalism of Property	6	5	1			
False Pretenses/Swindle/Confidence Game	2	2	0			
Theft From Motor Vehicle	1	1	0			
Motor Vehicle Theft	3	3	0			
Stolen Property Offenses	4	4	0			
Drug/Narcotic Violations	42	42	0			
Drug Equipment Violations	1	1	0			
Prostitution	2	2	0			
Assisting or Promoting Prostitution	3	3	0			
Weapon Law Violations	7	7	0			
Bad Checks	1	1	0			
Disorderly Conduct	25	25	0			
Driving Under The Influence	122	122	0			
Drunkenness	6	6	0			
Family Offenses (Nonviolent)	21	21	0			
Liquor Law Violations	6	6	0			
Trespass of Real Property	4	4	0			
All Other Offenses	220	220	0			
Others	22	22	0			
Dowell Co SO TOTAL	588	586	2			

	2013		
	# of ARRESTS	Adult Arrests	Juvenile Arrests
Welch PD			
Murder and Nonnegligent Manslaughter	1	1	0
Aggravated Assault	11	11	0
Simple Assault	1	1	0
Destruction/Damage/Vandalism of Property	2	2	0
Shoplifting	2	2	0
Theft From Building	2	2	0
Drug/Narcotic Violations	6	6	0
Weapon Law Violations	1	1	0
Disorderly Conduct	2	2	0
Driving Under The Influence	26	26	0
Drunkenness	1	1	0
Trespass of Real Property	1	1	0
All Other Offenses	22	22	0
Others	4	4	0
elch PD TOTAL	82	82	0

			2013			
			# of ARRESTS	Adult Arrests	Juvenile Arrests	
Welch SP						
Murder and	d Nonnegligent N	Manslaughter	1	1	0	
	ault With An Ob		1	1	0	
Forcible Fo	ondling		1	1	0	
Aggravated	d Assault		11	11	0	
Simple Ass			93	92	0	
Intimidatior	า		23	23	0	
Robbery			1	1	0	
Burglary/Bi	reaking & Enteri	ng	12	12	0	
Counterfeit	ing/Forgery		3	3	0	
Destructior	n/Damage/Vand	alism of Property	15	15	0	
False Prete	enses/Swindle/C	Confidence Game	6	6	0	
Credit Card	d/Automatic Tell	er Fraud	2	2	0	
Impersona	tion		1	1	0	
Shoplifting			3	3	0	
Theft From	Motor Vehicle		1	1	0	
Motor Vehi	cle Theft		4	4	0	
Stolen Pro	perty Offenses		2	2	0	
Drug/Narco	otic Violations		32	32	0	
Weapon La	aw Violations		5	5	0	
Disorderly	Conduct		3	3	0	
Driving Une	der The Influenc	e	15	15	0	
Drunkenne	SS		3	3	0	
Liquor Law	Violations		4	4	0	
Trespass c	of Real Property		11	11	0	
All Other O	offenses		40	40	0	
Others			23	23	0	
leich SP		TOTAL	316	315	0	
cDowell	County	TOTAL	1,046	1,041	4	
lercer	Count	у				
BCI - Blue						
-	otic Violations		144	134	0	
SCI - Bluefie	ld	TOTAL	144	134	0	

				1
		# of ARRESTS	Adult Arrests	Juvenile Arrests
Bluefield PD				
Forcible Sodomy		1	1	0
Aggravated Assault		14	14	0
Simple Assault		104	103	1
Intimidation		15	15	0
Kidnaping/Abduction		1	1	0
Robbery		5	5	0
Burglary/Breaking & Entering]	47	47	0
Counterfeiting/Forgery		1	1	0
Destruction/Damage/Vandali	sm of Property	8	8	0
False Pretenses/Swindle/Cor	nfidence Game	5	5	0
Credit Card/Automatic Teller	Fraud	3	3	0
Pocket-picking		1	1	0
Shoplifting		26	26	0
Theft From Building		1	1	0
Theft From Motor Vehicle		7	7	0
Motor Vehicle Theft		4	4	0
Stolen Property Offenses		8	8	0
Drug/Narcotic Violations		65	62	3
Pornography/Obscene Mater	rial	1	1	0
Weapon Law Violations		5	5	0
Disorderly Conduct		19	19	0
Driving Under The Influence		55	55	0
Drunkenness		24	24	0
Liquor Law Violations		1	0	1
Trespass of Real Property		4	4	0
All Other Offenses		55	55	0
Others		52	52	0
Bluefield PD	TOTAL	532	527	5
Concord College Secu	ırity			
Burglary/Breaking & Entering	1	1	1	0
All Other Offenses	-	1	1	ů O
Concord College Security	TOTAL	2	2	0
DNR - 4 - Mercer				
Bad Checks		1	1	0
All Other Offenses		80	75	4
DNR - 4 - Mercer	TOTAL	81	76	4
	IUTAL	01	10	4

	# of ARRESTS	Adult Arrests	Juvenile Arrests
Mercer Co SO			
Aggravated Assault	14	13	1
Simple Assault	62	58	4
Intimidation	1	1	0
Robbery	3	3	0
Burglary/Breaking & Entering	22	18	4
Counterfeiting/Forgery	4	4	0
Destruction/Damage/Vandalism of Property	10	10	0
False Pretenses/Swindle/Confidence Game	11	11	0
Impersonation	1	1	0
Shoplifting	20	18	2
Theft From Building	16	16	0
Theft of Motor Vehicle Parts/Accessories	2	2	0
Motor Vehicle Theft	2	2	0
Stolen Property Offenses	1	1	0
Drug/Narcotic Violations	22	21	1
Pornography/Obscene Material	3	3	0
Weapon Law Violations	4	4	0
Bad Checks	44	44	0
Disorderly Conduct	6	6	0
Driving Under The Influence	18	18	0
Drunkenness	1	1	0
Liquor Law Violations	8	7	1
Trespass of Real Property	1	1	0
All Other Offenses	99	95	4
Others	4	4	0
ercer Co SO TOTAL	379	362	17

		# of ARRESTS	Adult Arrests	Juvenile Arrests
Princeton PD				
Statutory Rape		1	1	0
Aggravated Assault		36	34	2
Simple Assault		91	90	- 1
Intimidation		3	3	0
Robbery		1	1	0
Arson		1	1	0
Burglary/Breaking & Entering		11	11	0
Counterfeiting/Forgery		3	3	0
Destruction/Damage/Vandalism o	f Property	9	9	0
False Pretenses/Swindle/Confider	nce Game	6	6	0
Credit Card/Automatic Teller Frau	d	2	2	0
Shoplifting		86	81	5
Theft From Building		6	6	0
Theft From Motor Vehicle		2	2	0
Motor Vehicle Theft		3	3	0
Stolen Property Offenses		4	4	0
Drug/Narcotic Violations		70	70	0
Prostitution		13	13	0
Assisting or Promoting Prostitution	า	1	1	0
Weapon Law Violations		10	10	0
Curfew/Loitering/Vagrancy Violation	ons	3	0	3
Disorderly Conduct		49	49	0
Driving Under The Influence		49	49	0
Drunkenness		10	10	0
Family Offenses (Nonviolent)		1	1	0
Liquor Law Violations		36	31	5
All Other Offenses		120	119	1
Others		10	10	0
inceton PD T	OTAL	637	620	17

	2013		
	# of ARRESTS	Adult Arrests	Juvenile Arrests
Princeton SP			
Murder and Nonnegligent Manslaughter	1	1	0
Sexual Assault With An Object	1	1	0
Aggravated Assault	16	16	0
Simple Assault	98	97	1
Intimidation	44	44	0
Robbery	4	4	0
Burglary/Breaking & Entering	17	17	0
Counterfeiting/Forgery	9	9	0
Destruction/Damage/Vandalism of Property	9	9	0
False Pretenses/Swindle/Confidence Game	9	9	0
Impersonation	1	1	0
Shoplifting	36	36	0
Theft From Motor Vehicle	1	1	0
Motor Vehicle Theft	6	6	0
Stolen Property Offenses	4	4	0
Drug/Narcotic Violations	65	64	1
Weapon Law Violations	4	4	0
Disorderly Conduct	9	9	0
Driving Under The Influence	141	141	0
Drunkenness	1	1	0
Liquor Law Violations	1	1	0
Trespass of Real Property	1	1	0
All Other Offenses	41	41	0
Others	30	30	0
Princeton SP TOTAL	549	547	2
Turnpike - Mercer			
Simple Assault	1	1	0
Stolen Property Offenses	1	1	0
Drug/Narcotic Violations	8	8	0
Driving Under The Influence	12	12	0
All Other Offenses	3	3	0
Furnpike - Mercer TOTAL	25	25	0
Mercer County TOTAL	2,349	2,293	45
Vineral County			
DNR - 2 - Mineral			
Drug/Narcotic Violations	5	5	0
Trespass of Real Property	1	1	0
All Other Offenses	96	93	3
DNR - 2 - Mineral TOTAL	102	99	3

	# of ARRESTS	Adult Arrests	Juvenile Arrests
Keyser PD			
Aggravated Assault	4	4	0
Simple Assault	30	30	0
Destruction/Damage/Vandalism of Property	y 3	3	0
False Pretenses/Swindle/Confidence Game	e 3	3	0
Shoplifting	18	16	2
Theft From Building	2	2	0
Theft From Motor Vehicle	2	2	0
Drug/Narcotic Violations	53	51	2
Drug Equipment Violations	5	4	1
Disorderly Conduct	2	2	0
Driving Under The Influence	19	19	0
Drunkenness	25	25	0
Liquor Law Violations	21	16	5
All Other Offenses	2	2	0
eyser PD TOTAL	189	179	10

		# of ARRESTS	Adult Arrests	Juvenile Arrests
Keyser SP				
Forcible Rape		1	1	0
Statutory Rape		1	1	-
Aggravated Assault		16	16	0
Simple Assault		54	52	2
Intimidation		3	3	2
Kidnaping/Abduction		1	1	0
Robbery		2	2	0
Burglary/Breaking & Ente	erina	- 11	- 11	0
Counterfeiting/Forgery	Sing	3	3	0
Destruction/Damage/Val	adalism of Property	9	9	0
Extortion/Blackmail		1	1	0
False Pretenses/Swindle/Confidence Game		6	6	0
Impersonation		1	1	0
Shoplifting		29	29	0
Stolen Property Offense	5	3	3	0
Drug/Narcotic Violations		53	52	1
Drug Equipment Violations		3	3	0
Weapon Law Violations		1	1	0
Bad Checks		1	1	0
Disorderly Conduct		3	3	0
Driving Under The Influence		23	23	0
Family Offenses (Nonviolent)		2	2	0
Liquor Law Violations		5	5	0
Runaway		1	0	1
All Other Offenses		28	28	0
Others		13	13	0
eyser SP	TOTAL	274	270	4

			# of ARRESTS	Adult Arrests	Juvenile Arrests
Mineral C	o SO				
Forcible F	ondling		2	2	0
Aggravate	-		10	10	0
Simple As	sault		42	39	3
Intimidatio	n		4	3	1
Robbery			1	1	0
Arson			2	2	0
Burglary/B	Breaking & Enteri	ng	23	23	0
Counterfei	iting/Forgery		4	4	0
Destructio	n/Damage/Vand	alism of Property	7	7	0
		Confidence Game	2	2	0
Shoplifting	1		35	32	3
Theft Fron	n Building		5	5	0
Theft From Motor Vehicle			2	2	0
Theft of M	otor Vehicle Par	ts/Accessories	2	2	0
Motor Vehicle Theft			2	2	0
Stolen Property Offenses			1	1	0
Drug/Narc	otic Violations		51	50	1
Drug Equipment Violations			4	4	0
Weapon Law Violations			2	1	1
Bad Checks			6	6	0
Disorderly Conduct			6	6	0
Driving Under The Influence			58	58	0
Drunkenness			13	13	0
Liquor Law Violations			11	11	0
All Other Offenses		16	16	0	
Others		7	7	0	
lineral Co S	SO	TOTAL	318	309	9
Potomac	State Colle	ge Po			
Burglary/Breaking & Entering		1	1	0	
Credit Card/Automatic Teller Fraud			1	1	0
Drug/Narcotic Violations			5	5	0
Liquor Law Violations			1	1	0
All Other Offenses			2	2	0
Potomac State College Police TOTAL		10	10	0	
Mineral	County	TOTAL	893	867	26
Mingo	Count	y			
DNR - 5 -	Mingo				
All Other Offenses		93	87	6	
DNR - 5 - Mingo TOTAL		93	87	6	

		# of ARRESTS	Adult Arrests	Juvenile Arrests
Gilbert SP				
Murder and Nonneglig	ent Manslaughter	1	1	0
Aggravated Assault	Ū	4	4	0
Simple Assault		7	7	0
Intimidation		5	5	0
Counterfeiting/Forgery	,	2	2	0
Destruction/Damage/		1	1	0
Drug/Narcotic Violation		11	11	0
Weapon Law Violation		1	1	0
Driving Under The Infl		13	13	0
Liquor Law Violations		2	2	0
All Other Offenses		4	4	0
libert SP	TOTAL	51	51	0
		•	•	•
Mingo Co SO Aggravated Assault		7	7	0
Simple Assault		43	43	0 0
Intimidation		13	13	0
Kidnaping/Abduction		2	2	0
Burglary/Breaking & E	nterina	- 1	-	0
Theft of Motor Vehicle Parts/Accessories		1	1	0
Drug/Narcotic Violations		1	1	0
Weapon Law Violations		1	1	0
Driving Under The Influence		41	41	0
All Other Offenses		2	2	0
Tingo Co SO TOTAL		112	112	0
Williamson PD				•
Murder and Nonneglig	ent Manslaughter	1	1	0
Sexual Assault With A		1	1	0 0
Simple Assault		31	31	0
Intimidation		1	1	0
Robbery		3	3	0
Burglary/Breaking & Entering		4	4	0
Destruction/Damage/Vandalism of Property		2	2	0
Drug/Narcotic Violations		14	_ 14	0
Weapon Law Violations		4	4	0
Disorderly Conduct		15	15	0
Driving Under The Influence		20	20	0
Drunkenness		12	12	0
All Other Offenses		7	7	0
All Uther Unerses			-	v
Others		8	8	0

		2013			
		# of ARRESTS	Adult Arrests	Juvenile Arrests	
Williamson SP					
Murder and Nonneglige	nt Manslaughter	2	2	0	
Forcible Rape		2	2	0	
Sexual Assault With An	Object	1	1	0	
Forcible Fondling		3	3	0	
Statutory Rape		1	1	0	
Aggravated Assault		28	28	0	
Simple Assault		66	65	1	
Intimidation		14	14	0	
Robbery		2	2	0	
Burglary/Breaking & Ent	tering	16	16	0	
Counterfeiting/Forgery		3	3	0	
Destruction/Damage/Va	ndalism of Property	5	4	1	
False Pretenses/Swindle	e/Confidence Game	2	2	0	
Impersonation		2	2	0	
Theft From Building		2	2	0	
Motor Vehicle Theft		3	3	0	
Stolen Property Offenses		3	3	0	
Drug/Narcotic Violations		30	30	0	
Drug Equipment Violations		1	1	0	
Weapon Law Violations		9	9	0	
Disorderly Conduct		5	5	0	
Driving Under The Influe	ence	27	27	0	
Drunkenness		35	35	0	
Family Offenses (Nonvi	olent)	1	1	0	
Liquor Law Violations		7	7	0	
Trespass of Real Prope	rty	7	7	0	
All Other Offenses		25	23	2	
Others		18	18	0	
illiamson SP	TOTAL	320	316	4	
lingo County	TOTAL	699	689	10	
Ionongalia Cou	nty				
DNR - 1 - Mononga	lia				
All Other Offenses		98	90	7	
NR - 1 - Monongalia TOTAL		98	90	7	

	# of ARRESTS	Adult Arrests	Juvenile Arrests
Granville PD			
Aggravated Assault	4	4	0
Intimidation	1	1	0
Destruction/Damage/Vandalism of Property	1	1	0
Shoplifting	83	80	3
Motor Vehicle Theft	1	1	0
Drug/Narcotic Violations	14	14	0
Disorderly Conduct	1	1	0
Driving Under The Influence	8	8	0
Drunkenness	6	6	0
Liquor Law Violations	2	2	0
Trespass of Real Property	2	2	0
All Other Offenses	18	18	0
Others	5	5	0
ranville PD TOTAL	146	143	3
Monongalia Co SO			
Forcible Rape	4	3	1
Sexual Assault With An Object	1	1	0
Forcible Fondling	1	1	0
Aggravated Assault	51	51	0
Simple Assault	10	9	1
Intimidation	4	4	0
Robbery	2	2	0
Burglary/Breaking & Entering	10	10	0
Counterfeiting/Forgery	8	8	0
Destruction/Damage/Vandalism of Property	5	5	0
False Pretenses/Swindle/Confidence Game	7	5	2
Impersonation	1	1	0
Shoplifting	37	37	0
Motor Vehicle Theft	2	2	0
Stolen Property Offenses	5	5	0
Drug/Narcotic Violations	33	30	3
Weapon Law Violations	6	5	1
Bad Checks	5	5	0
Disorderly Conduct	8	8	0
Driving Under The Influence	359	359	0
Drunkenness	7	7	0
Liquor Law Violations	23	23	0
Trespass of Real Property	2	2	0
All Other Offenses	96	95	1
Others	18	18	0
Ionongalia Co SO TOTAL	705	696	9

		# of ARRESTS	Adult Arrests	Juvenile Arrests
lorgantown PD				
Forcible Rape		1	1	0
Sexual Assault With An C	Dbject	1	1	0
Forcible Fondling		1	0	1
Aggravated Assault		29	27	2
Simple Assault		90	83	7
Intimidation		19	18	1
Robbery		8	8	0
Arson		1	1	0
Burglary/Breaking & Ente	ering	46	43	3
Counterfeiting/Forgery		12	12	0
Destruction/Damage/Van	dalism of Property	33	31	2
False Pretenses/Swindle/	/Confidence Game	11	11	0
Credit Card/Automatic Te	eller Fraud	2	2	0
Impersonation		1	1	0
Purse-snatching		1	1	0
Shoplifting		176	158	18
Theft From Building		2	1	1
Theft From Motor Vehicle	9	3	1	2
Theft of Motor Vehicle Pa	arts/Accessories	1	1	0
Motor Vehicle Theft		4	2	2
Stolen Property Offenses		10	10	0
Drug/Narcotic Violations		93	87	6
Weapon Law Violations		15	12	3
Curfew/Loitering/Vagrand	y Violations	2	0	2
Disorderly Conduct		60	59	1
Driving Under The Influer	nce	312	311	1
Drunkenness		37	37	0
Family Offenses (Nonviol	ent)	2	2	0
Liquor Law Violations		48	47	1
Peeping Tom		1	1	0
Trespass of Real Propert	y	20	15	5
All Other Offenses		167	152	15
Others		29	28	1
rgantown PD	TOTAL	1,238	1,164	74

		2013		
		# of ARRESTS	Adult Arrests	Juvenile Arrests
Morgantown SP				
Murder and Nonneglige	nt Manslaughter	2	0	2
Forcible Rape		3	3	0
Forcible Fondling		1	0	1
Aggravated Assault		21	21	0
Simple Assault		133	129	4
Intimidation		30	30	0
Burglary/Breaking & Ent	tering	12	12	0
Counterfeiting/Forgery	C C	8	8	0
Destruction/Damage/Va	ndalism of Property	29	28	1
False Pretenses/Swindle		5	5	0
Shoplifting		89	83	6
Theft From Building		1	1	0
Theft From Motor Vehic	le	3	3	0
Motor Vehicle Theft		6	6	0
Stolen Property Offense	s	1	1	0
Drug/Narcotic Violations		54	53	1
Drug Equipment Violations		4	4	0
Bad Checks		2	2	0
		- 3	3	-
Disorderly Conduct Driving Under The Influence		84	84	0
Drunkenness		9	9	0
Liquor Law Violations		8	8	0
	rts (6	6	0
Trespass of Real Prope All Other Offenses	ity	38	38	0
		30	30	0
Others organtown SP	TOTAL	582	567	0 15
Star City PD		002	001	
Aggravated Assault		3	3	0
Robbery		1	1	0
Burglary/Breaking & Ent	erina	1	1	0
Counterfeiting/Forgery	loning	1	1	0
Destruction/Damage/Va	ndalism of Property	2	2	0
Credit Card/Automatic T		-	-	0
Shoplifting		2	2	•
Theft From Motor Vehic	ام	- 1	-	0
Drug/Narcotic Violations		2	2	0
Weapon Law Violations	,	2	2	0
Disorderly Conduct		1	1	0
Disordeny Conduct Driving Under The Influe	ance	25	25	0
All Other Offenses		25	25	0
				U
tar City PD	TOTAL	44	44	0

		# of ARRESTS	Adult Arrests	Juvenile Arrests
W/V University Delie	-		L][
WV University - Polic	e	-	_	
Aggravated Assault		7	7	0
Simple Assault		7	7	0
Destruction/Damage/Vanda		4	4	0
False Pretenses/Swindle/Co	onfidence Game	1	1	0
Theft From Building		5	5	0
Theft From Motor Vehicle		1	1	0
Stolen Property Offenses		1	1	0
Drug/Narcotic Violations		129	128	1
Disorderly Conduct		7	7	0
Driving Under The Influence)	58	58	0
Drunkenness		64	64	0
Liquor Law Violations		722	722	0
Trespass of Real Property		1	1	0
All Other Offenses		51	51	0
Others		1	1	0
WV University - Police	TOTAL	1,059	1,058	1
Monongalia County	TOTAL	3,872	3,762	109
Monroe County	/			
Alderson PD				
Simple Assault		4	4	0
Intimidation		1	1	0
Destruction/Damage/Vanda	lism of Property	1	1	0
False Pretenses/Swindle/Co	onfidence Game	3	3	0
Shoplifting		3	3	0
Theft From Building		1	1	0

1 3				
Theft From Building		1	1	
Drug/Narcotic Violations		9	9	
Disorderly Conduct		15	15	
Driving Under The Influe	nce	24	24	
Drunkenness		5	5	
Trespass of Real Proper	ty	4	4	
All Other Offenses		48	48	
Others		2	2	
Alderson PD	TOTAL	120	120	
DNR - 4 - Monroe				
All Other Offenses		48	41	
DNR - 4 - Monroe	TOTAL	48	41	
Monroe Co SO				
Simple Assault		2	2	
Monroe Co SO	TOTAL	2	2	

			# of ARRESTS	Adult Arrests	Juvenile Arrests
Union SP)			L	1
	d Nonnegligent I	<u>Aanalaughtar</u>	2	2	
Forcible R		viansiaugintei	1	0	0
Forcible S	=		1	1	1
Incest	odonny		1	1	0
Statutory F	Pana		1	1	0
Aggravate	-		8	8	0
Simple As			15	15	0
Intimidatio			5	5	0
Arson			1	3 1	0
	reaking & Enteri	na	4	4	0
	ting/Forgery	ing .	4	4	0
		alism of Property	1	1	•
		onfidence Game	5	5	0
Theft From			1	1	0
Motor Veh	•		6	6	0
	perty Offenses		3	3	•
	otic Violations		11	11	0
-	aw Violations		3	3	0
-	der The Influenc	۵	13	13	0
Runaway		~	1	0	0
All Other C	Offenses		12	12	0
Others			5	5	0
nion SP		TOTAL	104	102	2
lonroe	County	TOTAL	274	265	8
lorgan	Count	V			
	Springs (B				

Counterfeiting/Forgery	1	1	0
All Other Offenses	1	1	0
Berkeley Springs (BATH) PD TOTAL	2	2	0

		2013		
		# of ARRESTS	Adult Arrests	Juvenile Arrests
Berkeley Springs SI	c			
Forcible Rape		1	1	0
Forcible Fondling		2	2	0
Aggravated Assault		6	6	0
Simple Assault		17	15	2
Intimidation		6	6	0
Kidnaping/Abduction		1	1	0
Burglary/Breaking & Ente	ring	5	5	0
Counterfeiting/Forgery		4	4	0
Destruction/Damage/Van	dalism of Property	5	5	0
Shoplifting		7	7	0
Theft From Building		1	1	0
Motor Vehicle Theft		1	1	0
Stolen Property Offenses		2	2	0
Drug/Narcotic Violations		30	29	1
Pornography/Obscene Ma	aterial	2	2	0
Disorderly Conduct		1	1	0
Driving Under The Influer	ice	14	14	0
Drunkenness		8	8	0
Liquor Law Violations		3	2	1
Trespass of Real Propert	y	1	1	0
All Other Offenses		9	9	0
Others		5	5	0
erkeley Springs SP	TOTAL	131	127	4
ONR - 2 - Morgan				
Trespass of Real Propert	y	1	1	0
All Other Offenses		28	27	1
NR - 2 - Morgan	TOTAL	29	28	1

	# of ARRESTS	Adult Arrests	Juvenile Arrests
Morgan Co SO			
Forcible Rape	2	2	0
Forcible Fondling	1	1	0
Aggravated Assault	18	18	0
Simple Assault	1	1	0
Arson	1	1	0
Burglary/Breaking & Entering	8	8	0
Counterfeiting/Forgery	1	1	0
Shoplifting	1	1	0
Motor Vehicle Theft	1	1	0
Stolen Property Offenses	1	1	0
Drug/Narcotic Violations	38	36	2
Pornography/Obscene Material	1	1	0
Weapon Law Violations	4	4	0
Curfew/Loitering/Vagrancy Violations	5	5	0
Disorderly Conduct	1	1	0
Driving Under The Influence	58	58	0
Drunkenness	3	3	0
Liquor Law Violations	10	10	0
All Other Offenses	64	62	2
Others	5	5	0
lorgan Co SO TOTAL	224	220	4
Paw Paw PD			
Aggravated Assault	2	2	0
Trespass of Real Property	1	1	0
All Other Offenses	1	1	0
Others	1	1	0
Paw Paw PD TOTAL	5	5	0
Morgan County TOTAL	391	382	9

		# of ARRESTS	Adult Arrests	Juvenile Arrests
Nicholas Co SO				
Forcible Rape		1	1	0
Forcible Fondling		1	1	0
Aggravated Assault		18	18	0
Simple Assault		1	1	0
Intimidation		4	4	0
Robbery		1	1	0
Burglary/Breaking & Er	ntering	7	7	0
Counterfeiting/Forgery		1	1	0
Destruction/Damage/V		2	2	-
False Pretenses/Swind		- 3	3	0
Credit Card/Automatic		1	3 1	0
Shoplifting		9	9	0
Motor Vehicle Theft		2	2	0
Drug/Narcotic Violation		1	1	0
•		1	1	0
Drug Equipment Violat		2	2	0
Weapon Law Violations	5	49		0
Bad Checks			49	0
Driving Under The Influ		3	3	0
Trespass of Real Prop	erty	3	3	0
All Other Offenses		115	115	0
Others		20	20	0
icholas Co SO	TOTAL	245	245	0
Richwood SP				
Forcible Fondling		3	3	0
Incest		1	1	0
Aggravated Assault		1	1	0
Simple Assault		5	5	0
Burglary/Breaking & Er	ntering	5	5	0
Counterfeiting/Forgery		1	1	0
Destruction/Damage/V	andalism of Property	1	1	0
False Pretenses/Swind	lle/Confidence Game	2	2	0
Shoplifting		1	1	0
Drug/Narcotic Violation	IS	12	12	0
-		2	2	0
Bad Checks		6	6	0
	lence			•
Bad Checks Driving Under The Influ Drunkenness	Jence	5	5	0
Driving Under The Influ Drunkenness		5 1	5 1	0
Driving Under The Influ Drunkenness Family Offenses (Nonv			5 1 1	0
Driving Under The Influ Drunkenness Family Offenses (Nonv Liquor Law Violations	violent)	1	5 1 1 1	0
Driving Under The Influ Drunkenness Family Offenses (Nonv	violent)	1 1	5 1 1 1 1	0

2013	3
------	---

	# of ARRESTS	Adult Arrests	Juvenile Arrests
Summersville PD			
Aggravated Assault	18	17	1
Simple Assault	10	10	0
Intimidation	3	3	0
Burglary/Breaking & Entering	3	3	0
Destruction/Damage/Vandalism of Property	1	1	0
Credit Card/Automatic Teller Fraud	3	3	0
Shoplifting	82	81	1
Motor Vehicle Theft	2	2	0
Stolen Property Offenses	1	1	0
Drug/Narcotic Violations	44	44	0
Drug Equipment Violations	7	7	0
Weapon Law Violations	1	1	0
Disorderly Conduct	5	5	0
Driving Under The Influence	18	17	1
Drunkenness	12	11	1
Liquor Law Violations	3	3	0
Trespass of Real Property	4	4	0
All Other Offenses	61	61	0
Others	6	6	0
Summersville PD TOTAL	284	280	4
Summersville SP			
Forcible Sodomy	1	1	0
Aggravated Assault	3	3	0
Simple Assault	2	2	0
Intimidation	2	2	0
Burglary/Breaking & Entering	3	3	0
Counterfeiting/Forgery	27	27	0
Destruction/Damage/Vandalism of Property	1	1	0
False Pretenses/Swindle/Confidence Game	4	4	0
Shoplifting	4	4	0
Drug/Narcotic Violations	4	4	0
Drug Equipment Violations	2	2	0
Pornography/Obscene Material	1	1	0
Weapon Law Violations	1	1	0
Driving Under The Influence	18	18	0
All Other Offenses	16	16	0
Others	3	3	0
Summersville SP TOTAL	92	92	0

		2013		
		# of ARRESTS	Adult Arrests	Juvenile Arrests
tf Central WV Drug				
Aggravated Assault		1	1	0
Drug/Narcotic Violations		26	26	0
Weapon Law Violations		1	1	0
tf Central WV Drug	TOTAL	28	28	0
NICHOLAS County	TOTAL	708	704	4
Ohio Count	у			
DNR - 1 - Ohio				
All Other Offenses		42	40	1
DNR - 1 - Ohio	TOTAL	42	40	1
Ohio Co SO				
Aggravated Assault		10	10	0
Simple Assault		17	17	0
Intimidation		2	2	0
Kidnaping/Abduction		1	1	0
Burglary/Breaking & Enteri	ng	23	21	2
Counterfeiting/Forgery		2	2	0
Destruction/Damage/Vanda	alism of Property	2	2	0
False Pretenses/Swindle/C	onfidence Game	3	3	0
Shoplifting		29	26	3
Theft From Building		6	6	0
Theft From Motor Vehicle		1	1	0
Motor Vehicle Theft		2	2	0
Drug/Narcotic Violations		16	16	0
Weapon Law Violations		2	2	0
Disorderly Conduct		2	2	0
Driving Under The Influenc	e	52	52	0
All Other Offenses		50	49	1
Others		5	5	0
Ohio Co SO	TOTAL	225	219	6
tf Ohio Valley Drug &	vio			
Drug/Narcotic Violations		38	38	0
tf Ohio Valley Drug & Vio (CrimTOTAL	38	38	0

~	~		~
2	0	1	3

		# of ARRESTS	Adult Arrests	Juvenile Arrests
/heeling PD				_
Murder and Nonnegligent I	Manslaughter	2	2	0
Forcible Rape	-	1	1	0
Aggravated Assault		69	68	1
Simple Assault		123	117	6
Intimidation		33	32	1
Robbery		4	4	0
Burglary/Breaking & Enteri	ng	13	13	0
Counterfeiting/Forgery		2	2	0
Destruction/Damage/Vand	alism of Property	7	7	0
False Pretenses/Swindle/C	confidence Game	5	5	0
Credit Card/Automatic Tell	er Fraud	3	3	0
Shoplifting		49	47	2
Theft From Motor Vehicle		1	1	0
Motor Vehicle Theft		4	4	0
Stolen Property Offenses		4	4	0
Drug/Narcotic Violations		116	108	8
Prostitution		1	1	0
Assisting or Promoting Pro	stitution	7	7	0
Weapon Law Violations		12	10	2
Curfew/Loitering/Vagrancy	Violations	5	0	5
Disorderly Conduct		20	20	0
Driving Under The Influence	e	165	165	0
Drunkenness		132	132	0
Liquor Law Violations		9	7	2
Trespass of Real Property		12	12	0
All Other Offenses		373	363	10
Others		17	17	0
eeling PD	TOTAL	1,189	1,152	37

			# of ARRESTS	Adult Arrests	Juvenile Arrests
Wheelir	ng SP				
Forcible	e Sodomy		1	1	0
Sexual	Assault With An Ob	oject	1	1	0
Forcible	e Fondling		1	1	0
Incest			1	1	0
Aggrava	ated Assault		1	1	0
Simple	Assault		13	11	2
Intimida	ition		3	3	0
Counter	rfeiting/Forgery		1	1	0
Destruc	tion/Damage/Vand	alism of Property	3	3	0
Shoplift	ing		6	4	2
Stolen F	Property Offenses		1	1	0
Drug/Na	arcotic Violations		174	171	3
Prostitution		2	2	0	
Assisting or Promoting Prostitution		2	2	0	
Weapor	n Law Violations		8	8	0
Disorde	rly Conduct		2	2	0
Driving	Under The Influence	e	58	58	0
Drunker	nness		9	9	0
Liquor L	aw Violations		75	73	2
Trespas	ss of Real Property		2	2	0
All Othe	er Offenses		26	24	2
Others			3	3	0
Vheeling	SP	TOTAL	393	382	11
Ohio	County	TOTAL	1,887	1,831	55
^o endle	ton Count	у			
DNR - 2	2 - Pendleton				
All Othe	er Offenses	—	73	69	4
ONR - 2 - I	Pendleton	TOTAL	73	69	4

		2013		
		# of ARRESTS	Adult Arrests	Juvenile Arrests
Franklin SP				
Murder and Nonnegligent M	lanslaughter	1	1	0
Statutory Rape	C C	1	1	0
Aggravated Assault		3	3	0
Simple Assault		6	6	0
Intimidation		8	7	1
Burglary/Breaking & Enterir	ng	6	4	2
Destruction/Damage/Vanda	alism of Property	6	4	2
Shoplifting		5	5	0
Theft From Building		3	3	0
Motor Vehicle Theft		2	2	0
Drug/Narcotic Violations		7	5	2
Drug Equipment Violations		3	3	0
Weapon Law Violations		2	1	1
Bad Checks		1	1	0
Driving Under The Influence	9	21	21	0
Drunkenness		2	2	0
Liquor Law Violations		5	5	0
Trespass of Real Property		1	1	0
All Other Offenses		20	20	0
Others		7	4	3
Franklin SP	TOTAL	110	99	11
Pendleton County	TOTAL	183	168	15
Pleasants Count	у			
DNR - 6 - Pleasants				
All Other Offenses		20	16	4
DNR - 6 - Pleasants	TOTAL	20	16	4
Pleasants Co SO				
Forcible Sodomy		1	1	0
Aggravated Assault		2	1	1
Shoplifting		2	2	0
Driving Under The Influence	е	3	3	0
Liquor Law Violations		2	1	1
All Other Offenses		1	1	0

2013

			# of ARRESTS	Adult Arrests	Juvenile Arrests
St Marys	SP				
Sexual As	sault With An Ob	ject	1	1	0
Aggravate	d Assault		3	3	0
Simple As	sault		10	8	2
Intimidation	n		3	2	1
Burglary/B	reaking & Enteri	ng	5	4	1
Destruction	n/Damage/Vand	alism of Property	3	1	2
False Pret	enses/Swindle/C	onfidence Game	1	1	0
Stolen Pro	perty Offenses		2	2	0
Drug/Narco	otic Violations		46	46	0
Bad Check	s		7	7	0
Driving Un	der The Influenc	e	8	8	0
Liquor Law	Violations		2	2	0
All Other Offenses		22	22	0	
Marys SP		TOTAL	113	107	6
leasants	County	TOTAL	144	132	12

Pocahontas County

Sexual Assault With An Obje	ct	1	1	0
Forcible Fondling		1	1	0
Aggravated Assault		5	5	0
Simple Assault		18	18	0
Intimidation		9	9	0
Arson		1	1	0
Burglary/Breaking & Entering	l	8	8	0
Counterfeiting/Forgery		1	1	0
Destruction/Damage/Vandali	sm of Property	9	9	0
False Pretenses/Swindle/Cor	nfidence Game	1	1	0
Shoplifting		2	2	0
Theft From Building		1	1	0
Motor Vehicle Theft		2	2	0
Drug/Narcotic Violations		26	26	0
Drug Equipment Violations		4	4	0
Weapon Law Violations		1	1	0
Driving Under The Influence		16	16	0
Drunkenness		4	4	0
Liquor Law Violations		13	12	1
Trespass of Real Property		1	1	0
All Other Offenses		19	18	1
Others		4	4	0
rlinton SP	TOTAL	147	145	2

		2013		
		# of ARRESTS	Adult Arrests	Juvenile Arrests
Pocahontas Co SO				
Drug/Narcotic Violations		1	1	0
Drug Equipment Violations		2	2	0
All Other Offenses		1	1	0
Pocahontas Co SO	TOTAL	4	4	0
Pocahontas County	TOTAL	151	149	2
Preston Count	у			
DNR - 1 - Preston				
All Other Offenses		43	41	2
DNR - 1 - Preston	TOTAL	43	41	2
Kingwood SP				
Forcible Rape		3	3	0
Sexual Assault With An Ob	ject	1	1	0
Aggravated Assault		6	6	0
Simple Assault		42	42	0
Intimidation		9	9	0
Kidnaping/Abduction		2	2	0
Arson		2	2	0
Burglary/Breaking & Enteri	ng	8	8	0
Counterfeiting/Forgery		1	1	0
Destruction/Damage/Vanda	alism of Property	6	6	0
False Pretenses/Swindle/C	onfidence Game	3	3	0
Shoplifting		20	20	0
Motor Vehicle Theft		1	1	0
Stolen Property Offenses		2	2	0
Drug/Narcotic Violations		26	26	0
Weapon Law Violations		2	2	0
Driving Under The Influenc	e	36	36	0
Drunkenness		3	3	0
All Other Offenses		24	24	0
Others		9	9	0
Kingwood SP	TOTAL	206	206	0

201	3
-----	---

		# of ARRESTS	Adult Arrests	Juvenile Arrests
Preston Co SO				
Forcible Rape		2	1	1
Sexual Assault With An O	bject	2	2	0
Forcible Fondling		2	2	0
Aggravated Assault		27	27	0
Simple Assault		5	5	0
Intimidation		15	15	0
Burglary/Breaking & Enter	ring	9	9	0
Destruction/Damage/Vand	dalism of Property	5	5	0
False Pretenses/Swindle/	Confidence Game	3	3	0
Shoplifting		4	4	0
Theft From Building		3	3	0
Motor Vehicle Theft		1	1	0
Stolen Property Offenses		3	3	0
Drug/Narcotic Violations		26	26	0
Weapon Law Violations		3	3	0
Bad Checks		27	27	0
Driving Under The Influen	се	23	23	0
Drunkenness		2	2	0
All Other Offenses		46	46	0
Others		7	7	0
Preston Co SO	TOTAL	215	214	1
Reedsville PD				
Shoplifting		1	1	0
Reedsville PD	TOTAL	1	1	0
Preston County	TOTAL	465	462	3
Putnam Coun	ty			

DNR - 5 - Putnam **Drug/Narcotic Violations** Weapon Law Violations All Other Offenses **DNR - 5 - Putnam** TOTAL **Eleanor PD** Aggravated Assault **Drug/Narcotic Violations** Driving Under The Influence Drunkenness **Eleanor PD** TOTAL

		# of ARRESTS	Adult Arrests	Juvenile Arrests
Hurricane PD				
Aggravated Assault		1	1	0
Simple Assault		21	21	0
Intimidation		1	1	0
Burglary/Breaking & Entering		1	1	0
Counterfeiting/Forgery		1	1	0
Destruction/Damage/Vandalis	m of Property	7	7	0
False Pretenses/Swindle/Con	fidence Game	5	5	0
Wire Fraud		1	1	0
Shoplifting		99	99	0
Theft From Building		1	1	0
Theft From Motor Vehicle		1	1	0
Stolen Property Offenses		2	2	0
Drug/Narcotic Violations		66	66	0
Drug Equipment Violations		2	2	0
Assisting or Promoting Prostit	ution	1	1	0
Driving Under The Influence		19	19	0
Drunkenness		17	17	0
Liquor Law Violations		4	4	0
Trespass of Real Property		3	3	0
All Other Offenses		30	30	0
Others		22	22	0
urricane PD	TOTAL	305	305	0
Putnam Co SO				
Aggravated Assault		38	38	0
Intimidation		6	6	0
Burglary/Breaking & Entering		2	2	0
Counterfeiting/Forgery		3	3	0
Destruction/Damage/Vandalis	m of Property	3	3	0
False Pretenses/Swindle/Con	fidence Game	2	2	0
Credit Card/Automatic Teller I	Fraud	1	1	0
Shoplifting		10	10	0
Motor Vehicle Theft		3	3	0
Stolen Property Offenses		1	1	0
Drug/Narcotic Violations		8	8	0
Drug Equipment Violations		2	2	0
Disorderly Conduct		1	1	0
Driving Under The Influence		52	52	0
Trespass of Real Property		1	1	0
All Other Offenses		42	42	0
Others		12	12	0
utnam Co SO	TOTAL	187	187	0

		# of ARRESTS	Adult Arrests	Juvenile Arrests
Winfield PD				
Aggravated Assault		2	2	0
Simple Assault		2	2	0
Intimidation		1	1	0
Burglary/Breaking & Ente	ring	1	1	0
Drug/Narcotic Violations		1	1	0
Driving Under The Influen	ice	3	3	0
Drunkenness		4	4	0
Trespass of Real Property	y	1	1	0
All Other Offenses		7	7	0
Others		2	2	0
Vinfield PD	TOTAL	24	24	0
Winfield SP				
Forcible Rape		1	1	0
Aggravated Assault		1	1	0
Simple Assault		17	17	0
Intimidation		3	3	0
Robbery		4	4	0
Burglary/Breaking & Ente	ring	3	3	0
Counterfeiting/Forgery		17	17	0
Destruction/Damage/Van	dalism of Property	3	3	0
False Pretenses/Swindle/	Confidence Game	2	2	0
Impersonation		1	1	0
Shoplifting		11	11	0
Theft From Motor Vehicle		1	1	0
Stolen Property Offenses		1	1	0
Drug/Narcotic Violations		89	89	0
Drug Equipment Violation	S	4	4	0
Weapon Law Violations		2	2	0
Driving Under The Influen	ice	16	16	0
Liquor Law Violations		13	13	0
All Other Offenses		40	39	1
Others		23	22	0
Vinfield SP	TOTAL	252	250	1
Putnam County	TOTAL	914	903	10
RALEIGH Coun	ty			
BCI - Beckley	-			
Drug/Narcotic Violations		12	12	0
Others		2	2	0
BCI - Beckley	TOTAL	14	14	0
		T	т і	•

っつ	1	2
20		J

		# of ARRESTS	Adult Arrests	Juvenile Arrests
Beckley PD				
Murder and Nonnegligent Man	slaughter	1	1	0
Forcible Rape	5	3	3	0
Forcible Fondling		4	4	0
Statutory Rape		1	1	0
Aggravated Assault		53	49	4
Simple Assault		254	236	18
Intimidation		23	19	4
Kidnaping/Abduction		9	9	0
Robbery		12	11	1
Arson		2	2	0
Burglary/Breaking & Entering		45	41	4
Counterfeiting/Forgery		13	13	0
Destruction/Damage/Vandalism	n of Property	48	41	7
False Pretenses/Swindle/Confi	dence Game	32	32	0
Credit Card/Automatic Teller F	raud	1	1	0
Impersonation		1	1	0
Purse-snatching		1	1	0
Shoplifting		564	518	46
Theft From Building		7	7	0
Theft From Motor Vehicle		11	8	3
Motor Vehicle Theft		5	5	0
Stolen Property Offenses		15	15	0
Drug/Narcotic Violations		381	375	6
Prostitution		5	5	0
Weapon Law Violations		17	17	0
Curfew/Loitering/Vagrancy Viol	ations	1	0	1
Disorderly Conduct		35	34	1
Driving Under The Influence		219	217	2
Drunkenness		284	284	0
Liquor Law Violations		84	79	5
Runaway		7	0	7
Trespass of Real Property		20	20	0
All Other Offenses		218	201	17
Others		90	90	0
ckley PD	TOTAL	2,466	2,340	126

		20.0		
		# of ARRESTS	Adult Arrests	Juvenile Arrests
Beckley SP				
Murder and Nonnegliger	nt Manslaughter	1	1	0
Forcible Rape		3	3	0
Sexual Assault With An	Object	2	2	0
Forcible Fondling		2	2	0
Statutory Rape		1	1	0
Aggravated Assault		11	11	0
Simple Assault		57	53	4
Intimidation		10	10	0
Robbery		3	3	0
Burglary/Breaking & Ent	ering	16	16	0
Counterfeiting/Forgery		11	11	0
Destruction/Damage/Va	ndalism of Property	10	9	1
False Pretenses/Swindle	e/Confidence Game	14	14	0
Shoplifting		40	38	2
Theft From Motor Vehicl	e	3	3	0
Theft of Motor Vehicle P	arts/Accessories	3	3	0
Motor Vehicle Theft		10	10	0
Stolen Property Offense	S	13	13	0
Drug/Narcotic Violations		201	195	6
Drug Equipment Violatio	ns	5	4	1
Weapon Law Violations		3	3	0
Disorderly Conduct		6	5	1
Driving Under The Influe	ence	43	43	0
Drunkenness		16	16	0
Liquor Law Violations		5	5	0
All Other Offenses		79	77	2
Others		44	42	2
eckley SP	TOTAL	612	593	19
DNR - 4 - Raleigh				
Drug/Narcotic Violations	i	4	4	0
All Other Offenses		95	76	19
DNR - 4 - Raleigh	TOTAL	99	80	19
-				

		# of ARRESTS	Adult Arrests	Juvenile Arrests
Mabscott PD				
Aggravated Assault		1	1	0
Simple Assault		3	3	0
Burglary/Breaking & En	itering	2	2	0
Destruction/Damage/Va	andalism of Property	1	1	0
Theft From Building		2	2	0
Drug/Narcotic Violation	S	6	6	0
Drug Equipment Violati	ons	2	2	0
Disorderly Conduct		2	2	0
Driving Under The Influ	ence	3	3	0
Drunkenness		2	2	0
All Other Offenses		11	10	1
abscott PD	TOTAL	35	34	1

っつ	1	2
20		J

	# of ARRESTS	Adult Arrests	Juvenile Arrests
Raleigh Co SO			
Murder and Nonnegligent Manslaughter	3	3	0
Forcible Rape	1	1	0
Forcible Sodomy	1	1	0
Forcible Fondling	2	2	0
Aggravated Assault	57	56	1
Simple Assault	143	143	0
Intimidation	33	33	0
Robbery	9	9	0
Burglary/Breaking & Entering	48	46	2
Counterfeiting/Forgery	14	14	0
Destruction/Damage/Vandalism of Property	17	17	0
False Pretenses/Swindle/Confidence Game	16	16	0
Impersonation	1	1	0
Shoplifting	44	44	0
Theft From Motor Vehicle	12	12	0
Motor Vehicle Theft	9	9	0
Stolen Property Offenses	24	24	0
Drug/Narcotic Violations	36	36	0
Weapon Law Violations	2	2	0
Bad Checks	48	48	0
Curfew/Loitering/Vagrancy Violations	1	1	0
Disorderly Conduct	16	16	0
Driving Under The Influence	124	123	1
Drunkenness	15	15	0
Family Offenses (Nonviolent)	7	7	0
Liquor Law Violations	6	5	1
Trespass of Real Property	1	1	0
All Other Offenses	258	258	0
Others	41	41	0
aleigh Co SO TOTAL	989	984	5

		# of ARRESTS	Adult Arrests	Juvenile Arrests
Sophia PD				
Simple Assault	_	1	1	0
Burglary/Breaking & Entering		5	0	5
Counterfeiting/Forgery		1	1	0
Destruction/Damage/Vandalism	of Property	2	2	0
Shoplifting		4	4	0
Drug/Narcotic Violations		7	7	0
Driving Under The Influence		2	1	1
Drunkenness		10	10	0
Liquor Law Violations		1	0	1
All Other Offenses		4	4	0
Others		4	3	1
ophia PD	TOTAL	41	33	8
Turnpike - Raleigh				
Simple Assault	_	2	2	0
Destruction/Damage/Vandalism	of Property	1	1	0
Motor Vehicle Theft		1	1	0
Stolen Property Offenses		5	5	0
Drug/Narcotic Violations		55	55	0
Drug Equipment Violations		2	2	0
Weapon Law Violations		2	2	0
Driving Under The Influence		22	22	0
Drunkenness		3	3	0
Trespass of Real Property		1	1	0
All Other Offenses		10	10	0
urnpike - Raleigh	TOTAL	104	104	0
Raleigh County	TOTAL	4,360	4,182	178

		# of ARRESTS	Adult Arrests	Juvenile Arrests
Elkins PD				
Aggravated Assault		33	32	1
Simple Assault		12	12	0
Intimidation		2	2	0
Robbery		3	1	2
Burglary/Breaking & Enter	ing	3	3	0
Counterfeiting/Forgery		2	2	0
Destruction/Damage/Vanc	lalism of Property	4	4	0
False Pretenses/Swindle/0	Confidence Game	3	3	0
Credit Card/Automatic Tel	ler Fraud	1	1	0
Shoplifting		18	18	0
Motor Vehicle Theft		1	1	0
Drug/Narcotic Violations		12	11	1
Disorderly Conduct		10	10	0
Driving Under The Influen	ce	11	11	0
Drunkenness		22	22	0
Liquor Law Violations		3	3	0
Trespass of Real Property	,	6	6	0
All Other Offenses		43	42	1
Others		10	10	0
kins PD	TOTAL	199	194	5

	# of ARRESTS	Adult Arrests	Juvenile Arrests
Ikins SP			
Forcible Rape	3	3	0
Sexual Assault With An Object	1	1	0
Forcible Fondling	1	1	0
Incest	1	1	0
Aggravated Assault	10	10	0
Simple Assault	36	35	1
Intimidation	20	20	0
Kidnaping/Abduction	1	1	0
Burglary/Breaking & Entering	14	14	0
Counterfeiting/Forgery	13	13	0
Destruction/Damage/Vandalism of Property	10	10	0
False Pretenses/Swindle/Confidence Game	12	12	0
Shoplifting	66	64	2
Theft From Motor Vehicle	1	1	0
Motor Vehicle Theft	4	4	0
Stolen Property Offenses	6	6	0
Drug/Narcotic Violations	108	104	4
Drug Equipment Violations	3	3	0
Weapon Law Violations	5	5	0
Bad Checks	11	11	0
Disorderly Conduct	1	1	0
Driving Under The Influence	64	64	0
Drunkenness	4	4	0
Liquor Law Violations	9	6	3
Trespass of Real Property	2	2	0
All Other Offenses	152	152	0
Others	21	21	0
tins SP TOTAL	579	569	10

201	3
-----	---

				-
		# of ARRESTS	Adult Arrests	Juvenile Arrests
Randolph Co SO				
Aggravated Assault		31	31	0
Simple Assault		2	2	0
Intimidation		5	5	0
Burglary/Breaking & Enteri	ng	6	6	0
Destruction/Damage/Vand	alism of Property	2	2	0
Shoplifting		3	3	0
Motor Vehicle Theft		1	1	0
Stolen Property Offenses		1	1	0
Drug/Narcotic Violations		8	8	0
Bad Checks		1	1	0
Disorderly Conduct		2	2	0
Driving Under The Influence	e	10	10	0
Drunkenness		2	2	0
Liquor Law Violations		1	1	0
Trespass of Real Property		3	3	0
All Other Offenses		38	38	0
Others		8	8	0
Randolph Co SO	TOTAL	124	124	0
Randolph County	TOTAL	902	887	15
Ritchie Count	у			
DNR - 6 - Ritchie				
All Other Offenses		39	37	2
DNR - 6 - Ritchie	TOTAL	39	37	2
Harrisville PD				
Aggravated Assault		1	1	0
Simple Assault		1	1	0
False Pretenses/Swindle/C	onfidence Game	1	1	0
Drug Equipment Violations		3	3	0
Liquor Law Violations		1	1	0
All Other Offenses		1	1	0
Harrisville PD	TOTAL	8	8	0

			2013		
			# of ARRESTS	Adult Arrests	Juvenile Arrests
Harrisvil	lle SP				
Murder a	nd Nonnegligent N	Manslaughter	1	1	0
Aggravat	ed Assault		2	2	0
Simple A	ssault		30	30	0
Intimidati	on		5	5	0
Kidnaping	g/Abduction		1	1	0
Destruction	on/Damage/Vanda	alism of Property	5	4	1
Drug/Nar	cotic Violations		19	19	0
Drug Equ	upment Violations		1	1	0
Weapon	Law Violations		2	2	0
Disorderl	y Conduct		4	4	0
Driving U	Inder The Influenc	e	8	8	0
Drunkenr	ness		3	3	0
Liquor La	aw Violations		2	2	0
Trespass	of Real Property		1	1	0
All Other	Offenses		5	5	ů O
Others			3	3	0
arrisville S	SP	TOTAL	92	91	1
Ritchie (Co SO				
Aggravat	ed Assault		6	6	0
Simple A	ssault		8	8	0
Intimidati	on		4	4	0
Destruction	on/Damage/Vanda	alism of Property	1	1	0
Purse-sn			1	1	0
	m Motor Vehicle		1	1	0
Drug/Nar	cotic Violations		6	6	0
	Inder The Influenc	e	11	11	0
-	w Violations		1	1	0
-	Offenses		9	9	0
Others			1	1	0
itchie Co	SO	TOTAL	49	49	0
litchie	County	TOTAL	188	185	3
Roane	Count	у			
DNR - 6	- Roane				
	cotic Violations		1	1	0
Drug/Nar					
	Offenses		78	74	4

	2013		
	# of ARRESTS	Adult Arrests	Juvenile Arrests
Roane Co SO			
Murder and Nonnegligent Manslaughter	2	2	0
Forcible Rape	1	1	0
Forcible Fondling	2	2	0
Aggravated Assault	13	13	0
Simple Assault	28	23	5
Intimidation	2	2	0
Kidnaping/Abduction	1	1	0
Destruction/Damage/Vandalism of Property	/ 3	3	0
False Pretenses/Swindle/Confidence Game	e 1	1	0
Shoplifting	1	1	0
Motor Vehicle Theft	1	1	0
Drug/Narcotic Violations	9	9	0
Weapon Law Violations	1	1	0
Disorderly Conduct	1	1	0
Driving Under The Influence	8	7	1
Drunkenness	2	2	0
Family Offenses (Nonviolent)	2	2	0
Liquor Law Violations	5	4	1
Trespass of Real Property	2	2	0
All Other Offenses	38	35	3
Others	15	15	0
oane Co SO TOTAL	138	128	10

	# of ARRESTS	Adult Arrests	Juvenile Arrests
Spencer PD			
Forcible Rape	1	1	0
Sexual Assault With An Object	1	1	0
Simple Assault	12	9	3
Intimidation	3	3	0
Burglary/Breaking & Entering	6	6	0
Counterfeiting/Forgery	2	0	2
Destruction/Damage/Vandalism of Prop	perty 1	0	1
False Pretenses/Swindle/Confidence G	ame 2	2	0
Shoplifting	66	61	5
Theft From Building	4	4	0
Drug/Narcotic Violations	17	17	0
Disorderly Conduct	1	1	0
Driving Under The Influence	12	12	0
Drunkenness	12	12	0
Liquor Law Violations	7	5	2
Trespass of Real Property	3	3	0
All Other Offenses	51	49	2
Others	13	13	0
pencer PD TOTA	L 214	199	15

201	3
-----	---

	# of ARRESTS	Adult Arrests	Juvenile Arrests
Spencer SP			
Statutory Rape	1	1	0
Aggravated Assault	4	4	0
Simple Assault	25	24	1
Intimidation	1	1	0
Kidnaping/Abduction	2	2	0
Burglary/Breaking & Entering	1	1	0
Counterfeiting/Forgery	2	2	0
Destruction/Damage/Vandalism of Property	3	3	0
False Pretenses/Swindle/Confidence Game	4	4	0
Shoplifting	5	4	1
Motor Vehicle Theft	2	2	0
Stolen Property Offenses	2	2	0
Drug/Narcotic Violations	63	60	3
Drug Equipment Violations	2	2	0
Pornography/Obscene Material	1	1	0
Weapon Law Violations	2	2	0
Driving Under The Influence	16	16	0
Drunkenness	24	24	0
Family Offenses (Nonviolent)	2	2	0
Liquor Law Violations	10	6	4
Trespass of Real Property	2	2	0
All Other Offenses	24	21	3
Others	9	9	0
pencer SP TOTAL	207	195	12
oane County TOTAL	638	597	41
Summers County			
DNR - 4 - Summers			
All Other Offenses	105	102	3
NR - 4 - Summers TOTAL	105	102	3

		# of ARRESTS	Adult Arrests	Juvenile Arrests
Hinton PD				
Forcible Fondling		1	1	0
Aggravated Assault		3	3	0
Simple Assault		34	34	0
Intimidation		3	3	0
Arson		1	1	0
Burglary/Breaking & Entering		4	4	0
Destruction/Damage/Vandalism of	Property	4	4	0
False Pretenses/Swindle/Confidence		1	1	0
Credit Card/Automatic Teller Fraud		2	2	0
Shoplifting		18	18	0
Theft From Building		1	1	0
Theft From Motor Vehicle		1	1	0
Stolen Property Offenses		11	11	0
Drug/Narcotic Violations		21	21	0
Assisting or Promoting Prostitution		1	1	0
Weapon Law Violations		1	1	0
Disorderly Conduct		11	11	0
Driving Under The Influence		22	22	0
Drunkenness		12	12	0
Trespass of Real Property		2	2	0
All Other Offenses		41	41	0
Others		2	2	0
inton PD TC	TAL	197	197	0
Hinton SP				
Murder and Nonnegligent Manslau	ghter	2	2	0
Forcible Rape		1	1	0
Aggravated Assault		1	1	0
Simple Assault		6	6	0
Intimidation		1	1	0
Burglary/Breaking & Entering		7	7	0
Counterfeiting/Forgery		1	1	0
Destruction/Damage/Vandalism of	Property	1	1	0
False Pretenses/Swindle/Confidence		3	3	0
Shoplifting		1	1	0
Motor Vehicle Theft		3	2	1
Drug/Narcotic Violations		131	131	0
Driving Under The Influence		6	5	1
All Other Offenses		7	6	1
Others		15	15	0
	TAI	190	183	0
inton SP TC	TAL	186	103	3

			2013		
			# of ARRESTS	Adult Arrests	Juvenile Arrests
Teuler	Country				
Taylor	County				
DNR - 1 - T	-				
All Other Offe			33	32	0
DNR - 1 - Taylo	or	TOTAL	33	32	0
Grafton PD)				
Aggravated A	Assault		3	3	0
Simple Assa	ult		14	14	0
Intimidation			1	1	0
Burglary/Brea	aking & Entering		3	2	1
Shoplifting			2	2	0
Theft From M	lotor Vehicle		2	2	0
Drug/Narcoti	c Violations		4	4	0
Disorderly Co			1	1	0
	r The Influence		9	9	0
-	ses (Nonviolent)		1	1	0
All Other Offe	enses		1	1	0
Others			4	4	0
Grafton PD		TOTAL	45	44	1
Grafton SP	1				
Simple Assa	ult		8	8	0
Intimidation			2	2	0
Counterfeitin	g/Forgery		1	1	0
Driving Unde	r The Influence		5	5	0
All Other Offe	enses		4	4	0
Grafton SP		TOTAL	20	20	0
Taylor Co S	50				
Simple Assa	ult		1	1	0
Taylor Co SO		TOTAL	1	1	0
Taylor	County	TOTAL	99	97	1
Tucker	County				
Tucker DNR - 1 - T					
	ucker		17	15	1

		# of ARRESTS	Adult Arrests	Juvenile Arrests
Parsons SP				
Simple Assault		14	14	0
Intimidation		6	6	0
Destruction/Damage/Va	ndalism of Property	1	1	0
False Pretenses/Swindle	e/Confidence Game	1	1	0
Motor Vehicle Theft		1	1	0
Drug/Narcotic Violations	3	16	16	0
Driving Under The Influe	ence	15	15	0
Liquor Law Violations		6	6	0
Trespass of Real Prope	rty	1	1	0
All Other Offenses		9	7	2
Others		3	3	0
Parsons SP	TOTAL	73	71	2
Tucker County	TOTAL	90	86	3
-		90	86	3
		90	86	3
Tyler Cou		90 22	86 21	3
Tyler Cour DNR - 6 - Tyler All Other Offenses				
Tyler Cour DNR - 6 - Tyler All Other Offenses	nty	22	21	1
Tyler Cour DNR - 6 - Tyler All Other Offenses DNR - 6 - Tyler	nty	22	21	1
TylerCourtDNR - 6 - TylerAll Other OffensesDNR - 6 - TylerSistersville PD	nty	22 22	21 21	1 1
TylerCourtDNR - 6 - TylerAll Other OffensesDNR - 6 - TylerSistersville PDAggravated Assault	nty	22 22 1	21 21 1	1 1 0
Tyler Court DNR - 6 - Tyler All Other Offenses DNR - 6 - Tyler Sistersville PD Aggravated Assault Simple Assault	nty TOTAL	22 22 1 3	21 21 1 3	1 1 0 0
TylerCourtDNR - 6 - TylerAll Other OffensesDNR - 6 - TylerSistersville PDAggravated AssaultSimple AssaultRobbery	nty TOTAL	22 22 1 3 2	21 21 1 3 2	1 1 0 0 0
TylerCourtDNR - 6 - TylerAll Other OffensesDNR - 6 - TylerSistersville PDAggravated AssaultSimple AssaultSimple AssaultRobberyBurglary/Breaking & Ent	nty TOTAL	22 22 1 3 2 1	21 21 1 3 2 1	1 1 0 0 0 0
Tyler Court DNR - 6 - Tyler All Other Offenses DNR - 6 - Tyler Sistersville PD Aggravated Assault Simple Assault Robbery Burglary/Breaking & Ent Destruction/Damage/Va	nty TOTAL	22 22 1 3 2 1 1 1	21 21 1 3 2 1 1	1 1 0 0 0 0 0 0
Tyler Court DNR - 6 - Tyler All Other Offenses DNR - 6 - Tyler Sistersville PD Aggravated Assault Simple Assault Robbery Burglary/Breaking & Ent Destruction/Damage/Va Disorderly Conduct	nty TOTAL	22 22 1 3 2 1 1 1 2	21 21 1 3 2 1 1 1 2	1 1 0 0 0 0 0 0 0 0
Tyler Court DNR - 6 - Tyler All Other Offenses DNR - 6 - Tyler Sistersville PD Aggravated Assault Simple Assault Robbery Burglary/Breaking & Ent Destruction/Damage/Va Disorderly Conduct Driving Under The Influe	nty TOTAL	22 22 1 3 2 1 1 1 2 1	21 21 1 3 2 1 1 2 1	1 1 0 0 0 0 0 0 0 0 0 0

Tyler Co SO					
Forcible Rape			1	1	0
Aggravated Assa	ult		5	4	1
Simple Assault			4	3	1
Intimidation			2	1	1
Burglary/Breaking	g & Enterii	ng	3	3	0
Destruction/Dama	age/Vanda	alism of Property	2	2	0
Shoplifting			3	3	0
Drug/Narcotic Vic	lations		9	9	0
Weapon Law Viol	ations		2	1	1
Disorderly Condu	ct		2	2	0
Driving Under The	e Influenc	е	24	24	0
Drunkenness			4	4	0
Trespass of Real	Property		2	2	0
All Other Offense	S		8	8	0
Others			2	2	0
yler Co SO		TOTAL	73	69	4
yler Co	unty	TOTAL	111	105	6

	2013		
	# of ARRESTS	Adult Arrests	Juvenile Arrests
Buckhannon PD			
Aggravated Assault	3	3	0
Simple Assault	34	34	0
Intimidation	5	5	0
Kidnaping/Abduction	1	1	0
Burglary/Breaking & Entering	4	4	0
Counterfeiting/Forgery	1	1	0
Destruction/Damage/Vandalism of Property	11	11	0
False Pretenses/Swindle/Confidence Game	9	9	0
Credit Card/Automatic Teller Fraud	1	1	0
Purse-snatching	1	1	0
Shoplifting	134	121	13
Theft From Building	1	1	0
Theft From Motor Vehicle	6	6	0
Theft of Motor Vehicle Parts/Accessories	1	1	0
Drug/Narcotic Violations	14	14	0
Weapon Law Violations	2	2	0
Disorderly Conduct	5	5	0
Driving Under The Influence	52	52	0
Drunkenness	6	6	0
Liquor Law Violations	14	11	3
Trespass of Real Property	18	18	0
All Other Offenses	31	29	2
Others	10	10	0
Jockhannon PD TOTAL	364	346	18

			2013		
			# of ARRESTS	Adult Arrests	Juvenile Arrests
Buckhann	ion SP				
Forcible Fo	ndling		1	1	0
Incest			2	2	0
Aggravated	Assault		6	6	0
Simple Ass	ault		18	17	1
Intimidation	1		4	4	0
Burglary/Br	eaking & Enteri	ng	3	3	0
Counterfeit	ing/Forgery		5	5	0
Destruction	/Damage/Vand	alism of Property	10	10	0
False Prete	enses/Swindle/C	Confidence Game	2	2	0
Impersonat	ion		1	1	0
Shoplifting			3	3	0
Theft From	Motor Vehicle		2	2	0
Motor Vehi	cle Theft		1	1	0
Stolen Prop	perty Offenses		2	2	0
Drug/Narco	tic Violations		6	6	0
Drug Equip	ment Violations		5	5	0
Weapon La	w Violations		2	2	0
Bad Check	S		30	30	0
Driving Und	ler The Influenc	e	16	16	0
Drunkenne	SS		4	4	0
Liquor Law	Violations		1	1	0
Trespass o	f Real Property		2	2	0
All Other O	ffenses		34	34	0
Others			8	8	0
Buckhannon	SP	TOTAL	168	167	1
Upshur Co	o SO				
Simple Ass	ault		1	1	0
Upshur Co S	0	TOTAL	1	1	0
Upshur	County	TOTAL	533	514	19
Wayne	Count	У			
DNR - 5 - 1	Wayne				
All Other O	ffenses		109	104	5
DNR - 5 - Way	yne	TOTAL	109	104	5

				-
		# of ARRESTS	Adult Arrests	Juvenile Arrests
Fort Gay PD				
Simple Assault		3	3	0
Robbery		2	2	0
Motor Vehicle Theft		1	1	0
Drug/Narcotic Violations		2	2	0
Disorderly Conduct		2	2	0
Driving Under The Influer	nce	6	6	0
Drunkenness		1	1	0
All Other Offenses		1	1	0
Others		1	1	0
Fort Gay PD	TOTAL	19	19	0
Kenova PD				
Simple Assault		5	5	0
Burglary/Breaking & Ente	rina	1	1	0
Counterfeiting/Forgery	anng	1	1	•
Destruction/Damage/Van	dalism of Property	2	2	0
Drug/Narcotic Violations	idalishi on roperty	- 30	30	0
Weapon Law Violations		1	1	0
Disorderly Conduct		6	6	0
Driving Under The Influer	000	43	43	0
Drunkenness	nce	40 14		0
Liquor Law Violations		2	2	0
Trespass of Real Propert	tv.	2	1	0
All Other Offenses	ry	- 76	75	1
Others		13	13	1
Kenova PD	TOTAL	196	194	0 2
	TOTAL	190	194	2
Wayne Co SO				
Aggravated Assault		14	14	0
Simple Assault		4	4	0
Burglary/Breaking & Ente	ering	6	6	0
False Pretenses/Swindle	/Confidence Game	1	1	0
Shoplifting		2	2	0
Drug/Narcotic Violations		11	11	0
Drug Equipment Violations		5	5	0
Bad Checks		3	3	0
Driving Under The Influer	nce	14	14	0
Trespass of Real Propert	ty	1	1	0
All Other Offenses		119	119	0
Others		2	2	0
Wayne Co SO	TOTAL	182	182	0

	2013		
	# of ARRESTS	Adult Arrests	Juvenile Arrests
Wayne SP			
Murder and Nonnegligent Manslaughter	3	3	0
Forcible Rape	1	0	1
Forcible Sodomy	1	1	0
Forcible Fondling	2	2	0
Aggravated Assault	10	10	0
Simple Assault	36	33	2
Intimidation	4	4	0
Arson	1	1	0
Burglary/Breaking & Entering	11	9	2
Counterfeiting/Forgery	3	3	0
Destruction/Damage/Vandalism of Property	9	8	1
False Pretenses/Swindle/Confidence Game	5	5	0
Credit Card/Automatic Teller Fraud	2	2	0
Shoplifting	2	2	0
Theft From Building	1	1	0
Theft of Motor Vehicle Parts/Accessories	2	2	0
Stolen Property Offenses	2	2	0
Drug/Narcotic Violations	28	28	0
Weapon Law Violations	2	2	0
Disorderly Conduct	2	2	0
Driving Under The Influence	4	4	0
Drunkenness	2	2	0
Family Offenses (Nonviolent)	3	3	0
Liquor Law Violations	2	2	0
Runaway	1	0	1
Trespass of Real Property	1	1	0
All Other Offenses	27	26	1
Others	34	29	4
ayne SP TOTAL	201	187	12
ayne County TOTAL	707	686	19

			2013		
			# of ARRESTS	Adult Arrests	Juvenile Arrests
Uppergla	de SP				
Forcible Fo	ondling		3	3	0
Incest			1	1	0
Aggravate	d Assault		27	27	0
Simple As	sault		6	6	0
Intimidatio	n		10	8	2
Burglary/B	reaking & Enteri	ng	7	7	0
Counterfei	ting/Forgery		1	1	0
Destruction	n/Damage/Vand	alism of Property	7	7	0
False Pret	enses/Swindle/C	Confidence Game	3	3	0
Credit Car	d/Automatic Tell	er Fraud	1	1	0
Shoplifting			3	3	0
Motor Veh	icle Theft		2	2	0
Drug/Narc	otic Violations		107	106	1
Weapon L	aw Violations		4	4	0
Driving Un	der The Influenc	e	32	32	0
Drunkenne	ess		1	1	0
Liquor Lav	Violations		8	7	1
Trespass of	of Real Property		1	1	0
All Other C	Offenses		40	40	0
Others		3	3	0	
Upperglade SP TOTAL		267	263	4	
Webster	County	TOTAL	267	263	4
Wetzel	Count	у			
DNR - 1 -	Wetzel				
All Other C	Offenses		50	43	6
DNR - 1 - We	etzel	TOTAL	50	43	6

		# of ARRESTS	Adult Arrests	Juvenile Arrests
Hundred SP				
Statutory Rape		1	1	0
Aggravated Assault		3	3	0
Simple Assault		8	7	1
Intimidation		2	2	0
Burglary/Breaking & Ente	ring	5	5	0
Destruction/Damage/Van	dalism of Property	5	5	0
False Pretenses/Swindle/	Confidence Game	4	4	0
Motor Vehicle Theft		3	3	0
Drug/Narcotic Violations		8	8	0
Driving Under The Influer	nce	4	4	0
Drunkenness		1	1	0
Liquor Law Violations		11	11	0
Runaway		1	0	1
Trespass of Real Propert	y	1	1	0
All Other Offenses	-	4	2	2
Others		1	1	0
lundred SP	TOTAL	62	58	4
New Martinsville PD)			
Simple Assault		2	2	0
Shoplifting		1	1	0
Driving Under The Influer	nce	1	1	0
All Other Offenses		1	1	0
New Martinsville PD	TOTAL	5	5	0
Paden City SP				
Sexual Assault With An C	Dbject	1	1	0
Aggravated Assault		2	2	0
Simple Assault		3	3	0
Intimidation		5	5	0
Kidnaping/Abduction		1	1	0
Burglary/Breaking & Entering		1	1	0
Destruction/Damage/Vandalism of Property		1	1	0
Drug/Narcotic Violations		5	5	0
Driving Under The Influence		3	3	0
Liquor Law Violations		6	6	0
All Other Offenses		6	6	0
Paden City SP	TOTAL	34	34	0
•		-		-

			# of ARRESTS	Adult Arrests	Juvenile Arrests
Wetzel Co	o SO		I		
Forcible Fo			1	1	0
Incest	-		1	1	0
Statutory F	Rape		1	1	0
Aggravate	d Assault		2	2	0
Simple As	sault		11	11	0
Intimidatio	n		1	1	0
Burglary/B	Breaking & Enterii	ng	1	1	0
Counterfeiting/Forgery		2	2	0	
Destructio	n/Damage/Vanda	alism of Property	pperty 2 2	2 2	0
	otic Violations				
-	der The Influenc	е	4	4	0
Liquor Lav	w Violations		1	1	0
All Other C			7	7	0
Others			1	1	0
Netzel Co S	0	TOTAL	37	37	0
Netzel	County	TOTAL	188	177	10
Wirt	Count	y			
DNR - 6 -	Wirt				
Drug/Narc	otic Violations		1	1	0
All Other C	Offenses		69	67	2
DNR - 6 - Wi	**	TOTAL	70	68	2

201	3
-----	---

			_		
			# of ARRESTS	Adult Arrests	Juvenile Arrests
Elizabe	th SP				
Forcible	Fondling		2	2	0
	ated Assault		5	5	0
Simple	Assault		18	17	1
Intimida	ation		7	7	0
Kidnapi	ng/Abduction		1	1	0
Destruc	tion/Damage/Vand	alism of Property	3	3	0
False P	retenses/Swindle/C	onfidence Game	1	1	0
Shoplift	ing		2	2	0
Theft of	Motor Vehicle Part	s/Accessories	1	1	0
Stolen I	Property Offenses		2	2	0
Drug/Na	arcotic Violations		29	29	0
Drug Ed	quipment Violations		4	4	0
Weapor	n Law Violations		1	1	0
Driving	Under The Influence	e	16	16	0
Drunke			3	3	0
Liquor L	aw Violations		1	1	0
Trespas	ss of Real Property		3	3	0
	er Offenses		16	16	0
Others			5	5	0
Elizabeth	SP	TOTAL	120	119	1
Wirt Co	SO				
Driving	Under The Influence	e	1	1	0
All Other Offenses		9	9	0	
Wirt Co SO TOTAL		10	10	0	
Wirt County TOTAL		200	197	3	
Nood	Count	у			
DNR - 6	6 - Wood				
Drug/Na	arcotic Violations		8	8	0
Driving	Under The Influence	e	4	4	0
Liquor L	aw Violations		2	2	0
	~ "		0.17		-

247

261

TOTAL

All Other Offenses

DNR - 6 - Wood

235

249

9

	# of ARRESTS	Adult Arrests	Juvenile Arrests
arkersburg PD			
Forcible Fondling	1	1	0
Aggravated Assault	33	32	1
Simple Assault	168	161	7
Intimidation	36	34	2
Kidnaping/Abduction	1	1	0
Robbery	1	1	0
Arson	3	1	2
Burglary/Breaking & Entering	32	31	1
Counterfeiting/Forgery	11	11	0
Destruction/Damage/Vandalism of Property	45	37	8
False Pretenses/Swindle/Confidence Game	15	15	0
Credit Card/Automatic Teller Fraud	5	5	0
Purse-snatching	1	1	0
Shoplifting	43	31	12
Theft From Building	11	11	0
Theft From Motor Vehicle	4	4	0
Motor Vehicle Theft	5	5	0
Stolen Property Offenses	1	1	0
Drug/Narcotic Violations	126	115	11
Drug Equipment Violations	5	5	0
Pornography/Obscene Material	1	1	0
Weapon Law Violations	11	10	1
Curfew/Loitering/Vagrancy Violations	7	6	1
Disorderly Conduct	32	28	4
Driving Under The Influence	192	192	0
Drunkenness	29	29	0
Family Offenses (Nonviolent)	2	2	0
Liquor Law Violations	6	3	3
Trespass of Real Property	27	27	0
All Other Offenses	127	125	2
Others	61	56	5
rkersburg PD TOTAL	1,042	982	60

	2013		
	# of ARRESTS	Adult Arrests	Juvenile Arrests
Parkersburg SP			
Aggravated Assault	1	1	0
Simple Assault	4	4	0
Intimidation	7	7	0
Kidnaping/Abduction	1	1	0
Burglary/Breaking & Entering	2	2	0
Counterfeiting/Forgery	3	3	0
Destruction/Damage/Vandalism of Property	2	2	0
False Pretenses/Swindle/Confidence Game	1	1	0
Shoplifting	6	6	0
Stolen Property Offenses	4	4	0
Drug/Narcotic Violations	69	69	0
Drug Equipment Violations	5	5	0
Weapon Law Violations	1	1	0
Disorderly Conduct	1	1	0
Driving Under The Influence	24	24	0
Drunkenness	2	2	0
Family Offenses (Nonviolent)	1	1	0
Liquor Law Violations	49	48	1
All Other Offenses	27	27	0
Others	1	1	0
arkersburg SP TOTAL	211	210	1
tf Parkersburg Vio Crime			
Drug/Narcotic Violations	9	9	0
All Other Offenses	1	1	0
Parkersburg Vio Crime Narc TOTAL	10	10	0

Williamstown PDAggravated Assault110Intimidation110Burglary/Breaking & Entering110Disorderly Conduct440Driving Under The Influence220Drunkenness110All Other Offenses220			# of ARRESTS	Adult Arrests	Juvenile Arrests
Simple Assault 21 21 0 Intimidation 4 4 0 Burglary/Breaking & Entering 2 2 0 Destruction/Damage/Vandalism of Property 2 2 0 Credit Card/Automatic Teller Fraud 2 2 0 Shoplifting 14 14 0 Theft From Motor Vehicle 1 1 0 Drug/Narcotic Violations 4 4 0 Weapon Law Violations 1 1 0 Disorderly Conduct 3 3 0 Driving Under The Influence 7 7 0 Drunkenness 6 6 0 Trespass of Real Property 1 1 0 All Other Offenses 12 102 0 Vienna PD TOTAL 102 102 0 Vienna PD TOTAL 102 102 0 Magravated Assault 1 1 0 0 In	Vienna PD				
Simple Assault 21 21 0 Intimidation 4 4 0 Burglary/Breaking & Entering 2 2 0 Destruction/Damage/Vandalism of Property 2 2 0 Credit Card/Automatic Teller Fraud 2 2 0 Shoplifting 14 14 0 Theft From Motor Vehicle 1 1 0 Drug/Narcotic Violations 4 4 0 Weapon Law Violations 1 1 0 Disorderly Conduct 3 3 0 Driving Under The Influence 7 7 0 Drunkenness 6 6 0 Trespass of Real Property 1 1 0 All Other Offenses 12 102 0 Vienna PD TOTAL 102 102 0 Williamstown PD 1 1 0 0 Aggravated Assault 1 1 0 0 Diso	Aggravated Assault		2	2	0
Burglary/Breaking & Entering 2 2 0 Destruction/Damage/Vandalism of Property 2 2 0 Credit Card/Automatic Teller Fraud 2 2 0 Shoplifting 14 14 0 Theft From Motor Vehicle 1 1 0 Drug/Narcotic Violations 4 4 0 Weapon Law Violations 1 1 0 Disorderly Conduct 3 3 0 Driving Under The Influence 7 7 0 Drunkenness 6 6 0 0 All Other Offenses 12 12 0 0 Others 20 20 0 0 Vienna PD TOTAL 102 102 0 Williamstown PD 1 1 0 0 Aggravated Assault 1 1 0 0 Junimidation 1 1 0 0 0 Disorderly Conduct 4	Simple Assault		21	21	0
Destruction/Damage/Vandalism of Property220Credit Card/Automatic Teller Fraud220Shoplifting14140Theft From Motor Vehicle110Drug/Narcotic Violations440Weapon Law Violations110Disorderly Conduct330Driving Under The Influence770Drunkenness660Trespass of Real Property110All Other Offenses12120Vienna PDTOTAL1021020Williamstown PD110Aggravated Assault110Intimidation110Burglary/Breaking & Entering110Disorderly Conduct440All Other The Influence220All Intimidation110Augravated Assault110Intimidation110All Other The Influence220Driving Under The Influence220All Other Offenses110All Other Offenses220	Intimidation		4	4	0
Credit Card/Automatic Teller Fraud 2 2 0 Shoplifting 14 14 0 Theft From Motor Vehicle 1 1 0 Drug/Narcotic Violations 4 4 0 Weapon Law Violations 1 1 0 Disorderly Conduct 3 3 0 Driving Under The Influence 7 7 0 Drunkenness 6 6 0 Trespass of Real Property 1 1 0 All Other Offenses 12 12 0 Others 20 20 0 Vienna PD TOTAL 102 102 0 Williamstown PD 1 1 0 1 Aggravated Assault 1 1 0 1 0 Intimidation 1 1 0 1 0 1 0 Disorderly Conduct 4 4 0 0 0 0 0 0 <td>Burglary/Breaking & E</td> <td>ntering</td> <td>2</td> <td>2</td> <td>0</td>	Burglary/Breaking & E	ntering	2	2	0
Shoplifting14140Theft From Motor Vehicle110Drug/Narcotic Violations440Weapon Law Violations110Disorderly Conduct330Driving Under The Influence770Drunkenness660Trespass of Real Property110All Other Offenses12120Others20200Williamstown PDAggravated Assault11Intimidation110Burglary/Breaking & Entering110Disorderly Conduct440Driving Under The Influence220All Other Offenses110All Other Offenses110All Other Offenses220	Destruction/Damage/V	andalism of Property	2	2	0
Theft From Motor Vehicle110Drug/Narcotic Violations440Weapon Law Violations110Disorderly Conduct330Driving Under The Influence770Drunkenness660Trespass of Real Property110All Other Offenses12120Others20200Villiamstown PDTOTAL1021020Aggravated Assault110Intimidation110Burglary/Breaking & Entering110Disorderly Conduct440Driving Under The Influence220All Other Offenses110All Intimidation110Burglary/Breaking & Entering110Driving Under The Influence220Driving Under The Influence220Driving Under The Influence220All Other Offenses220	Credit Card/Automatic	Teller Fraud	2	2	0
Drug/Narcotic Violations440Weapon Law Violations110Disorderly Conduct330Driving Under The Influence770Drunkenness660Trespass of Real Property110All Other Offenses12120Others20200Vienna PDTOTAL102102Milliamstown PD110Aggravated Assault110Intimidation110Burglary/Breaking & Entering110Driving Under The Influence220Driving Under The Influence220Drunkenness110All Other Offenses220	Shoplifting		14	14	0
Weapon Law Violations110Disorderly Conduct330Driving Under The Influence770Drunkenness660Trespass of Real Property110All Other Offenses12120Others20200Williamstown PDAggravated Assault110Intimidation110Burglary/Breaking & Entering110Driving Under The Influence220All Other Offenses110All IOther Offenses110All IOther Offenses110All Other Offenses220	Theft From Motor Veh	icle	1	1	0
Disorderly Conduct330Driving Under The Influence770Drunkenness660Trespass of Real Property110All Other Offenses12120Others20200Williamstown PDAggravated Assault110Intimidation110Burglary/Breaking & Entering110Disorderly Conduct440Driving Under The Influence220All Other Offenses110All Other Offenses220	Drug/Narcotic Violation	ns	4	4	0
Driving Under The Influence770Drunkenness660Trespass of Real Property110All Other Offenses12120Others20200Vienna PDTOTAL1021020Williamstown PDAggravated Assault110Intimidation1100Burglary/Breaking & Entering110Disorderly Conduct440Drunkenness110All Other Offenses220	Weapon Law Violation	S	1	1	0
Drunkenness660Trespass of Real Property110All Other Offenses12120Others20200Vienna PDTOTAL1021020Williamstown PD110Aggravated Assault110Intimidation110Burglary/Breaking & Entering110Disorderly Conduct440Driving Under The Influence220All Other Offenses220	Disorderly Conduct		3	3	0
Trespass of Real Property110All Other Offenses12120Others20200Vienna PDTOTAL1021020Williamstown PD110Aggravated Assault110Intimidation110Burglary/Breaking & Entering110Disorderly Conduct440Driving Under The Influence220Drunkenness110All Other Offenses220	Driving Under The Infl	uence	7	7	0
All Other Offenses12120Others20200/ienna PDTOTAL1021020Williamstown PDAggravated Assault110Intimidation110Burglary/Breaking & Entering110Disorderly Conduct440Driving Under The Influence220Drunkenness110All Other Offenses220	Drunkenness		6	6	0
Vincenties20200Others20200Vienna PDTOTAL1021020Williamstown PD110Aggravated Assault110Intimidation110Burglary/Breaking & Entering110Disorderly Conduct440Driving Under The Influence220Drunkenness110All Other Offenses220	Trespass of Real Prop	perty	1	1	0
Viena PDTOTAL1021020Williamstown PDAggravated Assault110Intimidation110Burglary/Breaking & Entering110Disorderly Conduct440Driving Under The Influence220Drunkenness110All Other Offenses220	All Other Offenses		12	12	0
Williamstown PDAggravated Assault110Intimidation110Burglary/Breaking & Entering110Disorderly Conduct440Driving Under The Influence220Drunkenness110All Other Offenses220	Others		20	20	0
Aggravated Assault110Intimidation110Burglary/Breaking & Entering110Disorderly Conduct440Driving Under The Influence220Drunkenness110All Other Offenses220	/ienna PD	TOTAL	102	102	0
Intimidation110Burglary/Breaking & Entering110Disorderly Conduct440Driving Under The Influence220Drunkenness110All Other Offenses220	Williamstown PD				
Burglary/Breaking & Entering110Disorderly Conduct440Driving Under The Influence220Drunkenness110All Other Offenses220	Aggravated Assault		1	1	0
Disorderly Conduct440Driving Under The Influence220Drunkenness110All Other Offenses220	Intimidation		1	1	0
Driving Under The Influence220Drunkenness110All Other Offenses220	Burglary/Breaking & Entering		1	1	0
Drunkenness110All Other Offenses220			4	4	0
All Other Offenses220	Driving Under The Influence		2	2	0
	Drunkenness		1	1	0
Villiamstown PD TOTAL 12 12 0	All Other Offenses		2	2	0
	Williamstown PD	TOTAL	12	12	0

2013

		# of ARRESTS	Adult Arrests	Juvenile Arrests
Wood Co SO				
Sexual Assault With A	n Object	1	1	0
Aggravated Assault		44	43	1
Simple Assault		29	29	0
Intimidation		11	11	0
Arson		1	1	0
Burglary/Breaking & E	Intering	11	11	0
Counterfeiting/Forger	/	2	2	0
Destruction/Damage/	/andalism of Property	4	4	0
False Pretenses/Swin	dle/Confidence Game	3	3	0
Shoplifting		6	5	1
Theft From Building		1	1	0
Motor Vehicle Theft		1	1	0
Stolen Property Offen	ses	1	1	0
Drug/Narcotic Violatio	ns	19	19	0
Drug Equipment Viola	Drug Equipment Violations		1	0
Pornography/Obscene Material		1	1	0
Weapon Law Violatior	IS	2	2	0
Disorderly Conduct		7	7	0
Driving Under The Inf	uence	56	56	0
Drunkenness		13	13	0
Liquor Law Violations		10	8	2
All Other Offenses		107	106	1
Others		12	12	0
Wood Co SO	TOTAL	343	338	5
Wood County TOTAL		1,981	1,903	75
Wyoming Co	unty			
DNR - 4 - Wyomir	ng			
Drug/Narcotic Violatio	ns	1	1	0
Liquor Law Violations		1	1	0
All Other Offenses		75	71	4

77

73

4

DNR - 4 - Wyoming

TOTAL

		# of ARRESTS	Adult Arrests	Juvenile Arrests
Jesse SP				
Forcible Fondling		1	1	0
Aggravated Assault		7	7	0
Simple Assault		5	5	0
Intimidation		3	3	0
Kidnaping/Abduction		1	1	0
Burglary/Breaking & Ente	ring	4	4	0
Counterfeiting/Forgery		4	4	0
Destruction/Damage/Van	dalism of Property	3	3	0
Shoplifting		1	1	0
Theft From Motor Vehicle		1	1	0
Drug/Narcotic Violations		19	19	0
Weapon Law Violations		1	1	0
Driving Under The Influen	ce	5	5	0
All Other Offenses		21	21	0
Others		4	4	0
esse SP	TOTAL	80	80	0
Oceana PD				
Aggravated Assault		1	1	0
Oceana PD	TOTAL	1	1	0
Wyoming Co SO				
Murder and Nonnegligent	Manslaughter	1	1	0
Aggravated Assault		47	47	0
Simple Assault		3	3	0
Intimidation		1	1	0
Kidnaping/Abduction		1	1	0
Robbery		1	1	0
Burglary/Breaking & Ente	ring	3	3	0
Destruction/Damage/Vandalism of Property		1	1	0
False Pretenses/Swindle/Confidence Game		1	1	0
Drug/Narcotic Violations		2	2	0
Driving Under The Influence		3	3	0
All Other Offenses		4	4	0
Oth a wa		2	2	0
Others				
Others Vyoming Co SO	TOTAL	70	70	0

20	1	2
ZU		J

		# of ARRESTS	Adult Arrests	Juvenile Arrests
WEST VIRGINIA	TOTAL	62,832	60,913	1,874

NOTE

Some arrests did not report an age, so they could not be counted in either the juvenile or adult category. This explains why sometimes the two columns do NOT add to the total in the # ofArrests column.

This report only counts the one arrest listed in the incident for the person arrested. It does not include additional offenses in the incident that were cleared by the arrest.



"Crack" Cocaine			
		Drug Type Measure	Quantity
Amphetamines/Methamphetamines	_		
		Drug Type Measure	Quantity
Cocaine	_	David Trans Massaure	Ourse titue
		Drug Type Measure	Quantity
Heroin	_	Drug Type Measure	Quantity
		Drug Type measure	Quantity
Mariuana			
Marijuana	_	Drug Type Measure	Quantity
			,
Other Depressants (Glutethimide, Quaalude	s etc)		
	<u>, cici</u>	Drug Type Measure	Quantity
Other Drugs (Antidepressants, Tranquilizers	s. etc.)		
<u></u> ,	<u>,</u>	Drug Type Measure	Quantity
Other Hallucinogens (BMDA, DMT, Mescalin	e, Peyote,	etc.)	
		Drug Type Measure	Quantity
Other Narcotics (Codeine, Demerol, Dilaudio	d, Methado		
		Drug Type Measure	Quantity
Other Stimulants (Adipex, Fastine, Benzadri	ne, etc.)		
		Drug Type Measure	Quantity
Unknown Type Drug	_		Quantity
		Drug Type Measure	Quantity
"Crack" Cocaine		Drug Type Measure	Quantity
	Dose Units/Ite		264.16
	Gallon Gram		1.00 1,380.65
	Kilogram Not Reported		10.00 7.00
	Ounce		10.31

	Drug Type Measure	Quantity
Amphetamines/Methamphetamines		
	Drug Type Measure	Quantity
	Dose Units/Items Fluid Ounce Gallon Gram Milliliter Not Reported Ounce	237.9 10.5 2.0 551.2 17.0 10.6
Barbituates		
	Drug Type Measure	Quantity
	Dose Units/Items Gram Milliliter Not Reported Ounce	773.03 15.00 1.00 2.00
Cocaine		
	Drug Type Measure Dose Units/Items Fluid Ounce Gallon Gram Kilogram Not Reported Ounce Pound	Quantity 268.00 2.00 1.00 1,320.30 2.00 21.00 14.13
Hashish	D	0
Heroin	Drug Type Measure Gram Not Reported	Quantity 3.0/ 2.0/
	Drug Type Measure	Quantity
LSD	Dose Units/Items Fluid Ounce Gram Kilogram Milliliter Not Reported Ounce Pound	7,401.7 4.0 2,472.0 200.6 32.6 12.0 9.0 2.0
	Drug Type Measure	Quantity
	Dose Units/Items Not Reported Ounce	32.0 1.00 17.00

2013

_ _

Marijuana		
	Drug Type Measure	Quantity
	Dose Units/Items Fluid Ounce	1,370.10
	Gallon	15.00 29.20
	Gram	43,413.01
	Kilogram	0.03
	Milliliter Not Reported	7.00 106.00
	Number of Plants	15,203.75
	Ounce	326.35
	Pound	108.87
Morphine		
	Drug Type Measure	Quantity
	Dose Units/Items Fluid Ounce	2,150.64 7.00
	Gram	38.15
	Not Reported	1.00
	Ounce	1.25
Opium		
	Drug Type Measure	Quantity
	Dose Units/Items Gram	177.02 35.08
	Milliliter	91.01
Other Depressants (Glutethimide, Quaa		Quantitu
	Drug Type Measure Dose Units/Items	Quantity 3,493.47
	Fluid Ounce	3,493.47
	Gram	61.00
	Milliliter	1.00
Other Drugs (Antidepressants, Tranquil	izers, etc.)	
	Drug Type Measure	Quantity
	Dose Units/Items	7,004.95
	Fluid Ounce Gram	12.00 390.88
	Kilogram	7.00
	Milliliter	1.01
	Not Reported Ounce	19.00 8.00
	Guilde	0.00
Other Hallucinogens (BMDA, DMT, Meso		
	Drug Type Measure Dose Units/Items	Quantity
	Dose Units/Items Gram	81.53 51.58
	Liter	1.00
	Milliliter	0.0
	Ounce	10.00
	Curros	

2013

Other Narcotics (Codeine, Demerol, Dilaudid, Methadone, etc.)

Drug Type Measure	Quantity
Dose Units/Items	33,088.04
Fluid Ounce	18.00
Gallon	1.00
Gram	839.28
Kilogram	1.00
Milliliter	2.50
Not Reported	28.00
Ounce	94.00
Pound	8.00

Other Stimulants (Adipex, Fastine, Benzadrine, etc.)

	Drug Type Measure	Quantity
	Dose Units/Items	821.56
	Gram	17.00
	Milliliter	20.00
	Not Reported	2.00
PCP		
	Drug Type Measure	Quantity
	Gram	0.50
Unknown Type Drug		

 Drug Type Measure	Quantity
Diug Type Measure	Quantity
Dose Units/Items	2,297.56
Fluid Ounce	1.00
Gram	184.52
Milliliter	
Not Reported	12.00
Ounce	1.00

DOMESTIC VIOLENCE

2013

Domestic violence is a phenomenon that erodes the infrastructure of our families; our social makeup and our culture as well threaten the integrity of our future. Because the West Virginia legislature has recognized the importance of addressing this issue, the WV code (§ 48-27-101) expresses that:

- "Every person has a right to be safe and secure in his or her home and family and to be free from domestic violence.
- Children are often physically assaulted or witness violence against one of their parents or other family or household members, violence which too often untimely results in death. These children may suffer deep and lasting emotional harm from victimization and exposure from domestic violence.
- Domestic violence is a major health and law enforcement problem with enormous costs to the state in both dollars and human lives. It affects people of all racial and ethnic backgrounds and all socioeconomic classes; and
- Domestic violence can be deterred, prevented or reduced by legal intervention that treats this problem with the seriousness that it deserves."

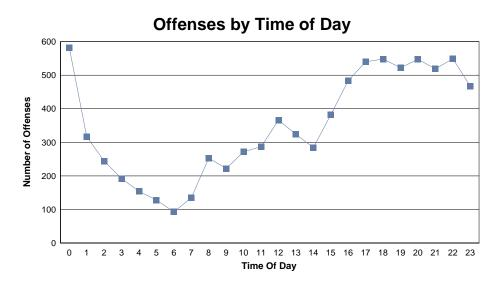
"Domestic violence "or "abuse" in West Virginia is defined by §48-27-202 as the occurrence of one or more of the following acts between family or household members:

- "Attempting to cause or intentionally knowingly or recklessly causing physical harm to another with or without dangerous or deadly weapons;
- Placing another in reasonable apprehension of physical harm;
- Creating fear of physical harm by harassment, psychological abuse or threatening acts;
- Committing either sexual assault or sexual abuse...;
- Holding, confining detaining or abducting another person against that person's will."

The following reports summarize the information on Domestic Violence in West Virginia <u>as reported to law enforcement</u> during 2013.

Domestic Violence

2013 Offenses and Time of Day



	0.00	1.00	2.00	3.00	4.00	5.00	6.00	7.00	8.00	9.00	10.00	11.00	12.00	13.00	14.00	15.00	16.00	17.00	18.00	19.00	20.00	21.00	22.00	23.00	Total
Aggravated Assault	116	57	58	27	20	26	12	18	28	33	42	45	49	46	56	68	98	79	94	70	103	96	104	92	1,437
Forcible Fondling	37	2	1	2	0	0	1	2	14	7	13	19	8	7	0	2	8	3	7	3	5	1	6	4	152
Forcible Rape	25	2	0	2	0	0	0	3	7	2	2	0	6	0	3	3	6	1	3	2	2	2	3	3	77
Forcible Sodomy	18	0	0	0	1	0	0	1	0	2	0	0	0	4	2	2	4	1	0	3	1	0	2	0	41
Incest	5	0	0	0	0	0	0	3	3	0	1	0	0	0	0	0	1	1	0	1	1	1	0	1	18
Intimidation	72	22	17	19	15	11	6	18	31	38	23	34	50	34	37	36	56	62	55	49	47	43	43	37	855
Kidnaping/Abduction	1	4	2	1	1	0	0	2	3	2	3	1	6	0	2	8	2	3	3	2	0	2	1	1	50
Murder and Nonnegligent Mansl	2	0	0	0	0	0	0	2	0	1	0	5	0	0	0	1	0	0	0	2	1	3	2	2	21
Sexual Assault With An Object	12	0	1	1	0	0	0	1	4	0	3	6	3	9	2	1	2	0	0	0	1	0	1	4	51
Simple Assault	293	230	165	140	117	91	73	85	163	136	185	176	244	224	182	261	306	390	386	389	384	371	387	323	5,701
Statutory Rape	1	0	0	0	0	0	1	0	0	1	0	1	0	0	0	0	1	0	0	1	2	0	0	0	8
Total	582	317	244	192	154	128	93	135	253	222	272	287	366	324	284	382	484	540	548	522	547	519	549	467	8,411

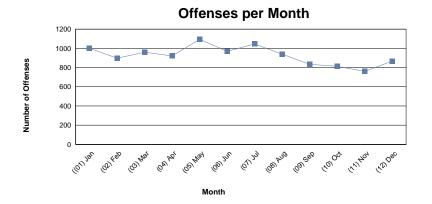
NOTE

An INCIDENT (or investigation) may involve more than one offense. This explains why domestic violence totals vary in different reports.

Times are listed in military time. Offenses that did not have a time reported were not included in this report.

Offenses and Incident Month

2013 Domestic Violence



	((01) Jan	(02) Feb	(03) Mar	(04) Apr	(05) May	(06) Jun	(07) Jul	(08) Aug	(09) Sep	(10) Oct	(11) Nov	(12) Dec	Total
Aggravated Assault	173	232	201	191	235	209	190	174	173	169	164	169	2,280
Forcible Fondling	26	9	17	19	17	20	25	13	8	14	13	38	219
Forcible Rape	14	8	6	5	15	17	6	8	10	7	8	4	108
Forcible Sodomy	2	7	1	4	4	1	3	8	11	2	3	7	53
Incest	6	3	3	6	5	3	4	2	4	1	3	1	41
Intimidation	89	76	109	94	82	82	115	86	82	86	72	66	1,039
Kidnaping/Abduction	4	6	3	8	6	6	6	2	4	5	13	9	72
Murder and Nonnegligent Manslaughter	1	8	3	0	5	4	2	2	2	3	0	0	30
Sexual Assault With An Object	7	6	3	3	10	10	4	5	4	5	3	5	65
Simple Assault	679	542	612	589	714	617	690	639	534	520	480	567	7,183
Statutory Rape	0	1	2	2	1	1	1	0	2	1	1	2	14
Total	1,001	898	960	921	1,094	970	1,046	939	834	813	760	868	11,104

NOTE

An INCIDENT (or investigation) may involve more than one offense. This explains the difference in domestic violence totals in different reports.

Offenses and Victim to Offender Relationships

2013 Domestic Violence

	Child of Intimate Partner	Estrange d Spouse	Homose xual Relations hip	Intimate Partner	Other Househo Id Member	Victim was Boyfrien d/Girlfrie nd	Victim was Child	Victim was Common -Law Spouse	Victim was Ex-Spou se	Victim was Grandchi Id	Victim was Grandpa rent	Victim was Inlaw	Victim was Other Family Member	Victim was Parent	Victim was Sibling (Brother or Sister)	Victim was Spouse	Victim was Stepchild	Victim was Steppare nt	Victim was Stepsibli ng (Stepbrot her or Stepsiste	Total
Aggravated Assault	16	10	23	205	82	370	440	76	41	24	12	29	204	97	118	317	34	32	3	2,133
Forcible Fondling	4	0	1	5	18	3	51	0	0	21	0	0	49	1	11	0	13	7	12	196
Forcible Rape	4	0	0	26	4	16	13	2	1	1	0	0	18	0	4	3	5	1	1	99
Forcible Sodomy	0	0	2	2	4	2	8	0	0	0	0	0	22	0	2	2	3	2	3	52
Incest	1	0	0	0	3	0	20	0	0	2	0	0	2	0	5	0	1	3	0	37
Intimidation	5	33	7	179	23	134	28	65	60	1	5	26	54	76	57	176	3	8	0	940
Kidnaping/ Abduction	1	0	0	16	2	9	12	4	3	3	0	2	5	7	0	4	0	0	0	68
Murder and Nonneglige nt Manslaugh	0	0	0	2	1	1	4	1	0	1	0	0	1	2	0	8	1	2	0	24

	Child of Intimate Partner	Estrange d Spouse	Homose xual Relations hip	Intimate Partner	Other Househo Id Member	Victim was Boyfrien d/Girlfrie nd	Victim was Child	Victim was Common -Law Spouse	Victim was Ex-Spou se	Victim was Grandchi Id	Victim was Grandpa rent	Victim was Inlaw	Victim was Other Family Member	Victim was Parent	Victim was Sibling (Brother or Sister)	Victim was Spouse	Victim was Stepchild	Victim was Steppare nt	Victim was Stepsibli ng (Stepbrot her or Stepsiste	Total
Sexual Assault With An Object	5	0	5	9	3	3	8	1	1	3	0	0	13	0	4	2	3	0	1	61
Simple Assault	30	79	82	1,554	247	1,002	349	511	150	20	40	104	423	579	396	1,262	71	71	17	6,987
Statutory Rape	0	0	0	3	0	5	1	0	0	0	0	0	4	0	1	0	0	0	0	14
Total	66	122	120	2,001	387	1,545	934	660	256	76	57	161	795	762	598	1,774	134	126	37	10,611

NOTE

This report lists offenses. An INCIDENT may contain more than one offense. This explains differences in domestic violence totals in various reports.

Victim/Offender Relationship and Weapon Used During Offense

2013 Domestic Violence

	Asphyxiati on (by Drowning, Strangula	Blunt Object (Club, Hammer,	Drugs/Na rcotics/SI eeping Pills	Fire/Incen diary Device	Firearm - Automatic (Type Not Stated)	Firearm (Type Not Stated)	Handgun	Handgun - Automatic	Knife/Cutt ing Instrumen t (Icepick,	Motor Vehicle (When Used as	None	Other	Other Firearm	Personal Weapons (Hands, Feet,	Poison	Rifle	Rifle - Automatic	Shotgun	Shotgun - Automatic	Unknown	Total
Child of Intimate Partner	0	0	0	0	0	0	0	0	3	0	9	9	0	37	0	0	0	0	0	8	66
Estranged Spouse	0	2	0	0	0	0	1	0	3	1	23	9	0	50	1	0	0	0	0	0	90
Homosexual Relationship	0	1	0	0	0	0	1	0	5	0	21	7	1	75	0	0	0	0	0	4	115
Intimate Partner	1	15	0	0	0	6	16	1	52	6	227	183	2	1,337	0	3	0	4	1	31	1,885
Other Household Member	0	0	0	0	0	8	0	0	14	0	83	37	0	234	0	1	0	0	0	8	385
Victim was Boyfriend/Girl friend	0	14	0	0	0	2	11	1	34	9	344	64	0	928	0	3	1	4	0	30	1,445
Victim was Child	0	8	12	0	0	11	13	0	14	11	162	186	0	422	4	2	0	8	0	75	928
Victim was Common-La w Spouse	0	10	0	0	0	6	0	0	15	1	100	61	0	408	0	0	0	0	0	7	608

	Asphyxiati on (by Drowning, Strangula	Blunt Object (Club, Hammer,	Drugs/Na rcotics/SI eeping Pills	Fire/Incen diary Device	Firearm - Automatic (Type Not Stated)	Firearm (Type Not Stated)	Handgun	Handgun - Automatic	Knife/Cutt ing Instrumen t (Icepick,	Motor Vehicle (When Used as	None	Other	Other Firearm	Personal Weapons (Hands, Feet,	Poison	Rifle	Rifle - Automatic	Shotgun	Shotgun - Automatic	Unknown	Total
Victim was Ex-Spouse	0	2	0	0	1	2	4	0	9	0	36	28	0	121	0	0	0	1	0	5	209
Victim was Grandchild	0	0	0	0	0	0	1	0	1	4	14	8	1	44	0	0	0	1	0	3	77
Victim was Grandparent	0	2	0	0	0	0	0	0	2	0	8	6	0	34	0	2	0	0	0	0	54
Victim was Inlaw	0	1	0	0	0	0	6	0	3	0	30	23	0	71	0	1	0	0	0	2	137
Victim was Other Family Member	0	9	0	2	0	8	7	1	31	1	141	89	0	467	0	3	0	4	0	17	780
Victim was Parent	0	9	2	0	0	5	10	0	40	0	103	62	0	470	0	7	0	8	0	12	728
Victim was Sibling (Brother or Sister)	0	14	0	0	0	2	7	0	33	1	78	70	0	348	1	1	0	5	0	6	566
Victim was Spouse	1	17	1	1	0	10	26	3	41	5	304	155	0	1,050	0	11	0	7	0	15	1,647
Victim was Stepchild	0	3	0	0	0	1	0	0	6	0	22	17	0	88	0	1	0	0	0	3	141
Victim was Stepparent	0	1	0	0	0	0	3	0	10	2	25	13	0	72	0	0	0	1	0	1	128
Victim was Stepsibling (Stepbrother or Stepsister)	0	1	0	0	0	0	0	0	1	0	6	1	0	28	0	0	0	0	0	1	38
Total	2	109	15	3	1	61	106	6	317	41	1736	1028	4	6284	6	35	1	43	1	228	10,027

Victim Offense/Age and Characteristics

2013 Domestic Violence

			Victim Se	x	_	,	Victim Race	•		v	ictim Ethnic	ity	Vict	im Resident Sta	itus
Offense	Age Group	Male	Female	Unk	White	Black	Asian	Indian	Unk	Hispanic	NonHisp.	Unk	Resident	NonResident	Unk
Aggravated Assault															
	'00' - Unknown	33	35	5	60	1	0	0	12	1	51	20	66	4	3
	10 and Under	234	173	3	347	48	0	1	14	2	354	54	358	44	4
	11 - 12	17	14	0	25	6	0	0	0	0	29	2	30	1	0
	13 - 14	16	24	0	31	9	0	0	0	0	33	6	38	1	0
	15	11	10	0	17	4	0	0	0	0	17	4	21	0	0
	16	6	16	0	17	4	1	0	0	0	19	3	19	1	0
	17	13	10	0	19	4	0	0	0	1	18	4	21	0	0
	18	7	16	0	18	4	0	0	1	0	18	4	21	2	0
	19	14	26	0	37	3	0	0	0	0	37	3	38	2	0
	20	13	41	0	46	7	0	0	1	1	49	3	44	8	0
	21	16	29	0	38	4	0	0	3	2	41	1	40	4	0
	22	13	43	0	47	9	0	0	0	0	53	3	51	4	0
	23	10	43	0	46	4	0	0	3	0	50	3	45	4	2
	24	8	33	0	38	2	0	0	1	0	39	2	38	1	0
	25 - 29	55	181	0	214	18	0	0	4	2	218	15	219	9	0
	30 - 34	72	170	0	220	17	1	0	4	4	218	19	219	15	3
	35 - 39	61	135	0	174	18	0	0	4	3	178	13	179	12	1
	40 - 44	52	116	1	162	6	0	1	0	1	148	16	158	5	1
	45 - 49	37	79	0	111	2	0	0	3	1	108	5	108	7	0
	50 - 54	36	71	1	101	6	0	0	1	0	93	12	101	5	1
	55 - 59	27	35	0	57	5	0	0	0	0	55	7	56	5	1
	60 - 64	24	15	0	37	2	0	0	0	0	37	2	38	0	0
	65 and Over	19	26	0	42	3	0	0	0	0	37	8	43	1	0
Forcible Fondling															
	'00' - Unknown	2	2	0	4	0	0	0	0	0	4	0	3	0	1
	10 and Under	45	87	0	120	9	0	0	3	1	125	5	114	18	0
	11 - 12	6	12	0	17	1	0	0	0	0	16	2	16	2	0
	13 - 14	2	23	0	23	2	0	0	0	0	22	3	24	1	0
	15	0	2	0	2	0	0	0	0	0	2	0	2	0	0
	16	2	9	0	10	1	0	0	0	0	9	2	10	0	1
	17	1	2	0	3	0	0	0	0	0	3	0	3	0	0
	18	0	1	0	1	0	0	0	0	0	1	0	1	0	0
	19	0	2	0	2	0	0	0	0	0	2	0	2	0	0
	20	0	2	0	1	1	0	0	0	1	1	0	1	1	0
	21	0	1	0	1	0	0	0	0	0	1	0	1	0	0
	23	1	0	0	1	0	0	0	0	0	0	1	1	0	0
	24	0	2	0	1	0	0	0	1	0	1	1	1	1	0

Victim Offense/Age and Characteristics 2013 Domestic Violence

			Victim Se	x	_	,	victim Race	•		Vic	ctim Ethnic	ity	Vict	im Resident Sta	itus
Offense	Age Group	Male	Female	Unk	White	Black	Asian	Indian	Unk	Hispanic I	NonHisp.	Unk	Resident	NonResident	Unk
	25 - 29	0	2	0	2	0	0	0	0	0	2	0	2	0	0
	30 - 34	0	1	0	1	0	0	0	0	0	1	0	1	0	0
	35 - 39	0	3	0	3	0	0	0	0	0	3	0	3	0	0
	40 - 44	0	1	0	1	0	0	0	0	0	1	0	1	0	0
	45 - 49	0	1	0	1	0	0	0	0	0	1	0	1	0	0
	55 - 59	0	2	0	2	0	0	0	0	0	2	0	2	0	0
Forcible Rape															
	10 and Under	0	28	0	26	0	0	0	2	0	26	1	17	10	0
	11 - 12	0	4	0	4	0	0	0	0	0	4	0	2	2	0
	13 - 14	0	19	0	18	1	0	0	0	0	16	3	18	0	1
	15	1	9	0	10	0	0	0	0	0	9	1	5	5	0
	16	0	9	0	9	0	0	0	0	0	9	0	8	1	0
	17	0	2	0	2	0	0	0	0	0	2	0	2	0	0
	18	0	1	0	1	0	0	0	0	0	1	0	1	0	0
	19	0	1	0	1	0	0	0	0	0	1	0	1	0	0
	20	0	2	0	2	0	0	0	0	0	2	0	2	0	0
	21	0	1	0	1	0	0	0	0	0	1	0	1	0	0
	22	0	1	0	1	0	0	0	0	0	1	0	1	0	0
	23	0	2	0	2	0	0	0	0	0	2	0	2	0	0
	25 - 29	0	9	0	8	1	0	0	0	0	9	0	6	2	0
	30 - 34	0	3	0	3	0	0	0	0	0	2	1	1	2	0
	35 - 39	0	5	0	5	0	0	0	0	0	4	1	4	1	0
	40 - 44	0	5	0	4	1	0	0	0	0	5	0	3	2	0
	50 - 54	0	1	0	1	0	0	0	0	0	1	0	1	0	0
	55 - 59	0	2	0	2	0	0	0	0	0	2	0	2	0	0
Forcible Sodomy															
	'00' - Unknown	1	1	0	2	0	0	0	0	0	2	0	2	0	0
	10 and Under	23	11	0	31	3	0	0	0	0	31	3	31	3	0
	11 - 12	2	0	0	2	0	0	0	0	0	2	0	2	0	0
	13 - 14	0	1	0	1	0	0	0	0	0	1	0	1	0	0
	15	1	4	0	4	1	0	0	0	0	5	0	5	0	0
	20	1	0	0	1	0	0	0	0	0	1	0	1	0	0
	21	0	1	0	1	0	0	0	0	0	1	0	1	0	0
	22	0	1	0	1	0	0	0	0	0	1	0	1	0	0
	25 - 29	0	1	0	1	0	0	0	0	0	1	0	1	0	0
	30 - 34	2	0	0	2	0	0	0	0	0	2	0	1	1	0
	40 - 44	0	1	0	1	0	0	0	0	0	1	0	0	1	0
	45 - 49	0	1	0	1	0	0	0	0	0	1	0	1	0	0

Victim Offense/Age and Characteristics

2013 Domestic Violence

		_	Victim Sea	x	_	,	Victim Race)		v	ictim Ethnic	ity	Vict	im Resident Sta	itus
Offense	Age Group	Male	Female	Unk	White	Black	Asian	Indian	Unk	Hispanic	NonHisp.	Unk	Resident	NonResident	Unk
Incest															
	10 and Under	3	14	0	16	1	0	0	0	0	17	0	17	0	0
	11 - 12	0	4	0	4	0	0	0	0	0	4	0	4	0	0
	13 - 14	0	6	0	6	0	0	0	0	0	6	0	5	1	0
	15	0	3	0	3	0	0	0	0	0	3	0	2	1	0
	16	0	2	0	2	0	0	0	0	0	2	0	2	0	0
	17	0	2	0	2	0	0	0	0	0	2	0	2	0	0
	21	0	1	0	1	0	0	0	0	0	1	0	1	0	0
	25 - 29	1	1	0	2	0	0	0	0	0	2	0	2	0	0
	40 - 44	1	1	0	2	0	0	0	0	0	2	0	2	0	0
Intimidation	-			-		-	-	-	-	-		-		-	-
	'00' - Unknown	7	14	1	16	0	0	0	6	0	11	11	19	1	2
	10 and Under	. 8	8	0	16	0 0	0	0 0	0	0	12	4	15	1	0
	11 - 12	2	3	0 0	5	Ő	Õ	Ő	Õ	Ő	5	0	4	1	Õ
	13 - 14	1	2	0	3	0 0	Ő	0	Õ	0 0	3	0	3	0	0
	15	1	3	Õ	3	1	Ő	õ	õ	0 0	4	Ő	3	1	Ő
	16	1	4	Ő	5	0	Ő	õ	õ	0 0	5	Ő	5	0	Ő
	17	3	10	0 0	10	3	Ő	0 0	Õ	0	12	1	12	1	Ő
	18	3	12	Ő	14	1	Ő	õ	õ	0	13	2	15	0	Ő
	19	4	20	Ő	22	2	Ő	õ	õ	0 0	22	1	23	1	Ő
	20	2	12	Õ	14	0	Ő	õ	õ	0 0	14	0	11	3	Ő
	21	4	24	0	28	0 0	Ő	õ	õ	1	26	1	26	2	Ő
	22	0	16	Ő	13	2	Ő	õ	1	0	16	0	15	1	0
	23	1	30	0	27	4	0	0	0	0	30	1	28	3	0
	23	1	30	0	26	5	0	0	0	0	30	1	26	5	0
	25 - 29	14	113	0	111	16	0	0	0	0	124	3	118	8	Ő
	30 - 34	22	96	0	110	7	0	0	1	0	115	3	112	6	0
	35 - 39	25	79	0	99	4	0	0	1	0	100	4	100	4	0
	40 - 44	26	91	0	106	9	0	0	2	0	110	6	107	8	0
	45 - 49	29	52	1	77	4	0	0	1	0	76	6	76	5	1
		17	53	0	64	3	0	0	3	0	67	3	64	3	0
	55 - 59	10	24	0	27	6	0	0	1	0	30	4	33	1	0
	60 - 64	10	24	0	37	2	0	0	0	0	38	4	38	0	0
	65 and Over	11	18	0	27	2	0	0	0	0	28	1	28	1	0
Kidnaping/Abduction		11	10	U	21	2	U	0	U	U	20	I	20	I	0
Nunaping/Abuucii0n		0	0	~	0	~	~	0	~	0	0	~	0	0	~
	'00' - Unknown	2	0	0	2	0	0	0	0	0	2	0	2	0	0
	10 and Under	5	8	0	8	5	0	0	0	0	10	3	12	1	0
	11 - 12	1	0	0	1	0	0	0	0	0	1	0	1	0	0

Victim Offense/Age and Characteristics 2013 Domestic Violence

Victim Resident Status Victim Sex Victim Race Victim Ethnicity Age Group Offense Resident NonResident Unk Male Female Unk White Black Asian Indian Unk Hispanic NonHisp. Unk 25 - 29 30 - 34 35 - 39 40 - 44 45 - 49 50 - 54 55 - 59 60 - 64 65 and Over Murder and Nonnegligent Manslaughter '00' - Unknown 10 and Under 11 - 12 25 - 29 30 - 34 Δ 35 - 39 45 - 49 50 - 54 55 - 59 60 - 64 65 and Over Sexual Assault With An Object 10 and Under 11 - 12 13 - 14

Victim Offense/Age and Characteristics 2013 Domestic Violence

			Victim Se	x	_	,	Victim Race	e		Vie	tim Ethnic	ity	Vict	tim Resident Sta	itus
Offense	Age Group	Male	Female	Unk	White	Black	Asian	Indian	Unk	Hispanic	NonHisp.	Unk	Resident	NonResident	Unk
	25 - 29	0	7	0	7	0	0	0	0	0	6	1	7	0	0
	30 - 34	0	1	0	1	0	0	0	0	0	1	0	1	0	0
	35 - 39	0	4	0	4	0	0	0	0	0	4	0	4	0	0
	40 - 44	0	1	0	1	0	0	0	0	0	1	0	1	0	0
	45 - 49	0	1	0	1	0	0	0	0	0	1	0	1	0	0
	55 - 59	0	1	0	1	0	0	0	0	0	1	0	1	0	0
Simple Assault															
	'00' - Unknown	19	42	0	51	2	0	0	8	1	46	14	48	9	3
	10 and Under	95	64	1	136	22	0	0	2	2	140	18	137	15	1
	11 - 12	18	18	0	35	0	0	0	1	1	31	4	34	1	0
	13 - 14	30	45	1	69	6	0	0	1	1	67	8	69	3	1
	15	25	35	1	49	9	0	0	3	0	59	2	54	3	0
	16	22	32	0	47	7	0	0	0	0	54	0	48	2	0
	17	23	70	0	80	12	0	0	1	1	85	7	83	6	0
	18	32	114	0	128	17	0	0	1	1	132	13	124	10	1
	19	33	150	0	158	23	0	0	2	1	171	11	156	15	1
	20	38	183	0	184	32	0	0	5	1	205	15	187	19	2
	21	42	166	0	184	20	0	0	4	1	198	9	170	28	0
	22	46	171	0	189	25	0	0	3	3	202	12	181	18	2
	23	40	195	0	207	22	0	0	6	1	210	23	199	19	3
	24	42	212	1	235	18	0	0	2	0	248	7	222	20	1
	25 - 29	201	821	0	899	104	2	0	17	4	942	71	879	82	4
	30 - 34	228	755	0	867	103	3	0	10	7	901	75	863	62	4
	35 - 39	182	625	1	729	72	1	2	4	2	755	51	716	46	5
	40 - 44	179	528	0	653	46	1	1	6	7	638	61	645	35	2
	45 - 49	149	377	0	473	41	1	1	10	1	500	25	467	32	3
	50 - 54	135	270	0	367	29	0	0	9	1	371	32	366	17	2
	55 - 59	92	186	1	257	21	0	0	1	0	262	17	248	8	2
	60 - 64	49	82	0	119	9	0	0	3	0	123	8	115	3	3
	65 and Over	60	97	0	152	2	1	0	2	0	145	11	136	10	0
Statutory Rape														-	
	10 and Under	0	1	0	0	1	0	0	0	0	1	0	1	0	0
	11 - 12	0	3	0	3	0	0	0	0	0	3	0	3	0	0
	13 - 14	0	3	0	2	1	0	0	0	0	3	0	3	0	0
	15	0	5	0	5	0	0	0	0	0	5	0	5	0	0
	16	0	1	0	1	0	0	0	0	0	1	0	1	0	0
	17	0	1	0	1	0	0	0	0	0	1	0	1	0	0
	Total	2,926	7,751	18	9,567	932	12	6	178	57	9,809	798	9,481	721	65

Victim Offense/Age and Characteristics

2013 Domestic Violence

		Victim Sex	Vic	ctim Race	Victim Ethnicity	Victim Resident Status
Offense	Age Group	Male Female Unk	White Black	Asian Indian Unk	Hispanic NonHisp. Unk	Resident NonResident Unk

NOTE

This report lists offenses. An INCIDENT may contain more than one offense. This explains difference in domestic violence totals in various reports.

Domestic Violence

						Exter Abus			Ac	tion Taken	I		
	Total Investi- gations	Is the Complainant the Victim?	Repeat Complainants	How many previous calls?	Simple Assaults	Aggra- vated Assaults	Homicides	Other	Arrest	Refferal	Other	Average Response Time in minutes	Total Time Involved in hours
Barbour County													
Barbour Co SO	9	7	3	6	9	0	0	0	2	0	7	7	62
Philippi PD	9	6	4	7	0	10	0	0	3	0	7	162	38
Philippi SP	24	22	12	38	19	0	0	10	14	4	13	18	94
TOTAL for Barbour County	42	35	19	51	28	10	0	10	19	4	27	46	194
Berkeley County													
Berkeley Co SO	310	257	83	131	427	59	1	29	360	0	156	17	43,487
Martinsburg PD	135	134	57	172	144	13	1	25	125	0	58	4	198
Martinsburg SP	180	222	98	220	181	14	0	77	128	41	117	15	460
TOTAL for Berkeley County	625	613	238	523	752	86	2	131	613	41	331	14	44,145
Boone County													
Boone Co SO	14	12	1	2	10	2	0	2	0	12	2	18	32
Madison SP	58	58	32	92	44	6	0	21	46	9	18	16	110
Whitesville SP	11	13	1	3	9	3	0	2	13	1	0	30	40

						Exter Abus			A	ction Taken			
	Total Investi- gations	Is the Complainant the Victim?	Repeat Complainants	How many previous calls?	Simple Assaults	Aggra- vated Assaults	Homicides	Other	Arrest	Refferal	Other	Average Response Time in minutes	Total Time Involved in hours
TOTAL for Boone County	83	83	34	97	63	11	0	25	59	22	20	18	182
Braxton County													
Braxton Co SO	25	27	0	0	9	9	0	10	7	18	3	12	42
Sutton SP	25	34	5	11	17	6	0	17	28	13	5	22	77
TOTAL for Braxton County	50	61	5	11	26	15	0	27	35	31	8	17	119
Brooke County													
Brooke Co SO	52	54	13	5	48	2	0	4	36	6	14	15	81
Wellsburg PD	23	30	8	9	23	0	0	7	19	4	7	8	40
Village of Beech Bottom P	L 2	2	0	0	2	0	0	0	0	1	1	9	4
Wellsburg SP	10	9	2	4	1	7	0	2	6	1	3	13	21
TOTAL for Brooke County	87	95	23	18	74	9	0	13	61	12	25	13	146
Cabell County													
Cabell CO SO	78	73	0	0	83	5	0	10	57	0	41	16	156
Barboursville PD	28	31	4	6	29	1	0	1	11	27	7	4	36
Huntington PD	173	189	7	20	183	3	0	3	67	9	113	8	176
Milton PD	17	9	0	18	9	1	0	8	6	1	11	2	36
Marshall Univ Police	2	2	2	4	0	1	0	1	0	0	2	0	2
Huntington SP	59	52	14	57	42	11	1	14	31	31	10	8	66

						Exter Abus			Ac	tion Taken			
	Total Investi- gations	Is the Complainant the Victim?	Repeat Complainants	How many previous calls?	Simple Assaults	Aggra- vated Assaults	Homicides	Other	Arrest	Refferal	Other	Average Response Time in minutes	Total Time Involved in hours
TOTAL for Cabell County	357	356	27	105	346	22	1	37	172	68	184	9	472
Calhoun County] –												
Grantsville SP	33	34	11	24	25	7	0	9	28	5	8	25	102
TOTAL for Calhoun County	33	34	11	24	25	7	0	9	28	5	8	25	102
Clay County													
Clay SP	27	22	12	25	20	5	0	5	19	6	7	22	65
TOTAL for Clay County	27	22	12	25	20	5	0	5	19	6	7	22	65
Doddridge County													
Doddridge Co SO	24	17	12	15	12	6	0	6	3	7	14	1	105
West Union SP	12	12	0	1	11	0	0	1	9	4	1	16	23
TOTAL for Doddridge County	36	29	12	16	23	6	0	7	12	11	15	6	128
Fayette County													
Fayette Co SO	176	188	21	27	170	36	0	55	131	38	92	30	520
Fayetteville PD	2	2	0	0	2	0	0	0	0	1	1	5	96
Mount Hope PD	5	6	3	2	5	0	0	1	5	0	1	3	9
Oak Hill PD	39	46	10	1	33	9	1	3	24	5	17	154	64
Gauley Bridge PD	1	1	0	0	1	0	0	0	1	0	0	7	3
Gauley Bridge SP	7	6	7	56	6	1	0	0	3	2	2	28	14
Oak Hill SP	24	19	3	7	15	5	1	6	12	2	13	10	63

						Exter Abus			Ac	ction Taken			
	Total Investi- gations	Is the Complainant the Victim?	Repeat Complainants	How many previous calls?	Simple Assaults	Aggra- vated Assaults	Homicides	Other	Arrest	Refferal	Other	Average Response Time in minutes	Total Time Involved in hours
TOTAL for Fayette County	254	268	44	93	232	51	2	65	176	48	126	46	769
Gilmer County	i												
Glenville PD	8	4	2	6	5	1	0	2	5	0	3	253	155
Glenville SP	29	24	16	26	9	1	0	28	24	6	12	121	90
TOTAL for Gilmer County	37	28	18	32	14	2	0	30	29	6	15	150	245
Grant County													
Grant Co SO	22	9	0	37	18	1	0	3	21	0	1	26	707
Petersburg SP	29	25	9	21	28	4	0	12	17	9	18	24	107
TOTAL for Grant County	51	34	9	58	46	5	0	15	38	9	19	25	814
Greenbrier County	i												
Greenbrier Co SO	58	57	0	0	55	1	0	2	11	0	47	8	5,100
Lewisburg PD	20	19	0	0	13	9	0	7	16	7	16	5	77
Rainelle PD	3	3	0	0	2	0	0	1	3	0	0	3	27
Ronceverte PD	8	6	3	2	7	0	0	1	2	4	2	2	252
White Sulphur Springs PD	7	5	1	1	6	1	0	0	6	0	1	3	18
Lewisburg SP	26	22	9	38	13	6	0	9	15	7	6	13	58
Rainelle SP	18	15	7	10	16	0	0	4	10	6	4	24	39
TOTAL for Greenbrier County	140	127	20	51	112	17	0	24	63	24	76	10	5,571

						Exter Abus			Ac	tion Taken			
	Total Investi- gations	Is the Complainant the Victim?	Repeat Complainants	How many previous calls?	Simple Assaults	Aggra- vated Assaults	Homicides	Other	Arrest	Refferal	Other	Average Response Time in minutes	Total Time Involved in hours
Hampshire County													
Hampshire Co SO	49	60	29	60	10	46	0	7	54	2	7	648	120
Romney SP	51	70	24	46	58	1	1	24	51	4	29	27	189
TOTAL for Hampshire County	100	130	53	106	68	47	1	31	105	6	36	331	309
Hancock County	ī .												
Hancock Co SO	35	42	12	8	34	4	0	4	15	10	21	11	63
Chester PD	5	6	0	0	6	0	0	0	4	2	0	42	10
Weirton PD	71	78	23	24	73	2	1	2	41	23	26	7	68
New Cumberland SP	9	7	0	1	6	0	0	6	2	0	10	10	29
TOTAL for Hancock County	120	133	35	33	119	6	1	12	62	35	57	10	170
Hardy County	ī —												
Hardy Co SO	10	16	8	208	4	10	0	3	17	0	0	456	132
Moorefield PD	5	1	4	5	0	5	0	0	5	0	0	4	15
Moorefield SP	47	43	15	23	57	4	0	10	50	0	21	37	182
TOTAL for Hardy County	62	60	27	236	61	19	0	13	72	0	21	102	329
Harrison County	Ĵ.												
Harrison Co SO	107	75	45	388	91	49	1	25	93	29	46	21	744
Bridgeport PD	39	43	12	15	38	21	0	3	36	0	26	24	12

		Is the Complainant the Victim?	t Repeat Complainants	How many previous s calls?	Extent of Abuse				Action Taken				
	Total Investi- gations				Simple Assaults	Aggra- vated Assaults	Homicides	Other	Arrest	Refferal	Other	Average Response Time in minutes	Total Time Involved in hours
Lumberport PD	1	1	0	1	1	0	0	0	1	0	0	2	2
Bridgeport SP	26	21	19	50	20	5	0	9	20	5	9	20	141
TOTAL for Harrison County	327	259	133	580	288	189	1	60	257	34	249	15	2,233
Jackson County													
Jackson Co SO	58	44	16	34	13	46	0	4	47	2	14	902	17
Ravenswood PD	15	15	5	7	10	0	0	6	10	0	6	2	20
Ripley PD	20	20	3	6	12	2	0	6	14	2	4	5	76
Ripley SP	39	27	19	47	20	2	0	20	11	21	12	16	76
TOTAL for Jackson County	132	106	43	94	55	50	0	36	82	25	36	402	189
Jefferson County													
Jefferson Co SO	75	74	0	0	57	15	0	9	31	0	50	26	5,480
Charles Town PD	18	15	6	2	11	7	0	0	12	1	5	354	116
Harpers Ferry PD	6	4	1	3	3	1	0	2	3	0	3	160	122
Shepherd University	3	3	0	1	1	1	0	1	1	1	1	745	1
Kearneysville SP	82	84	43	155	56	17	0	35	79	10	23	12	171
TOTAL for Jefferson County	184	180	50	161	128	41	0	47	126	12	82	68	5,890
Kanawha County													
Kanawha Co SO	719	712	195	407	893	162	6	120	555	184	448	25	8,490

				Extent of Abuse					Ac	tion Taken			
	Total Investi- gations	Is the Complainant the Victim?	Repeat Complainants	How many previous calls?	Simple Assaults	Aggra- vated Assaults	Homicides	Other	Arrest	Refferal	Other	Average Response Time in minutes	Total Time Involved in hours
Charleston PD	702	851	319	764	829	236	0	210	519	358	398	17	46,845
Dunbar PD	62	61	18	52	75	3	1	14	34	24	35	4	2,302
Nitro PD	35	34	2	3	31	6	0	11	5	42	3	5	5
St Albans PD	57	75	35	80	44	36	0	17	51	32	14	5	69
South Charleston PD	135	135	25	30	143	52	0	49	103	39	102	7	17,340
Glasgow PD	7	5	1	8	6	1	0	1	1	0	7	2	16
Cedar Grove PD	18	15	0	23	12	9	0	2	4	4	15	3	46
WV State University	7	7	1	2	7	0	0	0	1	5	1	3	11
Quincy SP	43	41	17	56	23	9	0	23	35	7	15	20	201
So Charleston SP	87	66	29	93	58	27	0	27	55	15	42	21	143
Turnpike - Kanawha	2	2	1	1	1	0	0	1	1	0	1	8	4
ICAC Unit	54	5	0	15	4	24	0	43	4	63	6	0	120
TOTAL for Kanawha County	1,928	2,009	643	1,534	2,126	565	7	518	1,368	773	1,087	18	75,592
Lewis County	1												
Weston PD	19	0	1	2	16	1	0	3	18	0	2	2	90
Weston SP	48	40	22	41	28	17	0	12	37	4	16	10	133
TOTAL for Lewis County	67	40	23	43	44	18	0	15	55	4	18	8	223
Lincoln County]												

						Exten Abus			Ad	tion Taken			
	Total Investi- gations	Is the Complainant the Victim?	Repeat Complainants	How many previous calls?	Simple Assaults	Aggra- vated Assaults	Homicides	Other	Arrest	Refferal	Other	Average Response Time in minutes	Total Time Involved in hours
Hamlin PD	2	0	2	5	0	2	0	0	1	0	1	0	0
Hamlin SP	77	83	53	160	65	12	0	17	40	8	46	25	154
TOTAL for Lincoln County	79	83	55	165	65	14	0	17	41	8	47	24	154
Logan County													
Logan Co SO	52	64	14	27	0	57	0	7	38	5	21	63	61
Chapmanville PD	3	2	1	3	3	0	0	0	2	0	1	10	120
Logan SP	155	248	96	245	175	57	1	54	188	19	90	23	344
TOTAL for Logan County	210	314	111	275	178	114	1	61	228	24	112	32	525
Marion County	П.,												
Marion Co SO	61	43	58	188	3	68	0	15	63	11	28	267	269
Fairmont PD	92	135	39	15	97	13	0	25	65	36	48	41	408
White Hall PD	2	2	0	0	0	2	0	0	1	0	1	6	22
Fairmont SP	22	11	5	17	8	6	0	9	12	4	11	13	57
TOTAL for Marion County	177	191	102	220	108	89	0	49	141	51	88	115	756
Marshall County													
Marshall Co SO	73	64	69	306	62	27	0	14	54	7	44	154	969
Benwood PD	7	3	2	2	6	1	0	0	4	0	3	160	1
Glen Dale PD	6	2	5	65	3	4	0	1	6	0	2	1	218

						Exter Abus			Ac	tion Taken	I		
	Total Investi- gations	Is the Complainant the Victim?	Repeat Complainants	How many previous calls?	Simple Assaults	Aggra- vated Assaults	Homicides	Other	Arrest	Refferal	Other	Average Response Time in minutes	Total Time Involved in hours
Moundsville PD	109	135	16	5	83	31	0	21	46	33	56	3	75
Moundsville SP	8	5	3	8	3	2	0	3	6	1	3	8	59
TOTAL for Marshall County	203	209	95	386	157	65	0	39	116	41	108	63	1,322
Mason County	1												
Mason Co SO	21	16	12	14	14	5	0	3	8	0	14	121	22
Point Pleasant PD	20	19	6	19	17	0	0	3	8	1	11	3	20
Mason PD	3	3	0	0	2	0	0	1	3	0	0	7	35
Point Pleasant SP	30	21	7	34	17	5	0	13	15	6	16	20	64
TOTAL for Mason County	74	59	25	67	50	10	0	20	34	7	41	44	141
McDowell County	Τ.												
McDowell Co SO	50	70	2	8	45	12	0	13	55	28	43	34	1,245
Welch PD	7	6	3	4	0	6	1	0	7	0	0	6	32
Welch SP	58	60	20	93	52	6	1	9	40	13	15	25	147
TOTAL for McDowell County	115	136	25	105	97	24	2	22	102	41	58	28	1,424
Mercer County													
Mercer Co SO	61	75	30	70	72	12	0	14	58	36	4	21	206
Bluefield PD	133	186	12	93	149	17	0	96	204	11	47	9	5,819
Princeton PD	99	105	22	34	104	28	0	14	85	5	56	4	66

				Extent of Abuse A						tion Taken			
	Total Investi- gations	Is the Complainant the Victim?	Repeat Complainants	How many previous calls?	Simple Assaults	Aggra- vated Assaults	Homicides	Other	Arrest	Refferal	Other	Average Response Time in minutes	Total Time Involved in hours
Princeton SP	109	99	39	95	105	12	0	9	99	14	13	15	179
TOTAL for Mercer County	402	465	103	292	430	69	0	133	446	66	120	11	6,270
Mineral County	Ъ.,												
Mineral Co SO	100	100	0	123	99	16	0	8	46	77	0	12	9,510
Keyser PD	29	15	0	31	28	2	0	1	28	3	0	3	1,980
Keyser SP	60	74	14	33	76	24	0	25	56	34	35	40	284
TOTAL for Mineral County	189	189	14	187	203	42	0	34	130	114	35	20	11,774
Mingo County	Τ.												
Mingo Co SO	49	48	25	79	34	4	0	11	49	0	0	25	940
Williamson PD	24	19	4	148	22	4	0	5	22	1	8	18	1,329
Williamson SP	153	180	47	204	116	47	0	50	86	36	91	27	301
Gilbert SP	8	14	0	0	12	8	0	2	15	5	2	68	22
TOTAL for Mingo County	233	261	76	431	184	63	0	68	172	42	101	27	2,592
Monongalia County	Τ.												
Monongalia Co SO	53	48	30	41	1	51	1	9	36	0	26	165	44
Morgantown PD	59	61	64	306	50	25	0	28	71	2	30	12	39
Star City PD	2	2	1	6	0	2	0	0	1	1	0	1	0
WV University - Police	7	4	1	1	2	5	0	0	5	0	2	6	11

						Exter Abus			Ac	tion Taken			
	Total Investi- gations	Is the Complainant the Victim?	Repeat Complainants	How many previous calls?	Simple Assaults	Aggra- vated Assaults	Homicides	Other	Arrest	Refferal	Other	Average Response Time in minutes	Total Time Involved in hours
Granville PD	8	4	2	5	1	5	0	3	5	1	5	349	50
Morgantown SP	147	148	63	158	157	18	0	60	145	72	96	16	502
TOTAL for Monongalia County	276	267	161	517	211	106	1	100	263	76	159	53	646
Monroe County	1 -												
Monroe Co SO	22	18	0	1	15	4	0	3	11	0	11	31	868
Alderson PD	1	0	0	0	0	0	0	2	0	0	2	2	2
Union SP	28	26	0	2	17	7	2	9	28	3	4	13	1,545
TOTAL for Monroe County	51	44	0	3	32	11	2	14	39	3	17	21	2,415
Morgan County	1 - I												
Morgan Co SO	34	32	17	23	3	25	0	6	14	0	20	306	17
Paw Paw PD	2	1	1	1	0	2	0	0	2	0	0	1	3
Berkeley Springs SP	27	27	4	4	22	2	0	8	16	2	14	12	63
TOTAL for Morgan County	63	60	22	28	25	29	0	14	32	2	34	170	83
Nicholas County	1 -												
Nicholas Co SO	121	117	0	0	7	173	1	41	170	0	52	33	257
Summersville PD	21	28	6	7	5	20	0	9	22	3	9	6	60
Richwood SP	10	10	9	82	8	5	0	4	10	3	4	33	47
Summersville SP	6	5	1	1	1	0	0	5	3	2	1	12	37

						Exten Abus			Ac	tion Taken	1		
	Total Investi- gations	Is the Complainant the Victim?	Repeat Complainants	How many previous calls?	Simple Assaults	Aggra- vated Assaults	Homicides	Other	Arrest	Refferal	Other	Average Response Time in minutes	Total Time Involved in hours
OTAL for Nicholas County	158	160	16	90	21	198	1	59	205	8	66	28	401
Dhio County	i												
Ohio Co SO	31	24	21	60	24	9	0	5	24	3	11	12	52
Wheeling PD	219	203	205	1,299	162	63	0	48	133	21	121	52	253
tf Ohio Valley Drug & Vio C	; 1	1	1	1	0	1	0	0	0	0	1	540	1
Wheeling SP	10	10	6	11	6	0	0	6	7	0	5	22	19
OTAL for Ohio County	261	238	233	1,371	192	73	0	59	164	24	138	48	325
Pendleton County													
Franklin SP	19	15	21	57	21	4	2	16	26	1	16	49	214
OTAL for Pendleton County	19	15	21	57	21	4	2	16	26	1	16	49	214
Pleasants County													
Pleasants Co SO	6	4	0	0	3	2	0	1	4	1	1	212	6
St Marys SP	24	15	3	8	18	1	0	8	11	11	21	12	49
OTAL for Pleasants County	30	19	3	8	21	3	0	9	15	12	22	52	55
Pocahontas County													
Pocahontas Co SO	8	8	1	0	9	0	0	0	9	0	0	11	23
Marlinton SP	33	32	12	20	34	2	0	12	13	8	27	18	127

						Exter Abus			Ad	tion Taken			
	Total Investi- gations	Is the Complainant the Victim?	Repeat Complainants	How many previous calls?	Simple Assaults	Aggra- vated Assaults	Homicides	Other	Arrest	Refferal	Other	Average Response Time in minutes	Total Time Involved in hours
Preston County	1												
Preston Co SO	29	32	31	108	5	24	0	10	28	2	11	49	193
Kingwood SP	66	60	26	56	62	8	0	25	46	33	18	24	153
TOTAL for Preston County	95	92	57	164	67	32	0	35	74	35	29	32	346
Putnam County	1 -												
Putnam Co SO	80	69	41	84	4	66	0	25	36	7	52	294	138
Hurricane PD	21	17	0	19	21	1	0	4	13	3	10	5	963
Winfield PD	14	8	6	43	1	4	0	10	4	7	4	4	48
Winfield SP	28	30	6	17	28	4	0	8	24	3	13	10	131
TOTAL for Putnam County	143	124	53	163	54	75	0	47	77	20	79	167	1,280
Raleigh County	ī —												
Raleigh Co SO	256	270	100	250	260	97	2	129	228	168	92	25	1,818
Beckley PD	288	293	39	100	310	28	0	109	91	47	309	11	14,182
Mabscott PD	11	9	0	0	6	1	0	5	4	3	7	9	1,131
Sophia PD	11	10	7	11	11	0	0	4	1	4	10	3	914
Beckley SP	60	66	27	160	53	17	8	25	74	11	18	16	3,744
Turnpike - Raleigh	1	1	0	0	1	0	0	0	0	1	0	30	1
TOTAL for Raleigh County	627	649	173	521	641	143	10	272	398	234	436	17	21,790

						Exter Abus			A	ction Taken			
	Total Investi- gations	Is the Complainant the Victim?	Repeat Complainants	How many previous calls?	Simple Assaults	Aggra- vated Assaults	Homicides	Other	Arrest	Refferal	Other	Average Response Time in minutes	Total Time Involved in hours
Randolph County													
Randolph Co SO	32	33	33	40	0	44	0	9	29	4	22	41	80
Elkins PD	28	35	33	98	1	34	0	5	9	1	30	9	165
Elkins SP	63	77	25	49	54	14	0	29	50	17	58	19	278
TOTAL for Randolph County	123	145	91	187	55	92	0	43	88	22	110	22	523
Ritchie County	Т.												
Ritchie Co SO	11	8	4	7	9	2	0	0	9	0	2	7	40
Harrisville PD	1	0	0	0	0	1	0	0	0	0	1	2	2
Harrisville SP	22	51	22	68	29	9	1	14	50	3	0	27	232
TOTAL for Ritchie County	34	59	26	75	38	12	1	14	59	3	3	20	274
Roane County	Т.												
Roane Co SO	27	19	0	30	15	10	1	2	25	0	3	16	74
Spencer PD	8	12	0	0	15	0	0	1	6	9	1	10	29
Spencer SP	27	20	3	2	23	8	0	7	25	0	13	33	102
TOTAL for Roane County	62	51	3	32	53	18	1	10	56	9	17	23	205
Summers County													
Summers Co SO	13	14	0	0	12	0	0	2	0	7	7	13	310
Hinton PD	32	40	16	12	26	3	0	11	29	2	9	8	86
Hinton SP	11	7	3	13	6	0	0	6	7	4	1	17	42

		Extent of Abuse							A	tion Taken	I		
	Total Investi- gations	Is the Complainant the Victim?	Repeat Complainants	How many previous calls?	Simple Assaults	Aggra- vated Assaults	Homicides	Other	Arrest	Refferal	Other	Average Response Time in minutes	Total Time Involved in hours
TOTAL for Summers County	56	61	19	25	44	3	0	19	36	13	17	11	438
Taylor County	1												
Taylor Co SO	4	4	0	4	2	0	0	2	1	0	3	2	8
Grafton PD	12	6	0	15	11	2	0	2	14	0	1	3	30
Grafton SP	9	3	0	0	8	0	0	1	8	0	1	9	22
TOTAL for Taylor County	25	13	0	19	21	2	0	5	23	0	5	5	60
Tucker County	1												
Parsons SP	16	17	8	14	18	2	0	5	9	6	10	27	73
TOTAL for Tucker County	16	17	8	14	18	2	0	5	9	6	10	27	73
Tyler County	ī - I												
Tyler Co SO	15	5	0	0	5	6	0	4	6	2	7	1	14
Sistersville PD	5	3	0	0	3	1	0	1	2	2	1	1	224
TOTAL for Tyler County	20	8	0	0	8	7	0	5	8	4	8	1	238
Upshur County	Ъ.												
Upshur Co SO	16	16	0	0	15	0	0	1	6	0	10	89	29
Buckhannon PD	26	31	16	4	23	2	0	6	22	6	5	10	27
Buckhannon SP	34	46	19	28	31	11	0	9	23	16	16	12	92
TOTAL for Upshur County	76	93	35	32	69	13	0	16	51	22	31	28	148

	Extent of Abuse								Ad	ction Taken			
	Total Investi- gations	Is the Complainant the Victim?	Repeat Complainants	How many previous calls?	Simple Assaults	Aggra- vated Assaults	Homicides	Other	Arrest	Refferal	Other	Average Response Time in minutes	Total Time Involved in hours
Wayne County													
Wayne Co SO	35	42	10	17	11	34	0	1	20	4	22	45	4,578
Kenova PD	4	4	0	0	4	0	0	0	3	1	0	3	150
Fort Gay PD	4	5	1	6	3	0	0	2	4	1	0	2	82
Wayne SP	58	57	12	26	52	7	2	7	37	33	22	26	127
TOTAL for Wayne County	101	108	23	49	70	41	2	10	64	39	44	31	4,937
Webster County	Τ.												
Upperglade SP	28	31	10	30	4	23	0	12	32	1	8	16	94
TOTAL for Webster County	28	31	10	30	4	23	0	12	32	1	8	16	94
Wetzel County													
Wetzel Co SO	18	11	3	2	12	2	0	6	16	0	4	37	716
New Martinsville PD	3	3	0	0	2	0	0	1	2	0	1	1,373	58
Paden City SP	15	13	6	5	7	11	0	6	8	3	13	17	144
Hundred SP	4	2	1	2	7	0	0	0	1	4	2	30	17
TOTAL for Wetzel County	40	29	10	9	28	13	0	13	27	7	20	129	935
Wirt County	1												
Wirt Co SO	5	4	5	9	0	4	0	2	0	0	6	18	8
Elizabeth SP	27	24	12	21	24	3	0	7	21	8	9	15	76

						Exter Abus			Ac	tion Taken			
	Total Investi- gations	Is the Complainant the Victim?	Repeat Complainants	How many previous calls?	Simple Assaults	Aggra- vated Assaults	Homicides	Other	Arrest	Refferal	Other	Average Response Time in minutes	Total Time Involved in hours
TOTAL for Wirt County	32	28	17	30	24	7	0	9	21	8	15	16	84
Nood County													
Wood Co SO	94	83	62	159	35	53	0	20	67	4	37	45	146
Parkersburg PD	273	297	273	1,348	232	36	0	71	105	97	137	24	436
Vienna PD	43	32	31	184	41	5	0	2	21	9	18	4	66
Williamstown PD	5	12	3	3	4	4	0	4	1	2	9	2	4
Parkersburg SP	17	21	6	8	10	15	0	16	13	31	13	50	120
OTAL for Wood County	432	445	375	1,702	322	113	0	113	207	143	214	27	772
Vyoming County													
Wyoming Co SO	62	60	10	12	1	61	0	1	40	0	23	439	789
Oceana PD	19	18	15	54	0	21	0	3	12	0	12	16	19
Jesse SP	13	11	3	7	5	3	0	33	7	2	34	142	147
OTAL for Wyoming County	94	89	28	73	6	85	0	37	59	2	69	312	955
otal for West Virginia	9,285	9,494	3,482	11,238	8,210	2,778	38	2,521	6,916	2,272	4,751	42	200,286

_

.

NOTE

Total Investigations is the <u>DISTINCT COUNT</u> of incidents. Other categories count the number of Offenses, so the total may be larger than the number of investigations.

SEXUAL ASSAULTS

2013


Sexual offenses in Incident Based Reporting are Forcible *(Forcible Rape, Forcible Sodomy, Sexual Assault with an Object and Forcible Fondling)* and Nonforcible *(Statutory Rape and Incest).* These offenses are crimes, not acts of uncontrolled sexual lust. The victims may be of either sex and of any age. The offense of *Forcible Rape* requires that the victim and offender to be of opposite sexes, while the other offenses may have both the victim and offender of the same sex.

<u>VICTIMS</u>

OFFENDERS

Gender	80.8% were female 19.2% were male 0.001% were unknown	7.4% were female 92% were male 0.4% were unknown
Race	91.4% were white 6.5% were black 2.2% were other or unknown	85.1% were white 10.0% were black 5.0% were other or unknown
Age	Average age was 14 Most common age was 15 68.5% were juveniles	Average age was 20 Most common age was 19 16.6% were juveniles

		JUVENILE
<u>OFFENSE</u>	<u>OFFENDERS</u>	<u>OFFENDERS</u>
Forcible Rape	31 %	17 %
Forcible Sodomy	8 %	15 %
Sexual Assault With An Object	19 %	14 %
Forcible Fondling	34 %	46 %
Statutory Rape	5 %	5 %
Incest	3 %	2 %



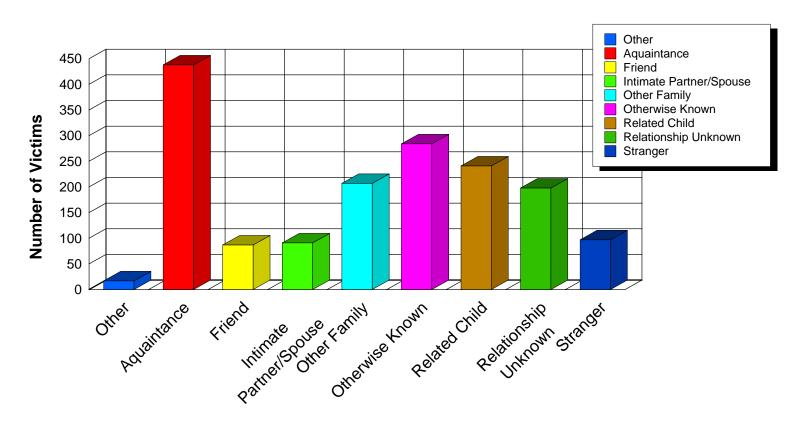
Sexual Assaults - Adult vs. Juvenile Victims

OFFENSE	<u>ADULT</u> <u>VICTIMS</u>	<u>JUVENILE</u> <u>VICTIMS</u>
Forcible Fondling	25 %	44 %
Forcible Rape	40 %	22 %
Forcible Sodomy	12 _%	8 %
Incest	1 %	4 %
Sexual Assault With An Object	21 %	15 %
Statutory Rape	0 %	7 %

<u>0</u>	FFENDER WAS	ADULT VICTIMS	JUVENILE VICTIMS
N	OT RELATED to Victim	91%	67%
R	ELATED to Victim	9%	33%

Sexual Assault - Victim's Relationship to Offender

2013



NOTE

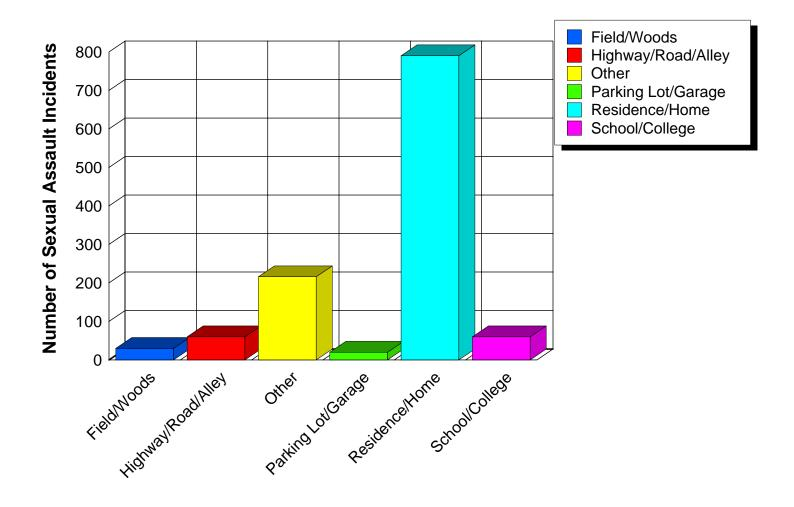
Related Child includes child, grandchild, stepchild, child of boyfriend/girlfriend and child of intimate partner. *Intimate Partner/Spouse* includes spouse, ex-spouse, cohabitating partner, boyfriend/girlfriend, estranged spouse, intimate partner and homosexual partner.

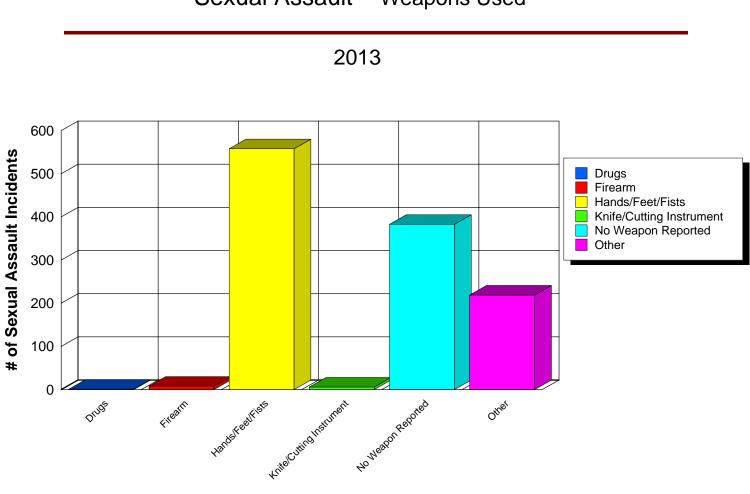
Other Family includes parent, in-law, sibling, grandparent, stepparent, stepsibling and parent.

Otherwise Known includes employer, employee, babysittee, other household member, neighbor and otherwise known.

Sexual Asault - Location







Sexual Assault - Weapons Used

HATE / BIAS CRIMES

2013

Bias incidents having a racial, religious, ethnic, and sexual or gender component as well as crimes against individuals with a handicap, manifest themselves in a wide spectrum of criminal activities. These bias incidents jeopardize the active and open pursuit of freedom and opportunity. They attack our citizens based on their race, religion, ethnic heritage sexual orientation, handicap, political affiliation or gender. Closely linked to such heritage are individual values, beliefs and identities which are constitutionally protected and are challenged by bias motivated crimes. Not only is the person who is personally touched by these offenses victimized, but the entire class of individual residing in the community is affected, as well as damaging the basic fabric of society.

Hate crimes are not separate distinct crimes, but rather "traditional" offenses motivated by an offender's bias. For example, an offender may commit an assault because of his/her bias against the victim's race, religion, sexual orientation, ethnicity/national origin, disability, gender or political affiliation. So it's not necessary to list these offenses in a new crime category. Hate crime data is obtained by collecting additional information about crimes currently being reported to the UCR program, with the bias motivations being specifically addressed. Because of the difficulty in determining an offender's subjective motivation in the commission of a crime, bias is to be reported only after law enforcement investigation revealed sufficient evidence that offender's actions were motivated, in whole or in part, in bias.

In response to a growing concern about such crimes, the President, on April 23, 1990 signed into law the "Hate Crime Statistics Act of 1990", which required the Attorney General to establish guidelines and collect, as part of the UCR program, data "...about crimes that manifest evidence of prejudice based on race, religion, sexual orientation or ethnicity..." Disability was added to the act in 1997.

These reports summarize the hate/bias incidents in West Virginia <u>as reported to law</u> <u>enforcement</u>.

West Virginia also recognizes the right for its citizens to be "... free from any violence, or intimidation by threat of violence committed against their persons or property because of their race, color religion, ancestry, national origin, political affiliation or sex."§61-6-2 also states that "if any person does by force or threat of force, willfully injure, intimidate or interfere with or attempt to injure, intimidate or interfere with, or oppress or threaten any other person in the free exercise or enjoyment of any right or privilege secured to him or her... or ... if any person conspires with another person conspires with another person or persons to willfully injure, oppress threaten or intimidate or interfere with any citizen... and in willful furtherance thereof to assemble with one or more persons for the purpose of teaching any technique or means capable of causing property damage, bodily injury or death when such person or persons intend to employ such techniques or means to violate... they shall be guilty of a felony."

Agencies Reporting Hate Crimes By Bias Motivation

	Disability Bias	Ethnicity/ National Origin Bias	Gender Bias	Political Affiliation Bias	Racial Bias	Religious Bias	Sexual Orientation Bias	Total
Barboursville PD					2			2
Beckley PD					4	1	1	6
Berkeley Co SO					1			1
Bridgeport PD			1					1
Brooke Co SO					7			7
Buckhannon PD					1			1
Charleston PD				3	7	3	1	14
Dunbar PD							1	1
Fairmont PD					1	3		4
Fayette Co SO					1		1	2
Hancock Co SO					2			2
Harrison Co SO					2	1	2	5
Huntington PD		1			4	1	2	8
Martinsburg PD			1		3			4
McDowell Co SO					7			7
Morgantown PD		1						1
Moundsville PD					1			1
Oak Hill PD					14			14
Raleigh Co SO			1					1
South Charleston PD				3				3
Weirton PD	1							1
Wellsburg PD					1			1
Total	1	2	3	6	58	9	8	87

Location of Hate Crime Incidents By Bias Motivation

	Disability Bias	Ethnicity/ National Origin Bias	Gender Bias	Political Affiliation Bias	Racial Bias	Religious Bias	Sexual Orientation Bias	Total
Bar/Night Club				1	1			2
Church/Synagogue/Temple						3		3
Department/Discount Store					4	1		5
Drug Store/Doctors Office/Hospital							1	1
Field/Woods					1			1
Government/Public Building					1		1	2
Grocery/Supermarket					3			3
Highway/Road/Alley		2		4	5		1	12
Other/Unknown					2	1	1	4
Parking Lot/Garage			2		4	1		7
Residence/Home	1		1		35	3	4	44
Restaurant					1			1
Specialty store (TV, Fur, Etc.)				1	1			2
Total	1	2	3	6	58	9	8	87

Number of Incidents by Bias Motivation and Type of Offense

2013	
------	--

			Crime	es Aga	ainst	Persor	IS					Cri	mes Agai	nst P	ropei	rty					Crimes Against Society			
		Aggravated Assault	Forcible Fondling	Intimidation	Sexual Assault With An Object	Simple Assault	Total	All Other Larceny	Burglary/Breaking & Entering	Counterfeiting/Forgery	Credit Card/Automatic Teller Fraud	Destruction/Damage/Vandalism of Property	False Pretenses/Swindle/Confidence Motor Vehicle Theft	Robbery	Shoulffling	6 in indoiro	stolen Property Offenses	Theft From Building	Theft From Motor Vehicle	Total	Drug/Narcotic Violations	Weapon Law Violations	Total	Total
Disability Bias	Anti-Physical Handicap					1	1																	1
	Total					1	1																	1
Ethnicity/National Origin Bias	Anti-Hispanic	1					1												1	1				2
	Total	1					1												1	1				2
Gender Bias	Sexual Bias								1				1				1			3				3
	Total								1				1				1			3				3
Political Affiliation Bias	Political Affiliation Bias	2					2	1								1	1			3		1	1	6
	Total	2					2	1								1	1			3		1	1	6

			Crime	es Aga	ainst F	Persons	5					Cri	mes A	Again	st Pro	perty								
		Aggravated Assault	Forcible Fondling	Intimidation	Sexual Assault With An Object	Simple Assault	Total	All Other Larceny	Burglary/Breaking & Entering	Counterfeiting/Forgery	Credit Card/Automatic Teller Fraud	Destruction/Damage/Vandalism of Property	False Pretenses/Swindle/Confidence	Motor Vehicle Theft	Robbery	Shoplifting	Stolen Property Offenses	Theft From Building	Theft From Motor Vehicle	Total	Drug/Narcotic Violations	Weapon Law Violations	Total	Total
Racial Bias	Anti-America n Indian/Alaska											1								1				1
	Anti-Black			1		3	4		2			3				1				6				10
	Anti-Multi-Ra cial Group	1					1					1								1				2
	Anti-White	3	1	2	1	7	14	3	7	1	1	7	1		3	2			2	27	3	1	4	45
	Total	4	1	3	1	10	19	3	9	1	1	12	1		3	3			2	35	3	1	4	58
Religious Bias	Anti-Catholic											1								1				1
	Anti-Islamic (Moslem)					1	1																	1
	Anti-Jewish	1				1	2												1	1				3
	Anti-Other Religion					1	1																	1

			Crime	es Aga	ainst P	erson	S					Cri	mes A	gains	st Pro	perty					Crir	Crimes Against Society			
		Aggravated Assault	Forcible Fondling	Intimidation	Sexual Assault With An Object	Simple Assault	Total	All Other Larceny	Burglary/Breaking & Entering	Counterfeiting/Forgery	Credit Card/Automatic Teller Fraud	Destruction/Damage/Vandalism of Property	False Pretenses/Swindle/Confidence	Motor Vehicle Theft	Robbery	Shoplifting	Stolen Property Offenses	Theft From Building	Theft From Motor Vehicle	Total	Drug/Narcotic Violations	Weapon Law Violations	Total	Total	
Religious Bias	Anti-Protesta nt								1			1						1		3				3	
	Total	1				3	4		1			2						1	1	5				9	
Sexual Orientation Bias	Anti-Female Homosexual (Lesbian)			1			1																	1	
	Anti-Heterose xual							2												2				2	
	Anti-Male Homosexual (Gay)					3	3					1			1					2				5	
	Total			1		3	4	2				1			1					4				8	
Tota	al	8	1	4	1	17	31	6	11	1	1	15	1	1	4	4	2	1	4	51	3	2	5	87	

Incidents,Offenses, Known Offenders and Victims by Bias Motivation

BIAS MOTI	VATION	INCIDENTS	OFFENSES	KNOWN OFFENDER	S VICTIMS
Disability		1	1	1	1
	Anti-Physical Handicap	1	1	1	1
Ethnicity/Na	tional Origin	2	3	2	3
	Anti-Hispanic	2	3	2	3
Gender		3	7	6	7
	Sexual Bias	3	7	6	7
Political Affi	liation	6	9	9	9
	Political Affiliation Bias	6	9	9	9
Race		52	144	138	144
	Anti-American Indian/Alaskan Native	1	8	8	8
	Anti-Black	10	14	11	14
	Anti-Multi-Racial Group	1	16	16	16
	Anti-White	40	106	103	106
Religion		7	17	15	17
	Anti-Catholic	1	1	1	1
	Anti-Islamic (Moslem)	1	3	3	3
	Anti-Jewish	3	3	2	3
	Anti-Other Religion	1	1	0	1

Incidents,Offenses, Known Offenders and Victims by Bias Motivation

BIAS MOTIVATION	INCIDENTS	OFFENSES	KNOWN OFFENDERS	S VICTIMS
Anti-Protestant	1	9	9	9
Sexual Orientation	8	22	20	22
Anti-Female Homosexual (Lesbian)	1	4	4	4
Anti-Heterosexual	2	2	0	2
Anti-Male Homosexual (Gay)	5	16	16	16
TOTAL	79	203	191	203

APPENDIX

Offense Definitions

The national UCR Program collects and reports crime incident data for the Nation, states, counties, and cities, through NIBRS and the state programs such as WVIBR. Essential to the maintenance of uniform and consistent data is the utilization of standard definitions of the offenses which are set forth and explained on the following pages.

The definitions, which were developed for NIBRS and WVIBR, are not meant to be used for charging persons with crimes. To the contrary, they are meant to be "receptacles" or "pigeonholes" for reporting crimes that are committed throughout the United States. The purpose for UCR, as developed by law enforcement, is to provide a "common denominator" language which transcends varying local and state laws. State statutes and local ordinances must be very specific in defining crimes so that persons facing prosecution will know the exact charges being placed against them. On the other hand, the definitions used in the NIBRS and WVIBR are generic in order not to exclude varying state and Federal statutes relating to the same type of crime.

Accordingly, the offense definitions in NIBRS are based on the common law definitions found in *Black's Law Dictionary*, as well as those used in the *Uniform Crime Reporting Handbook* and the NCIC Uniform Offense Classifications. Since most state statutes are also based on the common law definitions, even though they may vary as to specifics, most should fit into the corresponding NIBRS and WVIBR offense classifications.

State statute definitions may cross the NIBRS definitions and vice versa. In these cases, the nonconforming offenses should be reported according to their NIBRS offense classifications. For example, some states have "larceny" statutes which are so broadly worded they include the crime of embezzlement. If an embezzlement, as defined in NIBRS, is perpetuated within such a state, it should be reported to the FBI as Embezzlement, not Larceny/Theft, even though the offender is charged locally with larceny.

There are 22 Group "A" crime categories made up of 46 Group "A" offenses. The crime categories are listed below in alphabetical order. Immediately following the name of each category is an indication of whether it involves a "Crime Against Person", "Crime Against Property" or "Crime Against Society." For purposes of this report, violent crimes are murder and nonnegligent manslaughter, forcible sex offenses, assault offenses, kidnapping/abduction and robbery.

NIBRS/WV IBR GROUP "A" OFFENSE DEFINITIONS

1. Arson (Crime Against Property)

Definition: To unlawfully and intentionally damage, or attempt to damage, any real or personal property by fire or incendiary device.

2. Assault Offense (Crime Against Person)

Definition: An unlawful attack by one person upon another.

[Note: By definition, there can be no "attempted" assaults, only "completed" assaults.]

(a) Aggravated Assault

Definition: An unlawful attack by one person upon another wherein the offender uses a weapon or displays it in a threatening manner, or the victim suffers obvious severe or aggravated bodily injury involving apparent broken bones, loss of teeth, possible internal injury, severe laceration, or loss of consciousness.

[Note: For purposes of Aggravated Assault reporting, a "weapon" is a commonly known weapon (a gun, knife, club, etc.) or any other item which, although not usually thought of as a weapon, becomes one when used in a manner that could cause the types of severe bodily injury described in the above definition.

A "severe laceration" is one which should receive medical attention.

A "loss of consciousness" must be the direct result of force inflicted on the victim by the offender.]

(b) Simple Assault

Definition: An unlawful physical attack by one person upon another where neither the offender displays a weapon, nor the victim suffers obvious severe or aggravated bodily injury involving apparent broken bones, loss of teeth, possible internal injury, severe laceration, or loss of consciousness.

(c) Intimidation

Definition: To unlawfully place another person in reasonable fear of bodily harm through the use of threatening words and/or other conduct, but without displaying a weapon or subjecting the victim to actual physical attack.

[Note: This offense includes stalking]

3. Bribery (Except "Sports Bribery") (Crime Against Property)

Definition: The offering, giving, receiving, or soliciting of anything of value (i.e., a bribe, gratuity, or kickback) to sway the judgment or action of a person in a position of trust or influence.

[Note: If the bribery involves changing the outcome of a sporting contest or event, it is reported under Gambling Offenses as Sports Tampering, <u>not</u> Bribery.]

4. Burglary/Breaking and Entering (Crime Against Property)

Definition: The unlawful entry into a building or other structure with intent to commit a felony or theft.

[Note: An unlawful entry can be made with or without force. Forced entry is where force of any degree or a mechanical contrivance of any kind (e.g., passkey or skeleton key is used to unlawfully enter a building or other structure. An unforced entry is one where the unlawful entry is achieved through an unlocked door or window.]

5. Counterfeiting/Forgery (Crime Against Property)

Definition: The altering, copying, or imitation of something without authority or right, with the intent to deceive or defraud by passing the copy or thing altered or imitated as that which is original or genuine: or the selling, buying, or possession of an altered, copied, or imitated thing with the intent to deceive or defraud.

6. Destruction/Damage/Vandalism of Property (Except "Arson") (Crime Against Property)

Definition: To willfully or maliciously destroy, damage, deface, or otherwise injure real or personal property without the consent of the owner or the person having custody or control of it.

[Note: This offense is reported <u>only if</u> the reporting agency deems that substantial injury to property has occurred. This offense includes a broad range of injury to property, i.e., from deliberate, extensive destruction at one extreme to mischievous, less extensive damage to the

other extreme. It does not include destruction or damage to property caused by the crime of Arson. Incidental damage (e.g., a forced door, broken window, dynamited safe, etc. resulting from another offense (e.g., Burglary, Assault, Homicide, Larceny, Robbery, etc.) is also reported in this offense category if the reporting agency deems the amount of damage to be <u>substantial</u>. However, for the crime of Arson, incidental damage resulting from fighting the fire is included as part of the loss caused by burning.]

7. Drug/Narcotic Offenses (Except "Driving Under the Influence") (Crimes Against Society)

Definition: The violation of the laws prohibiting the production, distribution, and/or use of certain controlled substances and the equipment or devices utilized in their preparation and/or use.

(a) Drug/Narcotic Violation

Definition: The unlawful cultivation, manufacture, distribution, sale, purchase, use, possession, transportation, or importation of any controlled drug or narcotic substance.

(b) Drug Equipment Violation

Definition: The unlawful manufacture, sale, purchase, possession, or transportation of equipment or devices utilized in preparing and/or using drugs or narcotics.

8. Embezzlement (Crime Against Property)

Definition: The unlawful misappropriation by an offender to his/her own use or purpose, of money, property, or some other thing of value entrusted to his/her care, custody, or control.

9. Extortion/Blackmail (Crime Against Property)

Definition: To unlawfully obtain money, property, or any other thing of value, either tangible or intangible, through the use or threat of force, misuse of authority, threat of criminal prosecution, threat of destruction of reputation or social standing, or through other coercive means.

10. Fraud Offenses (Except "Counterfeiting/Forgery" and "Bad Checks") (Crimes Against Property)

Definition: The intentional perversion of the truth for the purpose of inducing another person or other entity in reliance upon it to part with some thing of value or to surrender a legal right.

(a) False Pretenses/Swindle/Confidence Game

Definition: The intentional misrepresentation of existing fact or condition, or the use of some other deceptive scheme or device, to obtain money, goods, or other things of value.

(b) Credit Card/Automatic Teller Machine Fraud

Definition: The unlawful use of a credit (or debit) card or automatic teller machine for fraudulent purposes.

(c) Impersonation

Definition: Falsely representing one's identity or position and acting in the character or position thus unlawfully assumed, to deceive others and thereby gain profit or advantage, enjoy some right or privilege, or subject another person or entity to an expense, charge, or liability which would not have otherwise been incurred.

(d) Welfare Fraud

Definition: The use of deceitful statements, practices, or devices to unlawfully obtain welfare benefits.

(e) Wire Fraud

Definition: The use of an electric or electronic communications facility to intentionally transmit a false and/or deceptive message in furtherance of a fraudulent activity.

11. Gambling Offenses (Crimes Against Society)

Definition: To unlawfully bet or wager money or something else of value; assist, promote, or operate a game of chance for money or some other stake; possess or transmit wagering information; manufacture, sell, purchase, possess, or transport gambling equipment, devices, or goods; or tamper with the outcome of a sporting event or contest to win a gambling advantage.

(a) Betting/Wagering

Definition: To unlawfully stake money or something else of value on the happening of an uncertain event or on the ascertainment of a fact in dispute.

(b) Operating/Promoting/Assisting Gambling

Definition: To unlawfully operate, promote, or assist in the operation of a game of chance, lottery, or other gambling activity.

[Note: This offense includes bookmaking, numbers running, transmitting wagering information, etc.]

(c) Gambling Equipment Violations

Definition: To unlawfully manufacture, sell, buy, possess, or transport equipment, devices, and/or goods, used for gambling purposes.

(d) Sports Tampering

Definition: To unlawfully alter, meddle in, or otherwise interfere with a sporting contest or event for the purpose of gaining a gambling advantage.

[<u>Note</u>: This offense includes engaging in bribery for gambling purposes. For example, if a jockey was bribed to lose a horse race, it would be reported as Sports Tampering, not Bribery.]

12. Homicide Offenses (Crimes Against Persons)

Definition: The killing of one human being by another.

(a) Murder and Nonnegligent Manslaughter

Definition: The willful (nonnegligent) killing of one human being by another.

[Note: "Assault to Murder" and "Attempted Murder" are reported as Aggravated Assault.]

(b) Negligent Manslaughter

Definition: The killing of another person through negligence.

(c) Justifiable Homicide (not a crime)

Definition: The killing of a perpetrator of a serious criminal offense by a peace officer in the line of duty; or the killing, during the commission of a serious criminal offense, of the perpetrator by a private individual.

[Note: A "serious criminal offense" is a felony or high misdemeanor. The crime that was being committed when the justifiable homicide took place must be reported as a separate incident, therefore, justifiable homicide cases involve two incidents rather than one.]

13. Kidnaping/Abduction (Crime Against Person)

Definition: The unlawful seizure, transport, and/or detention of a person against his/her will, or of a minor without the consent of his/her custodial parent(s) or legal guardian.

[Note: Kidnaping/Abduction includes hostage-taking.]

14. Larceny/Theft (Crime Against Property)

Definition: The unlawful taking, carrying, leading, or riding away of property from the possession, or constructive possession, of another person.

(a) Pocket-picking

Definition: The theft of articles from another person's physical possession by stealth where the victim usually does not become immediately aware of the theft.

(b) Purse-snatching

Definition: The grabbing or snatching of a purse, handbag, etc., from the physical possession of another person.

[Note: If more force is used than is actually necessary to snatch the purse form the grasp of the person, or if the victim resists the theft in any way, then a strong-arm Robbery occurred, rather than Purse-snatching.]

(c) Shoplifting

Definition: The theft, by someone other than an employee of the victim, of goods or merchandise exposed for sale.

(d) Theft From Building

Definition: A theft from within a building which is either open to the general public or where the offender has legal access.

(e) Theft From Coin-Operated Machine or Device

Definition: A theft from a machine or device which is operated or activated by the use of coins.

(f) Theft From Motor Vehicle

Definition: The theft of articles from a motor vehicle, whether locked or unlocked.

(g) Theft of Motor Vehicle Part or Accessories

Definition: The theft of any part or accessory affixed to the interior or exterior of a motor vehicle in a manner in which would make the item an attachment of the vehicle or necessary for its operation.

(h) All Other Larceny

Definition: All thefts which do not fit in any of the definition of the specific subcategories of Larceny/Theft listed above.

[Note: This subcategory includes thefts from fenced enclosures, boats and airplanes. Thefts of animals, lawn mowers, lawn furniture, hand tools and farm and construction equipment are also included where no break-in of a structure was involved.]

15. Motor Vehicle Theft (Crime Against Property)

Definition: The theft of a motor vehicle.

[Note: A "motor vehicle" is defined for UCR purposes as a self-propelled vehicle that runs on land surface and not on rails and which fits in one of the following property descriptions: One offense is counted for each vehicle stolen.]

- **Automobiles**-Sedans, coupes, station wagons, convertibles, taxicabs, or other similar motor vehicles which serve the primary purpose of transporting people.
- **Buses**-Motor vehicles which are specifically designed (but not necessarily used) to transport groups of people on a commercial basis.
- **Recreational Vehicles-**Motor vehicles which are specifically designed (but not necessarily used) to transport people and also provide them temporary lodging for recreational purposes.
- **Trucks**-Motor vehicles which are specifically designed (but not necessarily used) to transport cargo on a commercial basis.
- Other Motor Vehicles-Any other motor vehicles (e.g., motorcycles, motor scooters, trail bikes, ATV's, mopeds, snowmobiles, golf carts) whose primary purpose is to transport people.

16. Pornography/Obscene Material (Crime Against Society)

Definition: The violation of laws or ordinances prohibiting the manufacture, publishing, sale, purchase, or possession of sexually explicit material, e.g., literature, photographs, etc.

17. Prostitution Offenses (Crimes Against Society)

Definition: To unlawfully engage in or promote sexual activities for profit.

(a) Prostitution

Definition: To unlawfully engage in sexual relations for profit.

[Note: This offense includes prostitution by both males and females.]

(b) Assisting or Promoting Prostitution

Definition: To solicit customers or transport persons for prostitution purposes; to own, manufacture, or operate a dwelling or other establishment for the purpose of

18. Robbery (Crime Against Property)

Definition: The taking or attempting to take, anything of value under confrontational circumstances from the control, custody, or care of another person by force or threat of force or violence and/or by putting the victim in fear of immediate harm.

[Note: Because some type of assault is an element of the crime of Robbery, an assault is not reported as a separate crime as long as it was performed in furtherance of the robbery. However, if the injury results in death, a Homicide Offense is reported. The "victims" of a robbery include not only the persons or other entities (businesses, financial institutions, etc.) from whom the property was taken (or attempted to be taken), but also those persons toward whom the robber(s) directed force or threat of force in perpetrating the offense. Therefore, although the primary victim in a bank robbery would be the "Financial Institution", the teller toward whom the robber pointed a gun and made a demand is also reported as a victim.

19. Sex Offenses, Forcible (Crimes Against Persons)

- **Definition:** Any sexual act directed against another person, either male or female, forcibly and/or against that person's will; or not forcibly or against that person's will where the victim is incapable of giving consent.
- (a) Forcible Rape (Except "Statutory Rape")
 - **Definition:** The carnal knowledge of a person forcibly, either male or female and/or against that person's will; or not forcibly or against that person's will where the victim is incapable of giving consent because of his/her temporary or permanent mental or physical incapacity.

[Note: If force was used or threatened, the crime is classified as Forcible Rape regardless of the age of the victim or the relationship to the offender. If force was used or threatened and the victim was under the statutory age of consent or related to the offender within the degrees where marriage is prohibited, the crime is classified as Statutory Rape or Incest, respectively. Temporary mental or physical incapacity includes drug facilitated sexual assaults.]

(b) Forcible Sodomy

Definition: Oral or anal sexual intercourse with another person, either male or female, forcibly and/or against that person's will; or not forcibly and/or against that person's will where the victim is incapable of giving his/her consent because of his/her youth or because of his/her temporary or permanent mental or physical incapacity.

(c) Sexual Assault With An Object

Definition: To use an object or instrument to unlawfully, penetrate, however slightly, the genital or anal opening of the body of another person (either male or female) forcibly and/or against his/her will; or not forcibly and/or against his/her will where the victim is incapable of giving his/her consent because of his/her youth or because of his/her temporary or permanent mental or physical incapacity.

[<u>Note</u>: An "object" or "instrument" is anything used by the offender other than the offender's genitalia. Examples are a finger, bottle, handgun, stick, etc.]

(d) Forcible Fondling

Definition: The touching of the private body parts of another person, either male or female, for the purpose of sexual gratification, forcibly and/or against that person's will; or not forcibly and/or against that person's will where the victim is incapable of giving consent because of his/her youth or because of his/her temporary or permanent mental or physical incapacity.

[<u>Note</u>: Forcible fondling includes "indecent liberties" and "child molesting". Because Forcible Fondling is an element of Forcible Rape, Forcible Sodomy, and Sexual Assault With An Object, it should be reported only if it is the <u>sole</u> forcible sex offense committed against the victim.]

20. Sex Offenses, Nonforcible (Except "Prostitution Offenses") (Crimes Against Persons)

Definition: Unlawful, nonforcible sexual intercourse.

(a) Incest

Definition: Nonforcible sexual intercourse between persons who are related to each other within the degrees wherein marriage is prohibited by law.

(b) Statutory Rape

Definition: Nonforcible sexual intercourse with a person who is under the statutory age of consent.

[Note: If force was used or threatened or the victim was incapable of giving consent because of his/her youth or mental impairment, either temporary or permanent, the offense should be classified as Forcible Rape, not Statutory Rape.]

21. Stolen Property Offenses (Crimes Against Property)

Definition: Receiving, buying, selling, possessing, concealing, or transporting any property with the knowledge that it has been unlawfully taken, as by burglary, embezzlement, fraud, larceny, robbery, etc. Examples include Areceiving or transferring stolen goods, receiving or dispensing of property stolen in another state.@

22. Weapon Law Violations (Crimes Against Society)

Definition: The violation of laws or ordinances prohibiting the manufacture, sale, purchase, transportation, possession, concealment, or use of firearms, cutting instruments, explosives, incendiary devices, or other deadly weapons.

GROUP "B" OFFENSES

There are 11 Group B offense categories and they encompass all of the crimes which are not Group A offenses, with the exception of most traffic offenses. Only arrestee data (or Group B Arrest Reports) need to be reported for Group B Crimes.

Bad Checks

Definition: Knowingly and intentionally writing and/or negotiating checks drawn against insufficient or nonexistent funds.

Curfew/Loitering/Vagrancy Violations

Definition: The violation of a court order, regulation, ordinance, or law requiring the withdrawal of persons from the streets or other specified areas; prohibiting persons from remaining in an area or place in an idle or aimless manner; or prohibiting persons from going from place to place without visible means of support.

Disorderly Conduct

Definition: Any behavior that tends to disturb the public peace or decorum, scandalize the community, or shock the public sense of morality.

Diving Under the Influence

Definition: Driving or operating a motor vehicle or common carrier while mentally or physically impaired as the result of consuming an alcoholic beverage or using a drug or narcotic.

Drunkenness

Definition: To drink alcoholic beverages to the extent that one's mental faculties and physical coordination are subsequently impaired.

Family Offenses

Definition: Unlawful, nonviolent acts by a family member (or legal guardian) which threaten the physical, mental, or economic well-being or morals of another family member and which are not classified as other offenses, such as Assault, Incest, Statutory Rape, etc.

Liquor Law Violations

Definition: The violation of laws or ordinances prohibiting the manufacture, sale, purchase, transportation, possession, or use of alcoholic beverages.

Peeping Tom

Definition: To secretly look through a window, doorway, keyhole, or other aperture for the purpose of voyeurism.

Runaway

Definition: A person under the age of 18 years of age who has left home without the permission of his/her parent(s) or legal guardian.

Trespass of Real Property

Definition: To unlawfully enter land, a dwelling, or other real property.

All Other Offenses

Definition: All crimes which are not Group A offenses and not included in one of the specifically named Group B crime categories listed above.