# Crime in West Virginia 2009



38th Edition

JOE MANCHIN III
Governor

COLONEL T. S. PACK
Superintendent

# TABLE OF CONTENTS (2009)

Table of Contents	
Foreword	1
Introduction	2
Collection Design	
Implementation	
Participation	
Methodology	6
Population and Number of Officers by Agency	7
Crime Rate	21
Section I	121
Number of Incidents, Offenses, Persons Victimized and Known Offenders.	
Number of Incidents, Offenses, Persons Victimized and Known Offenders	
(Crime against Persons) (Table)	149
Number of Incidents, Offenses, Persons Victimized and Known Offenders	
(Crime against Property)(Table)	150
Number of Incidents, Offenses, Persons Victimized and Known Offenders	
(Crime against Society) (Table)	
Incidents	152
Number of Incidents by Time of Day (Chart)	152
Number of Incidents by Time of Day (Table)	153
Offenses by Exceptional Clearance	154
Exceptional Clearance Basis (Chart)	154
Offenses by Exceptional Clearance (Table)	
Offenses	
Number and Percent of Offenses Completed and Attempted (Table)	156
Percent Distribution of Location by Type of Crime (Table)	
Number of Offenses by Weapons, Selected Offenses (Table)	
Victims	
Number of Victims by Type (Table)	159
Number of Violent Crime Victims by Age, Sex and Race (Table)	
Number of Persons Victimized by Offenses and Resident Status (Table)	
Property	
Value of Property Loss Due to Criminal Action, Property Type (Table)	
Value of Property Recovered or Seized by Law Enforcement Agencies,	
Property Type (Table)	167
Offenders	
Number of Known Offenders per Incident (Table)	
Offender Race versus Victim Race, Violent Crime (Table)	
Number of Persons Arrested: Types of Weapons Possessed,	
Offenses (Table)	171
Group "B" Arrestee Count and Offenses (Table)	

Section II – Jurisdictional Reporting	175
Age and Sex of Victims Known to Law Enforcement, Crimes Against	
Persons and Property (Table)	176
Age and Sex of Offenders Known to Law Enforcement, Crimes Agains	št
Persons and Property (Table)	
Offenses (Group "A") by Agency (Table)	280
Arrests (Group "A" and "B") by Agency (Table)	523
Section III - Special Reports	645
Seized Drug Report Summary (Table)	646
Domestic Violence	
Domestic Violence	
Offenses and Time of Day (Table)	651
Offenses and Incident Month (Table)	652
Offenses and Victim to Offender Relationships (Table)	653
Victim/Offender Relationship and Weapon Used During	
Offense <mark>(Table)</mark>	
Victim Offense/Age and Characteristics (Table)	
Domestic Violence by Agency (Table)	662
Sexual Assault	(70
Sexual Assault	
Adult versus Juvenile Offenders	
Offenders Reported and Arrested (Chart)	
Adult versus Juvenile Victims (Table)	
Offender Relationship – Adult vs. Juvenile (Table)	
Victim's Relationship to Offender (Chart)	
Location (Chart)	
Weapons Used (Chart)	684
Hate/Bias Crimes	
Hate/Bias Crimes	685
Agencies Reporting Hate Crimes by Bias Motivation (Table)	686
Location of Hate Crime Incidents by Bias Motivation (Table)	687
Number of Incidents by Bias Motivation and Type of	
Offense (Table)	688
Incidents, Offenses, Known Offenders and Victims by Bias	
Motivation (Table)	690
Appendix	
Offense Definitions	691

#### **FOREWORD**

Over a decade ago, the National Incident-Based Reporting System (NIBRS) was developed as the "new" Uniform Crime Reporting (UCR) Program. Since that time, the agencies whose data appear in this publication have made the transition to the "new" system, leading the way to more relevant, flexible and reliable criminal justice statistics for the state as well as the nation. In many instances, the transitions were difficult and placed a strain on already tight information management resources. The presentations in this document represent the results of that extraordinary effort.

NIBRS and its state equivalent, West Virginia Incident-Based Reporting (WV-IBR), were developed to provide more and better information about crime. The presentations in this document illustrate only the barest potential of the system. As participation grows throughout the law enforcement community, so will the utility of the data and the ability to do complex analysis on a wide array of criminal justice issues. That ability will bring with it an understanding of crime never before possible. For taking the first steps toward making NIBRS and WV-IBR a reality, the chiefs, sheriffs, superintendents and directors of the law enforcement agencies are to be commended. They are leaders not only with vision, but with the commitment to continue law enforcement's advancement in all areas of information technology. Field officers that had to adapt to new reporting forms and procedures are also to be commended, as they are the true source of the information contained in this annual report.

#### INTRODUCTION

The National Incident-Based Reporting System, or NIBRS, was developed in response to law enforcement's call for more and better crime statistics. The Uniform Crime Reporting (UCR) Program had served law enforcement well since 1930, but the advent of computers, coupled with the evolution in the nature of criminality in the Nation and State, resulted in a need for modernization. The FBI, with support and funding from the Bureau of Justice Statistics, undertook the redesign process, and in 1989 after years of study and testing, launched NIBRS or the new UCR. States soon began implementing the new system that collects incident-based data as opposed to summary counts and addresses a wide array of offenses and details about crime and its nature.

West Virginia responded to need to modernize crime reporting by converting from the summary based collection system to an incident-based reporting (IBR) system. The state program is known as West Virginia Incident-Based Reporting (WV-IBR). This effort was greatly aided by funding from the US Bureau of Justice Statistics and the WV Division of Criminal Justice Services (WVDCJS). In September of 1998, West Virginia became the sixteenth state to receive NIBRS certification by the FBI. As of January 1, 1999, West Virginia fully committed to IBR by only accepting data in the WV-IBR format. Full conversion and adjustment to the new system is still ongoing.

#### **Collection Design**

NIBRS and WV-IBR collects information on each single incident and arrest within 22 crime categories composed of 46 offense types (known as Group A offenses). For each occurrence known to the police within these categories, incident, offense, victim property, offender and arrestee information is sent first to the state UCR program, where it is reviewed before being forwarded to the FBI and the WV Statistical Analysis Center (SAC).

Most of the general concepts for collecting, scoring and reporting UCR data are retained in NIBRS. Unlike the historical UCR system under which data were summarized monthly, NIBRS data are sent incident by incident, or disaggregated, lending great flexibility in terms of data compilation and analysis. The design of NIBRS allows extraction of information formerly collected through the summarized system to maintain the integrity of summary UCR's long-running statistical series on crime.

#### **Implementation**

NIBRS is designed to be a byproduct of a modern automated law enforcement law enforcement information system. It is incident-based, as are law enforcement records. Because NIBRS solicits considerably more detail about each criminal incident than did summary UCR, it is necessary, however that automated records systems be established or modified to extract the needed information from police records at the local level. These local agency systems must meet both NIBRS and the state-specific requirements (WV-IBR) that address state-level criminal justice issues.

Before a local agency begins submitting data to WV-IBR and the FBI, the agency must demonstrate its ability to meet NIBRS and WV-IBR reporting requirements. All agencies whose data appear in this document have successfully demonstrated that their record systems are capable of producing reliable crime information in the NIBRS and WV-IBR format.

#### **Participation**

For various reasons, the following agencies were unable or unwilling to submit any data in 2009.

#### **Sheriff Departments:**

Calhoun County SO
Clay County SO
Lincoln County SO
Pendleton County SO

Tucker County SO Webster County SO Wetzel County SO

#### **Police Departments:**

Albright PD
Alderson PD
Anawalt PD
Anmore PD
Ansted PD
Athens PD
Barrackville PD
Bayard PD
Belle PD
Berkeley Springs PD

Bethany PD Bluefield College PD

Bluefield College PD
Bradshaw PD

Man PD
Marlinton PD
Mason PD
Masontown PD
Matewan PD
Matoka PD
McMechen PD
Mitchell Heights PD
Mount Hope PD
New Cumberland PD
New Martinsville PD

North Fork PD Parsons PD

Paw Paw PD Bramwell PD Burnsville PD Pennsboro PD Cameron PD Petersburg PD Capon Bridge PD Peterstown PD Cedar Grove PD Piedmont PD Chesapeake PD Pineville PD Chester PD Poca PD Clearview PD Pratt PD

Clendenin PD Protective Services Capital

Danville PD Rainelle PD Davy PD Reedsville PD Delbarton PD Rhodell PD Eleanor PD Richwood PD Fairview PD Ridgeley PD Farmington PD Rivesville PD Fayetteville PD Romney PD Gary PD Rowlesburg PD Gassaway PD Sistersville PD Gauley Bridge PD Smithers PD Gilbert PD Sophia PD Glasgow PD St. Marys PD

Glenville State College
Grant Town PD
Grantsville PD
Handley PD
Hartford PD
Henderson PD
Star City PD
Sutton PD
Sylvester PD
Terra Alta PD
Tridelphia PD
Henderson PD
War PD

Hundred PD Wardensville PD
Iaegar PD Webster Springs PD
Kermit PD West Liberty College
Keystone PD West Liberty PD
Kimball PD West Logan PD
Mabscott PD West Milford PD

Madison PD Whitesville PD

Several agencies reported only 6 months of data or less. Those agencies are as follows:

#### **Sheriff Departments:**

Pleasants SO Roane SO Taylor SO Tucker SO

Tyler County SO

#### **Police Departments:**

East Bank PD
Fort Gay PD
Hamlin PD
Harrisville PD
Kanawha Co Parks
Lumberport PD

Milton PD
Monongah PD
Stonewood PD
Welch PD
West Union PD
Westover PD

Mannington PD Westover PD Winfield PD

#### **METHODOLOGY**

Tables and narrative comments addressing the volume and types of criminal incidents reported to WV-IBR and the FBI in 2009 are presented throughout this document.

Criminal incidents in NIBRS are classified as crimes against persons, crimes against property and crimes against society. Incidents can involve more than one offense, victim or offender. For counting purposes, one offense is counted for each victim of *crimes against persons* (assault offenses, homicide offenses, kidnapping/abduction, and sex offenses, forcible and non-forcible). Regardless of the number of victims, one offense is counted for each distinct incident of *crimes against property* (bribery, burglary/breaking and entering, counterfeiting/forgery, destruction/damage/vandalism of property, embezzlement, extortion/blackmail, fraud offenses, larceny/theft offenses, motor vehicle theft, robbery, stolen property offenses) and *crimes against society* (drug/narcotic offenses, gambling offenses, pornography/obscene material, prostitution offenses and weapon law violations). Violent crimes are murder, forcible sex offenses, assault offenses, kidnapping/abduction and robbery. Robbery is a violent crime against property as it involves force or threat of force but its objective is to obtain money or property.

While "counting" in summary UCR was for the most part straight forward, NIBRS introduces a myriad of data aggregation or "counting" possibilities. In this document, the principles outlined in "Methods for Understanding and Analyzing NIBRS Data<sup>2</sup>" were followed. The "unit of count" varies from table to table, or even by column within tables. Explanatory notes accompany each table to clarify the method of aggregation.

IBR data are collected for 22 crime categories composed of 46 specific offenses (known as Group "A" offenses). For each offense known to police within these categories, incident, victim, property, offender and arrest information is gathered.

<sup>&</sup>lt;sup>1</sup> See Appendix 1 for offense definitions.

<sup>&</sup>lt;sup>2</sup> Yoshio Akiyama and James Nolan, "Methods for Understanding and Analyzing NIBRS Data," *Journal of Quantitative Criminology*, June 1999

# POPULATION AND NUMBER OF OFFICERS BY AGENCY 2009

County	Department Name	<u>Po</u>	pulation	# Male Officers	# Female Officers
Barbour					
	Barbour Co SO		10,986	6	0
	Belington PD		1,788	3	0
	Philippi PD		2,764	7	0
	DNR - 1 - Barbour			0	0
	FIRE MARSHAL - Barbour			0	0
	Philippi SP			5	0
		Totals:	15,538	21	0
Berkeley					
	Martinsburg SP			25	1
	BCI - Martinsburg			6	0
	Berkeley Co SO		86,526	52	2
	Martinsburg PD		16,649	40	6
	DNR - 2 - Berkeley			2	0
	FIRE MARSHAL - Berkeley			0	0
	tf Eastern Panhandle Drug & Vio			2	0
		Totals:	103,175	127	9
Boone					
	Boone Co SO		21,013	23	0
	Madison PD		2,580	5	0
	Whitesville PD		506	1	0
	DNR - 5 - Boone			1	0
	Danville PD		534	3	0
	Sylvester PD		545	2	0
	FIRE MARSHAL - Boone			0	0
	Madison SP			5	1
	Whitesville SP			4	0
		Totals:	25,178	44	1
Braxton					
	Sutton SP			6	0
	Braxton Co SO		12,332	10	0
	Gassaway PD		867	2	0
	Sutton PD		975	1	0
	Burnsville PD		463	1	0
	DNR - 3 - Braxton			2	0
	FIRE MARSHAL - Braxton			0	0
		Totals:	14,637	22	0

County Brooke	Department Name	<u>Po</u>	pulation	# Male Officers	# Female Officers
	Brooke Co SO Follansbee PD		13,477 2,839	17 7	0 0
	Wellsburg PD		2,580	6	0
	DNR - 1 - Brooke			1	0
	Bethany PD		969	0	0
	FIRE MARSHAL - Brooke Wellsburg SP			0 3	0 0
	Wellsburg Of	Totals:	19,865	34	0
Cabell		1014101	10,000	<b>.</b>	· ·
	Huntington SP			17	0
	Cabell CO SO		43,500	40	1
	Barboursville PD		3,402	17	0
	Huntington PD		48,681	93	5
	Milton PD		2,410	5	0
	Marshall Univ Police			20	2
	DNR - 5 - Cabell			3	0
	FIRE MARSHAL - Cabell			0	0
	tf Huntington Drug & Vio Crime			4	0
		Totals:	97,993	199	8
Calhoun					
	Calhoun Co SO		6,631	4	0
	Grantsville PD		528	1	0
	DNR - 6 - Calhoun			0	0
	FIRE MARSHAL - Calhoun			0	0
	Grantsville SP			3	0
		Totals:	7,159	8	0
Clay					
	Clay SP			4	0
	Clay Co SO		10,101	6	0
	DNR - 3 - Clay			2	0
	FIRE MARSHAL - Clay			0	0
		Totals:	10,101	12	0
Doddridge					
	Doddridge Co SO		6,467	5	1
	West Union PD		781	1	0
	DNR - 6 - Doddridge			1	0
	FIRE MARSHAL - Doddridge			0	0
	West Union SP			4	0
		Totals:	7,248	11	1

County Fayette	Department Name	<u>Po</u>	pulation	# Male Officers	# Female Officers
Tayette					
	Gauley Bridge SP			3	0
	Oak Hill SP			10	0
	Turnpike - Fayette			0	0
	Fayette Co SO		30,650	31	1
	Ansted PD		1,579	2	0
	Fayetteville PD		2,647	11	0
	Montgomery PD		1,919	5	0
	Mount Hope PD		1,374	3	1
	Oak Hill PD		7,176	13	1
	Smithers PD		840	4	0
	WVU Tech-Security			6	0
	DNR - 4 - Fayette			4	0
	Gauley Bridge PD		688	4	0
	FIRE MARSHAL - Fayette			0	0
		Totals:	46,873	96	3
Gilmer					
	Gilmer Co SO		5,423	5	0
	Glenville PD		1,456	3	0
	Glenville State College			2	0
	DNR - 6 - Gilmer			2	0
	FIRE MARSHAL - Gilmer			0	0
	Glenville SP			4	0
		Totals:	6,879	16	0
Grant					
	Petersburg SP			0	0
	Grant Co SO		8,962	8	0
	Petersburg PD		2,764	3	0
	DNR - 2 - Grant			2	0
	Bayard PD		287	1	0
	FIRE MARSHAL - GRANT			0	0
	tf Potomac Highland Drug & Vio			3	0
		Totals:	12,013	17	0

County Greenbrier	Department Name	Po	pulation	# Male Officers	# Female Officers
	Greenbrier Co SO Lewisburg PD Rainelle PD Ronceverte PD White Sulphur Springs PD DNR - 4 - Greenbrier FIRE MARSHAL - Greenbrier tf Greenbrier Co Drug Rainelle SP Lewisburg SP		24,934 3,528 1,469 1,504 2,286	28 11 2 5 7 2 0 0 4 9	1 0 0 0 0 0 0 0
	<b>.</b> .	Totals:	33,721	68	1
Hampshire					
	Romney SP Hampshire Co SO Romney PD DNR - 2 - Hampshire Capon Bridge PD FIRE MARSHAL - Hampshire		20,694 1,932 266	10 15 3 4 1	0 1 0 0 0
		Totals:	22,892	33	1
Hancock					
	Hancock Co SO Chester PD Weirton PD New Cumberland PD DNR - 1 - Hancock FIRE MARSHAL - Hancock tf Hancock-Brooke Drug New Cumberland SP		11,549 2,317 18,660 990	26 5 37 3 1 0 0	0 1 1 0 0 0 0
		Totals:	33,516	75	2
Hardy					
	Moorefield SP Hardy Co SO Moorefield PD Wardensville PD DNR - 2 - Hardy FIRE MARSHAL - Hardy	Takala	11,067 2,465 262	5 6 4 2 3 0	0 1 0 0 0
		Totals:	13,794	20	1

<u>County</u> Harrison	Department Name	<u>Po</u>	pulation	# Male Officers	# Female Officers
	Harrison Co SO		34,093	43	0
	Bridgeport PD		7,825	24	1
	Clarksburg PD		16,294	38	2
	Salem PD		2,035	3	0
	Shinnston PD		2,222	8	0
	Stonewood PD		1,841	2	0
	Anmoore PD		776	2	0
	Nutter Fort PD		1,619	6	0
	Lumberport PD		966	2	0
	West Milford PD		642	0	0
	DNR - 1 - Harrison			3	0
	FIRE MARSHAL - Harrison			0	0
	tf Harrison Co Drug & Vio Crime			0	0
	Bridgeport SP			14	0
		Totals:	68,313	145	3
Jackson					
	Ripley SP			3	1
	Jackson Co SO		21,067	15	0
	Ravenswood PD		3,948	10	0
	Ripley PD		3,246	9	0
	DNR - 6 - Jackson			2	0
	FIRE MARSHAL - Jackson			0	0
		Totals:	28,261	39	1
Jefferson					
	Jefferson Co SO		40,625	23	2
	Charles Town PD		4,283	14	1
	Shepherdstown PD		1,153	4	0
	Ranson PD		4,570	11	2
	Harpers Ferry PD		1,390	4	0
	DNR - 2 - Jefferson			1	0
	Shepherd University			8	1
	FIRE MARSHAL - Jefferson			0	0
	Kearneysville SP			11	0
		Totals:	52,021	76	6

<u>County</u> Kanawha	Department Name	<u>P</u> (	opulation	# Male Officers	# Female Officer
	Quincy SP			11	0
	WV State Police Hdqts			0	0
	So Charleston SP			24	1
	BCI - SO Charleston			4	0
	Turnpike - Kanawha			0	0
	CRIMES AGAINST CHILDREN UNIT			0	0
	Kanawha Co SO		94,497	95	5
	Belle PD		1,153	4	0
	Charleston PD		50,132	169	10
	Dunbar PD		7,641	13	0
	Nitro PD		6,773	13	0
	St Albans PD		10,967	21	0
	South Charleston PD		12,371	39	1
	Chesapeake PD		1,539	2	0
	Marmet PD		1,603	5	0
	East Bank PD		885	3	0
	Glasgow PD		731	3	0
	Clendenin PD		1,039	4	0
	Cedar Grove PD		801	2	0
	Pratt PD		526	1	0
	Handley PD		339	0	0
	WV STATE UNIVERSITY			8	1
	DNR - 5 - Kanawha			3	0
	FIRE MARSHAL - Kanawha			31	1
	Kanawha Co Parks			3	0
	Protective Services-Capitol			19	0
	tf Metro Drug Enforcement			15	0
		Totals:	190,997	492	19
Lewis					
	Lewis Co SO		12,968	13	0
	Weston PD		4,221	5	0
	DNR - 3 - Lewis			1	0
	FIRE MARSHAL - Lewis			0	0
	Weston SP			5	0
		Totals:	17,189	24	0
Lincoln					
	Hamlin SP			11	0
	Lincoln Co SO		21,264	7	1
	Hamlin PD		1,094	2	0
	DNR - 5 - Lincoln			2	0
	FIRE MARSHAL - LINCOLN			0	0
		Totals:	22,358	22	1

County	Department Name	<u>Po</u>	pulation	# Male Officers	# Female Officers
Logan					
	Logan Co SO		31,469	19	1
	Logan PD		1,491	8	0
	Man PD		689	4	0
	Chapmanville PD		1,107	5	0
	DNR - 5 - Logan			2	0
	West Logan PD		387	1	0
	Mitchell Heights PD		272	0	0
	FIRE MARSHAL - Logan			0	0
	tf US 119 Task Force			0	0
	Logan SP			19	0
		Totals:	35,415	58	1
Marion					
	Fairmont SP			11	0
	BCI - Fairmont			7	1
	Marion Co SO		31,032	30	1
	Fairmont PD		19,075	34	1
	Mannington PD		2,085	3	1
	Rivesville PD		910	1	0
	Monongah PD		912	1	0
	Fairview PD		445	2	0
	Farmington PD		389	1	0
	Grant Town PD		642	1	0
	DNR - 1 - Marion			5	0
	Barrackville PD		1,296	1	0
	Fairmont Campus Police			3	0
	FIRE MARSHAL - MARION			0	0
	TF3 RIVERS			0	0
		Totals:	56,786	100	4
Marshall					
	Marshall Co SO		17,782	24	0
	Benwood PD		1,430	6	0
	Cameron PD		1,080	2	0
	Glen Dale PD		1,402	5	0
	Mc Mechen PD		1,729	3	0
	Moundsville PD		9,145	17	1
	DNR - 1 - Marshall			1	0
	FIRE MARSHAL - MARSHALL			0	0
	Moundsville SP			7	0
		Totals:	32,568	65	1

County Mason	Department Name	<u>Po</u>	<u>pulation</u>	# Male Officers	# Female Officers
	Point Pleasant SP			5	0
	Mason Co SO		17,718	18	0
	Point Pleasant PD		4,401	9	0
	New Haven PD		1,512	3	0
	Mason PD		1,057	4	0
	Henderson PD		307	1	0
	Hartford PD		512	0	0
	DNR - 5 - Mason			1	0
	FIRE MARSHAL - Mason		05 505	0	0
MaDawall		Totals:	25,507	41	0
McDowell					
	Mc Dowell Co SO		16,739	15	0
	Keystone PD		363	1	0
	War PD		640	0	0
	Welch PD		2,198	10	0
	Anawalt PD		230	1	0
	Gary PD		740	1	0
	North Fork PD		417	3	0
	Davy PD		334	0	0
	Kimball PD		336	3	0
	laeger PD		290	1	0
	DNR - 4 - McDowell FIRE MARSHAL - McDOWELL			1 0	0 0
	Bradshaw PD		246	3	0
	Welch SP		240	9	0
	Welch Si	Totals:	22,533	48	<b>0</b>
		i Otais.	22,333	40	U
Mercer					
	Turnpike - Mercer			0	0
	Princeton SP			17	1
	BCI - Bluefield			2	0
	Mercer Co SO		42,065	27	0
	Athens PD		1,178	1	0
	Bluefield PD		11,018	20	1
	Princeton PD		6,217	18	1
	Matoaka PD		303	2	0
	Bramwell PD		407	1	0
	Concord College Security			6	0
	Bluefield College DNR - 4 - Mercer			2 4	0
	FIRE MARSHAL - MERCER			0	0 0
	tf So Regional Drug & Vio Crime			0	0
	a So Regional Drug & VIO Office	Totals:	61,188	1 <b>00</b>	<b>3</b>

County Mineral	Department Name	<u>Population</u>		# Male Officers	# Female Officers
	Mineral Co SO		19,866	12	0
	Keyser PD		5,242	11	1
	Piedmont PD		911	0	0
	Ridgeley PD		678	3	0
	Potomac State College Police			5	1
	DNR - 2 - Mineral			2	0
	FIRE MARSHAL - MINERAL			0	0
	Keyser SP			7	0
		Totals:	26,697	40	2
Mingo					
	Gilbert SP			3	0
	Williamson SP			6	0
	Mingo Co SO		22,011	19	0
	Gilbert PD		390	2	0
	Williamson PD		3,074	7	0
	Kermit PD		222	1	0
	Delbarton PD		431	3	0
	Matewan PD		487	1	0
	DNR - 5 - Mingo			1	0
	FIRE MARSHAL - MINGO			0	0
		Totals:	26,615	43	0
Monongalia	a				
	Monongalia Co SO		52,007	34	1
	Morgantown PD		29,716	55	3
	Star City PD		1,685	5	0
	Westover PD		4,071	7	1
	WV UNIVERSITY - POLICE			44	8
	DNR - 1 - Monongalia			2	0
	Granville PD		810	13	0
	FIRE MARSHAL - Monongalia			0	0
	tf Monongalia Valley Drug			0	0
	Morgantown SP			22	0
		Totals:	88,289	182	13
Monroe					
	Union SP			4	0
	Monroe Co SO		12,930	7	0
	Alderson PD		1,069	2	0
	Peterstown PD		491	0	0
	DNR - 4 - Monroe			1	0
	FIRE MARSHAL - MONROE			0	0
		Totals:	14,490	14	0

<b>County</b>	Department Name	<u>Po</u>	<u>pulation</u>	# Male Officers	# Female Officers
Morgan					
	Morgan Co SO		15,361	11	0
	Berkeley Springs (BATH) PD		685	2	0
	Paw Paw PD		490	1	0
	DNR - 2 - Morgan			1	0
	FIRE MARSHAL - MORGAN			0	0
	Berkeley Springs SP			5	0
		Totals:	16,536	20	0
Nicholas					
	Richwood SP			2	0
	Summersville SP			5	0
	Nicholas Co SO		20,508	23	0
	Richwood PD		2,302	5	0
	Summersville PD		3,316	15	0
	DNR - 3 - Nicholas			3	0
	FIRE MARSHAL - NICHOLAS			0	0
	tf Central WV Drug			0	0
		Totals:	26,126	53	0
Ohio					
	Ohio Co SO		10,472	27	1
	Wheeling PD		28,838	74	4
	Triadelphia PD		808	1	0
	Bethlehem PD		2,492	4	0
	West Liberty PD		1,234	0	0
	West Liberty College			5	0
	DNR - 1 - Ohio			0	0
	Clearview PD		550	0	0
	FIRE MARSHAL - OHIO tf Ohio Valley Drug & Vio Crime			0	0
	BCI - Wheeling			0 3	0 0
	Wheeling SP			5	0
		Totals:	44,394	119	5
Pendleton					
	Franklin SP			4	0
	Pendleton Co SO		7,592	4	0
	DNR - 2 - Pendleton		, <del>-</del>	2	0
	FIRE MARSHAL - PENDLETON			0	0
		Totals:	7,592	10	0

County	Department Name	<u>Pc</u>	pulation	# Male Officers	# Female Officers
<b>Pleasants</b>					
	Pleasants Co SO		5,261	5	1
	St Marys PD		1,887	4	0
	DNR - 6 - Pleasants			1	0
	FIRE MARSHAL - PLEASANTS			0	0
	St Marys SP			1	1
		Totals:	7,148	11	2
Pocahonta	S				
	Marlinton SP			6	0
	Pocahontas Co SO		7,303	8	0
	Marlinton PD		1,207	1	0
	DNR - 3 - Pocahontas			3	0
	FIRE MARSHAL - POCAHONTAS			0	0
		Totals:	8,510	18	0
Preston					
	Preston Co SO		23,882	15	1
	Kingwood PD		2,943	3	0
	Terra Alta PD		1,507	1	0
	Rowlesburg PD		615	1	0
	Masontown PD		653	1	0
	Reedsville PD		541	1	0
	DNR - 1 - Preston			2	0
	FIRE MARSHAL - PRESTON			0	0
	Albright PD		252	0	0
	Kingwood SP			6	0
		Totals:	30,393	30	1
Putnam					
	Winfield SP			7	1
	Putnam Co SO		43,285	36	2
	Hurricane PD		6,255	15	1
	Winfield PD		2,056	2	0
	Eleanor PD		1,557	2	0
	Poca PD		1,029	0	0
	DNR - 5 - Putnam			4	0
	FIRE MARSHAL - PUTNAM			0	0
		Totals:	54,182	66	4

County Raleigh	Department Name	<u>Po</u>	pulation	# Male Officers	# Female Officers
	Raleigh Co SO Beckley PD Mabscott PD		59,653 16,770 1,342	43 46 4	2 2 0
	Sophia PD		1,231	5	0
	Rhodell PD DNR - 4 - Raleigh		230	0 3	0 0
	FIRE MARSHAL - Raleigh			0	0
	tf Tri-Lateral Drug Network Team			0	0
	Turnpike - Raleigh			22	1
	Beckley SP			17	0
	BCI - Beckley			3	1
		Totals:	79,226	143	6
Randolph					
	Elkins SP			17	0
	Randolph Co SO		21,332	9	0
	Elkins PD		6,986	8	0
	DNR - 3 - Randolph			2	0
	FIRE MARSHAL - RANDOLPH			0	0
		Totals:	28,318	36	0
Ritchie					
	Ritchie Co SO		7,392	8	0
	Harrisville PD		1,825	1	0
	Pennsboro PD		1,163	1	0
	DNR - 6 - Ritchie			1	0
	FIRE MARSHAL - Ritchie			0	0
	Harrisville SP			4	0
		Totals:	10,380	15	0
Roane					
	Spencer SP			6	0
	Roane Co SO		13,111	6	0
	Spencer PD		2,171	6	0
	DNR - 6 - Roane			1	0
	FIRE MARSHAL - ROANE			0	0
		Totals:	15,282	19	0
Summers					
	Summers Co SO		10,535	6	0
	Hinton PD		2,540	10	0
	DNR - 4 - Summers			5	0
	FIRE MARSHAL - SUMMERS			0	0
	Hinton SP			4	0
		Totals:	13,075	25	0

<u>County</u> Taylor	Department Name	<u>Po</u>	pulation	# Male Officers	# Female Officers
	Grafton SP Taylor Co SO Grafton PD DNR - 1 - Taylor FIRE MARSHAL - Taylor		10,838 5,291	3 7 5 1 0	0 0 0 0
Tucker		Totals:	16,129	16	0
Tucker					
	Tucker Co SO		5,449	4	0
	Parsons PD		1,372	1	0
	DNR - 1 - Tucker			2	0
	FIRE MARSHAL - TUCKER Parsons SP			0 4	0 0
	1 4130113 01				
		Totals:	6,821	11	0
Tyler					
	Tyler Co SO		6,630	6	0
	Paden City PD		2,593	4	0
	Sistersville PD		1,420	4	0
	DNR - 6 - Tyler			1	0
	FIRE MARSHAL - TYLER			0	0
		Totals:	10,643	15	0
Upshur					
-	Upshur Co SO		18,055	11	0
	Buckhannon PD		5,477	9	1
	DNR - 3 - Upshur Co		0,	3	0
	FIRE MARSHAL - UPSHUR			0	0
	Buckhannon SP			4	0
	BCI - Buckhannon			4	0
		Totals:	23,532	31	1
Wayne					
	Wayne SP			9	0
	Wayne Co SO		30,498	21	1
	Ceredo PD		1,585	6	0
	Kenova PD		3,258	7	0
	Wayne PD		1,123	1	0
	Fort Gay PD		795	3	0
	DNR - 5 - Wayne			2	0
	FIRE MARSHAL - Wayne			0	0
		Totals:	37,259	49	1

County Webster	Department Name	Po	opulation	# Male Officers	# Female Officers
11000101	W.L., 0.00		0.004		
	Webster Co SO		8,661	6	0
	Webster Springs PD		748	3	0
	DNR - 3 - Webster FIRE MARSHAL - WEBSTER			3	0
				0 4	0 0
	Upperglade SP			4	U
		Totals:	9,409	16	0
Wetzel					
	Hundred SP			3	0
	Paden City SP			4	0
	Wetzel Co SO		8,671	10	0
	Hundred PD		322	0	0
	New Martinsville PD		5,538	10	0
	DNR - 1 - Wetzel			1	0
	FIRE MARSHAL - WETZEL			0	0
		Totals:	14,531	28	0
Wirt					
	Wirt Co SO		5,803	2	0
	DNR - 6 - Wirt			2	0
	FIRE MARSHAL - Wirt			0	0
	Elizabeth SP			3	0
		Totals:	5,803	7	0
Wood					
	Parkersburg SP			8	0
	Wood Co SO		40,947	36	2
	Parkersburg PD		31,410	61	2
	Vienna PD		10,583	18	0
	Williamstown PD		2,972	5	0
	DNR - 6 - Wood			2	0
	FIRE MARSHAL - WOOD			0	0
	tf Parkersburg Vio Crime Narc			0	0
		Totals:	85,912	130	4
Wyoming					
	Wyoming Co SO		19,833	19	0
	Mullens PD		1,574	5	0
	Pineville PD		648	3	0
	Oceana PD		1,403	4	0
	DNR - 4 - Wyoming			1	0
	FIRE MARSHAL - Wyoming			0	0
	Jesse SP			3	0
		Totals:	23,458	35	0
		<b>Grand Totals:</b>	1,814,468	3,195	105

# **Crime Rate**

# 2009

# **Barbour**

Barbour Co SO		
Offense	Offense Count	Crime Rate (per 1,000 persons)
Aggravated Assault	1	0.09
All Other Larceny	4	0.36
Burglary/Breaking & Entering	4	0.36
Credit Card/Automatic Teller Fraud	1	0.09
Destruction/Damage/Vandalism of Prope	rty 7	0.64
Drug/Narcotic Violations	17	1.55
Intimidation	1	0.09
Shoplifting	2	0.18
Simple Assault	18	1.64
Stolen Property Offenses	2	0.18
Index 0	Offense Count Co	rime Rate Population
Barbour Co SO	11	1.00 10,986
Belington PD		
Offense	Offense Count	Crime Rate (per 1,000 persons)
Aggravated Assault	7	3.91
All Other Larceny	1	0.56
Burglary/Breaking & Entering	3	1.68
Destruction/Damage/Vandalism of Prope	rty 10	5.59
Drug Equipment Violations	1	0.56
Drug/Narcotic Violations	1	0.56
Intimidation	1	0.56
Shoplifting	3	1.68
Theft From Building	2	1.12
Theft From Motor Vehicle	3	1.68
Theft of Motor Vehicle Parts/Accessories	1	0.56
Index 0 Belington PD	Offense Count Co 20	rime Rate Population 11.19 1,788
Philippi PD		
Offense	Offense Count	Crime Rate (per 1,000 persons)
All Other Larceny	1	0.36
Burglary/Breaking & Entering	4	1.45
Counterfeiting/Forgery	2	0.72

Destruction/Damage/Vandalism of Property	11	3.98
Drug/Narcotic Violations	6	2.17
False Pretenses/Swindle/Confidence Game	2	0.72
Intimidation	3	1.09
Motor Vehicle Theft	1	0.36
Sexual Assault With An Object	1	0.36
Shoplifting	8	2.89
Simple Assault	20	7.24
Statutory Rape	1	0.36
Theft From Building	13	4.70
Theft From Motor Vehicle	4	1.45
Theft of Motor Vehicle Parts/Accessories	1	0.36

Philippi PD 32 Crime Rate Population 2,764

#### Philippi SP

Offense	Offense Count	Crime Rate (per 1,000 persons)		
Aggravated Assault	14	N/A		
All Other Larceny	19	N/A		
Burglary/Breaking & Entering	28	N/A		
Destruction/Damage/Vandalism of Property	33	N/A		
Drug Equipment Violations	1	N/A		
Drug/Narcotic Violations	3	N/A		
False Pretenses/Swindle/Confidence Game	5	N/A		
Forcible Rape	1	N/A		
Impersonation	3	N/A		
Intimidation	8	N/A		
Kidnaping/Abduction	1	N/A		
Motor Vehicle Theft	4	N/A		
Pocket-picking	1	N/A		
Pornography/Obscene Material	1	N/A		
Purse-snatching	1	N/A		
Sexual Assault With An Object	1	N/A		
Simple Assault	23	N/A		
Theft From Building	8	N/A		
Theft From Motor Vehicle	2	N/A		
Theft of Motor Vehicle Parts/Accessories	7	N/A		
Weapon Law Violations	1	N/A		

Philippi SP 85 Crime Rate Population

# **BERKELEY**

### **BCI - Martinsburg**

 Offense
 Offense Count
 Crime Rate (per 1,000 persons)

 Drug/Narcotic Violations
 1
 N/A

<b>Index Offense Count</b>	Crime Rate	<b>Population</b>
•		

## **BCI - Martinsburg**

# **Berkeley Co SO**

Offense	Offense Count	Crime Rate (per 1,000 persons)
Aggravated Assault	30	0.35
All Other Larceny	300	3.47
Arson	15	0.17
Burglary/Breaking & Entering	328	3.79
Counterfeiting/Forgery	43	0.50
Credit Card/Automatic Teller Fraud	29	0.34
Destruction/Damage/Vandalism of Property	126	1.46
Drug/Narcotic Violations	83	0.96
Embezzlement	6	0.07
False Pretenses/Swindle/Confidence Game	30	0.35
Forcible Fondling	17	0.20
Forcible Rape	13	0.15
Forcible Sodomy	1	0.01
Impersonation	2	0.02
Intimidation	44	0.51
Kidnaping/Abduction	3	0.03
Motor Vehicle Theft	85	0.98
Prostitution	2	0.02
Robbery	15	0.17
Sexual Assault With An Object	2	0.02
Shoplifting	84	0.97
Simple Assault	403	4.66
Statutory Rape	2	0.02
Stolen Property Offenses	18	0.21
Theft From Building	21	0.24
Theft From Coin Operated Machine or Device	9	0.10
Theft From Motor Vehicle	262	3.03
Theft of Motor Vehicle Parts/Accessories	33	0.38
Weapon Law Violations	16	0.18

	Index Offense Count	Crime Rate	<u>Population</u>
Berkeley Co SO	1,180	13.64	86,526

# DNR - 2 - Berkeley

Offense	Offense Count	Crime Rate (per 1,000 persons)	
<b>Drug/Narcotic Violations</b>	1	N/A	
Weapon Law Violations	2	N/A	

DNR - 2 - Berkeley 0 Crime Rate Population

#### **Martinsburg PD**

OffenseOffense CountCrime Rate (per 1,000 persons)Aggravated Assault482.88

All Other Larceny	306	18.38
Arson	6	0.36
Burglary/Breaking & Entering	128	7.69
Counterfeiting/Forgery	41	2.46
Credit Card/Automatic Teller Fraud	20	1.20
Destruction/Damage/Vandalism of Property	112	6.73
Drug/Narcotic Violations	348	20.90
Embezzlement	13	0.78
False Pretenses/Swindle/Confidence Game	36	2.16
Forcible Fondling	3	0.18
Forcible Rape	5	0.30
Forcible Sodomy	2	0.12
Impersonation	2	0.12
Intimidation	25	1.50
Kidnaping/Abduction	1	0.06
Motor Vehicle Theft	40	2.40
Prostitution	1	0.06
Purse-snatching	2	0.12
Robbery	26	1.56
Sexual Assault With An Object	7	0.42
Shoplifting	509	30.57
Simple Assault	280	16.82
Stolen Property Offenses	38	2.28
Theft From Motor Vehicle	198	11.89
Theft of Motor Vehicle Parts/Accessories	16	0.96
Weapon Law Violations	35	2.10

Index Offense CountCrime RatePopulationMartinsburg PD1,27876.7616,649

# **Martinsburg SP**

Offense	Offense Count	Crime Rate (per 1,000 persons)
Aggravated Assault	58	N/A
All Other Larceny	147	N/A
Arson	8	N/A
Burglary/Breaking & Entering	209	N/A
Counterfeiting/Forgery	48	N/A
Credit Card/Automatic Teller Fraud	36	N/A
Destruction/Damage/Vandalism of Property	210	N/A
Drug/Narcotic Violations	336	N/A
Embezzlement	3	N/A
False Pretenses/Swindle/Confidence Game	56	N/A
Forcible Fondling	9	N/A
Forcible Rape	9	N/A
Forcible Sodomy	2	N/A
Impersonation	23	N/A
Incest	1	N/A
Intimidation	108	N/A

Kidnaping/Abduction	2	N/A
Motor Vehicle Theft	50	N/A
Murder and Nonnegligent Manslaughter	1	N/A
Pornography/Obscene Material	2	N/A
Robbery	11	N/A
Sexual Assault With An Object	2	N/A
Shoplifting	55	N/A
Simple Assault	199	N/A
Statutory Rape	4	N/A
Stolen Property Offenses	19	N/A
Theft From Building	23	N/A
Theft From Motor Vehicle	104	N/A
Theft of Motor Vehicle Parts/Accessories	91	N/A
Weapon Law Violations	22	N/A

Index Offense Count Crime Rate Population

Martinsburg SP

#### tf Eastern Panhandle Drug & Vio

Offense	Offense Count	Crime Rate (per 1,000 persons)
Drug Equipment Violations	2	N/A
Drug/Narcotic Violations	251	N/A
False Pretenses/Swindle/Confidence Game	1	N/A
Weapon Law Violations	1	N/A

Index Offense Count Crime Rate Population

tf Eastern Panhandle Drug & Vio

# **Boone**

#### **Boone Co SO**

Offense	Offense Count	Crime Rate (per 1,000 persons)
Aggravated Assault	24	1.14
All Other Larceny	28	1.33
Burglary/Breaking & Entering	37	1.76
Destruction/Damage/Vandalism of Property	19	0.90
Forcible Fondling	1	0.05
Forcible Rape	1	0.05
Intimidation	1	0.05
Motor Vehicle Theft	3	0.14
Shoplifting	1	0.05
Simple Assault	18	0.86

Boone Co SO Index Offense Count Orime Rate Population 21,013

#### **Madison SP**

Offense	Offense Count	Crime Rate (per 1,000 persons)
Aggravated Assault	14	N/A
All Other Larceny	50	N/A

Arson	3	N/A
Burglary/Breaking & Entering	57	N/A
Counterfeiting/Forgery	14	N/A
Destruction/Damage/Vandalism of Property	52	N/A
Drug Equipment Violations	1	N/A
Drug/Narcotic Violations	96	N/A
Embezzlement	4	N/A
False Pretenses/Swindle/Confidence Game	8	N/A
Forcible Fondling	3	N/A
Forcible Rape	3	N/A
Impersonation	3	N/A
Intimidation	31	N/A
Motor Vehicle Theft	17	N/A
Purse-snatching	1	N/A
Robbery	3	N/A
Shoplifting	25	N/A
Simple Assault	62	N/A
Stolen Property Offenses	3	N/A
Theft From Building	32	N/A
Theft From Motor Vehicle	5	N/A
Theft of Motor Vehicle Parts/Accessories	22	N/A
Weapon Law Violations	8	N/A
	-	

Index Offense Count Crime Rate Population

Madison SP 229

#### Whitesville SP

Offense	Offense Count	Crime Rate (per 1,000 persons)
Aggravated Assault	6	N/A
All Other Larceny	28	N/A
Arson	1	N/A
Burglary/Breaking & Entering	22	N/A
Counterfeiting/Forgery	2	N/A
Credit Card/Automatic Teller Fraud	1	N/A
Destruction/Damage/Vandalism of Property	8	N/A
Drug Equipment Violations	2	N/A
Drug/Narcotic Violations	22	N/A
False Pretenses/Swindle/Confidence Game	2	N/A
Intimidation	3	N/A
Motor Vehicle Theft	3	N/A
Shoplifting	1	N/A
Simple Assault	21	N/A
Stolen Property Offenses	5	N/A
Theft From Building	1	N/A
Theft From Motor Vehicle	1	N/A
Theft of Motor Vehicle Parts/Accessories	1	N/A

# **Braxton**

#### **Braxton Co SO**

Offense	Offense Count	Crime Rate (per 1,000 persons)
Aggravated Assault	9	0.73
All Other Larceny	26	2.11
Burglary/Breaking & Entering	17	1.38
Counterfeiting/Forgery	3	0.24
Destruction/Damage/Vandalism of Property	22	1.78
Drug/Narcotic Violations	19	1.54
False Pretenses/Swindle/Confidence Game	22	1.78
Forcible Fondling	1	0.08
Intimidation	4	0.32
Motor Vehicle Theft	3	0.24
Shoplifting	7	0.57
Simple Assault	4	0.32
Theft From Building	2	0.16
Theft From Motor Vehicle	2	0.16
Theft of Motor Vehicle Parts/Accessories	1	0.08
Weapon Law Violations	2	0.16

Braxton Co SO Index Offense Count 67 Crime Rate Population 12,332

#### **Sutton SP**

Offense	Offense Count	Crime Rate (per 1,000 persons)
Aggravated Assault	11	N/A
All Other Larceny	48	N/A
Burglary/Breaking & Entering	25	N/A
Counterfeiting/Forgery	8	N/A
Destruction/Damage/Vandalism of Property	73	N/A
Drug Equipment Violations	2	N/A
Drug/Narcotic Violations	59	N/A
False Pretenses/Swindle/Confidence Game	5	N/A
Forcible Rape	1	N/A
Forcible Sodomy	2	N/A
Intimidation	2	N/A
Motor Vehicle Theft	11	N/A
Murder and Nonnegligent Manslaughter	1	N/A
Pocket-picking	1	N/A
Shoplifting	1	N/A
Simple Assault	27	N/A
Stolen Property Offenses	3	N/A
Theft From Building	33	N/A

Theft From Coin Operated Machine or Device	2	N/A
Theft From Motor Vehicle	19	N/A
Theft of Motor Vehicle Parts/Accessories	6	N/A
Weapon Law Violations	7	N/A

<u>Index Offense Count</u> <u>Crime Rate</u> <u>Population</u> 159

Sutton SP 15

# **Brooke**

#### **Brooke Co SO**

Offense	Offense Count	Crime Rate (per 1,000 persons)
Aggravated Assault	4	0.30
All Other Larceny	36	2.67
Arson	3	0.22
Burglary/Breaking & Entering	63	4.67
Counterfeiting/Forgery	4	0.30
Credit Card/Automatic Teller Fraud	1	0.07
Destruction/Damage/Vandalism of Property	38	2.82
Drug/Narcotic Violations	3	0.22
False Pretenses/Swindle/Confidence Game	8	0.59
Forcible Fondling	1	0.07
Forcible Rape	2	0.15
Impersonation	3	0.22
Intimidation	9	0.67
Motor Vehicle Theft	10	0.74
Robbery	1	0.07
Simple Assault	42	3.12
Statutory Rape	1	0.07
Stolen Property Offenses	4	0.30
Theft From Building	4	0.30
Theft From Motor Vehicle	13	0.96
Theft of Motor Vehicle Parts/Accessories	2	0.15

Brooke Co SO 135 Crime Rate Population 13,477

#### **Follansbee PD**

Offense	Offense Count	Crime Rate (per 1,000 persons)
Aggravated Assault	6	2.11
All Other Larceny	2	0.70
Arson	1	0.35
Burglary/Breaking & Entering	8	2.82
Counterfeiting/Forgery	2	0.70
Destruction/Damage/Vandalism of Property	6	2.11
Drug/Narcotic Violations	19	6.69
False Pretenses/Swindle/Confidence Game	4	1.41
Intimidation	3	1.06

Purse-snatching	1	0.35
Shoplifting	3	1.06
Simple Assault	18	6.34
Theft From Building	6	2.11
Theft From Motor Vehicle	6	2.11
Weapon Law Violations	1	0.35

Follansbee PD Index Offense Count 2 Crime Rate 2 Population 2,839

# **Wellsburg PD**

Offense	Offense Count	Crime Rate (per 1,000 persons)
Aggravated Assault	4	1.55
All Other Larceny	18	6.98
Arson	1	0.39
Burglary/Breaking & Entering	8	3.10
Counterfeiting/Forgery	1	0.39
Destruction/Damage/Vandalism of Property	16	6.20
Drug/Narcotic Violations	12	4.65
False Pretenses/Swindle/Confidence Game	7	2.71
Forcible Fondling	1	0.39
Impersonation	1	0.39
Intimidation	9	3.49
Kidnaping/Abduction	1	0.39
Motor Vehicle Theft	3	1.16
Robbery	2	0.78
Shoplifting	9	3.49
Simple Assault	23	8.91
Theft From Motor Vehicle	1	0.39
Weapon Law Violations	2	0.78

Index Offense CountCrime RatePopulationWellsburg PD4517.442,580

# Wellsburg SP

Offense	Offense Count	Crime Rate (per 1,000 persons)
Aggravated Assault	2	N/A
All Other Larceny	6	N/A
Arson	1	N/A
Burglary/Breaking & Entering	6	N/A
Counterfeiting/Forgery	1	N/A
Destruction/Damage/Vandalism of Property	7	N/A
Drug/Narcotic Violations	9	N/A
False Pretenses/Swindle/Confidence Game	6	N/A
Forcible Fondling	2	N/A
Forcible Rape	2	N/A
Impersonation	2	N/A
Intimidation	6	N/A
Kidnaping/Abduction	1	N/A

Pornography/Obscene Material	1	N/A
Sexual Assault With An Object	3	N/A
Simple Assault	8	N/A
Theft of Motor Vehicle Parts/Accessories	4	N/A

Index Offense Count 20 Crime Rate Population

Wellsburg SP

# **Cabell**

#### **Barboursville PD**

Aggravated Assault       2       0.59         All Other Larceny       51       14.99         Arson       1       0.29         Burglary/Breaking & Entering       39       11.46         Counterfeiting/Forgery       7       2.06         Credit Card/Automatic Teller Fraud       10       2.94         Destruction/Damage/Vandalism of Property       67       19.69         Drug Equipment Violations       2       0.59         Drug/Narcotic Violations       40       11.76         Embezzlement       21       6.17         False Pretenses/Swindle/Confidence Game       11       3.23         Forcible Fondling       1       0.29         Intimidation       6       1.76         Motor Vehicle Theft       6       1.76         Robbery       1       0.29	Offense	Offense Count	Crime Rate (per 1,000 persons)
Arson 1 0.29 Burglary/Breaking & Entering 39 11.46 Counterfeiting/Forgery 7 2.06 Credit Card/Automatic Teller Fraud 10 2.94 Destruction/Damage/Vandalism of Property 67 19.69 Drug Equipment Violations 2 0.59 Drug/Narcotic Violations 40 11.76 Embezzlement 21 6.17 False Pretenses/Swindle/Confidence Game 11 3.23 Forcible Fondling 1 0.29 Intimidation 6 1.76 Motor Vehicle Theft 6 1.76	Aggravated Assault	2	0.59
Burglary/Breaking & Entering 39 11.46 Counterfeiting/Forgery 7 2.06 Credit Card/Automatic Teller Fraud 10 2.94 Destruction/Damage/Vandalism of Property 67 19.69 Drug Equipment Violations 2 0.59 Drug/Narcotic Violations 40 11.76 Embezzlement 21 6.17 False Pretenses/Swindle/Confidence Game 11 3.23 Forcible Fondling 1 0.29 Intimidation 6 1.76 Motor Vehicle Theft 6 1.76	All Other Larceny	51	14.99
Counterfeiting/Forgery 7 2.06 Credit Card/Automatic Teller Fraud 10 2.94 Destruction/Damage/Vandalism of Property 67 19.69 Drug Equipment Violations 2 0.59 Drug/Narcotic Violations 40 11.76 Embezzlement 21 6.17 False Pretenses/Swindle/Confidence Game 11 3.23 Forcible Fondling 1 0.29 Intimidation 6 1.76 Motor Vehicle Theft 6 1.76	Arson	1	0.29
Credit Card/Automatic Teller Fraud 10 2.94  Destruction/Damage/Vandalism of Property 67 19.69  Drug Equipment Violations 2 0.59  Drug/Narcotic Violations 40 11.76  Embezzlement 21 6.17  False Pretenses/Swindle/Confidence Game 11 3.23  Forcible Fondling 1 0.29  Intimidation 6 1.76  Motor Vehicle Theft 6 1.76	Burglary/Breaking & Entering	39	11.46
Destruction/Damage/Vandalism of Property 67 19.69 Drug Equipment Violations 2 0.59 Drug/Narcotic Violations 40 11.76 Embezzlement 21 6.17 False Pretenses/Swindle/Confidence Game 11 3.23 Forcible Fondling 1 0.29 Intimidation 6 1.76 Motor Vehicle Theft 6 1.76	Counterfeiting/Forgery	7	2.06
Drug Equipment Violations 2 0.59 Drug/Narcotic Violations 40 11.76 Embezzlement 21 6.17 False Pretenses/Swindle/Confidence Game 11 3.23 Forcible Fondling 1 0.29 Intimidation 6 1.76 Motor Vehicle Theft 6 1.76	Credit Card/Automatic Teller Fraud	10	2.94
Drug/Narcotic Violations 40 11.76 Embezzlement 21 6.17 False Pretenses/Swindle/Confidence Game 11 3.23 Forcible Fondling 1 0.29 Intimidation 6 1.76 Motor Vehicle Theft 6 1.76	Destruction/Damage/Vandalism of Property	67	19.69
Embezzlement 21 6.17 False Pretenses/Swindle/Confidence Game 11 3.23 Forcible Fondling 1 0.29 Intimidation 6 1.76 Motor Vehicle Theft 6 1.76	Drug Equipment Violations	2	0.59
False Pretenses/Swindle/Confidence Game 11 3.23 Forcible Fondling 1 0.29 Intimidation 6 1.76 Motor Vehicle Theft 6 1.76	Drug/Narcotic Violations	40	11.76
Forcible Fondling 1 0.29 Intimidation 6 1.76 Motor Vehicle Theft 6 1.76	Embezzlement	21	6.17
Intimidation 6 1.76 Motor Vehicle Theft 6 1.76	False Pretenses/Swindle/Confidence Game	11	3.23
Motor Vehicle Theft 6 1.76	Forcible Fondling	1	0.29
Deblam:	Intimidation	6	1.76
Robbery 1 0.29	Motor Vehicle Theft	6	1.76
	Robbery	1	0.29
Shoplifting 333 97.88	Shoplifting	333	97.88
Simple Assault 67 19.69	Simple Assault	67	19.69
Stolen Property Offenses 4 1.18	Stolen Property Offenses	4	1.18
Theft From Building 15 4.41	Theft From Building	15	4.41
Theft From Motor Vehicle 26 7.64	Theft From Motor Vehicle	26	7.64
Theft of Motor Vehicle Parts/Accessories 20 5.88		20	5.88
Weapon Law Violations 7 2.06	Weapon Law Violations	7	2.06

Barboursville PD Index Offense Count 493 Crime Rate Population 3,402

#### **Cabell CO SO**

Offense	Offense Count	Crime Rate (per 1,000 persons)
Aggravated Assault	23	0.53
All Other Larceny	269	6.18
Arson	3	0.07
Burglary/Breaking & Entering	339	7.79
Counterfeiting/Forgery	22	0.51
Credit Card/Automatic Teller Fraud	28	0.64
Destruction/Damage/Vandalism of Property	424	9.75
Drug/Narcotic Violations	120	2.76

Embezzlement	3	0.07
False Pretenses/Swindle/Confidence Game	25	0.57
Forcible Fondling	14	0.32
Forcible Rape	10	0.23
Forcible Sodomy	1	0.02
Impersonation	10	0.23
Incest	1	0.02
Intimidation	3	0.07
Kidnaping/Abduction	3	0.07
Motor Vehicle Theft	65	1.49
Purse-snatching	4	0.09
Robbery	17	0.39
Shoplifting	104	2.39
Simple Assault	373	8.57
Statutory Rape	2	0.05
Stolen Property Offenses	13	0.30
Theft From Building	1	0.02
Theft From Motor Vehicle	208	4.78
Theft of Motor Vehicle Parts/Accessories	27	0.62
Weapon Law Violations	17	0.39

Cabell CO SOIndex Offense Count<br/>1,067Crime Rate<br/>24.53Population<br/>43,500

#### **DNR - 5 - Cabell**

Offense	Offense Count	Crime Rate (per 1,000 persons)
Drug/Narcotic Violations	1	N/A
Weapon Law Violations	1	N/A

DNR - 5 - Cabell 0 Crime Rate Population

# **Huntington PD**

Offense	Offense Count	Crime Rate (per 1,000 persons)
Aggravated Assault	91	1.87
All Other Larceny	858	17.62
Arson	16	0.33
Burglary/Breaking & Entering	771	15.84
Counterfeiting/Forgery	43	0.88
Credit Card/Automatic Teller Fraud	4	0.08
<b>Destruction/Damage/Vandalism of Property</b>	694	14.26
Drug/Narcotic Violations	233	4.79
Embezzlement	22	0.45
False Pretenses/Swindle/Confidence Game	138	2.83
Forcible Fondling	13	0.27
Forcible Rape	26	0.53
Forcible Sodomy	1	0.02
Intimidation	1	0.02
Kidnaping/Abduction	5	0.10

Motor Vehicle Theft	147	3.02
Murder and Nonnegligent Manslaughter	4	0.08
Prostitution	59	1.21
Purse-snatching	1	0.02
Robbery	126	2.59
Sexual Assault With An Object	11	0.23
Shoplifting	43	0.88
Simple Assault	749	15.39
Theft From Building	17	0.35
Theft From Coin Operated Machine or Device	1	0.02
Theft From Motor Vehicle	541	11.11
Weapon Law Violations	14	0.29

Index Offense CountCrime RatePopulationHuntington PD2,62653.9448,681

# **Huntington SP**

riditington or		
Offense	Offense Count	Crime Rate (per 1,000 persons)
Aggravated Assault	10	N/A
All Other Larceny	136	N/A
Assisting or Promoting Prostitution	1	N/A
Burglary/Breaking & Entering	116	N/A
Counterfeiting/Forgery	27	N/A
Credit Card/Automatic Teller Fraud	25	N/A
Destruction/Damage/Vandalism of Property	120	N/A
Drug Equipment Violations	1	N/A
Drug/Narcotic Violations	156	N/A
Embezzlement	11	N/A
Extortion/Blackmail	1	N/A
False Pretenses/Swindle/Confidence Game	30	N/A
Forcible Fondling	1	N/A
Forcible Rape	5	N/A
Forcible Sodomy	1	N/A
Impersonation	11	N/A
Incest	1	N/A
Intimidation	19	N/A
Motor Vehicle Theft	32	N/A
Pornography/Obscene Material	1	N/A
Prostitution	2	N/A
Purse-snatching	9	N/A
Robbery	9	N/A
Shoplifting	192	N/A
Simple Assault	105	N/A
Stolen Property Offenses	2	N/A
Theft From Building	4	N/A
Theft From Motor Vehicle	38	N/A
Theft of Motor Vehicle Parts/Accessories	90	N/A
Weapon Law Violations	11	N/A

Huntington SP	Index Offense Count 641	Crime Rate	<u>Population</u>
Marshall Univ Police			

Offense	Offense Count	Crime Rate (per 1,000 persons)
Aggravated Assault	3	N/A
All Other Larceny	7	N/A
Burglary/Breaking & Entering	8	N/A
Credit Card/Automatic Teller Fraud	1	N/A
Destruction/Damage/Vandalism of Property	52	N/A
Drug Equipment Violations	1	N/A
Drug/Narcotic Violations	31	N/A
False Pretenses/Swindle/Confidence Game	3	N/A
Intimidation	23	N/A
Kidnaping/Abduction	1	N/A
Robbery	3	N/A
Shoplifting	11	N/A
Simple Assault	13	N/A
Stolen Property Offenses	5	N/A
Theft From Building	100	N/A
Theft From Coin Operated Machine or Device	<sup>6</sup> 1	N/A
Theft From Motor Vehicle	21	N/A
Theft of Motor Vehicle Parts/Accessories	4	N/A
Weapon Law Violations	2	N/A

Index Offense Count Crime Rate Population
Marshall Univ Police 158

#### **Milton PD**

Offense	Offense Count	Crime Rate (per 1,000 persons)
Aggravated Assault	4	1.66
All Other Larceny	14	5.81
Burglary/Breaking & Entering	14	5.81
Destruction/Damage/Vandalism of Property	5	2.07
Drug/Narcotic Violations	1	0.41
Forcible Rape	1	0.41
Intimidation	1	0.41
Shoplifting	6	2.49
Simple Assault	10	4.15
Theft From Building	1	0.41
Theft From Motor Vehicle	3	1.24

Index Offense CountCrime RatePopulationMilton PD4317.842,410

# tf Huntington Drug & Vio Crime

Offense	Offense Count	Crime Rate (per 1,000 persons)
Drug/Narcotic Violations	44	N/A
Weapon Law Violations	4	N/A

0

### Calhoun

#### **Grantsville SP**

Offense	Offense Count	Crime Rate (per 1,000 persons)
Aggravated Assault	6	N/A
All Other Larceny	25	N/A
Arson	1	N/A
Burglary/Breaking & Entering	26	N/A
Counterfeiting/Forgery	8	N/A
Destruction/Damage/Vandalism of Property	36	N/A
Drug Equipment Violations	1	N/A
Drug/Narcotic Violations	27	N/A
Embezzlement	1	N/A
False Pretenses/Swindle/Confidence Game	4	N/A
Forcible Fondling	3	N/A
Intimidation	3	N/A
Motor Vehicle Theft	3	N/A
Murder and Nonnegligent Manslaughter	1	N/A
Pornography/Obscene Material	1	N/A
Robbery	2	N/A
Simple Assault	24	N/A
Stolen Property Offenses	1	N/A
Theft From Building	2	N/A
Theft From Motor Vehicle	5	N/A
Theft of Motor Vehicle Parts/Accessories	3	N/A
Weapon Law Violations	6	N/A

**Index Offense Count Crime Rate Population** 

**Grantsville SP** 73

### Clay SP

Offense	Offense Count	Crime Rate (per 1,000 persons)
Aggravated Assault	10	N/A
All Other Larceny	21	N/A
Arson	2	N/A
Burglary/Breaking & Entering	35	N/A
Counterfeiting/Forgery	4	N/A
Destruction/Damage/Vandalism of Property	21	N/A
Drug Equipment Violations	1	N/A
Drug/Narcotic Violations	14	N/A
False Pretenses/Swindle/Confidence Game	5	N/A
Forcible Fondling	2	N/A

Impersonation	1	N/A
Intimidation	4	N/A
Kidnaping/Abduction	1	N/A
Motor Vehicle Theft	12	N/A
Sexual Assault With An Object	1	N/A
Shoplifting	1	N/A
Simple Assault	36	N/A
Stolen Property Offenses	2	N/A
Theft From Coin Operated Machine or Device	2	N/A
Theft From Motor Vehicle	3	N/A
Theft of Motor Vehicle Parts/Accessories	9	N/A
Weapon Law Violations	3	N/A

Index Offense Count 93 Crime Rate Population

Clay SP 93

### **Doddridae**

#### **DNR - 6 - Doddridge**

Offense	Offense Count	Crime Rate (per 1,000 persons)
Weapon Law Violations	1	N/A

Index Offense Count Crime Rate Population

DNR - 6 - Doddridge

#### **Doddridge Co SO**

Offense	Offense Count	Crime Rate (per 1,000 persons)
All Other Larceny	5	0.77
Burglary/Breaking & Entering	3	0.46
Destruction/Damage/Vandalism of Property	6	0.93
Forcible Fondling	1	0.15
Intimidation	4	0.62
Shoplifting	1	0.15
Simple Assault	8	1.24
Theft From Building	1	0.15
Weapon Law Violations	1	0.15

Index Offense CountCrime RatePopulationDoddridge Co SO101.556,467

#### **West Union PD**

Offense	Offense Count	Crime Rate (per 1,000 persons)
All Other Larceny	2	2.56
Burglary/Breaking & Entering	1	1.28
Destruction/Damage/Vandalism of Property	2	2.56
Intimidation	2	2.56
Purse-snatching	1	1.28
Simple Assault	2	2.56

	ndex Offense Count	Crime Rate Population	
West Union PD	4	5.12 781	
West Union SP			
Offense	Offense Co	unt Crime Rate (per 1,000 pe	ersons)
Aggravated Assault	6	N/A	
All Other Larceny	5	N/A	
Burglary/Breaking & Entering	11	N/A	
Counterfeiting/Forgery	2	N/A	
Destruction/Damage/Vandalism of	Property <sub>14</sub>	N/A	
Drug/Narcotic Violations	12	N/A	
False Pretenses/Swindle/Confiden	ce Game 3	N/A	
Forcible Fondling	4	N/A	
Forcible Rape	2	N/A	
Intimidation	6	N/A	
Motor Vehicle Theft	3	N/A	
Murder and Nonnegligent Manslau		N/A	
Pocket-picking	1	N/A	
Sexual Assault With An Object	2	N/A	
Simple Assault	22	N/A	
Stolen Property Offenses	1	N/A	
Theft From Building	6	N/A	
Theft From Motor Vehicle	4	N/A	
Theft of Motor Vehicle Parts/Acces	<del>-</del>	N/A	
Weapon Law Violations	1	N/A	
	ndex Offense Count 41	Crime Rate Population	
Favette DNR - 4 - Fayette			
Offense	Offense Co	unt Crime Rate (per 1,000 pe	ersons)
Weapon Law Violations	2	N/A	
<u>I</u> DNR - 4 - Fayette	ndex Offense Count 0	Crime Rate Population	
Fayette Co SO			
Offense	Offense Co	unt Crime Rate (per 1,000 pe	reone)
Aggravated Assault			130113)
All Other Larceny	41	1.34	
Arson	125	4.08	
Burglary/Breaking & Entering	8	0.26	
Counterfeiting/Forgery	156	5.09	
Credit Card/Automatic Teller Frauc	15	0.49	
Destruction/Damage/Vandalism of	D	0.07	
Drug/Nergetic Violetiens	Property 146	4.76	

0.95

0.10

29

3

**Drug/Narcotic Violations** 

**Embezzlement** 

False Pretenses/Swindle/Confidence Game	23	0.75
Forcible Fondling	15	0.49
Forcible Rape	14	0.46
Forcible Sodomy	1	0.03
Impersonation	1	0.03
Intimidation	40	1.31
Kidnaping/Abduction	3	0.10
Motor Vehicle Theft	34	1.11
Murder and Nonnegligent Manslaughter	4	0.13
Pornography/Obscene Material	2	0.07
Robbery	6	0.20
Shoplifting	3	0.10
Simple Assault	190	6.20
Stolen Property Offenses	3	0.10
Theft From Motor Vehicle	37	1.21
Theft of Motor Vehicle Parts/Accessories	16	0.52
Weapon Law Violations	15	0.49

Fayette Co SO Index Offense Count 436 Crime Rate 700 Population 30,650

# Gauley Bridge SP

Offense	Offense Count	Crime Rate (per 1,000 persons)
Aggravated Assault	2	N/A
All Other Larceny	9	N/A
Arson	1	N/A
Burglary/Breaking & Entering	5	N/A
Counterfeiting/Forgery	3	N/A
Credit Card/Automatic Teller Fraud	1	N/A
Destruction/Damage/Vandalism of Property	10	N/A
Drug/Narcotic Violations	2	N/A
Embezzlement	1	N/A
False Pretenses/Swindle/Confidence Game	2	N/A
Forcible Rape	1	N/A
Simple Assault	10	N/A
Stolen Property Offenses	1	N/A
Theft From Motor Vehicle	4	N/A
Theft of Motor Vehicle Parts/Accessories	1	N/A

Index Offense Count 22 Crime Rate Population

Gauley Bridge SP 2

### **Montgomery PD**

Offense	Offense Count	Crime Rate (per 1,000 persons)
All Other Larceny	13	6.77
Burglary/Breaking & Entering	11	5.73
Destruction/Damage/Vandalism of Property	26	13.55
Drug Equipment Violations	1	0.52
Motor Vehicle Theft	2	1.04

Robbery	2	1.04
Shoplifting	6	3.13
Simple Assault	7	3.65
Theft From Building	3	1.56
Theft From Motor Vehicle	13	6.77
Weapon Law Violations	1	0.52

Index Offense CountCrime RatePopulationMontgomery PD5026.061,919

#### Oak Hill PD

Offense	Offense Count	Crime Rate (per 1,000 persons)
Aggravated Assault	13	1.81
All Other Larceny	87	12.12
Arson	1	0.14
Burglary/Breaking & Entering	53	7.39
Counterfeiting/Forgery	7	0.98
Destruction/Damage/Vandalism of Property	86	11.98
Drug Equipment Violations	2	0.28
Drug/Narcotic Violations	25	3.48
Embezzlement	1	0.14
False Pretenses/Swindle/Confidence Game	2	0.28
Forcible Fondling	1	0.14
Impersonation	3	0.42
Intimidation	10	1.39
Motor Vehicle Theft	8	1.11
Murder and Nonnegligent Manslaughter	2	0.28
Purse-snatching	1	0.14
Robbery	1	0.14
Shoplifting	23	3.21
Simple Assault	78	10.87
Theft From Building	23	3.21
Theft From Coin Operated Machine or Device	€ 1	0.14
Theft From Motor Vehicle	22	3.07
Theft of Motor Vehicle Parts/Accessories	7	0.98
Weapon Law Violations	7	0.98

Oak Hill PDIndex Offense Count<br/>241Crime Rate<br/>33.58Population<br/>7,176

#### Oak Hill SP

Offense	Offense Count	Crime Rate (per 1,000 persons)
Aggravated Assault	6	N/A
All Other Larceny	36	N/A
Arson	1	N/A
Burglary/Breaking & Entering	34	N/A
Counterfeiting/Forgery	14	N/A
Credit Card/Automatic Teller Fraud	5	N/A
Destruction/Damage/Vandalism of Property	36	N/A

Drug Equipment Violations	1	N/A
Drug/Narcotic Violations	90	N/A
Embezzlement	1	N/A
False Pretenses/Swindle/Confidence Game	10	N/A
Forcible Fondling	3	N/A
Forcible Rape	1	N/A
Forcible Sodomy	1	N/A
Impersonation	1	N/A
Intimidation	16	N/A
Motor Vehicle Theft	6	N/A
Pornography/Obscene Material	1	N/A
Shoplifting	1	N/A
Simple Assault	27	N/A
Stolen Property Offenses	2	N/A
Theft From Building	5	N/A
Theft From Coin Operated Machine or Device	1	N/A
Theft From Motor Vehicle	45	N/A
Weapon Law Violations	3	N/A

Oak Hill SP 135

#### **Turnpike - Fayette**

Offense	Offense Count	Crime Rate (per 1,000 persons)
Destruction/Damage/Vandalism of Property	1	N/A
Drug/Narcotic Violations	1	N/A
Intimidation	1	N/A
Theft From Motor Vehicle	1	N/A

Turnpike - Fayette

#### **WVU Tech-Security**

Offense	Offense Count	Crime Rate (per 1,000 persons)
Aggravated Assault	3	N/A
All Other Larceny	22	N/A
Burglary/Breaking & Entering	4	N/A
Destruction/Damage/Vandalism of Property	8	N/A
Forcible Rape	1	N/A
Simple Assault	5	N/A
Theft From Building	1	N/A
Theft From Motor Vehicle	3	N/A

WVU Tech-Security 34

### **Gilmer**

#### **Gilmer Co SO**

Offense Count Crime Rate (per 1,000 persons)

Aggravated Assault	3	0.55
All Other Larceny	11	2.03
Arson	1	0.18
Burglary/Breaking & Entering	3	0.55
Destruction/Damage/Vandalism of Property	5	0.92
Intimidation	3	0.55
Pornography/Obscene Material	1	0.18
Simple Assault	2	0.37
Theft From Building	1	0.18

	Index Offense Count	Crime Rate	<u>Population</u>
Gilmer Co SO	18	3.32	5,423

### Glenville PD

Offense	Offense Count	Crime Rate (per 1,000 persons)
All Other Larceny	5	3.43
Arson	2	1.37
Burglary/Breaking & Entering	3	2.06
Destruction/Damage/Vandalism of Property	8	5.49
Motor Vehicle Theft	2	1.37
Shoplifting	2	1.37
Simple Assault	6	4.12
Theft From Building	1	0.69
Theft From Coin Operated Machine or Device	<sup>6</sup> 1	0.69
Theft From Motor Vehicle	5	3.43
Theft of Motor Vehicle Parts/Accessories	1	0.69
Weapon Law Violations	2	1.37

	<b>Index Offense Count</b>	Crime Rate	<b>Population</b>
Glenville PD	20	13.74	1.456

### Glenville SP

Offense	Offense Count	Crime Rate (per 1,000 persons)
Aggravated Assault	16	N/A
All Other Larceny	26	N/A
Burglary/Breaking & Entering	20	N/A
Counterfeiting/Forgery	4	N/A
<b>Destruction/Damage/Vandalism of Property</b>	21	N/A
Drug Equipment Violations	1	N/A
Drug/Narcotic Violations	36	N/A
Embezzlement	1	N/A
False Pretenses/Swindle/Confidence Game	7	N/A
Forcible Fondling	1	N/A
Intimidation	33	N/A
Motor Vehicle Theft	2	N/A
Shoplifting	1	N/A
Simple Assault	14	N/A
Stolen Property Offenses	1	N/A
Theft From Building	1	N/A

**Theft From Motor Vehicle** N/A Theft of Motor Vehicle Parts/Accessories 8 N/A

**Crime Rate Population Index Offense Count** 78

Glenville SP

**Grant** 

DNR - 2 - Grant

Offense Offense Count Crime Rate (per 1,000 persons)

**Drug/Narcotic Violations** 3 N/A

> **Index Offense Count Crime Rate Population**

DNR - 2 - Grant

**Grant Co SO** 

Offense	Offense Count	Crime Rate (per 1,000 persons)
Aggravated Assault	13	1.45
All Other Larceny	9	1.00
Burglary/Breaking & Entering	19	2.12
Counterfeiting/Forgery	3	0.33
Destruction/Damage/Vandalism of Property	24	2.68
Drug/Narcotic Violations	15	1.67
False Pretenses/Swindle/Confidence Game	5	0.56
Forcible Fondling	1	0.11
Impersonation	2	0.22
Intimidation	7	0.78
Motor Vehicle Theft	1	0.11
Shoplifting	5	0.56
Simple Assault	26	2.90
Theft From Building	17	1.90
Theft From Motor Vehicle	6	0.67
Weapon Law Violations	2	0.22

**Population Index Offense Count Crime Rate Grant Co SO** 7.81 8,962 70

**Petersburg SP** 

Offense Count	Crime Rate (per 1,000 persons)
6	N/A
14	N/A
1	N/A
19	N/A
1	N/A
38	N/A
24	N/A
1	N/A
12	N/A
5	N/A
1	N/A
	6 14 1 19 1 38 24 1 12 5

1	N/A
1	N/A
21	N/A
3	N/A
1	N/A
1	N/A
2	N/A
29	N/A
1	N/A
1	N/A
3	N/A
1	N/A
	1 21 3 1 1 2 29 1

Index Offense Count Crime Rate Population

Petersburg SP 50

#### tf Potomac Highland Drug & Vio

OffenseOffense CountCrime Rate (per 1,000 persons)Drug/Narcotic Violations45N/A

tf Potomac Highland Drug & Vio 0

### <u>Greenbrier</u>

#### **Greenbrier Co SO**

Offense	Offense Count	Crime Rate (per 1,000 persons)
Aggravated Assault	13	0.52
All Other Larceny	26	1.04
Arson	1	0.04
Burglary/Breaking & Entering	39	1.56
Counterfeiting/Forgery	2	0.08
Destruction/Damage/Vandalism of Property	40	1.60
Drug/Narcotic Violations	17	0.68
Extortion/Blackmail	1	0.04
False Pretenses/Swindle/Confidence Game	5	0.20
Forcible Fondling	2	0.08
Forcible Rape	1	0.04
Intimidation	16	0.64
Motor Vehicle Theft	4	0.16
Robbery	2	0.08
Shoplifting	7	0.28
Simple Assault	71	2.85
Theft From Building	9	0.36
Theft From Motor Vehicle	11	0.44
Theft of Motor Vehicle Parts/Accessories	2	0.08
Weapon Law Violations	3	0.12

	<b>Index Offense Count</b>	Crime Rate	<b>Population</b>
Greenbrier Co SO	114	4.57	24,934

### Lewisburg PD

Offense	Offense Count	Crime Rate (per 1,000 persons)
Aggravated Assault	1	0.28
All Other Larceny	10	2.83
Burglary/Breaking & Entering	3	0.85
Counterfeiting/Forgery	2	0.57
Destruction/Damage/Vandalism of Property	1	0.28
Drug/Narcotic Violations	5	1.42
Embezzlement	1	0.28
False Pretenses/Swindle/Confidence Game	8	2.27
Forcible Fondling	2	0.57
Impersonation	1	0.28
Intimidation	2	0.57
Shoplifting	65	18.42
Simple Assault	12	3.40
Theft From Building	2	0.57
Theft From Motor Vehicle	4	1.13

Index Offense CountCrime RatePopulationLewisburg PD8524.093,528

### Lewisburg SP

Offense	Offense Count	Crime Rate (per 1,000 persons)
Aggravated Assault	5	N/A
All Other Larceny	50	N/A
Arson	1	N/A
Burglary/Breaking & Entering	28	N/A
Counterfeiting/Forgery	15	N/A
Credit Card/Automatic Teller Fraud	2	N/A
Destruction/Damage/Vandalism of Property	29	N/A
Drug/Narcotic Violations	41	N/A
Embezzlement	7	N/A
False Pretenses/Swindle/Confidence Game	15	N/A
Forcible Fondling	2	N/A
Forcible Rape	2	N/A
Forcible Sodomy	1	N/A
Impersonation	4	N/A
Intimidation	11	N/A
Motor Vehicle Theft	8	N/A
Robbery	1	N/A
Sexual Assault With An Object	1	N/A
Shoplifting	11	N/A
Simple Assault	38	N/A
Statutory Rape	1	N/A
Stolen Property Offenses	1	N/A

Theft From Building		1		N/A
Theft From Motor Vehicle		5		N/A
Weapon Law Violations		1		N/A
Lewisburg SP	Index Offen 111	se Count	Crime Rate	<u>Population</u>
Rainelle SP				
Offense	(	Offense Cou	ınt Crime F	Rate (per 1,000 persons)
Aggravated Assault	-	1		N/A
All Other Larceny		26		N/A
Burglary/Breaking & Entering		15		N/A
Counterfeiting/Forgery		1		N/A
Credit Card/Automatic Teller Frau	ıd	1		N/A
Destruction/Damage/Vandalism o	f Property	17		N/A
Drug/Narcotic Violations		13		N/A
False Pretenses/Swindle/Confide	nce Game	1		N/A
Intimidation		1		N/A
Motor Vehicle Theft		3		N/A
Shoplifting		5		N/A
Simple Assault		9		N/A
Stolen Property Offenses		1		N/A
Theft From Building		1		N/A
Theft of Motor Vehicle Parts/Acce	essories	9		N/A
Weapon Law Violations		1		N/A
•				
Rainelle SP	Index Offen 60	se Count	Crime Rate	<u>Population</u>
	00			
Ronceverte PD				
Offense	_	Offense Cou	ınt Crime F	Rate (per 1,000 persons)
Aggravated Assault		4	2.	.66
All Other Larceny		4	2.	.66
Burglary/Breaking & Entering		3	1.	.99
Counterfeiting/Forgery		1	0.	.66
Destruction/Damage/Vandalism of	f Property	9	5.	.98
Drug Equipment Violations		2	1.	.33
Drug/Narcotic Violations		9	5.	.98
False Pretenses/Swindle/Confide	nce Game	2	1.	33
Intimidation		4	2.	.66
Purse-snatching		8	5.	.32
Simple Assault		4	2.	.66
Theft From Building		1	0.	.66
	Index Offen	se Count	Crime Rate	<u>Population</u>
Ronceverte PD	20		13.30	1,504
tf Greenbrier Co Drug				
Offense	(	Offense Cou	ınt Crime R	Rate (per 1,000 persons)
Drug Equipment Violations	-	1		N/A
O 1 1		•		11/7

Drug/Narcotic Violations 12 N/A Weapon Law Violations 1 N/A

Index Offense Count Crime Rate Population

tf Greenbrier Co Drug

0

### White Sulphur Springs PD

Offense	Offense Count	Crime Rate (per 1,000 persons)
Aggravated Assault	2	0.87
Destruction/Damage/Vandalism of Property	1	0.44
Drug/Narcotic Violations	2	0.87
Intimidation	1	0.44
Simple Assault	6	2.62
Weapon Law Violations	1	0.44

White Sulphur Springs PD 2 Crime Rate Population 2,286

## **Hampshire**

### DNR - 2 - Hampshire

Offense	Offense Count	Crime Rate (per 1,000 persons)
Weapon Law Violations	1	N/A

DNR - 2 - Hampshire 0 Crime Rate Population

### **Hampshire Co SO**

Offense	Offense Count	Crime Rate (per 1,000 persons)
Aggravated Assault	21	1.01
All Other Larceny	33	1.59
Arson	4	0.19
Burglary/Breaking & Entering	60	2.90
Counterfeiting/Forgery	5	0.24
Credit Card/Automatic Teller Fraud	1	0.05
Destruction/Damage/Vandalism of Property	47	2.27
Drug/Narcotic Violations	26	1.26
False Pretenses/Swindle/Confidence Game	4	0.19
Forcible Fondling	2	0.10
Intimidation	13	0.63
Motor Vehicle Theft	5	0.24
Pornography/Obscene Material	1	0.05
Purse-snatching	1	0.05
Robbery	1	0.05
Simple Assault	72	3.48
Stolen Property Offenses	1	0.05
Theft From Building	26	1.26
Theft From Motor Vehicle	22	1.06
Theft of Motor Vehicle Parts/Accessories	2	0.10
Weapon Law Violations	4	0.19

	<b>Index Offense Count</b>	<b>Crime Rate</b>	<b>Population</b>
Hampshire Co SO	171	8.26	20,694

### **Romney SP**

Offense	Offense Count	Crime Rate (per 1,000 persons
Aggravated Assault	5	N/A
All Other Larceny	45	N/A
Burglary/Breaking & Entering	46	N/A
Counterfeiting/Forgery	10	N/A
<b>Destruction/Damage/Vandalism of Property</b>	76	N/A
Drug/Narcotic Violations	34	N/A
False Pretenses/Swindle/Confidence Game	22	N/A
Forcible Fondling	3	N/A
Forcible Rape	2	N/A
Forcible Sodomy	1	N/A
Impersonation	1	N/A
Intimidation	37	N/A
Kidnaping/Abduction	1	N/A
Motor Vehicle Theft	7	N/A
Pornography/Obscene Material	1	N/A
Sexual Assault With An Object	1	N/A
Shoplifting	5	N/A
Simple Assault	77	N/A
Stolen Property Offenses	5	N/A
Theft From Motor Vehicle	15	N/A
Theft of Motor Vehicle Parts/Accessories	19	N/A
Weapon Law Violations	7	N/A
Wire Fraud	1	N/A

Index Offense Count 144 **Crime Rate Population** 

Romney SP

### **Hancock**

### **Hancock Co SO**

Offense	Offense Count	Crime Rate (per 1,000 persons)
Aggravated Assault	6	0.52
All Other Larceny	5	0.43
Burglary/Breaking & Entering	4	0.35
Credit Card/Automatic Teller Fraud	1	0.09
Destruction/Damage/Vandalism of Property	6	0.52
Drug/Narcotic Violations	12	1.04
False Pretenses/Swindle/Confidence Game	2	0.17
Intimidation	4	0.35
Motor Vehicle Theft	4	0.35
Simple Assault	34	2.94
Stolen Property Offenses	3	0.26

Theft From Motor Vehicle 2 0.17 Weapon Law Violations 1 0.09

Index Offense CountCrime RatePopulationHancock Co SO211.8211,549

#### **New Cumberland SP**

Offense	Offense Count	Crime Rate (per 1,000 persons)
Aggravated Assault	5	N/A
All Other Larceny	4	N/A
Burglary/Breaking & Entering	2	N/A
Counterfeiting/Forgery	1	N/A
Destruction/Damage/Vandalism of Property	4	N/A
Drug/Narcotic Violations	8	N/A
Embezzlement	1	N/A
False Pretenses/Swindle/Confidence Game	9	N/A
Forcible Fondling	2	N/A
Forcible Rape	2	N/A
Intimidation	2	N/A
Motor Vehicle Theft	2	N/A
Simple Assault	2	N/A
Theft From Building	1	N/A
Theft of Motor Vehicle Parts/Accessories	9	N/A

Index Offense Count Crime Rate Population

New Cumberland SP 25

### tf Hancock-Brooke Drug

OffenseOffense CountCrime Rate (per 1,000 persons)Drug/Narcotic Violations30N/A

Index Offense Count Crime Rate Population

tf Hancock-Brooke Drug

#### **Weirton PD**

Offense	Offense Count	Crime Rate (per 1,000 persons)
Aggravated Assault	14	0.75
All Other Larceny	46	2.47
Burglary/Breaking & Entering	25	1.34
Counterfeiting/Forgery	18	0.96
Credit Card/Automatic Teller Fraud	6	0.32
Destruction/Damage/Vandalism of Property	119	6.38
Drug Equipment Violations	1	0.05
Drug/Narcotic Violations	125	6.70
Embezzlement	6	0.32
False Pretenses/Swindle/Confidence Game	14	0.75
Forcible Fondling	4	0.21
Forcible Rape	2	0.11
Forcible Sodomy	3	0.16
Intimidation	3	0.16

Motor Vehicle Theft	7	0.38
Purse-snatching	2	0.11
Robbery	6	0.32
Shoplifting	122	6.54
Simple Assault	183	9.81
Statutory Rape	2	0.11
Stolen Property Offenses	67	3.59
Theft From Building	13	0.70
Theft From Motor Vehicle	25	1.34
Theft of Motor Vehicle Parts/Accessories	1	0.05
Weapon Law Violations	8	0.43

Weirton PD 18,660 Crime Rate Population 18,660

### **Hardy**

### DNR - 2 - Hardy

OffenseOffense CountCrime Rate (per 1,000 persons)Weapon Law Violations2N/A

DNR - 2 - Hardy 0 Crime Rate Population

### **Hardy Co SO**

Offense	Offense Count	Crime Rate (per 1,000 persons)
Aggravated Assault	10	0.90
All Other Larceny	12	1.08
Burglary/Breaking & Entering	8	0.72
Counterfeiting/Forgery	1	0.09
Destruction/Damage/Vandalism of Property	7	0.63
Drug/Narcotic Violations	6	0.54
Intimidation	2	0.18
Motor Vehicle Theft	2	0.18
Simple Assault	18	1.63
Weapon Law Violations	2	0.18

Hardy Co SO Index Offense Count Crime Rate Population 2.89 11,067

#### **Moorefield PD**

Offense	Offense Count	Crime Rate (per 1,000 persons)
Aggravated Assault	4	1.62
All Other Larceny	21	8.52
Arson	1	0.41
Burglary/Breaking & Entering	14	5.68
Counterfeiting/Forgery	13	5.27
Destruction/Damage/Vandalism of Property	27	10.95
Drug/Narcotic Violations	30	12.17
False Pretenses/Swindle/Confidence Game	14	5.68

1	0.41
1	0.41
10	4.06
4	1.62
1	0.41
1	0.41
11	4.46
30	12.17
1	0.41
3	1.22
35	14.20
11	4.46
5	2.03
1	0.41
	1 10 4 1 1 11 30 1 3 35 11

Index Offense CountCrime RatePopulationMoorefield PD10743.412,465

#### **Moorefield SP**

Offense	Offense Count	Crime Rate (per 1,000 persons)
Aggravated Assault	10	N/A
All Other Larceny	17	N/A
Arson	1	N/A
Burglary/Breaking & Entering	20	N/A
Counterfeiting/Forgery	4	N/A
Destruction/Damage/Vandalism of Property	26	N/A
Drug/Narcotic Violations	20	N/A
False Pretenses/Swindle/Confidence Game	17	N/A
Forcible Fondling	4	N/A
Forcible Rape	6	N/A
Forcible Sodomy	1	N/A
Impersonation	2	N/A
Intimidation	12	N/A
Motor Vehicle Theft	5	N/A
Pornography/Obscene Material	1	N/A
Shoplifting	2	N/A
Simple Assault	30	N/A
Theft From Motor Vehicle	5	N/A
Theft of Motor Vehicle Parts/Accessories	5	N/A
Weapon Law Violations	3	N/A

Index Offense Count Crime Rate Population
Moorefield SP 70

#### **Harrison**

### **Bridgeport PD**

Offense Count Crime Rate (per 1,000 persons)

Aggravated Assault	8	1.02
All Other Larceny	69	8.82
Arson	2	0.26
Burglary/Breaking & Entering	36	4.60
Counterfeiting/Forgery	11	1.41
Credit Card/Automatic Teller Fraud	19	2.43
Destruction/Damage/Vandalism of Property	69	8.82
Drug Equipment Violations	1	0.13
Drug/Narcotic Violations	31	3.96
Embezzlement	5	0.64
False Pretenses/Swindle/Confidence Game	20	2.56
Forcible Fondling	4	0.51
Impersonation	2	0.26
Intimidation	8	1.02
Motor Vehicle Theft	4	0.51
Pornography/Obscene Material	1	0.13
Purse-snatching	8	1.02
Robbery	4	0.51
Sexual Assault With An Object	2	0.26
Shoplifting	137	17.51
Simple Assault	48	6.13
Stolen Property Offenses	1	0.13
Theft From Building	14	1.79
Theft From Coin Operated Machine or Device	7	0.89
Theft From Motor Vehicle	46	5.88
Theft of Motor Vehicle Parts/Accessories	7	0.89
Weapon Law Violations	3	0.38
-	•	0.00

Index Offense CountCrime RatePopulationBridgeport PD34043.457,825

### **Bridgeport SP**

Offense	Offense Count	Crime Rate (per 1,000 persons)
Aggravated Assault	12	N/A
All Other Larceny	85	N/A
Arson	2	N/A
Burglary/Breaking & Entering	55	N/A
Counterfeiting/Forgery	16	N/A
Destruction/Damage/Vandalism of Property	82	N/A
Drug Equipment Violations	1	N/A
Drug/Narcotic Violations	24	N/A
Embezzlement	1	N/A
False Pretenses/Swindle/Confidence Game	5	N/A
Forcible Fondling	3	N/A
Forcible Rape	3	N/A
Impersonation	3	N/A
Intimidation	13	N/A
Kidnaping/Abduction	1	N/A

Motor Vehicle Theft	27	N/A
Sexual Assault With An Object	3	N/A
Shoplifting	3	N/A
Simple Assault	93	N/A
Theft From Building	4	N/A
Theft From Motor Vehicle	15	N/A
Theft of Motor Vehicle Parts/Accessories	48	N/A
Weapon Law Violations	2	N/A
Wire Fraud	1	N/A

Index Offense Count Crime Rate Population 252

Bridgeport SP

### **Clarksburg PD**

Offense	Offense Count	Crime Rate (per 1,000 persons)
Aggravated Assault	67	4.11
All Other Larceny	389	23.87
Arson	14	0.86
Burglary/Breaking & Entering	127	7.79
Counterfeiting/Forgery	32	1.96
Credit Card/Automatic Teller Fraud	28	1.72
Destruction/Damage/Vandalism of Property	315	19.33
Drug/Narcotic Violations	65	3.99
Embezzlement	6	0.37
False Pretenses/Swindle/Confidence Game	62	3.81
Forcible Fondling	8	0.49
Forcible Rape	11	0.68
Impersonation	6	0.37
Incest	2	0.12
Intimidation	43	2.64
Kidnaping/Abduction	1	0.06
Motor Vehicle Theft	30	1.84
Robbery	17	1.04
Sexual Assault With An Object	5	0.31
Shoplifting	317	19.46
Simple Assault	459	28.17
Stolen Property Offenses	4	0.25
Theft From Motor Vehicle	17	1.04
Weapon Law Violations	6	0.37
Wire Fraud	1	0.06

Index Offense CountCrime RatePopulationClarksburg PD97559.8416,294

#### **Harrison Co SO**

Offense	Offense Count	Crime Rate (per 1,000 persons)
Aggravated Assault	53	1.55
All Other Larceny	248	7.27
Arson	3	0.09

Duralary/Procking 9 Entoring		
Burglary/Breaking & Entering	111	3.26
Counterfeiting/Forgery	14	0.41
Credit Card/Automatic Teller Fraud	13	0.38
Destruction/Damage/Vandalism of Property	133	3.90
Drug/Narcotic Violations	54	1.58
Embezzlement	1	0.03
False Pretenses/Swindle/Confidence Game	29	0.85
Forcible Fondling	8	0.23
Forcible Sodomy	3	0.09
Impersonation	5	0.15
Intimidation	8	0.23
Motor Vehicle Theft	19	0.56
Murder and Nonnegligent Manslaughter	2	0.06
Robbery	6	0.18
Sexual Assault With An Object	9	0.26
Shoplifting	6	0.18
Simple Assault	150	4.40
Stolen Property Offenses	8	0.23
Theft From Motor Vehicle	9	0.26
Weapon Law Violations	2	0.06

Index Offense CountCrime RatePopulationHarrison Co SO45413.3234,093

### **Lumberport PD**

Offense	Offense Count	Crime Rate (per 1,000 persons)
All Other Larceny	3	3.11
Destruction/Damage/Vandalism of Property	2	2.07
Intimidation	2	2.07
Simple Assault	2	2.07

Index Offense CountCrime RatePopulationLumberport PD33.11966

### **Nutter Fort PD**

Offense	Offense Count	Crime Rate (per 1,000 persons)
Aggravated Assault	9	5.56
All Other Larceny	29	17.91
Arson	1	0.62
Burglary/Breaking & Entering	8	4.94
Counterfeiting/Forgery	1	0.62
Destruction/Damage/Vandalism of Property	25	15.44
Drug/Narcotic Violations	3	1.85
False Pretenses/Swindle/Confidence Game	3	1.85
Impersonation	1	0.62
Intimidation	1	0.62
Motor Vehicle Theft	4	2.47
Robbery	2	1.24
Shoplifting	8	4.94
•	_	

Simple Assault	13	8.03
Theft From Building	2	1.24
Theft From Motor Vehicle	5	3.09
Theft of Motor Vehicle Parts/Accessories	1	0.62

Nutter Fort PD Index Offense Count 68 Crime Rate Population 1,619

#### Salem PD

Offense	Offense Count	Crime Rate (per 1,000 persons)
Aggravated Assault	5	2.46
All Other Larceny	16	7.86
Arson	1	0.49
Burglary/Breaking & Entering	8	3.93
Counterfeiting/Forgery	1	0.49
Destruction/Damage/Vandalism of Property	10	4.91
False Pretenses/Swindle/Confidence Game	1	0.49
Forcible Fondling	2	0.98
Intimidation	1	0.49
Pornography/Obscene Material	1	0.49
Shoplifting	1	0.49
Simple Assault	17	8.35
Stolen Property Offenses	1	0.49
Theft From Building	1	0.49
Theft From Motor Vehicle	1	0.49
Weapon Law Violations	1	0.49

Salem PD Index Offense Count Crime Rate Population 2,035

#### **Shinnston PD**

Offense	Offense Count	Crime Rate (per 1,000 persons)
Aggravated Assault	5	2.25
All Other Larceny	9	4.05
Burglary/Breaking & Entering	3	1.35
Destruction/Damage/Vandalism of Property	y 2	0.90
Drug/Narcotic Violations	23	10.35
False Pretenses/Swindle/Confidence Game	8	3.60
Intimidation	9	4.05
Motor Vehicle Theft	2	0.90
Robbery	1	0.45
Shoplifting	6	2.70
Simple Assault	22	9.90
Theft From Motor Vehicle	1	0.45
Index Of	fense Count C	rime Rate Population
Shinnston PD	27	12.15 2,222

Stonewood PD

Offense Count Crime Rate (per 1,000 persons)

Burglary/Breaking & Entering	1	0.54
Destruction/Damage/Vandalism of Property	2	1.09
Intimidation	1	0.54
Simple Assault	9	4.89
Theft From Building	3	1.63
Theft From Motor Vehicle	1	0.54

**Index Offense Count** Crime Rate **Population** Stonewood PD 2.72 1,841

### tf Harrison Co Drug & Vio Crime

Offense	Offense Count	Crime Rate (per 1,000 persons)
Drug/Narcotic Violations	110	N/A
False Pretenses/Swindle/Confidence Game	3	N/A

**Index Offense Count** Crime Rate **Population** 

tf Harrison Co Drug & Vio Crime

### <u>Jackson</u>

#### **Jackson Co SO**

Offense	Offense Count	Crime Rate (per 1,000 persons)
Aggravated Assault	3	0.14
All Other Larceny	10	0.47
Burglary/Breaking & Entering	7	0.33
Destruction/Damage/Vandalism of Property	1	0.05
Drug/Narcotic Violations	1	0.05
Forcible Fondling	1	0.05
Motor Vehicle Theft	10	0.47
Shoplifting	2	0.09
Simple Assault	38	1.80
Theft From Building	21	1.00
Weapon Law Violations	1	0.05

**Index Offense Count Crime Rate Population Jackson Co SO** 2.52 21,067

#### Ravenswood PD

Offense	Offense Count	Crime Rate (per 1,000 persons)
Aggravated Assault	7	1.77
All Other Larceny	7	1.77
Burglary/Breaking & Entering	16	4.05
Counterfeiting/Forgery	5	1.27
Destruction/Damage/Vandalism of Property	15	3.80
Drug/Narcotic Violations	8	2.03
Embezzlement	1	0.25
False Pretenses/Swindle/Confidence Game	2	0.51
Intimidation	4	1.01
Motor Vehicle Theft	4	1.01
Shoplifting	9	2.28

Simple Assault	17	4.31
Theft From Building	2	0.51
Theft From Coin Operated Machine or Device	1	0.25
Theft From Motor Vehicle	5	1.27
Weapon Law Violations	2	0.51

	Index Offense Count	Crime Rate	<u>Population</u>
Ravenswood PD	51	12.92	3,948

### Ripley PD

Offense	Offense Count	Crime Rate (per 1,000 persons)
Aggravated Assault	2	0.62
All Other Larceny	33	10.17
Burglary/Breaking & Entering	8	2.46
Counterfeiting/Forgery	7	2.16
Credit Card/Automatic Teller Fraud	4	1.23
Destruction/Damage/Vandalism of Property	25	7.70
Drug/Narcotic Violations	11	3.39
Embezzlement	1	0.31
False Pretenses/Swindle/Confidence Game	1	0.31
Intimidation	6	1.85
Kidnaping/Abduction	1	0.31
Motor Vehicle Theft	2	0.62
Pocket-picking	1	0.31
Purse-snatching	6	1.85
Robbery	2	0.62
Shoplifting	2	0.62
Simple Assault	21	6.47
Theft From Building	5	1.54
Theft From Motor Vehicle	17	5.24
Theft of Motor Vehicle Parts/Accessories	7	2.16

	Index Offense Count	Crime Rate	<u>Population</u>
Ripley PD	85	26.19	3,246

### Ripley SP

Offense	Offense Count	Crime Rate (per 1,000 persons)
Aggravated Assault	3	N/A
All Other Larceny	26	N/A
Burglary/Breaking & Entering	28	N/A
Counterfeiting/Forgery	3	N/A
Credit Card/Automatic Teller Fraud	2	N/A
Destruction/Damage/Vandalism of Property	29	N/A
Drug/Narcotic Violations	35	N/A
Embezzlement	1	N/A
False Pretenses/Swindle/Confidence Game	4	N/A
Forcible Fondling	1	N/A
Forcible Rape	1	N/A
Impersonation	1	N/A

Intimidation	20	N/A
Kidnaping/Abduction	1	N/A
Motor Vehicle Theft	10	N/A
Purse-snatching	1	N/A
Shoplifting	1	N/A
Simple Assault	18	N/A
Stolen Property Offenses	2	N/A
Theft From Motor Vehicle	6	N/A
Theft of Motor Vehicle Parts/Accessories	9	N/A

Ripley SP 85

### **Jefferson**

#### **Charles Town PD**

Offense	Offense Count	Crime Rate (per 1,000 persons)
Aggravated Assault	7	1.63
All Other Larceny	37	8.64
Burglary/Breaking & Entering	23	5.37
Counterfeiting/Forgery	10	2.33
Destruction/Damage/Vandalism of Property	38	8.87
Drug/Narcotic Violations	32	7.47
False Pretenses/Swindle/Confidence Game	3	0.70
Impersonation	1	0.23
Motor Vehicle Theft	8	1.87
Pocket-picking	1	0.23
Purse-snatching	3	0.70
Robbery	1	0.23
Shoplifting	3	0.70
Simple Assault	43	10.04
Theft From Building	5	1.17
Theft From Coin Operated Machine or Device	<sup>6</sup> 2	0.47
Theft From Motor Vehicle	26	6.07
Theft of Motor Vehicle Parts/Accessories	5	1.17

Index Offense CountCrime RatePopulationCharles Town PD12128.254,283

#### DNR - 2 - Jefferson

Offense	Offense Count	Crime Rate (per 1,000 persons)
Burglary/Breaking & Entering	1	N/A
Drug/Narcotic Violations	1	N/A
Weapon Law Violations	2	N/A
	Index Offense Count (	Prime Pate - Population

DNR - 2 - Jefferson 1 <u>Crime Rate</u> <u>Population</u>

**Harpers Ferry PD** 

Offense Count Crime Rate (per 1,000 persons)

Aggravated Assault	1	0.72
All Other Larceny	7	5.04
Burglary/Breaking & Entering	2	1.44
Destruction/Damage/Vandalism of Property	3	2.16
Drug/Narcotic Violations	20	14.39
False Pretenses/Swindle/Confidence Game	1	0.72
Intimidation	1	0.72
Kidnaping/Abduction	1	0.72
Motor Vehicle Theft	1	0.72
Pornography/Obscene Material	3	2.16
Robbery	1	0.72
Simple Assault	19	13.67
Theft From Building	1	0.72
Theft From Motor Vehicle	2	1.44

Harpers Ferry PD 15 Crime Rate Population 1,390

#### **Jefferson Co SO**

Offense	Offense Count	Crime Rate (per 1,000 persons)
Aggravated Assault	33	0.81
All Other Larceny	187	4.60
Arson	6	0.15
Burglary/Breaking & Entering	134	3.30
Counterfeiting/Forgery	10	0.25
<b>Destruction/Damage/Vandalism of Property</b>	143	3.52
Drug/Narcotic Violations	26	0.64
Embezzlement	3	0.07
False Pretenses/Swindle/Confidence Game	32	0.79
Forcible Fondling	5	0.12
Impersonation	7	0.17
Intimidation	28	0.69
Kidnaping/Abduction	1	0.02
Motor Vehicle Theft	21	0.52
Pocket-picking	1	0.02
Robbery	10	0.25
Sexual Assault With An Object	3	0.07
Shoplifting	32	0.79
Simple Assault	122	3.00
Stolen Property Offenses	7	0.17
Theft From Building	42	1.03
Theft From Coin Operated Machine or Device	<sup>6</sup> 1	0.02
Theft From Motor Vehicle	65	1.60
Theft of Motor Vehicle Parts/Accessories	2	0.05
Weapon Law Violations	2	0.05

Index Offense CountCrime RatePopulationJefferson Co SO52813.0040,625

### **Kearneysville SP**

Offense	Offense Count	Crime Rate (per 1,000 persons)
Aggravated Assault	19	N/A
All Other Larceny	24	N/A
Arson	1	N/A
Burglary/Breaking & Entering	40	N/A
Counterfeiting/Forgery	13	N/A
Credit Card/Automatic Teller Fraud	15	N/A
Destruction/Damage/Vandalism of Property	63	N/A
Drug/Narcotic Violations	88	N/A
Embezzlement	6	N/A
False Pretenses/Swindle/Confidence Game	28	N/A
Forcible Fondling	5	N/A
Impersonation	6	N/A
Intimidation	18	N/A
Kidnaping/Abduction	1	N/A
Motor Vehicle Theft	30	N/A
Robbery	1	N/A
Sexual Assault With An Object	4	N/A
Shoplifting	57	N/A
Simple Assault	67	N/A
Stolen Property Offenses	6	N/A
Theft From Building	46	N/A
Theft From Coin Operated Machine or Device	2	N/A
Theft From Motor Vehicle	41	N/A
Theft of Motor Vehicle Parts/Accessories	20	N/A
Weapon Law Violations	7	N/A

Index Offense Count 280 Crime Rate Population

Kearneysville SP

### Ranson PD

Offense	Offense Count	Crime Rate (per 1,000 persons)
Aggravated Assault	1	0.22
All Other Larceny	78	17.07
Arson	4	0.88
Burglary/Breaking & Entering	23	5.03
Counterfeiting/Forgery	15	3.28
Destruction/Damage/Vandalism of Property	63	13.79
Drug/Narcotic Violations	38	8.32
Embezzlement	8	1.75
False Pretenses/Swindle/Confidence Game	14	3.06
Forcible Fondling	1	0.22
Forcible Rape	2	0.44
Impersonation	2	0.44
Intimidation	14	3.06
Motor Vehicle Theft	8	1.75

Pornography/Obscene Material	1	0.22
Sexual Assault With An Object	2	0.44
Shoplifting	28	6.13
Simple Assault	70	15.32
Stolen Property Offenses	6	1.31
Theft From Motor Vehicle	8	1.75
Theft of Motor Vehicle Parts/Accessories	1	0.22
Weapon Law Violations	2	0.44
Wire Fraud	1	0.22

Ranson PD Index Offense Count Crime Rate Population 4,570

#### **Shepherd University**

Offense	Offense Count	Crime Rate (per 1,000 persons)
Aggravated Assault	2	N/A
All Other Larceny	47	N/A
Burglary/Breaking & Entering	4	N/A
Destruction/Damage/Vandalism of Property	29	N/A
Drug/Narcotic Violations	6	N/A
Forcible Fondling	1	N/A
Intimidation	3	N/A
Motor Vehicle Theft	1	N/A
Simple Assault	7	N/A
Stolen Property Offenses	1	N/A
Theft From Building	4	N/A
Theft From Motor Vehicle	2	N/A

Shepherd University 60 Crime Rate Population

### Shepherdstown PD

Offense	Offense Count	Crime Rate (per 1,000 persons)
All Other Larceny	3	2.60
Burglary/Breaking & Entering	3	2.60
Counterfeiting/Forgery	1	0.87
Destruction/Damage/Vandalism of Property	7	6.07
False Pretenses/Swindle/Confidence Game	1	0.87
Motor Vehicle Theft	1	0.87
Simple Assault	4	3.47

Shepherdstown PD 7 Crime Rate Population 7, 1,153

### **KANAWHA**

#### **BCI - SO Charleston**

OffenseOffense CountCrime Rate (per 1,000 persons)Drug/Narcotic Violations56N/A

<b>Index Offense Count</b>	Crime Rate	<b>Population</b>
0		

#### **BCI - SO Charleston**

### **Charleston PD**

Offense	Offense Count	Crime Rate (per 1,000 persons)
Aggravated Assault	310	6.18
All Other Larceny	855	17.05
Arson	16	0.32
Assisting or Promoting Prostitution	19	0.38
Burglary/Breaking & Entering	655	13.07
Counterfeiting/Forgery	120	2.39
Credit Card/Automatic Teller Fraud	173	3.45
Destruction/Damage/Vandalism of Property	675	13.46
Drug Equipment Violations	6	0.12
Drug/Narcotic Violations	435	8.68
Embezzlement	50	1.00
False Pretenses/Swindle/Confidence Game	60	1.20
Forcible Fondling	23	0.46
Forcible Rape	19	0.38
Forcible Sodomy	15	0.30
Impersonation	34	0.68
Intimidation	231	4.61
Kidnaping/Abduction	23	0.46
Motor Vehicle Theft	186	3.71
Murder and Nonnegligent Manslaughter	6	0.12
Prostitution	10	0.20
Purse-snatching	2	0.04
Robbery	128	2.55
Sexual Assault With An Object	16	0.32
Shoplifting	607	12.11
Simple Assault	1,094	21.82
Statutory Rape	2	0.04
Stolen Property Offenses	38	0.76
Theft From Coin Operated Machine or Devic	€ 1	0.02
Theft From Motor Vehicle	413	8.24
Theft of Motor Vehicle Parts/Accessories	7	0.14
Weapon Law Violations	67	1.34
Wire Fraud	1	0.02

Index Offense CountCrime RatePopulationCharleston PD3,18963.6150,132

#### DNR - 5 - Kanawha

Offense	Offense Count	Crime Rate (per 1,000 persons)
<b>Drug Equipment Violations</b>	1	N/A
Drug/Narcotic Violations	3	N/A
Stolen Property Offenses	2	N/A
Weapon Law Violations	2	N/A

DNR - 5 - Kanawha	Index Offe	nse Count	<u>Crii</u>	me Rate	<u>Population</u>	
	U					
Dunbar PD		0" 0				
Offense		Offense Cou	<u>ınt</u>	Crime Ra	te (per 1,000 pe	rsons)
Aggravated Assault		10		1.3	1	
All Other Larceny		63		8.2	4	
Arson		5		0.6	5	
Burglary/Breaking & Entering		48		6.2	8	
Counterfeiting/Forgery		16		2.0	9	
Credit Card/Automatic Teller Frau		8		1.0	5	
Destruction/Damage/Vandalism o	f Property	97		12.6	9	
Drug Equipment Violations		3		0.3	9	
Drug/Narcotic Violations		63		8.2	4	
Embezzlement		3		0.3	9	
False Pretenses/Swindle/Confide	nce Game	6		0.7	9	
Forcible Rape		1		0.1	3	
Impersonation		2		0.2	6	
Intimidation		5		0.6	5	
Kidnaping/Abduction		3		0.3	9	
Motor Vehicle Theft		21		2.7	5	
Pornography/Obscene Material		2		0.2	6	
Robbery		6		0.7	9	
Shoplifting		16		2.0	9	
Simple Assault		104		13.6	1	
Stolen Property Offenses		8		1.0		
Theft From Building		8		1.0		
Theft From Motor Vehicle		42		5.5		
Theft of Motor Vehicle Parts/Acce	essories	2		0.2		
Weapon Law Violations		8		1.0		
-		_				
Dunbar PD	Index Offe 21	nse Count	<u>Cri</u>	ne Rate 28.40	Population 7,641	
	21	•		20.70	7,041	
East Bank PD						
Offense		Offense Cou	ınt	Crime Ra	te (per 1,000 pe	rsons)
All Other Larceny		1		1.1	3	
	Index Offe	nse Count	<u>Cri</u>	ne Rate	<b>Population</b>	
East Bank PD	1			1.13	885	
Kanawha Co Parks						
Offense		Offense Cou	<u>ınt</u>	Crime Ra	nte (per 1,000 pe	rsons)
Theft From Motor Vehicle		1			N/A	<u> </u>
Kanawha Co Parks	Index Offe 1	nse Count	<u>Crii</u>	ne Rate	<u>Population</u>	

Kanawha Co SO

Offense

Crime Rate (per 1,000 persons)

Offense Count

Aggravated Assault	198	2.10
All Other Larceny	493	5.22
Arson	30	0.32
Burglary/Breaking & Entering	560	5.93
Counterfeiting/Forgery	64	0.68
Credit Card/Automatic Teller Fraud	45	0.48
Destruction/Damage/Vandalism of Property	602	6.37
Drug Equipment Violations	60	0.63
Drug/Narcotic Violations	360	3.81
Embezzlement	12	0.13
False Pretenses/Swindle/Confidence Game	40	0.42
Forcible Fondling	35	0.37
Forcible Rape	9	0.10
Forcible Sodomy	3	0.03
Impersonation	4	0.04
Incest	1	0.01
Intimidation	82	0.87
Kidnaping/Abduction	4	0.04
Motor Vehicle Theft	122	1.29
Murder and Nonnegligent Manslaughter	8	0.08
Pornography/Obscene Material	12	0.13
Prostitution	1	0.01
Robbery	41	0.43
Sexual Assault With An Object	21	0.22
Shoplifting	54	0.57
Simple Assault	1,507	15.95
Statutory Rape	3	0.03
Stolen Property Offenses	70	0.74
Theft From Building	16	0.17
Theft From Coin Operated Machine or Device	2	0.02
Theft From Motor Vehicle	213	2.25
Theft of Motor Vehicle Parts/Accessories	3	0.03
Weapon Law Violations	94	0.99
Wire Fraud	2	0.02

	Index Offense Count	Crime Rate	<u>Population</u>
Kanawha Co SO	1,719	18.19	94,497

### Marmet PD

Offense	Offense Count	Crime Rate (per 1,000 persons)
All Other Larceny	5	3.12
Burglary/Breaking & Entering	6	3.74
Motor Vehicle Theft	1	0.62
Shoplifting	1	0.62
Theft From Building	3	1.87
Theft From Motor Vehicle	4	2.50

62

Marmet PD	Index Offe 20		Crime Rate 12.48	Population 1,603
Nitro PD				
Offense		Offense Cou	ınt Crime R	ate (per 1,000 persons)
Aggravated Assault		8		18
All Other Larceny		76	11.	
Burglary/Breaking & Entering		40	5.	 91
Counterfeiting/Forgery		16	2.	36
Credit Card/Automatic Teller Fra	ıud	9	1.	33
Destruction/Damage/Vandalism	of Property	71	10.	
Drug Equipment Violations		1	0.	15
Drug/Narcotic Violations		109	16.	09
Embezzlement		4		59
False Pretenses/Swindle/Confid	ence Game	15	2.	21
Forcible Fondling		1	0.	15
Forcible Rape		1	0.	15
Intimidation		6	0.	89
Kidnaping/Abduction		1	0.	15
Motor Vehicle Theft		10	1.	48
Murder and Nonnegligent Mansl	aughter	1	0.	15
Pornography/Obscene Material		1	0.	15
Purse-snatching		2		30
Robbery		4		59
Sexual Assault With An Object		1		15
Shoplifting		75	11.	07
Simple Assault		86	12.	
Stolen Property Offenses		4	0.	59
Theft From Motor Vehicle		35		17
Theft of Motor Vehicle Parts/Acc	essories	2		30
Weapon Law Violations		14		07
Wire Fraud		1		15
Nitro PD	Index Offe 25		<u>Crime Rate</u> 37.50	Population 6,773
_	23	+	37.30	0,773
Quincy SP				
Offense		Offense Cou	ınt Crime R	ate (per 1,000 persons)
Aggravated Assault		14		N/A
All Other Larceny		62		N/A
Arson		4		N/A
Burglary/Breaking & Entering		51		N/A
Counterfeiting/Forgery		19		N/A
Credit Card/Automatic Teller Fra	ıud	8		N/A
Destruction/Damage/Vandalism	of Property	71		N/A
Drug Equipment Violations		4		N/A
Drug/Narcotic Violations		147		N/A

18

N/A

False Pretenses/Swindle/Confidence Game

Forcible Fondling	5	N/A
Impersonation	1	N/A
Intimidation	9	N/A
Motor Vehicle Theft	21	N/A
Murder and Nonnegligent Manslaughter	1	N/A
Robbery	1	N/A
Sexual Assault With An Object	2	N/A
Shoplifting	30	N/A
Simple Assault	75	N/A
Stolen Property Offenses	5	N/A
Theft From Building	11	N/A
Theft From Motor Vehicle	22	N/A
Theft of Motor Vehicle Parts/Accessories	20	N/A
Weapon Law Violations	5	N/A
Wire Fraud	1	N/A

<u>Index Offense Count</u> <u>Crime Rate</u> <u>Population</u> 233

Quincy SP 233

### So Charleston SP

Offense Count	Crime Rate (per 1,000 persons)
34	N/A
123	N/A
3	N/A
124	N/A
40	N/A
9	N/A
211	N/A
36	N/A
494	N/A
1	N/A
74	N/A
5	N/A
5	N/A
2	N/A
10	N/A
72	N/A
4	N/A
53	N/A
3	N/A
2	N/A
4	N/A
10	N/A
19	N/A
183	N/A
16	N/A
7	N/A
2	N/A
	34 123 3 124 40 9 211 36 494 1 74 5 5 2 10 72 4 53 3 2 4 10 19 183 16 7

Theft From Motor Vehicle	53	N/A
Theft of Motor Vehicle Parts/Accessories	337	N/A
Weapon Law Violations	22	N/A

So Charleston SP Index Offense Count Crime Rate Population
761

#### South Charleston PD

Offense	Offense Count	Crime Rate (per 1,000 persons)
Aggravated Assault	42	3.40
All Other Larceny	213	17.22
Arson	6	0.49
Assisting or Promoting Prostitution	2	0.16
Burglary/Breaking & Entering	80	6.47
Counterfeiting/Forgery	27	2.18
Credit Card/Automatic Teller Fraud	24	1.94
Destruction/Damage/Vandalism of Property	190	15.36
Drug Equipment Violations	12	0.97
Drug/Narcotic Violations	137	11.07
Embezzlement	8	0.65
False Pretenses/Swindle/Confidence Game	16	1.29
Forcible Fondling	2	0.16
Forcible Rape	2	0.16
Forcible Sodomy	1	0.08
Impersonation	1	0.08
Intimidation	21	1.70
Kidnaping/Abduction	4	0.32
Motor Vehicle Theft	25	2.02
Murder and Nonnegligent Manslaughter	4	0.32
Pocket-picking	1	0.08
Pornography/Obscene Material	1	0.08
Purse-snatching	2	0.16
Robbery	13	1.05
Sexual Assault With An Object	2	0.16
Shoplifting	107	8.65
Simple Assault	157	12.69
Stolen Property Offenses	16	1.29
Theft From Building	10	0.81
Theft From Motor Vehicle	65	5.25
Theft of Motor Vehicle Parts/Accessories	3	0.24
Weapon Law Violations	17	1.37

#### St Albans PD

Offense	Offense Count	Crime Rate (per 1,000 persons)
Aggravated Assault	19	1.73
All Other Larceny	104	9.48

Arson	3	0.27
Burglary/Breaking & Entering	93	8.48
Counterfeiting/Forgery	15	1.37
Credit Card/Automatic Teller Fraud	7	0.64
Destruction/Damage/Vandalism of Property	142	12.95
Drug Equipment Violations	2	0.18
Drug/Narcotic Violations	30	2.74
Embezzlement	4	0.36
False Pretenses/Swindle/Confidence Game	12	1.09
Forcible Fondling	2	0.18
Impersonation	3	0.27
Intimidation	29	2.64
Kidnaping/Abduction	1	0.09
Motor Vehicle Theft	26	2.37
Murder and Nonnegligent Manslaughter	1	0.09
Purse-snatching	11	1.00
Robbery	7	0.64
Sexual Assault With An Object	1	0.09
Shoplifting	126	11.49
Simple Assault	139	12.67
Stolen Property Offenses	10	0.91
Theft From Building	41	3.74
Theft From Motor Vehicle	63	5.74
Theft of Motor Vehicle Parts/Accessories	6	0.55
Weapon Law Violations	11	1.00

St Albans PD Index Offense Count 497 Crime Rate Population 10,967

### tf Metro Drug Enforcement

Offense	Offense Count	Crime Rate (per 1,000 persons)
Counterfeiting/Forgery	2	N/A
Drug Equipment Violations	20	N/A
Drug/Narcotic Violations	157	N/A
False Pretenses/Swindle/Confidence Game	1	N/A
Stolen Property Offenses	1	N/A
Weapon Law Violations	5	N/A

 $\begin{array}{cc} \underline{\text{Index Offense Count}} & \underline{\text{Crime Rate}} & \underline{\text{Population}} \\ 0 & \end{array}$ 

tf Metro Drug Enforcement

### Turnpike - Kanawha

Offense	Offense Count	Crime Rate (per 1,000 persons)
All Other Larceny	1	N/A
Burglary/Breaking & Entering	1	N/A
Counterfeiting/Forgery	1	N/A
Destruction/Damage/Vandalism of Property	2	N/A
Drug/Narcotic Violations	50	N/A
Motor Vehicle Theft	1	N/A

N/A

Τı	ırn	nil	k۵	_ 1	Kа	n	a۱	۸/I	ha	1
ı	41 I I	ш	ΛŒ	- 1	$\sim$		а١	W I	110	ı

**Index Offense Count** 

Crime Rate

**Population** 

•		
<b>WV STATE</b>	UNIVERSITY	

Offense	Offense Count	Crime Rate (per 1,000 persons)
All Other Larceny	20	N/A
Burglary/Breaking & Entering	6	N/A
Counterfeiting/Forgery	2	N/A
Destruction/Damage/Vandalism of Property	20	N/A
Drug/Narcotic Violations	7	N/A
Forcible Fondling	2	N/A
Forcible Sodomy	1	N/A
Intimidation	10	N/A
Motor Vehicle Theft	1	N/A
Simple Assault	19	N/A
Theft of Motor Vehicle Parts/Accessories	1	N/A

1

Index Offense Count

Crime Rate Population

Crime Rate

**Population** 

**WV STATE UNIVERSITY** 

28

### <u>Lewis</u>

	l ewis

Offense	Offense Count	Crime Rate (per 1,000 persons)	
Drug/Narcotic Violations	4	NI/A	

**Index Offense Count** 

N/A

DNR - 3 - Lewis

#### **Lewis Co SO**

Offense	Offense Cou	nt Crime Rate (per 1,000 persons)
Aggravated Assault	7	0.54
All Other Larceny	1	0.08
Burglary/Breaking & Entering	5	0.39
Counterfeiting/Forgery	2	0.15
Drug/Narcotic Violations	1	0.08
Intimidation	2	0.15
Robbery	1	0.08
Shoplifting	1	0.08
Simple Assault	25	1.93
Theft From Building	4	0.31
Theft From Coin Operated Machine or Devic	<sup>E</sup> 1	0.08
Theft From Motor Vehicle	1	0.08
Index Offe	nse Count	Crime Rate Population

Index Offense Count Crime Rate <u>Population</u> **Lewis Co SO** 21 1.62 12,968

**Weston PD** 

Offense **Offense Count** Crime Rate (per 1,000 persons)

8	1.90
6	1.42
4	0.95
1	0.24
1	0.24
2	0.47
7	1.66
19	4.50
1	0.24
1	0.24
	6 4 1 1 2 7 19

Weston PD Index Offense Count Crime Rate Population 4,221

#### **Weston SP**

Offense	Offense Cour	t Crime Rate (per	1,000 persons)
Aggravated Assault	8		A
All Other Larceny	47	N/	A
Burglary/Breaking & Entering	16	N/	A
Counterfeiting/Forgery	7	N/	A
Credit Card/Automatic Teller Fraud	1	N/	A
Destruction/Damage/Vandalism of Property	<b>/</b> 49	N/	A
Drug/Narcotic Violations	35	N/	A
Embezzlement	1	N/	A
Extortion/Blackmail	1	N/	A
False Pretenses/Swindle/Confidence Game	13	N/	A
Forcible Fondling	2	N/	A
Forcible Rape	1	N/	A
Impersonation	1	N/	A
Intimidation	11	N/	A
Motor Vehicle Theft	2	N/	A
Murder and Nonnegligent Manslaughter	1	N/	A
Negligent Manslaughter	1	N/	A
Pornography/Obscene Material	1	N/	A
Shoplifting	11	N/	Α
Simple Assault	25	N/	Α
Stolen Property Offenses	1	N/	Α
Theft From Building	2	N/	Α
Theft From Motor Vehicle	14	N/	Α
Theft of Motor Vehicle Parts/Accessories	1	N/	Α
Weapon Law Violations	3	N/	A
Index Of	ense Count	Crime Rate Popul	ation

Weston SP Index Offense Count Crime Rate Population

103

### **Lincoln**

#### **Hamlin PD**

ense Count	Crime Rate (per 1,000 persons)
3	2.74
2	1.83
2	1.83
1	0.91
2	1.83
	3 2 2 1

Hamlin PD 5 Crime Rate Population 1,094

#### **Hamlin SP**

Offense	Offense Count	Crime Rate (per 1,000 persons)
Aggravated Assault	31	N/A
All Other Larceny	129	N/A
Arson	12	N/A
Burglary/Breaking & Entering	132	N/A
Counterfeiting/Forgery	23	N/A
Destruction/Damage/Vandalism of Property	152	N/A
Drug Equipment Violations	3	N/A
Drug/Narcotic Violations	163	N/A
Embezzlement	5	N/A
Extortion/Blackmail	1	N/A
False Pretenses/Swindle/Confidence Game	20	N/A
Forcible Fondling	4	N/A
Forcible Rape	7	N/A
Forcible Sodomy	1	N/A
Impersonation	3	N/A
Incest	1	N/A
Intimidation	60	N/A
Motor Vehicle Theft	38	N/A
Murder and Nonnegligent Manslaughter	2	N/A
Prostitution	1	N/A
Robbery	3	N/A
Sexual Assault With An Object	2	N/A
Shoplifting	12	N/A
Simple Assault	158	N/A
Stolen Property Offenses	2	N/A
Theft From Motor Vehicle	7	N/A
Theft of Motor Vehicle Parts/Accessories	41	N/A
Weapon Law Violations	8	N/A
Inday Offe	nnos Count Cr	rima Bata - Banulation

Index Offense Count Crime Rate Population 402

Hamlin SP 40

### Logan

### **Chapmanville PD**

Offense Count Crime Rate (per 1,000 persons)

Aggravated Assault	2	1.81
All Other Larceny	21	18.97
Arson	1	0.90
Burglary/Breaking & Entering	5	4.52
Counterfeiting/Forgery	2	1.81
Destruction/Damage/Vandalism of Property	21	18.97
Drug/Narcotic Violations	9	8.13
False Pretenses/Swindle/Confidence Game	2	1.81
Intimidation	4	3.61
Motor Vehicle Theft	1	0.90
Shoplifting	9	8.13
Simple Assault	13	11.74
Theft From Building	6	5.42
Theft From Motor Vehicle	11	9.94
Theft of Motor Vehicle Parts/Accessories	2	1.81
Weapon Law Violations	2	1.81

Index Offense CountCrime RatePopulationChapmanville PD5751.491,107

### DNR - 5 - Logan

Offense	Offense Count	Crime Rate (per 1,000 persons)
Drug/Narcotic Violations	4	N/A
Weapon Law Violations	1	N/A

### Logan Co SO

Offense	Offense Count	Crime Rate (per 1,000 persons)
Aggravated Assault	15	0.48
All Other Larceny	7	0.22
Arson	2	0.06
Burglary/Breaking & Entering	8	0.25
Counterfeiting/Forgery	4	0.13
Destruction/Damage/Vandalism of Property	28	0.89
Drug/Narcotic Violations	25	0.79
False Pretenses/Swindle/Confidence Game	6	0.19
Forcible Rape	1	0.03
Impersonation	2	0.06
Intimidation	11	0.35
Motor Vehicle Theft	3	0.10
Purse-snatching	1	0.03
Robbery	3	0.10
Shoplifting	5	0.16
Simple Assault	70	2.22
Stolen Property Offenses	3	0.10
Theft From Building	5	0.16
Theft From Motor Vehicle	6	0.19

Theft of Motor Vehicle Parts/Accessories	2	0.06
Weapon Law Violations	3	0.10

Index Offense CountCrime RatePopulationLogan Co SO561.7831,469

### Logan PD

Offense	Offense Count	Crime Rate (per 1,000 persons)
Aggravated Assault	11	7.38
All Other Larceny	8	5.37
Arson	2	1.34
Assisting or Promoting Prostitution	3	2.01
Burglary/Breaking & Entering	27	18.11
Counterfeiting/Forgery	7	4.69
<b>Destruction/Damage/Vandalism of Property</b>	79	52.98
Drug/Narcotic Violations	65	43.59
Embezzlement	9	6.04
False Pretenses/Swindle/Confidence Game	11	7.38
Intimidation	19	12.74
Motor Vehicle Theft	5	3.35
Robbery	7	4.69
Shoplifting	170	114.02
Simple Assault	95	63.72
Stolen Property Offenses	2	1.34
Theft From Building	57	38.23
Theft From Coin Operated Machine or Device	€ 4	2.68
Theft From Motor Vehicle	20	13.41
Theft of Motor Vehicle Parts/Accessories	11	7.38
Weapon Law Violations	6	4.02

Logan PDIndex Offense Count<br/>320Crime Rate<br/>214.62Population<br/>1,491

### Logan SP

Offense Count	Crime Rate (per 1,000 persons)
79	N/A
117	N/A
12	N/A
1	N/A
212	N/A
42	N/A
230	N/A
4	N/A
265	N/A
4	N/A
1	N/A
26	N/A
3	N/A
5	N/A
	79 117 12 1 212 42 230 4 265 4 1 26 3

Forcible Sodomy	1	N/A
Impersonation	8	N/A
Incest	1	N/A
Intimidation	45	N/A
Kidnaping/Abduction	2	N/A
Motor Vehicle Theft	76	N/A
Murder and Nonnegligent Manslaughter	1	N/A
Pornography/Obscene Material	2	N/A
Robbery	4	N/A
Sexual Assault With An Object	7	N/A
Shoplifting	14	N/A
Simple Assault	211	N/A
Stolen Property Offenses	18	N/A
Theft From Building	89	N/A
Theft From Motor Vehicle	38	N/A
Theft of Motor Vehicle Parts/Accessories	143	N/A
Weapon Law Violations	22	N/A
Wire Fraud	11	N/A

Index Offense Count 778 Crime Rate Population

Logan SP 77

#### tf US 119 Task Force

Offense	Offense Cour	nt Crime Rate (per 1,000 persons)
Counterfeiting/Forgery	1	N/A
<b>Drug/Narcotic Violations</b>	7	N/A
ff IIS 110 Task Force	Index Offense Count	Crime Rate Population

tf US 119 Task Force

## **MARION**

#### **BCI - Fairmont**

Offense	Offense Count	Crime Rate (per 1,000 persons)
Drug/Narcotic Violations	30	N/A
Gambling Equipment Violations	8	N/A
Prostitution	1	N/A

<u>Index Offense Count</u> <u>Crime Rate</u> <u>Population</u>

BCI - Fairmont 0

### **Fairmont Campus Police**

Offense	Offense Count	Crime Rate (per 1,000 persons)
Burglary/Breaking & Entering	3	N/A
Destruction/Damage/Vandalism of Property	11	N/A
Drug/Narcotic Violations	1	N/A
Simple Assault	2	N/A
Theft From Building	13	N/A
Theft From Motor Vehicle	2	N/A

**Fairmont Campus Police** 

18

#### **Fairmont PD**

Offense	Offense Count	Crime Rate (per 1,000 persons)
Aggravated Assault	27	1.42
All Other Larceny	149	7.81
Arson	10	0.52
Burglary/Breaking & Entering	187	9.80
Counterfeiting/Forgery	26	1.36
Credit Card/Automatic Teller Fraud	13	0.68
Destruction/Damage/Vandalism of Property	205	10.75
Drug/Narcotic Violations	27	1.42
Embezzlement	4	0.21
Extortion/Blackmail	1	0.05
False Pretenses/Swindle/Confidence Game	23	1.21
Forcible Fondling	4	0.21
Forcible Rape	21	1.10
Forcible Sodomy	2	0.10
Intimidation	17	0.89
Motor Vehicle Theft	27	1.42
Murder and Nonnegligent Manslaughter	2	0.10
Pocket-picking	2	0.10
Pornography/Obscene Material	1	0.05
Prostitution	1	0.05
Purse-snatching	4	0.21
Robbery	15	0.79
Sexual Assault With An Object	1	0.05
Shoplifting	46	2.41
Simple Assault	227	11.90
Statutory Rape	1	0.05
Stolen Property Offenses	5	0.26
Theft From Building	57	2.99
Theft From Motor Vehicle	110	5.77
Theft of Motor Vehicle Parts/Accessories	13	0.68
Weapon Law Violations	8	0.42

Fairmont PD Index Offense Count 660 Crime Rate 79,075

#### **Fairmont SP**

Offense	Offense Count	Crime Rate (per 1,000 persons)
Aggravated Assault	8	N/A
All Other Larceny	55	N/A
Arson	1	N/A
Burglary/Breaking & Entering	45	N/A
Counterfeiting/Forgery	7	N/A
Credit Card/Automatic Teller Fraud	10	N/A

Destruction/Damage/Vandalism of Property	81	N/A
Drug/Narcotic Violations	17	N/A
False Pretenses/Swindle/Confidence Game	15	N/A
Forcible Fondling	4	N/A
Forcible Rape	4	N/A
Impersonation	2	N/A
Intimidation	8	N/A
Motor Vehicle Theft	9	N/A
Pornography/Obscene Material	2	N/A
Sexual Assault With An Object	1	N/A
Shoplifting	8	N/A
Simple Assault	42	N/A
Stolen Property Offenses	1	N/A
Theft From Building	1	N/A
Theft From Motor Vehicle	11	N/A
Theft of Motor Vehicle Parts/Accessories	24	N/A
Weapon Law Violations	2	N/A

Index Offense Count Crime Rate Population 165

Fairmont SP 16

### **Mannington PD**

Offense	Offense Count	Crime Rate (per 1,000 persons)
Drug/Narcotic Violations	1	0.48
False Pretenses/Swindle/Confidence Game	1	0.48
Simple Assault	1	0.48

#### **Marion Co SO**

Aggravated Assault       27       0.87         All Other Larceny       55       1.77         Burglary/Breaking & Entering       24       0.77         Counterfeiting/Forgery       3       0.10         Destruction/Damage/Vandalism of Property       45       1.45         Drug/Narcotic Violations       61       1.97         Embezzlement       2       0.06         False Pretenses/Swindle/Confidence Game       7       0.23         Forcible Fondling       1       0.03         Forcible Sodomy       1       0.03         Impersonation       1       0.03         Intimidation       22       0.71         Motor Vehicle Theft       6       0.19	Offense	Offense Count	Crime Rate (per 1,000 persons)
Burglary/Breaking & Entering 24 0.77 Counterfeiting/Forgery 3 0.10 Destruction/Damage/Vandalism of Property 45 1.45 Drug/Narcotic Violations 61 1.97 Embezzlement 2 0.06 False Pretenses/Swindle/Confidence Game 7 0.23 Forcible Fondling 1 0.03 Forcible Sodomy 1 0.03 Impersonation 1 0.03 Intimidation 22 0.71 Motor Vehicle Theft 6 0.19	Aggravated Assault	27	0.87
Counterfeiting/Forgery 3 0.10 Destruction/Damage/Vandalism of Property 45 1.45 Drug/Narcotic Violations 61 1.97 Embezzlement 2 0.06 False Pretenses/Swindle/Confidence Game 7 0.23 Forcible Fondling 1 0.03 Forcible Sodomy 1 0.03 Impersonation 1 0.03 Intimidation 22 0.71 Motor Vehicle Theft 6 0.19	All Other Larceny	55	1.77
Destruction/Damage/Vandalism of Property 45 1.45 Drug/Narcotic Violations 61 1.97 Embezzlement 2 0.06 False Pretenses/Swindle/Confidence Game 7 0.23 Forcible Fondling 1 0.03 Forcible Sodomy 1 0.03 Impersonation 1 0.03 Intimidation 22 0.71 Motor Vehicle Theft 6 0.19	Burglary/Breaking & Entering	24	0.77
Drug/Narcotic Violations 61 1.97 Embezzlement 2 0.06 False Pretenses/Swindle/Confidence Game 7 0.23 Forcible Fondling 1 0.03 Forcible Sodomy 1 0.03 Impersonation 1 0.03 Intimidation 22 0.71 Motor Vehicle Theft 6 0.19	Counterfeiting/Forgery	3	0.10
Embezzlement       2       0.06         False Pretenses/Swindle/Confidence Game       7       0.23         Forcible Fondling       1       0.03         Forcible Sodomy       1       0.03         Impersonation       1       0.03         Intimidation       22       0.71         Motor Vehicle Theft       6       0.19	Destruction/Damage/Vandalism of Property	45	1.45
False Pretenses/Swindle/Confidence Game 7 0.23 Forcible Fondling 1 0.03 Forcible Sodomy 1 0.03 Impersonation 1 0.03 Intimidation 22 0.71 Motor Vehicle Theft 6 0.19	Drug/Narcotic Violations	61	1.97
Forcible Fondling 1 0.03  Forcible Sodomy 1 0.03  Impersonation 1 0.03  Intimidation 22 0.71  Motor Vehicle Theft 6 0.19	Embezzlement	2	0.06
Forcible Sodomy 1 0.03 Impersonation 1 0.03 Intimidation 22 0.71 Motor Vehicle Theft 6 0.19	False Pretenses/Swindle/Confidence Game	7	0.23
Impersonation 1 0.03 Intimidation 22 0.71 Motor Vehicle Theft 6 0.19	Forcible Fondling	1	0.03
Intimidation 22 0.71 Motor Vehicle Theft 6 0.19	Forcible Sodomy	1	0.03
Motor Vehicle Theft 6 0.19	Impersonation	1	0.03
0.13	Intimidation	22	0.71
	Motor Vehicle Theft	6	0.19
Pornography/Obscene Material 1 0.03	Pornography/Obscene Material	1	0.03
Shoplifting 16 0.52	Shoplifting	16	0.52
Simple Assault 30 0.97	Simple Assault	30	0.97
Statutory Rape 1 0.03	Statutory Rape	1	0.03

Stolen Property Offenses	1	0.03
Theft From Building	5	0.16
Theft From Motor Vehicle	2	0.06
Weapon Law Violations	7	0.23

	Index Offense Count	Crime Rate	<b>Population</b>
Marion Co SO	135	4.35	31,032

### **Monongah PD**

Offense	Offense Count	Crime Rate (per 1,000 persons)
Destruction/Damage/Vandalism of Property	1	1.10
Theft From Building	1	1.10
Theft From Motor Vehicle	5	5.48

	index Offense Count	Crime Rate	<u>Population</u>
Monongah PD	6	6.58	912

#### **TF--3 RIVERS**

Offense Co	unt Crime R	ate (per 1,000 persons)
21		N/A
1		N/A
Index Offense Count	Crime Rate	<u>Population</u>
	21 1	21 1 Index Offense Count Crime Rate

### **Marshall**

### **Benwood PD**

Offense	Offense Count	Crime Rate (per 1,000 persons)
Destruction/Damage/Vandalism of Property	6	4.20
Drug/Narcotic Violations	1	0.70
Intimidation	2	1.40
Sexual Assault With An Object	1	0.70
Shoplifting	9	6.29
Simple Assault	9	6.29
Stolen Property Offenses	1	0.70
Theft From Building	1	0.70

# Benwood PD Index Offense Count Crime Rate Population 6.99 1,430

#### **Glen Dale PD**

Offense	Offense Count	Crime Rate (per 1,000 persons)
Aggravated Assault	2	1.43
All Other Larceny	19	13.55
Arson	1	0.71
Burglary/Breaking & Entering	10	7.13
Counterfeiting/Forgery	2	1.43
Destruction/Damage/Vandalism of Property	29	20.68
Drug/Narcotic Violations	4	2.85
False Pretenses/Swindle/Confidence Game	3	2.14

Forcible Fondling	1	0.71
Intimidation	3	2.14
Motor Vehicle Theft	1	0.71
Shoplifting	1	0.71
Simple Assault	9	6.42
Stolen Property Offenses	1	0.71
Theft From Building	9	6.42
Theft From Motor Vehicle	10	7.13
Theft of Motor Vehicle Parts/Accessories	3	2.14
Weapon Law Violations	3	2.14
Wire Fraud	1	0.71

#### **Marshall Co SO**

Offense	Offense Count	Crime Rate (per 1,000 persons)
Aggravated Assault	9	0.51
All Other Larceny	96	5.40
Arson	1	0.06
Burglary/Breaking & Entering	68	3.82
Counterfeiting/Forgery	6	0.34
Credit Card/Automatic Teller Fraud	7	0.39
Destruction/Damage/Vandalism of Property	188	10.57
Drug Equipment Violations	2	0.11
Drug/Narcotic Violations	40	2.25
False Pretenses/Swindle/Confidence Game	11	0.62
Forcible Fondling	4	0.22
Impersonation	2	0.11
Incest	1	0.06
Intimidation	88	4.95
Kidnaping/Abduction	2	0.11
Motor Vehicle Theft	18	1.01
Purse-snatching	1	0.06
Simple Assault	166	9.34
Stolen Property Offenses	1	0.06
Theft From Building	5	0.28
Theft From Coin Operated Machine or Device	<sup>€</sup> 1	0.06
Theft From Motor Vehicle	28	1.57
Theft of Motor Vehicle Parts/Accessories	13	0.73
Weapon Law Violations	2	0.11

Index Offense CountCrime RatePopulationMarshall Co SO23913.4417,782

#### **Moundsville PD**

Offense	Offense Count	Crime Rate (per 1,000 persons)
Aggravated Assault	15	1.64
All Other Larceny	86	9.40

Arson	6	0.66
Assisting or Promoting Prostitution	1	0.11
Burglary/Breaking & Entering	63	6.89
Counterfeiting/Forgery	7	0.77
Credit Card/Automatic Teller Fraud	13	1.42
Destruction/Damage/Vandalism of Property	146	15.97
Drug/Narcotic Violations	33	3.61
Embezzlement	4	0.44
False Pretenses/Swindle/Confidence Game	17	1.86
Forcible Rape	1	0.11
Intimidation	10	1.09
Motor Vehicle Theft	8	0.87
Robbery	2	0.22
Shoplifting	40	4.37
Simple Assault	125	13.67
Stolen Property Offenses	16	1.75
Theft From Building	6	0.66
Theft From Coin Operated Machine or Device	1	0.11
Theft From Motor Vehicle	75	8.20
Theft of Motor Vehicle Parts/Accessories	12	1.31
Weapon Law Violations	10	1.09

**Population Index Offense Count** Crime Rate **Moundsville PD** 309 33.79 9,145

#### **Moundsville SP**

Offense	Offense Count	Crime Rate (per 1,000 persons)
Aggravated Assault	1	N/A
Burglary/Breaking & Entering	2	N/A
Counterfeiting/Forgery	2	N/A
Destruction/Damage/Vandalism of Property	6	N/A
Drug/Narcotic Violations	67	N/A
False Pretenses/Swindle/Confidence Game	8	N/A
Forcible Fondling	9	N/A
Forcible Sodomy	1	N/A
Impersonation	1	N/A
Intimidation	3	N/A
Motor Vehicle Theft	4	N/A
Pornography/Obscene Material	4	N/A
Shoplifting	1	N/A
Simple Assault	29	N/A
Statutory Rape	7	N/A
Theft From Building	8	N/A
Theft of Motor Vehicle Parts/Accessories	5	N/A
Weapon Law Violations	1	N/A

**Crime Rate Population Index Offense Count** 21

**Moundsville SP** 

### **Mason**

#### DNR - 5 - Mason

Offense Count Crime Rate (per 1,000 persons)

Drug/Narcotic Violations 1 N/A

Index Offense Count Crime Rate Population

# DNR - 5 - Mason Mason Co SO

Offense	Offense Count	Crime Rate (per 1,000 persons)
Aggravated Assault	7	0.40
All Other Larceny	14	0.79
Counterfeiting/Forgery	4	0.23
Credit Card/Automatic Teller Fraud	3	0.17
Destruction/Damage/Vandalism of Property	49	2.77
Drug Equipment Violations	2	0.11
Drug/Narcotic Violations	6	0.34
False Pretenses/Swindle/Confidence Game	2	0.11
Forcible Fondling	4	0.23
Intimidation	6	0.34
Kidnaping/Abduction	1	0.06
Motor Vehicle Theft	17	0.96
Pornography/Obscene Material	1	0.06
Robbery	1	0.06
Sexual Assault With An Object	1	0.06
Shoplifting	1	0.06
Simple Assault	29	1.64
Theft From Building	134	7.56
Theft From Motor Vehicle	9	0.51
Theft of Motor Vehicle Parts/Accessories	1	0.06
Weapon Law Violations	1	0.06
Wire Fraud	1	0.06

Index Offense CountCrime RatePopulationMason Co SO18410.3817,718

#### **New Haven PD**

Offense	Offense Count	Crime Rate (per 1,000 persons)
Aggravated Assault	1	0.66
All Other Larceny	3	1.98
Burglary/Breaking & Entering	8	5.29
Counterfeiting/Forgery	1	0.66
Destruction/Damage/Vandalism of Property	2	1.32
Drug/Narcotic Violations	1	0.66
Intimidation	1	0.66
Motor Vehicle Theft	1	0.66
Simple Assault	5	3.31

Statutory Rape	1	0.66
Theft From Building	1	0.66
Theft From Motor Vehicle	2	1.32

	Index Offense Count	Crime Rate	<u>Population</u>
New Haven PD	16	10.58	1,512

#### **Point Pleasant PD**

Offense	Offense Count	Crime Rate (per 1,000 persons)
Aggravated Assault	12	2.73
All Other Larceny	81	18.40
Burglary/Breaking & Entering	31	7.04
Counterfeiting/Forgery	10	2.27
Destruction/Damage/Vandalism of Property	71	16.13
Drug/Narcotic Violations	24	5.45
False Pretenses/Swindle/Confidence Game	23	5.23
Forcible Fondling	2	0.45
Forcible Rape	1	0.23
Impersonation	2	0.45
Intimidation	8	1.82
Kidnaping/Abduction	1	0.23
Motor Vehicle Theft	9	2.04
Pornography/Obscene Material	1	0.23
Purse-snatching	4	0.91
Robbery	5	1.14
Sexual Assault With An Object	2	0.45
Shoplifting	10	2.27
Simple Assault	50	11.36
Stolen Property Offenses	3	0.68
Theft From Building	9	2.04
Theft From Coin Operated Machine or Device	2	0.45
Theft From Motor Vehicle	20	4.54
Theft of Motor Vehicle Parts/Accessories	3	0.68
Weapon Law Violations	2	0.45

Point Pleasant PD Index Offense Count Crime Rate Population 42.49 4,401

#### **Point Pleasant SP**

Offense	Offense Count	Crime Rate (per 1,000 persons)
Aggravated Assault	3	N/A
All Other Larceny	32	N/A
Burglary/Breaking & Entering	32	N/A
Counterfeiting/Forgery	2	N/A
Destruction/Damage/Vandalism of Property	25	N/A
Drug Equipment Violations	3	N/A
Drug/Narcotic Violations	63	N/A
Embezzlement	1	N/A
False Pretenses/Swindle/Confidence Game	16	N/A

2	N/A
3	N/A
1	N/A
1	N/A
6	N/A
6	N/A
1	N/A
1	N/A
3	N/A
11	N/A
2	N/A
1	N/A
2	N/A
	3 1 1 6 6 1 1 3 11 2

Index Offense Count Crime Rate Population

Point Pleasant SP 83

### **McDowell**

#### **DNR - 4 - McDowell**

 Offense
 Offense Count
 Crime Rate (per 1,000 persons)

 Drug/Narcotic Violations
 5
 N/A

Index Offense Count Crime Rate Population

DNR - 4 - McDowell 0

#### Mc Dowell Co SO

Offense	Offense Count	Crime Rate (per 1,000 persons)	
Aggravated Assault	7	0.42	
All Other Larceny	37	2.21	
Burglary/Breaking & Entering	20	1.19	
Counterfeiting/Forgery	2	0.12	
Destruction/Damage/Vandalism of Property	24	1.43	
Drug/Narcotic Violations	12	0.72	
Embezzlement	1	0.06	
False Pretenses/Swindle/Confidence Game	1	0.06	
Intimidation	37	2.21	
Motor Vehicle Theft	11	0.66	
Murder and Nonnegligent Manslaughter	2	0.12	
Robbery	2	0.12	
Simple Assault	49	2.93	
Statutory Rape	1	0.06	
Stolen Property Offenses	2	0.12	
Theft From Building	4	0.24	
Theft From Motor Vehicle	2	0.12	
Theft of Motor Vehicle Parts/Accessories	1	0.06	
Weapon Law Violations	1	0.06	

	<b>Index Offense Count</b>	Crime Rate	<b>Population</b>
Mc Dowell Co SO	86	5.14	16,739

#### Welch PD

Offense Count	Crime Rate (per 1,000 persons)
1	0.45
1	0.45
1	0.45
1	0.45
2	0.91
	1 1 1 1

Welch PD 1.36 2,198 Population 2 1.36 Population

#### **Welch SP**

Offense	Offense Count	Crime Rate (per 1,000 persons)
Aggravated Assault	38	N/A
All Other Larceny	59	N/A
Burglary/Breaking & Entering	26	N/A
Counterfeiting/Forgery	2	N/A
Destruction/Damage/Vandalism of Property	32	N/A
Drug/Narcotic Violations	2	N/A
False Pretenses/Swindle/Confidence Game	1	N/A
Forcible Fondling	1	N/A
Intimidation	31	N/A
Motor Vehicle Theft	13	N/A
Robbery	2	N/A
Sexual Assault With An Object	2	N/A
Shoplifting	2	N/A
Simple Assault	79	N/A
Theft From Building	3	N/A
Theft From Motor Vehicle	7	N/A
Theft of Motor Vehicle Parts/Accessories	20	N/A
Weapon Law Violations	1	N/A

Welch SP Index Offense Count Crime Rate Population

170

### **Mercer**

#### **BCI - Bluefield**

Offense	Offense Count	Crime Rate (per 1,000 persons)
Aggravated Assault	1	N/A
All Other Larceny	1	N/A
Drug/Narcotic Violations	349	N/A
False Pretenses/Swindle/Confidence Game	1	N/A
Prostitution	2	N/A
Stolen Property Offenses	1	N/A
Weapon Law Violations	2	N/A

<b>Index Offense Count</b>	Crime Rate	<b>Population</b>
2		

#### **BCI - Bluefield**

#### **Bluefield PD**

Offense	Offense Count	Crime Rate (per 1,000 persons)
Aggravated Assault	32	2.90
All Other Larceny	88	7.99
Arson	2	0.18
Burglary/Breaking & Entering	118	10.71
Counterfeiting/Forgery	19	1.72
Credit Card/Automatic Teller Fraud	8	0.73
Destruction/Damage/Vandalism of Property	151	13.70
Drug Equipment Violations	1	0.09
Drug/Narcotic Violations	48	4.36
Embezzlement	3	0.27
False Pretenses/Swindle/Confidence Game	8	0.73
Forcible Fondling	3	0.27
Forcible Rape	7	0.64
Intimidation	9	0.82
Motor Vehicle Theft	16	1.45
Murder and Nonnegligent Manslaughter	2	0.18
Robbery	11	1.00
Sexual Assault With An Object	1	0.09
Shoplifting	25	2.27
Simple Assault	137	12.43
Stolen Property Offenses	3	0.27
Theft From Building	8	0.73
Theft From Coin Operated Machine or Device	€ <u>2</u>	0.18
Theft From Motor Vehicle	29	2.63
Theft of Motor Vehicle Parts/Accessories	21	1.91
Weapon Law Violations	11	1.00
Wire Fraud	1	0.09

Bluefield PD | Index Offense Count | Crime Rate | Population | 359 | 32.58 | 11,018

### **Concord College Security**

Offense	Offense Count	Crime Rate (per 1,000 persons)
Aggravated Assault	2	N/A
All Other Larceny	7	N/A
Burglary/Breaking & Entering	10	N/A
Credit Card/Automatic Teller Fraud	1	N/A
Destruction/Damage/Vandalism of Property	9	N/A
Drug/Narcotic Violations	10	N/A
Intimidation	16	N/A
Theft From Building	16	N/A
Theft From Motor Vehicle	3	N/A

Concord College Security	Index Offe		Crime	Rate	<u>Population</u>
DNR - 4 - Mercer					
Offense		Offense Cou	ınt C	uius a Da	to (nor 4 000 norsons)
Drug/Narcotic Violations			<u> </u>	rime Ka	te (per 1,000 persons)
Drug/Narcotte Violations		1			N/A
DNR - 4 - Mercer	Index Offe 0	nse Count	Crime	Rate	<u>Population</u>
Mercer Co SO					
Offense		Offense Cou	ınt C	rime Ra	te (per 1,000 persons)
Aggravated Assault		62		1.4	
All Other Larceny		51		1.2	
Arson		4		0.1	
Burglary/Breaking & Entering		231		5.4	
Counterfeiting/Forgery		31		0.7	
Destruction/Damage/Vandalis	m of Property	258		6.1	
Drug Equipment Violations	. ,	5		0.1	
Drug/Narcotic Violations		64		1.5	
Embezzlement		8		0.1	
False Pretenses/Swindle/Conf	idence Game	40		0.1	
Forcible Fondling		6		0.5	
Forcible Rape		-			
Forcible Sodomy		2		0.0	
Impersonation		4		0.1	
Intimidation		9		0.2	
Kidnaping/Abduction		72		1.7	
Motor Vehicle Theft		3		0.0	
Murder and Nonnegligent Man	elaughter	35		8.0	
Pornography/Obscene Materia	_	2		0.0	
• , ,	11	1		0.0	
Robbery		16		0.3	
Sexual Assault With An Object	· ·	1		0.0	
Shoplifting		43		1.0	
Simple Assault		234		5.5	6
Stolen Property Offenses		8		0.1	9
Theft From Building		88		2.0	9
Theft From Coin Operated Mac	chine or Device	3		0.0	7
Theft From Motor Vehicle		59		1.4	0
Theft of Motor Vehicle Parts/A	ccessories	28		0.6	7
Weapon Law Violations		20		0.4	8
	Index Offe	nse Count	Crime	Rate	<u>Population</u>
Mercer Co SO	62			4.74	42,065
Princeton PD					
Offense		Offense Cou	ınt C	rime Ra	te (per 1,000 persons)
Aggravated Assault		24		3.8	
All Other Larceny		177		28.4	
				_•	

Arson	2	0.32
Assisting or Promoting Prostitution	1	0.16
Burglary/Breaking & Entering	88	14.15
Counterfeiting/Forgery	39	6.27
Credit Card/Automatic Teller Fraud	4	0.64
Destruction/Damage/Vandalism of Property	201	32.33
Drug/Narcotic Violations	79	12.71
Embezzlement	3	0.48
False Pretenses/Swindle/Confidence Game	19	3.06
Forcible Fondling	2	0.32
Forcible Rape	2	0.32
Intimidation	39	6.27
Kidnaping/Abduction	1	0.16
Motor Vehicle Theft	23	3.70
Murder and Nonnegligent Manslaughter	1	0.16
Pornography/Obscene Material	1	0.16
Prostitution	9	1.45
Purse-snatching	13	2.09
Robbery	13	2.09
Sexual Assault With An Object	1	0.16
Shoplifting	74	11.90
Simple Assault	114	18.34
Theft From Building	6	0.97
Theft From Coin Operated Machine or Device	1	0.16
Theft From Motor Vehicle	52	8.36
Theft of Motor Vehicle Parts/Accessories	28	4.50
Weapon Law Violations	10	1.61

Princeton PD Index Offense Count 502 Crime Rate 80.75 Population 6,217

### **Princeton SP**

Offense Count	Crime Rate (per 1,000 persons)
34	N/A
185	N/A
1	N/A
133	N/A
12	N/A
8	N/A
144	N/A
34	N/A
12	N/A
45	N/A
6	N/A
3	N/A
1	N/A
12	N/A
65	N/A
	34 185 1 133 12 8 144 34 12 45 6 3 1

Kidnaping/Abduction	1	N/A
Motor Vehicle Theft	35	N/A
Murder and Nonnegligent Manslaughter	1	N/A
Robbery	12	N/A
Shoplifting	34	N/A
Simple Assault	146	N/A
Statutory Rape	1	N/A
Stolen Property Offenses	3	N/A
Theft From Motor Vehicle	96	N/A
Theft of Motor Vehicle Parts/Accessories	4	N/A
Weapon Law Violations	6	N/A

Index Offense Count 537 Crime Rate Population

Princeton SP 53

### **Turnpike - Mercer**

Offense	Offense Count	Crime Rate (per 1,000 persons)
All Other Larceny	2	N/A
Counterfeiting/Forgery	2	N/A
Destruction/Damage/Vandalism of Property	4	N/A
Drug/Narcotic Violations	11	N/A
Sexual Assault With An Object	1	N/A
Simple Assault	2	N/A
Theft From Motor Vehicle	1	N/A

Index Offense Count Crime Rate Population
3

Turnpike - Mercer

### **Mineral**

### **Keyser PD**

Offense	Offense Count	Crime Rate (per 1,000 persons)
Aggravated Assault	2	0.38
Burglary/Breaking & Entering	49	9.35
Counterfeiting/Forgery	2	0.38
Credit Card/Automatic Teller Fraud	5	0.95
Destruction/Damage/Vandalism of Property	43	8.20
Drug Equipment Violations	6	1.14
Drug/Narcotic Violations	63	12.02
False Pretenses/Swindle/Confidence Game	2	0.38
Forcible Fondling	3	0.57
Forcible Rape	2	0.38
Incest	1	0.19
Intimidation	1	0.19
Motor Vehicle Theft	3	0.57
Pornography/Obscene Material	1	0.19
Robbery	5	0.95
Sexual Assault With An Object	3	0.57

Shoplifting	24	4.58
Simple Assault	48	9.16
Theft From Building	51	9.73
Theft From Motor Vehicle	27	5.15
Theft of Motor Vehicle Parts/Accessories	6	1.14
Welfare Fraud	1	0.19
Wire Fraud	1	0.19

Index Offense CountCrime RatePopulationKeyser PD16932.245,242

### **Keyser SP**

,		
Offense	Offense Count	Crime Rate (per 1,000 persons)
Aggravated Assault	16	N/A
All Other Larceny	58	N/A
Arson	4	N/A
Assisting or Promoting Prostitution	1	N/A
Burglary/Breaking & Entering	89	N/A
Counterfeiting/Forgery	18	N/A
Credit Card/Automatic Teller Fraud	2	N/A
Destruction/Damage/Vandalism of Property	115	N/A
Drug/Narcotic Violations	37	N/A
Extortion/Blackmail	1	N/A
False Pretenses/Swindle/Confidence Game	34	N/A
Forcible Fondling	3	N/A
Forcible Rape	2	N/A
Forcible Sodomy	2	N/A
Impersonation	4	N/A
Intimidation	32	N/A
Kidnaping/Abduction	2	N/A
Motor Vehicle Theft	11	N/A
Pornography/Obscene Material	1	N/A
Prostitution	1	N/A
Robbery	2	N/A
Shoplifting	7	N/A
Simple Assault	98	N/A
Statutory Rape	2	N/A
Stolen Property Offenses	5	N/A
Theft From Building	3	N/A
Theft From Coin Operated Machine or Device	<sup>E</sup> 1	N/A
Theft From Motor Vehicle	22	N/A
Theft of Motor Vehicle Parts/Accessories	33	N/A
Weapon Law Violations	8	N/A

Index Offense Count Crime Rate Population

Keyser SP 244

#### **Mineral Co SO**

Offense Count Crime Rate (per 1,000 persons)

Aggravated Assault	62	3.12
All Other Larceny	11	0.55
Burglary/Breaking & Entering	7	0.35
Counterfeiting/Forgery	2	0.10
Destruction/Damage/Vandalism of Property	12	0.60
Drug/Narcotic Violations	24	1.21
False Pretenses/Swindle/Confidence Game	6	0.30
Forcible Fondling	2	0.10
Forcible Sodomy	1	0.05
Incest	1	0.05
Intimidation	9	0.45
Motor Vehicle Theft	1	0.05
Murder and Nonnegligent Manslaughter	1	0.05
Purse-snatching	1	0.05
Robbery	2	0.10
Sexual Assault With An Object	1	0.05
Shoplifting	7	0.35
Simple Assault	5	0.25
Theft From Building	6	0.30
Theft From Motor Vehicle	4	0.20
Weapon Law Violations	2	0.10

	Index Offense Count	Crime Rate	<b>Population</b>
Mineral Co SO	102	5.13	19.866

#### **Potomac State College Police**

Offense	Offense Count	Crime Rate (per 1,000 persons)
All Other Larceny	4	N/A
Arson	1	N/A
Burglary/Breaking & Entering	1	N/A
Destruction/Damage/Vandalism of Property	8	N/A
Drug/Narcotic Violations	11	N/A
Forcible Rape	1	N/A
Simple Assault	2	N/A
Theft From Building	7	N/A

Potomac State College Police 13 <u>Crime Rate Population</u>

#### Minao

#### DNR - 5 - Mingo

 Offense
 Offense Count
 Crime Rate (per 1,000 persons)

 Drug/Narcotic Violations
 1
 N/A

Index Offense Count Crime Rate Population

DNR - 5 - Mingo

**Gilbert SP** 

Offense Count Crime Rate (per 1,000 persons)

Aggravated Assault	16	N/A
All Other Larceny	57	N/A
Arson	1	N/A
Burglary/Breaking & Entering	32	N/A
Counterfeiting/Forgery	4	N/A
Destruction/Damage/Vandalism of Property	27	N/A
Drug/Narcotic Violations	71	N/A
False Pretenses/Swindle/Confidence Game	5	N/A
Forcible Fondling	1	N/A
Forcible Rape	1	N/A
Impersonation	2	N/A
Intimidation	17	N/A
Kidnaping/Abduction	2	N/A
Motor Vehicle Theft	7	N/A
Sexual Assault With An Object	1	N/A
Simple Assault	33	N/A
Stolen Property Offenses	8	N/A
Theft of Motor Vehicle Parts/Accessories	13	N/A
Weapon Law Violations	6	N/A

Gilbert SP Index Offense Count Crime Rate Population

126

### Mingo Co SO

Offense	Offense Count	Crime Rate (per 1,000 persons)
Aggravated Assault	7	0.32
All Other Larceny	1	0.05
Burglary/Breaking & Entering	2	0.09
<b>Destruction/Damage/Vandalism of Property</b>	6	0.27
Drug/Narcotic Violations	1	0.05
Forcible Fondling	1	0.05
Impersonation	1	0.05
Intimidation	12	0.55
Motor Vehicle Theft	2	0.09
Murder and Nonnegligent Manslaughter	1	0.05
Simple Assault	54	2.45
Theft From Building	1	0.05
Theft From Motor Vehicle	1	0.05

#### Williamson PD

Offense	Offense Count	Crime Rate (per 1,000 persons)
Aggravated Assault	9	2.93
All Other Larceny	29	9.43
Burglary/Breaking & Entering	22	7.16
Counterfeiting/Forgery	4	1.30
Destruction/Damage/Vandalism of Property	32	10.41

Drug/Narcotic Violations 10 3.25 False Pretenses/Swindle/Confidence Game 1 0.33	
False Pretenses/Swindle/Confidence Game 0.33	
Forcible Rape 1 0.33	
Impersonation 2 0.65	
Intimidation 2 0.65	
Kidnaping/Abduction 1 0.33	
Motor Vehicle Theft 4 1.30	
Robbery 1 0.33	
Shoplifting 1 0.33	
Simple Assault 32 10.41	
Stolen Property Offenses 2 0.65	
Theft From Building 2 0.65	
Theft From Motor Vehicle 3 0.98	
Theft of Motor Vehicle Parts/Accessories 1 0.33	

#### Williamson SP

Offense	Offense Count	Crime Rate (per 1,000 persons)
Aggravated Assault	19	N/A
All Other Larceny	44	N/A
Arson	3	N/A
Burglary/Breaking & Entering	46	N/A
Counterfeiting/Forgery	7	N/A
<b>Destruction/Damage/Vandalism of Property</b>	67	N/A
Drug Equipment Violations	1	N/A
Drug/Narcotic Violations	148	N/A
False Pretenses/Swindle/Confidence Game	9	N/A
Forcible Fondling	2	N/A
Forcible Rape	1	N/A
Impersonation	5	N/A
Intimidation	26	N/A
Kidnaping/Abduction	1	N/A
Motor Vehicle Theft	23	N/A
Robbery	1	N/A
Shoplifting	6	N/A
Simple Assault	63	N/A
Statutory Rape	1	N/A
Stolen Property Offenses	1	N/A
Theft From Building	2	N/A
Theft From Motor Vehicle	5	N/A
Theft of Motor Vehicle Parts/Accessories	29	N/A
Weapon Law Violations	15	N/A

Index Offense Count Crime Rate Population

Williamson SP 176

### **Monongalia**

#### **Granville PD**

Offense	Offense Count	Crime Rate (per 1,000 persons)
Aggravated Assault	12	14.81
All Other Larceny	27	33.33
Arson	1	1.23
Burglary/Breaking & Entering	6	7.41
Counterfeiting/Forgery	3	3.70
Credit Card/Automatic Teller Fraud	4	4.94
Destruction/Damage/Vandalism of Property	10	12.35
Drug/Narcotic Violations	18	22.22
Embezzlement	6	7.41
False Pretenses/Swindle/Confidence Game	2	2.47
Forcible Fondling	1	1.23
Intimidation	4	4.94
Pornography/Obscene Material	3	3.70
Sexual Assault With An Object	2	2.47
Shoplifting	36	44.44
Simple Assault	3	3.70
Stolen Property Offenses	1	1.23
Theft From Building	2	2.47
Theft From Motor Vehicle	4	4.94
Weapon Law Violations	3	3.70

Granville PD Index Offense Count 87 Crime Rate Population 810

### Monongalia Co SO

Offense	Offense Count	Crime Rate (per 1,000 persons)
Aggravated Assault	56	1.08
All Other Larceny	294	5.65
Arson	4	0.08
Burglary/Breaking & Entering	83	1.60
Counterfeiting/Forgery	9	0.17
Credit Card/Automatic Teller Fraud	9	0.17
Destruction/Damage/Vandalism of Property	171	3.29
Drug/Narcotic Violations	19	0.37
Embezzlement	2	0.04
False Pretenses/Swindle/Confidence Game	22	0.42
Forcible Fondling	1	0.02
Forcible Rape	1	0.02
Impersonation	3	0.06
Incest	1	0.02
Intimidation	15	0.29
Motor Vehicle Theft	20	0.38
Pornography/Obscene Material	2	0.04

Purse-snatching	2	0.04
Robbery	2	0.04
Shoplifting	69	1.33
Simple Assault	57	1.10
Theft From Building	4	0.08
Theft From Motor Vehicle	45	0.87

Index Offense CountCrime RatePopulationMonongalia Co SO57611.0852,007

### **Morgantown PD**

Offense	Offense Count	Crime Rate (per 1,000 persons)
Aggravated Assault	88	2.96
All Other Larceny	486	16.35
Arson	5	0.17
Burglary/Breaking & Entering	210	7.07
Counterfeiting/Forgery	18	0.61
Credit Card/Automatic Teller Fraud	39	1.31
Destruction/Damage/Vandalism of Property	523	17.60
Drug/Narcotic Violations	64	2.15
Embezzlement	10	0.34
Extortion/Blackmail	2	0.07
False Pretenses/Swindle/Confidence Game	21	0.71
Forcible Fondling	5	0.17
Forcible Rape	11	0.37
Forcible Sodomy	2	0.07
Impersonation	3	0.10
Intimidation	18	0.61
Kidnaping/Abduction	1	0.03
Motor Vehicle Theft	21	0.71
Murder and Nonnegligent Manslaughter	1	0.03
Robbery	23	0.77
Sexual Assault With An Object	6	0.20
Shoplifting	82	2.76
Simple Assault	158	5.32
Stolen Property Offenses	1	0.03
Theft From Building	1	0.03
Theft From Motor Vehicle	5	0.17
Theft of Motor Vehicle Parts/Accessories	59	1.99
Weapon Law Violations	8	0.27

Index Offense CountCrime RatePopulationMorgantown PD98733.2129,716

### **Morgantown SP**

Offense	Offense Count	Crime Rate (per 1,000 persons)
Aggravated Assault	26	N/A
All Other Larceny	118	N/A
Arson	2	N/A

Burglary/Breaking & Entering	193	N/A
Counterfeiting/Forgery	28	N/A
Credit Card/Automatic Teller Fraud	17	N/A
Destruction/Damage/Vandalism of Property	255	N/A
Drug/Narcotic Violations	27	N/A
Embezzlement	17	N/A
False Pretenses/Swindle/Confidence Game	27	N/A
Forcible Fondling	7	N/A
Forcible Rape	3	N/A
Forcible Sodomy	1	N/A
Impersonation	10	N/A
Intimidation	28	N/A
Kidnaping/Abduction	1	N/A
Motor Vehicle Theft	44	N/A
Pornography/Obscene Material	2	N/A
Purse-snatching	1	N/A
Robbery	17	N/A
Sexual Assault With An Object	2	N/A
Shoplifting	88	N/A
Simple Assault	92	N/A
Statutory Rape	1	N/A
Stolen Property Offenses	9	N/A
Theft From Building	39	N/A
Theft From Coin Operated Machine or Device	1	N/A
Theft From Motor Vehicle	113	N/A
Theft of Motor Vehicle Parts/Accessories	57	N/A
Weapon Law Violations	3	N/A
Wire Fraud	1	N/A

Index Offense CountCrime RatePopulationMorgantown SP700

#### tf Monongalia Valley Drug

 Offense
 Offense Count
 Crime Rate (per 1,000 persons)

 Drug/Narcotic Violations
 21
 N/A

Index Offense Count Crime Rate Population
0

#### **Westover PD**

tf Monongalia Valley Drug

Offense	Offense Count	Crime Rate (per 1,000 persons)
Aggravated Assault	1	0.25
All Other Larceny	1	0.25
Burglary/Breaking & Entering	6	1.47
Counterfeiting/Forgery	1	0.25
Destruction/Damage/Vandalism of Property	2	0.49
Drug/Narcotic Violations	2	0.49
False Pretenses/Swindle/Confidence Game	2	0.49
Intimidation	1	0.25

Motor Vehicle Theft	1	0.25
Robbery	1	0.25
Simple Assault	12	2.95
Weapon Law Violations	1	0.25

**Index Offense Count** Crime Rate **Population Westover PD** 2.46 4,071

#### **WV UNIVERSITY - POLICE**

Offense	Offense Count	Crime Rate (per 1,000 pe	ersons)
Aggravated Assault	30	N/A	
All Other Larceny	36	N/A	
Arson	1	N/A	
Burglary/Breaking & Entering	10	N/A	
Credit Card/Automatic Teller Fraud	4	N/A	
Destruction/Damage/Vandalism of Property	111	N/A	
Drug Equipment Violations	5	N/A	
Drug/Narcotic Violations	37	N/A	
Embezzlement	1	N/A	
False Pretenses/Swindle/Confidence Game	12	N/A	
Forcible Fondling	3	N/A	
Forcible Rape	1	N/A	
Forcible Sodomy	1	N/A	
Impersonation	1	N/A	
Intimidation	20	N/A	
Motor Vehicle Theft	4	N/A	
Pocket-picking	2	N/A	
Robbery	3	N/A	
Simple Assault	38	N/A	
Theft From Building	82	N/A	
Theft From Coin Operated Machine or Device	<b>2</b>	N/A	
Theft From Motor Vehicle	30	N/A	
Weapon Law Violations	1	N/A	
Index Offe	nse Count (	Crime Rate Population	

Index Offense Count Crime Rate Population 200

WV UNIVERSITY - POLICE

### <u>Monroe</u>

### **Monroe Co SO**

Offense	Offense Count	Crime Rate (per 1,000 persons)
Aggravated Assault	8	0.62
All Other Larceny	12	0.93
Burglary/Breaking & Entering	22	1.70
Credit Card/Automatic Teller Fraud	1	0.08
Destruction/Damage/Vandalism of Property	25	1.93
Drug/Narcotic Violations	1	0.08
Robbery	1	0.08

Simple Assault	34	2.63
Stolen Property Offenses	1	0.08
Theft From Building	8	0.62
Theft From Motor Vehicle	1	0.08
Theft of Motor Vehicle Parts/Accessories	1	0.08
Weapon Law Violations	4	0.31

Index Offense Count 53 Crime Rate **Population Monroe Co SO** 12,930 4.10

#### **Union SP**

Offense	Offense Count	Crime Ra	ate (per 1,000 persons)
Aggravated Assault	8		N/A
All Other Larceny	22		N/A
Burglary/Breaking & Entering	43		N/A
Counterfeiting/Forgery	8		N/A
Destruction/Damage/Vandalism of Pro	perty 31		N/A
Drug/Narcotic Violations	14		N/A
False Pretenses/Swindle/Confidence (	Game 19		N/A
Forcible Fondling	1		N/A
Intimidation	30		N/A
Motor Vehicle Theft	4		N/A
Pornography/Obscene Material	1		N/A
Sexual Assault With An Object	1		N/A
Simple Assault	16		N/A
Statutory Rape	2		N/A
Stolen Property Offenses	2		N/A
Theft From Building	5		N/A
Theft From Motor Vehicle	6		N/A
Theft of Motor Vehicle Parts/Accessor	ies 6		N/A
Weapon Law Violations	2		N/A
Inde	ex Offense Count Cr	ime Rate	<u>Population</u>

Index Offense Count 94 **Union SP** 

### <u>Morgan</u>

### **Berkeley Springs SP**

Offense	Offense Count	Crime Rate (per 1,000 persons)
Aggravated Assault	11	N/A
All Other Larceny	18	N/A
Burglary/Breaking & Entering	57	N/A
Counterfeiting/Forgery	6	N/A
Credit Card/Automatic Teller Fraud	1	N/A
Destruction/Damage/Vandalism of Property	57	N/A
Drug/Narcotic Violations	9	N/A
Embezzlement	1	N/A
False Pretenses/Swindle/Confidence Game	6	N/A

Forcible Fondling	1	N/A
Forcible Rape	1	N/A
Impersonation	3	N/A
Intimidation	22	N/A
Motor Vehicle Theft	13	N/A
Robbery	1	N/A
Sexual Assault With An Object	1	N/A
Shoplifting	6	N/A
Simple Assault	39	N/A
Stolen Property Offenses	4	N/A
Theft From Building	17	N/A
Theft From Coin Operated Machine or Device	2	N/A
Theft From Motor Vehicle	8	N/A
Theft of Motor Vehicle Parts/Accessories	19	N/A
Weapon Law Violations	1	N/A
Wire Fraud	4	N/A

Index Offense CountCrime RatePopulation153

Berkeley Springs SP 1

### **Morgan Co SO**

Offense	Offense Count	Crime Rate (per 1,000 persons)
Aggravated Assault	8	0.52
All Other Larceny	58	3.78
Arson	1	0.07
Burglary/Breaking & Entering	31	2.02
Counterfeiting/Forgery	1	0.07
Credit Card/Automatic Teller Fraud	2	0.13
Destruction/Damage/Vandalism of Property	55	3.58
Drug/Narcotic Violations	23	1.50
False Pretenses/Swindle/Confidence Game	10	0.65
Forcible Fondling	1	0.07
Forcible Rape	2	0.13
Impersonation	2	0.13
Incest	1	0.07
Intimidation	7	0.46
Motor Vehicle Theft	8	0.52
Pocket-picking	2	0.13
Shoplifting	2	0.13
Simple Assault	50	3.25
Statutory Rape	1	0.07
Stolen Property Offenses	1	0.07
Theft From Building	2	0.13
Theft From Motor Vehicle	7	0.46
Theft of Motor Vehicle Parts/Accessories	1	0.07
Weapon Law Violations	4	0.26

### **Nicholas**

Morgan Co SO

#### **Nicholas Co SO**

Offense	Offense Count	Crime Rate (per 1,000 persons)
Aggravated Assault	33	1.61
All Other Larceny	157	7.66
Arson	2	0.10
Burglary/Breaking & Entering	101	4.92
Counterfeiting/Forgery	21	1.02
Credit Card/Automatic Teller Fraud	9	0.44
Destruction/Damage/Vandalism of Property	198	9.65
Drug Equipment Violations	3	0.15
Drug/Narcotic Violations	23	1.12
Embezzlement	1	0.05
Extortion/Blackmail	1	0.05
False Pretenses/Swindle/Confidence Game	20	0.98
Forcible Fondling	4	0.20
Forcible Rape	3	0.15
Forcible Sodomy	1	0.05
Impersonation	1	0.05
Intimidation	198	9.65
Kidnaping/Abduction	12	0.59
Motor Vehicle Theft	30	1.46
Murder and Nonnegligent Manslaughter	1	0.05
Pocket-picking	1	0.05
Purse-snatching	1	0.05
Robbery	2	0.10
Shoplifting	33	1.61
Simple Assault	174	8.48
Stolen Property Offenses	7	0.34
Theft From Building	98	4.78
Theft From Coin Operated Machine or Device	€ 1	0.05
Theft From Motor Vehicle	38	1.85
Theft of Motor Vehicle Parts/Accessories	38	1.85
Weapon Law Violations	14	0.68

Index Offense CountCrime RatePopulationNicholas Co SO53726.1820,508

#### **Richwood SP**

Offense	Offense Count	Crime Rate (per 1,000 persons)
Aggravated Assault	3	N/A
All Other Larceny	11	N/A
Burglary/Breaking & Entering	5	N/A

Counterfeiting/Forgery	9	N/A
Credit Card/Automatic Teller Fraud	3	N/A
Destruction/Damage/Vandalism of Property	15	N/A
Drug Equipment Violations	1	N/A
Drug/Narcotic Violations	20	N/A
Embezzlement	1	N/A
False Pretenses/Swindle/Confidence Game	5	N/A
Impersonation	1	N/A
Intimidation	10	N/A
Motor Vehicle Theft	3	N/A
Murder and Nonnegligent Manslaughter	1	N/A
Robbery	1	N/A
Sexual Assault With An Object	1	N/A
Shoplifting	3	N/A
Simple Assault	8	N/A
Stolen Property Offenses	1	N/A
Theft From Building	5	N/A
Theft From Motor Vehicle	7	N/A
Theft of Motor Vehicle Parts/Accessories	2	N/A
Weapon Law Violations	1	N/A

Richwood SP

41

#### **Summersville PD**

Offense	Offense Count	Crime Rate (per 1,000 persons)
Aggravated Assault	6	1.81
All Other Larceny	62	18.70
Burglary/Breaking & Entering	11	3.32
Counterfeiting/Forgery	12	3.62
Credit Card/Automatic Teller Fraud	2	0.60
<b>Destruction/Damage/Vandalism of Property</b>	29	8.75
Drug/Narcotic Violations	21	6.33
False Pretenses/Swindle/Confidence Game	2	0.60
Intimidation	3	0.90
Motor Vehicle Theft	6	1.81
Purse-snatching	4	1.21
Shoplifting	108	32.57
Simple Assault	47	14.17
Stolen Property Offenses	3	0.90
Theft From Building	5	1.51
Theft From Coin Operated Machine or Device	€ 2	0.60
Theft From Motor Vehicle	26	7.84
Theft of Motor Vehicle Parts/Accessories	3	0.90

Summersville PD | Index Offense Count | Crime Rate | Population | 3,316 | 3,316

#### **Summersville SP**

Offense	Offense Count	Crime Rate (per 1,000 persons)
Aggravated Assault	2	N/A
All Other Larceny	13	N/A
Burglary/Breaking & Entering	17	N/A
Counterfeiting/Forgery	7	N/A
Credit Card/Automatic Teller Fraud	5	N/A
Destruction/Damage/Vandalism of Property	28	N/A
Drug/Narcotic Violations	11	N/A
False Pretenses/Swindle/Confidence Game	11	N/A
Forcible Fondling	3	N/A
Intimidation	8	N/A
Motor Vehicle Theft	5	N/A
Murder and Nonnegligent Manslaughter	1	N/A
Sexual Assault With An Object	2	N/A
Shoplifting	2	N/A
Simple Assault	16	N/A
Statutory Rape	1	N/A
Stolen Property Offenses	3	N/A
Theft From Building	23	N/A
Theft From Motor Vehicle	11	N/A
Theft of Motor Vehicle Parts/Accessories	10	N/A

Index Offense Count Crime Rate Population 84

tf Central WV Drug

**Summersville SP** 

 Offense
 Offense Count
 Crime Rate (per 1,000 persons)

 Drug/Narcotic Violations
 2
 N/A

tf Central WV Drug 0 Crime Rate Population

Ohio

#### **Bethlehem PD**

Offense	Offense Count	Crime Rate (per 1,000 persons)
All Other Larceny	1	0.40
Burglary/Breaking & Entering	1	0.40
Counterfeiting/Forgery	2	0.80
Destruction/Damage/Vandalism of Property	4	1.61
Stolen Property Offenses	1	0.40
Theft From Coin Operated Machine or Device	€ 3	1.20

Index Offense CountCrime RatePopulationBethlehem PD52.012,492

#### **Ohio Co SO**

Offense	Offense Count	Crime Rate (per 1,000 persons)
Aggravated Assault	62	5.92
All Other Larceny	40	3.82

Arson	1	0.10
Burglary/Breaking & Entering	26	2.48
Counterfeiting/Forgery	12	1.15
Credit Card/Automatic Teller Fraud	6	0.57
<b>Destruction/Damage/Vandalism of Property</b>	22	2.10
Drug/Narcotic Violations	17	1.62
Embezzlement	2	0.19
False Pretenses/Swindle/Confidence Game	5	0.48
Forcible Fondling	4	0.38
Forcible Rape	1	0.10
Forcible Sodomy	1	0.10
Impersonation	2	0.19
Incest	1	0.10
Intimidation	15	1.43
Motor Vehicle Theft	6	0.57
Sexual Assault With An Object	1	0.10
Shoplifting	34	3.25
Simple Assault	14	1.34
Theft From Building	8	0.76
Theft From Motor Vehicle	12	1.15
Weapon Law Violations	3	0.29

Index Offense CountCrime RatePopulationOhio Co SO18918.0510,472

#### tf Ohio Valley Drug & Vio Crime

OffenseOffense CountCrime Rate (per 1,000 persons)Drug/Narcotic Violations64N/A

Index Offense Count Crime Rate Population

tf Ohio Valley Drug & Vio Crime

#### **Wheeling PD**

Offense	Offense Count	Crime Rate (per 1,000 persons)
Aggravated Assault	68	2.36
All Other Larceny	403	13.97
Arson	4	0.14
Assisting or Promoting Prostitution	1	0.03
Burglary/Breaking & Entering	202	7.00
Counterfeiting/Forgery	70	2.43
Credit Card/Automatic Teller Fraud	34	1.18
Destruction/Damage/Vandalism of Property	509	17.65
Drug Equipment Violations	2	0.07
Drug/Narcotic Violations	140	4.85
Embezzlement	4	0.14
Extortion/Blackmail	1	0.03
False Pretenses/Swindle/Confidence Game	54	1.87
Forcible Fondling	12	0.42
Forcible Rape	22	0.76

Impersonation	8	0.28
Intimidation	233	8.08
Kidnaping/Abduction	2	0.07
Motor Vehicle Theft	55	1.91
Murder and Nonnegligent Manslaughter	1	0.03
Pornography/Obscene Material	3	0.10
Prostitution	3	0.10
Robbery	36	1.25
Shoplifting	97	3.36
Simple Assault	382	13.25
Stolen Property Offenses	10	0.35
Theft From Building	53	1.84
Theft From Motor Vehicle	172	5.96
Theft of Motor Vehicle Parts/Accessories	31	1.07
Weapon Law Violations	29	1.01

**Index Offense Count Crime Rate Population** Wheeling PD 1,140 28,838 39.53

#### Wheeling SP

Offense	Offense Count	Crime Rate (per 1,000 persons)
Aggravated Assault	3	N/A
All Other Larceny	19	N/A
Burglary/Breaking & Entering	10	N/A
Counterfeiting/Forgery	5	N/A
Destruction/Damage/Vandalism of Property	12	N/A
Drug/Narcotic Violations	21	N/A
Embezzlement	1	N/A
False Pretenses/Swindle/Confidence Game	10	N/A
Forcible Fondling	1	N/A
Forcible Rape	1	N/A
Impersonation	1	N/A
Intimidation	5	N/A
Motor Vehicle Theft	4	N/A
Pornography/Obscene Material	1	N/A
Sexual Assault With An Object	1	N/A
Shoplifting	15	N/A
Simple Assault	11	N/A
Theft From Motor Vehicle	2	N/A
Theft of Motor Vehicle Parts/Accessories	6	N/A

Index Offense Count 60 **Crime Rate** Population

**Pendleton** 

Franklin SP

Wheeling SP

Offense Offense Count Crime Rate (per 1,000 persons)

Aggravated Assault	2	N/A
All Other Larceny	14	N/A
Arson	1	N/A
Burglary/Breaking & Entering	19	N/A
Counterfeiting/Forgery	2	N/A
Credit Card/Automatic Teller Fraud	1	N/A
Destruction/Damage/Vandalism of Property	18	N/A
Drug/Narcotic Violations	13	N/A
Forcible Fondling	3	N/A
Forcible Rape	4	N/A
Intimidation	9	N/A
Kidnaping/Abduction	1	N/A
Motor Vehicle Theft	3	N/A
Robbery	1	N/A
Shoplifting	2	N/A
Simple Assault	23	N/A
Stolen Property Offenses	2	N/A
Theft From Building	3	N/A
Theft From Motor Vehicle	4	N/A
Weapon Law Violations	2	N/A

Index Offense Count 52 Crime Rate **Population** 

Franklin SP

### **Pleasants**

#### **Pleasants Co SO**

Offense	Offense Count	Crime Rate (per 1,000 persons)
Aggravated Assault	1	0.19
Burglary/Breaking & Entering	1	0.19
Destruction/Damage/Vandalism of Property	1	0.19
Drug/Narcotic Violations	1	0.19
Simple Assault	2	0.38

**Index Offense Count Population Crime Rate Pleasants Co SO** 0.38 5,261

### St Marys SP

Offense	Offense Count	Crime Rate (per 1,000 persons)
Aggravated Assault	2	N/A
All Other Larceny	10	N/A
Arson	1	N/A
Burglary/Breaking & Entering	5	N/A
Counterfeiting/Forgery	2	N/A
Credit Card/Automatic Teller Fraud	1	N/A
Destruction/Damage/Vandalism of Property	13	N/A
Drug/Narcotic Violations	2	N/A
False Pretenses/Swindle/Confidence Game	9	N/A

Forcible Fondling	2	N/A
Intimidation	5	N/A
Sexual Assault With An Object	1	N/A
Simple Assault	17	N/A
Statutory Rape	1	N/A
Theft From Building	1	N/A

St Marys SP 18

### **Pocahontas**

#### **Marlinton SP**

Offense	Offense Count	Crime R	ate (per 1,000 persons)
Aggravated Assault	15		N/A
All Other Larceny	37		N/A
Arson	1		N/A
Burglary/Breaking & Entering	27		N/A
Counterfeiting/Forgery	5		N/A
Destruction/Damage/Vandalism of Property	38		N/A
Drug/Narcotic Violations	34		N/A
Embezzlement	1		N/A
False Pretenses/Swindle/Confidence Game	4		N/A
Forcible Fondling	1		N/A
Forcible Rape	1		N/A
Impersonation	1		N/A
Intimidation	10		N/A
Kidnaping/Abduction	1		N/A
Motor Vehicle Theft	2		N/A
Pornography/Obscene Material	1		N/A
Sexual Assault With An Object	1		N/A
Shoplifting	11		N/A
Simple Assault	35		N/A
Theft From Motor Vehicle	2		N/A
Index Offe	ense Count C	rime Rate	Population

Index Offense Count Crime Rate Population

Marlinton SP 95

#### **Pocahontas Co SO**

OffenseOffense CountCrime Rate (per 1,000 persons)Drug/Narcotic Violations20.27

### **Preston**

### **Kingwood PD**

Offense Count Crime Rate (per 1,000 persons)

Aggravated Assault	3	1.02
All Other Larceny	8	2.72
Burglary/Breaking & Entering	2	0.68
Counterfeiting/Forgery	1	0.34
<b>Destruction/Damage/Vandalism of Property</b>	5	1.70
Drug/Narcotic Violations	1	0.34
Forcible Rape	1	0.34
Intimidation	1	0.34
Shoplifting	1	0.34
Simple Assault	3	1.02
Theft From Building	4	1.36
Theft From Motor Vehicle	1	0.34
Weapon Law Violations	1	0.34

Index Offense CountCrime RatePopulationKingwood PD206.802,943

# Kingwood SP

Offense	Offense Count	Crime Rate (per 1,000 persons)
Aggravated Assault	8	N/A
All Other Larceny	51	N/A
Arson	2	N/A
Burglary/Breaking & Entering	49	N/A
Counterfeiting/Forgery	5	N/A
Destruction/Damage/Vandalism of Property	72	N/A
Drug/Narcotic Violations	41	N/A
Embezzlement	2	N/A
False Pretenses/Swindle/Confidence Game	12	N/A
Forcible Fondling	3	N/A
Forcible Rape	5	N/A
Impersonation	3	N/A
Intimidation	9	N/A
Motor Vehicle Theft	19	N/A
Robbery	1	N/A
Shoplifting	6	N/A
Simple Assault	51	N/A
Stolen Property Offenses	1	N/A
Theft From Building	1	N/A
Theft From Motor Vehicle	3	N/A
Theft of Motor Vehicle Parts/Accessories	3	N/A
Weapon Law Violations	1	N/A

<u>Index Offense Count</u> <u>Crime Rate</u> <u>Population</u>
Kingwood SP 146

#### **Preston Co SO**

Offense	Offense Count	Crime Rate (per 1,000 persons)
Aggravated Assault	66	2.76
All Other Larceny	71	2.97

Arson	5	0.21
Burglary/Breaking & Entering	58	2.43
Counterfeiting/Forgery	4	0.17
Destruction/Damage/Vandalism of Property	53	2.22
Drug Equipment Violations	1	0.04
Drug/Narcotic Violations	14	0.59
Embezzlement	2	0.08
False Pretenses/Swindle/Confidence Game	8	0.33
Forcible Fondling	1	0.04
Forcible Rape	2	0.08
Impersonation	1	0.04
Intimidation	48	2.01
Motor Vehicle Theft	16	0.67
Sexual Assault With An Object	5	0.21
Shoplifting	8	0.33
Simple Assault	29	1.21
Theft From Building	4	0.17
Theft From Coin Operated Machine or Device	1	0.04
Theft From Motor Vehicle	9	0.38
Theft of Motor Vehicle Parts/Accessories	2	0.08
Weapon Law Violations	4	0.17

Preston Co SO Index Offense Count 237 Crime Rate Population 237 9.92 23,882

### **Putnam**

#### DNR - 5 - Putnam

OffenseOffense Count<br/>Weapon Law ViolationsOffense Count<br/>1Crime Rate (per 1,000 persons)<br/>N/A

DNR - 5 - Putnam 0 Crime Rate Population

#### **Hurricane PD**

Offense	Offense Count	Crime Rate (per 1,000 persons)
Aggravated Assault	6	0.96
All Other Larceny	66	10.55
Arson	1	0.16
Burglary/Breaking & Entering	15	2.40
Counterfeiting/Forgery	2	0.32
Credit Card/Automatic Teller Fraud	6	0.96
Destruction/Damage/Vandalism of Property	98	15.67
Drug/Narcotic Violations	155	24.78
Embezzlement	3	0.48
False Pretenses/Swindle/Confidence Game	9	1.44
Forcible Rape	5	0.80
Forcible Sodomy	2	0.32

Impersonation	6	0.96
Intimidation	18	2.88
Motor Vehicle Theft	10	1.60
Robbery	3	0.48
Shoplifting	56	8.95
Simple Assault	41	6.55
Stolen Property Offenses	1	0.16
Theft From Building	17	2.72
Theft From Motor Vehicle	33	5.28
Theft of Motor Vehicle Parts/Accessories	4	0.64
Weapon Law Violations	2	0.32
Wire Fraud	1	0.16

Hurricane PD | Index Offense Count | Crime Rate | Population | 34.37 | 6,255 |

#### **Putnam Co SO**

Offense	Offense Count	Crime Rate (per 1,000 persons)
Aggravated Assault	28	0.65
All Other Larceny	295	6.82
Arson	3	0.07
Burglary/Breaking & Entering	197	4.55
Counterfeiting/Forgery	33	0.76
Credit Card/Automatic Teller Fraud	27	0.62
Destruction/Damage/Vandalism of Property	327	7.55
Drug Equipment Violations	10	0.23
Drug/Narcotic Violations	87	2.01
Embezzlement	9	0.21
False Pretenses/Swindle/Confidence Game	20	0.46
Forcible Fondling	1	0.02
Forcible Rape	7	0.16
Forcible Sodomy	1	0.02
Impersonation	8	0.18
Intimidation	70	1.62
Kidnaping/Abduction	2	0.05
Motor Vehicle Theft	74	1.71
Murder and Nonnegligent Manslaughter	2	0.05
Robbery	13	0.30
Sexual Assault With An Object	4	0.09
Shoplifting	77	1.78
Simple Assault	259	5.98
Statutory Rape	3	0.07
Stolen Property Offenses	1	0.02
Theft From Building	13	0.30
Theft From Motor Vehicle	105	2.43
Weapon Law Violations	10	0.23

	<b>Index Offense Count</b>	<b>Crime Rate</b>	<b>Population</b>
Putnam Co SO	811	18.74	43,285

#### Winfield PD

Offense	Offense Count	Crime Rate (per 1,000 persons)
Aggravated Assault	1	0.49
Burglary/Breaking & Entering	2	0.97
Destruction/Damage/Vandalism of Property	3	1.46
Embezzlement	1	0.49
Intimidation	1	0.49
Purse-snatching	1	0.49
Robbery	1	0.49
Simple Assault	1	0.49
Theft From Building	4	1.95
Theft of Motor Vehicle Parts/Accessories	1	0.49

#### Winfield SP

Offense	Offense Count	Crime Rate (per 1,000 persons)
Aggravated Assault	12	N/A
All Other Larceny	71	N/A
Burglary/Breaking & Entering	38	N/A
Counterfeiting/Forgery	26	N/A
Destruction/Damage/Vandalism of Property	99	N/A
Drug Equipment Violations	12	N/A
Drug/Narcotic Violations	86	N/A
Embezzlement	2	N/A
False Pretenses/Swindle/Confidence Game	29	N/A
Forcible Fondling	3	N/A
Forcible Rape	4	N/A
Impersonation	3	N/A
Intimidation	25	N/A
Kidnaping/Abduction	1	N/A
Motor Vehicle Theft	25	N/A
Purse-snatching	1	N/A
Robbery	1	N/A
Sexual Assault With An Object	4	N/A
Shoplifting	18	N/A
Simple Assault	53	N/A
Statutory Rape	1	N/A
Stolen Property Offenses	2	N/A
Theft From Building	3	N/A
Theft From Coin Operated Machine or Device	<sup>6</sup> 1	N/A
Theft From Motor Vehicle	27	N/A
Theft of Motor Vehicle Parts/Accessories	47	N/A
Weapon Law Violations	9	N/A

Wire Fraud 1 N/A

Winfield SP

## Index Offense Count 248

#### **Crime Rate**

**Population** 

## **RALEIGH**

Offense	Offense Count	Crime Rate (per 1,000 persons)
Aggravated Assault	1	N/A
Drug/Narcotic Violations	51	N/A
Simple Assault	1	N/A
Stolen Property Offenses	1	N/A

**Index Offense Count** 

**Crime Rate Population** 

BCI - Beckley

### **Beckley PD**

Offense	Offense Count	Crime Rate (per 1,000 persons)
Aggravated Assault	110	6.56
All Other Larceny	434	25.88
Arson	4	0.24
Assisting or Promoting Prostitution	1	0.06
Burglary/Breaking & Entering	247	14.73
Counterfeiting/Forgery	62	3.70
Credit Card/Automatic Teller Fraud	9	0.54
Destruction/Damage/Vandalism of Property	576	34.35
Drug/Narcotic Violations	202	12.05
Embezzlement	40	2.39
Extortion/Blackmail	1	0.06
False Pretenses/Swindle/Confidence Game	109	6.50
Forcible Fondling	12	0.72
Forcible Rape	17	1.01
Forcible Sodomy	1	0.06
Impersonation	10	0.60
Intimidation	242	14.43
Kidnaping/Abduction	6	0.36
Motor Vehicle Theft	57	3.40
Murder and Nonnegligent Manslaughter	2	0.12
Pornography/Obscene Material	2	0.12
Purse-snatching	2	0.12
Robbery	38	2.27
Sexual Assault With An Object	2	0.12
Shoplifting	369	22.00
Simple Assault	585	34.88
Statutory Rape	2	0.12
Stolen Property Offenses	7	0.42
Theft From Building	37	2.21

Theft From Coin Operated Machine	or Device	2		0.	12	
Theft From Motor Vehicle		185		0. 11.0		
Theft of Motor Vehicle Parts/Acces	sories	59		3.		
Weapon Law Violations		33 31		J.8		
•						
Beckley PD	ndex Offer 1,55	nse Count 59	<u>Cri</u>	me Rate 92.96	Population 16,770	
Beckley SP						
Offense		Offense Co	unt	Crime R	ate (per 1,000 p	ersons)
Aggravated Assault		20			N/A	
All Other Larceny		134			N/A	
Arson		1			N/A	
Burglary/Breaking & Entering		71			N/A	
Counterfeiting/Forgery		75			N/A	
Credit Card/Automatic Teller Frauc	i	1			N/A	
Destruction/Damage/Vandalism of	Property	88			N/A	
Drug Equipment Violations		1			N/A	
Drug/Narcotic Violations		45			N/A	
Embezzlement		4			N/A	
False Pretenses/Swindle/Confiden	ce Game	37			N/A	
Forcible Fondling		3			N/A	
Forcible Rape		5			N/A	
Impersonation		8			N/A	
- Intimidation		11			N/A	
Motor Vehicle Theft		28			N/A	
Robbery		5			N/A	
Sexual Assault With An Object		1			N/A	
Shoplifting		11			N/A	
Simple Assault		55			N/A	
Statutory Rape		1			N/A	
Stolen Property Offenses		18			N/A	
Theft From Motor Vehicle		19			N/A	
Theft of Motor Vehicle Parts/Acces	sories	92			N/A	
Weapon Law Violations		3			N/A	
•						
<u>I</u> Beckley SP	ndex Offer 38	<u>nse Count</u> 5	<u>Cri</u>	me Rate	<u>Population</u>	
DNR - 4 - Raleigh						
Offense		Offense Co	unt	Crime P	ate (per 1,000 p	ersone)
Weapon Law Violations		1		Sinne K	Ale (per 1,000 μ N/A	0130113)
		ı			IN/A	
<u>I</u> DNR - 4 - Raleigh	ndex Offer 0	nse Count	<u>Cri</u>	me Rate	<u>Population</u>	
Raleigh Co SO						

#### ffense

Offense	Offense Count	Crime Rate (per 1,000 persons)
Aggravated Assault	95	1.59
All Other Larceny	405	6.79

Arson	17	0.28
Burglary/Breaking & Entering	393	6.59
Counterfeiting/Forgery	68	1.14
Credit Card/Automatic Teller Fraud	7	0.12
Destruction/Damage/Vandalism of Property	425	7.12
Drug/Narcotic Violations	68	1.14
Embezzlement	9	0.15
False Pretenses/Swindle/Confidence Game	49	0.82
Forcible Fondling	9	0.15
Forcible Rape	10	0.17
Forcible Sodomy	3	0.05
Impersonation	6	0.10
Incest	1	0.02
Intimidation	86	1.44
Motor Vehicle Theft	75	1.26
Murder and Nonnegligent Manslaughter	2	0.03
Purse-snatching	4	0.07
Robbery	23	0.39
Sexual Assault With An Object	6	0.10
Shoplifting	131	2.20
Simple Assault	374	6.27
Statutory Rape	7	0.12
Stolen Property Offenses	28	0.47
Theft From Building	15	0.25
Theft From Coin Operated Machine or Device	1	0.02
Theft From Motor Vehicle	93	1.56
Theft of Motor Vehicle Parts/Accessories	15	0.25
Weapon Law Violations	46	0.77
Wire Fraud	2	0.03

Raleigh Co SO I,262 Count Crime Rate Population 59,653

## tf Tri-Lateral Drug Network Team

OffenseOffense CountCrime Rate (per 1,000 persons)Drug/Narcotic Violations4N/A

tf Tri-Lateral Drug Network Team 0 Crime Rate Population

## Turnpike - Raleigh

Offense	Offense Count	Crime Rate (per 1,000 persons)
All Other Larceny	1	N/A
Destruction/Damage/Vandalism of Property	3	N/A
Drug/Narcotic Violations	19	N/A
Intimidation	1	N/A
Shoplifting	1	N/A
Simple Assault	5	N/A
Theft From Motor Vehicle	1	N/A

## **Randolph**

#### **Elkins PD**

Offense	Offense Count	Crime Rate (per 1,000 persons)
Aggravated Assault	19	2.72
All Other Larceny	20	2.86
Arson	3	0.43
Burglary/Breaking & Entering	56	8.02
Counterfeiting/Forgery	8	1.15
Credit Card/Automatic Teller Fraud	1	0.14
Destruction/Damage/Vandalism of Property	125	17.89
Drug/Narcotic Violations	37	5.30
False Pretenses/Swindle/Confidence Game	2	0.29
Forcible Rape	1	0.14
Intimidation	10	1.43
Kidnaping/Abduction	1	0.14
Motor Vehicle Theft	8	1.15
Pocket-picking	1	0.14
Purse-snatching	1	0.14
Robbery	3	0.43
Sexual Assault With An Object	2	0.29
Shoplifting	32	4.58
Simple Assault	85	12.17
Stolen Property Offenses	2	0.29
Theft From Building	93	13.31
Theft From Motor Vehicle	58	8.30
Theft of Motor Vehicle Parts/Accessories	3	0.43
Weapon Law Violations	2	0.29

Elkins PD Index Offense Count 295 Crime Rate Population 6,986

#### **Elkins SP**

Offense	Offense Count	Crime Rate (per 1,000 persons)
Aggravated Assault	23	N/A
All Other Larceny	148	N/A
Burglary/Breaking & Entering	74	N/A
Counterfeiting/Forgery	14	N/A
Destruction/Damage/Vandalism of Property	132	N/A
Drug Equipment Violations	1	N/A
Drug/Narcotic Violations	31	N/A
Embezzlement	3	N/A
False Pretenses/Swindle/Confidence Game	18	N/A
Forcible Fondling	6	N/A

Forcible Rape	1	N/A
Forcible Sodomy	2	N/A
Impersonation	1	N/A
Intimidation	30	N/A
Kidnaping/Abduction	1	N/A
Motor Vehicle Theft	13	N/A
Pornography/Obscene Material	1	N/A
Robbery	1	N/A
Sexual Assault With An Object	6	N/A
Shoplifting	48	N/A
Simple Assault	94	N/A
Stolen Property Offenses	18	N/A
Theft From Building	1	N/A
Theft From Motor Vehicle	23	N/A
Weapon Law Violations	6	N/A
Wire Fraud	1	N/A

<u>Index Offense Count</u> <u>Crime Rate</u> <u>Population</u>
Elkins SP 332

### Randolph Co SO

Offense	Offense Count	Crime Rate (per 1,000 persons)
Aggravated Assault	15	0.70
All Other Larceny	7	0.33
Arson	1	0.05
Bribery	1	0.05
Burglary/Breaking & Entering	25	1.17
Counterfeiting/Forgery	4	0.19
Destruction/Damage/Vandalism of Property	44	2.06
Drug/Narcotic Violations	19	0.89
Embezzlement	2	0.09
False Pretenses/Swindle/Confidence Game	2	0.09
Intimidation	7	0.33
Motor Vehicle Theft	2	0.09
Pocket-picking	5	0.23
Sexual Assault With An Object	1	0.05
Shoplifting	7	0.33
Simple Assault	47	2.20
Theft From Building	22	1.03
Theft From Motor Vehicle	14	0.66
Theft of Motor Vehicle Parts/Accessories	1	0.05
Weapon Law Violations	2	0.09

Randolph Co SO 98 Crime Rate Population 21,332

## **Ritchie**

#### **Harrisville PD**

Offense	Offense Count	Crime Rate (per 1,000 persons)
Aggravated Assault	1	0.55
All Other Larceny	3	1.64
Burglary/Breaking & Entering	4	2.19
Destruction/Damage/Vandalism of Property	1	0.55
Embezzlement	2	1.10
Simple Assault	2	1.10

Harrisville PD 8 Crime Rate Population 1,825

#### **Harrisville SP**

Offense	Offense Count	Crime Rate (per 1,000 persons)
Aggravated Assault	5	N/A
All Other Larceny	14	N/A
Arson	1	N/A
Burglary/Breaking & Entering	31	N/A
Counterfeiting/Forgery	3	N/A
Destruction/Damage/Vandalism of Property	23	N/A
Drug Equipment Violations	4	N/A
Drug/Narcotic Violations	60	N/A
False Pretenses/Swindle/Confidence Game	14	N/A
Forcible Fondling	1	N/A
Forcible Rape	1	N/A
Forcible Sodomy	1	N/A
Intimidation	8	N/A
Motor Vehicle Theft	7	N/A
Pornography/Obscene Material	1	N/A
Sexual Assault With An Object	2	N/A
Shoplifting	3	N/A
Simple Assault	49	N/A
Theft From Building	4	N/A
Theft From Motor Vehicle	14	N/A
Theft of Motor Vehicle Parts/Accessories	1	N/A
Weapon Law Violations	2	N/A

Index Offense Count Crime Rate Population 80

### **Ritchie Co SO**

**Harrisville SP** 

Offense	Offense Count	Crime Rate (per 1,000 persons)	
Aggravated Assault	9	1.22	
All Other Larceny	13	1.76	
Arson	3	0.41	
Burglary/Breaking & Entering	29	3.92	
Counterfeiting/Forgery	4	0.54	
Destruction/Damage/Vandalism of Property	29	3.92	

Drug Equipment Violations	1	0.14
Drug/Narcotic Violations	9	1.22
False Pretenses/Swindle/Confidence Game	9	1.22
Forcible Fondling	2	0.27
Intimidation	3	0.41
Motor Vehicle Theft	4	0.54
Robbery	1	0.14
Shoplifting	1	0.14
Simple Assault	22	2.98
Theft From Building	4	0.54
Theft From Motor Vehicle	3	0.41

Ritchie Co SO Index Offense Count 64 Crime Rate Population 7,392

#### Roane

#### **Roane Co SO**

Offense	Offense Count	Crime Rate (per 1,000 persons)
Aggravated Assault	2	0.15
All Other Larceny	10	0.76
Burglary/Breaking & Entering	1	0.08
Counterfeiting/Forgery	1	0.08
Destruction/Damage/Vandalism of Property	16	1.22
Drug/Narcotic Violations	9	0.69
Intimidation	3	0.23
Motor Vehicle Theft	2	0.15
Simple Assault	15	1.14
Theft From Building	1	0.08

Roane Co SO Index Offense Count Crime Rate Population 1.22 13,111

## **Spencer PD**

	Crime Rate (per 1,000 persons)
7	3.22
13	5.99
10	4.61
5	2.30
38	17.50
1	0.46
12	5.53
1	0.46
1	0.46
8	3.68
3	1.38
20	9.21
33	15.20
	13 10 5 38 1 12 1 1 8 3

Stolen Property Offenses	3	1.38
Theft From Building	7	3.22
Theft From Coin Operated Machine or Device	1	0.46
Theft From Motor Vehicle	10	4.61
Theft of Motor Vehicle Parts/Accessories	2	0.92
Weapon Law Violations	1	0.46

Index Offense CountCrime RatePopulationSpencer PD7333.632,171

## **Spencer SP**

Offense	Offense Count	Crime Rate (per 1,000 persons)
Aggravated Assault	3	N/A
All Other Larceny	23	N/A
Arson	2	N/A
Burglary/Breaking & Entering	13	N/A
Counterfeiting/Forgery	4	N/A
Credit Card/Automatic Teller Fraud	1	N/A
Destruction/Damage/Vandalism of Property	23	N/A
Drug/Narcotic Violations	60	N/A
False Pretenses/Swindle/Confidence Game	4	N/A
Forcible Fondling	2	N/A
Forcible Rape	1	N/A
Intimidation	8	N/A
Kidnaping/Abduction	1	N/A
Motor Vehicle Theft	6	N/A
Murder and Nonnegligent Manslaughter	1	N/A
Shoplifting	1	N/A
Simple Assault	49	N/A
Stolen Property Offenses	1	N/A
Theft From Motor Vehicle	1	N/A
Theft of Motor Vehicle Parts/Accessories	4	N/A
Weapon Law Violations	6	N/A

Spencer SP Solution Crime Rate Population

## **Summers**

#### **Hinton PD**

Offense	Offense Count	Crime Rate (per 1,000 persons)
Aggravated Assault	5	1.97
All Other Larceny	25	9.84
Arson	4	1.57
Burglary/Breaking & Entering	17	6.69
Counterfeiting/Forgery	7	2.76
Destruction/Damage/Vandalism of Property	28	11.02
Drug/Narcotic Violations	10	3.94

Embezzlement	1	0.39
False Pretenses/Swindle/Confidence Game	1	0.39
Forcible Sodomy	1	0.39
Intimidation	4	1.57
Motor Vehicle Theft	4	1.57
Pocket-picking	2	0.79
Pornography/Obscene Material	1	0.39
Shoplifting	15	5.91
Simple Assault	32	12.60
Stolen Property Offenses	3	1.18
Theft From Building	4	1.57
Theft From Motor Vehicle	6	2.36
Theft of Motor Vehicle Parts/Accessories	6	2.36
Weapon Law Violations	2	0.79

Hinton PD 84 Crime Rate Population 2,540

#### **Hinton SP**

Offense	Offense Count	Crime Rate (per 1,000 persons)
Aggravated Assault	7	N/A
All Other Larceny	25	N/A
Burglary/Breaking & Entering	47	N/A
Counterfeiting/Forgery	9	N/A
Credit Card/Automatic Teller Fraud	3	N/A
<b>Destruction/Damage/Vandalism of Property</b>	24	N/A
Drug/Narcotic Violations	3	N/A
Embezzlement	1	N/A
False Pretenses/Swindle/Confidence Game	11	N/A
Forcible Fondling	1	N/A
Forcible Rape	2	N/A
Impersonation	1	N/A
Intimidation	5	N/A
Motor Vehicle Theft	2	N/A
Shoplifting	1	N/A
Simple Assault	14	N/A
Statutory Rape	1	N/A
Stolen Property Offenses	1	N/A
Theft From Building	4	N/A
Theft From Motor Vehicle	21	N/A
Weapon Law Violations	1	N/A

Hinton SP Index Offense Count Crime Rate Population

109

#### **Summers Co SO**

Offense	Offense Count	Crime Rate (per 1,000 persons)
Aggravated Assault	10	0.95
All Other Larceny	32	3.04

Burglary/Breaking & Entering	24	2.28
Counterfeiting/Forgery	1	0.09
Destruction/Damage/Vandalism of Property	20	1.90
Drug/Narcotic Violations	17	1.61
Forcible Fondling	1	0.09
Forcible Rape	1	0.09
Intimidation	10	0.95
Robbery	1	0.09
Simple Assault	38	3.61
Theft From Building	4	0.38
Theft From Motor Vehicle	3	0.28
Weapon Law Violations	1	0.09

Summers Co SO To Crime Rate Population 75 T.12 Population 10,535

## **Taylor**

#### **Grafton PD**

Offense	Offense Count	Crime Rate (per 1,000 persons)
Aggravated Assault	4	0.76
All Other Larceny	1	0.19
Counterfeiting/Forgery	2	0.38
Drug/Narcotic Violations	1	0.19
Intimidation	1	0.19
Simple Assault	11	2.08

 $\begin{array}{ccc} & \underline{\text{Index Offense Count}} & \underline{\text{Crime Rate}} & \underline{\text{Population}} \\ \text{Grafton PD} & 5 & 0.95 & 5,291 \end{array}$ 

#### **Grafton SP**

Offense	Offense Count	Crime Rate (per 1,000 persons)
Aggravated Assault	2	N/A
All Other Larceny	1	N/A
Burglary/Breaking & Entering	11	N/A
Destruction/Damage/Vandalism of Property	7	N/A
Drug/Narcotic Violations	2	N/A
Embezzlement	2	N/A
False Pretenses/Swindle/Confidence Game	1	N/A
Forcible Fondling	2	N/A
Motor Vehicle Theft	3	N/A
Simple Assault	5	N/A
Statutory Rape	1	N/A
Theft From Motor Vehicle	4	N/A

Index Offense Count 21 Crime Rate Population

**Grafton SP** 

#### **Taylor Co SO**

Offense Count Crime Rate (per 1,000 persons)

Burglary/Breaking & Entering 1 0.09 Simple Assault 2 0.18

Index Offense CountCrime RatePopulationTaylor Co SO10.0910,838

## **Tucker**

#### **Parsons SP**

Offense	Offense Count	Crime Rate (per 1,000 persons)
Aggravated Assault	3	N/A
All Other Larceny	11	N/A
Arson	1	N/A
Burglary/Breaking & Entering	5	N/A
Counterfeiting/Forgery	1	N/A
Destruction/Damage/Vandalism of Property	17	N/A
Drug/Narcotic Violations	16	N/A
Embezzlement	1	N/A
False Pretenses/Swindle/Confidence Game	3	N/A
Impersonation	1	N/A
Intimidation	9	N/A
Motor Vehicle Theft	2	N/A
Pocket-picking	1	N/A
Robbery	1	N/A
Sexual Assault With An Object	1	N/A
Shoplifting	3	N/A
Simple Assault	23	N/A
Theft From Building	5	N/A
Theft From Motor Vehicle	4	N/A
Weapon Law Violations	2	N/A

Index Offense Count Crime Rate Population 35

Parsons SP

#### **Tucker Co SO**

Offense	Offense Count	Crime Rate (per 1,000 persons)
All Other Larceny	5	0.92
<b>Destruction/Damage/Vandalism of Property</b>	6	1.10
Drug/Narcotic Violations	1	0.18
False Pretenses/Swindle/Confidence Game	1	0.18
Simple Assault	1	0.18
Theft From Building	1	0.18

Tucker Co SO 6 Crime Rate Population 5,449

## **Tvler**

### **Paden City PD**

Offense	Offense Cou	nse Count Crime Rate (per 1,000 persons)	
<b>Drug/Narcotic Violations</b>	7	7 2.70	
Shoplifting	1	0.:	39
Simple Assault	5	1.9	93
Theft From Motor Vehicle	1	0.3	39
Daday City DD	Index Offense Count	Crime Rate	Population
Paden City PD	2	0.77	2,593
Tyler Co SO			

Offense	Offense Count	Crime Rate (per 1,000 persons)
Burglary/Breaking & Entering	6	0.90
Drug/Narcotic Violations	2	0.30
Theft From Building	4	0.60
	Index Offense Count	Prime Date - Denvilation

**Index Offense Count** Crime Rate **Population** Tyler Co SO 6,630 10 1.51

## **UPSHUR**

#### **BCI - Buckhannon**

Offense	Offense Count	Crime Rate (per 1,000 persons)
Drug/Narcotic Violations	31	N/A

**Index Offense Count Population** Crime Rate **BCI - Buckhannon** 

#### **Buckhannon PD**

Offense	Offense Count	Crime Rate (per 1,000 persons)
Aggravated Assault	2	0.37
All Other Larceny	14	2.56
Arson	2	0.37
Burglary/Breaking & Entering	24	4.38
Counterfeiting/Forgery	7	1.28
Credit Card/Automatic Teller Fraud	2	0.37
Destruction/Damage/Vandalism of Property	39	7.12
Drug/Narcotic Violations	37	6.76
False Pretenses/Swindle/Confidence Game	1	0.18
Forcible Fondling	3	0.55
Forcible Rape	2	0.37
Intimidation	6	1.10
Motor Vehicle Theft	9	1.64
Murder and Nonnegligent Manslaughter	1	0.18
Pornography/Obscene Material	1	0.18
Robbery	1	0.18
Shoplifting	15	2.74
Simple Assault	50	9.13
Stolen Property Offenses	1	0.18
Theft From Building	8	1.46
Theft From Motor Vehicle	11	2.01

**Upshur Co SO** 

5

0.91

Buckhannon PD	Index Offe 87		<u>Crir</u>	ne Rate 15.88	Population 5,477	
Buckhannon SP	0.			10.00	0,-11	
Offense		Offense Cou	ınt	Crime Ra	ate (per 1,000	persons)
Aggravated Assault		3			N/A	,
All Other Larceny		53			N/A	
Burglary/Breaking & Entering		23			N/A	
Counterfeiting/Forgery		6			N/A	
Credit Card/Automatic Teller Fr	aud	2			N/A	
Destruction/Damage/Vandalism	of Property	63			N/A	
Drug/Narcotic Violations		11			N/A	
False Pretenses/Swindle/Confid	dence Game	5			N/A	
Forcible Fondling		3			N/A	
Forcible Rape		3			N/A	
Impersonation		1			N/A	
Intimidation		12			N/A	
Motor Vehicle Theft		11			N/A	
Pocket-picking		1			N/A	
Shoplifting		1			N/A	
Simple Assault		30			N/A	
Theft From Motor Vehicle		2			N/A	
Theft of Motor Vehicle Parts/Ac	cessories	24			N/A	
Weapon Law Violations		2			N/A	
	Index Offe	nse Count	Crir	ne Rate	<u>Population</u>	
Buckhannon SP	12	1				
<b>Upshur Co SO</b>						
Offense		Offense Cou	ınt	Crime Ra	ate (per 1,000	persons)
Aggravated Assault		2		0.1	l1	
All Other Larceny		31		1.7	72	
Arson		2		0.1	l1	
Burglary/Breaking & Entering		11		0.6	61	
Counterfeiting/Forgery		1		0.0	06	
Destruction/Damage/Vandalism	of Property	28		1.5	55	
Drug/Narcotic Violations		6		0.3	33	
False Pretenses/Swindle/Confid	dence Game	8		0.4	14	
Forcible Fondling		1		0.0	06	
Impersonation		3		0.1	17	
Intimidation		6		0.3	33	
Motor Vehicle Theft		5		0.2	28	
Simple Assault		42		2.3	33	
Theft of Motor Vehicle Parts/Ac	cessories	1		0.0	06	
Weapon Law Violations		1		0.0	06	

<b>Index Offense Count</b>	<b>Crime Rate</b>	<b>Population</b>
50	2.77	18,055

#### Wavne

Ce	re	do	) P	D

Offense	Offense Count	Crime Rate (per 1,000 persons)
Aggravated Assault	1	0.63
All Other Larceny	2	1.26
Burglary/Breaking & Entering	8	5.05
Counterfeiting/Forgery	1	0.63
Destruction/Damage/Vandalism of Property	9	5.68
Drug/Narcotic Violations	20	12.62
False Pretenses/Swindle/Confidence Game	1	0.63
Intimidation	4	2.52
Motor Vehicle Theft	3	1.89
Robbery	1	0.63
Simple Assault	6	3.79
Theft From Building	7	4.42
Theft From Motor Vehicle	13	8.20
Theft of Motor Vehicle Parts/Accessories	1	0.63

Index Offense CountCrime RatePopulationCeredo PD3622.711,585

### **Fort Gay PD**

Offense	Offense Count	Crime Rate (per 1,000 persons)
Aggravated Assault	2	2.52
All Other Larceny	6	7.55
Burglary/Breaking & Entering	5	6.29
Destruction/Damage/Vandalism of Property	2	2.52
Intimidation	3	3.77
Motor Vehicle Theft	1	1.26
Pocket-picking	3	3.77
Purse-snatching	1	1.26
Sexual Assault With An Object	1	1.26
Shoplifting	2	2.52
Simple Assault	11	13.84
Theft From Motor Vehicle	1	1.26

Fort Gay PD 21 Crime Rate Population 795

### Kenova PD

Offense	Offense Count	Crime Rate (per 1,000 persons)
Aggravated Assault	4	1.23
All Other Larceny	85	26.09
Burglary/Breaking & Entering	48	14.73
Counterfeiting/Forgery	3	0.92
Destruction/Damage/Vandalism of Property	40	12.28
Drug Equipment Violations	7	2 15

Drug/Narcotic Violations	17	5.22
Embezzlement	1	0.31
False Pretenses/Swindle/Confidence Game	2	0.61
Forcible Rape	1	0.31
Impersonation	1	0.31
Intimidation	5	1.53
Motor Vehicle Theft	4	1.23
Pocket-picking	7	2.15
Purse-snatching	1	0.31
Robbery	4	1.23
Shoplifting	13	3.99
Simple Assault	33	10.13
Theft From Building	3	0.92
Theft From Motor Vehicle	30	9.21
Theft of Motor Vehicle Parts/Accessories	7	2.15
Weapon Law Violations	1	0.31

Index Offense CountCrime RatePopulationKenova PD20763.543,258

#### Wayne Co SO

Offense Count	Crime Rate (per 1,000 persons)
25	0.82
78	2.56
4	0.13
3	0.10
18	0.59
1	0.03
48	1.57
18	0.59
c∈ 2	0.07
22	0.72
	25 78 4 3 18 1 48 18

Wayne Co SO Index Offense Count Crime Rate Population 30,498

#### **Wayne PD**

Offense	Offense Count	Crime Rate (per 1,000 persons)
All Other Larceny	8	7.12
Burglary/Breaking & Entering	2	1.78
Drug/Narcotic Violations	2	1.78
Intimidation	3	2.67
Motor Vehicle Theft	3	2.67
Simple Assault	2	1.78
Theft From Motor Vehicle	5	4.45
Theft of Motor Vehicle Parts/Accessories	1	0.89

Wayne PD Index Offense Count Crime Rate Population 19 16.92 1,123

## Wayne SP

Offense	Offense Count	Crime Rate (per 1,000 persons)
Aggravated Assault	31	N/A
All Other Larceny	73	N/A
Arson	3	N/A
Burglary/Breaking & Entering	171	N/A
Counterfeiting/Forgery	10	N/A
Credit Card/Automatic Teller Fraud	3	N/A
Destruction/Damage/Vandalism of Property	150	N/A
Drug/Narcotic Violations	40	N/A
Embezzlement	3	N/A
False Pretenses/Swindle/Confidence Game	8	N/A
Forcible Fondling	3	N/A
Forcible Rape	3	N/A
Forcible Sodomy	2	N/A
Impersonation	3	N/A
Intimidation	24	N/A
Motor Vehicle Theft	30	N/A
Murder and Nonnegligent Manslaughter	2	N/A
Pocket-picking	2	N/A
Pornography/Obscene Material	1	N/A
Robbery	3	N/A
Shoplifting	6	N/A
Simple Assault	133	N/A
Stolen Property Offenses	7	N/A
Theft From Building	130	N/A
Theft From Coin Operated Machine or Devic	€ 1	N/A
Theft From Motor Vehicle	55	N/A
Theft of Motor Vehicle Parts/Accessories	28	N/A
Weapon Law Violations	4	N/A
la dese Offe	0	ima Data - Danulation

Index Offense Count 535 **Crime Rate Population** 

Wayne SP

## **Webster**

## Upperglade SP

Offense	Offense Count	Crime Rate (per 1,000 persons)
Aggravated Assault	22	N/A
All Other Larceny	27	N/A
Burglary/Breaking & Entering	18	N/A
Counterfeiting/Forgery	5	N/A
Credit Card/Automatic Teller Fraud	2	N/A
Destruction/Damage/Vandalism of Property	27	N/A
Drug/Narcotic Violations	30	N/A
Embezzlement	1	N/A
False Pretenses/Swindle/Confidence Game	2	N/A

Forcible Fondling	2	N/A
Forcible Sodomy	1	N/A
Impersonation	2	N/A
Intimidation	8	N/A
Motor Vehicle Theft	2	N/A
Murder and Nonnegligent Manslaughter	2	N/A
Pornography/Obscene Material	1	N/A
Shoplifting	3	N/A
Simple Assault	9	N/A
Statutory Rape	1	N/A
Stolen Property Offenses	2	N/A
Theft From Building	2	N/A
Theft From Motor Vehicle	1	N/A
Theft of Motor Vehicle Parts/Accessories	5	N/A
Weapon Law Violations	3	N/A

Index Offense Count 82 Crime Rate Population

Upperglade SP 82

## **Wetzel**

#### **Hundred SP**

Offense	Offense Count	Crime Rate (per 1,000 persons)
Aggravated Assault	5	N/A
All Other Larceny	11	N/A
Burglary/Breaking & Entering	6	N/A
Counterfeiting/Forgery	1	N/A
Destruction/Damage/Vandalism of Property	17	N/A
Drug/Narcotic Violations	20	N/A
False Pretenses/Swindle/Confidence Game	5	N/A
Forcible Fondling	1	N/A
Forcible Rape	1	N/A
Impersonation	2	N/A
Intimidation	4	N/A
Motor Vehicle Theft	3	N/A
Pocket-picking	1	N/A
Pornography/Obscene Material	1	N/A
Sexual Assault With An Object	1	N/A
Simple Assault	25	N/A
Theft From Building	4	N/A
Theft From Motor Vehicle	1	N/A
Theft of Motor Vehicle Parts/Accessories	1	N/A
Weapon Law Violations	1	N/A

33

Index Offense Count Crime Rate Population

Hundred SP

## Paden City SP

Offense	Offense Count	Crime Rate (per 1,000 persons)
Aggravated Assault	2	N/A
All Other Larceny	5	N/A
Arson	1	N/A
Burglary/Breaking & Entering	9	N/A
Counterfeiting/Forgery	3	N/A
Credit Card/Automatic Teller Fraud	1	N/A
Destruction/Damage/Vandalism of Property	<b>/</b> 10	N/A
Drug/Narcotic Violations	16	N/A
Embezzlement	1	N/A
False Pretenses/Swindle/Confidence Game	3	N/A
Impersonation	1	N/A
Intimidation	7	N/A
Motor Vehicle Theft	1	N/A
Negligent Manslaughter	1	N/A
Pornography/Obscene Material	1	N/A
Sexual Assault With An Object	1	N/A
Simple Assault	10	N/A
Theft From Building	2	N/A
Theft From Motor Vehicle	1	N/A
	ense Count <u>C</u> 20	rime Rate Population

DNR - 6 - Wirt

Offense **Offense Count** Crime Rate (per 1,000 persons) **Drug/Narcotic Violations** 

N/A

**Index Offense Count Crime Rate Population** DNR - 6 - Wirt 0

#### Elizabeth SP

Offense	Offense Count	Crime Rate (per 1,000 persons)
Aggravated Assault	5	N/A
All Other Larceny	22	N/A
Burglary/Breaking & Entering	16	N/A
Destruction/Damage/Vandalism of Property	28	N/A
Drug/Narcotic Violations	23	N/A
False Pretenses/Swindle/Confidence Game	1	N/A
Forcible Fondling	2	N/A
Impersonation	1	N/A
Intimidation	8	N/A
Kidnaping/Abduction	1	N/A
Motor Vehicle Theft	4	N/A
Sexual Assault With An Object	2	N/A
Simple Assault	20	N/A

Stolen Property Offenses	1	N/A
Theft From Building	1	N/A
Theft From Motor Vehicle	2	N/A
Theft of Motor Vehicle Parts/Accessories	2	N/A
Weapon Law Violations	4	N/A

<u>Index Offense Count</u> <u>Crime Rate</u> <u>Population</u>
Elizabeth SP 52

#### Wirt Co SO

Offense	Offense Co	ount Crime Rate (per 1,000 persons)
Aggravated Assault	2	0.34
All Other Larceny	5	0.86
Arson	6	1.03
Burglary/Breaking & Entering	12	2.07
Counterfeiting/Forgery	2	0.34
Destruction/Damage/Vandalism	of Property 17	2.93
Drug/Narcotic Violations	1	0.17
False Pretenses/Swindle/Confid	lence Game 3	0.52
Intimidation	5	0.86
Motor Vehicle Theft	3	0.52
Simple Assault	9	1.55
Theft From Building	3	0.52
Theft From Motor Vehicle	5	0.86
Weapon Law Violations	2	0.34
	Index Offense Count	Crime Rate Population
Wirt Co SO	30	5.17 5,803

**Wood** 

#### DNR - 6 - Wood

Offense	Offense Count	Crime Rate (per 1,000 persons)
Weapon Law Violations	1	N/A

## Parkersburg PD

Offense	Offense Count	Crime Rate (per 1,000 persons)
Aggravated Assault	51	1.62
All Other Larceny	507	16.14
Arson	13	0.41
Burglary/Breaking & Entering	272	8.66
Counterfeiting/Forgery	45	1.43
Destruction/Damage/Vandalism of Property	412	13.12
Drug/Narcotic Violations	175	5.57
Embezzlement	7	0.22
False Pretenses/Swindle/Confidence Game	125	3.98
Forcible Fondling	17	0.54

Forcible Rape	18	0.57
Forcible Sodomy	4	0.13
Incest	1	0.03
Intimidation	45	1.43
Kidnaping/Abduction	5	0.16
Motor Vehicle Theft	59	1.88
Murder and Nonnegligent Manslaughter	2	0.06
Pocket-picking	1	0.03
Robbery	21	0.67
Sexual Assault With An Object	5	0.16
Shoplifting	176	5.60
Simple Assault	497	15.82
Statutory Rape	17	0.54
Stolen Property Offenses	2	0.06
Theft From Coin Operated Machine or Device	1	0.03
Theft From Motor Vehicle	213	6.78
Weapon Law Violations	12	0.38

Parkersburg PD 1,321 Crime Rate Population 31,410

### Parkersburg SP

Offense	Offense Count	Crime Rate (per 1,000 persons)
Aggravated Assault	4	N/A
All Other Larceny	98	N/A
Burglary/Breaking & Entering	23	N/A
Counterfeiting/Forgery	4	N/A
Credit Card/Automatic Teller Fraud	2	N/A
<b>Destruction/Damage/Vandalism of Property</b>	33	N/A
Drug Equipment Violations	4	N/A
Drug/Narcotic Violations	128	N/A
False Pretenses/Swindle/Confidence Game	18	N/A
Forcible Fondling	2	N/A
Impersonation	1	N/A
Intimidation	7	N/A
Motor Vehicle Theft	12	N/A
Pornography/Obscene Material	1	N/A
Sexual Assault With An Object	3	N/A
Shoplifting	5	N/A
Simple Assault	36	N/A
Stolen Property Offenses	3	N/A
Theft From Motor Vehicle	10	N/A
Theft of Motor Vehicle Parts/Accessories	1	N/A
Weapon Law Violations	1	N/A

Parkersburg SP Index Offense Count
153

#### tf Parkersburg Vio Crime Narc

Crime Rate

**Population** 

Offense	Offense Count	Crime Rate (per 1,000 persons)
Drug/Narcotic Violations	30	N/A
Murder and Nonnegligent Manslaughter	1	N/A

tf Parkersburg Vio Crime Narc 1 <u>Index Offense Count</u> <u>Crime Rate</u> <u>Population</u>

#### Vienna PD

Offense	Offense Count	Crime Rate (per 1,000 persons)
Aggravated Assault	7	0.66
All Other Larceny	54	5.10
Burglary/Breaking & Entering	19	1.80
Counterfeiting/Forgery	15	1.42
Credit Card/Automatic Teller Fraud	12	1.13
Destruction/Damage/Vandalism of Property	38	3.59
Drug/Narcotic Violations	25	2.36
Embezzlement	4	0.38
False Pretenses/Swindle/Confidence Game	9	0.85
Forcible Fondling	1	0.09
Forcible Rape	4	0.38
Impersonation	1	0.09
Intimidation	18	1.70
Motor Vehicle Theft	6	0.57
Robbery	2	0.19
Sexual Assault With An Object	1	0.09
Shoplifting	124	11.72
Simple Assault	52	4.91
Stolen Property Offenses	3	0.28
Theft From Building	7	0.66
Theft From Motor Vehicle	23	2.17
Theft of Motor Vehicle Parts/Accessories	1	0.09
Weapon Law Violations	3	0.28
Wire Fraud	1	0.09

Vienna PDIndex Offense Count<br/>247Crime Rate<br/>23.34Population<br/>10,583

#### Williamstown PD

Offense	Offense Count	Crime Rate (per 1,000 persons)
Aggravated Assault	4	1.35
All Other Larceny	6	2.02
Burglary/Breaking & Entering	5	1.68
Counterfeiting/Forgery	1	0.34
Credit Card/Automatic Teller Fraud	3	1.01
Destruction/Damage/Vandalism of Property	10	3.36
Drug/Narcotic Violations	3	1.01
False Pretenses/Swindle/Confidence Game	1	0.34
Intimidation	3	1.01
Motor Vehicle Theft	1	0.34

Purse-snatching	3	1.01
Robbery	1	0.34
Shoplifting	2	0.67
Simple Assault	16	5.38
Theft From Building	2	0.67
Theft From Motor Vehicle	9	3.03
Theft of Motor Vehicle Parts/Accessories	2	0.67

Williamstown PD 35 Crime Rate Population 2,972

#### **Wood Co SO**

Offense	Offense Cou	Int Crime Rate (per 1,000 persons)
Aggravated Assault	43	1.05
All Other Larceny	202	4.93
Arson	13	0.32
Assisting or Promoting Prostitution	1	0.02
Burglary/Breaking & Entering	165	4.03
Counterfeiting/Forgery	16	0.39
Credit Card/Automatic Teller Fraud	5	0.12
Destruction/Damage/Vandalism of Property	255	6.23
Drug/Narcotic Violations	56	1.37
Embezzlement	5	0.12
False Pretenses/Swindle/Confidence Game	9	0.22
Forcible Fondling	12	0.29
Forcible Rape	2	0.05
Intimidation	153	3.74
Kidnaping/Abduction	1	0.02
Motor Vehicle Theft	37	0.90
Pornography/Obscene Material	3	0.07
Robbery	7	0.17
Sexual Assault With An Object	10	0.24
Shoplifting	35	0.85
Simple Assault	274	6.69
Statutory Rape	3	0.07
Stolen Property Offenses	4	0.10
Theft From Building	1	0.02
Theft From Coin Operated Machine or Device	3	0.07
Theft From Motor Vehicle	108	2.64
Theft of Motor Vehicle Parts/Accessories	12	0.29
Weapon Law Violations	19	0.46
Index Offe	nse Count	Crime Rate Population

Wood Co SO Index Offense Count Crime Rate Population
40,947

## **Wvomina**

**DNR - 4 - Wyoming** 

Offense	Offense Cou	nt Crime Rate (per 1,000 persons)
Drug/Narcotic Violations	4	N/A
Index Off	ense Count	Crime Rate Population
	0	
Jesse SP		
Offense	Offense Cou	nt Crime Rate (per 1,000 persons)
Aggravated Assault	6	
All Other Larceny	17	N/A
Burglary/Breaking & Entering	13	N/A
Counterfeiting/Forgery	7	N/A
Destruction/Damage/Vandalism of Property	=	N/A
Drug/Narcotic Violations	4	N/A
False Pretenses/Swindle/Confidence Game	<del>-</del>	N/A
Forcible Fondling	4	N/A
Forcible Rape	2	N/A
Intimidation	2	N/A
Motor Vehicle Theft	2	N/A
Sexual Assault With An Object	1	N/A
Simple Assault	8	N/A
Theft From Building	8 1	N/A
Theft From Motor Vehicle	•	N/A
Theft of Motor Vehicle Parts/Accessories	6 3	N/A N/A
	ense Count 50	Crime Rate Population
Mullens PD		
Offense	Offense Cou	nt Crime Rate (per 1,000 persons)
Aggravated Assault	4	2.54
All Other Larceny	22	13.98
Burglary/Breaking & Entering	27	17.15
Destruction/Damage/Vandalism of Property	/ 19	12.07
Intimidation	3	1.91
Motor Vehicle Theft	1	0.64
Purse-snatching	1	0.64
Shoplifting	3	1.91
Simple Assault	30	19.06
Theft From Building	4	2.54
Theft From Motor Vehicle	7	4.45
	-	
	ense Count 69	Crime Rate Population 43.84 1,574
Oceana PD		
Offense	Offense Cou	nt Crime Rate (per 1,000 persons)
Aggravated Assault		
All Other Largeny	7	4.99

15.68

4.28

22

6

**All Other Larceny** 

**Burglary/Breaking & Entering** 

Counterfeiting/Forgery	4	2.85
Destruction/Damage/Vandalism of Property	37	26.37
Drug/Narcotic Violations	39	27.80
False Pretenses/Swindle/Confidence Game	11	7.84
Forcible Rape	1	0.71
Motor Vehicle Theft	2	1.43
Purse-snatching	1	0.71
Robbery	1	0.71
Sexual Assault With An Object	1	0.71
Shoplifting	29	20.67
Simple Assault	10	7.13
Stolen Property Offenses	1	0.71
Theft From Building	1	0.71
Theft From Motor Vehicle	1	0.71

Index Offense CountCrime RatePopulationOceana PD7150.611,403

## **Wyoming Co SO**

Offense	Offense Count	Crime Rate (per 1,000 persons)
Aggravated Assault	23	1.16
All Other Larceny	143	7.21
Arson	2	0.10
Burglary/Breaking & Entering	111	5.60
Counterfeiting/Forgery	2	0.10
Credit Card/Automatic Teller Fraud	1	0.05
Destruction/Damage/Vandalism of Property	64	3.23
Extortion/Blackmail	1	0.05
False Pretenses/Swindle/Confidence Game	2	0.10
Forcible Fondling	1	0.05
Forcible Rape	1	0.05
Intimidation	1	0.05
Kidnaping/Abduction	1	0.05
Motor Vehicle Theft	25	1.26
Murder and Nonnegligent Manslaughter	1	0.05
Robbery	2	0.10
Simple Assault	38	1.92
Statutory Rape	1	0.05
Theft From Building	1	0.05
Theft From Motor Vehicle	14	0.71
Weapon Law Violations	2	0.10
l., l., 000		vime Dete - Demulation

Index Offense CountCrime RatePopulationWyoming Co SO32116.1919,833

# SECTION 1

COUNTY	AGENCY	Population	Incidents	Offenses	Victims	Offenders
<u>Barbour</u>						
	Barbour Co SO	10,986	55	72	46	63
	Belington PD	1,788	33	35	27	18
	Philippi PD	2,764	76	88	58	58
	Philippi SP	0	151	225	194	142
	_	15,538	313	420	325	281
<u>Berkeley</u>						
	Berkeley Co SO	86,526	1,961	2,389	1,890	1,316
	Martinsburg PD	16,649	2,088	3,149	1,482	2,445
	DNR - 2 - Berkeley	0	3	3	0	3
	tf Eastern Panhandle Drug & Vio	0	255	356	0	356
	Martinsburg SP	0	1,733	2,164	1,364	1,552
	BCI - Martinsburg	0	1	1	0	1
		103,175	6,041	8,062	4,736	5,673
<b>Boone</b>						
	Boone Co SO	21,013	133	137	127	98
	Madison SP	0	473	579	379	437
	Whitesville SP	0	123	178	113	178
		21,013	729	894	619	713
<u>Braxton</u>						
	Braxton Co SO	12,332	138	166	84	166
	Sutton SP	0	309	426	239	281
	_	12,332	447	592	323	447

COUNTY	AGENCY	Population	Incidents	Offenses	Victims	Offenders
<u>Brooke</u>						
	Brooke Co SO	13,477	235	268	243	268
	Follansbee PD	2,839	80	96	67	96
	Wellsburg PD	2,580	108	139	90	139
	Wellsburg SP	0 18,896	66 489	68 571	56 456	68 571
CABELL				-		-
	Cabell CO SO	43,500	1,824	2,657	2,017	1,671
	Barboursville PD	3,402	670	1,019	333	821
	Huntington PD	48,681	4,608	4,963	4,065	2,169
	Milton PD	2,410	60	60	44	31
	Marshall Univ Police	0	254	525	276	517
	DNR - 5 - Cabell	0	2	2	0	2
	tf Huntington Drug & Vio Crime	0	45	75	0	75
	Huntington SP	0	1,124	1,349	746	899
		97,993	8,339	10,650	7,481	6,185
<u>Calhoun</u>						
	Grantsville SP	0	179	206	160	139
			179	206	160	139
<u>Clay</u>						
	Clay SP	0	186	198	146	116
	<del></del>		186	198	146	116

COUNTY	AGENCY	Population	Incidents	Offenses	Victims	Offenders
<u>Doddridg</u>	<u>1e</u>					
	Doddridge Co SO	6,467	30	30	26	17
	West Union PD	781	10	11	11	9
	DNR - 6 - Doddridge	0	1	1	0	1
	West Union SP	0	107	112	90	112
		7,248	148	154	127	139
<u>Fayette</u>						
	Fayette Co SO	30,650	847	1,158	925	801
	Montgomery PD	1,919	85	86	60	25
	Oak Hill PD	7,176	356	546	352	546
	WVU Tech-Security	0	45	71	52	70
	DNR - 4 - Fayette	0	2	2	0	2
	Gauley Bridge SP	0	51	57	41	28
	Oak Hill SP	0	331	373	229	243
	Turnpike - Fayette	0	4	4	2	2
		39,745	1,721	2,297	1,661	1,717
<u>Gilmer</u>						
	Gilmer Co SO	5,423	30	33	27	22
	Glenville PD	1,456	38	43	34	43
	Glenville SP	0	169	291	183	290
		6,879	237	367	244	355

COUNTY	AGENCY	Population	Incidents	Offenses	Victims	Offenders
<u>Grant</u>						
	Grant Co SO	8,962	143	186	114	186
	DNR - 2 - Grant	0	3	3	0	3
	tf Potomac Highland Drug & Vio	0	45	71	0	71
	Petersburg SP	0	163	227	167	226
		8,962	354	487	281	486
<u>Greenbri</u>	<u>er</u>					
	Greenbrier Co SO	24,934	263	293	225	293
	Lewisburg PD	3,528	118	121	37	121
	Ronceverte PD	1,504	49	55	38	54
	White Sulphur Springs PD	2,286	13	17	14	17
	tf Greenbrier Co Drug	0	14	16	0	16
	Lewisburg SP	0	277	306	183	210
	Rainelle SP	0	99	123	85	75
		32,252	824	931	582	786
<u>Hampshi</u>	i <u>re</u>					
	Hampshire Co SO	20,694	305	447	390	304
	DNR - 2 - Hampshire	0	1	1	0	1
	Romney SP	0	383	642	488	642
		20,694	689	1,090	878	947

COUNTY	AGENCY	Population	Incidents	Offenses	Victims	Offenders
<u>Hancock</u>						
	Hancock Co SO	11,549	77	98	74	98
	Weirton PD	18,660	799	937	543	937
	tf Hancock-Brooke Drug	0	30	31	0	31
	New Cumberland SP	0	54	57	44	57
		30,209	960	1,123	661	1,123
<u>Hardy</u>						
	Hardy Co SO	11,067	64	118	95	115
	Moorefield PD	2,465	195	402	262	402
	DNR - 2 - Hardy	0	2	2	0	2
	Moorefield SP	0	169	289	219	288
		13,532	390	811	576	807
<u>Harrison</u>						
	Harrison Co SO	34,093	797	1,059	812	733
	Bridgeport PD	7,825	526	780	411	554
	Clarksburg PD	16,294	1,915	2,588	1,678	2,017
	Salem PD	2,035	65	79	61	53
	Shinnston PD	2,222	87	101	49	94
	Stonewood PD	1,841	17	17	17	10
	Nutter Fort PD	1,619	109	133	99	86
	Lumberport PD	966	9	10	9	7
	tf Harrison Co Drug & Vio Crime	0	113	121	0	121
	Bridgeport SP	0	480	603	493	603
		66,895	4,116	5,491	3,629	4,278

COUNTY	AGENCY	Population	Incidents	Offenses	Victims	Offenders
<u>Jackson</u>						
	Jackson Co SO	21,067	91	99	86	62
	Ravenswood PD	3,948	104	105	73	72
	Ripley PD	3,246	161	175	132	85
	Ripley SP	0	186	228	149	228
		28,261	542	607	440	447
<u>Jeffersor</u>	<u>1</u>					
	Jefferson Co SO	40,625	919	971	799	930
	Charles Town PD	4,283	246	265	181	264
	Shepherdstown PD	1,153	20	20	10	19
	Ranson PD	4,570	379	414	249	265
	Harpers Ferry PD	1,390	61	77	46	76
	DNR - 2 - Jefferson	0	4	4	1	4
	Shepherd University	0	97	126	94	124
	Kearneysville SP	0	557	720	469	539
		52,021	2,283	2,597	1,849	2,221

COUNTY	AGENCY	Population	Incidents	Offenses	Victims	Offenders
<u>Kanawha</u>	1					
	Kanawha Co SO	94,497	4,219	6,905	5,255	5,428
	Charleston PD	50,132	5,746	9,812	7,059	7,752
	Dunbar PD	7,641	499	820	580	592
	Nitro PD	6,773	548	813	424	597
	St Albans PD	10,967	797	1,169	785	1,168
	South Charleston PD	12,371	1,101	1,845	1,185	1,314
	Marmet PD	1,603	19	19	13	1
	East Bank PD	885	1	1	1	0
	WV STATE UNIVERSITY	0	86	98	76	70
	DNR - 5 - Kanawha	0	7	8	0	8
	Kanawha Co Parks	0	1	1	0	0
	tf Metro Drug Enforcement	0	179	253	3	253
	Quincy SP	0	567	648	357	453
	So Charleston SP	0	1,811	2,266	1,383	1,534
	Turnpike - Kanawha	0	56	57	1	53
	BCI - SO Charleston	0	56	69	0	69
		184,869	15,693	24,784	17,122	19,292
<u>Lewis</u>						
	Lewis Co SO	12,968	51	54	48	43
	Weston PD	4,221	49	55	37	55
	DNR - 3 - Lewis	0	1	1	0	1
	Weston SP	0	231	356	251	267
		17,189	332	466	336	366

COUNTY	AGENCY	Population	Incidents	Offenses	Victims	Offenders
<u>Lincoln</u>						
	Hamlin PD	1,094	10	10	6	8
	Hamlin SP	0	935	1,212	832	921
		1,094	945	1,222	838	929
<u>Logan</u>						
	Logan Co SO	31,469	184	238	161	238
	Logan PD	1,491	538	741	355	740
	Chapmanville PD	1,107	93	118	80	115
	DNR - 5 - Logan	0	5	5	0	5
	tf US 119 Task Force	0	7	18	0	17
	Logan SP	0	1,550	2,099	1,490	2,099
		34,067	2,377	3,219	2,086	3,214
<b>McDowe</b>	<u>II</u>					
	Mc Dowell Co SO	16,739	210	239	191	239
	Welch PD	2,198	6	6	3	6
	DNR - 4 - McDowell	0	5	5	0	5
	Welch SP	0	315	343	315	215
		18,937	536	593	509	465

COUNTY	AGENCY	Population	Incidents	Offenses	Victims	Offenders
<u>Marion</u>						
	Marion Co SO	31,032	275	517	338	395
	Fairmont PD	19,075	1,086	1,598	1,321	1,598
	Mannington PD	2,085	3	3	1	3
	Monongah PD	912	7	7	6	7
	Fairmont Campus Police	0	32	32	17	32
	Fairmont SP	0	324	439	321	439
	BCI - Fairmont	0	39	46	0	46
		53,104	1,766	2,642	2,004	2,520
<u>Marshall</u>						
	Marshall Co SO	17,782	699	975	845	655
	Benwood PD	1,430	29	41	28	38
	Glen Dale PD	1,402	100	171	112	171
	Moundsville PD	9,145	627	825	635	824
	Moundsville SP	0	159	176	90	176
		29,759	1,614	2,188	1,710	1,864
<u>Mason</u>						
	Mason Co SO	17,718	294	295	270	132
	Point Pleasant PD	4,401	352	471	364	471
	New Haven PD	1,512	26	27	22	25
	DNR - 5 - Mason	0	1	1	0	1
	Point Pleasant SP	0	205	236	143	235
		23,631	878	1,030	799	864

COUNTY	AGENCY	Population	Incidents	Offenses	Victims	Offenders
<u>Mercer</u>						
	Mercer Co SO	42,065	1,204	1,895	1,478	1,891
	Bluefield PD	11,018	671	1,247	981	922
	Princeton PD	6,217	920	1,375	950	930
	Concord College Security	0	74	80	61	65
	DNR - 4 - Mercer	0	1	1	0	1
	Princeton SP	0	997	1,147	905	698
	Turnpike - Mercer	0	21	25	10	18
	BCI - Bluefield	0	357	406	4	403
		59,300	4,245	6,176	4,389	4,928
<u>Mineral</u>						
	Mineral Co SO	19,866	153	317	221	315
	Keyser PD	5,242	336	430	253	430
	Potomac State College Police	0	35	42	18	28
	Keyser SP	0	560	852	684	842
	_	25,108	1,084	1,641	1,176	1,615
<u>Mingo</u>						
	Mingo Co SO	22,011	83	98	90	97
	Williamson PD	3,074	126	191	134	129
	DNR - 5 - Mingo	0	1	1	0	1
	Williamson SP	0	480	698	407	576
	Gilbert SP	0	264	355	247	355
	_	25,085	954	1,343	878	1,158

COUNTY	AGENCY	Population	Incidents	Offenses	Victims	Offenders
<u>Mononga</u>	<u>ılia</u>					
	Monongalia Co SO	52,007	806	1,143	845	580
	Morgantown PD	29,716	1,725	2,411	1,902	1,190
	Westover PD	4,071	28	41	29	31
	Granville PD	810	139	177	64	156
	tf Monongalia Valley Drug	0	21	25	0	25
	Morgantown SP	0	1,146	1,341	926	608
		86,604	3,862	5,138	3,766	2,590
<u>Monroe</u>						
	Monroe Co SO	12,930	117	125	114	125
	Union SP	0	214	228	176	166
		12,930	331	353	290	291
<u>Morgan</u>						
	Morgan Co SO	15,361	251	292	230	291
	Berkeley Springs SP	0	284	338	287	338
		15,361	535	630	517	629
<u>Nicholas</u>						
	Nicholas Co SO	20,508	1,091	1,609	1,274	1,203
	Summersville PD	3,316	325	453	197	453
	tf Central WV Drug	0	2	2	0	2
	Richwood SP	0	90	193	114	193
	Summersville SP	0	142	260	178	260
		23,824	1,650	2,517	1,763	2,111

COUNTY	AGENCY	Population	Incidents	Offenses	Victims	Offenders
<u>Ohio</u>						
	Ohio Co SO	10,472	280	404	278	286
	Wheeling PD	28,838	2,384	3,738	2,826	3,729
	Bethlehem PD	2,492	12	13	10	3
	tf Ohio Valley Drug & Vio Crime	0	64	78	0	77
	Wheeling SP	0	127	133	74	94
	_	41,802	2,867	4,366	3,188	4,189
<u>Pendleto</u>	<u>n</u>					
	Franklin SP	0	112	179	128	141
	_		112	179	128	141
<u>Pleasant</u>	<u>s</u>					
	Pleasants Co SO	5,261	6	6	5	4
	St Marys SP	0	72	73	67	73
	_	5,261	78	79	72	77
<u>Pocahon</u>	<u>tas</u>					
	Pocahontas Co SO	7,303	2	2	0	1
	Marlinton SP	0	211	258	157	258
	_	7,303	213	260	157	259
<u>Preston</u>						
	Preston Co SO	23,882	393	515	419	303
	Kingwood PD	2,943	31	35	29	15
	Kingwood SP	0	312	418	309	418
		26,825	735	968	757	736

COUNTY	AGENCY	Population	Incidents	Offenses	Victims	Offenders
<u>Putnam</u>						
	Putnam Co SO	43,285	1,508	1,879	1,418	1,878
	Hurricane PD	6,255	524	675	305	487
	Winfield PD	2,056	16	16	16	16
	DNR - 5 - Putnam	0	1	1	0	1
	Winfield SP	0	536	809	568	573
	_	51,596	2,585	3,380	2,307	2,955
<u>Raleigh</u>						
	Raleigh Co SO	59,653	2,100	3,464	2,575	2,309
	Beckley PD	16,770	3,056	4,769	3,347	4,038
	DNR - 4 - Raleigh	0	1	1	0	1
	tf Tri-Lateral Drug Network Team	0	4	4	0	4
	Beckley SP	0	627	880	651	544
	Turnpike - Raleigh	0	30	36	8	33
	BCI - Beckley	0	53	65	5	65
		76,423	5,871	9,219	6,586	6,994
<u>Randolph</u>	<u>1</u>					
	Randolph Co SO	21,332	210	246	177	185
	Elkins PD	6,986	512	622	441	380
	Elkins SP	0	643	854	599	611
		28,318	1,365	1,722	1,217	1,176

COUNTY	AGENCY	Population	Incidents	Offenses	Victims	Offenders
<u>Ritchie</u>						
	Ritchie Co SO	7,392	122	177	151	102
	Harrisville PD	1,825	12	13	11	5
	Harrisville SP	0	246	263	162	263
		9,217	380	453	324	370
<u>Roane</u>						
	Roane Co SO	13,111	57	70	59	46
	Spencer PD	2,171	151	229	147	180
	Spencer SP	0	212	228	135	168
		15,282	420	527	341	394
Summers	<u>3</u>					
	Summers Co SO	10,535	160	163	138	163
	Hinton PD	2,540	166	189	141	157
	Hinton SP	0	173	204	170	203
		13,075	499	556	449	523
<u>Taylor</u>						
	Taylor Co SO	10,838	3	3	2	2
	Grafton PD	5,291	19	19	18	19
	Grafton SP	0	41	47	40	23
		16,129	63	69	60	44
<u>Tucker</u>						
	Tucker Co SO	5,449	15	15	13	3
	Parsons SP	0	105	134	91	99
		5,449	120	149	104	102

COUNTY	AGENCY	Population	Incidents	Offenses	Victims	Offenders
<u>Tyler</u>						
	Tyler Co SO	6,630	12	18	13	18
	Paden City PD	2,593	14	14	6	14
		9,223	26	32	19	32
<u>Upshur</u>						
	Upshur Co SO	18,055	147	147	130	147
	Buckhannon PD	5,477	215	305	191	305
	Buckhannon SP	0	236	304	229	191
	BCI - Buckhannon	0	31	37	0	37
		23,532	628	793	550	680
<u>Wayne</u>						
	Wayne Co SO	30,498	219	224	214	90
	Ceredo PD	1,585	71	103	63	103
	Kenova PD	3,258	316	328	241	161
	Wayne PD	1,123	25	27	24	13
	Fort Gay PD	795	38	39	29	27
	Wayne SP	0	784	986	816	510
		37,259	1,434	1,707	1,387	904
Webster						
	Upperglade SP	0	162	228	151	173
			162	228	151	173
<u>Wetzel</u>						
	Paden City SP	0	74	83	59	67
	Hundred SP	0	109	111	84	85
			183	194	143	152

COUNTY	AGENCY	Population	Incidents	Offenses	Victims	Offenders
<u>Wirt</u>						
	Wirt Co SO	5,803	65	86	73	54
	DNR - 6 - Wirt	0	1	1	0	1
	Elizabeth SP	0	130	190	141	190
	_	5,803	196	277	214	245
Wood						
	Wood Co SO	40,947	1,301	1,946	1,548	1,356
	Parkersburg PD	31,410	2,616	3,201	2,363	1,995
	Vienna PD	10,583	419	524	262	476
	Williamstown PD	2,972	71	83	69	49
	DNR - 6 - Wood	0	1	1	0	1
	tf Parkersburg Vio Crime Narc	0	31	43	1	43
	Parkersburg SP	0	377	431	222	431
	_	85,912	4,816	6,229	4,465	4,351
Wyoming	1					
	Wyoming Co SO	19,833	435	467	403	201
	Mullens PD	1,574	121	121	95	65
	Oceana PD	1,403	174	174	70	130
	DNR - 4 - Wyoming	0	4	4	0	4
	Jesse SP	0	82	97	78	60
	_	22,810	816	863	646	460
MARION						
	TF3 RIVERS	0	21	24	2	24
	_		21	24	2	24

COUNTY	AGENCY	Population	Incidents	Offenses	Victims	Offenders
MONONG	34114					
MONONE	<u> </u>					
	WV UNIVERSITY - POLICE	0	407	603	422	320
	-		407	603	422	320
	Grand Total:		86,093	124,367	87,046	95,568

# Number of Incidents, Offenses, Persons Victimized and Known Offenders (*Crimes Against Persons*)

#### 2009

Offense Type	Number of Incidents	Number of Offenses	Number of Persons Victimized	Number of Known Offenders
CRIMES AGAINST PERSONS				
Murder and Nonnegligent Manslaughter	76	101	101	94
Aggravated Assault	3,185	5,206	4,833	5,064
Simple Assault	14,997	21,307	20,336	21,012
Intimidation	3,481	4,523	4,125	4,412
Kidnaping/Abduction	125	235	227	228
Forcible Rape	381	441	438	413
Forcible Sodomy	82	102	101	97
Sexual Assault With An Object	214	256	255	242
Forcible Fondling	443	515	515	501
Incest	16	28	28	28
Statutory Rape	78	96	96	95

#### **NOTES**

<u>Number of Incidents</u>-Incidents involving more than one offense type are included in each appropriate category.

<u>Number of Offenses</u>-Includes attempts. One offense is counted for each victim of crimes against persons and each incident of crime against society. For crimes against property, one offense is counted for each distinct operation.

<u>Number of Persons Victimized</u>-Victims of more than one offense within an incident are counted in each appropriate category. Society is always the victim in crimes against society.

<u>Number of Known Offenders</u>-Known means at least one characteristic (age, sex or race) was reported. Offenders of more than offense type are included in each appropriate category.

# Number of Incidents, Offenses, Persons Victimized and Known Offenders (Crimes Against Property)

	2009			Number
Offense Type	Number of Incidents	Number of Offenses	Number of Persons Victimized	of Known Offenders
CRIMES AGAINST PROPERTY				
Arson	364	493	379	315
Bribery	1	1	1	1
Burglary/Breaking & Entering	10,440	12,964	10,717	7,054
Counterfeiting/Forgery	1,847	2,488	1,422	2,130
Destruction/Damage/Vandalism of Property	14,238	17,698	14,072	10,874
Embezzlement	418	508	36	477
Extortion/Blackmail	14	15	14	15
False Pretenses/Swindle/Confidence Game	2,198	2,711	1,661	2,301
Credit Card/Automatic Teller Fraud	835	1,014	883	683
Impersonation	303	347	313	242
Welfare Fraud	1	2	2	2
Wire Fraud	35	41	33	29
Pocket-picking	37	37	36	22
Purse-snatching	115	128	125	78
Shoplifting	5,661	7,281	172	6,945
Theft From Building	2,063	2,388	1,771	1,659
Theft From Coin Operated Machine or Device	76	83	15	37
Theft From Motor Vehicle	5,204	6,104	5,757	2,279
Theft of Motor Vehicle Parts/Accessories	1,915	1,996	1,781	679
All Other Larceny	13,160	15,217	11,493	9,050
Motor Vehicle Theft	2,489	2,813	2,514	1,617
Robbery	811	1,444	1,147	1,271
Stolen Property Offenses	657	1,097	703	1,078

#### NOTES

<u>Number of Incidents</u>-Incidents involving more than one offense type are included in each appropriate category.

<u>Number of Offenses</u>-Includes attempts. One offense is counted for each victim of crimes against persons and each incident of crime against society. For crimes against property, one offense is counted for each distinct operation.

<u>Number of Persons Victimized</u>-Victims of more than one offense within an incident are counted in each appropriate category. Society is always the victim in crimes against society.

<u>Number of Known Offenders</u>-Known means at least one characteristic (age, sex or race) was

reported. Offenders of more than offense type are included in each appropriate category.

# Number of Incidents, Offenses, Persons Victimized and Known Offenders (*Crimes Against Society*)

	200	9		
Offense Type	Number of Incidents	Number of Offenses	Number of Persons Victimized	Number of Known Offenders
CRIMES AGAINST SOCIETY				
Drug/Narcotic Violations	9,552	11,476		11,413
Drug Equipment Violations	251	362		343
Gambling Equipment Violations	8	8		8
Pornography/Obscene Material	82	102		94
Prostitution	95	121		121
Assisting or Promoting Prostitution	32	49		49
Weapon Law Violations	943	1,106		1,062

#### **NOTES**

<u>Number of Incidents</u>-Incidents involving more than one offense type are included in each appropriate category.

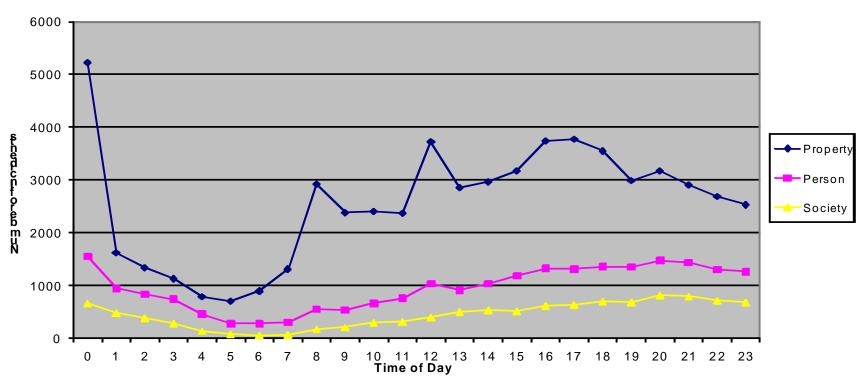
<u>Number of Offenses</u>-Includes attempts. One offense is counted for each victim of crimes against persons and each incident of crime against society. For crimes against property, one offense is counted for each distinct operation.

<u>Number of Persons Victimized</u>-Victims of more than one offense within an incident are counted in each appropriate category. Society is always the victim in crimes against society. <u>Number of Known Offenders</u>-Known means at least one characteristic (age, sex or race) was reported. Offenders of more than offense type are included in each appropriate category.

#### Incidents:

Criminal incidents can involve multiple offfenses, victims and offenders. Twenty four percent (24%) of all incidents involved crimes against persons, sixty five percent (65%) crimes against property and eleven percent (11%) crimes against society. forty nine percent (49%) of all crimes committed against persons, property and society for the year 2009 were committed between the hours of 15:00 and 0:00.

#### Number of Incidents by Time of Day 2009



# **Number of Incidents by Time of Day**

## 2009

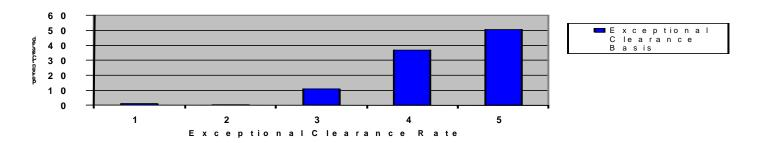
NOTE: An INCIDENT (or investigation) may involve more than one offense. This explains why totals vary in different reports. Times are listed in military time. Offenses that did not have a time reported were not included in this report.

	0.00	1.00	2.00	3.00	4.00	5.00	6.00	7.00	8.00	9.00	10.00	11.00	12.00	13.00	14.00	15.00	16.00	17.00	18.00	19.00	20.00	21.00	22.00	23.00	Total
Aggravated Assault	231	147	148	147	91	44	42	32	66	56	69	83	111	104	125	143	169	175	201	194	181	221	179	191	3,150
All Other Larceny	1,050	270	201	142	102	122	176	212	652	511	568	538	913	668	677	740	823	800	727	573	618	529	523	483	12,618
Arson	30	21	21	24	20	7	6	3	1	12	8	6	12	14	19	17	9	14	14	13	18	23	24	17	353
Assisting or Promoting	2	2	0	2	0	1	0	0	0	0	0	1	1	0	2	2	1	2	0	2	7	3	3	0	31
Bribery	0	0	0	0	0	0	0	0	0	0	0	0	0	0	0	1	0	0	0	0	0	0	0	0	1
Burglary/Breaking &	756	250	235	231	170	171	194	379	560	467	406	396	649	433	461	479	594	636	591	474	442	425	386	387	10,172
Counterfeiting/Forgery	283	17	15	20	3	5	11	14	170	120	89	90	151	108	102	102	91	77	63	63	61	45	25	31	1,756
Credit Card/Automatic	105	9	7	12	5	6	11	10	54	44	44	41	79	45	48	42	42	32	26	42	22	20	16	19	781
Destruction/Damage/V	1,169	540	445	423	267	197	223	342	490	467	505	442	632	509	491	577	727	798	790	676	765	829	806	812	13,922
Drug Equipment	19	2	8	1	1	1	1	1	5	7	5	14	10	13	13	11	10	11	16	23	16	19	8	11	226
Drug/Narcotic	547	413	326	233	113	57	40	53	133	171	251	259	341	435	472	453	547	568	617	599	712	681	645	613	9,279
Embezzlement	62	2	1	1	1	2	5	3	41	35	20	29	46	19	24	19	19	25	9	10	7	8	9	5	402
Extortion/Blackmail	2	1	0	0	0	0	0	1	0	2	1	0	2	0	0	1	0	1	0	0	0	1	0	0	12
False	368	17	10	5	14	9	15	14	209	143	139	118	197	121	115	121	121	72	53	55	60	37	24	21	2,058
Forcible Fondling (	63	3	7	5	8	2	8	5	23	19	24	11	32	16	23	26	38	19	19	16	24	14	14	13	432
Forcible Rape	60	19	20	28	7	3	7	5	14	9	7	11	15	16	9	6	11	11	15	6	13	21	22	25	360
Forcible Sodomy	10	5	2	5	2	1	1	1	2	2	6	0	8	0	2	2	6	4	4	4	3	3	3	1	77
Gambling Equipment	0	1	0	0	0	0	0	0	0	0	0	0	0	0	0	0	0	0	0	0	0	5	1	1	8
Impersonation	84	5	3	1	0	1	6	3	31	16	15	10	22	16	14	20	12	12	13	6	6	4	6	5	311
Incest	1	0	0	0	0	0	0	0	2	0	2	0	4	1	0	1	1	0	1	0	1	0	0	1	15
Intimidation	295	128	77	69	42	34	36	39	118	103	127	152	193	150	161	177	198	198	191	168	210	207	187	165	3,425
Kidnaping/Abduction	10	3	4	3	3	0	0	2	9	2	4	2	3	5	5	5	9	11	5	10	8	8	5	6	122
Motor Vehicle Theft	199	83	89	59	43	45	51	61	110	93	93	89	121	76	72	88	101	134	128	117	124	135	152	143	2,406
Murder and	5	1	3	1	6	0	1	4	1	1	4	2	2	3	2	2	4	3	3	5	7	6	7	3	76
Negligent	1	0	0	0	0	1	0	0	0	0	0	0	0	0	0	0	0	0	0	0	0	0	0	0	2
Pocket-picking	1	1	1	0	0	0	2	0	3	6	1	2	3	0	4	0	2	1	0	1	2	0	3	1	34
Pornography/Obscene	19	1	1	0	1	0	1	2	4	1	3	5	7	5	5	5	9	1	2	0	3	4	3	2	84
Prostitution	5	1	1	0	1	0	1	0	1	1	2	2	0	4	5	1	5	5	7	4	15	15	10	9	95
Purse-snatching	7	4	2	0	0	0	2	2	1	4	2	1	9	6	9	10	12	4	8	3	9	8	5	3	111
Robbery	45	52	51	41	19	16	18	8	9	15	13	20	13	33	25	23	28	26	40	49	68	59	60	69	800
Sexual Assault With An	25	15	8	9	0	2	2	1	15	7	6	2	14	11	10	4	9	11	9	10	11	9	10	10	210
Shoplifting	125	86	70	34	30	27	17	22	35	81	120	222	278	399	487	503	608	570	558	464	453	273	162	97	5,721
Simple Assault	838	621	560	461	292	185	178	206	292	331	409	487	644	600	689	810	866	874	905	933	1,007	940	867	837	14,832
Statutory Rape	13	1	2	4	1	0	0	1	3	2	0	0	6	1	1	4	11	1	2	0	4	2	2	4	65
Stolen Property	57	17	19	13	15	8	7	12	37	19	31	38	50	35	41	34	31	28	34	28	27	26	26	21	654
Theft From Building	183	34	25	19	19	16	23	31	123	85	106	72	166	91	122	108	136	129	103	75	83	77	63	58	1,947
Theft From Coin	6	1	2	2	1	0	4	9	5	3	1	2	2	1	2	1	4	5	2	2	2	4	3	5	69
Theft From Motor	369	175	122	88	66	55	90	136	224	190	181	191	239	210	170	203	263	284	283	260	311	322	321	281	5,034
Theft of Motor Vehicle	312	30	16	12	11	14	29	46	159	71	56	56	135	72	81	85	114	110	103	71	96	82	70	67	1,898
Weapon Law	70	54	45	43	19	14	7	9	24	25	30	26	33	41	36	35	46	45	52	52	60	63	47	47	923
Wire Fraud	8	1	0	0	0	0	0	0	3	1	1	0	4	1	1	1	1	4	1	2	1	0	1	2	33
Total	7,435	3,033	2,547	2,138	1,373	1,046	1,215	1,669	3,629	3,122	3,349	3,420	5,147	4,262	4,525	4,862	5,678	5,701	5,595	5,010	5,457	5,128	4,698	4,466	94,505

#### OFFENSES BY EXCEPTIONAL CLEARANCE 2009

Law enforcement agencies recorded clearances in 32.9% of all the criminal incidents reported under WVIBRS. Incidents are cleared by arrest (30.0% of all incidents) or exceptional means (3.0% of all incidents) when some element beyond law enforcement precludes arrest, e.g. death of the offender. The most frequent basis for clearing incidents exceptionally was "victim refusing to cooperate".

Exceptional Clearance Basis, 2009



- 1. Death of Offender (1.1%)
- 2. Extradition Declined (0.3%)
- 3. Juvenile / No Custody (11.1%)
- 4. Prosecution Declined (36.9%)
- 5. Victim Refused to Cooperate (50.6%)

	Death of Offender	Extradition Denied	Juvenile/No Custody	Prosecution Declined	Victim Refused to Cooperate	Total
Aggravated Assault	2	1	15	57	78	153
All Other Larceny	4	0	16	86	118	224
Arson	0	0	6	1	1	8
Burglary/Breaking & Entering	2	0	19	21	59	101
Counterfeiting/Forgery	1	2	2	36	27	68
Credit Card/Automatic Teller Fraud	1	0	1	5	7	14
Destruction/Damage/Vandalism of Property	4	0	48	83	147	282
Drug Equipment Violations	0	0	0	1	0	1
Drug/Narcotic Violations	4	1	29	32	0	66
Embezzlement	0	0	1	3	4	8
Extortion/Blackmail	0	0	0	0	1	1
False Pretenses/Swindle/Confidence Game	1	0	1	63	53	118
Forcible Fondling	3	0	3	22	11	39
Forcible Rape	0	0	1	20	11	32
Forcible Sodomy	1	0	2	3	2	8
Impersonation	0	0	0	9	6	15
Incest	0	0	0	1	0	1

	Death of Offender	Extradition Denied	Juvenile/No Custody	Prosecution Declined	Victim Refused to Cooperate	Total
Intimidation	1	0	16	104	168	289
Kidnaping/Abduction	0	0	0	6	1	7
Motor Vehicle Theft	0	0	6	25	41	72
Murder and Nonnegligent Manslaughter	3	0	0	1	0	4
Negligent Manslaughter	0	0	0	1	0	1
Pornography/Obscene Material	0	0	1	2	2	5
Purse-snatching	0	0	1	1	0	2
Robbery	0	0	0	1	3	4
Sexual Assault With An Object	0	0	0	8	5	13
Shoplifting	0	0	16	9	3	28
Simple Assault	2	3	95	329	548	977
Statutory Rape	0	0	0	6	2	8
Stolen Property Offenses	0	0	5	9	3	17
Theft From Building	0	0	8	15	33	56
Theft From Motor Vehicle	0	0	2	5	11	18
Theft of Motor Vehicle Parts/Accessories	0	0	0	6	5	11
Weapon Law Violations	0	0	4	14	5	23
Wire Fraud	0	0	0	2	0	2
Total	29	7	298	987	1,355	2,676

#### Offenses

NIBRS agencies report various information relating to each of the 46 offense classes in NIBRS. As stated earlier, there can be multiple types of crimes within an incident, and offense-specific data are recorded for each.

Of the 97,467 NIBRS offenses reported 23.7% were crimes against persons, 64.9% were crimes against property and 11.3% were crimes against society. Larceny/theft was the most frequently reported crime, accounting for 31% of the total. Assault offenses accounted for 24% of all the offenses and destruction/damage/vandalism of property for 15%.

#### **Number and Percent of Offenses Completed and Attempted**

#### 2009

<u>CrimeAgainst</u>	<u>TOTAL</u>	% Completed	% Attempted
Crimes Against Property	63,323	98.5	1.5
Crimes Against Persons	23,271	99.7	0.3
Crimes Against Society	11,008	99.6	0.4
Grand Total:	97,602	99.6	0.4

#### NOTES:

If there were more than one occurrence of the same offense type within an incident and one was completed, all are considered "completed".

<u>Crimes Against Persons</u> are murder, assault offenses, Kidnaping and sex offenses (forcible and non-forcible).

<u>Crimes Against Property</u> are arson, bribery, burglary, counterfeiting/forgery, destruction/damage/vandalism, embezzlement, extortion/blackmail, fraud offenses, larceny-theft offenses, motor vehicle theft, robbery and stolen property offenses.

<u>Crimes Against Society</u> are drug /narcotic offenses, gambling offenses, pornography/obscene material, prostitution offenses and weapon law violations.

In 2009, the greatest percentage of the offenses, 45.93% occurred in/on residential properties. 20.19% occurred in/on commercial properties, 15.35% on highways/roads/alleys/streets, 7.72% in parking lots/garages, and 2.63% at schools/colleges. The remaining offenses were widely distributed among various locations. Crimes against persons and crimes against property were most frequently committed in residences and crimes against society on the streets and highways.

## Percent Distribution of Location by Type of Crime

#### 2009

<u>Locations</u>	Total	Crimes Against Persons	Crimes Against Property	Crimes Against Society
College/University	0.98%	0.80%	1.07 %	0.85%
Drug stores/Dr.'s Offices/Hospitals	1.18%	0.76%	1.41 %	0.75%
Food/Beverage/Lodging Facilities	3.49%	3.93%	3.53 %	2.30%
Government/Public Buildings	1.06%	1.75%	0.78 %	1.21%
Highway/Roads/Alleys	15.35%	13.31%	9.99 %	50.51%
Other Commercial Properties	2.14%	0.48%	3.07 %	0.34%
Other/Unknown	8.41%	5.41%	9.99 %	5.63%
Parking Lots/Garages	7.72%	4.43%	8.88 %	8.03%
Residences	45.93%	63.70%	42.98 %	25.32%
Retail Establishments	12.32%	2.99%	17.29 %	3.41%
School (other than College/University)	1.42%	2.42%	1.01 %	1.65%
Grand Total:	100.00%	100.00%	100.00%	100.00 %

#### **NOTES:**

If there were more than one occurrence of the same offense type within an incident and one was completed, all are considered "completed".

<u>Crimes Against Persons</u> are murder, assault offenses, Kidnaping and sex offenses (forcible and non-forcible).

<u>Crimes Against Property</u> are arson, bribery, burglary, counterfeiting/forgery, destruction/damage/vandalism, embezzlement, extortion/blackmail, fraud offenses, larceny-theft

destruction/damage/vandalism, embezzlement, extortion/blackmail, fraud offenses, larceny-theff offenses, motor vehicle theft, robbery and stolen property offenses.

<u>Crimes Against Society</u> are drug /narcotic offenses, gambling offenses, pornography/obscene material, prostitution offenses and weapon law violations.

<u>Retail establishments</u> include convenience store, department/discount store, gas/service station, grocery/supermarket, liquor store and specialty store.

Food/beverage/lodging facilities include bar/night club, hotel/motel and restaurant.

<u>Other commercial properties</u> include bank/savings and loan, commercial/office building and rental storage facility.

Government/public buildings include government/public building and jail/prison.

Other/unknown includes air/bus/train terminal, church/temple/synagogue, construction site, field/woods, lake/waterway and other/unknown.

# **Number of Offenses by Weapons, Selected Offenses**

# 2009

#### **Weapons Used**

OFFENSES	Number of Offenses	Firearms	Dangerous Weapons	Personal Weapons	Unknown Weapons	Other Weapons	None
Aggravated Assault	3,313	679	983	1,042	145	333	131
Forcible Fondling	445	0	2	236	33	18	156
Forcible Rape	388	9	9	217	38	19	96
Oral or Anal Sexual Assault	83	0	2	44	9	8	20
Kidnaping/ Abduction	133	10	16	45	9	7	46
Murder	78	37	30	6	3	2	0
Robbery	839	240	123	299	51	32	94
Sexual Assault with an Object	214	1	2	131	16	11	53

#### **Victims**

In NIBRS, victims can be reported as persons, business, financial institutions, government, religious organizations or society as a whole. 76 of every 100 of the 103,327 reported crime victims were individuals (people). Following in terms of volume were businesses (16%), society/public (11%) and government (1%).

The victims of crimes against persons are always individuals, and society is always the victim in crimes against society. Victims of crimes against property can be any victim type except society. Persons (individuals), however, were the dominant victim types in all crimes against property except embezzlement and bribery.

## **Number of Victims by Type**

		Business	Finiancial Instituation	Government	Individual	Law Enforcement	Other	Religious Organization	Society/Public	Unknown	Total
Crimes Against Persons	ASSAULT OFFENSES	0	0	0	23,721	666	0	0	0	0	24,387
	HOMICIDE OFFENSES	0	0	0	80	0	0	0	0	0	80
	KIDNAPING/ABDUCTION	0	0	0	151	0	0	0	0	0	151
	SEX OFFENSES, FORCIBLE	0	0	0	1,187	0	0	0	0	0	1,187

		Business	Finiancial Instituation	Government	Individual	Law Enforcement	Other	Religious Organization	Society/Public	Unknown	Total
Crimes Against Persons	SEX OFFENSES, NONFORCIBLE	0	0	0	103	0	0	0	0	0	103
	Total	0	0	0	25,242	666	0	0	0	0	25,908
Crimes Against Property	ARSON	52	0	18	309	0	8	2	0	6	395
	BRIBERY	0	0	0	1	0	0	0	0	0	1
	BURGLARY/BREAKING & ENTERING	1,615	2	102	9,339	0	65	92	0	29	11,244
	COUNTERFEITING/FORGERY	692	52	90	1,199	0	8	2	0	10	2,053
	DESTRUCTION/DAMAGE/VANDALIS M OF PROPERTY	2,318	16	422	12,126	16	138	103	0	38	15,177
	EMBEZZLEMENT	374	7	7	30	0	9	1	0	0	428
	EXTORTION/BLACKMAIL	1	0	0	13	0	0	0	0	0	14
	FRAUD OFFENSES	870	33	63	2,570	0	16	4	0	12	3,568
	LARCENY/THEFT OFFENSES	9,619	18	200	19,401	1	65	56	0	29	29,389
	MOTOR VEHICLE THEFT	223	1	14	2,287	0	2	3	0	2	2,532

		Business	Finiancial Instituation	Government	Individual	Law Enforcement	Other	Religious Organization	Society/Public	Unknown	Total
Crimes Against Property	ROBBERY	196	12	0	733	0	0	0	0	0	941
roporty	STOLEN PROPERTY OFFENSES	120	2	45	486	0	1	1	0	25	680
	Total	16,080	143	961	48,494	17	312	264	0	151	66,422
Crimes Against Society	DRUG/NARCOTIC OFFENSES	0	0	0	0	0	0	0	9,837	0	9,837
	GAMBLING OFFENSES	0	0	0	0	0	0	0	8	0	8
	PORNOGRAPHY/OBSCENE MATERIAL	0	0	0	0	0	0	0	82	0	82
	PROSTITUTION OFFENSES	0	0	0	0	0	0	0	127	0	127
	WEAPON LAW VIOLATIONS	0	0	0	0	0	0	0	943	0	943
	Total	0	0	0	0	0	0	0	10,997	0	10,997
Total		16,080	143	961	73,736	683	312	264	10,997	151	103,327

#### NOTE

Victims of more than one offense type are included in each appropriate category.

According to NIBRS data reported, 24% of the persons victimized in 2009 were targets of crimes against persons and 66% victims of crimes against property.

Among all persons reported victim ized, 42.9% were males, 7.7% were under the age of 18 (juveniles) and 89.8% were white. And 47.2% of the victims were not injured, 7.5% received major injury and 45.3% received minor injury. Most persons were victim ized in the localities in which they reside.

## Number of Violent Crime Victims by Age, Sex and Race

			Female			Male				Unk	nown		Total		
Age	Black	Other	Unknow	White	Total	Black	Other	Unknow	White	Total	Black	Unknow	White	Total	
1-12	52	4	18	637	711	62	1	17	600	680	0	17	2	19	1,410
13-17	109	1	20	1,069	1,199	76	2	16	830	924	0	20	1	21	2,144
18-20	154	13	30	1,370	1,567	113	2	21	791	927	2	0	0	2	2,496
21-25	211	5	47	2,303	2,566	149	10	36	1,552	1,747	0	2	2	4	4,317
26-35	280	13	45	3,813	4,151	197	5	43	2,502	2,747	0	3	3	6	6,904
36-44	161	10	24	2,435	2,630	142	4	23	1,555	1,724	0	3	0	3	4,357
45-54	101	3	16	1,493	1,613	141	4	11	1,215	1,371	0	2	2	4	2,988
55-65	39	0	3	537	579	53	0	12	542	607	0	0	0	0	1,186

			Female			Male				Unknown				Total	
	Black	Other	Unknow	White	Total	Black	Other	Unknow	White	Total	Black	Unknow	White	Total	
Over 65	5	0	1	254	260	14	0	4	216	234	0	0	0	0	494
Under 1	0	0	0	6	6	1	0	0	17	18	0	2	0	2	26
Unknown	14	0	85	312	411	33	7	133	740	913	0	80	6	86	1,410
Total	1,126	49	289	14,229	15,693	981	35	316	10,560	11,892	2	129	16	147	27,732

#### NOTE:

<u>Violent Crimes</u> are murder, forcible sex offenses, kidnaping/abduction, assault offenses and robbery.

## Number of Persons Victimized by Offenses and Resident Status

#### 2009

#### NOTE:

<u>A Resident</u> is a person who maintains his/her permanent legal residence in the locality or jurisdiction where the incident took place. Victims of more than offense are counted in each appropriate category.

		NonReside nt	Resident	Unknown	Total
Crimes Against	ASSAULT OFFENSES	2,578	20,551	467	23,596
Persons	HOMICIDE OFFENSES	6	78	1	85
	KIDNAPING/ABDUCTION	23	123	1	147
	SEX OFFENSES, FORCIBLE	176	933	16	1,125
	SEX OFFENSES, NONFORCIBLE	11	90	2	103
	Total	2,794	21,775	487	25,056
Crimes Against	ARSON	33	272	4	309
Property	BRIBERY	0	1	0	1
	BURGLARY/BREAKING & ENTERING	637	7,662	81	8,380
	COUNTERFEITING/FORGERY	234	903	24	1,161
	DESTRUCTION/DAMAGE/VANDALISM OF PROPERTY	1,651	9,708	149	11,508
	EMBEZZLEMENT	8	21	1	30
	EXTORTION/BLACKMAIL	0	13	0	13
	FRAUD OFFENSES	425	1,923	32	2,380
	LARCENY/THEFT OFFENSES	2,723	14,733	179	17,635
	MOTOR VEHICLE THEFT	284	1,823	14	2,121
	ROBBERY	122	488	7	617
	STOLEN PROPERTY OFFENSES	98	373	31	502
	Total	6,215	37,920	522	44,657
Total		9,009	59,695	1,009	69,713

#### **PROPERTY**

2009

#### **Property**

In NIBRS, property is reported as burned; counterfeited or forged; damaged/destroyed or vandalized; or stolen, embezzled, defrauded, etc. Law enforcement activity in relation to property is recorded as recovered (for property stolen) or seized (as in the case of proceeds from illegal gambling operation). The type of property involved, as well as its value, is recorded for each type of loss/activity.

The state's law enforcement agencies jointly reported \$81,052,072.00 in total property losses with \$65,340,567.00 (80.6%) stolen; \$655,731.00 (.8%) counterfeited/forgery; \$10,756,650.00 (13.2%) damaged/destroyed or vandalized; and \$4,299,124.00 (5.3%) burned. Law enforcement agencies seized property valued at \$579,167 and recovered stolen property valued at \$12,886,574.00. These figures do not include seizures in connection with drug/narcotic violations.

By property type, one of the highest dollar losses due to thefts were recorded for motor vehicles, with automobiles composing the largest portion. Burning losses were highest for structures (dwellings, commercial buildings, etc.), and counterfeiting/forgery losses highest for negotiable instruments, such as bearer bonds or endorsed checks, money orders and traveler's checks. Among all types of property, the category "Other" resulted in the greatest dollar losses due to criminal activity.

Of the \$65,340,567.00 dollars worth of property that was stolen, embezzled, etc., the law enforcement departments reported recovering 20.5% or \$13,445,741.00. The most successful recovery rate was for "Other" with \$21,777,567.00 stolen and \$6,008,107.00 (27.6%) recovered. In addition to the recovery of property, the agencies reported seizing money valued at \$589,388.00 and negotiable instruments at \$53,979.00.

# Value of Property Loss Due to Criminal Action, Property Type

	Burned	Counterfeited/Forged	Destroyed/Damaged/ Vandalized	Stolen/Etc.	Total
Computer/Hardware /Software	\$0.00	\$0.00	\$112,988.00	\$2,372,854.00	\$2,485,842.00
Jewelry	\$0.00	\$0.00	\$4,818.00	\$4,545,394.00	\$4,550,212.00
Money	\$65.00	\$132,475.00	\$1.00	\$12,939,669.00	\$13,072,210.00
Motor Vehicle Parts or Accessories	\$11,600.00	\$687.00	\$1,938,284.00	\$1,008,372.00	\$2,958,943.00
Motor Vehicles	\$680,317.00	\$0.00	\$2,718,219.00	\$15,703,728.00	\$19,102,264.00
Negotiable Instruments	\$0.00	\$423,535.00	\$300.00	\$583,025.00	\$1,006,860.00
NonNegotiable Instruments	\$0.00	\$0.00	\$0.00	\$0.00	\$0.00
Other	\$997,062.00	\$99,034.00	\$3,718,407.00	\$21,777,567.00	\$26,592,070.00
Radios/TVs/VCR	\$0.00	\$0.00	\$65,961.00	\$2,594,192.00	\$2,660,153.00
Structures	\$2,610,080.00	\$0.00	\$2,172,471.00	\$101,499.00	\$4,884,050.00
Tools	\$0.00	\$0.00	\$25,201.00	\$3,714,267.00	\$3,739,468.00
Total	\$4,299,124.00	\$655,731.00	\$10,756,650.00	\$65,340,567.00	\$81,052,072.00

## Value of Property Recovered or Seized by Law Enforcement Agencies, Property Type

	Recovered	Seized	Total
Computer/Hardware/Software	\$122,215.00	\$1,220.00	\$123,435.00
Jewelry	\$307,412.00	\$100.00	\$307,512.00
Money	\$93,998.00	\$495,390.00	\$589,388.00
Motor Vehicle Parts or Accessories	\$54,351.00	\$452.00	\$54,803.00
Motor Vehicles	\$5,943,098.00	\$23,302.00	\$5,966,400.00
Negotiable Instruments	\$39,813.00	\$14,166.00	\$53,979.00
NonNegotiable Instruments	\$0.00	\$0.00	\$0.00
Other	\$5,966,184.00	\$41,923.00	\$6,008,107.00
Radios/TVs/VCR	\$125,380.00	\$2,406.00	\$127,786.00
Structures	\$0.00	\$1.00	\$1.00
Tools	\$214,123.00	\$207.00	\$214,330.00
Total	\$12,866,574.00	\$579,167.00	\$13,445,741.00

#### Offenders

WVIBR contributors are asked to supply information known about offenders even though no arrests have ever been made. The offender data, therefore, include information about arrestees, fugitives or even persons whose identities are not known but witnesses or victims have supplied characteristics such as approximate age, sex and/or race. In a single incident, one offender may victimize several persons, several victimize one person, or several offenders may victimize several people. According to the 2009 WVIBR data, the average number of *Known* Offenders ranged from 0.34 for theft of motor vehicle parts/accessories to 2.00 for Welfare Fraud.

## **Number of Known Offenders per Incident**

Offense Type	Number of Incidents	Number of Known Offenders	Average Number of Known Offenders
Murder and Nonnegligent Manslaughter	77	85	1.10
Aggravated Assault	3,187	3,606	1.13
Simple Assault	15,000	16,777	1.12
Intimidation	3,482	3,646	1.05
Kidnaping/Abduction	125	154	1.23
Forcible Rape	381	385	1.01
Forcible Sodomy	82	81	0.99
Sexual Assault With An Object	214	225	1.05
Forcible Fondling	443	450	1.02
Incest	16	19	1.19
Statutory Rape	78	87	1.12
Arson	364	266	0.73
Bribery	1	1	1.00
Burglary/Breaking & Entering	10,436	6,137	0.59
Counterfeiting/Forgery	1,847	1,782	0.96
Destruction/Damage/Vandalism of Property	14,240	9,022	0.63
Embezzlement	418	462	1.11
False Pretenses/Swindle/Confidence Game	2,201	2,053	0.93
Credit Card/Automatic Teller Fraud	837	613	0.73
Impersonation	303	224	0.74
Welfare Fraud	1	2	2.00
Wire Fraud	35	29	0.83
Pocket-picking	37	22	0.59

Offense Type	Number of Incidents	Number of Known Offenders	Average Number of Known Offenders
Purse-snatching	115	74	0.64
Shoplifting	5,662	6,480	1.14
Theft From Building	2,043	1,531	0.75
Theft From Coin Operated Machine or Device	76	33	0.43
Theft From Motor Vehicle	5,204	1,873	0.36
Theft of Motor Vehicle Parts/Accessories	1,910	655	0.34
All Other Larceny	13,112	8,378	0.64
Motor Vehicle Theft	2,489	1,476	0.59
Robbery	811	1,002	1.24
Stolen Property Offenses	657	857	1.30
Drug/Narcotic Violations	9,555	11,420	1.20
Drug Equipment Violations	251	343	1.37
Gambling Equipment Violations	8	8	1.00
Pornography/Obscene Material	83	95	1.14
Prostitution	95	121	1.27
Assisting or Promoting Prostitution	32	49	1.53
Weapon Law Violations	943	1,062	1.13
Others	14	15	1.07

#### NOTES:

<u>Number of Known Offenders per Incident</u> - Known means at least one characteristic (age, sex or race) of offender was reported.

<u>Number of Known Offenders</u> - Offenders of more than one offense are included in each appropriate

category.

## Offender Race versus Victim Race, Violent Crime

#### 2009

#### Offender Race, Percent Distribution

VICTIM'S RACE	White	Black	American Indian/ Alaskan Native	Asian/ Pacific Islander	Unknown Race
Black	23.0	72.0	0.0	1.0	4.0
Unknown Race	55.0	31.0	0.0	1.0	13.0
White	72.0	20.0	0.0	0.0	7.0
American Indian/ Alaskan Native	100.0	0.0	0.0	0.0	0.0
Asian/ Pacific Islander	29.0	57.0	0.0	0.0	14.0

#### **NOTES**

<u>Violent crimes</u> are murder, forcible sex offenses, assault offenses, kidnapping/abduction and robbery (a violent crime against property.)

The race of offenders victimizing more than one person is included in each appropriate category. Because of rounding percentages, this table may not add to 100.

# **Number of Persons Arrested: Types of Weapons Possessed, Offenses**

		Club/Black-Jack/ Brass Knuckles	Firearm-Type Not Stated	Handgun	Lethal Cutting Instrument	Other Firearm	Rifle	Shotgun	Unarmed	Total
Crimes Against Persons	ASSAULT OFFENSES	41	28	58	149	9	15	23	10,685	11,008
	HOMICIDE OFFENSES	0	2	4	2	0	0	2	55	65
	KIDNAPING/ABDUCTION	0	0	2	2	0	0	0	60	64
	SEX OFFENSES, FORCIBLE	0	0	0	2	0	0	0	278	280
	SEX OFFENSES, NONFORCIBLE	0	0	0	0	0	0	0	34	34
	Total	41	30	64	155	9	15	25	11,112	11,451
Crimes Against Property	ARSON	0	0	0	0	0	0	1	67	68
	BRIBERY	0	0	0	0	0	0	0	1	1

		Club/Black-Jack/ Brass Knuckles	Firearm-Type Not Stated	Handgun	Lethal Cutting Instrument	Other Firearm	Rifle	Shotgun	Unarmed	Total
Crimes Against Property	BURGLARY/BREAKING & ENTERING	1	1	5	10	1	3	0	1,400	1,421
	COUNTERFEITING/FOR GERY	0	0	0	1	0	0	0	616	617
	DESTRUCTION/DAMAGE /VANDALISM OF PROPERTY	13	3	5	19	0	4	0	2,200	2,244
	EMBEZZLEMENT	0	0	0	0	0	0	0	167	167
	EXTORTION/BLACKMAIL	0	0	0	0	0	0	0	3	3
	FRAUD OFFENSES	0	0	0	1	1	0	0	800	802
	LARCENY/THEFT OFFENSES	3	3	3	25	3	1	0	6,980	7,018
	MOTOR VEHICLE THEFT	1	0	0	2	0	0	0	357	360
	ROBBERY	1	4	6	7	1	4	0	301	324
	STOLEN PROPERTY OFFENSES	0	1	8	1	0	4	1	504	519

		Club/Black-Jack/ Brass Knuckles	Firearm-Type Not Stated	Handgun	Lethal Cutting Instrument	Other Firearm	Rifle	Shotgun	Unarmed	Total
Crimes	Total	19	12	27	66	6	16	2	13,396	13,544
Crimes Against Society	DRUG/NARCOTIC OFFENSES	8	8	52	66	1	6	1	9,303	9,445
	GAMBLING OFFENSES	0	0	0	0	0	0	0	12	12
	PORNOGRAPHY/OBSCE NE MATERIAL	0	0	0	0	0	0	0	41	41
	PROSTITUTION OFFENSES	0	0	0	2	0	0	0	152	154
	WEAPON LAW VIOLATIONS	18	26	122	63	4	36	9	510	788
	Total	26	34	174	131	5	42	10	10,018	10,440
Total		86	76	265	352	20	73	37	34,526	35,435

# **Group "B" Arrestee Count and Offenses**

Offense Description	Number of Arres	ts/Offense
Disorderly Conduct		10
Driving Under The Influence		36
Drunkenness		26
Liquor Law Violations		11
Trespass of Real Property		3
All Other Offenses		57
	Total Group "B"Arrests	143

# SECTION II JURISDICTIONAL REPORTING

The individual jurisdictional figures are shown in subsequent tables addressing cities, counties, universities and colleges and other law enforcement agencies. There are three sets of tables: one shows the number of incidents, offenses, victims and offenders recorded for each jurisdiction; the others, the age and sex of victims and of offenders for crimes against persons and property.

Due to the many factors than can affect the volume and type of crimes to vary from place to place, care must be exercised in making any comparisons among agencies. Population size is the only crime correlate used in this publication. While other factors are of equal concern, no attempt is made to relate them to the data presented in this document.

# Age and Sex of Victims Known to Law Enforcement, Crimes Against Persons and Crimes Against Property

NOTE: 2009

See Appendix for list and definitions of offenses. Larceny includes Motor Vehicle Theft

			Crimes Ag	Crimes Against Persons					Crimes Against Property					
	V	ICTIMS	Assault Offenses	Forcible Sex Offenses	Murder	Other Crimes Against Persons	Total	Burglary/ B&E	Larceny	Other Crimes Against Property	Total			
Barbour County	Barbour Co SO		1	0	0	0	1	0	0	0	0	1		
County		Adult Female	10	0	0	0	10	1	0	1	2	12		
		Adult Male	10	0	0	0	10	2	3	3	8	18		
		Juvenile Female	2	0	0	0	2	0	0	0	0	2		
		Juvenile Male	3	0	0	0	3	0	0	0	0	3		
		Total	26	0	0	0	26	3	3	4	10	36		
	Belington PD		1	0	0	0	1	0	0	0	0	1		
		Adult Female	3	0	0	0	3	1	1	3	5	8		
		Adult Male	5	0	0	0	5	2	6	4	12	17		
		Total	9	0	0	0	9	3	7	7	17	26		
	Philippi PD	Adult Female	11	1	0	0	12	1	12	6	19	31		
		Adult Male	6	0	0	0	6	0	4	5	9	15		
		Juvenile Female	2	0	0	1	3	1	0	0	1	4		
		Juvenile Male	5	0	0	0	5	0	0	0	0	5		
		Total	24	1	0	1	26	2	16	11	29	55		

			Crimes Ag	jainst Perso	ons			Crimes Ag	gainst Prope	erty		Total	
			Assault Offenses	Forcible Sex Offenses	Murder	Other Crimes Against Persons	Total	Burglary/ B&E	Larceny	Other Crimes Against Property	Total		
<u>Barbour</u>	Philippi SP	Adult Female	28	0	0	0	28	8	13	25	46	74	
County		Adult Male	25	0	0	0	25	15	25	19	59	84	
		Juvenile Female	3	0	0	1	4	0	0	1	1	5	
		Juvenile Male	0	2	0	0	2	0	1	0	1	3	
		Total	56	2	0	1	59	23	39	45	107	166	
	Total		115	3	0	2	120	31	65	67	163	283	
Berkeley County	Berkeley Co SO		0	0	0	0	0	1	1	0	2	2	
County		Adult Female	295	9	0	1	305	118	252	105	475	780	
			Adult Male	161	1	0	0	162	162	353	107	622	784
		Juvenile Female	35	19	0	5	59	0	8	1	9	68	
		Juvenile Male	38	5	0	0	43	2	9	5	16	59	
		Total	529	34	0	6	569	283	623	218	1,124	1,693	
	Martinsburg PD		0	0	0	0	0	0	1	0	1	1	
		Adult Female	196	4	0	1	201	38	232	97	367	568	
		Adult Male	124	1	0	0	125	61	219	77	357	482	
		Juvenile Female	27	13	0	0	40	1	7	1	9	49	
		Juvenile Male	34	0	0	0	34	0	11	3	14	48	
		Total	381	18	0	1	400	100	470	178	748	1,148	
	Martinsburg SP		0	0	0	0	0	0	5	0	5	5	
		Adult Female	198	7	1	1	207	61	136	169	366	573	

			Crimes Ag	gainst Perso	ons			Crimes Ag	gainst Prope	erty		Total
			Assault Offenses	Forcible Sex Offenses	Murder	Other Crimes Against Persons	Total	Burglary/ B&E	Larceny	Other Crimes Against Property	Total	
<u>Berkeley</u>	Martinsburg SP	Adult Male	110	0	0	1	111	126	183	141	450	561
County	55	Juvenile Female	16	10	0	3	29	0	2	2	4	33
		Juvenile Male	19	5	0	1	25	0	0	1	1	26
		Total	343	22	1	6	372	187	326	313	826	1,198
	Total		1,253	74	1	13	1,341	570	1,419	709	2,698	4,039
Boone County	Boone Co SO	Adult Female	26	2	0	0	28	11	9	9	29	57
<u>County</u>		Adult Male	15	0	0	0	15	21	14	9	44	59
		Juvenile Female	1	0	0	0	1	0	0	0	0	1
		Juvenile Male	2	0	0	0	2	0	0	0	0	2
		Total	44	2	0	0	46	32	23	18	73	119
	Madison SP	Adult Female	65	3	0	0	68	19	42	43	104	172
		Adult Male	43	0	0	0	43	30	62	30	122	165
		Juvenile Female	7	2	0	0	9	0	1	1	2	11
		Juvenile Male	7	1	0	0	8	0	0	0	0	8
		Total	122	6	0	0	128	49	105	74	228	356
	Whitesville SP	Adult Female	18	0	0	0	18	6	10	7	23	41
		Adult Male	11	0	0	0	11	16	15	10	41	52
		Juvenile Female	2	0	0	0	2	0	0	0	0	2
		Juvenile Male	1	0	0	0	1	0	0	0	0	1
		Total	32	0	0	0	32	22	25	17	64	96

			Crimes Ag	gainst Perso	ons			Crimes Ag	gainst Prope	erty		Total
			Assault Offenses	Forcible Sex Offenses	Murder	Other Crimes Against Persons	Total	Burglary/ B&E	Larceny	Other Crimes Against Property	Total	
Boone	Total		198	8	0	0	206	103	153	109	365	571
Braxton County	Braxton Co SO	Adult Female	11	0	0	0	11	6	8	9	23	34
County		Adult Male	7	0	0	0	7	5	16	14	35	42
		Juvenile Male	1	1	0	0	2	0	0	0	0	2
		Total	19	1	0	0	20	11	24	23	58	78
	Sutton SP	Adult Female	21	0	1	0	22	4	31	25	60	82
		Adult Male	22	1	0	0	23	12	45	38	95	118
		Juvenile Female	1	2	0	0	3	0	1	1	2	5
		Juvenile Male	3	0	0	0	3	0	0	1	1	4
		Total	47	3	1	0	51	16	77	65	158	209
	Total		66	4	1	0	71	27	101	88	216	287
Brooke County	Brooke Co SO	Adult Female	40	2	0	0	42	18	20	19	57	99
<u>oounty</u>		Adult Male	13	0	0	0	13	41	35	34	110	123
		Juvenile Female	2	1	0	1	4	0	0	0	0	4
		Juvenile Male	1	0	0	0	1	0	0	0	0	1
		Total	56	3	0	1	60	59	55	53	167	227
	Follansbee PD	Adult Female	11	0	0	0	11	4	7	7	18	29
		Adult Male	11	0	0	0	11	4	5	4	13	24
		Juvenile Female	1	0	0	0	1	0	0	1	1	2
		Juvenile Male	3	0	0	0	3	0	0	0	0	3

			Crimes Ag	gainst Perso	ons			Crimes Ag	gainst Prope	erty		Total
			Assault Offenses	Forcible Sex Offenses	Murder	Other Crimes Against Persons	Total	Burglary/ B&E	Larceny	Other Crimes Against Property	Total	
Brooke County	Follansbee	Total	26	0	0	0	26	8	12	12	32	58
County	Wellsburg PD	Adult Female	20	1	0	0	21	2	6	15	23	44
	PD	Adult Male	9	0	0	1	10	4	7	9	20	30
		Juvenile Female	1	0	0	0	1	0	0	1	1	2
		Juvenile Male	5	0	0	0	5	0	0	0	0	5
		Total	35	1	0	1	37	6	13	25	44	81
	Wellsburg SP	Adult Female	7	1	0	0	8	2	4	4	10	18
		Adult Male	5	0	0	0	5	4	2	9	15	20
		Juvenile Female	0	5	0	0	5	0	0	0	0	5
		Juvenile Male	3	2	0	0	5	0	0	0	0	5
		Total	15	8	0	0	23	6	6	13	25	48
	Total		132	12	0	2	146	79	86	103	268	414
<u>Cabell</u> <u>County</u>	Barboursvill e PD	Adult Female	38	0	0	0	38	12	70	40	122	160
<u>Sounty</u>		Adult Male	33	0	0	0	33	17	35	34	86	119
		Juvenile Female	3	0	0	0	3	0	1	0	1	4
		Juvenile Male	11	1	0	0	12	0	2	1	3	15
		Total	85	1	0	0	86	29	108	75	212	298
	Cabell CO SO		1	0	0	0	1	0	0	0	0	1
		Adult Female	239	8	0	3	250	142	240	225	607	857
		Adult Male	171	1	0	0	172	174	249	244	667	839

			Crimes Ag	ainst Perso	ons			Crimes Ag	gainst Prope	erty		Total
			Assault Offenses	Forcible Sex Offenses	Murder	Other Crimes Against Persons	Total	Burglary/ B&E	Larceny	Other Crimes Against Property	Total	
<u>Cabell</u> <u>County</u>	Cabell CO SO	Juvenile Female	18	15	0	4	37	0	4	2	6	43
County	30	Juvenile Male	21	2	0	0	23	1	3	5	9	32
		Total	450	26	0	7	483	317	496	476	1,289	1,772
	Huntington PD		0	0	0	0	0	1	0	1	2	2
		Adult Female	480	30	1	4	515	290	627	440	1,357	1,872
		Adult Male	332	1	3	1	337	353	735	442	1,530	1,867
		Juvenile Female	38	19	0	1	58	1	7	2	10	68
		Juvenile Male	35	1	0	0	36	1	10	4	15	51
		Total	885	51	4	6	946	646	1,379	889	2,914	3,860
	Huntington SP	Adult Female	80	4	0	0	84	45	124	98	267	351
	OI	Adult Male	49	0	0	0	49	62	144	88	294	343
		Juvenile Female	5	1	0	0	6	0	1	1	2	8
		Juvenile Male	5	1	0	1	7	0	2	0	2	9
		Total	139	6	0	1	146	107	271	187	565	711
	Marshall Univ Police	Adult Female	18	0	0	1	19	1	57	23	81	100
	Crint i cinco	Adult Male	12	0	0	0	12	2	45	24	71	83
		Juvenile Female	2	0	0	0	2	0	0	0	0	2
		Total	32	0	0	1	33	3	102	47	152	185
	Milton PD	Adult Female	6	1	0	0	7	3	6	2	11	18
		Adult Male	5	0	0	0	5	7	5	1	13	18

			Crimes Ag	gainst Perso	ons			Crimes Ag	gainst Prope	erty		Total
			Assault Offenses	Forcible Sex Offenses	Murder	Other Crimes Against Persons	Total	Burglary/ B&E	Larceny	Other Crimes Against Property	Total	
Cabell	Milton PD	Juvenile Male	0	0	0	0	0	0	0	1	1	1
County		Total	11	1	0	0	12	10	11	4	25	37
	Total	1	1,602	85	4	15	1,706	1,112	2,367	1,678	5,157	6,863
<u>Calhoun</u>	Grantsville SP	Adult Female	20	0	1	0	21	7	16	19	42	63
County	SF	Adult Male	10	0	1	0	11	16	19	34	69	80
		Juvenile Female	0	3	0	0	3	0	0	0	0	3
		Juvenile Male	4	0	0	0	4	0	0	0	0	4
		Total	34	3	2	0	39	23	35	53	111	150
	Total		34	3	2	0	39	23	35	53	111	150
Clay County	Clay SP	Adult Female	31	0	0	1	32	14	12	13	39	71
<u>oounty</u>		Adult Male	15	0	0	0	15	15	16	13	44	59
		Juvenile Female	2	0	0	0	2	0	0	0	0	2
		Juvenile Male	3	1	0	0	4	0	0	0	0	4
		Total	51	1	0	1	53	29	28	26	83	136
	Total		51	1	0	1	53	29	28	26	83	136
<u>Doddridge</u> <u>County</u>	Doddridge Co SO	Adult Female	9	0	0	0	9	0	3	1	4	13
<u>oounty</u>		Adult Male	3	0	0	0	3	2	2	5	9	12
		Juvenile Female	0	1	0	0	1	0	0	0	0	1
		Total	12	1	0	0	13	2	5	6	13	26
	West Union	Adult Female	2	0	0	0	2	1	1	1	3	5

			Crimes Ag	jainst Perso	ons			Crimes Ag	gainst Prope	erty		Total
			Assault Offenses	Forcible Sex Offenses	Murder	Other Crimes Against Persons	Total	Burglary/ B&E	Larceny	Other Crimes Against Property	Total	
<u>Doddridge</u> <u>County</u>	West Union PD	Adult Male	1	0	0	0	1	0	2	1	3	4
<u>oounty</u>		Juvenile Male	1	0	0	0	1	0	0	0	0	1
		Total	4	0	0	0	4	1	3	2	6	10
	West Union SP	Adult Female	15	2	0	0	17	3	6	9	18	35
		Adult Male	16	2	1	0	19	7	12	6	25	44
		Juvenile Female	2	3	0	0	5	0	0	0	0	5
		Juvenile Male	1	1	0	0	2	0	0	0	0	2
		Total	34	8	1	0	43	10	18	15	43	86
	Total		50	9	1	0	60	13	26	23	62	122
<u>Fayette</u> <u>County</u>	Fayette Co SO		0	0	0	0	0	0	0	1	1	1
		Adult Female	140	11	0	0	151	43	71	66	180	331
		Adult Male	95	0	4	2	101	84	97	99	280	381
		Juvenile Female	11	12	0	0	23	0	1	0	1	24
		Juvenile Male	14	8	0	0	22	0	2	1	3	25
		Total	260	31	4	2	297	127	171	167	465	762
	Gauley Bridge SP	Adult Female	6	1	0	0	7	2	1	2	5	12
		Adult Male	4	0	0	0	4	2	10	8	20	24
		Juvenile Male	2	0	0	0	2	0	0	0	0	2
		Total	12	1	0	0	13	4	11	10	25	38
	Montgomer	Adult Female	5	0	0	0	5	1	12	8	21	26

			Crimes Ag	ainst Perso	ons			Crimes Ag	gainst Prope	erty		Total
			Assault Offenses	Forcible Sex Offenses	Murder	Other Crimes Against Persons	Total	Burglary/ B&E	Larceny	Other Crimes Against Property	Total	
Fayette County	Montgomer y PD	Adult Male	2	0	0	0	2	9	11	11	31	33
County	уго	Total	7	0	0	0	7	10	23	19	52	59
	Oak Hill PD	Adult Female	61	0	0	0	61	15	47	33	95	156
		Adult Male	28	0	1	0	29	21	60	38	119	148
		Juvenile Female	8	1	1	0	10	1	2	2	5	15
		Juvenile Male	9	0	0	0	9	0	1	0	1	10
		Total	106	1	2	0	109	37	110	73	220	329
	Oak Hill SP	Adult Female	21	4	0	0	25	13	28	27	68	93
		Adult Male	23	0	0	0	23	16	54	25	95	118
		Juvenile Female	2	0	0	0	2	0	3	0	3	5
		Juvenile Male	5	1	0	0	6	0	0	0	0	6
		Total	51	5	0	0	56	29	85	52	166	222
	Turnpike - Fayette	Adult Female	1	0	0	0	1	0	0	0	0	1
		Adult Male	0	0	0	0	0	0	0	1	1	1
		Total	1	0	0	0	1	0	0	1	1	2
	WVU Tech-Securi		0	0	0	0	0	1	0	0	1	1
	ty	Adult Female	2	1	0	0	3	0	3	0	3	6
		Adult Male	8	0	0	0	8	4	21	0	25	33
		Juvenile Male	1	0	0	0	1	0	0	0	0	1
		Total	11	1	0	0	12	5	24	0	29	41

			Crimes Ag	ainst Perso	ons			Crimes Ag	gainst Prope	erty		Total
			Assault Offenses	Forcible Sex Offenses	Murder	Other Crimes Against Persons	Total	Burglary/ B&E	Larceny	Other Crimes Against Property	Total	
<u>Fayette</u>	Total		448	39	6	2	495	212	424	322	958	1,453
Gilmer County	Gilmer Co SO	Adult Female	2	0	0	0	2	1	3	1	5	7
County		Adult Male	4	0	0	0	4	2	7	4	13	17
		Total	6	0	0	0	6	3	10	5	18	24
	Glenville PD	Adult Female	2	0	0	0	2	1	2	1	4	6
		Adult Male	2	0	0	0	2	2	5	3	10	12
		Juvenile Female	1	0	0	0	1	0	0	0	0	1
		Juvenile Male	1	0	0	0	1	0	0	0	0	1
		Total	6	0	0	0	6	3	7	4	14	20
	Glenville SP	Adult Female	40	1	0	0	41	3	10	10	23	64
		Adult Male	34	0	0	0	34	14	21	18	53	87
		Juvenile Female	4	0	0	0	4	0	0	0	0	4
		Juvenile Male	1	0	0	0	1	0	0	0	0	1
		Total	79	1	0	0	80	17	31	28	76	156
	Total		91	1	0	0	92	23	48	37	108	200
Grant County	Grant Co SO	Adult Female	21	0	0	0	21	4	10	9	23	44
		Adult Male	16	0	0	0	16	10	14	10	34	50
		Juvenile Female	0	1	0	0	1	0	0	0	0	1
		Juvenile Male	4	0	0	0	4	0	0	0	0	4
		Total	41	1	0	0	42	14	24	19	57	99

			Crimes Ag	gainst Perso	ons			Crimes Aç	gainst Prope	erty		Total
			Assault Offenses	Forcible Sex Offenses	Murder	Other Crimes Against Persons	Total	Burglary/ B&E	Larceny	Other Crimes Against Property	Total	
<u>Grant</u>	Petersburg SP	Adult Female	34	1	0	0	35	3	5	20	28	63
County	55	Adult Male	23	1	1	0	25	12	11	25	48	73
		Juvenile Female	3	4	0	1	8	0	0	0	0	8
		Juvenile Male	1	0	0	0	1	0	0	0	0	1
		Total	61	6	1	1	69	15	16	45	76	145
	Total		102	7	1	1	111	29	40	64	133	244
Greenbrier County	Greenbrier Co SO	Adult Female	52	0	0	0	52	9	13	12	34	86
		Adult Male	41	0	0	0	41	17	19	22	58	99
		Juvenile Female	4	3	0	0	7	0	1	0	1	8
		Juvenile Male	1	0	0	0	1	0	0	0	0	1
		Total	98	3	0	0	101	26	33	34	93	194
	Lewisburg PD	Adult Female	9	1	0	0	10	0	6	4	10	20
		Adult Male	2	0	0	0	2	1	5	0	6	8
		Juvenile Female	2	0	0	0	2	0	0	0	0	2
		Juvenile Male	0	1	0	0	1	0	0	0	0	1
		Total	13	2	0	0	15	1	11	4	16	31
	Lewisburg SP	Adult Female	32	1	0	0	33	10	16	25	51	84
		Adult Male	17	0	0	0	17	12	32	20	64	81
		Juvenile Female	2	4	0	1	7	0	0	2	2	9
		Juvenile Male	2	1	0	0	3	0	3	1	4	7

			Crimes Ag	ainst Perso	ons			Crimes Ag	gainst Prope	erty		Total
			Assault Offenses	Forcible Sex Offenses	Murder	Other Crimes Against Persons	Total	Burglary/ B&E	Larceny	Other Crimes Against Property	Total	
Greenbrier County	Lewisburg	Total	53	6	0	1	60	22	51	48	121	181
<u>oounty</u>	Rainelle SP	Adult Female	9	0	0	0	9	8	12	6	26	35
		Adult Male	3	0	0	0	3	5	19	10	34	37
		Juvenile Female	0	0	0	0	0	0	0	1	1	1
		Juvenile Male	1	0	0	0	1	0	1	0	1	2
		Total	13	0	0	0	13	13	32	17	62	75
	Ronceverte PD	Adult Female	6	0	0	0	6	1	10	6	17	23
		Adult Male	3	0	0	0	3	1	2	4	7	10
		Juvenile Female	1	0	0	0	1	0	0	0	0	1
		Total	10	0	0	0	10	2	12	10	24	34
	White Sulphur	Adult Female	8	0	0	0	8	0	0	0	0	8
	Springs PD	Adult Male	2	0	0	0	2	0	0	1	1	3
		Total	10	0	0	0	10	0	0	1	1	11
	Total		197	11	0	1	209	64	139	114	317	526
<u>Hampshire</u> <u>County</u>	Hampshire Co SO	Adult Female	63	2	0	0	65	33	60	19	112	177
		Adult Male	50	0	0	0	50	26	35	34	95	145
		Juvenile Female	7	0	0	0	7	0	0	0	0	7
		Juvenile Male	3	0	0	0	3	0	1	2	3	6
		Total	123	2	0	0	125	59	96	55	210	335
	Romney SP	Adult Female	71	7	0	0	78	16	24	49	89	167

			Crimes Ag	ainst Perso	ons			Crimes Ag	gainst Prope	erty		Total
			Assault Offenses	Forcible Sex Offenses	Murder	Other Crimes Against Persons	Total	Burglary/ B&E	Larceny	Other Crimes Against Property	Total	
<u>Hampshire</u>	Romney SP	Adult Male	74	2	0	0	76	30	51	47	128	204
County		Juvenile Female	7	4	0	0	11	0	0	1	1	12
		Juvenile Male	10	0	0	1	11	0	1	1	2	13
		Total	162	13	0	1	176	46	76	98	220	396
	Total		285	15	0	1	301	105	172	153	430	731
Hancock County	Hancock Co SO		1	0	0	0	1	0	0	0	0	1
County		Adult Female	20	0	0	0	20	5	2	7	14	34
		Adult Male	16	0	0	0	16	1	6	6	13	29
		Juvenile Female	3	0	0	0	3	0	0	0	0	3
		Juvenile Male	1	0	0	0	1	0	0	0	0	1
		Total	41	0	0	0	41	6	8	13	27	68
	New Cumberland	Adult Female	4	1	0	0	5	0	5	5	10	15
	SP	Adult Male	5	0	0	0	5	2	11	6	19	24
		Juvenile Female	0	3	0	0	3	0	0	0	0	3
		Total	9	4	0	0	13	2	16	11	29	42
	Weirton PD		0	0	0	0	0	0	1	1	2	2
		Adult Female	85	4	0	0	89	12	47	82	141	230
		Adult Male	64	1	0	0	65	7	27	76	110	175
		Juvenile Female	14	3	0	1	18	0	0	1	1	19
		Juvenile Male	19	1	0	0	20	0	2	3	5	25

			Crimes Ag	ainst Perso	ons			Crimes Ag	ainst Prope	erty		Total
			Assault Offenses	Forcible Sex Offenses	Murder	Other Crimes Against Persons	Total	Burglary/ B&E	Larceny	Other Crimes Against Property	Total	
Hancock County	Weirton PD	Total	182	9	0	1	192	19	77	163	259	451
<del>Sounty</del>	Total		232	13	0	1	246	27	101	187	315	561
Hardy County	Hardy Co SO		1	0	0	0	1	0	0	1	1	2
<u>oounty</u>		Adult Female	18	0	0	0	18	5	5	4	14	32
		Adult Male	9	0	0	0	9	6	4	2	12	21
		Juvenile Female	1	0	0	0	1	0	0	0	0	1
		Juvenile Male	1	0	0	0	1	0	0	0	0	1
		Total	30	0	0	0	30	11	9	7	27	57
	Moorefield PD	Adult Female	25	0	0	0	25	5	25	32	62	87
		Adult Male	23	0	1	0	24	5	23	25	53	77
		Juvenile Female	2	1	0	1	4	0	1	0	1	5
		Juvenile Male	3	0	0	0	3	0	1	0	1	4
		Total	53	1	1	1	56	10	50	57	117	173
	Moorefield SP	Adult Female	42	1	0	0	43	7	9	22	38	81
	0.	Adult Male	16	0	0	0	16	14	21	28	63	79
		Juvenile Female	8	10	0	0	18	0	0	0	0	18
		Juvenile Male	4	0	0	0	4	0	0	0	0	4
		Total	70	11	0	0	81	21	30	50	101	182
	Total		153	12	1	1	167	42	89	114	245	412
<u>Harrison</u>	Bridgeport		0	0	0	0	0	0	0	2	2	2

			Crimes Ag	ainst Perso	ons			Crimes Ag	gainst Prope	erty		Total
			Assault Offenses	Forcible Sex Offenses	Murder	Other Crimes Against Persons	Total	Burglary/ B&E	Larceny	Other Crimes Against Property	Total	
<u>Harrison</u> <u>County</u>	Bridgeport PD	Adult Female	24	2	0	0	26	10	66	67	143	169
County		Adult Male	29	0	0	0	29	16	50	59	125	154
		Juvenile Female	6	3	0	0	9	0	0	2	2	11
		Juvenile Male	7	1	0	0	8	0	2	0	2	10
		Total	66	6	0	0	72	26	118	130	274	346
	Bridgeport SP	Adult Female	71	5	0	1	77	15	55	48	118	195
	01	Adult Male	41	0	0	0	41	34	84	53	171	212
		Juvenile Female	4	4	0	0	8	0	1	0	1	9
		Juvenile Male	12	0	0	0	12	0	2	0	2	14
		Total	128	9	0	1	138	49	142	101	292	430
	Clarksburg PD	Adult Female	349	8	0	0	357	51	144	183	378	735
		Adult Male	196	0	0	0	196	62	150	186	398	594
		Juvenile Female	40	25	0	7	72	1	9	2	12	84
		Juvenile Male	50	2	0	0	52	1	6	2	9	61
		Total	635	35	0	7	677	115	309	373	797	1,474
	Harrison Co SO	Adult Female	112	6	0	0	118	41	85	69	195	313
		Adult Male	81	0	1	0	82	53	111	93	257	339
		Juvenile Female	13	9	0	0	22	1	1	1	3	25
		Juvenile Male	14	4	0	0	18	0	0	2	2	20
		Total	220	19	1	0	240	95	197	165	457	697

			Crimes Ag	jainst Perso	ons			Crimes Ag	jainst Prope	erty		Total
			Assault Offenses	Forcible Sex Offenses	Murder	Other Crimes Against Persons	Total	Burglary/ B&E	Larceny	Other Crimes Against Property	Total	
<u>Harrison</u>	Lumberport	Adult Male	2	0	0	0	2	0	2	2	4	6
County	PD	Juvenile Female	1	0	0	0	1	0	0	0	0	1
		Total	3	0	0	0	3	0	2	2	4	7
	Nutter Fort	Adult Female	13	0	0	0	13	3	13	11	27	40
	PD	Adult Male	9	0	0	0	9	4	14	17	35	44
		Juvenile Female	1	0	0	0	1	0	0	0	0	1
		Juvenile Male	2	0	0	0	2	0	1	0	1	3
		Total	25	0	0	0	25	7	28	28	63	88
	Salem PD	Adult Female	11	2	0	0	13	2	6	4	12	25
		Adult Male	10	0	0	0	10	6	7	7	20	30
		Juvenile Female	5	0	0	0	5	0	0	0	0	5
		Total	26	2	0	0	28	8	13	11	32	60
	Shinnston PD	Adult Female	19	0	0	0	19	0	6	2	8	27
		Adult Male	10	0	0	0	10	2	3	2	7	17
		Juvenile Female	4	0	0	0	4	0	0	0	0	4
		Juvenile Male	2	0	0	0	2	0	0	0	0	2
		Total	35	0	0	0	35	2	9	4	15	50
	Stonewood PD	Adult Female	3	0	0	0	3	0	2	1	3	6
		Adult Male	4	0	0	0	4	1	1	1	3	7
		Juvenile Female	1	0	0	0	1	0	0	0	0	1

			Crimes Ag	jainst Perso	ons			Crimes Aç	gainst Prope	erty		Total
			Assault Offenses	Forcible Sex Offenses	Murder	Other Crimes Against Persons	Total	Burglary/ B&E	Larceny	Other Crimes Against Property	Total	
Harrison County	Stonewood	Juvenile Male	1	0	0	0	1	0	0	0	0	1
County	PD	Total	9	0	0	0	9	1	3	2	6	15
	Total		1,147	71	1	8	1,227	303	821	816	1,940	3,167
Jackson County	Jackson Co SO	Adult Female	26	1	0	0	27	1	18	0	19	46
County	30	Adult Male	16	0	0	0	16	5	16	1	22	38
		Juvenile Female	1	0	0	0	1	0	0	0	0	1
		Juvenile Male	1	0	0	0	1	0	0	0	0	1
		Total	44	1	0	0	45	6	34	1	41	86
	Ravenswoo d PD	Adult Female	17	0	0	0	17	7	9	5	21	38
		Adult Male	9	0	0	0	9	8	9	6	23	32
		Juvenile Female	1	0	0	0	1	0	0	0	0	1
		Juvenile Male	2	0	0	0	2	0	0	0	0	2
		Total	29	0	0	0	29	15	18	11	44	73
	Ripley PD	Adult Female	16	0	0	0	16	5	38	17	60	76
		Adult Male	9	0	0	0	9	3	19	8	30	39
		Juvenile Female	3	0	0	1	4	0	2	0	2	6
		Juvenile Male	3	0	0	0	3	0	0	2	2	5
		Total	31	0	0	1	32	8	59	27	94	126
	Ripley SP	Adult Female	19	1	0	0	20	8	15	15	38	58
		Adult Male	21	0	0	1	22	16	20	19	55	77

			Crimes Ag	ainst Perso	ons			Crimes Aç	gainst Prope	erty		Total
			Assault Offenses	Forcible Sex Offenses	Murder	Other Crimes Against Persons	Total	Burglary/ B&E	Larceny	Other Crimes Against Property	Total	
<u>Jackson</u>	Ripley SP	Juvenile Female	2	0	0	0	2	0	0	0	0	2
County		Juvenile Male	0	1	0	0	1	0	0	0	0	1
		Total	42	2	0	1	45	24	35	34	93	138
	Total		146	3	0	2	151	53	146	73	272	423
<u>Jefferson</u> <u>County</u>	Charles Town PD	Adult Female	22	0	0	0	22	5	30	16	51	73
County	TOWN PD	Adult Male	18	0	0	0	18	6	32	20	58	76
		Juvenile Female	7	0	0	0	7	0	0	1	1	8
		Juvenile Male	2	0	0	0	2	0	3	0	3	5
		Total	49	0	0	0	49	11	65	37	113	162
	DNR - 2 - Jefferson	Adult Male	0	0	0	0	0	1	0	0	1	1
	Compression	Total	0	0	0	0	0	1	0	0	1	1
	Harpers Ferry PD	Adult Female	13	0	0	1	14	1	2	3	6	20
	Tony 1 B	Adult Male	0	0	0	0	0	0	5	0	5	5
		Juvenile Female	3	0	0	0	3	0	0	0	0	3
		Total	16	0	0	1	17	1	7	3	11	28
	Jefferson Co SO	Adult Female	97	4	0	0	101	58	109	82	249	350
		Adult Male	65	0	0	0	65	67	149	107	323	388
		Juvenile Female	7	4	0	0	11	0	2	1	3	14
		Juvenile Male	11	0	0	1	12	1	1	0	2	14
		Total	180	8	0	1	189	126	261	190	577	766

			Crimes Ag	ainst Perso	ons			Crimes Ag	gainst Prope	erty		Total
			Assault Offenses	Forcible Sex Offenses	Murder	Other Crimes Against Persons	Total	Burglary/ B&E	Larceny	Other Crimes Against Property	Total	
Jefferson County	Kearneysvill e SP	Adult Female	49	1	0	0	50	14	55	57	126	176
County	6 01	Adult Male	40	0	0	0	40	22	77	60	159	199
		Juvenile Female	5	6	0	0	11	0	1	1	2	13
		Juvenile Male	3	2	0	1	6	0	1	0	1	7
		Total	97	9	0	1	107	36	134	118	288	395
	Ranson PD	Adult Female	51	1	0	0	52	8	31	35	74	126
		Adult Male	21	0	0	0	21	6	33	25	64	85
		Juvenile Female	5	4	0	0	9	0	0	0	0	9
		Juvenile Male	4	0	0	0	4	0	2	0	2	6
		Total	81	5	0	0	86	14	66	60	140	226
	Shepherd University	Adult Female	6	0	0	0	6	7	16	9	32	38
		Adult Male	6	1	0	0	7	2	26	9	37	44
		Juvenile Male	0	0	0	0	0	0	1	0	1	1
		Total	12	1	0	0	13	9	43	18	70	83
	Shepherdst own PD	Adult Female	2	0	0	0	2	0	0	2	2	4
		Adult Male	1	0	0	0	1	0	1	3	4	5
		Juvenile Male	1	0	0	0	1	0	0	0	0	1
		Total	4	0	0	0	4	0	1	5	6	10
	Total		439	23	0	3	465	198	577	431	1,206	1,671
<u>Kanawha</u>	Charleston		1	0	0	0	1	0	1	2	3	4

			Crimes Ag	ainst Perso	ons			Crimes Ag	gainst Prope	erty		Total
			Assault Offenses	Forcible Sex Offenses	Murder	Other Crimes Against Persons	Total	Burglary/ B&E	Larceny	Other Crimes Against Property	Total	
Kanawha County	Charleston PD	Adult Female	1,037	37	1	15	1,090	291	699	580	1,570	2,660
County		Adult Male	722	1	5	9	737	277	618	483	1,378	2,115
		Juvenile Female	108	33	0	4	145	6	15	11	32	177
		Juvenile Male	99	10	0	11	120	4	12	11	27	147
		Total	1,967	81	6	39	2,093	578	1,345	1,087	3,010	5,103
	Dunbar PD		0	0	0	0	0	0	0	2	2	2
		Adult Female	71	1	0	2	74	25	47	61	133	207
		Adult Male	58	0	0	1	59	16	83	59	158	217
		Juvenile Female	9	0	0	1	10	0	1	1	2	12
		Juvenile Male	7	0	0	0	7	0	0	0	0	7
		Total	145	1	0	4	150	41	131	123	295	445
	East Bank PD	Adult Female	0	0	0	0	0	0	1	0	1	1
		Total	0	0	0	0	0	0	1	0	1	1
	Kanawha Co SO		1	0	0	0	1	0	0	0	0	1
		Adult Female	1,199	22	1	4	1,226	202	312	383	897	2,123
		Adult Male	629	1	8	0	638	281	411	373	1,065	1,703
	_	Juvenile Female	119	34	0	3	156	2	5	7	14	170
		Juvenile Male	88	16	0	2	106	0	11	6	17	123
		Total	2,036	73	9	9	2,127	485	739	769	1,993	4,120
	Marmet PD	Adult Female	0	0	0	0	0	0	3	0	3	3

			Crimes Ag	ainst Perso	ons			Crimes Ag	ainst Prope	erty		Total
			Assault Offenses	Forcible Sex Offenses	Murder	Other Crimes Against Persons	Total	Burglary/ B&E	Larceny	Other Crimes Against Property	Total	
Kanawha County	Marmet PD	Adult Male	0	0	0	0	0	2	1	0	3	3
<u>oounty</u>		Total	0	0	0	0	0	2	4	0	6	6
	Nitro PD		0	0	0	0	0	0	0	1	1	1
		Adult Female	48	1	0	1	50	12	38	38	88	138
		Adult Male	49	0	1	0	50	20	70	49	139	189
		Juvenile Female	4	1	0	0	5	0	4	0	4	9
		Juvenile Male	2	1	0	0	3	0	2	1	3	6
		Total	103	3	1	1	108	32	114	89	235	343
	Quincy SP	Adult Female	62	2	1	0	65	10	48	47	105	170
		Adult Male	31	0	0	0	31	32	48	38	118	149
		Juvenile Female	0	4	0	0	4	0	0	0	0	4
		Juvenile Male	4	2	0	0	6	0	0	0	0	6
		Total	97	8	1	0	106	42	96	85	223	329
	So Charleston	Adult Female	141	5	0	4	150	48	118	145	311	461
	SP	Adult Male	120	1	0	0	121	62	98	123	283	404
		Juvenile Female	20	11	0	0	31	1	1	1	3	34
		Juvenile Male	16	6	0	0	22	0	1	3	4	26
		Total	297	23	0	4	324	111	218	272	601	925
	South Charleston		1	0	0	0	1	1	2	2	5	6
	PD	Adult Female	136	3	0	2	141	31	138	124	293	434

			Crimes Ag	ainst Perso	ons			Crimes Ag	ainst Prope	erty		Total
			Assault Offenses	Forcible Sex Offenses	Murder	Other Crimes Against Persons	Total	Burglary/ B&E	Larceny	Other Crimes Against Property	Total	
Kanawha County	South Charleston	Adult Male	93	0	4	1	98	28	121	103	252	350
<u>oounty</u>	PD	Juvenile Female	12	3	0	2	17	0	5	2	7	24
		Juvenile Male	11	1	0	0	12	1	4	1	6	18
		Total	253	7	4	5	269	61	270	232	563	832
	St Albans PD		0	0	0	0	0	0	0	3	3	3
	. 5	Adult Female	92	0	1	1	94	26	78	64	168	262
		Adult Male	60	0	0	0	60	37	93	78	208	268
		Juvenile Female	10	2	0	0	12	0	1	0	1	13
		Juvenile Male	12	1	0	0	13	0	1	0	1	14
		Total	174	3	1	1	179	63	173	145	381	560
	Turnpike - Kanawha	Adult Female	0	0	0	0	0	0	1	0	1	1
		Total	0	0	0	0	0	0	1	0	1	1
	WV STATE UNIVERSIT		1	0	0	0	1	0	0	0	0	1
	Y	Adult Female	13	2	0	0	15	1	5	4	10	25
		Adult Male	14	1	0	0	15	5	16	6	27	42
		Juvenile Male	0	0	0	0	0	0	1	0	1	1
		Total	28	3	0	0	31	6	22	10	38	69
	Total		5,100	202	22	63	5,387	1,421	3,114	2,812	7,347	12,734
<u>Lewis</u> <u>County</u>	Lewis Co SO	Adult Female	21	0	0	0	21	0	1	2	3	24
22000		Adult Male	9	0	0	0	9	4	3	1	8	17

			Crimes Ag	gainst Perso	ons			Crimes Ag	gainst Prope	erty		Total
			Assault Offenses	Forcible Sex Offenses	Murder	Other Crimes Against Persons	Total	Burglary/ B&E	Larceny	Other Crimes Against Property	Total	
<u>Lewis</u> <u>County</u>	Lewis Co SO	Juvenile Female	1	0	0	0	1	0	0	0	0	1
County	30	Juvenile Male	2	0	0	0	2	0	0	0	0	2
		Total	33	0	0	0	33	4	4	3	11	44
	Weston PD	Adult Female	13	0	0	0	13	0	6	2	8	21
		Adult Male	5	0	0	0	5	0	3	3	6	11
		Juvenile Female	2	0	0	0	2	0	0	0	0	2
		Juvenile Male	1	0	0	0	1	0	0	0	0	1
		Total	21	0	0	0	21	0	9	5	14	35
	Weston SP	Adult Female	31	1	2	0	34	7	14	39	60	94
		Adult Male	20	0	2	0	22	13	36	32	81	103
		Juvenile Female	1	1	0	0	2	0	0	1	1	3
		Juvenile Male	3	1	0	0	4	0	1	1	2	6
		Total	55	3	4	0	62	20	51	73	144	206
	Total		109	3	4	0	116	24	64	81	169	285
<u>Lincoln</u> <u>County</u>	Hamlin PD	Adult Female	1	0	0	0	1	0	0	0	0	1
		Adult Male	2	0	0	0	2	0	0	0	0	2
		Juvenile Male	3	0	0	0	3	0	0	0	0	3
		Total	6	0	0	0	6	0	0	0	0	6
	Hamlin SP	Adult Female	131	3	1	3	138	59	80	89	228	366
		Adult Male	117	0	1	0	118	59	95	87	241	359

			Crimes Ag	gainst Perso	ons			Crimes Aç	gainst Prope	erty		Total
			Assault Offenses	Forcible Sex Offenses	Murder	Other Crimes Against Persons	Total	Burglary/ B&E	Larceny	Other Crimes Against Property	Total	
Lincoln	Hamlin SP	Juvenile Female	17	12	0	0	29	0	2	1	3	32
County		Juvenile Male	16	0	0	0	16	1	2	1	4	20
		Total	281	15	2	3	301	119	179	178	476	777
	Total		287	15	2	3	307	119	179	178	476	783
<u>Logan</u>	Chapmanvil le PD	Adult Female	5	0	0	0	5	0	11	1	12	17
County	le PD	Adult Male	9	0	0	0	9	3	24	18	45	54
		Juvenile Female	3	0	0	0	3	0	1	0	1	4
		Juvenile Male	1	0	0	0	1	0	0	0	0	1
		Total	18	0	0	0	18	3	36	19	58	76
	Logan Co SO	Adult Female	59	1	0	0	60	3	8	14	25	85
		Adult Male	33	0	0	0	33	2	10	16	28	61
		Juvenile Female	5	0	0	0	5	0	0	0	0	5
		Juvenile Male	3	0	0	0	3	0	0	1	1	4
		Total	100	1	0	0	101	5	18	31	54	155
	Logan PD		2	0	0	0	2	0	0	0	0	2
		Adult Female	69	0	0	0	69	7	40	36	83	152
		Adult Male	42	0	0	0	42	10	38	37	85	127
		Juvenile Female	2	0	0	0	2	0	1	1	2	4
		Juvenile Male	5	0	0	0	5	0	0	0	0	5
		Total	120	0	0	0	120	17	79	74	170	290

			Crimes Ag	jainst Perso	ons			Crimes Ag	gainst Prope	erty		Total
			Assault Offenses	Forcible Sex Offenses	Murder	Other Crimes Against Persons	Total	Burglary/ B&E	Larceny	Other Crimes Against Property	Total	
<u>Logan</u>	Logan SP	Adult Female	237	8	0	1	246	69	175	142	386	632
County		Adult Male	144	1	2	0	147	97	241	146	484	631
		Juvenile Female	13	7	0	2	22	0	1	0	1	23
		Juvenile Male	15	1	0	1	17	0	4	2	6	23
		Total	409	17	2	4	432	166	421	290	877	1,309
	tf US 119 Task Force	Adult Male	0	0	1	0	1	0	0	0	0	1
	Task Torce	Total	0	0	1	0	1	0	0	0	0	1
	Total		647	18	3	4	672	191	554	414	1,159	1,831
Marion County	Fairmont Campus	Adult Female	1	0	0	0	1	0	1	0	1	2
County	Police	Adult Male	1	0	0	0	1	1	9	4	14	15
		Total	2	0	0	0	2	1	10	4	15	17
	Fairmont PD		0	0	0	0	0	1	2	1	4	4
		Adult Female	153	17	0	0	170	73	163	125	361	531
		Adult Male	121	1	2	0	124	91	155	126	372	496
		Juvenile Female	24	6	0	1	31	1	1	5	7	38
		Juvenile Male	22	2	0	0	24	1	0	6	7	31
		Total	320	26	2	1	349	167	321	263	751	1,100
	Fairmont SP	Adult Female	26	4	0	0	30	12	31	42	85	115
	SP .	Adult Male	24	0	0	0	24	25	46	47	118	142
		Juvenile Female	5	3	0	0	8	0	0	0	0	8

			Crimes Ag	jainst Perso	ns			Crimes Ag	gainst Prope	erty		Total
			Assault Offenses	Forcible Sex Offenses	Murder	Other Crimes Against Persons	Total	Burglary/ B&E	Larceny	Other Crimes Against Property	Total	
Marion County	Fairmont SP	Juvenile Male	8	1	0	0	9	0	2	1	3	12
County	58	Total	63	8	0	0	71	37	79	90	206	277
	Mannington PD	Adult Female	1	0	0	0	1	0	0	0	0	1
		Total	1	0	0	0	1	0	0	0	0	1
	Marion Co SO		0	0	0	0	0	1	1	0	2	2
		Adult Female	47	0	0	0	47	8	35	35	78	125
		Adult Male	51	0	0	0	51	17	30	30	77	128
		Juvenile Female	8	2	0	1	11	0	1	2	3	14
		Juvenile Male	12	2	0	0	14	0	0	1	1	15
		Total	118	4	0	1	123	26	67	68	161	284
	Monongah PD	Adult Female	0	0	0	0	0	0	2	0	2	2
		Adult Male	0	0	0	0	0	0	2	0	2	2
		Juvenile Female	0	0	0	0	0	0	1	0	1	1
		Total	0	0	0	0	0	0	5	0	5	5
	TF3 RIVERS	Adult Male	1	0	0	0	1	0	0	0	0	1
		Total	1	0	0	0	1	0	0	0	0	1
	Total		505	38	2	2	547	231	482	425	1,138	1,685
Marshall County	Benwood PD	Adult Female	7	0	0	0	7	0	0	1	1	8
320001		Adult Male	3	0	0	0	3	0	0	0	0	3
		Juvenile Female	1	0	0	0	1	0	0	0	0	1

			Crimes Ag	ainst Perso	ons			Crimes Ag	gainst Prope	erty		Total
			Assault Offenses	Forcible Sex Offenses	Murder	Other Crimes Against Persons	Total	Burglary/ B&E	Larceny	Other Crimes Against Property	Total	
Marshall County	Benwood PD	Juvenile Male	0	0	0	0	0	0	0	1	1	1
County		Total	11	0	0	0	11	0	0	2	2	13
	Glen Dale PD	Adult Female	7	0	0	0	7	2	17	11	30	37
		Adult Male	4	0	0	0	4	5	10	11	26	30
		Juvenile Female	1	0	0	0	1	0	1	0	1	2
		Juvenile Male	4	1	0	0	5	0	3	0	3	8
		Total	16	1	0	0	17	7	31	22	60	77
	Marshall Co SO	Adult Female	121	2	0	0	123	23	44	48	115	238
		Adult Male	89	0	0	1	90	25	57	84	166	256
		Juvenile Female	12	0	0	2	14	0	2	0	2	16
		Juvenile Male	24	1	0	1	26	0	4	4	8	34
		Total	246	3	0	4	253	48	107	136	291	544
	Moundsville PD	Adult Female	76	0	0	0	76	22	84	78	184	260
		Adult Male	52	0	0	0	52	27	72	79	178	230
		Juvenile Female	17	1	0	0	18	1	1	2	4	22
		Juvenile Male	13	0	0	0	13	0	4	5	9	22
		Total	158	1	0	0	159	50	161	164	375	534
	Moundsville SP	Adult Female	12	1	0	0	13	1	4	8	13	26
		Adult Male	19	0	0	0	19	1	11	8	20	39
		Juvenile Female	1	2	0	0	3	0	0	0	0	3

			Crimes Ag	jainst Perso	ons			Crimes Aç	gainst Prope	erty		Total
			Assault Offenses	Forcible Sex Offenses	Murder	Other Crimes Against Persons	Total	Burglary/ B&E	Larceny	Other Crimes Against Property	Total	
<u>Marshall</u>	Moundsville	Juvenile Male	2	7	0	7	16	0	0	0	0	16
County	SP	Total	34	10	0	7	51	2	15	16	33	84
	Total		465	15	0	11	491	107	314	340	761	1,252
<u>Mason</u>	Mason Co	Adult Female	21	0	0	0	21	0	61	25	86	107
<u>County</u>	SO	Adult Male	12	0	0	0	12	0	103	27	130	142
		Juvenile Female	4	2	0	1	7	0	3	0	3	10
		Juvenile Male	5	3	0	0	8	0	2	1	3	11
		Total	42	5	0	1	48	0	169	53	222	270
	New Haven	Adult Female	4	0	0	0	4	5	5	0	10	14
		Adult Male	3	0	0	0	3	3	0	2	5	8
		Juvenile Female	0	0	0	1	1	0	0	0	0	1
		Total	7	0	0	1	8	8	5	2	15	23
	Point Pleasant	Adult Female	36	1	0	0	37	14	63	41	118	155
	PD	Adult Male	29	0	0	0	29	6	48	25	79	108
		Juvenile Female	2	4	0	0	6	0	2	1	3	9
		Juvenile Male	4	0	0	1	5	0	0	1	1	6
		Total	71	5	0	1	77	20	113	68	201	278
	Point Pleasant	Adult Female	9	3	0	0	12	13	10	15	38	50
	SP	Adult Male	5	0	1	0	6	18	22	19	59	65
		Juvenile Female	2	5	0	0	7	0	0	0	0	7

			Crimes Ag	ainst Perso	ons			Crimes Ag	gainst Prope	erty		Total
			Assault Offenses	Forcible Sex Offenses	Murder	Other Crimes Against Persons	Total	Burglary/ B&E	Larceny	Other Crimes Against Property	Total	
<u>Mason</u>	Point	Juvenile Male	2	0	0	1	3	0	1	0	1	4
County	Pleasant SP	Total	18	8	1	1	28	31	33	34	98	126
	Total		138	18	1	4	161	59	320	157	536	697
McDowell County	Mc Dowell Co SO	Adult Female	55	0	0	0	55	2	9	10	21	76
County	0030	Adult Male	38	0	2	0	40	13	27	13	53	93
		Juvenile Female	4	0	0	1	5	0	0	0	0	5
		Juvenile Male	2	0	0	0	2	0	0	0	0	2
		Total	99	0	2	1	102	15	36	23	74	176
	Welch PD	Adult Female	1	0	0	0	1	0	1	0	1	2
		Adult Male	0	0	0	0	0	0	0	1	1	1
		Total	1	0	0	0	1	0	1	1	2	3
	Welch SP	Adult Female	84	1	0	0	85	13	46	11	70	155
		Adult Male	57	0	0	0	57	11	51	18	80	137
		Juvenile Female	12	2	0	0	14	0	0	0	0	14
		Juvenile Male	1	0	0	0	1	0	0	0	0	1
		Total	154	3	0	0	157	24	97	29	150	307
	Total		254	3	2	1	260	39	134	53	226	486
Mercer County	BCI - Bluefield	Adult Male	2	0	0	0	2	0	0	0	0	2
<u> </u>		Total	2	0	0	0	2	0	0	0	0	2
	Bluefield	Adult Female	110	5	1	0	116	43	62	80	185	301

			Crimes Ag	jainst Perso	ons			Crimes Ag	gainst Prope	erty		Total
			Assault Offenses	Forcible Sex Offenses	Murder	Other Crimes Against Persons	Total	Burglary/ B&E	Larceny	Other Crimes Against Property	Total	
<u>Mercer</u>	Bluefield	Adult Male	100	0	2	0	102	63	80	76	219	321
County	PD	Juvenile Female	7	5	0	0	12	0	0	1	1	13
		Juvenile Male	17	2	0	0	19	1	0	3	4	23
		Total	234	12	3	0	249	107	142	160	409	658
	Concord College	Adult Female	18	0	0	0	18	1	9	5	15	33
	Security	Adult Male	1	0	0	0	1	9	13	1	23	24
		Total	19	0	0	0	19	10	22	6	38	57
	Mercer Co SO	Adult Female	225	3	0	2	230	80	87	139	306	536
		Adult Male	152	0	2	0	154	103	103	145	351	505
		Juvenile Female	16	9	0	1	26	1	0	1	2	28
		Juvenile Male	26	3	0	1	30	3	2	7	12	42
		Total	419	15	2	4	440	187	192	292	671	1,111
	Princeton PD		0	0	0	0	0	0	1	0	1	1
		Adult Female	83	3	1	0	87	33	104	89	226	313
		Adult Male	96	1	0	1	98	53	118	138	309	407
		Juvenile Female	19	1	0	0	20	0	3	3	6	26
		Juvenile Male	11	1	0	0	12	3	7	3	13	25
		Total	209	6	1	1	217	89	233	233	555	772
	Princeton SP		1	0	0	0	1	0	0	0	0	1
		Adult Female	118	4	0	0	122	48	112	99	259	381

			Crimes Ag	ainst Perso	ons			Crimes Ag	gainst Prope	erty		Total
			Assault Offenses	Forcible Sex Offenses	Murder	Other Crimes Against Persons	Total	Burglary/ B&E	Larceny	Other Crimes Against Property	Total	
<u>Mercer</u>	Princeton	Adult Male	108	0	1	0	109	72	168	103	343	452
County	SP	Juvenile Female	15	4	0	1	20	0	1	0	1	21
		Juvenile Male	21	1	0	1	23	0	2	0	2	25
		Total	263	9	1	2	275	120	283	202	605	880
	Turnpike - Mercer	Adult Female	2	1	0	0	3	0	2	3	5	8
	Wereer	Adult Male	1	0	0	0	1	0	0	1	1	2
		Total	3	1	0	0	4	0	2	4	6	10
	Total		1,149	43	7	7	1,206	513	874	897	2,284	3,490
Mineral County	Keyser PD	Adult Female	36	0	0	0	36	16	38	26	80	116
County		Adult Male	18	0	0	0	18	14	30	11	55	73
		Juvenile Female	1	7	0	0	8	0	1	0	1	9
		Juvenile Male	2	0	0	1	3	0	3	0	3	6
		Total	57	7	0	1	65	30	72	37	139	204
	Keyser SP		0	0	0	0	0	0	0	1	1	1
		Adult Female	105	2	0	1	108	40	42	71	153	261
		Adult Male	59	0	0	0	59	57	75	100	232	291
		Juvenile Female	9	2	0	2	13	0	1	0	1	14
		Juvenile Male	13	2	0	1	16	0	1	0	1	17
		Total	186	6	0	4	196	97	119	172	388	584
	Mineral Co	Adult Female	39	0	1	0	40	6	7	5	18	58

			Crimes Ag	jainst Perso	ons			Crimes Ag	gainst Prope	erty		Total
			Assault Offenses	Forcible Sex Offenses	Murder	Other Crimes Against Persons	Total	Burglary/ B&E	Larceny	Other Crimes Against Property	Total	
Mineral County	Mineral Co SO	Adult Male	35	0	0	0	35	4	14	6	24	59
County		Juvenile Female	8	2	0	2	12	0	0	1	1	13
		Juvenile Male	8	2	0	0	10	0	0	0	0	10
		Total	90	4	1	2	97	10	21	12	43	140
	Potomac State	Adult Female	1	1	0	0	2	0	3	2	5	7
	College	Adult Male	1	0	0	0	1	1	5	0	6	7
		Total	2	1	0	0	3	1	8	2	11	14
	Total		335	18	1	7	361	138	220	223	581	942
Mingo County	Gilbert SP	Adult Female	32	2	0	2	36	10	27	18	55	91
<u>oounty</u>		Adult Male	32	0	0	1	33	21	39	23	83	116
		Juvenile Female	1	0	0	0	1	0	1	0	1	2
		Juvenile Male	5	1	0	0	6	0	1	0	1	7
		Total	70	3	0	3	76	31	68	41	140	216
	Mingo Co SO	Adult Female	55	0	1	0	56	1	0	3	4	60
		Adult Male	26	0	0	0	26	2	2	3	7	33
		Juvenile Female	0	1	0	0	1	0	0	0	0	1
		Total	81	1	1	0	83	3	2	6	11	94
	Williamson PD	Adult Female	27	1	0	0	28	6	10	18	34	62
		Adult Male	17	0	0	1	18	9	14	12	35	53
		Total	44	1	0	1	46	15	24	30	69	115

			Crimes Ag	ainst Perso	ons			Crimes Ag	gainst Prope	erty		Total
			Assault Offenses	Forcible Sex Offenses	Murder	Other Crimes Against Persons	Total	Burglary/ B&E	Larceny	Other Crimes Against Property	Total	
Mingo	Williamson		4	0	0	0	4	0	0	0	0	4
County	SP	Adult Female	68	2	0	1	71	18	36	32	86	157
		Adult Male	52	0	0	0	52	25	52	43	120	172
		Juvenile Female	2	1	0	1	4	0	0	0	0	4
		Juvenile Male	3	0	0	0	3	0	0	2	2	5
		Total	129	3	0	2	134	43	88	77	208	342
	Total		324	8	1	6	339	92	182	154	428	767
Monongalia County	Granville PD	Adult Female	9	2	0	0	11	3	10	5	18	29
County		Adult Male	6	0	0	0	6	3	9	5	17	23
		Juvenile Female	1	0	0	0	1	0	1	0	1	2
		Juvenile Male	4	1	0	0	5	0	1	0	1	6
		Total	20	3	0	0	23	6	21	10	37	60
	Monongalia Co SO		2	0	0	0	2	0	4	0	4	6
		Adult Female	79	1	0	0	80	36	142	80	258	338
		Adult Male	76	0	0	0	76	58	158	95	311	387
		Juvenile Female	9	1	0	1	11	2	3	1	6	17
		Juvenile Male	5	1	0	0	6	0	1	2	3	9
		Total	171	3	0	1	175	96	308	178	582	757
	Morgantown PD		2	0	0	0	2	3	5	2	10	12
		Adult Female	113	15	0	0	128	96	260	249	605	733

			Crimes Ag	ainst Perso	ons			Crimes Ag	gainst Prope	erty		Total
			Assault Offenses	Forcible Sex Offenses	Murder	Other Crimes Against Persons	Total	Burglary/ B&E	Larceny	Other Crimes Against Property	Total	
Monongalia County	Morgantown PD	Adult Male	189	4	1	0	194	181	275	319	775	969
County		Juvenile Female	12	8	0	0	20	0	4	0	4	24
		Juvenile Male	10	0	0	2	12	1	5	3	9	21
		Total	326	27	1	2	356	281	549	573	1,403	1,759
	Morgantown SP	Adult Female	73	3	0	0	76	57	116	133	306	382
	<b>.</b>	Adult Male	57	1	0	0	58	88	173	127	388	446
		Juvenile Female	8	4	0	1	13	0	2	0	2	15
		Juvenile Male	10	5	0	1	16	0	1	2	3	19
		Total	148	13	0	2	163	145	292	262	699	862
	Westover PD	Adult Female	11	0	0	0	11	0	0	0	0	11
		Adult Male	4	0	0	0	4	4	1	4	9	13
		Total	15	0	0	0	15	4	1	4	9	24
	WV UNIVERSIT	Adult Female	36	5	0	0	41	2	57	17	76	117
	Y - POLICE	Adult Male	81	0	0	0	81	3	81	47	131	212
		Juvenile Female	1	1	0	0	2	0	2	2	4	6
		Juvenile Male	0	0	0	0	0	2	4	0	6	6
		Total	118	6	0	0	124	7	144	66	217	341
	Total		798	52	1	5	856	539	1,315	1,093	2,947	3,803
Monroe County	Monroe Co SO	Adult Female	24	0	0	0	24	10	4	11	25	49
		Adult Male	17	0	0	0	17	11	11	12	34	51

			Crimes Ag	gainst Perso	ons			Crimes Ag	gainst Prope	erty		Total
			Assault Offenses	Forcible Sex Offenses	Murder	Other Crimes Against Persons	Total	Burglary/ B&E	Larceny	Other Crimes Against Property	Total	
Monroe	Monroe Co SO	Juvenile Male	1	0	0	0	1	0	0	0	0	1
County	50	Total	42	0	0	0	42	21	15	23	59	101
	Union SP	Adult Female	36	1	0	0	37	14	12	24	50	87
		Adult Male	18	0	0	0	18	24	23	13	60	78
		Juvenile Female	1	1	0	2	4	0	0	1	1	5
		Total	55	2	0	2	59	38	35	38	111	170
	Total		97	2	0	2	101	59	50	61	170	271
Morgan County	Berkeley Springs SP	Adult Female	38	1	0	0	39	12	24	22	58	97
County	Opinigs of	Adult Male	29	0	0	0	29	37	35	41	113	142
		Juvenile Female	3	1	0	0	4	0	1	0	1	5
		Juvenile Male	1	0	0	0	1	1	0	0	1	2
		Total	71	2	0	0	73	50	60	63	173	246
	Morgan Co SO	Adult Female	28	1	0	0	29	10	24	26	60	89
		Adult Male	18	0	0	0	18	18	36	27	81	99
		Juvenile Female	3	2	0	1	6	0	1	0	1	7
		Juvenile Male	9	0	0	0	9	0	1	0	1	10
		Total	58	3	0	1	62	28	62	53	143	205
	Total		129	5	0	1	135	78	122	116	316	451
Nicholas County	Nicholas Co SO	Adult Female	264	1	1	2	268	30	127	110	267	535
		Adult Male	170	0	0	5	175	47	144	115	306	481

			Crimes Ag	ainst Perso	ons			Crimes Ag	gainst Prope	erty		Total
			Assault Offenses	Forcible Sex Offenses	Murder	Other Crimes Against Persons	Total	Burglary/ B&E	Larceny	Other Crimes Against Property	Total	
Nicholas County	Nicholas Co SO	Juvenile Female	27	6	0	5	38	0	9	4	13	51
County	30	Juvenile Male	22	2	0	2	26	0	4	2	6	32
		Total	483	9	1	14	507	77	284	231	592	1,099
	Richwood SP	Adult Female	11	0	0	0	11	0	15	18	33	44
	31	Adult Male	16	0	1	0	17	3	7	9	19	36
		Juvenile Female	0	1	0	0	1	0	0	0	0	1
		Total	27	1	1	0	29	3	22	27	52	81
	Summersvill e PD	Adult Female	36	0	0	0	36	2	47	19	68	104
	0.5	Adult Male	26	0	0	0	26	2	28	16	46	72
		Juvenile Female	3	0	0	0	3	0	1	0	1	4
		Juvenile Male	1	0	0	0	1	0	0	0	0	1
		Total	66	0	0	0	66	4	76	35	115	181
	Summersvill e SP	Adult Female	22	1	0	0	23	6	15	26	47	70
	0.0.	Adult Male	5	0	1	0	6	8	32	23	63	69
		Juvenile Female	1	2	0	0	3	0	0	0	0	3
		Juvenile Male	3	0	0	1	4	0	0	0	0	4
		Total	31	3	1	1	36	14	47	49	110	146
	Total		607	13	3	15	638	98	429	342	869	1,507
Ohio County	Bethlehem PD	Adult Female	0	0	0	0	0	1	2	3	6	6
		Adult Male	0	0	0	0	0	0	2	2	4	4

			Crimes Ag	ainst Perso	ons			Crimes Ag	jainst Prope	erty		Total
			Assault Offenses	Forcible Sex Offenses	Murder	Other Crimes Against Persons	Total	Burglary/ B&E	Larceny	Other Crimes Against Property	Total	
Ohio County	Bethlehem	Total	0	0	0	0	0	1	4	5	10	10
<u>ocumy</u>	Ohio Co SO		0	0	0	0	0	0	0	1	1	1
		Adult Female	51	2	0	0	53	16	30	25	71	124
		Adult Male	29	0	0	0	29	22	29	15	66	95
		Juvenile Female	9	2	0	1	12	0	2	0	2	14
		Juvenile Male	5	3	0	0	8	0	0	0	0	8
		Total	94	7	0	1	102	38	61	41	140	242
	Wheeling PD		4	0	0	0	4	0	0	1	1	5
		Adult Female	408	23	1	1	433	89	309	252	650	1,083
		Adult Male	300	0	0	0	300	91	284	273	648	948
		Juvenile Female	47	9	0	0	56	1	12	9	22	78
		Juvenile Male	32	4	0	1	37	4	11	5	20	57
		Total	791	36	1	2	830	185	616	540	1,341	2,171
	Wheeling SP	Adult Female	12	1	0	0	13	2	8	12	22	35
		Adult Male	3	0	0	0	3	7	11	12	30	33
		Juvenile Female	2	2	0	0	4	0	0	0	0	4
		Juvenile Male	1	0	0	0	1	0	0	0	0	1
		Total	18	3	0	0	21	9	19	24	52	73
	Total		903	46	1	3	953	233	700	610	1,543	2,496
<u>Pendleton</u>	Franklin SP	Adult Female	22	0	0	1	23	2	10	8	20	43

			Crimes Ag	gainst Perso	ons			Crimes Aç	gainst Prope	erty		Total
			Assault Offenses	Forcible Sex Offenses	Murder	Other Crimes Against Persons	Total	Burglary/ B&E	Larceny	Other Crimes Against Property	Total	
Pendleton	Franklin SP	Adult Male	13	0	0	0	13	9	12	14	35	48
County		Juvenile Female	3	11	0	0	14	0	2	0	2	16
		Juvenile Male	0	0	0	0	0	0	3	0	3	3
		Total	38	11	0	1	50	11	27	22	60	110
	Total		38	11	0	1	50	11	27	22	60	110
Pleasants County	Pleasants Co SO	Adult Female	1	0	0	0	1	1	0	1	2	3
County	0030	Adult Male	1	0	0	0	1	0	0	0	0	1
		Juvenile Female	1	0	0	0	1	0	0	0	0	1
		Total	3	0	0	0	3	1	0	1	2	5
	St Marys SP	Adult Female	9	0	0	0	9	2	4	11	17	26
	Oi	Adult Male	13	1	0	0	14	2	5	11	18	32
		Juvenile Female	0	1	0	1	2	0	0	0	0	2
		Juvenile Male	2	1	0	0	3	0	0	0	0	3
		Total	24	3	0	1	28	4	9	22	35	63
	Total		27	3	0	1	31	5	9	23	37	68
Pocahontas County	Marlinton SP	Adult Female	35	1	0	0	36	9	7	19	35	71
304		Adult Male	22	0	0	1	23	6	19	17	42	65
		Juvenile Female	5	2	0	0	7	1	2	1	4	11
		Juvenile Male	3	0	0	0	3	0	0	1	1	4
		Total	65	3	0	1	69	16	28	38	82	151

			Crimes Ag	ainst Perso	ons			Crimes Ag	gainst Prope	erty		Total
			Assault Offenses	Forcible Sex Offenses	Murder	Other Crimes Against Persons	Total	Burglary/ B&E	Larceny	Other Crimes Against Property	Total	
<u>Pocahontas</u>	Total		65	3	0	1	69	16	28	38	82	151
Preston County	Kingwood PD	Adult Female	2	0	0	0	2	0	9	2	11	13
<u>oounty</u>		Adult Male	4	0	0	0	4	1	3	4	8	12
		Juvenile Female	1	1	0	0	2	0	1	0	1	3
		Total	7	1	0	0	8	1	13	6	20	28
	Kingwood SP	Adult Female	40	2	0	0	42	14	33	42	89	131
		Adult Male	22	0	0	0	22	22	34	41	97	119
		Juvenile Female	6	5	0	0	11	0	1	1	2	13
		Juvenile Male	5	1	0	0	6	0	5	1	6	12
		Total	73	8	0	0	81	36	73	85	194	275
	Preston Co SO		1	0	0	0	1	1	0	0	1	2
		Adult Female	79	5	0	0	84	22	41	25	88	172
		Adult Male	56	0	0	0	56	39	47	39	125	181
		Juvenile Female	13	3	0	0	16	1	3	0	4	20
		Juvenile Male	15	0	0	0	15	0	5	0	5	20
		Total	164	8	0	0	172	63	96	64	223	395
	Total		244	17	0	0	261	100	182	155	437	698
Putnam County	Hurricane PD	Adult Female	23	3	0	0	26	6	34	42	82	108
		Adult Male	16	1	0	0	17	5	41	53	99	116
		Juvenile Female	3	3	0	0	6	0	2	0	2	8

			Crimes Ag	ainst Perso	ins			Crimes Ag	gainst Prope	erty		Total
			Assault Offenses	Forcible Sex Offenses	Murder	Other Crimes Against Persons	Total	Burglary/ B&E	Larceny	Other Crimes Against Property	Total	
Putnam County	Hurricane PD	Juvenile Male	5	0	0	0	5	0	1	0	1	6
County		Total	47	7	0	0	54	11	78	95	184	238
	Putnam Co SO		24	2	0	0	26	0	3	4	7	33
		Adult Female	206	6	1	3	216	63	158	152	373	589
		Adult Male	99	0	1	0	100	98	218	163	479	579
		Juvenile Female	16	3	0	3	22	0	1	3	4	26
		Juvenile Male	12	1	0	0	13	0	2	2	4	17
		Total	357	12	2	6	377	161	382	324	867	1,244
	Winfield PD	Adult Female	3	0	0	0	3	0	1	3	4	7
		Adult Male	0	0	0	0	0	2	5	2	9	9
		Total	3	0	0	0	3	2	6	5	13	16
	Winfield SP	Adult Female	50	2	0	1	53	10	68	62	140	193
		Adult Male	41	0	0	0	41	29	88	80	197	238
		Juvenile Female	10	8	0	2	20	1	0	1	2	22
		Juvenile Male	6	2	0	0	8	1	0	2	3	11
		Total	107	12	0	3	122	41	156	145	342	464
	Total		514	31	2	9	556	215	622	569	1,406	1,962
Raleigh County	BCI - Beckley	Adult Female	1	0	0	0	1	0	0	0	0	1
		Juvenile Male	1	0	0	0	1	0	0	0	0	1
		Total	2	0	0	0	2	0	0	0	0	2

			Crimes Ag	gainst Perso	ons			Crimes Ag	gainst Prope	erty		Total
			Assault Offenses	Forcible Sex Offenses	Murder	Other Crimes Against Persons	Total	Burglary/ B&E	Larceny	Other Crimes Against Property	Total	
Raleigh County	Beckley PD		2	0	0	0	2	1	0	1	2	4
County		Adult Female	490	17	1	3	511	88	365	353	806	1,317
		Adult Male	460	0	1	2	463	109	342	305	756	1,219
		Juvenile Female	51	12	0	5	68	0	17	8	25	93
		Juvenile Male	68	4	0	0	72	0	18	9	27	99
		Total	1,071	33	2	10	1,116	198	742	676	1,616	2,732
	Beckley SP		0	0	0	0	0	0	2	0	2	2
		Adult Female	44	2	0	0	46	23	75	83	181	227
		Adult Male	33	0	0	0	33	40	138	83	261	294
		Juvenile Female	5	5	0	1	11	0	0	0	0	11
		Juvenile Male	7	1	0	0	8	0	0	1	1	9
		Total	89	8	0	1	98	63	215	167	445	543
	Raleigh Co SO		1	0	0	0	1	0	3	1	4	5
		Adult Female	321	9	1	0	331	124	198	232	554	885
		Adult Male	279	1	1	0	281	214	278	282	774	1,055
		Juvenile Female	35	10	0	6	51	0	1	3	4	55
		Juvenile Male	53	12	0	1	66	2	6	4	12	78
		Total	689	32	2	7	730	340	486	522	1,348	2,078
	Turnpike - Raleigh	Adult Female	4	0	0	0	4	0	0	0	0	4
	J. 1. 3	Adult Male	2	0	0	0	2	0	0	3	3	5

			Crimes Ag	ainst Perso	ons			Crimes Ag	gainst Prope	erty		Total
			Assault Offenses	Forcible Sex Offenses	Murder	Other Crimes Against Persons	Total	Burglary/ B&E	Larceny	Other Crimes Against Property	Total	
Raleigh County	Turnpike -	Total	6	0	0	0	6	0	0	3	3	9
<del>Sounty</del>	Total		1,857	73	4	18	1,952	601	1,443	1,368	3,412	5,364
Randolph County	Elkins PD	Adult Female	51	3	0	1	55	22	80	61	163	218
<u>oounty</u>		Adult Male	47	0	0	0	47	21	64	43	128	175
		Juvenile Female	3	0	0	0	3	0	0	1	1	4
		Juvenile Male	15	0	0	0	15	0	0	0	0	15
		Total	116	3	0	1	120	43	144	105	292	412
	Elkins SP	Adult Female	79	1	0	1	81	26	70	75	171	252
		Adult Male	58	2	0	1	61	37	76	92	205	266
		Juvenile Female	13	11	0	0	24	0	2	1	3	27
		Juvenile Male	12	2	0	0	14	0	0	2	2	16
		Total	162	16	0	2	180	63	148	170	381	561
	Randolph Co SO	Adult Female	30	0	0	0	30	2	9	17	28	58
		Adult Male	22	0	0	0	22	12	26	21	59	81
		Juvenile Female	8	1	0	0	9	1	0	3	4	13
		Juvenile Male	8	0	0	0	8	0	0	0	0	8
		Total	68	1	0	0	69	15	35	41	91	160
	Total		346	20	0	3	369	121	327	316	764	1,133
Ritchie County	Harrisville PD	Adult Female	1	0	0	0	1	0	3	1	4	5
		Adult Male	0	0	0	0	0	4	0	0	4	4

			Crimes Ag	gainst Perso	ons			Crimes Aç	gainst Prope	erty		Total
			Assault Offenses	Forcible Sex Offenses	Murder	Other Crimes Against Persons	Total	Burglary/ B&E	Larceny	Other Crimes Against Property	Total	
Ritchie	Harrisville	Juvenile Female	2	0	0	0	2	0	0	0	0	2
County	PD	Total	3	0	0	0	3	4	3	1	8	11
	Harrisville SP	Adult Female	28	0	0	0	28	3	11	6	20	48
	3F	Adult Male	18	0	0	0	18	20	21	23	64	82
		Juvenile Female	9	3	0	0	12	1	1	0	2	14
		Juvenile Male	6	2	0	0	8	1	1	0	2	10
		Total	61	5	0	0	66	25	34	29	88	154
	Ritchie Co SO	Adult Female	12	0	0	0	12	5	9	13	27	39
		Adult Male	19	0	0	0	19	23	9	24	56	75
		Juvenile Female	8	3	0	0	11	0	0	0	0	11
		Juvenile Male	8	0	0	0	8	0	0	1	1	9
		Total	47	3	0	0	50	28	18	38	84	134
	Total		111	8	0	0	119	57	55	68	180	299
Roane County	Roane Co SO	Adult Female	10	0	0	0	10	0	5	6	11	21
<u> </u>		Adult Male	8	0	0	0	8	1	7	10	18	26
		Juvenile Female	1	0	0	0	1	0	0	0	0	1
		Juvenile Male	4	0	0	0	4	0	0	0	0	4
		Total	23	0	0	0	23	1	12	16	29	52
	Spencer PD	Adult Female	25	0	0	0	25	4	9	14	27	52
		Adult Male	21	0	0	0	21	5	15	16	36	57

			Crimes Ag	ainst Perso	ons			Crimes Ag	gainst Prope	erty		Total
			Assault Offenses	Forcible Sex Offenses	Murder	Other Crimes Against Persons	Total	Burglary/ B&E	Larceny	Other Crimes Against Property	Total	
Roane	Spencer PD	Juvenile Female	1	0	0	0	1	0	0	0	0	1
County		Juvenile Male	0	2	0	0	2	0	1	0	1	3
		Total	47	2	0	0	49	9	25	30	64	113
	Spencer SP	Adult Female	22	1	0	1	24	3	11	13	27	51
		Adult Male	35	0	1	0	36	7	18	14	39	75
		Juvenile Female	4	2	0	0	6	0	0	0	0	6
		Juvenile Male	2	0	0	0	2	0	0	0	0	2
		Total	63	3	1	1	68	10	29	27	66	134
	Total		133	5	1	1	140	20	66	73	159	299
<u>Summers</u> County	Hinton PD	Adult Female	22	1	0	0	23	6	13	11	30	53
<u></u>		Adult Male	10	0	0	0	10	6	24	20	50	60
		Juvenile Female	3	0	0	0	3	0	0	0	0	3
		Juvenile Male	1	0	0	0	1	0	0	0	0	1
		Total	36	1	0	0	37	12	37	31	80	117
	Hinton SP	Adult Female	15	1	0	0	16	9	11	15	35	51
		Adult Male	7	0	0	0	7	35	29	19	83	90
		Juvenile Female	3	1	0	1	5	0	0	0	0	5
		Juvenile Male	2	1	0	0	3	0	0	0	0	3
		Total	27	3	0	1	31	44	40	34	118	149
	Summers	Adult Female	29	1	0	0	30	8	14	7	29	59

			Crimes Ag	ainst Perso	ons			Crimes Ag	gainst Prope	erty		Total
			Assault Offenses	Forcible Sex Offenses	Murder	Other Crimes Against Persons	Total	Burglary/ B&E	Larceny	Other Crimes Against Property	Total	
Summers County	Summers Co SO	Adult Male	19	0	0	0	19	11	16	9	36	55
County	0000	Juvenile Female	1	1	0	0	2	0	0	0	0	2
		Juvenile Male	2	0	0	0	2	0	0	0	0	2
		Total	51	2	0	0	53	19	30	16	65	118
	Total		114	6	0	1	121	75	107	81	263	384
Taylor County	Grafton PD	Adult Female	11	0	0	0	11	0	0	0	0	11
County		Adult Male	4	0	0	0	4	0	0	2	2	6
		Total	15	0	0	0	15	0	0	2	2	17
	Grafton SP	Adult Female	1	0	0	0	1	3	4	3	10	11
		Adult Male	2	0	0	0	2	8	7	3	18	20
		Juvenile Female	2	2	0	1	5	0	0	0	0	5
		Juvenile Male	3	0	0	0	3	0	0	0	0	3
		Total	8	2	0	1	11	11	11	6	28	39
	Taylor Co SO	Adult Female	1	0	0	0	1	0	0	0	0	1
		Total	1	0	0	0	1	0	0	0	0	1
	Total		24	2	0	1	27	11	11	8	30	57
<u>Tucker</u>	Parsons SP	Adult Female	21	0	0	0	21	1	8	9	18	39
<u>Journy</u>	<u>ounty</u>	Adult Male	14	0	0	0	14	3	12	9	24	38
		Juvenile Female	4	1	0	0	5	0	0	0	0	5
		Juvenile Male	2	0	0	0	2	0	1	0	1	3

			Crimes Ag	gainst Perso	ons			Crimes Aç	gainst Prope	erty		Total
			Assault Offenses	Forcible Sex Offenses	Murder	Other Crimes Against Persons	Total	Burglary/ B&E	Larceny	Other Crimes Against Property	Total	
<u>Tucker</u>	Parsons SP	Total	41	1	0	0	42	4	21	18	43	85
County	Tucker Co	Adult Female	1	0	0	0	1	0	1	3	4	5
	SO	Adult Male	0	0	0	0	0	0	4	4	8	8
		Total	1	0	0	0	1	0	5	7	12	13
	Total		42	1	0	0	43	4	26	25	55	98
<u>Tyler</u> <u>County</u>	Paden City PD	Adult Female	3	0	0	0	3	0	0	0	0	3
County	PD	Adult Male	2	0	0	0	2	0	1	0	1	3
		Total	5	0	0	0	5	0	1	0	1	6
	Tyler Co SO	Adult Female	0	0	0	0	0	4	0	0	4	4
		Adult Male	0	0	0	0	0	3	0	0	3	3
		Juvenile Female	0	0	0	0	0	0	1	0	1	1
		Total	0	0	0	0	0	7	1	0	8	8
	Total	I	5	0	0	0	5	7	2	0	9	14
<u>Upshur</u> <u>County</u>	Buckhanno n PD	Adult Female	29	2	1	0	32	3	11	14	28	60
County	IIPD	Adult Male	23	1	0	0	24	12	18	16	46	70
		Juvenile Female	1	1	0	0	2	0	1	0	1	3
		Juvenile Male	3	0	0	0	3	0	0	0	0	3
		Total	56	4	1	0	61	15	30	30	75	136
	Buckhanno	Adult Female	29	0	0	0	29	8	25	19	52	81
	n SP	Adult Male	12	0	0	0	12	6	42	39	87	99

			Crimes Ag	gainst Perso	ons			Crimes Ag	gainst Prope	erty		Total
			Assault Offenses	Forcible Sex Offenses	Murder	Other Crimes Against Persons	Total	Burglary/ B&E	Larceny	Other Crimes Against Property	Total	
<u>Upshur</u>	Buckhanno	Juvenile Female	6	3	0	0	9	1	1	2	4	13
County	n SP	Juvenile Male	2	2	0	0	4	0	3	2	5	9
		Total	49	5	0	0	54	15	71	62	148	202
	Upshur Co SO	Adult Female	18	0	0	0	18	1	9	10	20	38
	30	Adult Male	14	0	0	0	14	2	20	15	37	51
		Juvenile Female	4	1	0	0	5	0	0	0	0	5
		Juvenile Male	3	0	0	0	3	0	0	0	0	3
		Total	39	1	0	0	40	3	29	25	57	97
	Total		144	10	1	0	155	33	130	117	280	435
Wayne County	Ceredo PD	Adult Female	7	0	0	0	7	4	8	4	16	23
<u>county</u>		Adult Male	2	0	0	0	2	3	14	2	19	21
		Juvenile Male	0	0	0	0	0	0	1	0	1	1
		Total	9	0	0	0	9	7	23	6	36	45
	Fort Gay PD	Adult Female	6	1	0	0	7	1	3	0	4	11
		Adult Male	10	0	0	0	10	2	6	1	9	19
		Total	16	1	0	0	17	3	9	1	13	30
	Kenova PD	Adult Female	19	0	0	0	19	15	60	21	96	115
		Adult Male	17	0	0	0	17	24	54	18	96	113
		Juvenile Female	3	1	0	0	4	0	1	0	1	5
		Juvenile Male	3	0	0	0	3	0	1	0	1	4

			Crimes Ag	ainst Perso	ons			Crimes Ag	gainst Prope	erty		Total
			Assault Offenses	Forcible Sex Offenses	Murder	Other Crimes Against Persons	Total	Burglary/ B&E	Larceny	Other Crimes Against Property	Total	
Wayne County	Kenova PD	Total	42	1	0	0	43	39	116	39	194	237
<u>ooumy</u>	Wayne Co SO	Adult Female	40	0	0	0	40	22	14	0	36	76
		Adult Male	7	0	0	0	7	37	50	1	88	95
		Juvenile Female	0	0	0	0	0	0	1	0	1	1
		Total	47	0	0	0	47	59	65	1	125	172
	Wayne PD	Adult Female	1	0	0	0	1	0	4	0	4	5
		Adult Male	2	0	0	0	2	1	9	0	10	12
		Total	3	0	0	0	3	1	13	0	14	17
	Wayne SP	Adult Female	116	3	0	0	119	66	114	74	254	373
		Adult Male	55	1	1	0	57	85	151	72	308	365
		Juvenile Female	8	4	0	0	12	0	4	3	7	19
		Juvenile Male	13	0	0	0	13	0	2	0	2	15
		Total	192	8	1	0	201	151	271	149	571	772
	Total		309	10	1	0	320	260	497	196	953	1,273
Webster County	Upperglade SP	Adult Female	22	0	0	0	22	2	12	17	31	53
<u>oounty</u>		Adult Male	22	1	3	0	26	10	24	13	47	73
		Juvenile Female	0	2	0	1	3	0	0	0	0	3
		Juvenile Male	1	0	0	0	1	0	1	0	1	2
	Total			3	3	1	52	12	37	30	79	131
	Total		45	3	3	1	52	12	37	30	79	131

			Crimes Ag	gainst Perso	ons			Crimes Ag	gainst Prope	erty		Total
			Assault Offenses	Forcible Sex Offenses	Murder	Other Crimes Against Persons	Total	Burglary/ B&E	Larceny	Other Crimes Against Property	Total	
<u>Wetzel</u>	Hundred SP		2	0	0	0	2	0	0	0	0	2
County		Adult Female	18	1	0	0	19	2	10	10	22	41
		Adult Male	9	0	0	0	9	4	11	10	25	34
		Juvenile Female	2	1	0	0	3	0	0	0	0	3
		Juvenile Male	4	0	0	0	4	0	0	0	0	4
		Total	35	2	0	0	37	6	21	20	47	84
	Paden City SP	Adult Female	8	0	0	0	8	1	3	9	13	21
	Oi	Adult Male	12	0	0	0	12	7	5	7	19	31
		Juvenile Female	0	1	0	0	1	0	0	0	0	1
		Juvenile Male	1	0	0	0	1	0	0	0	0	1
		Total	21	1	0	0	22	8	8	16	32	54
	Total		56	3	0	0	59	14	29	36	79	138
Wirt County	Elizabeth SP	Adult Female	20	2	0	1	23	3	10	9	22	45
		Adult Male	19	0	0	0	19	10	21	19	50	69
		Juvenile Female	1	0	0	0	1	1	0	0	1	2
		Juvenile Male	1	2	0	0	3	0	0	0	0	3
		Total	41	4	0	1	46	14	31	28	73	119
	Wirt Co SO	Adult Female	9	0	0	0	9	3	5	8	16	25
		Adult Male	8	0	0	0	8	5	8	15	28	36
		Juvenile Male	0	0	0	0	0	0	1	0	1	1

			Crimes Ag	gainst Perso	ons			Crimes Ag	gainst Prope	erty		Total
			Assault Offenses	Forcible Sex Offenses	Murder	Other Crimes Against Persons	Total	Burglary/ B&E	Larceny	Other Crimes Against Property	Total	
Wirt County	Wirt Co SO	Total	17	0	0	0	17	8	14	23	45	62
	Total		58	4	0	1	63	22	45	51	118	181
Wood County	Parkersburg PD	Adult Female	321	20	0	3	344	102	296	236	634	978
County		Adult Male	169	0	3	0	172	120	290	230	640	812
		Juvenile Female	49	19	0	22	90	3	8	7	18	108
		Juvenile Male	44	5	0	3	52	1	6	2	9	61
		Total	583	44	3	28	658	226	600	475	1,301	1,959
	Parkersburg SP	Adult Female	21	1	0	0	22	6	21	16	43	65
		Adult Male	20	0	0	0	20	15	60	21	96	116
		Juvenile Female	1	2	0	0	3	0	1	0	1	4
		Juvenile Male	6	1	0	0	7	0	0	0	0	7
		Total	48	4	0	0	52	21	82	37	140	192
	tf Parkersburg	Adult Male	0	0	1	0	1	0	0	0	0	1
	Vio Crime	Total	0	0	1	0	1	0	0	0	0	1
	Vienna PD	Adult Female	42	3	0	0	45	11	31	26	68	113
		Adult Male	24	0	0	0	24	5	33	23	61	85
		Juvenile Female	9	3	0	0	12	0	0	0	0	12
		Juvenile Male	6	0	0	0	6	0	1	3	4	10
		Total	81	6	0	0	87	16	65	52	133	220
	Williamstow	Adult Female	4	0	0	0	4	0	14	7	21	25

			Crimes Ag	gainst Perso	ons			Crimes Aç	gainst Prope	erty		Total
			Assault Offenses	Forcible Sex Offenses	Murder	Other Crimes Against Persons	Total	Burglary/ B&E	Larceny	Other Crimes Against Property	Total	
Wood	Williamstow	Adult Male	11	0	0	0	11	4	10	10	24	35
<u>County</u>	n PD	Juvenile Female	2	0	0	0	2	0	1	0	1	3
		Juvenile Male	5	0	0	0	5	0	1	0	1	6
		Total	22	0	0	0	22	4	26	17	47	69
	Wood Co SO		0	0	0	0	0	0	0	1	1	1
	30	Adult Female	276	5	0	0	281	53	116	102	271	552
		Adult Male	166	0	0	0	166	91	146	127	364	530
		Juvenile Female	32	18	0	4	54	0	3	2	5	59
		Juvenile Male	23	3	0	1	27	2	5	2	9	36
		Total	497	26	0	5	528	146	270	234	650	1,178
	Total		1,231	80	4	33	1,348	413	1,043	815	2,271	3,619
Wyoming County	Jesse SP	Adult Female	10	3	0	0	13	3	9	9	21	34
County		Adult Male	6	0	0	0	6	7	14	5	26	32
		Juvenile Female	1	3	0	0	4	0	0	0	0	4
		Juvenile Male	1	1	0	0	2	0	0	0	0	2
		Total	18	7	0	0	25	10	23	14	47	72
	Mullens PD	Adult Female	19	0	0	0	19	8	8	11	27	46
		Adult Male	17	0	0	0	17	14	13	5	32	49
		Juvenile Female	1	0	0	0	1	0	0	0	0	1
		Total	37	0	0	0	37	22	21	16	59	96

			Crimes Ag	ainst Perso	ns			Crimes Ag	gainst Prope	erty		Total
			Assault Offenses	Forcible Sex Offenses	Murder	Other Crimes Against Persons	Total	Burglary/ B&E	Larceny	Other Crimes Against Property	Total	
Wyoming County	Oceana PD	Adult Female	8	2	0	0	10	2	7	16	25	35
County		Adult Male	5	0	0	0	5	0	8	15	23	28
		Juvenile Female	2	0	0	0	2	0	1	1	2	4
		Juvenile Male	1	0	0	0	1	0	0	1	1	2
		Total	16	2	0	0	18	2	16	33	51	69
	Wyoming Co SO	Adult Female	21	2	0	1	24	40	53	23	116	140
		Adult Male	34	0	1	0	35	64	99	38	201	236
		Juvenile Female	2	0	0	1	3	0	0	0	0	3
		Juvenile Male	4	0	0	0	4	0	0	0	0	4
		Total	61	2	1	2	66	104	152	61	317	383
	Total		132	11	1	2	146	138	212	124	474	620
Total			24,083	1,194	85	260	25,622	9,119	20,788	17,238	47,145	72,767

## Age and Sex Of Offenders Known to Law Enforcement, Crimes Against Persons and Crimes Against Property

2009

NOTE:

See Appendix for list and definitions of offenses. Larceny includes Motor Vehicle Theft

			Crimes Ag	gainst Perso	ons			Crimes Ag	jainst Prope	erty		Total
	C	OFFENDERS	Assault Offenses	Forcible Sex Offenses	Murder	Other Crimes Against Persons	Total	Burglary/ B&E	Larceny	Other Crimes Against Property	Total	
Barbour	Barbour Co SO	Adult Female	5	0	0	0	5	0	1	0	1	6
County	30	Adult Male	17	0	0	0	17	2	4	5	11	28
		Juvenile Male	1	0	0	0	1	0	0	1	1	2
		Total	23	0	0	0	23	2	5	6	13	36
	Belington PD	Adult Female	1	0	0	0	1	0	1	0	1	2
		Adult Male	6	0	0	0	6	2	3	4	9	15
		Juvenile Female	0	0	0	0	0	0	1	0	1	1
		Total	7	0	0	0	7	2	5	4	11	18
	Philippi PD	Adult Female	3	0	0	0	3	0	5	1	6	9
		Adult Male	19	1	0	1	21	1	7	4	12	33
		Juvenile Female	1	0	0	0	1	0	0	0	0	1
		Juvenile Male	2	0	0	0	2	0	0	1	1	3
		Total	25	1	0	1	27	1	12	6	19	46
	Philippi SP	Adult Female	15	1	0	2	18	4	5	4	13	31

			Crimes Ag	gainst Perso	ons			Crimes Ag	gainst Prope	erty		Total
			Assault Offenses	Forcible Sex Offenses	Murder	Other Crimes Against Persons	Total	Burglary/ B&E	Larceny	Other Crimes Against Property	Total	l
Barbour	Philippi SP	Adult Male	35	1	0	2	38	9	7	10	26	64
County		Juvenile Female	0	0	0	0	0	0	2	0	2	2
		Juvenile Male	1	0	0	1	2	0	3	0	3	5
		Total	51	2	0	5	58	13	17	14	44	102
	Total		106	3	0	6	115	18	39	30	87	202
Berkeley	Berkeley Co		0	0	0	0	0	0	1	0	1	1
County	SO	Adult Female	106	2	0	0	108	8	68	49	125	233
		Adult Male	331	17	0	3	351	35	110	120	265	616
		Juvenile Female	19	1	0	0	20	2	6	0	8	28
		Juvenile Male	44	6	0	0	50	7	17	10	34	84
		Total	500	26	0	3	529	52	202	179	433	962
	Martinsburg		1	0	0	0	1	0	0	0	0	1
	PD	Adult Female	62	1	0	0	63	5	256	71	332	395
		Adult Male	277	13	0	1	291	37	338	178	553	844
		Juvenile Female	26	0	0	0	26	0	82	1	83	109
		Juvenile Male	39	3	0	0	42	9	75	25	109	151
		Total	405	17	0	1	423	51	751	275	1,077	1,500
	Martinsburg SP	Adult Female	78	1	0	2	81	9	63	53	125	206
	35	Adult Male	246	14	1	4	265	62	110	168	340	605
		Juvenile Female	13	1	0	0	14	0	6	2	8	22

			Crimes Ag	jainst Perso	ns			Crimes Ag	jainst Prope	erty		Total
			Assault Offenses	Forcible Sex Offenses	Murder	Other Crimes Against Persons	Total	Burglary/ B&E	Larceny	Other Crimes Against Property	Total	
Berkeley	Martinsburg SP	Juvenile Male	18	5	0	0	23	3	9	9	21	44
County	5P	Total	355	21	1	6	383	74	188	232	494	877
	tf Eastern Panhandle	Adult Male	0	0	0	0	0	0	0	1	1	1
	Drug & Vio	Total	0	0	0	0	0	0	0	1	1	1
	Total		1,260	64	1	10	1,335	177	1,141	687	2,005	3,340
Boone County	Boone Co SO	Adult Female	7	0	0	0	7	2	4	1	7	14
County		Adult Male	23	1	0	0	24	8	4	1	13	37
		Juvenile Female	2	0	0	0	2	0	0	0	0	2
		Juvenile Male	3	0	0	0	3	1	1	2	4	7
		Total	35	1	0	0	36	11	9	4	24	60
	Madison SP		0	0	0	0	0	1	0	0	1	1
		Adult Female	35	0	0	0	35	8	26	23	57	92
		Adult Male	66	5	0	0	71	16	59	34	109	180
		Juvenile Female	3	1	0	0	4	0	0	1	1	5
		Juvenile Male	4	0	0	0	4	1	1	6	8	12
		Total	108	6	0	0	114	26	86	64	176	290
	Whitesville SP		0	0	0	0	0	6	11	2	19	19
		Adult Female	8	0	0	0	8	2	4	5	11	19
		Adult Male	23	0	0	0	23	13	18	20	51	74
		Juvenile Female	1	0	0	0	1	0	0	0	0	1

			Crimes Ag	gainst Perso	ons			Crimes Ag	jainst Prope	erty		Total
			Assault Offenses	Forcible Sex Offenses	Murder	Other Crimes Against Persons	Total	Burglary/ B&E	Larceny	Other Crimes Against Property	Total	
Boone	Whitesville	Juvenile Male	1	0	0	0	1	0	0	0	0	1
County	SP	Total	33	0	0	0	33	21	33	27	81	114
	Total		176	7	0	0	183	58	128	95	281	464
Braxton	Braxton Co	Adult Female	3	0	0	0	3	2	11	16	29	32
County	SO	Adult Male	15	1	0	0	16	4	8	16	28	44
		Juvenile Female	0	0	0	0	0	0	1	0	1	1
		Juvenile Male	0	0	0	0	0	0	1	0	1	1
		Total	18	1	0	0	19	6	21	32	59	78
	Sutton SP	Adult Female	8	0	0	0	8	5	22	17	44	52
		Adult Male	38	2	1	0	41	12	31	26	69	110
		Juvenile Female	1	0	0	0	1	0	2	0	2	3
		Juvenile Male	1	2	0	0	3	1	1	2	4	7
		Total	48	4	1	0	53	18	56	45	119	172
	Total		66	5	1	0	72	24	77	77	178	250
Brooke	Brooke Co SO		0	0	0	0	0	0	0	1	1	1
County	30	Adult Female	14	0	0	0	14	4	2	3	9	23
		Adult Male	37	2	0	1	40	14	18	16	48	88
		Juvenile Male	2	0	0	0	2	0	1	1	2	4
		Total	53	2	0	1	56	18	21	21	60	116

			Crimes Ag	ainst Perso	ns			Crimes Ag	ainst Prope	erty		Total
			Assault Offenses	Forcible Sex Offenses	Murder	Other Crimes Against Persons	Total	Burglary/ B&E	Larceny	Other Crimes Against Property	Total	
Brooke	Follansbee	Adult Female	3	0	0	0	3	1	3	2	6	9
County	PD	Adult Male	23	0	0	0	23	2	4	6	12	35
		Juvenile Male	1	0	0	0	1	0	1	0	1	2
		Total	27	0	0	0	27	3	8	8	19	46
	Wellsburg PD		0	0	0	0	0	0	0	1	1	1
		Adult Female	6	0	0	1	7	0	11	6	17	24
		Adult Male	27	1	0	0	28	3	12	7	22	50
		Juvenile Female	1	0	0	0	1	0	1	0	1	2
		Juvenile Male	3	0	0	0	3	1	0	0	1	4
		Total	37	1	0	1	39	4	24	14	42	81
	Wellsburg SP	Adult Female	2	0	0	1	3	0	1	2	3	6
		Adult Male	10	4	0	0	14	0	0	5	5	19
		Juvenile Female	1	0	0	0	1	0	0	0	0	1
		Juvenile Male	1	2	0	0	3	0	1	0	1	4
		Total	14	6	0	1	21	0	2	7	9	30
	Total		131	9	0	3	143	25	55	50	130	273
Cabell County	Barboursville PD	Adult Female	22	0	0	0	22	1	234	19	254	276
		Adult Male	41	0	0	0	41	3	149	34	186	227
		Juvenile Female	3	0	0	0	3	0	47	2	49	52
		Juvenile Male	7	1	0	0	8	1	21	1	23	31

			Crimes Ag	ainst Perso	ns			Crimes Ag	ainst Prope	erty		Total
			Assault Offenses	Forcible Sex Offenses	Murder	Other Crimes Against Persons	Total	Burglary/ B&E	Larceny	Other Crimes Against Property	Total	
Cabell	Barboursville	Total	73	1	0	0	74	5	451	56	512	586
County	Cabell CO SO	Adult Female	79	2	0	0	81	11	91	54	156	237
	30	Adult Male	234	17	0	4	255	56	132	140	328	583
		Juvenile Female	14	0	0	0	14	0	1	0	1	15
		Juvenile Male	18	2	0	1	21	5	16	10	31	52
		Total	345	21	0	5	371	72	240	204	516	887
	Huntington PD		3	0	0	0	3	0	1	1	2	5
		Adult Female	162	0	0	0	162	22	106	112	240	402
		Adult Male	588	45	4	4	641	131	244	195	570	1,211
		Juvenile Female	30	0	0	0	30	1	2	2	5	35
		Juvenile Male	46	3	0	0	49	10	11	36	57	106
		Total	829	48	4	4	885	164	364	346	874	1,759
	Huntington SP	Adult Female	41	1	0	0	42	4	144	42	190	232
		Adult Male	83	5	0	0	88	25	132	80	237	325
		Juvenile Female	4	0	0	0	4	1	10	1	12	16
		Juvenile Male	4	1	0	1	6	4	19	1	24	30
		Total	132	7	0	1	140	34	305	124	463	603
	Marshall Univ Police		0	0	0	0	0	0	0	3	3	3
	35	Adult Female	11	0	0	0	11	3	5	4	12	23
		Adult Male	42	0	0	1	43	8	44	33	85	128

			Crimes Ag	jainst Perso	ns			Crimes Ag	gainst Prope	erty		Total
			Assault Offenses	Forcible Sex Offenses	Murder	Other Crimes Against Persons	Total	Burglary/ B&E	Larceny	Other Crimes Against Property	Total	
Cabell	Marshall Univ	Juvenile Female	2	0	0	0	2	0	0	0	0	2
County	Police	Total	55	0	0	1	56	11	49	40	100	156
	Milton PD	Adult Female	2	0	0	0	2	0	2	0	2	4
		Adult Male	11	1	0	0	12	1	4	4	9	21
		Juvenile Male	1	0	0	0	1	0	0	1	1	2
		Total	14	1	0	0	15	1	6	5	12	27
	Total		1,448	78	4	11	1,541	287	1,415	775	2,477	4,018
Calhoun County	Grantsville SP	Adult Female	5	0	0	0	5	1	2	6	9	14
County	J.	Adult Male	27	2	1	0	30	10	11	18	39	69
		Juvenile Male	2	0	0	0	2	0	1	6	7	9
		Total	34	2	1	0	37	11	14	30	55	92
	Total		34	2	1	0	37	11	14	30	55	92
Clay County	Clay SP		0	0	0	0	0	0	0	1	1	1
County		Adult Female	11	0	0	0	11	2	4	6	12	23
		Adult Male	35	0	0	1	36	9	7	7	23	59
		Juvenile Female	1	0	0	0	1	0	0	1	1	2
		Juvenile Male	2	1	0	0	3	0	0	0	0	3
		Total	49	1	0	1	51	11	11	15	37	88
	Total		49	1	0	1	51	11	11	15	37	88

			Crimes Ag	ainst Perso	ns			Crimes Ag	jainst Prope	erty		Total
			Assault Offenses	Forcible Sex Offenses	Murder	Other Crimes Against Persons	Total	Burglary/ B&E	Larceny	Other Crimes Against Property	Total	
Doddridge	Doddridge Co	Adult Female	2	0	0	0	2	0	1	0	1	3
County	SO	Adult Male	9	1	0	0	10	0	0	1	1	11
		Juvenile Female	1	0	0	0	1	0	0	0	0	1
		Juvenile Male	0	0	0	0	0	0	1	0	1	1
		Total	12	1	0	0	13	0	2	1	3	16
	West Union PD	Adult Male	2	0	0	0	2	1	0	0	1	3
		Juvenile Female	1	0	0	0	1	0	0	1	1	2
		Juvenile Male	1	0	0	0	1	0	0	2	2	3
		Total	4	0	0	0	4	1	0	3	4	8
	West Union SP	Adult Female	7	1	0	0	8	0	3	0	3	11
	Or .	Adult Male	25	9	1	0	35	0	4	4	8	43
		Juvenile Male	2	0	0	0	2	1	1	0	2	4
		Total	34	10	1	0	45	1	8	4	13	58
	Total		50	11	1	0	62	2	10	8	20	82
Fayette County	Fayette Co SO	Adult Female	73	2	0	1	76	10	23	28	61	137
County	30	Adult Male	185	18	4	2	209	57	44	76	177	386
		Juvenile Female	1	0	0	0	1	0	0	2	2	3
		Juvenile Male	9	3	0	0	12	2	2	8	12	24
		Total	268	23	4	3	298	69	69	114	252	550
	Gauley	Adult Female	4	0	0	0	4	0	1	2	3	7

			Crimes Ag	ainst Perso	ns			Crimes Ag	ainst Prope	erty		Total
			Assault Offenses	Forcible Sex Offenses	Murder	Other Crimes Against Persons	Total	Burglary/ B&E	Larceny	Other Crimes Against Property	Total	
Fayette	Gauley	Adult Male	11	1	0	0	12	0	1	5	6	18
County	Bridge SP	Juvenile Male	0	0	0	0	0	0	0	1	1	1
		Total	15	1	0	0	16	0	2	8	10	26
	Montgomery PD	Adult Female	3	0	0	0	3	0	1	3	4	7
		Adult Male	4	0	0	0	4	1	4	7	12	16
		Total	7	0	0	0	7	1	5	10	16	23
	Oak Hill PD	Adult Female	28	0	1	0	29	2	23	12	37	66
		Adult Male	64	0	1	0	65	9	32	25	66	131
		Juvenile Female	2	0	0	0	2	0	3	2	5	7
		Juvenile Male	11	0	0	0	11	0	2	4	6	17
		Total	105	0	2	0	107	11	60	43	114	221
	Oak Hill SP	Adult Female	13	0	0	0	13	0	4	9	13	26
		Adult Male	31	4	0	0	35	5	19	25	49	84
		Juvenile Female	2	0	0	0	2	0	0	1	1	3
		Juvenile Male	3	0	0	0	3	0	2	6	8	11
		Total	49	4	0	0	53	5	25	41	71	124
		Adult Male	1	0	0	0	1	0	0	0	0	1
	2,5115	Total	1	0	0	0	1	0	0	0	0	1
	WVU Tech-Security		0	0	0	0	0	1	3	1	5	5
	. co.: county	Adult Female	2	0	0	0	2	0	2	0	2	4

			Crimes Ag	jainst Perso	ns			Crimes Aç	gainst Prope	erty		Total
			Assault Offenses	Forcible Sex Offenses	Murder	Other Crimes Against Persons	Total	Burglary/ B&E	Larceny	Other Crimes Against Property	Total	
Fayette	WVU Tack Consider	Adult Male	5	0	0	0	5	7	5	6	18	23
County	Tech-Security	Juvenile Female	0	0	0	0	0	0	2	0	2	2
		Total	7	0	0	0	7	8	12	7	27	34
	Total		452	28	6	3	489	94	173	223	490	979
Gilmer	Gilmer Co SO	Adult Female	1	0	0	0	1	2	2	0	4	5
County		Adult Male	7	0	0	0	7	0	5	3	8	15
		Juvenile Female	0	0	0	0	0	0	1	0	1	1
		Total	8	0	0	0	8	2	8	3	13	21
	Glenville PD	Adult Female	0	0	0	0	0	0	2	2	4	4
		Adult Male	3	0	0	0	3	0	2	3	5	8
		Juvenile Female	1	0	0	0	1	0	0	0	0	1
		Total	4	0	0	0	4	0	4	5	9	13
	Glenville SP	Adult Female	13	0	0	0	13	2	3	17	22	35
		Adult Male	56	1	0	0	57	6	20	15	41	98
		Juvenile Male	3	0	0	0	3	0	1	0	1	4
		Total	72	1	0	0	73	8	24	32	64	137
	Total		84	1	0	0	85	10	36	40	86	171
Grant	Grant Co SO	Adult Female	6	0	0	0	6	1	4	2	7	13
County		Adult Male	38	1	0	0	39	4	8	10	22	61

			Crimes Ag	jainst Perso	ns			Crimes Ag	jainst Prope	erty		Total
			Assault Offenses	Forcible Sex Offenses	Murder	Other Crimes Against Persons	Total	Burglary/ B&E	Larceny	Other Crimes Against Property	Total	
Grant	Grant Co SO	Juvenile Female	1	0	0	0	1	0	0	1	1	2
County		Juvenile Male	1	0	0	0	1	0	0	0	0	1
		Total	46	1	0	0	47	5	12	13	30	77
	Petersburg SP	Adult Female	14	0	0	0	14	2	6	8	16	30
	35	Adult Male	43	7	1	1	52	3	9	22	34	86
		Juvenile Female	1	0	0	0	1	0	1	1	2	3
		Juvenile Male	0	0	0	0	0	0	0	2	2	2
		Total	58	7	1	1	67	5	16	33	54	121
	Total		104	8	1	1	114	10	28	46	84	198
Greenbrier County	Greenbrier Co SO	Adult Female	20	0	0	0	20	1	12	3	16	36
County		Adult Male	65	2	0	0	67	6	7	8	21	88
		Juvenile Female	4	0	0	0	4	0	0	0	0	4
		Juvenile Male	4	1	0	0	5	0	0	0	0	5
		Total	93	3	0	0	96	7	19	11	37	133
	Lewisburg PD	Adult Female	4	0	0	0	4	0	36	6	42	46
		Adult Male	9	1	0	0	10	1	23	5	29	39
		Juvenile Female	1	0	0	0	1	0	4	0	4	5
		Juvenile Male	0	0	0	0	0	0	3	0	3	3
		Total	14	1	0	0	15	1	66	11	78	93
	Lewisburg SP	Adult Female	13	0	0	0	13	5	13	21	39	52

			Crimes Ag	jainst Perso	ns			Crimes Ag	jainst Prope	erty		Total
			Assault Offenses	Forcible Sex Offenses	Murder	Other Crimes Against Persons	Total	Burglary/ B&E	Larceny	Other Crimes Against Property	Total	
Greenbrier	Lewisburg SP	Adult Male	36	4	0	0	40	7	16	31	54	94
County		Juvenile Female	3	0	0	0	3	0	1	1	2	5
		Juvenile Male	1	2	0	1	4	1	3	3	7	11
		Total	53	6	0	1	60	13	33	56	102	162
	Rainelle SP		0	0	0	0	0	0	0	2	2	2
		Adult Female	1	0	0	0	1	1	7	7	15	16
		Adult Male	9	0	0	0	9	5	12	3	20	29
		Juvenile Male	1	0	0	0	1	0	0	0	0	1
		Total	11	0	0	0	11	6	19	12	37	48
	Ronceverte PD	Adult Female	2	0	0	0	2	1	2	2	5	7
		Adult Male	10	0	0	0	10	0	6	3	9	19
		Total	12	0	0	0	12	1	8	5	14	26
	White Sulphur	Adult Female	1	0	0	0	1	0	0	0	0	1
	Springs PD	Adult Male	8	0	0	0	8	0	0	1	1	9
		Total	9	0	0	0	9	0	0	1	1	10
	Total		192	10	0	1	203	28	145	96	269	472
Hampshire County	Hampshire Co SO	Adult Female	23	0	0	0	23	12	12	6	30	53
Journey		Adult Male	79	2	0	0	81	30	16	19	65	146
		Juvenile Female	5	0	0	0	5	0	0	0	0	5
		Juvenile Male	7	0	0	0	7	2	2	4	8	15

			Crimes Ag	jainst Perso	ns			Crimes Ag	jainst Prope	erty		Total
			Assault Offenses	Forcible Sex Offenses	Murder	Other Crimes Against Persons	Total	Burglary/ B&E	Larceny	Other Crimes Against Property	Total	
Hampshire	Hampshire	Total	114	2	0	0	116	44	30	29	103	219
County	Romney SP	Adult Female	34	0	0	1	35	5	14	19	38	73
		Adult Male	91	10	0	0	101	20	24	47	91	192
		Juvenile Female	3	0	0	0	3	0	1	3	4	7
		Juvenile Male	7	1	0	0	8	2	3	7	12	20
		Total	135	11	0	1	147	27	42	76	145	292
	Total		249	13	0	1	263	71	72	105	248	511
Hancock County	Hancock Co SO	Adult Female	10	0	0	0	10	1	2	1	4	14
County		Adult Male	28	0	0	0	28	2	3	7	12	40
		Juvenile Female	1	0	0	0	1	0	0	0	0	1
		Juvenile Male	2	0	0	0	2	0	0	0	0	2
		Total	41	0	0	0	41	3	5	8	16	57
	New Cumberland		0	0	0	0	0	2	10	5	17	17
	SP	Adult Female	1	0	0	0	1	0	1	4	5	6
		Adult Male	8	4	0	0	12	0	5	5	10	22
		Total	9	4	0	0	13	2	16	14	32	45
	Weirton PD		0	0	0	0	0	0	0	3	3	3
		Adult Female	43	0	0	0	43	1	71	44	116	159
		Adult Male	114	8	0	1	123	11	68	66	145	268
		Juvenile Female	9	0	0	0	9	0	13	1	14	23

			Crimes Ag	ainst Perso	ns			Crimes Ag	gainst Prope	erty		Total
			Assault Offenses	Forcible Sex Offenses	Murder	Other Crimes Against Persons	Total	Burglary/ B&E	Larceny	Other Crimes Against Property	Total	
Hancock	Weirton PD	Juvenile Male	17	0	0	0	17	1	8	4	13	30
County		Total	183	8	0	1	192	13	160	118	291	483
	Total		233	12	0	1	246	18	181	140	339	585
Hardy	Hardy Co SO	Adult Female	8	0	0	0	8	2	1	1	4	12
County		Adult Male	25	0	0	0	25	2	4	1	7	32
		Juvenile Male	1	0	0	0	1	0	0	0	0	1
		Total	34	0	0	0	34	4	5	2	11	45
	Moorefield PD	Adult Female	13	0	1	0	14	1	18	23	42	56
	PD	Adult Male	32	1	0	1	34	4	33	27	64	98
		Juvenile Female	1	0	0	0	1	0	3	1	4	5
		Juvenile Male	1	0	0	0	1	0	2	0	2	3
		Total	47	1	1	1	50	5	56	51	112	162
	Moorefield SP		0	1	0	0	1	0	0	0	0	1
	Sr .	Adult Female	23	0	0	0	23	0	5	7	12	35
		Adult Male	33	8	0	0	41	2	6	13	21	62
		Juvenile Female	2	0	0	0	2	0	2	1	3	5
		Juvenile Male	1	1	0	0	2	1	1	2	4	6
		Total	59	10	0	0	69	3	14	23	40	109
	Total		140	11	1	1	153	12	75	76	163	316

			Crimes Ag	ainst Perso	ns			Crimes Ag	ainst Prope	erty		Total
			Assault Offenses	Forcible Sex Offenses	Murder	Other Crimes Against Persons	Total	Burglary/ B&E	Larceny	Other Crimes Against Property	Total	
Harrison	Bridgeport	Adult Female	16	0	0	0	16	5	102	14	121	137
County	PD	Adult Male	37	5	0	0	42	8	63	44	115	157
		Juvenile Female	4	0	0	0	4	2	32	0	34	38
		Juvenile Male	8	0	0	0	8	7	16	7	30	38
		Total	65	5	0	0	70	22	213	65	300	370
	Bridgeport SP	Adult Female	30	0	0	0	30	2	14	14	30	60
		Adult Male	86	8	0	1	95	24	37	36	97	192
		Juvenile Female	4	0	0	0	4	0	0	0	0	4
		Juvenile Male	5	1	0	0	6	7	0	6	13	19
		Total	125	9	0	1	135	33	51	56	140	275
	Clarksburg PD	Adult Female	144	2	0	1	147	10	275	71	356	503
		Adult Male	358	21	0	2	381	35	312	149	496	877
		Juvenile Female	24	0	0	0	24	1	32	1	34	58
		Juvenile Male	40	3	0	0	43	11	27	17	55	98
		Total	566	26	0	3	595	57	646	238	941	1,536
	Harrison Co SO	Adult Female	47	1	1	0	49	13	54	45	112	161
		Adult Male	155	10	3	0	168	29	92	76	197	365
		Juvenile Female	8	0	0	0	8	0	0	3	3	11
		Juvenile Male	12	4	0	0	16	4	8	15	27	43
		Total	222	15	4	0	241	46	154	139	339	580

			Crimes Ag	ainst Perso	ns			Crimes Ag	ainst Prope	erty		Total
			Assault Offenses	Forcible Sex Offenses	Murder	Other Crimes Against Persons	Total	Burglary/ B&E	Larceny	Other Crimes Against Property	Total	
Harrison	Lumberport	Adult Female	0	0	0	0	0	0	1	0	1	1
County	PD	Adult Male	2	0	0	0	2	0	0	0	0	2
		Juvenile Male	1	0	0	0	1	0	0	1	1	2
		Total	3	0	0	0	3	0	1	1	2	5
	Nutter Fort PD	Adult Female	5	0	0	0	5	1	6	4	11	16
	FD	Adult Male	16	0	0	0	16	1	13	12	26	42
		Juvenile Female	1	0	0	0	1	0	0	3	3	4
		Juvenile Male	1	0	0	0	1	1	0	2	3	4
		Total	23	0	0	0	23	3	19	21	43	66
	Salem PD	Adult Female	4	1	0	0	5	0	2	0	2	7
		Adult Male	16	1	0	0	17	3	7	7	17	34
		Juvenile Female	2	0	0	0	2	0	0	0	0	2
		Juvenile Male	1	0	0	0	1	0	0	0	0	1
		Total	23	2	0	0	25	3	9	7	19	44
	Shinnston PD	Adult Female	11	0	0	0	11	0	3	2	5	16
		Adult Male	19	0	0	0	19	2	7	8	17	36
		Juvenile Female	2	0	0	0	2	0	0	0	0	2
		Juvenile Male	2	0	0	0	2	0	3	0	3	5
		Total	34	0	0	0	34	2	13	10	25	59
	Stonewood	Adult Female	3	0	0	0	3	0	0	0	0	3

			Crimes Ag	jainst Perso	ns			Crimes Ag	ainst Prope	erty		Total
			Assault Offenses	Forcible Sex Offenses	Murder	Other Crimes Against Persons	Total	Burglary/ B&E	Larceny	Other Crimes Against Property	Total	
Harrison	Stonewood	Adult Male	4	0	0	0	4	0	0	0	0	4
County	PD	Total	7	0	0	0	7	0	0	0	0	7
	tf Harrison Co Drug & Vio	Adult Female	0	0	0	0	0	0	0	2	2	2
	Crime	Adult Male	0	0	0	0	0	0	0	1	1	1
		Total	0	0	0	0	0	0	0	3	3	3
	Total		1,068	57	4	4	1,133	166	1,106	540	1,812	2,945
Jackson	Jackson Co SO	Adult Female	13	0	0	0	13	0	3	0	3	16
County		Adult Male	27	1	0	0	28	1	7	1	9	37
		Juvenile Male	1	0	0	0	1	0	2	0	2	3
		Total	41	1	0	0	42	1	12	1	14	56
	Ravenswood PD	Adult Female	4	0	0	0	4	0	5	3	8	12
		Adult Male	21	0	0	0	21	6	9	8	23	44
		Juvenile Female	1	0	0	0	1	0	2	0	2	3
		Juvenile Male	2	0	0	0	2	0	0	0	0	2
		Total	28	0	0	0	28	6	16	11	33	61
	Ripley PD	Adult Female	9	0	0	1	10	0	4	7	11	21
	Ad	Adult Male	17	0	0	0	17	3	7	8	18	35
		Juvenile Female	1	0	0	0	1	0	2	0	2	3
		Juvenile Male	2	0	0	0	2	5	0	5	10	12

			Crimes Ag	jainst Perso	ns			Crimes Ag	jainst Prope	erty		Total
			Assault Offenses	Forcible Sex Offenses	Murder	Other Crimes Against Persons	Total	Burglary/ B&E	Larceny	Other Crimes Against Property	Total	
Jackson	Ripley PD	Total	29	0	0	1	30	8	13	20	41	71
County	Ripley SP	Adult Female	7	0	0	1	8	2	4	6	12	20
		Adult Male	34	1	0	0	35	6	13	19	38	73
		Juvenile Female	0	0	0	0	0	1	0	0	1	1
		Juvenile Male	1	1	0	0	2	0	2	0	2	4
		Total	42	2	0	1	45	9	19	25	53	98
	Total		140	3	0	2	145	24	60	57	141	286
Jefferson County	Charles Town PD	Adult Female	9	0	0	0	9	2	8	6	16	25
County	FD	Adult Male	29	0	0	0	29	4	11	13	28	57
		Juvenile Female	7	0	0	0	7	0	0	0	0	7
		Juvenile Male	2	0	0	0	2	0	1	2	3	5
		Total	47	0	0	0	47	6	20	21	47	94
	DNR - 2 - Jefferson	Adult Male	0	0	0	0	0	1	0	0	1	1
	OCHCISON	Total	0	0	0	0	0	1	0	0	1	1
	Harpers Ferry PD	Adult Female	8	0	0	2	10	1	2	2	5	15
		Adult Male	4	0	0	2	6	0	2	3	5	11
	J	Juvenile Female	4	0	0	0	4	0	0	1	1	5
		Juvenile Male	2	0	0	0	2	0	2	1	3	5
		Total	18	0	0	4	22	1	6	7	14	36

			Crimes Ag	ainst Perso	ns			Crimes Ag	ainst Prope	erty		Total
			Assault Offenses	Forcible Sex Offenses	Murder	Other Crimes Against Persons	Total	Burglary/ B&E	Larceny	Other Crimes Against Property	Total	
Jefferson	Jefferson Co	Adult Female	34	0	0	0	34	4	32	21	57	91
County	SO	Adult Male	109	7	0	0	116	34	46	57	137	253
		Juvenile Female	8	0	0	0	8	0	0	0	0	8
		Juvenile Male	14	1	0	0	15	4	6	0	10	25
		Total	165	8	0	0	173	42	84	78	204	377
	Kearneysville SP	Adult Female	18	0	0	1	19	2	50	30	82	101
	35	Adult Male	78	6	0	0	84	15	49	48	112	196
		Juvenile Female	1	0	0	0	1	0	2	1	3	4
		Juvenile Male	3	1	0	0	4	2	3	2	7	11
		Total	100	7	0	1	108	19	104	81	204	312
	Ranson PD	Adult Female	15	0	0	0	15	0	21	20	41	56
		Adult Male	55	5	0	0	60	4	25	36	65	125
		Juvenile Female	3	0	0	0	3	1	0	2	3	6
		Juvenile Male	5	0	0	0	5	1	2	4	7	12
		Total	78	5	0	0	83	6	48	62	116	199
	Shepherd University	Adult Female	0	0	0	0	0	0	2	0	2	2
	Shepherdsto wn PD	Adult Male	6	1	0	0	7	0	9	6	15	22
		Total	6	1	0	0	7	0	11	6	17	24
		Adult Female	1	0	0	0	1	0	0	3	3	4
		Adult Male	3	0	0	0	3	0	0	1	1	4

			Crimes Ag	ainst Perso	ns			Crimes Ag	ainst Prope	erty		Total
			Assault Offenses	Forcible Sex Offenses	Murder	Other Crimes Against Persons	Total	Burglary/ B&E	Larceny	Other Crimes Against Property	Total	
Jefferson	Shepherdsto	Total	4	0	0	0	4	0	0	4	4	8
County	Total		418	21	0	5	444	75	273	259	607	1,051
Kanawha County	Charleston PD		0	0	0	0	0	0	1	1	2	2
County		Adult Female	497	1	1	4	503	51	513	275	839	1,342
		Adult Male	1,148	42	4	23	1,217	172	627	532	1,331	2,548
		Juvenile Female	60	0	0	0	60	4	35	13	52	112
		Juvenile Male	101	16	0	3	120	29	71	78	178	298
		Total	1,806	59	5	30	1,900	256	1,247	899	2,402	4,302
	DNR - 5 - Kanawha	Adult Male	0	0	0	0	0	0	0	2	2	2
	ranawia	Total	0	0	0	0	0	0	0	2	2	2
	Dunbar PD	Adult Female	42	0	0	1	43	4	28	27	59	102
		Adult Male	96	0	0	3	99	21	36	54	111	210
		Juvenile Female	4	0	0	0	4	0	0	4	4	8
		Juvenile Male	10	0	0	0	10	2	3	12	17	27
		Total	152	0	0	4	156	27	67	97	191	347
	Kanawha Co SO		1	1	0	0	2	0	1	1	2	4
		Adult Female	447	3	3	2	455	24	99	160	283	738
		Adult Male	1,350	37	5	9	1,401	146	262	410	818	2,219
		Juvenile Female	79	0	0	0	79	1	9	3	13	92
		Juvenile Male	104	19	0	1	124	13	44	52	109	233

			Crimes Ag	ainst Perso	ns			Crimes Ag	gainst Prope	erty		Total
			Assault Offenses	Forcible Sex Offenses	Murder	Other Crimes Against Persons	Total	Burglary/ B&E	Larceny	Other Crimes Against Property	Total	
Kanawha	Kanawha Co	Total	1,981	60	8	12	2,061	184	415	626	1,225	3,286
County	Marmet PD	Adult Male	0	0	0	0	0	0	1	0	1	1
		Total	0	0	0	0	0	0	1	0	1	1
	Nitro PD	Adult Female	34	0	0	0	34	3	53	20	76	110
		Adult Male	71	3	2	1	77	9	53	44	106	183
		Juvenile Female	2	0	0	0	2	0	1	1	2	4
		Juvenile Male	4	0	0	0	4	2	2	2	6	10
_		Total	111	3	2	1	117	14	109	67	190	307
	Quincy SP	Adult Female	21	1	1	0	23	3	23	29	55	78
		Adult Male	71	5	0	0	76	7	37	28	72	148
		Juvenile Female	0	1	0	0	1	1	3	2	6	7
		Juvenile Male	2	0	0	0	2	5	2	3	10	12
		Total	94	7	1	0	102	16	65	62	143	245
	So Charleston	Adult Female	55	2	0	0	57	3	37	69	109	166
	SP	Adult Male	192	10	0	2	204	30	60	114	204	408
		Juvenile Female	7	1	0	0	8	1	2	4	7	15
		Juvenile Male	20	5	0	0	25	4	5	8	17	42
		Total	274	18	0	2	294	38	104	195	337	631
	South Charleston		1	0	0	1	2	0	0	3	3	5
	PD	Adult Female	66	1	1	0	68	4	97	62	163	231

			Crimes Ag	jainst Perso	ns			Crimes Ag	jainst Prope	erty		Total
			Assault Offenses	Forcible Sex Offenses	Murder	Other Crimes Against Persons	Total	Burglary/ B&E	Larceny	Other Crimes Against Property	Total	
Kanawha	South	Adult Male	144	2	2	4	152	17	110	92	219	371
County	Charleston PD	Juvenile Female	7	0	0	0	7	1	3	6	10	17
		Juvenile Male	15	2	0	1	18	3	13	5	21	39
		Total	233	5	3	6	247	25	223	168	416	663
	St Albans PD		0	0	0	0	0	0	0	1	1	1
		Adult Female	31	0	0	0	31	1	68	14	83	114
	Adult Male Juvenile Fem	Adult Male	134	3	0	1	138	22	104	62	188	326
		Juvenile Female	2	0	0	0	2	0	12	3	15	17
		Juvenile Male	13	0	0	0	13	9	28	9	46	59
		Total	180	3	0	1	184	32	212	89	333	517
	tf Metro Drug Enforcement	Adult Female	0	0	0	0	0	0	0	1	1	1
	Linorcement	Adult Male	0	0	0	0	0	0	0	3	3	3
		Total	0	0	0	0	0	0	0	4	4	4
	Turnpike - Kanawha	Adult Male	0	0	0	0	0	0	1	1	2	2
	Ranawna	Total	0	0	0	0	0	0	1	1	2	2
	WV STATE UNIVERSITY Ad	Adult Female	9	0	0	0	9	1	1	3	5	14
		Adult Male	19	2	0	0	21	3	7	6	16	37
		Juvenile Male	0	0	0	0	0	0	1	2	3	3
		Total	28	2	0	0	30	4	9	11	24	54

			Crimes Ag	jainst Perso	ns			Crimes Ag	ainst Prope	erty		Total
			Assault Offenses	Forcible Sex Offenses	Murder	Other Crimes Against Persons	Total	Burglary/ B&E	Larceny	Other Crimes Against Property	Total	
Kanawha	Total		4,859	157	19	56	5,091	596	2,453	2,221	5,270	10,361
Lewis	Lewis Co SO	Adult Female	10	0	0	0	10	0	1	2	3	13
County		Adult Male	23	0	0	0	23	0	1	2	3	26
		Total	33	0	0	0	33	0	2	4	6	39
	Weston PD	Adult Female	5	0	0	0	5	0	7	0	7	12
		Adult Male	14	0	0	0	14	0	10	5	15	29
		Juvenile Female	0	0	0	0	0	0	3	0	3	3
		Juvenile Male	1	0	0	0	1	0	1	2	3	4
		Total	20	0	0	0	20	0	21	7	28	48
	Weston SP	Adult Female	6	0	0	0	6	1	17	17	35	41
		Adult Male	39	3	1	0	43	8	29	29	66	109
		Juvenile Female	1	0	0	0	1	0	1	1	2	3
		Juvenile Male	0	0	0	0	0	0	1	2	3	3
		Total	46	3	1	0	50	9	48	49	106	156
	Total		99	3	1	0	103	9	71	60	140	243
Lincoln County	Hamlin PD	Adult Male	3	0	0	0	3	0	0	0	0	3
County		Juvenile Female	0	0	0	0	0	0	0	1	1	1
		Juvenile Male	3	0	0	0	3	0	0	0	0	3
		Total	6	0	0	0	6	0	0	1	1	7

			Crimes Ag	jainst Perso	ns			Crimes Ag	jainst Prope	erty		Total
			Assault Offenses	Forcible Sex Offenses	Murder	Other Crimes Against Persons	Total	Burglary/ B&E	Larceny	Other Crimes Against Property	Total	
Lincoln	Hamlin SP	Adult Female	63	0	0	0	63	13	35	43	91	154
County		Adult Male	184	14	2	1	201	56	68	120	244	445
		Juvenile Female	3	0	0	0	3	0	1	0	1	4
		Juvenile Male	11	0	0	0	11	5	0	1	6	17
		Total	261	14	2	1	278	74	104	164	342	620
	Total		267	14	2	1	284	74	104	165	343	627
Logan	Chapmanville PD	Adult Female	4	0	0	0	4	1	7	0	8	12
		Adult Male	8	0	0	0	8	0	11	5	16	24
		Juvenile Female	2	0	0	0	2	0	0	0	0	2
		Total	14	0	0	0	14	1	18	5	24	38
	Logan Co SO	Adult Female	25	0	0	0	25	0	4	9	13	38
		Adult Male	65	0	0	0	65	4	12	27	43	108
		Juvenile Male	4	0	0	0	4	0	1	1	2	6
		Total	94	0	0	0	94	4	17	37	58	152
	Logan PD	Adult Female	32	0	0	0	32	2	108	17	127	159
		Adult Male	76	0	0	0	76	6	81	37	124	200
		Juvenile Female	2	0	0	0	2	0	2	1	3	5
		Juvenile Male	1	0	0	0	1	1	7	6	14	15
		Total	111	0	0	0	111	9	198	61	268	379
	Logan SP	Adult Female	76	0	0	1	77	8	55	45	108	185

			Crimes Ag	jainst Perso	ons			Crimes Ag	jainst Prope	erty		Total
			Assault Offenses	Forcible Sex Offenses	Murder	Other Crimes Against Persons	Total	Burglary/ B&E	Larceny	Other Crimes Against Property	Total	
Logan	Logan SP	Adult Male	253	12	1	2	268	69	99	127	295	563
County		Juvenile Female	5	0	0	0	5	1	0	1	2	7
		Juvenile Male	10	2	0	0	12	11	3	9	23	35
		Total	344	14	1	3	362	89	157	182	428	790
	tf US 119	Adult Female	0	0	1	0	1	0	0	1	1	2
	Task Force	Adult Male	0	0	1	0	1	0	0	2	2	3
		Total	0	0	2	0	2	0	0	3	3	5
	Total	1	563	14	3	3	583	103	390	288	781	1,364
Marion	Fairmont	Adult Male	2	0	0	0	2	0	2	2	4	6
County	Campus Police	Juvenile Male	0	0	0	0	0	0	1	0	1	1
		Total	2	0	0	0	2	0	3	2	5	7
	Fairmont PD		0	0	0	0	0	0	8	6	14	14
		Adult Female	65	0	0	0	65	6	49	37	92	157
		Adult Male	190	18	1	0	209	33	55	67	155	364
		Juvenile Female	10	0	0	0	10	4	5	3	12	22
		Juvenile Male	15	5	0	1	21	8	12	17	37	58
		Total	280	23	1	1	305	51	129	130	310	615
	Fairmont SP	Adult Female	18	1	0	0	19	8	15	16	39	58
		Adult Male	33	7	0	0	40	19	30	28	77	117
		Juvenile Female	0	0	0	0	0	2	2	3	7	7

			Crimes Ag	gainst Perso	ins			Crimes Ag	gainst Prope	erty		Total
			Assault Offenses	Forcible Sex Offenses	Murder	Other Crimes Against Persons	Total	Burglary/ B&E	Larceny	Other Crimes Against Property	Total	
Marion	Fairmont SP	Juvenile Male	10	0	0	0	10	0	2	4	6	16
County		Total	61	8	0	0	69	29	49	51	129	198
	Mannington PD	Adult Male	1	0	0	0	1	0	0	1	1	2
	PD	Total	1	0	0	0	1	0	0	1	1	2
	Marion Co SO	Adult Female	23	0	0	0	23	2	23	8	33	56
	30	Adult Male	57	1	0	0	58	12	37	28	77	135
		Juvenile Female	0	0	0	0	0	0	4	0	4	4
		Juvenile Male	7	0	0	1	8	2	2	3	7	15
		Total	87	1	0	1	89	16	66	39	121	210
	TF3 RIVERS	Adult Male	1	0	0	0	1	0	0	0	0	1
	KIVEKS	Total	1	0	0	0	1	0	0	0	0	1
	Total		432	32	1	2	467	96	247	223	566	1,033
Marshall	Benwood PD	Adult Female	1	0	0	0	1	0	6	0	6	7
County		Adult Male	11	1	0	0	12	0	4	8	12	24
		Juvenile Female	1	0	0	0	1	0	0	1	1	2
		Total	13	1	0	0	14	0	10	9	19	33
	Glen Dale PD	Adult Female	4	0	0	0	4	1	1	4	6	10
		Adult Male	5	0	0	0	5	1	6	3	10	15
		Juvenile Female	2	1	0	0	3	0	0	2	2	5

			Crimes Ag	jainst Perso	ns			Crimes Ag	gainst Prope	erty		Total
			Assault Offenses	Forcible Sex Offenses	Murder	Other Crimes Against Persons	Total	Burglary/ B&E	Larceny	Other Crimes Against Property	Total	
Marshall	Glen Dale PD	Juvenile Male	2	0	0	0	2	1	1	1	3	5
County		Total	13	1	0	0	14	3	8	10	21	35
	Marshall Co SO	Adult Female	41	0	0	0	41	7	17	18	42	83
	30	Adult Male	152	4	0	3	159	18	33	38	89	248
		Juvenile Female	9	0	0	0	9	0	4	3	7	16
		Juvenile Male	26	0	0	0	26	7	10	15	32	58
		Total	228	4	0	3	235	32	64	74	170	405
	Moundsville PD		0	0	0	0	0	1	0	0	1	1
		Adult Female	45	0	0	0	45	3	36	18	57	102
		Adult Male	85	0	0	0	85	16	53	44	113	198
		Juvenile Female	7	0	0	0	7	2	3	2	7	14
		Juvenile Male	14	0	0	0	14	3	6	7	16	30
		Total	151	0	0	0	151	25	98	71	194	345
	Moundsville SP		0	0	0	0	0	0	2	0	2	2
	OI	Adult Female	6	4	0	7	17	0	7	2	9	26
		Adult Male	27	7	0	0	34	2	12	15	29	63
		Juvenile Male	3	0	0	0	3	0	0	0	0	3
		Total	36	11	0	7	54	2	21	17	40	94
	Total		441	17	0	10	468	62	201	181	444	912
Mason	Mason Co	Adult Female	7	1	0	0	8	0	15	5	20	28

			Crimes Ag	gainst Perso	ns			Crimes Ag	gainst Prope	erty		Total
			Assault Offenses	Forcible Sex Offenses	Murder	Other Crimes Against Persons	Total	Burglary/ B&E	Larceny	Other Crimes Against Property	Total	
Mason	Mason Co	Adult Male	32	4	0	1	37	0	30	17	47	84
County	SO	Juvenile Female	1	0	0	0	1	0	2	2	4	5
		Juvenile Male	2	0	0	0	2	0	2	0	2	4
		Total	42	5	0	1	48	0	49	24	73	121
	New Haven	Adult Female	3	0	0	0	3	5	3	0	8	11
	PD	Adult Male	4	0	0	0	4	2	3	3	8	12
		Juvenile Male	0	0	0	1	1	0	0	0	0	1
		Total	7	0	0	1	8	7	6	3	16	24
	Point	Adult Female	13	0	0	0	13	4	12	14	30	43
	Pleasant PD	Adult Male	38	4	0	2	44	9	32	42	83	127
		Juvenile Female	3	0	0	0	3	0	2	0	2	5
		Juvenile Male	0	0	0	0	0	0	2	13	15	15
		Total	54	4	0	2	60	13	48	69	130	190
	Point Pleasant SP	Adult Female	6	0	0	0	6	2	5	10	17	23
	Fleasaill SF	Adult Male	10	7	1	1	19	11	13	17	41	60
		Juvenile Female	0	0	0	0	0	0	0	1	1	1
		Juvenile Male	4	0	0	0	4	0	0	1	1	5
		Total	20	7	1	1	29	13	18	29	60	89
	Total		123	16	1	5	145	33	121	125	279	424
McDowell	Mc Dowell Co	Adult Female	21	0	0	0	21	2	2	4	8	29

			Crimes Ag	jainst Perso	ns			Crimes Ag	gainst Prope	erty		Total
			Assault Offenses	Forcible Sex Offenses	Murder	Other Crimes Against Persons	Total	Burglary/ B&E	Larceny	Other Crimes Against Property	Total	
McDowell	Mc Dowell Co	Adult Male	51	0	2	1	54	2	13	14	29	83
County	SO	Total	72	0	2	1	75	4	15	18	37	112
	Welch PD	Adult Female	0	0	0	0	0	0	3	1	4	4
		Adult Male	1	0	0	0	1	0	0	0	0	1
		Total	1	0	0	0	1	0	3	1	4	5
	Welch SP	Adult Female	38	0	0	0	38	1	11	3	15	53
		Adult Male	102	3	0	0	105	1	12	9	22	127
		Juvenile Female	2	0	0	0	2	0	0	0	0	2
		Juvenile Male	3	0	0	0	3	2	0	1	3	6
		Total	145	3	0	0	148	4	23	13	40	188
	Total		218	3	2	1	224	8	41	32	81	305
Mercer County	BCI - Bluefield	Adult Female	0	0	0	0	0	0	1	2	3	3
County	Bidonoid	Adult Male	1	0	0	0	1	0	0	1	1	2
		Total	1	0	0	0	1	0	1	3	4	5
	Bluefield PD		0	0	0	0	0	1	0	1	2	2
		Adult Female	45	0	0	0	45	8	29	31	68	113
		Adult Male	141	4	1	0	146	26	46	57	129	275
		Juvenile Female	2	1	0	0	3	0	2	0	2	5
		Juvenile Male	13	1	0	0	14	3	2	13	18	32

			Crimes Ag	ainst Perso	ns			Crimes Ag	gainst Prope	erty		Total
			Assault Offenses	Forcible Sex Offenses	Murder	Other Crimes Against Persons	Total	Burglary/ B&E	Larceny	Other Crimes Against Property	Total	
Mercer	Bluefield PD	Total	201	6	1	0	208	38	79	102	219	427
County	Concord College	Adult Female	0	0	0	0	0	0	0	2	2	2
	Security	Adult Male	6	0	0	0	6	2	5	3	10	16
		Total	6	0	0	0	6	2	5	5	12	18
	Mercer Co SO		0	0	0	0	0	0	1	0	1	1
		Adult Female	67	0	0	0	67	15	57	67	139	206
		Adult Male	258	5	1	3	267	58	70	123	251	518
		Juvenile Female	8	1	0	0	9	1	5	3	9	18
		Juvenile Male	20	7	1	0	28	3	8	10	21	49
		Total	353	13	2	3	371	77	141	203	421	792
	Princeton PD		1	0	0	0	1	0	0	1	1	2
		Adult Female	60	0	1	0	61	8	70	38	116	177
		Adult Male	127	5	0	1	133	29	113	104	246	379
		Juvenile Female	10	0	0	0	10	0	0	1	1	11
		Juvenile Male	15	0	0	0	15	2	5	6	13	28
		Total	213	5	1	1	220	39	188	150	377	597
	Princeton SP		0	0	0	0	0	0	0	1	1	1
		Adult Female	60	0	1	0	61	5	39	59	103	164
		Adult Male	178	9	1	2	190	24	74	85	183	373
		Juvenile Female	6	0	0	0	6	0	2	1	3	9

			Crimes Ag	jainst Perso	ns			Crimes Ag	gainst Prope	erty		Total
			Assault Offenses	Forcible Sex Offenses	Murder	Other Crimes Against Persons	Total	Burglary/ B&E	Larceny	Other Crimes Against Property	Total	
Mercer	Princeton SP	Juvenile Male	10	0	0	0	10	3	4	7	14	24
County		Total	254	9	2	2	267	32	119	153	304	571
	Turnpike -	Adult Female	1	0	0	0	1	0	0	1	1	2
	Mercer	Adult Male	1	1	0	0	2	0	0	1	1	3
		Total	2	1	0	0	3	0	0	2	2	5
	Total		1,030	34	6	6	1,076	188	533	618	1,339	2,415
Mineral County	Keyser PD	Adult Female	9	0	0	0	9	5	17	7	29	38
		Adult Male	37	4	0	1	42	10	34	21	65	107
		Juvenile Female	1	0	0	0	1	0	0	0	0	1
		Juvenile Male	2	1	0	0	3	0	8	1	9	12
		Total	49	5	0	1	55	15	59	29	103	158
	Keyser SP	Adult Female	27	1	0	0	28	8	18	24	50	78
		Adult Male	109	4	0	4	117	19	29	64	112	229
		Juvenile Female	12	0	0	0	12	1	2	4	7	19
		Juvenile Male	8	2	0	0	10	2	3	26	31	41
		Total	156	7	0	4	167	30	52	118	200	367
	Mineral Co SO	Adult Female	20	0	0	0	20	3	15	5	23	43
		Adult Male	61	2	1	1	65	5	12	14	31	96
		Juvenile Female	1	0	0	0	1	0	0	0	0	1
		Juvenile Male	4	2	0	0	6	1	1	3	5	11

			Crimes Ag	jainst Perso	ons			Crimes Ag	gainst Prope	erty		Total
			Assault Offenses	Forcible Sex Offenses	Murder	Other Crimes Against Persons	Total	Burglary/ B&E	Larceny	Other Crimes Against Property	Total	
Mineral	Mineral Co	Total	86	4	1	1	92	9	28	22	59	151
County	Potomac		1	0	0	0	1	0	0	0	0	1
	State College Police	Adult Female	1	0	0	0	1	0	0	0	0	1
		Adult Male	0	2	0	0	2	0	6	4	10	12
		Total	2	2	0	0	4	0	6	4	10	14
	Total		293	18	1	6	318	54	145	173	372	690
Mingo County	Gilbert SP	Adult Female	11	1	0	0	12	1	5	7	13	25
County		Adult Male	54	2	0	5	61	16	34	28	78	139
		Juvenile Male	1	0	0	0	1	1	2	0	3	4
		Total	66	3	0	5	74	18	41	35	94	168
	Mingo Co SO	Adult Female	9	0	0	0	9	1	0	1	2	11
		Adult Male	64	1	1	0	66	1	3	5	9	75
		Total	73	1	1	0	75	2	3	6	11	86
	Williamson	Adult Female	17	0	0	0	17	1	3	6	10	27
	PD	Adult Male	28	1	0	2	31	7	7	12	26	57
		Juvenile Male	0	0	0	0	0	0	1	0	1	1
		Total	45	1	0	2	48	8	11	18	37	85
	Williamson SP	Adult Female	32	0	0	1	33	5	8	13	26	59
	J.	Adult Male	82	4	0	1	87	14	38	39	91	178

			Crimes Ag	gainst Perso	ns			Crimes Ag	gainst Prope	erty		Total
			Assault Offenses	Forcible Sex Offenses	Murder	Other Crimes Against Persons	Total	Burglary/ B&E	Larceny	Other Crimes Against Property	Total	
Mingo	Williamson	Juvenile Female	2	0	0	0	2	0	1	0	1	3
County	SP	Juvenile Male	4	0	0	0	4	0	1	2	3	7
		Total	120	4	0	2	126	19	48	54	121	247
	Total	1	304	9	1	9	323	47	103	113	263	586
	Granville PD		0	1	0	0	1	0	2	0	2	3
MONONGA LIA County		Adult Female	3	0	0	0	3	1	18	10	29	32
		Adult Male	15	1	0	0	16	3	45	13	61	77
		Juvenile Female	0	0	0	0	0	0	5	0	5	5
		Juvenile Male	0	0	0	0	0	0	1	0	1	1
		Total	18	2	0	0	20	4	71	23	98	118
	Monongalia Co SO		2	0	0	0	2	4	14	10	28	30
	00 30	Adult Female	29	0	0	0	29	3	52	22	77	106
		Adult Male	100	2	0	1	103	26	77	60	163	266
		Juvenile Female	4	0	0	0	4	0	7	2	9	13
		Juvenile Male	11	0	0	0	11	1	9	9	19	30
		Total	146	2	0	1	149	34	159	103	296	445
	Morgantown PD		4	2	0	0	6	51	77	46	174	180
		Adult Female	53	1	0	1	55	9	47	33	89	144
		Adult Male	183	15	1	0	199	41	118	125	284	483
		Juvenile Female	2	0	0	0	2	0	7	3	10	12

			Crimes Ag	ainst Perso	ns			Crimes Ag	ainst Prope	rty		Total
			Assault Offenses	Forcible Sex Offenses	Murder	Other Crimes Against Persons	Total	Burglary/ B&E	Larceny	Other Crimes Against Property	Total	
MONONO 4	Morgantown PD	Juvenile Male	7	0	0	0	7	0	14	6	20	27
MONONGA LIA County	PD	Total	249	18	1	1	269	101	263	213	577	846
	Morgantown SP		2	0	0	0	2	0	0	0	0	2
	OI .	Adult Female	28	0	0	1	29	2	48	42	92	121
		Adult Male	92	6	0	1	99	25	74	93	192	291
		Juvenile Female	5	1	0	0	6	2	17	3	22	28
		Juvenile Male	6	3	0	0	9	3	7	7	17	26
		Total	133	10	0	2	145	32	146	145	323	468
	Westover PD	Adult Female	4	0	0	0	4	4	0	2	6	10
		Adult Male	8	0	0	0	8	5	0	1	6	14
		Juvenile Female	0	0	0	0	0	4	0	0	4	4
		Total	12	0	0	0	12	13	0	3	16	28
	WV UNIVERSITY		1	0	0	0	1	0	2	4	6	7
	- POLICE	Adult Female	15	0	0	0	15	0	9	7	16	31
		Adult Male	83	3	0	0	86	0	40	37	77	163
		Juvenile Male	3	0	0	0	3	0	0	0	0	3
		Total	102	3	0	0	105	0	51	48	99	204
	Total		660	35	1	4	700	184	690	535	1,409	2,109
Monroe County	Monroe Co SO	Adult Female	13	0	0	0	13	1	0	2	3	16
Journey		Adult Male	31	0	0	0	31	9	4	11	24	55

			Crimes Ag	gainst Perso	ns			Crimes Ag	gainst Prope	erty		Total
			Assault Offenses	Forcible Sex Offenses	Murder	Other Crimes Against Persons	Total	Burglary/ B&E	Larceny	Other Crimes Against Property	Total	
Monroe	Monroe Co	Juvenile Male	0	0	0	0	0	1	1	1	3	3
County	SO	Total	44	0	0	0	44	11	5	14	30	74
	Union SP	Adult Female	4	0	0	0	4	1	6	13	20	24
		Adult Male	46	2	0	2	50	15	15	29	59	109
		Juvenile Female	1	0	0	0	1	0	0	0	0	1
		Juvenile Male	3	0	0	0	3	1	1	4	6	9
		Total	54	2	0	2	58	17	22	46	85	143
	Total		98	2	0	2	102	28	27	60	115	217
Morgan	Berkeley Springs SP	Adult Female	16	0	0	0	16	2	9	8	19	35
County	Opinigs Si	Adult Male	47	2	0	0	49	8	10	24	42	91
		Juvenile Female	3	0	0	0	3	0	0	0	0	3
		Juvenile Male	1	0	0	0	1	0	0	1	1	2
		Total	67	2	0	0	69	10	19	33	62	131
	Morgan Co SO	Adult Female	9	0	0	0	9	2	7	4	13	22
	30	Adult Male	35	2	0	1	38	5	9	11	25	63
		Juvenile Female	2	0	0	0	2	0	1	0	1	3
		Juvenile Male	9	1	0	0	10	0	2	3	5	15
		Total	55	3	0	1	59	7	19	18	44	103
	Total		122	5	0	1	128	17	38	51	106	234

			Crimes Ag	jainst Perso	ns			Crimes Ag	ainst Prope	erty		Total
			Assault Offenses	Forcible Sex Offenses	Murder	Other Crimes Against Persons	Total	Burglary/ B&E	Larceny	Other Crimes Against Property	Total	
Nicholas	Nicholas Co	Adult Female	97	1	0	8	106	4	38	28	70	176
County	SO	Adult Male	280	3	1	3	287	27	104	90	221	508
		Juvenile Female	10	0	0	0	10	6	6	3	15	25
		Juvenile Male	19	1	0	0	20	2	2	6	10	30
		Total	406	5	1	11	423	39	150	127	316	739
	Richwood SP	Adult Female	8	0	0	0	8	0	8	12	20	28
		Adult Male	20	1	2	0	23	2	9	14	25	48
		Juvenile Female	1	0	0	0	1	0	0	1	1	2
		Juvenile Male	0	0	0	0	0	1	1	1	3	3
		Total	29	1	2	0	32	3	18	28	49	81
	Summersville PD	Adult Female	17	0	0	0	17	3	95	12	110	127
		Adult Male	45	0	0	0	45	2	72	18	92	137
		Juvenile Female	0	0	0	0	0	0	7	0	7	7
		Juvenile Male	0	0	0	0	0	0	2	0	2	2
		Total	62	0	0	0	62	5	176	30	211	273
	Summersville SP	Adult Female	8	0	0	1	9	4	7	17	28	37
		Adult Male	18	3	1	0	22	2	20	18	40	62
		Juvenile Female	0	0	0	0	0	1	0	0	1	1
		Juvenile Male	4	0	0	0	4	2	0	15	17	21
		Total	30	3	1	1	35	9	27	50	86	121

			Crimes Ag	jainst Perso	ns			Crimes Ag	ainst Prope	erty		Total
			Assault Offenses	Forcible Sex Offenses	Murder	Other Crimes Against Persons	Total	Burglary/ B&E	Larceny	Other Crimes Against Property	Total	
Nicholas	Total		527	9	4	12	552	56	371	235	662	1,214
Ohio County	Bethlehem PD	Adult Female	0	0	0	0	0	0	1	1	2	2
County		Total	0	0	0	0	0	0	1	1	2	2
	Ohio Co SO		0	0	0	0	0	1	2	2	5	5
		Adult Female	15	0	0	0	15	7	16	8	31	46
		Adult Male	59	5	0	1	65	10	38	17	65	130
		Juvenile Female	3	0	0	0	3	2	6	0	8	11
		Juvenile Male	10	2	0	0	12	2	9	1	12	24
		Total	87	7	0	1	95	22	71	28	121	216
	Wheeling PD		2	0	0	0	2	1	5	3	9	11
		Adult Female	191	1	0	0	192	21	126	95	242	434
		Adult Male	500	29	1	2	532	65	222	192	479	1,011
		Juvenile Female	24	0	0	0	24	7	5	6	18	42
		Juvenile Male	31	1	0	0	32	8	14	34	56	88
		Total	748	31	1	2	782	102	372	330	804	1,586
	Wheeling SP		0	0	0	0	0	0	1	0	1	1
		Adult Female	3	0	0	0	3	0	12	6	18	21
		Adult Male	13	3	0	0	16	3	13	12	28	44
		Juvenile Female	1	0	0	0	1	0	4	0	4	5
		Juvenile Male	1	0	0	0	1	0	2	0	2	3

			Crimes Ag	ainst Perso	ns			Crimes Ag	gainst Prope	erty		Total
			Assault Offenses	Forcible Sex Offenses	Murder	Other Crimes Against Persons	Total	Burglary/ B&E	Larceny	Other Crimes Against Property	Total	
Ohio	Wheeling SP	Total	18	3	0	0	21	3	32	18	53	74
County	Total		853	41	1	3	898	127	476	377	980	1,878
Pendleton	Franklin SP	Adult Female	7	0	0	1	8	1	5	4	10	18
County		Adult Male	27	7	0	1	35	3	9	13	25	60
		Juvenile Female	1	0	0	0	1	0	2	0	2	3
		Juvenile Male	0	0	0	0	0	3	1	2	6	6
		Total	35	7	0	2	44	7	17	19	43	87
	Total		35	7	0	2	44	7	17	19	43	87
Pleasants County	Pleasants Co SO	Adult Male	3	0	0	0	3	0	0	0	0	3
County	30	Total	3	0	0	0	3	0	0	0	0	3
	St Marys SP	Adult Female	7	0	0	0	7	0	1	4	5	12
		Adult Male	14	2	0	2	18	0	1	9	10	28
		Juvenile Male	1	1	0	0	2	0	0	0	0	2
		Total	22	3	0	2	27	0	2	13	15	42
	Total		25	3	0	2	30	0	2	13	15	45
Pocahontas	Marlinton SP		0	0	0	0	0	1	0	1	2	2
Pocahontas County		Adult Female	11	0	0	0	11	2	13	3	18	29
		Adult Male	45	2	0	1	48	3	13	12	28	76
		Juvenile Female	2	0	0	0	2	0	0	0	0	2

			Crimes Ag	gainst Perso	ns			Crimes Ag	jainst Prope	erty		Total
			Assault Offenses	Forcible Sex Offenses	Murder	Other Crimes Against Persons	Total	Burglary/ B&E	Larceny	Other Crimes Against Property	Total	
	Marlinton SP	Juvenile Male	3	1	0	0	4	1	2	3	6	10
Pocahontas County		Total	61	3	0	1	65	7	28	19	54	119
	Total		61	3	0	1	65	7	28	19	54	119
Preston County	Kingwood PD		0	0	0	0	0	0	1	0	1	1
County		Adult Female	3	0	0	0	3	0	3	0	3	6
		Adult Male	2	1	0	0	3	0	1	0	1	4
		Juvenile Female	0	0	0	0	0	0	1	0	1	1
		Juvenile Male	1	0	0	0	1	0	0	0	0	1
		Total	6	1	0	0	7	0	6	0	6	13
	Kingwood SP	Adult Female	9	0	0	0	9	4	13	16	33	42
		Adult Male	50	4	0	0	54	8	15	26	49	103
		Juvenile Female	3	0	0	0	3	0	0	2	2	5
		Juvenile Male	9	3	0	0	12	1	4	4	9	21
		Total	71	7	0	0	78	13	32	48	93	171
	Preston Co SO		0	0	0	0	0	0	1	2	3	3
		Adult Female	17	0	0	0	17	0	11	8	19	36
		Adult Male	98	4	0	0	102	14	23	17	54	156
		Juvenile Female	6	0	0	0	6	0	1	0	1	7
		Juvenile Male	15	2	0	0	17	2	6	1	9	26
		Total	136	6	0	0	142	16	42	28	86	228

			Crimes Ag	jainst Perso	ns			Crimes Ag	jainst Prope	erty		Total
			Assault Offenses	Forcible Sex Offenses	Murder	Other Crimes Against Persons	Total	Burglary/ B&E	Larceny	Other Crimes Against Property	Total	
Preston	Total		213	14	0	0	227	29	80	76	185	412
Putnam	Hurricane PD	Adult Female	7	1	0	0	8	1	41	11	53	61
County		Adult Male	36	4	0	0	40	2	61	26	89	129
		Juvenile Female	1	0	0	0	1	0	2	0	2	3
		Juvenile Male	5	0	0	0	5	2	6	6	14	19
		Total	49	5	0	0	54	5	110	43	158	212
	Putnam Co SO		3	0	0	0	3	0	1	1	2	5
		Adult Female	77	1	0	0	78	8	48	51	107	185
		Adult Male	228	6	1	6	241	34	130	116	280	521
		Juvenile Female	2	0	0	0	2	2	4	2	8	10
		Juvenile Male	10	0	0	0	10	3	14	6	23	33
		Total	320	7	1	6	334	47	197	176	420	754
	Winfield PD	Adult Male	3	0	0	0	3	2	6	5	13	16
		Total	3	0	0	0	3	2	6	5	13	16
	Winfield SP		0	0	0	0	0	0	0	1	1	1
		Adult Female	18	0	0	0	18	2	23	33	58	76
		Adult Male	77	11	0	2	90	13	49	52	114	204
		Juvenile Female	3	0	0	0	3	0	0	2	2	5
		Juvenile Male	3	0	0	1	4	1	5	5	11	15
		Total	101	11	0	3	115	16	77	93	186	301

			Crimes Ag	jainst Perso	ns			Crimes Ag	ainst Prope	erty		Total
			Assault Offenses	Forcible Sex Offenses	Murder	Other Crimes Against Persons	Total	Burglary/ B&E	Larceny	Other Crimes Against Property	Total	
Putnam	Total		473	23	1	9	506	70	390	317	777	1,283
Raleigh	BCI - Beckley	Adult Female	1	0	0	0	1	0	0	0	0	1
County		Adult Male	2	0	0	0	2	0	0	2	2	4
		Total	3	0	0	0	3	0	0	2	2	5
	Beckley PD		4	0	0	0	4	0	7	2	9	13
		Adult Female	230	2	1	0	233	17	299	150	466	699
		Adult Male	598	19	1	7	625	89	329	297	715	1,340
		Juvenile Female	20	0	0	0	20	1	27	12	40	60
		Juvenile Male	66	5	0	2	73	20	59	73	152	225
		Total	918	26	2	9	955	127	721	534	1,382	2,337
	Beckley SP	Adult Female	17	0	0	0	17	8	29	62	99	116
		Adult Male	73	5	0	0	78	19	54	90	163	241
		Juvenile Female	0	0	0	0	0	0	0	1	1	1
		Juvenile Male	3	2	0	1	6	4	6	6	16	22
		Total	93	7	0	1	101	31	89	159	279	380
	Raleigh Co SO		1	0	0	0	1	0	1	0	1	2
		Adult Female	115	1	0	0	116	30	115	104	249	365
		Adult Male	429	15	2	4	450	105	221	243	569	1,019
		Juvenile Female	20	0	0	0	20	1	3	5	9	29
		Juvenile Male	33	10	0	2	45	10	11	22	43	88

			Crimes Ag	jainst Perso	ns			Crimes Ag	gainst Prope	erty		Total
			Assault Offenses	Forcible Sex Offenses	Murder	Other Crimes Against Persons	Total	Burglary/ B&E	Larceny	Other Crimes Against Property	Total	
Raleigh	Raleigh Co	Total	598	26	2	6	632	146	351	374	871	1,503
County	Turnpike -	Adult Female	0	0	0	0	0	0	1	0	1	1
	Raleigh	Adult Male	6	0	0	0	6	0	1	1	2	8
		Total	6	0	0	0	6	0	2	1	3	9
	Total		1,618	59	4	16	1,697	304	1,163	1,070	2,537	4,234
Randolph	Elkins PD	Adult Female	24	0	0	0	24	1	26	9	36	60
County		Adult Male	70	5	0	1	76	17	42	45	104	180
		Juvenile Female	2	0	0	0	2	0	4	0	4	6
		Juvenile Male	13	0	0	0	13	4	19	9	32	45
		Total	109	5	0	1	115	22	91	63	176	291
	Elkins SP	Adult Female	32	3	0	0	35	7	53	32	92	127
		Adult Male	105	11	0	1	117	16	78	76	170	287
		Juvenile Female	5	0	0	0	5	6	8	7	21	26
		Juvenile Male	8	2	0	0	10	4	9	8	21	31
		Total	150	16	0	1	167	33	148	123	304	471
	Randolph Co SO	Adult Female	13	0	0	0	13	0	9	6	15	28
		Adult Male	42	1	0	0	43	11	14	19	44	87
		Juvenile Female	5	0	0	0	5	0	0	3	3	8
		Juvenile Male	8	0	0	0	8	0	5	6	11	19

			Crimes Ag	jainst Perso	ns			Crimes Ag	gainst Prope	erty		Total
			Assault Offenses	Forcible Sex Offenses	Murder	Other Crimes Against Persons	Total	Burglary/ B&E	Larceny	Other Crimes Against Property	Total	
Randolph	Randolph Co	Total	68	1	0	0	69	11	28	34	73	142
County	Total		327	22	0	2	351	66	267	220	553	904
Ritchie	Harrisville PD	Adult Female	0	0	0	0	0	0	1	2	3	3
County		Adult Male	2	0	0	0	2	0	0	0	0	2
		Total	2	0	0	0	2	0	1	2	3	5
1	Harrisville SP		0	0	0	0	0	0	1	2	3	3
		Adult Female	14	0	0	0	14	0	3	4	7	21
		Adult Male	39	3	0	0	42	13	10	18	41	83
		Juvenile Female	2	0	0	0	2	0	2	0	2	4
		Juvenile Male	5	2	0	0	7	3	1	2	6	13
		Total	60	5	0	0	65	16	17	26	59	124
	Ritchie Co SO	Adult Female	9	0	0	0	9	0	3	8	11	20
		Adult Male	22	1	0	0	23	3	3	12	18	41
		Juvenile Male	1	1	0	0	2	0	0	1	1	3
		Total	32	2	0	0	34	3	6	21	30	64
	Total		94	7	0	0	101	19	24	49	92	193
Roane County	Roane Co SO	Adult Female	5	0	0	0	5	0	0	0	0	5
Journey		Adult Male	13	0	0	0	13	2	4	3	9	22
		Juvenile Female	1	0	0	0	1	0	0	0	0	1

			Crimes Ag	ainst Perso	ns			Crimes Ag	ainst Prope	erty		Total
			Assault Offenses	Forcible Sex Offenses	Murder	Other Crimes Against Persons	Total	Burglary/ B&E	Larceny	Other Crimes Against Property	Total	
Roane	Roane Co SO	Juvenile Male	3	0	0	0	3	1	1	0	2	5
County		Total	22	0	0	0	22	3	5	3	11	33
	Spencer PD	Adult Female	16	0	0	0	16	3	20	4	27	43
		Adult Male	34	1	0	0	35	4	15	21	40	75
		Juvenile Female	1	0	0	0	1	0	3	0	3	4
		Juvenile Male	2	0	0	0	2	0	2	1	3	5
		Total	53	1	0	0	54	7	40	26	73	127
	Spencer SP		0	0	0	0	0	0	1	0	1	1
		Adult Female	18	0	0	0	18	1	3	3	7	25
		Adult Male	36	3	1	1	41	4	3	9	16	57
		Juvenile Female	2	0	0	0	2	0	0	1	1	3
		Juvenile Male	3	0	0	0	3	0	1	2	3	6
		Total	59	3	1	1	64	5	8	15	28	92
	Total		134	4	1	1	140	15	53	44	112	252
Summers County	Hinton PD		1	0	0	0	1	0	0	0	0	1
County		Adult Female	3	0	0	0	3	1	11	6	18	21
		Adult Male	30	1	0	0	31	7	19	12	38	69
		Juvenile Female	0	0	0	0	0	0	1	0	1	1
		Juvenile Male	0	0	0	0	0	0	2	0	2	2
		Total	34	1	0	0	35	8	33	18	59	94

			Crimes Ag	jainst Perso	ns			Crimes Ag	gainst Prope	erty		Total
			Assault Offenses	Forcible Sex Offenses	Murder	Other Crimes Against Persons	Total	Burglary/ B&E	Larceny	Other Crimes Against Property	Total	
Summers	Hinton SP	Adult Female	3	0	0	0	3	3	3	10	16	19
County		Adult Male	16	3	0	1	20	20	8	16	44	64
		Juvenile Female	2	0	0	0	2	0	2	0	2	4
		Juvenile Male	2	0	0	0	2	0	0	0	0	2
		Total	23	3	0	1	27	23	13	26	62	89
	Summers Co SO	Adult Female	13	0	0	0	13	0	2	2	4	17
	50	Adult Male	31	2	0	0	33	4	7	4	15	48
		Juvenile Female	1	0	0	0	1	0	0	0	0	1
		Juvenile Male	1	0	0	0	1	0	0	0	0	1
		Total	46	2	0	0	48	4	9	6	19	67
	Total		103	6	0	1	110	35	55	50	140	250
Taylor	Grafton PD	Adult Female	1	0	0	0	1	0	0	0	0	1
County		Adult Male	14	0	0	0	14	0	0	2	2	16
		Total	15	0	0	0	15	0	0	2	2	17
	Grafton SP	Adult Female	2	1	0	0	3	1	0	3	4	7
		Adult Male	6	1	0	1	8	2	0	2	4	12
		Juvenile Male	0	0	0	0	0	1	0	0	1	1
		Total	8	2	0	1	11	4	0	5	9	20
	Taylor Co SO	Adult Male	2	0	0	0	2	0	0	0	0	2

			Crimes Ag	jainst Perso	ns			Crimes Ag	gainst Prope	erty		Total
			Assault Offenses	Forcible Sex Offenses	Murder	Other Crimes Against Persons	Total	Burglary/ B&E	Larceny	Other Crimes Against Property	Total	
Taylor	Taylor Co SO	Total	2	0	0	0	2	0	0	0	0	2
County	Total		25	2	0	1	28	4	0	7	11	39
Tucker	Parsons SP		1	0	0	0	1	0	0	0	0	1
County		Adult Female	6	0	0	0	6	0	1	2	3	9
		Adult Male	21	1	0	0	22	1	7	5	13	35
		Juvenile Female	0	0	0	0	0	0	1	0	1	1
		Juvenile Male	2	0	0	0	2	0	3	3	6	8
		Total	30	1	0	0	31	1	12	10	23	54
	Tucker Co SO	Adult Male	1	0	0	0	1	0	0	1	1	2
	30	Total	1	0	0	0	1	0	0	1	1	2
	Total		31	1	0	0	32	1	12	11	24	56
Tyler County	Paden City PD	Adult Female	3	0	0	0	3	0	1	0	1	4
County	FD	Adult Male	2	0	0	0	2	0	0	0	0	2
		Juvenile Female	0	0	0	0	0	0	1	0	1	1
		Total	5	0	0	0	5	0	2	0	2	7
	Tyler Co SO	Adult Female	0	0	0	0	0	3	3	0	6	6
		Adult Male	0	0	0	0	0	7	1	0	8	8
		Total	0	0	0	0	0	10	4	0	14	14
	Total			0	0	0	5	10	6	0	16	21

			Crimes Ag	ainst Perso	ns			Crimes Ag	ainst Prope	erty		Total
			Assault Offenses	Forcible Sex Offenses	Murder	Other Crimes Against Persons	Total	Burglary/ B&E	Larceny	Other Crimes Against Property	Total	
Upshur	Buckhannon		0	0	0	0	0	0	1	0	1	1
County	PD	Adult Female	12	1	0	0	13	1	11	6	18	31
		Adult Male	43	3	1	0	47	13	17	18	48	95
		Juvenile Female	1	0	0	0	1	0	6	1	7	8
		Juvenile Male	2	0	0	0	2	0	7	6	13	15
		Total	58	4	1	0	63	14	42	31	87	150
	Buckhannon SP	Adult Female	14	0	0	0	14	0	11	8	19	33
	OI .	Adult Male	39	4	0	0	43	5	31	28	64	107
		Juvenile Female	0	0	0	0	0	0	1	1	2	2
		Juvenile Male	3	2	0	0	5	2	4	2	8	13
		Total	56	6	0	0	62	7	47	39	93	155
	Upshur Co SO		0	0	0	0	0	1	0	1	2	2
		Adult Female	9	0	0	0	9	0	0	4	4	13
		Adult Male	24	1	0	0	25	2	5	5	12	37
		Juvenile Female	3	0	0	0	3	0	0	0	0	3
		Juvenile Male	4	0	0	0	4	0	1	2	3	7
		Total	40	1	0	0	41	3	6	12	21	62
	Total		154	11	1	0	166	24	95	82	201	367
Wayne County	Ceredo PD	Adult Female	2	0	0	0	2	2	2	2	6	8
		Adult Male	8	0	0	0	8	4	4	6	14	22

			Crimes Ag	ainst Perso	ns			Crimes Ag	ainst Prope	erty		Total
			Assault Offenses	Forcible Sex Offenses	Murder	Other Crimes Against Persons	Total	Burglary/ B&E	Larceny	Other Crimes Against Property	Total	
Wayne	Ceredo PD	Juvenile Male	0	0	0	0	0	0	1	0	1	1
County		Total	10	0	0	0	10	6	7	8	21	31
	Fort Gay PD	Adult Female	2	0	0	0	2	0	3	0	3	5
		Adult Male	9	1	0	0	10	0	3	0	3	13
		Juvenile Female	0	0	0	0	0	0	1	0	1	1
		Juvenile Male	0	0	0	0	0	0	0	2	2	2
		Total	11	1	0	0	12	0	7	2	9	21
	Kenova PD	Adult Female	7	0	0	0	7	3	19	1	23	30
		Adult Male	28	0	0	0	28	7	28	16	51	79
		Juvenile Female	1	0	0	0	1	0	1	2	3	4
		Juvenile Male	3	1	0	0	4	4	0	1	5	9
		Total	39	1	0	0	40	14	48	20	82	122
	Wayne Co SO	Adult Female	10	0	0	0	10	4	1	0	5	15
		Adult Male	40	0	0	0	40	13	2	0	15	55
		Juvenile Male	0	0	0	0	0	0	3	0	3	3
		Total	50	0	0	0	50	17	6	0	23	73
	Wayne PD	Adult Female	2	0	0	0	2	0	1	0	1	3
		Adult Male	2	0	0	0	2	0	1	0	1	3
		Total	4	0	0	0	4	0	2	0	2	6
	Wayne SP	Adult Female	42	0	0	0	42	4	26	23	53	95

			Crimes Ag	jainst Perso	ns			Crimes Ag	gainst Prope	erty		Total
			Assault Offenses	Forcible Sex Offenses	Murder	Other Crimes Against Persons	Total	Burglary/ B&E	Larceny	Other Crimes Against Property	Total	
Wayne	Wayne SP	Adult Male	119	6	1	0	126	28	56	50	134	260
County		Juvenile Female	4	0	0	0	4	0	0	1	1	5
		Juvenile Male	16	2	0	0	18	1	4	2	7	25
		Total	181	8	1	0	190	33	86	76	195	385
	Total		295	10	1	0	306	70	156	106	332	638
Webster	Upperglade SP	Adult Female	8	0	1	0	9	0	6	11	17	26
County	35	Adult Male	32	2	3	1	38	3	9	22	34	72
		Juvenile Female	2	0	0	0	2	0	0	0	0	2
		Juvenile Male	3	1	0	0	4	0	0	2	2	6
		Total	45	3	4	1	53	3	15	35	53	106
	Total		45	3	4	1	53	3	15	35	53	106
Wetzel	Hundred SP		1	0	0	0	1	0	1	1	2	3
County		Adult Female	9	0	0	0	9	0	1	4	5	14
		Adult Male	24	2	0	0	26	2	5	12	19	45
		Total	34	2	0	0	36	2	7	17	26	62
	Paden City SP	Adult Female	4	0	0	0	4	0	0	4	4	8
	JF	Adult Male	16	1	0	0	17	4	3	12	19	36
		Total	20	1	0	0	21	4	3	16	23	44
	Total		54	3	0	0	57	6	10	33	49	106

			Crimes Ag	jainst Perso	ns			Crimes Ag	jainst Prope	erty		Total
			Assault Offenses	Forcible Sex Offenses	Murder	Other Crimes Against Persons	Total	Burglary/ B&E	Larceny	Other Crimes Against Property	Total	
Wirt	Elizabeth SP	Adult Female	14	0	0	0	14	2	3	2	7	21
County		Adult Male	25	3	0	1	29	7	4	7	18	47
		Juvenile Male	1	1	0	0	2	1	0	0	1	3
		Total	40	4	0	1	45	10	7	9	26	71
	Wirt Co SO	Adult Female	2	0	0	0	2	0	1	6	7	9
		Adult Male	14	0	0	0	14	0	7	13	20	34
		Juvenile Male	1	0	0	0	1	0	1	0	1	2
		Total	17	0	0	0	17	0	9	19	28	45
	Total		57	4	0	1	62	10	16	28	54	116
Wood County	Parkersburg PD	Adult Female	124	0	0	0	124	15	172	67	254	378
County	FD	Adult Male	381	25	2	17	425	81	176	140	397	822
		Juvenile Female	21	0	0	1	22	1	34	9	44	66
		Juvenile Male	43	5	0	3	51	11	30	11	52	103
		Total	569	30	2	21	622	108	412	227	747	1,369
	Parkersburg SP	Adult Female	6	0	0	0	6	2	9	10	21	27
	OI .	Adult Male	34	4	0	0	38	2	15	20	37	75
		Juvenile Female	2	0	0	0	2	0	0	0	0	2
		Juvenile Male	1	0	0	0	1	0	1	2	3	4
		Total	43	4	0	0	47	4	25	32	61	108
	tf	Adult Male	0	0	1	0	1	0	0	0	0	1

			Crimes Ag	gainst Perso	ns			Crimes Ag	ainst Prope	erty		Total
			Assault Offenses	Forcible Sex Offenses	Murder	Other Crimes Against Persons	Total	Burglary/ B&E	Larceny	Other Crimes Against Property	Total	
Wood	tf	Total	0	0	1	0	1	0	0	0	0	1
County	Vienna PD		2	0	0	0	2	0	0	0	0	2
		Adult Female	22	0	0	0	22	0	53	12	65	87
		Adult Male	40	3	0	0	43	6	62	30	98	141
		Juvenile Female	4	0	0	0	4	0	16	1	17	21
		Juvenile Male	12	1	0	0	13	0	21	7	28	41
		Total	80	4	0	0	84	6	152	50	208	292
	Williamstown PD	Adult Female	4	0	0	0	4	0	1	0	1	5
		Adult Male	13	0	0	0	13	1	3	8	12	25
		Juvenile Female	1	0	0	0	1	0	0	0	0	1
		Juvenile Male	4	0	0	0	4	0	1	0	1	5
		Total	22	0	0	0	22	1	5	8	14	36
	Wood Co SO	Adult Female	90	2	0	0	92	8	45	31	84	176
		Adult Male	346	18	0	4	368	40	98	101	239	607
		Juvenile Female	22	0	0	0	22	0	9	7	16	38
		Juvenile Male	24	1	0	0	25	2	12	16	30	55
		Total	482	21	0	4	507	50	164	155	369	876
	Total		1,196	59	3	25	1,283	169	758	472	1,399	2,682
Wyoming County	Jesse SP	Adult Female	5	1	0	0	6	0	6	1	7	13
Journey		Adult Male	13	7	0	0	20	5	7	8	20	40

			Crimes Ag	gainst Perso	ns			Crimes Ag	jainst Prope	erty		Total
			Assault Offenses	Forcible Sex Offenses	Murder	Other Crimes Against Persons	Total	Burglary/ B&E	Larceny	Other Crimes Against Property	Total	
Wyoming	Jesse SP	Juvenile Male	0	0	0	0	0	0	1	0	1	1
County		Total	18	8	0	0	26	5	14	9	28	54
	Mullens PD	Adult Female	11	0	0	0	11	4	6	1	11	22
		Adult Male	26	0	0	0	26	3	11	3	17	43
		Total	37	0	0	0	37	7	17	4	28	65
	Oceana PD	Adult Female	6	0	0	0	6	1	22	9	32	38
		Adult Male	10	2	0	0	12	1	20	14	35	47
		Juvenile Female	0	0	0	0	0	0	1	0	1	1
		Juvenile Male	1	0	0	0	1	0	0	4	4	5
		Total	17	2	0	0	19	2	43	27	72	91
	Wyoming Co SO	Adult Female	17	0	0	0	17	8	20	8	36	53
		Adult Male	44	2	1	2	49	29	49	16	94	143
		Juvenile Female	0	0	0	0	0	0	0	1	1	1
		Juvenile Male	2	0	0	0	2	0	0	0	0	2
		Total	63	2	1	2	68	37	69	25	131	199
	Total		135	12	1	2	150	51	143	65	259	409
Total			22,369	1,006	79	235	23,689	3,703	14,340	11,522	29,565	53,254

## 2009

AGENCY

### OFFENSE CATEGORY

OFFENSE

				# OF OFFEI	NSES	
Barbour	County	TOTAL			333	
Ва	rbour Co S	0	TOTAL	57		
	ASSA	ULT OFFENSES	3		20	
		Aggravated Assa	nult		1	
		Intimidation			1	
		Simple Assault			18	
	BURG	SLARY/BREAKI	NG & ENTERING		4	
		Burglary/Breakin	g & Entering		4	
	LARC	ENY/THEFT OF	FENSES		6	
		All Other Larceny	у		4	
		Shoplifting			2	
	DEST	RUCTION/DAM/	AGE/VANDALISM OF PROPE	ERTY	7	
		Destruction/Dam	age/Vandalism of Property		7	
	FRAU	ID OFFENSES			1	
		0.00.0000000000000000000000000000000000	matic Teller Fraud		1	
	STOL	EN PROPERTY	OFFENSES		2	
		Stolen Property (			2	
	DRUG	S/NARCOTIC OF			17	
		Drug/Narcotic Vi	olations		17	
Ве	lington PD		TOTAL	35		
	ASSA	ULT OFFENSES			9	
		Aggravated Assa	nult		8	
		Intimidation			1	
	BURG		NG & ENTERING		3	
		Burglary/Breakin	g & Entering		3	
	LARC	ENY/THEFT OF	FENSES		10	
		All Other Larceny	у		1	
		Shoplifting			3	
		Theft From Build	ling		2	
		Theft From Moto	r Vehicle		3	
		Theft of Motor Ve	ehicle Parts/Accessories		1	
	DEST	RUCTION/DAM	AGE/VANDALISM OF PROPE	ERTY	10	
		Destruction/Dam	age/Vandalism of Property		10	
	DRUG	S/NARCOTIC OF	FENSES		3	
		Drug Equipment	Violations		1	
		Drug/Narcotic Vi	olations		2	

## 2009

$\sim$	HIN	ITV
UU	יוטי	1 I I

### AGENCY

### OFFENSE CATEGORY

OFFENSE

### # OF OFFENSES

Philippi PD	TOTAL	78
SEX OFFEN	SES, FORCIBLE	1
Sexual	Assault With An Object	1
SEX OFFEN	SES, NONFORCIBLE	1
Statuto	ory Rape	1
ASSAULT O	FFENSES	23
Intimid	lation	3
Simple	Assault	20
BURGLARY	BREAKING & ENTERING	4
Burgla	ry/Breaking & Entering	4
LARCENY/T	HEFT OFFENSES	27
All Oth	er Larceny	1
Shoplin	fting	8
Theft F	rom Building	13
Theft F	rom Motor Vehicle	4
Theft o	of Motor Vehicle Parts/Accessories	1
MOTOR VEH	IICLE THEFT	1
Motor '	Vehicle Theft	1
COUNTERF	EITING/FORGERY	2
Counte	erfeiting/Forgery	2
DESTRUCTI	ON/DAMAGE/VANDALISM OF PROPERTY	11
Destru	ction/Damage/Vandalism of Property	11
FRAUD OFF	ENSES	2
False F	Pretenses/Swindle/Confidence Game	2
DRUG/NARO	COTIC OFFENSES	6
Drug/N	larcotic Violations	6

#### 2009

	<b>-</b> V
COUNT	l T

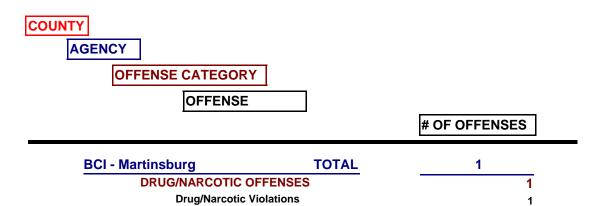
#### **AGENCY**

#### OFFENSE CATEGORY

**OFFENSE** 

#### # OF OFFENSES Philippi SP **TOTAL** 163 **SEX OFFENSES, FORCIBLE** 2 Forcible Rape 1 Sexual Assault With An Object 1 **ASSAULT OFFENSES** 44 **Aggravated Assault** 13 Intimidation 8 Simple Assault 23 KIDNAPING/ABDUCTION Kidnaping/Abduction 1 **BURGLARY/BREAKING & ENTERING** 28 **Burglary/Breaking & Entering** 28 LARCENY/THEFT OFFENSES 38 **All Other Larceny** 19 Pocket-picking **Purse-snatching Theft From Building Theft From Motor Vehicle** Theft of Motor Vehicle Parts/Accessories **MOTOR VEHICLE THEFT Motor Vehicle Theft DESTRUCTION/DAMAGE/VANDALISM OF PROPERTY** 33 **Destruction/Damage/Vandalism of Property** 33 **FRAUD OFFENSES** 7 False Pretenses/Swindle/Confidence Game Impersonation **DRUG/NARCOTIC OFFENSES Drug Equipment Violations Drug/Narcotic Violations** PORNOGRAPHY/OBSCENE MATERIAL Pornography/Obscene Material **WEAPON LAW VIOLATIONS Weapon Law Violations** BERKELEY **County TOTAL** 6350

### 



## 2009

	<b>-</b> V
COUNT	l T

### AGENCY

### OFFENSE CATEGORY

OFFENSE

#### # OF OFFENSES

Berkeley Co SO	TOTAL	2,014
SEX OFFENSES, FORCIBLE		33
Forcible Fondling		17
Forcible Rape		13
Forcible Sodomy		1
Sexual Assault With An Object		2
SEX OFFENSES, NONFORCIBLE		2
Statutory Rape		2
ASSAULT OFFENSES		471
Aggravated Assaul	t	30
Intimidation		44
Simple Assault		400
KIDNAPING/ABDUCTION		3
Kidnaping/Abduction		3
ROBBERY		15
Robbery		15
<b>BURGLARY/BREAKING &amp; ENTERING</b>		327
Burglary/Breaking	& Entering	327
LARCENY/THEFT OFFENSES		708
All Other Larceny		299
Shoplifting		84
Theft From Buildin	g	21
Theft From Coin O	perated Machine or Device	9
Theft From Motor \	/ehicle	262
Theft of Motor Veh	icle Parts/Accessories	33
MOTOR VEHICLE THEFT		85
Motor Vehicle Thef	t	85
ARSON		15
Arson		15
COUNTERFEITING/FORGERY		43
Counterfeiting/For	gery	43
DESTRUCTION/DAMAGE/VANDALISM OF PROPERTY		126
Destruction/Damag	e/Vandalism of Property	126
EMBEZZLEMENT		6
Embezzlement		6
FRAUD OFFENSES		60
Credit Card/Autom	atic Teller Fraud	28

## 2009

$\sim$	
COUNT	

AGENCY

### OFFENSE CATEGORY

OFFENSE

	# OF OFFENSES
False Pretenses/Swindle/Confidence Game	30
Impersonation	2
STOLEN PROPERTY OFFENSES	18
Stolen Property Offenses	18
DRUG/NARCOTIC OFFENSES	81
Drug/Narcotic Violations	81
PROSTITUTION OFFENSES	2
Prostitution	2
WEAPON LAW VIOLATIONS	16
Weapon Law Violations	16
DNR - 2 - Berkeley TOTAL	3
DRUG/NARCOTIC OFFENSES	1
Drug/Narcotic Violations	1
WEAPON LAW VIOLATIONS	2
Weapon Law Violations	2

## 2009

~	$\overline{}$	П	N	T	V
U	v	u	IN		I

### AGENCY

#### OFFENSE CATEGORY

OFFENSE

artinsburg PD	TOTAL	2,239
SEX OFFENSES, FO	ORCIBLE	17
Forcible Fondl	ing	3
Forcible Rape		5
Forcible Sodor	my	2
Sexual Assault	: With An Object	7
<b>ASSAULT OFFENS</b>	ES	340
Aggravated As	sault	48
Intimidation		25
Simple Assault	t	279
KIDNAPING/ABDU	CTION	1
Kidnaping/Abd	luction	1
ROBBERY		24
Robbery		24
BURGLARY/BREAK	(ING & ENTERING	126
Burglary/Break	king & Entering	126
LARCENY/THEFT C	OFFENSES	1,021
All Other Larce	eny	303
Purse-snatchir	ng	2
Shoplifting		509
Theft From Mo	tor Vehicle	198
Theft of Motor	Vehicle Parts/Accessories	16
MOTOR VEHICLE T	HEFT	40
Motor Vehicle	Theft	40
ARSON		6
Arson		e
COUNTERFEITING	FORGERY	41
Counterfeiting	/Forgery	41
DESTRUCTION/DAI	MAGE/VANDALISM OF PROPERTY	111
Destruction/Da	mage/Vandalism of Property	111
<b>EMBEZZLEMENT</b>		13
Embezzlement		13
FRAUD OFFENSES		58
Credit Card/Au	tomatic Teller Fraud	21
False Pretense	s/Swindle/Confidence Game	36
Impersonation		4

## 2009

COUNTY	
AGENO	Y
	OFFENSE CATEGORY
	OFFENSE

# OF OFFENSES **STOLEN PROPERTY OFFENSES** 39 **Stolen Property Offenses** 39 **DRUG/NARCOTIC OFFENSES** 347 **Drug/Narcotic Violations** 347 **PROSTITUTION OFFENSES** 1 Prostitution 1 **WEAPON LAW VIOLATIONS** 35 **Weapon Law Violations** 35

## 2009

	<b>-</b> V
COUNT	l T

## AGENCY

### OFFENSE CATEGORY

OFFENSE

artinsburg SP	TOTAL	1,838
HOMICIDE OFFENS	ES	1
Murder and Nor	nnegligent Manslaughter	1
SEX OFFENSES, FO	RCIBLE	22
Forcible Fondlin	ng	Ş
Forcible Rape		9
Forcible Sodom	ny	2
Sexual Assault	With An Object	2
SEX OFFENSES, NO	NFORCIBLE	4
Incest		1
Statutory Rape		;
ASSAULT OFFENSE	ES .	352
Aggravated Ass	sault	57
Intimidation		106
Simple Assault		198
KIDNAPING/ABDUC	TION	2
Kidnaping/Abdu	uction	2
ROBBERY		11
Robbery		1
BURGLARY/BREAK	ING & ENTERING	209
Burglary/Breaki	ing & Entering	209
LARCENY/THEFT O	FFENSES	419
All Other Larce	ny	147
Shoplifting		5
Theft From Buil	ding	23
Theft From Mot	or Vehicle	104
Theft of Motor \	/ehicle Parts/Accessories	90
MOTOR VEHICLE T	HEFT	50
Motor Vehicle T	heft	50
ARSON		7
Arson		-
COUNTERFEITING/I	FORGERY	48
Counterfeiting/l	Forgery	48
DESTRUCTION/DAN	MAGE/VANDALISM OF PROPERTY	209
Destruction/Dar	mage/Vandalism of Property	209
<b>EMBEZZLEMENT</b>		3
Embezzlement		

# 2009

$\overline{}$	$\overline{}$	П	N	_	<u></u>
U	U	u	IN		T

AGENCY

## OFFENSE CATEGORY

	# OF OFFENSES
FRAUD OFFENSES	112
Credit Card/Automatic Teller Fraud	36
False Pretenses/Swindle/Confidence Game	56
Impersonation	21
STOLEN PROPERTY OFFENSES	19
Stolen Property Offenses	19
DRUG/NARCOTIC OFFENSES	336
Drug/Narcotic Violations	336
PORNOGRAPHY/OBSCENE MATERIAL	2
Pornography/Obscene Material	2
WEAPON LAW VIOLATIONS	22
Weapon Law Violations	22
tf Eastern Panhandle Drug & Vio TOTAL	255
FRAUD OFFENSES	1
False Pretenses/Swindle/Confidence Game	1
DRUG/NARCOTIC OFFENSES	253
Drug Equipment Violations	2
Drug/Narcotic Violations	251
WEAPON LAW VIOLATIONS	1
Weapon Law Violations	1
Boone County TOTAL	775

## 2009

^^	INITY
CO	UNIT

AGENCY

#### OFFENSE CATEGORY

OFFENSE

Boone Co SO	TOTAL	133
SEX OFFENSES, F	ORCIBLE	2
Forcible Fond	ling	1
Forcible Rape		1
ASSAULT OFFENS	ES	43
Aggravated As	ssault	24
Intimidation		1
Simple Assaul	t	18
BURGLARY/BREAI	KING & ENTERING	37
Burglary/Breal	king & Entering	37
LARCENY/THEFT (	OFFENSES	29
All Other Larce	eny	28
Shoplifting		1
MOTOR VEHICLE 1	THEFT	3
Motor Vehicle	Theft	3
DESTRUCTION/DA	MAGE/VANDALISM OF PROPERTY	19
Destruction/Da	amage/Vandalism of Property	19

## 2009

	<b>-</b> V
COUNT	l T

## AGENCY

#### OFFENSE CATEGORY

OFFENSE

Madison SP	TOTAL	512
SEX OFFENSES, FOR	CIBLE	6
Forcible Fondling		3
Forcible Rape		3
ASSAULT OFFENSES		105
Aggravated Assau	ılt	14
Intimidation		31
Simple Assault		61
ROBBERY		3
Robbery		3
BURGLARY/BREAKIN	G & ENTERING	55
Burglary/Breaking	ı & Entering	55
LARCENY/THEFT OFF	ENSES	135
All Other Larceny		50
Purse-snatching		1
Shoplifting		25
Theft From Buildin	ng	32
Theft From Motor	Vehicle	5
Theft of Motor Vel	nicle Parts/Accessories	22
MOTOR VEHICLE THE	FT	17
Motor Vehicle The	·· ·	17
ARSON		3
Arson		3
COUNTERFEITING/FO	RGERY	13
Counterfeiting/Fo	rgery	13
DESTRUCTION/DAMA	GE/VANDALISM OF PROPERTY	51
Destruction/Dama	ge/Vandalism of Property	51
<b>EMBEZZLEMENT</b>		4
Embezzlement		4
FRAUD OFFENSES		11
False Pretenses/S	windle/Confidence Game	8
Impersonation		3
STOLEN PROPERTY (	OFFENSES	3
Stolen Property O	ffenses	3
DRUG/NARCOTIC OF	ENSES	97
Drug Equipment V	/iolations	1
Drug/Narcotic Vio	lations	96

# 2009

	<b>-</b> V
COUNT	l T

## AGENCY

## OFFENSE CATEGORY

		0112102		# OF OFFENSES
	WEA	PON LAW VIOLATIONS	3	8
		Weapon Law Violations		8
Whi	tesville SF		TOTAL	130
	ASSA	AULT OFFENSES		30
		Aggravated Assault		6
		Intimidation		3
		Simple Assault		21
	BURG	GLARY/BREAKING & E	NTERING	22
		Burglary/Breaking & Ent	ering	22
	LARC	ENY/THEFT OFFENSE	:S	32
		All Other Larceny		28
		Shoplifting		1
		Theft From Building		1
		Theft From Motor Vehicle	e	1
		Theft of Motor Vehicle P	arts/Accessories	1
	МОТО	OR VEHICLE THEFT		3
		Motor Vehicle Theft		3
	ARSC	ON		1
		Arson		1
	COU	NTERFEITING/FORGER	RY	2
		Counterfeiting/Forgery		2
	DEST	RUCTION/DAMAGE/V	ANDALISM OF PROPE	RTY 8
		Destruction/Damage/Var	ndalism of Property	8
	FRAU	JD OFFENSES		3
		Credit Card/Automatic T	eller Fraud	1
		False Pretenses/Swindle	e/Confidence Game	2
	STOL	EN PROPERTY OFFE	NSES	5
		Stolen Property Offense	s	5
	DRUG	G/NARCOTIC OFFENSI	ES .	24
		Drug Equipment Violation	ons	2
		Drug/Narcotic Violations	<b>3</b>	22
axton	County	TOTAL		492

## 2009

$\sim$	HIN	ITV
UU	יוטי	1 I I

## AGENCY

#### OFFENSE CATEGORY

OFFENSE

<b>Braxton Co SO</b>	TOTAL	145
SEX OFFENSES, F	ORCIBLE	1
Forcible Fond	ling	1
ASSAULT OFFENS	ES	17
Aggravated As	ssault	9
Intimidation		4
Simple Assaul	t	4
BURGLARY/BREAI	KING & ENTERING	17
Burglary/Brea	king & Entering	17
LARCENY/THEFT (	OFFENSES	38
All Other Larce	eny	26
Shoplifting		7
Theft From Bu	ilding	2
Theft From Mo	otor Vehicle	2
Theft of Motor	Vehicle Parts/Accessories	1
MOTOR VEHICLE	THEFT	3
Motor Vehicle	Theft	3
COUNTERFEITING	/FORGERY	3
Counterfeiting	/Forgery	3
DESTRUCTION/DA	MAGE/VANDALISM OF PROPERTY	22
Destruction/Da	amage/Vandalism of Property	22
FRAUD OFFENSES	6	23
False Pretense	es/Swindle/Confidence Game	23
DRUG/NARCOTIC (	OFFENSES	19
Drug/Narcotic	Violations	19
WEAPON LAW VIO	LATIONS	2
Weapon Law \	/iolations	2

# 2009

	<b>-</b> V
COUNT	l T

## AGENCY

#### OFFENSE CATEGORY

OFFENSE

Sutton SP	TOTAL	347
HOMICID	E OFFENSES	1
Mu	rder and Nonnegligent Manslaughter	•
	ENSES, FORCIBLE	3
For	cible Rape	
For	cible Sodomy	:
ASSAUL <sup>*</sup>	T OFFENSES	40
Agg	gravated Assault	11
Inti	midation	:
Sim	nple Assault	27
BURGLA	RY/BREAKING & ENTERING	26
Bui	rglary/Breaking & Entering	20
LARCEN	Y/THEFT OFFENSES	109
All	Other Larceny	48
Poo	cket-picking	
Sho	pplifting	
The	eft From Building	3:
The	eft From Coin Operated Machine or Device	;
The	eft From Motor Vehicle	19
The	eft of Motor Vehicle Parts/Accessories	
MOTOR \	/EHICLE THEFT	11
Мо	tor Vehicle Theft	1
COUNTE	RFEITING/FORGERY	8
Cor	unterfeiting/Forgery	
DESTRU	CTION/DAMAGE/VANDALISM OF PROPERTY	73
Des	struction/Damage/Vandalism of Property	7:
FRAUD C	PFFENSES	Į.
Fal	se Pretenses/Swindle/Confidence Game	;
STOLEN	PROPERTY OFFENSES	
Sto	len Property Offenses	;
DRUG/NA	ARCOTIC OFFENSES	60
Dru	g Equipment Violations	:
Dru	g/Narcotic Violations	59
WEAPON	I LAW VIOLATIONS	
We	apon Law Violations	•
County TC	TAL	522

## 2009

~	$\overline{}$	П	N	T	V
U	v	u	IN		I

## AGENCY

#### OFFENSE CATEGORY

OFFENSE

Brooke Co SO	TOTAL	251
SEX OFFENSES, F	ORCIBLE	3
Forcible Fondl	ling	1
Forcible Rape		2
SEX OFFENSES, N	ONFORCIBLE	1
Statutory Rape	•	1
ASSAULT OFFENS	<del></del>	55
Aggravated As	ssault	4
Intimidation		9
Simple Assaul	t	42
ROBBERY		1
Robbery		1
BURGLARY/BREAK		63
•	king & Entering	63
LARCENY/THEFT C		52
All Other Larce	•	35
Theft From Bu	ilding	4
Theft From Mo	tor Vehicle	13
Theft of Motor	Vehicle Parts/Accessories	2
MOTOR VEHICLE 1	THEFT	10
Motor Vehicle	Theft	10
ARSON		3
Arson		3
COUNTERFEITING		4
Counterfeiting	• •	4
	MAGE/VANDALISM OF PROPERTY	38
	amage/Vandalism of Property	38
FRAUD OFFENSES		12
	tomatic Teller Fraud	1
	es/Swindle/Confidence Game	8
Impersonation		3
STOLEN PROPERT		4
Stolen Propert		4
DRUG/NARCOTIC (		3
Drug/Narcotic	Violations	3

## 2009

~	$\overline{}$	П	N	T	V
U	v	u	IN		I

AGENCY

### OFFENSE CATEGORY

OFFENSE

Follansbee PD	TOTAL	86
ASSAULT OFFENSE	S	26
Aggravated Ass	sault	6
Intimidation		3
Simple Assault		18
<b>BURGLARY/BREAK</b>	ING & ENTERING	8
Burglary/Breaki	ng & Entering	8
LARCENY/THEFT O	FFENSES	18
All Other Larce	ny	2
Purse-snatching	g	1
Shoplifting		3
Theft From Buil	ding	6
Theft From Mot	or Vehicle	6
ARSON		1
Arson		1
COUNTERFEITING/F	FORGERY	2
Counterfeiting/I	Forgery	2
DESTRUCTION/DAN	MAGE/VANDALISM OF PROPERTY	6
Destruction/Dar	nage/Vandalism of Property	6
FRAUD OFFENSES		4
False Pretenses	s/Swindle/Confidence Game	4
DRUG/NARCOTIC O	FFENSES	19
Drug/Narcotic V	iolations //	19
WEAPON LAW VIOL	ATIONS	1
Weapon Law Vi	olations	1

## 2009

#### COUNTY

#### AGENCY

#### OFFENSE CATEGORY

OFFENSE

Wellsburg PD	TOTAL	119
SEX OFFENSES, FORC	IBLE	1
Forcible Fondling		1
ASSAULT OFFENSES		35
Aggravated Assaul	t	4
Intimidation		9
Simple Assault		23
KIDNAPING/ABDUCTIO	ON .	1
Kidnaping/Abducti	on	1
ROBBERY		2
Robbery		2
BURGLARY/BREAKING	& ENTERING	8
Burglary/Breaking	& Entering	8
LARCENY/THEFT OFFE	ENSES	28
All Other Larceny		18
Shoplifting		9
Theft From Motor \	/ehicle	1
MOTOR VEHICLE THE	FT .	3
Motor Vehicle Thef	t	3
ARSON		1
Arson		1
COUNTERFEITING/FOR	RGERY	1
Counterfeiting/Forg	gery	1
DESTRUCTION/DAMAG	SE/VANDALISM OF PROPERTY	16
Destruction/Damag	e/Vandalism of Property	16
FRAUD OFFENSES		8
False Pretenses/Sv	vindle/Confidence Game	7
Impersonation		1
DRUG/NARCOTIC OFF	ENSES	12
Drug/Narcotic Viola	ations	12
<b>WEAPON LAW VIOLAT</b>	IONS	2
Weapon Law Viola	tions	2

# 2009

$\sim$	$\hat{}$		NI	$\tau$	•
U	U	u	IN		r

AGENCY

## OFFENSE CATEGORY

OFFENSE

Wellsburg SI	TOTAL	66
SEX	OFFENSES, FORCIBLE	-
	Forcible Fondling	
	Forcible Rape	
	Sexual Assault With An Object	
ASS	AULT OFFENSES	1
	Aggravated Assault	
	Intimidation	
	Simple Assault	
KIDI	IAPING/ABDUCTION	
	Kidnaping/Abduction	
BUR	GLARY/BREAKING & ENTERING	(
	Burglary/Breaking & Entering	
LAR	CENY/THEFT OFFENSES	!
	All Other Larceny	
	Theft of Motor Vehicle Parts/Accessories	
ARS	ON	
	Arson	
COL	NTERFEITING/FORGERY	
	Counterfeiting/Forgery	
DES	TRUCTION/DAMAGE/VANDALISM OF PI	
	Destruction/Damage/Vandalism of Property	
FRA	UD OFFENSES	1
	False Pretenses/Swindle/Confidence Game	<b>)</b>
	Impersonation	
DRU	G/NARCOTIC OFFENSES	!
	Drug/Narcotic Violations	
POR	NOGRAPHY/OBSCENE MATERIAL	,
	Pornography/Obscene Material	
County	TOTAL	9023

## 2009

### COUNTY

#### AGENCY

#### OFFENSE CATEGORY

OFFENSE

arboursville PD	TOTAL	730
SEX OFFENSES, FOR	CIBLE	1
Forcible Fondling		1
ASSAULT OFFENSES		75
Aggravated Assau	lt	2
Intimidation		6
Simple Assault		67
ROBBERY		1
Robbery		1
BURGLARY/BREAKING	G & ENTERING	37
Burglary/Breaking	& Entering	37
LARCENY/THEFT OFF	ENSES	440
All Other Larceny		48
Shoplifting		332
Theft From Buildin	g	15
Theft From Motor	Vehicle	27
Theft of Motor Veh	icle Parts/Accessories	19
MOTOR VEHICLE THE	FT	6
Motor Vehicle The	ft	é
ARSON		1
Arson		1
COUNTERFEITING/FO	RGERY	7
Counterfeiting/For	gery	7
DESTRUCTION/DAMAG	GE/VANDALISM OF PROPERTY	67
Destruction/Dama	ge/Vandalism of Property	67
<b>EMBEZZLEMENT</b>		20
Embezzlement		20
FRAUD OFFENSES		21
Credit Card/Autom	atic Teller Fraud	10
False Pretenses/St	windle/Confidence Game	11
STOLEN PROPERTY C	OFFENSES	4
Stolen Property Of	fenses	4
DRUG/NARCOTIC OFF	ENSES	40
Drug Equipment V	iolations	2
Drug/Narcotic Viol	ations	40
<b>WEAPON LAW VIOLAT</b>	TIONS	7
Weapon Law Viola	tions	7

## 2009

	<b>-</b> V
COUNT	l T

## AGENCY

### OFFENSE CATEGORY

OFFENSE

Cabell CO SO	TOTAL	2,126
SEX OFFENSI	ES, FORCIBLE	25
Forcible	Fondling	14
Forcible	Rape	10
Forcible	Sodomy	1
SEX OFFENSI	ES, NONFORCIBLE	3
Incest		1
Statutory	Rape	2
ASSAULT OF	ENSES	398
Aggrava	ed Assault	23
Intimidat	ion	3
Simple A	ssault	372
KIDNAPING/A	BDUCTION	3
Kidnapir	g/Abduction	3
ROBBERY		17
Robbery		17
BURGLARY/B	REAKING & ENTERING	339
Burglary	/Breaking & Entering	339
LARCENY/TH	EFT OFFENSES	611
All Other	Larceny	268
Purse-sr	atching	4
Shoplifti	ng	104
Theft Fro	om Building	1
Theft Fro	om Motor Vehicle	208
Theft of	Motor Vehicle Parts/Accessories	27
MOTOR VEHIC	CLE THEFT	65
Motor Ve	chicle Theft	65
ARSON		3
Arson		3
COUNTERFEI	TING/FORGERY	22
Counterf	eiting/Forgery	22
DESTRUCTIO	N/DAMAGE/VANDALISM OF PROPE	RTY 423
Destruct	ion/Damage/Vandalism of Property	423
EMBEZZLEME	ENT	3
Embezzi	ement	3
FRAUD OFFE	NSES	63
Credit C	ard/Automatic Teller Fraud	20

## 2009

20	HIN	Υ
CO	UN	HT

AGENCY

#### OFFENSE CATEGORY

	# OF OFFENSES	
False Pretenses/Swindle/Confidence Game	25	
Impersonation	10	
STOLEN PROPERTY OFFENSES	13	
Stolen Property Offenses	13	
DRUG/NARCOTIC OFFENSES	120	
Drug/Narcotic Violations	120	
WEAPON LAW VIOLATIONS	17	
Weapon Law Violations	17	
DNR - 5 - Cabell TOTAL	2	
DRUG/NARCOTIC OFFENSES	1	
Drug/Narcotic Violations	1	
WEAPON LAW VIOLATIONS	1	
Weapon Law Violations	1	

## 2009

	<b>-</b> V
COUNT	l T

## AGENCY

### OFFENSE CATEGORY

OFFENSE

untington PD	TOTAL	4,608
HOMICIDE OFFENS	BES	4
Murder and No	nnegligent Manslaughter	4
SEX OFFENSES, FO	ORCIBLE	51
Forcible Fondl	ing	13
Forcible Rape		26
Forcible Sodor	my	1
Sexual Assault	: With An Object	11
ASSAULT OFFENS	ES	835
Aggravated As	sault	91
Intimidation		1
Simple Assault	t	743
KIDNAPING/ABDUC	CTION	5
Kidnaping/Abd	uction	Ę
ROBBERY		124
Robbery		124
BURGLARY/BREAK	(ING & ENTERING	770
Burglary/Break	king & Entering	770
LARCENY/THEFT C	OFFENSES	1,456
All Other Larce	eny	855
Purse-snatchir	ng	1
Shoplifting		43
Theft From Bui	ilding	17
Theft From Co	in Operated Machine or Device	•
Theft From Mo	tor Vehicle	539
MOTOR VEHICLE T	HEFT	145
Motor Vehicle	Theft	145
ARSON		16
Arson		16
COUNTERFEITING/	FORGERY	43
Counterfeiting	/Forgery	43
DESTRUCTION/DAI	MAGE/VANDALISM OF PROPERTY	689
Destruction/Da	mage/Vandalism of Property	689
<b>EMBEZZLEMENT</b>		22
Embezzlement		22
FRAUD OFFENSES		142
Credit Card/Au	tomatic Teller Fraud	

# 

COUNTY	
AGENCY	
OFF	ENSE CATEGORY
	OFFENSE

<u></u>	# OF OFFENSES	
False Pretenses/Swindle/Confidence Game	138	
DRUG/NARCOTIC OFFENSES	233	
Drug/Narcotic Violations	233	
PROSTITUTION OFFENSES	59	
Prostitution	59	
WEAPON LAW VIOLATIONS	14	
Weapon Law Violations	14	

## 2009

	<b>-</b> V
COUNT	l T

## AGENCY

### OFFENSE CATEGORY

OFFENSE

luntington SP	TOTAL	1,160
SEX OFFENSES, FO	RCIBLE	6
Forcible Fondlin	ng	1
Forcible Rape		4
Forcible Sodom	ру	1
SEX OFFENSES, NO	NFORCIBLE	1
Incest		1
ASSAULT OFFENSE	ES .	133
Aggravated Ass	sault	10
Intimidation		19
Simple Assault		105
ROBBERY		9
Robbery		9
<b>BURGLARY/BREAK</b>	ING & ENTERING	116
Burglary/Breaki	ng & Entering	116
LARCENY/THEFT O	FFENSES	467
All Other Larcer	ny	135
Purse-snatching	g	9
Shoplifting		192
Theft From Buil	ding	4
Theft From Mot	or Vehicle	38
Theft of Motor \	/ehicle Parts/Accessories	89
MOTOR VEHICLE TH	HEFT	32
Motor Vehicle T	heft	32
COUNTERFEITING/F	FORGERY	26
Counterfeiting/F	Forgery	26
DESTRUCTION/DAN	MAGE/VANDALISM OF PROPERTY	120
Destruction/Dar	nage/Vandalism of Property	120
<b>EMBEZZLEMENT</b>		11
Embezzlement		11
EXTORTION/BLACK	MAIL	1
Extortion/Black	mail	1
FRAUD OFFENSES		63
Credit Card/Aut	omatic Teller Fraud	25
False Pretenses	s/Swindle/Confidence Game	29
Impersonation		

## 2009

COUNTY
--------

#### AGENCY

### OFFENSE CATEGORY

	# OF OFFENSES	
STOLEN PROPERTY OFFENSES	2	
Stolen Property Offenses	2	
DRUG/NARCOTIC OFFENSES	157	
<b>Drug Equipment Violations</b>	1	
<b>Drug/Narcotic Violations</b>	156	
PORNOGRAPHY/OBSCENE MATERIAL	1	
Pornography/Obscene Material	1	
PROSTITUTION OFFENSES	3	
<b>Assisting or Promoting Prostitution</b>	1	
Prostitution	2	
WEAPON LAW VIOLATIONS	11	
Weapon Law Violations	11	

## 2009

	<b>-</b> V
COUNT	l T

## AGENCY

### OFFENSE CATEGORY

OFFENSE

Marshall Univ Police	TOTAL	289
ASSAULT OFFENSES		37
Aggravated Assault	t	3
Intimidation		23
Simple Assault		13
KIDNAPING/ABDUCTIO	N	1
Kidnaping/Abduction	on	1
ROBBERY		3
Robbery		3
BURGLARY/BREAKING	& ENTERING	8
Burglary/Breaking	& Entering	8
LARCENY/THEFT OFFE	ENSES	142
All Other Larceny		7
Shoplifting		11
Theft From Building	9	99
Theft From Coin Op	perated Machine or Device	1
Theft From Motor V	ehicle	21
Theft of Motor Vehi	cle Parts/Accessories	4
DESTRUCTION/DAMAG	E/VANDALISM OF PROPERTY	52
Destruction/Damag	e/Vandalism of Property	52
FRAUD OFFENSES		4
Credit Card/Automa	atic Teller Fraud	1
False Pretenses/Sw	vindle/Confidence Game	3
STOLEN PROPERTY O	FFENSES	5
Stolen Property Off	enses	5
DRUG/NARCOTIC OFFE	ENSES	32
Drug Equipment Vi	olations	1
Drug/Narcotic Viola	itions	31
WEAPON LAW VIOLAT	IONS	2
Weapon I aw Violat	ions	2

# 2009

CO	LIN	ITV
CU	UIV	

AGENCY

## OFFENSE CATEGORY

<u></u>	# OF OFFENSES
Milton PD TOTAL	60
SEX OFFENSES, FORCIBLE	1
Forcible Rape	1
ASSAULT OFFENSES	15
Aggravated Assault	4
Intimidation	1
Simple Assault	10
<b>BURGLARY/BREAKING &amp; ENTERING</b>	14
Burglary/Breaking & Entering	14
LARCENY/THEFT OFFENSES	24
All Other Larceny	14
Shoplifting	6
Theft From Building	1
Theft From Motor Vehicle	3
DESTRUCTION/DAMAGE/VANDALISM OF PROPE	RTY 5
Destruction/Damage/Vandalism of Property	5
DRUG/NARCOTIC OFFENSES	1
Drug/Narcotic Violations	1
tf Huntington Drug & Vio Crime TOTAL	48
DRUG/NARCOTIC OFFENSES	44
Drug/Narcotic Violations	44
WEAPON LAW VIOLATIONS	4
Weapon Law Violations	4
alhoun County TOTAL	189

## 2009

	<b>-</b> V
COUNT	l T

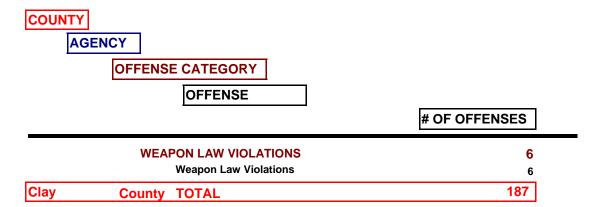
## AGENCY

### OFFENSE CATEGORY

OFFENSE

rantsville SP	TOTAL	189
HOMICIDE OFFENS	SES	1
Murder and No	onnegligent Manslaughter	1
SEX OFFENSES, F	ORCIBLE	3
Forcible Fondi	ling	3
ASSAULT OFFENS	ES	33
Aggravated As	ssault	6
Intimidation		3
Simple Assaul	t	24
ROBBERY		2
Robbery		2
BURGLARY/BREAI	KING & ENTERING	26
Burglary/Breal	king & Entering	26
LARCENY/THEFT (	OFFENSES	35
All Other Larce	eny	25
Theft From Bu	ilding	2
Theft From Mo	otor Vehicle	5
Theft of Motor	Vehicle Parts/Accessories	3
MOTOR VEHICLE 1	THEFT	3
Motor Vehicle	Theft	3
ARSON		1
Arson		1
COUNTERFEITING	/FORGERY	8
Counterfeiting	/Forgery	8
DESTRUCTION/DA	MAGE/VANDALISM OF PROPERTY	36
Destruction/Da	amage/Vandalism of Property	36
<b>EMBEZZLEMENT</b>		1
Embezzlement	t	1
FRAUD OFFENSES	6	4
False Pretense	es/Swindle/Confidence Game	4
STOLEN PROPERT	TY OFFENSES	1
Stolen Propert	y Offenses	1
DRUG/NARCOTIC (	OFFENSES	28
Drug Equipme	nt Violations	1
Drug/Narcotic	Violations	27
PORNOGRAPHY/O	BSCENE MATERIAL	1
Pornography//	Obscene Material	

## 



# 2009

$\sim$	HIN	ITV
UU	יוטי	1 I I

## AGENCY

## OFFENSE CATEGORY

OFFENSE

Clay SF	TOTAL	187
	SEX OFFENSES, FORCIBLE	1
	Forcible Fondling	1
	ASSAULT OFFENSES	50
	Aggravated Assault	10
	Intimidation	4
	Simple Assault	36
	KIDNAPING/ABDUCTION	1
	Kidnaping/Abduction	1
	<b>BURGLARY/BREAKING &amp; ENTERING</b>	35
	Burglary/Breaking & Entering	35
	LARCENY/THEFT OFFENSES	36
	All Other Larceny	21
	Shoplifting	1
	Theft From Coin Operated Machine of	or Device 2
	Theft From Motor Vehicle	3
	Theft of Motor Vehicle Parts/Access	
	MOTOR VEHICLE THEFT	12
	Motor Vehicle Theft	12
	ARSON	2
	Arson	
	COUNTERFEITING/FORGERY	4
	Counterfeiting/Forgery	4
	DESTRUCTION/DAMAGE/VANDALISM	OF PROPERTY 21
	Destruction/Damage/Vandalism of P	roperty 21
	FRAUD OFFENSES	6
	False Pretenses/Swindle/Confidence	Game 5
	Impersonation	1
	STOLEN PROPERTY OFFENSES	1
	Stolen Property Offenses	1
	DRUG/NARCOTIC OFFENSES	15
	<b>Drug Equipment Violations</b>	1
	Drug/Narcotic Violations	14
	WEAPON LAW VIOLATIONS	3
	Weapon Law Violations	3
ddridge C	ounty TOTAL	148

# 2009

CO	IIIN	ITV
$\mathbf{U}$	UIT	

AGENCY

## OFFENSE CATEGORY

OFFENSE		
		# OF OFFENSES
DNR - 6 - Doddridge	TOTAL	1
WEAPON LAW VIOLATIONS		
Weapon Law Violations		•
Doddridge Co SO	TOTAL	30
SEX OFFENSES, FORCIBLE		1
Forcible Fondling		•
ASSAULT OFFENSES		12
Intimidation		4
Simple Assault		:
<b>BURGLARY/BREAKING &amp; EN</b>	TERING	3
Burglary/Breaking & Enter	ing	;
LARCENY/THEFT OFFENSES		7
All Other Larceny		;
Shoplifting		•
Theft From Building		•
DESTRUCTION/DAMAGE/VAN	IDALISM OF PROPE	ERTY (
Destruction/Damage/Vand	alism of Property	
<b>WEAPON LAW VIOLATIONS</b>		1
Weapon Law Violations		•
West Union PD	TOTAL	10
ASSAULT OFFENSES		
Intimidation		2
Simple Assault		:
BURGLARY/BREAKING & EN	TERING	1
Burglary/Breaking & Enter	ing	•
LARCENY/THEFT OFFENSES		3
All Other Larceny		2
Purse-snatching		•
DESTRUCTION/DAMAGE/VAN	IDALISM OF PROPE	ERTY 2
Destruction/Damage/Vand	alism of Property	2

# 2009

	<b>-</b> V
COUNT	l T

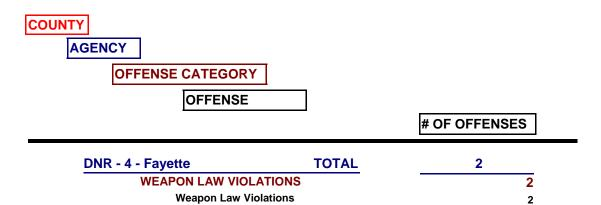
## AGENCY

## OFFENSE CATEGORY

OFFENSE

West Union SP	TOTAL	107
HOMICIDE OFFENSE	S	
Murder and Noni	negligent Manslaughter	
SEX OFFENSES, FOR		
Forcible Fondlin	g	
Forcible Rape		
Sexual Assault V	Vith An Object	
ASSAULT OFFENSES	S	3
Aggravated Assa	ault	
Intimidation		
Simple Assault		2
BURGLARY/BREAKII	NG & ENTERING	1
Burglary/Breakin	ng & Entering	1
LARCENY/THEFT OF	FENSES	1
All Other Larcen	у	
Pocket-picking		
Theft From Build	ling	
Theft From Moto	r Vehicle	
Theft of Motor Ve	ehicle Parts/Accessories	
MOTOR VEHICLE TH	EFT	;
Motor Vehicle Th	neft	
COUNTERFEITING/F	ORGERY	
Counterfeiting/Fo	orgery	
DESTRUCTION/DAM/	AGE/VANDALISM OF PROPERTY	1
Destruction/Dam	nage/Vandalism of Property	1
FRAUD OFFENSES		
False Pretenses/	Swindle/Confidence Game	
STOLEN PROPERTY	OFFENSES	
Stolen Property	Offenses	
DRUG/NARCOTIC OF		1.
Drug/Narcotic Vi	olations	1
WEAPON LAW VIOLA		
Weapon Law Vio	olations	
County TOTAL		1922

## 



# 2009

	<b>-</b> V
COUNT	l T

## AGENCY

## OFFENSE CATEGORY

OFFENSE

ayette Co SO	TOTAL	929
HOMICIDE OFFE	NSES	4
Murder and	Nonnegligent Manslaughter	4
SEX OFFENSES,	FORCIBLE	29
Forcible For	ndling	15
Forcible Rap	oe e	13
Forcible Soc	domy	1
ASSAULT OFFEN	ISES	267
Aggravated	Assault	41
Intimidation		40
Simple Assa	nult	190
KIDNAPING/ABD	UCTION	3
Kidnaping/A	bduction	3
ROBBERY		6
Robbery		e
BURGLARY/BRE	AKING & ENTERING	156
Burglary/Bre	eaking & Entering	156
LARCENY/THEFT	T OFFENSES	180
All Other La	rceny	124
Shoplifting		3
Theft From I	Motor Vehicle	37
Theft of Mot	or Vehicle Parts/Accessories	16
MOTOR VEHICLE	THEFT	34
Motor Vehic	le Theft	34
ARSON		8
Arson		8
COUNTERFEITIN	G/FORGERY	14
Counterfeiti	ng/Forgery	14
DESTRUCTION/D	DAMAGE/VANDALISM OF PROPERTY	146
Destruction	/Damage/Vandalism of Property	146
EMBEZZLEMEN1		3
Embezzleme		3
FRAUD OFFENSI		26
	Automatic Teller Fraud	2
False Preter	ses/Swindle/Confidence Game	23
Impersonati	on	1
STOLEN PROPE	RTY OFFENSES	3

# 2009

$\overline{}$	$\overline{}$	П	N	_	<u></u>
U	U	u	IN		T

AGENCY

## OFFENSE CATEGORY

011 = 110 =	
	# OF OFFENSES
Stolen Property Offenses	3
DRUG/NARCOTIC OFFENSES	29
Drug/Narcotic Violations	29
PORNOGRAPHY/OBSCENE MATERIAL	2
Pornography/Obscene Material	2
WEAPON LAW VIOLATIONS	15
Weapon Law Violations	15
Gauley Bridge SP TOTAL	53
SEX OFFENSES, FORCIBLE	1
Forcible Rape	1
ASSAULT OFFENSES	12
Aggravated Assault	2
Simple Assault	10
BURGLARY/BREAKING & ENTERING	5
Burglary/Breaking & Entering	5
LARCENY/THEFT OFFENSES	14
All Other Larceny	9
Theft From Motor Vehicle	4
Theft of Motor Vehicle Parts/Accessories	1
ARSON	1
Arson	1
COUNTERFEITING/FORGERY	3
Counterfeiting/Forgery	3
DESTRUCTION/DAMAGE/VANDALISM OF PROP	
Destruction/Damage/Vandalism of Property	10
EMBEZZLEMENT  Embezzlement	1
FRAUD OFFENSES	1
Credit Card/Automatic Teller Fraud	3 1
False Pretenses/Swindle/Confidence Game	•
STOLEN PROPERTY OFFENSES	2 1
Stolen Property Offenses	1
DRUG/NARCOTIC OFFENSES	2
Drug/Narcotic Violations	2
	2

## 2009

00	<u> </u>	NI.	ΓV
CU	טי	I	IT

## AGENCY

## OFFENSE CATEGORY

OFFENSE

Montgomery PD	TOTAL	85
ASSAULT OFFENSES		7
Simple Assault		7
ROBBERY		2
Robbery		2
BURGLARY/BREAKING	& ENTERING	11
Burglary/Breaking 8	& Entering	11
LARCENY/THEFT OFFE	NSES	35
All Other Larceny		13
Shoplifting		6
Theft From Building	J	3
Theft From Motor V	ehicle	13
MOTOR VEHICLE THEF	т	2
Motor Vehicle Theft		2
DESTRUCTION/DAMAG	E/VANDALISM OF PROPERTY	26
Destruction/Damag	e/Vandalism of Property	26
DRUG/NARCOTIC OFFE	ENSES	1
Drug Equipment Vio	olations	1
<b>WEAPON LAW VIOLATI</b>	ONS	1
Weapon I aw Violat	ions	4

# 2009

$\overline{}$	$\overline{}$	П	N	_	<u></u>
U	U	u	IN		T


## AGENCY

#### OFFENSE CATEGORY

OFFENSE

Dak Hill PD	TOTAL	458
HOMICIDE OFFE	ENSES	2
Murder and	l Nonnegligent Manslaughter	2
SEX OFFENSES	, FORCIBLE	1
Forcible Fo	ondling	1
ASSAULT OFFE	NSES	99
Aggravated	l Assault	13
Intimidation	n	10
Simple Ass	ault	78
ROBBERY		1
Robbery		1
BURGLARY/BRI	EAKING & ENTERING	52
Burglary/B	reaking & Entering	52
LARCENY/THEF	T OFFENSES	157
All Other La	arceny	84
Purse-snat	ching	1
Shoplifting		23
Theft From	Building	23
Theft From	Coin Operated Machine or Device	1
Theft From	Motor Vehicle	22
Theft of Mo	otor Vehicle Parts/Accessories	7
MOTOR VEHICL	E THEFT	8
Motor Vehi	cle Theft	8
ARSON		1
Arson		1
COUNTERFEITI	NG/FORGERY	7
Counterfeit	ting/Forgery	7
DESTRUCTION/	DAMAGE/VANDALISM OF PROPERTY	86
Destruction	n/Damage/Vandalism of Property	86
FRAUD OFFENS	SES	4
False Prete	nses/Swindle/Confidence Game	2
Impersonat	tion	3
DRUG/NARCOT	IC OFFENSES	26
Drug Equip	ment Violations	2
Drug/Narco	otic Violations	24
WEAPON LAW \	<b>VIOLATIONS</b>	7
Weapon La	w Violations	7

## 



# 2009

$\overline{}$	$\overline{}$	П	N	_	<u></u>
U	U	u	IN		T

## AGENCY

#### OFFENSE CATEGORY

OFFENSE

ak Hill SP	TOTAL	344
SEX OFFENSES	, FORCIBLE	5
Forcible Fo	ndling	3
Forcible Ra	ре	1
Forcible So	domy	1
ASSAULT OFFE	NSES	49
Aggravated	Assault	6
Intimidation	1	16
Simple Ass	ault	27
BURGLARY/BRE	EAKING & ENTERING	34
Burglary/Br	eaking & Entering	34
LARCENY/THEF	T OFFENSES	87
All Other La	arceny	35
Shoplifting		1
Theft From	Building	5
Theft From	Coin Operated Machine or Device	1
Theft From	Motor Vehicle	45
MOTOR VEHICL	E THEFT	6
Motor Vehic	cle Theft	6
ARSON		1
Arson		1
COUNTERFEITIN	NG/FORGERY	14
Counterfeit	ing/Forgery	14
	DAMAGE/VANDALISM OF PROPERTY	34
Destruction	/Damage/Vandalism of Property	34
EMBEZZLEMEN'	•	1
Embezzlem		1
FRAUD OFFENS		16
	/Automatic Teller Fraud	5
False Prete	nses/Swindle/Confidence Game	10
Impersonat	ion	1
	RTY OFFENSES	2
Stolen Prop	perty Offenses	2
DRUG/NARCOTI		91
Drug Equip	ment Violations	1
Drug/Narco	tic Violations	00

# 2009

$\overline{}$	$\overline{}$	П	N	_	<u></u>
U	U	u	IN		T

AGENCY

## OFFENSE CATEGORY

		# OF (	OFFENSES
	PORNOGRAPHY/OBS	CENE MATERIAI	1
	Pornography/Obscene Material		1
	WEAPON LAW VIOLA	TIONS	3
	Weapon Law Viola	ations	3
1	Turnpike - Fayette TOTAL		4
_	ASSAULT OFFENSES		1
	Intimidation		1
	LARCENY/THEFT OFF	ENSES	1
	Theft From Motor	Vehicle	1
	DESTRUCTION/DAMAGE/VANDALISM OF PROPERTY  Destruction/Damage/Vandalism of Property		
	DRUG/NARCOTIC OFF	FENSES	1
	Drug/Narcotic Vio	lations	1
V	WVU Tech-Security TOTAL		
_	SEX OFFENSES, FOR	CIBLE	1
	Forcible Rape		1
	ASSAULT OFFENSES		8
	Aggravated Assault Simple Assault BURGLARY/BREAKING & ENTERING Burglary/Breaking & Entering LARCENY/THEFT OFFENSES All Other Larceny		
	Theft From Buildin	ng	1
	Theft From Motor	Vehicle	3
	DESTRUCTION/DAMA	GE/VANDALISM OF PROPERTY	8
	Destruction/Dama	ge/Vandalism of Property	8
Gilmer	County TOTAL		262

#### 2009

COUNT	I T

#### **AGENCY**

#### OFFENSE CATEGORY

**OFFENSE** 

#### # OF OFFENSES **Gilmer Co SO TOTAL 30 ASSAULT OFFENSES** 8 **Aggravated Assault** 3 Intimidation 3 Simple Assault 2 **BURGLARY/BREAKING & ENTERING** 3 **Burglary/Breaking & Entering** 3 LARCENY/THEFT OFFENSES 12 **All Other Larceny** 11 Theft From Building **ARSON** Arson **DESTRUCTION/DAMAGE/VANDALISM OF PROPERTY Destruction/Damage/Vandalism of Property** 5 PORNOGRAPHY/OBSCENE MATERIAL Pornography/Obscene Material **Glenville PD TOTAL** 38 **ASSAULT OFFENSES** 6 Simple Assault 6 **BURGLARY/BREAKING & ENTERING** 3 **Burglary/Breaking & Entering** 3 LARCENY/THEFT OFFENSES 15 **All Other Larceny** 5 **Shoplifting** 2 Theft From Building Theft From Coin Operated Machine or Device **Theft From Motor Vehicle** Theft of Motor Vehicle Parts/Accessories 1 **MOTOR VEHICLE THEFT** 2 **Motor Vehicle Theft** 2 **ARSON** 2 **DESTRUCTION/DAMAGE/VANDALISM OF PROPERTY** 8 **Destruction/Damage/Vandalism of Property** 8 **WEAPON LAW VIOLATIONS** 2 **Weapon Law Violations**

# 2009

AGENCY

### OFFENSE CATEGORY

OFFENSE

		OFFENSE			
				# OF OFFE	NSES
	Glenville SP		TOTAL	194	
	SEX	OFFENSES, FORCIBL	E		1
		Forcible Fondling			1
	ASSA	AULT OFFENSES			59
		Aggravated Assault			16
		Intimidation			32
		Simple Assault			14
	BURG	GLARY/BREAKING & I	ENTERING		19
		Burglary/Breaking & En	tering		19
	LAR	CENY/THEFT OFFENS	ES		38
		All Other Larceny			26
		Shoplifting			1
		Theft From Building			1
		Theft From Motor Vehic	ele		4
		Theft of Motor Vehicle I	Parts/Accessories		8
	MOT	OR VEHICLE THEFT			2
		Motor Vehicle Theft			2
	COU	NTERFEITING/FORGE	RY		4
		Counterfeiting/Forgery			4
	DEST	TRUCTION/DAMAGE/V	ANDALISM OF PROPE	RTY	21
		Destruction/Damage/Va	andalism of Property		21
	EMB	EZZLEMENT			1
		Embezzlement			1
	FRAU	JD OFFENSES			6
		False Pretenses/Swind	le/Confidence Game		6
	STOL	EN PROPERTY OFFE	NSES		1
		Stolen Property Offense	es		1
	DRU	G/NARCOTIC OFFENS	ES		37
		Drug Equipment Violati	ons		1
		Drug/Narcotic Violation	s		36
Grant	County	TOTAL			386
	DNR - 2 - Gra	nt	TOTAL	3	
	DRU	G/NARCOTIC OFFENS	ES		3
		<b>Drug/Narcotic Violation</b>	s		3

# 2009

	v
COUNT	1

AGENCY

### OFFENSE CATEGORY

OFFENSE

Grant Co SO	TOTAL	154
SEX OFFI	ENSES, FORCIBLE	1
Fore	cible Fondling	1
ASSAULT	OFFENSES	45
Agg	gravated Assault	13
Intir	midation	7
Sim	ple Assault	26
BURGLAF	RY/BREAKING & ENTERING	19
Bur	glary/Breaking & Entering	19
LARCENY	//THEFT OFFENSES	36
All (	Other Larceny	9
Sho	plifting	5
The	ft From Building	16
The	ft From Motor Vehicle	6
MOTOR V	EHICLE THEFT	1
Mot	or Vehicle Theft	1
COUNTER	RFEITING/FORGERY	3
Cou	ınterfeiting/Forgery	3
DESTRUC	CTION/DAMAGE/VANDALISM OF PROPERTY	24
Des	truction/Damage/Vandalism of Property	24
FRAUD O	FFENSES	7
Fals	se Pretenses/Swindle/Confidence Game	5
Imp	ersonation	2
DRUG/NA	RCOTIC OFFENSES	15
Dru	g/Narcotic Violations	15
WEAPON	LAW VIOLATIONS	2
Wea	apon Law Violations	2

# 2009

	<b>-</b> V
COUNT	l T

### AGENCY

### OFFENSE CATEGORY

OFFENSE

Petersburg SP	TOTAL	184
HOMICIDE OFFENS	SES	1
Murder and No	nnegligent Manslaughter	1
SEX OFFENSES, FO	ORCIBLE	6
Forcible Fondl	ing	4
Forcible Rape		1
Forcible Sodor	my	1
SEX OFFENSES, N	ONFORCIBLE	1
Statutory Rape	•	1
<b>ASSAULT OFFENS</b>	ES	55
Aggravated As	sault	6
Intimidation		21
Simple Assault	t	29
BURGLARY/BREAK	KING & ENTERING	19
Burglary/Break	king & Entering	19
LARCENY/THEFT C	)FFENSES	19
All Other Larce	eny	13
Shoplifting		2
Theft From Mo	tor Vehicle	1
Theft of Motor	Vehicle Parts/Accessories	3
MOTOR VEHICLE T	HEFT	3
Motor Vehicle	Theft	3
ARSON		1
Arson		1
COUNTERFEITING	FORGERY	1
Counterfeiting	/Forgery	1
DESTRUCTION/DAI	MAGE/VANDALISM OF PROPERTY	38
Destruction/Da	mage/Vandalism of Property	38
<b>EMBEZZLEMENT</b>		1
Embezzlement		1
FRAUD OFFENSES		13
False Pretense	s/Swindle/Confidence Game	12
Impersonation		1
DRUG/NARCOTIC (	OFFENSES	23
Drug/Narcotic	Violations	23
PORNOGRAPHY/O	BSCENE MATERIAL	1
Pornography/C	Obscene Material	1

# 

AGENCY OFFENSE CATEGORY OFFENSE	
	# OF OFFENSES
WEAPON LAW VIOLATIONS	1
Weapon Law Violations	1
tf Potomac Highland Drug & Vio TOTAL	45
DRUG/NARCOTIC OFFENSES	45
Drug/Narcotic Violations	45
Greenbrier County TOTAL	848

# 2009

### COUNTY

### AGENCY

### OFFENSE CATEGORY

OFFENSE

Greenbrier Co SO	TOTAL	269
SEX OFFENSES, FOR	CIBLE	3
Forcible Fondling		2
Forcible Rape		1
ASSAULT OFFENSES		97
Aggravated Assau	lt	13
Intimidation		16
Simple Assault		70
ROBBERY		2
Robbery		2
BURGLARY/BREAKING	G & ENTERING	38
Burglary/Breaking	& Entering	38
LARCENY/THEFT OFF	ENSES	54
All Other Larceny		25
Shoplifting		7
Theft From Buildin	g	9
Theft From Motor V	Vehicle	11
Theft of Motor Veh	icle Parts/Accessories	2
MOTOR VEHICLE THE	FT	4
Motor Vehicle The	ft	4
ARSON		1
Arson		1
COUNTERFEITING/FO	RGERY	2
Counterfeiting/For	gery	2
	GE/VANDALISM OF PROPERTY	40
Destruction/Dama	ge/Vandalism of Property	40
EXTORTION/BLACKM/		1
Extortion/Blackma	il	1
FRAUD OFFENSES		5
	windle/Confidence Game	5
DRUG/NARCOTIC OFF		17
Drug/Narcotic Viol		17
WEAPON LAW VIOLAT		3
Weapon I aw Viola	tions	2

# 2009

~	$\overline{}$	П	N	T	V
U	v	u	IN		I

AGENCY

### OFFENSE CATEGORY

OFFENSE

Lewisburg PD	TOTAL	118
SEX OFFENSES,	FORCIBLE	2
Forcible Fond	dling	2
ASSAULT OFFEN	SES	14
Aggravated A	Assault	1
Intimidation		2
Simple Assau	ult	11
BURGLARY/BREA	AKING & ENTERING	3
Burglary/Bre	aking & Entering	3
LARCENY/THEFT	OFFENSES	81
All Other Lare	ceny	10
Shoplifting		65
Theft From B	uilding	2
Theft From M	lotor Vehicle	4
COUNTERFEITING	G/FORGERY	2
Counterfeitin	g/Forgery	2
DESTRUCTION/DA	AMAGE/VANDALISM OF PROPERTY	1
Destruction/I	Damage/Vandalism of Property	1
<b>EMBEZZLEMENT</b>		1
Embezzleme	nt	1
FRAUD OFFENSE	S	9
False Pretens	ses/Swindle/Confidence Game	8
Impersonatio	on	1
DRUG/NARCOTIC	OFFENSES	5
Drug/Narcotic	c Violations	5

# 2009

$\overline{}$	$\overline{}$	П	N	_	<u></u>
U	U	u	IN		T

### AGENCY

### OFFENSE CATEGORY

OFFENSE

₋ewisburg SP	TOTAL	278
SEX OFFENSES, FORCI	BLE	6
Forcible Fondling		2
Forcible Rape		2
Forcible Sodomy		1
Sexual Assault With	An Object	1
SEX OFFENSES, NONFO	ORCIBLE	1
Statutory Rape		1
ASSAULT OFFENSES		53
Aggravated Assault		5
Intimidation		11
Simple Assault		37
ROBBERY		1
Robbery		1
<b>BURGLARY/BREAKING</b>	& ENTERING	27
Burglary/Breaking &	Entering	27
LARCENY/THEFT OFFEI	NSES	67
All Other Larceny		50
Shoplifting		11
Theft From Building		1
Theft From Motor Ve	ehicle	5
MOTOR VEHICLE THEFT	г	8
Motor Vehicle Theft		8
ARSON		1
Arson		1
COUNTERFEITING/FOR		15
Counterfeiting/Forge	ery	15
	E/VANDALISM OF PROPERTY	29
Destruction/Damage	/Vandalism of Property	29
EMBEZZLEMENT		7
Embezzlement		7
FRAUD OFFENSES		20
Credit Card/Automat		2
False Pretenses/Swi	ndle/Confidence Game	15
Impersonation		3
STOLEN PROPERTY OF		1
Stolen Property Offe	enses	1

# 2009

$\overline{}$	$\overline{}$	П	N	_	<u></u>
U	U	u	IN		T

AGENCY

### OFFENSE CATEGORY

OFFENSE

OFFENSE		
-	# OF	OFFENSES
DRUG/NARCOTIC OFFENSES		41
Drug/Narcotic Violations		41
<b>WEAPON LAW VIOLATIONS</b>		1
Weapon Law Violations		1
Rainelle SP T	TOTAL	105
ASSAULT OFFENSES		11
Aggravated Assault		1
Intimidation		1
Simple Assault		9
<b>BURGLARY/BREAKING &amp; ENTE</b>	RING	15
Burglary/Breaking & Entering	g	15
LARCENY/THEFT OFFENSES		41
All Other Larceny		26
Shoplifting		5
Theft From Building		1
Theft of Motor Vehicle Parts/	Accessories	9
MOTOR VEHICLE THEFT		3
Motor Vehicle Theft		3
COUNTERFEITING/FORGERY		1
Counterfeiting/Forgery		1
DESTRUCTION/DAMAGE/VAND		17
Destruction/Damage/Vandali	sm of Property	17
FRAUD OFFENSES	F	2
Credit Card/Automatic Teller		1
False Pretenses/Swindle/Co		1
STOLEN PROPERTY OFFENSE	S	1
Stolen Property Offenses		1
DRUG/NARCOTIC OFFENSES  Drug/Narcotic Violations		13
<u> </u>		13
WEAPON LAW VIOLATIONS Weapon Law Violations		1
weapon Law violations		1

# 2009

CO	LIN	ITV
CU	UIV	

AGENCY

### OFFENSE CATEGORY

OFFENSE

	# O	F OFFENSES
Ronceverte PD	TOTAL	51
ASSAULT OFFENSES		12
Aggravated Assault		4
Intimidation		4
Simple Assault		4
BURGLARY/BREAKING & EN	ITERING	3
Burglary/Breaking & Ente	ring	3
LARCENY/THEFT OFFENSES	3	13
All Other Larceny		4
Purse-snatching		8
Theft From Building		1
COUNTERFEITING/FORGER	Υ	1
Counterfeiting/Forgery		1
DESTRUCTION/DAMAGE/VA	NDALISM OF PROPERTY	<i>(</i> 9
Destruction/Damage/Van	dalism of Property	9
FRAUD OFFENSES		2
False Pretenses/Swindle/	Confidence Game	2
DRUG/NARCOTIC OFFENSE	S	10
Drug Equipment Violation	ns	2
Drug/Narcotic Violations		9
tf Greenbrier Co Drug	TOTAL	14
DRUG/NARCOTIC OFFENSE	S	13
Drug Equipment Violation	ns	1
Drug/Narcotic Violations		12
<b>WEAPON LAW VIOLATIONS</b>		1
Weapon Law Violations		1

# 2009

COUNTY				
AGENCY				
OFFE	NSE CATEGORY			
	OFFENSE			
			# OF OFFENSES	
White Sul	phur Springs PD	TOTAL	13	
Δ	SSAULT OFFENSES		9	
	Aggravated Assau	lt	2	
	Intimidation		1	
	Simple Assault		6	
	ESTRUCTION/DAMAG	GE/VANDALISM OF PROP	PERTY 1	
	Destruction/Damag	ge/Vandalism of Property	1	
0	RUG/NARCOTIC OFF	ENSES	2	
	Drug/Narcotic Viol	ations	2	
V	VEAPON LAW VIOLAT	TIONS	1	
	Weapon Law Viola	ntions	1	
Hampshire Cou	nty TOTAL		765	
DNR - 2 - I	Hampshire	TOTAL	1	
V	VEAPON LAW VIOLAT	TIONS	1	

**Weapon Law Violations** 

# 2009

	<b>-</b> V
COUNT	l T

### AGENCY

### OFFENSE CATEGORY

OFFENSE

Hampshire Co SO	TOTAL	348
SEX OFFENSES, FOR	CIBLE	2
Forcible Fondling		2
ASSAULT OFFENSES		101
Aggravated Assau	ılt	21
Intimidation		13
Simple Assault		70
ROBBERY		1
Robbery		1
BURGLARY/BREAKIN	G & ENTERING	60
Burglary/Breaking	& Entering	60
LARCENY/THEFT OFF	ENSES	79
All Other Larceny		33
Purse-snatching		1
Theft From Buildin	ng	26
Theft From Motor	Vehicle	22
Theft of Motor Vel	nicle Parts/Accessories	2
MOTOR VEHICLE THE	FT	5
Motor Vehicle The	eft	5
ARSON		4
Arson		4
COUNTERFEITING/FO	RGERY	4
Counterfeiting/For	rgery	4
DESTRUCTION/DAMA	GE/VANDALISM OF PROPERTY	47
Destruction/Dama	ge/Vandalism of Property	47
FRAUD OFFENSES		5
Credit Card/Auton	natic Teller Fraud	1
False Pretenses/S	windle/Confidence Game	4
STOLEN PROPERTY (	OFFENSES	1
Stolen Property O	ffenses	1
DRUG/NARCOTIC OF	FENSES	26
Drug/Narcotic Vio	lations	26
PORNOGRAPHY/OBS	CENE MATERIAL	1
Pornography/Obs	cene Material	1
WEAPON LAW VIOLA	TIONS	4
Weapon Law Viola	ations	4

# 2009

	<b>-</b> V
COUNT	l T

### AGENCY

### OFFENSE CATEGORY

OFFENSE

Romney SP	TOTAL	416
SEX	(OFFENSES, FORCIBLE	7
	Forcible Fondling	3
	Forcible Rape	2
	Forcible Sodomy	1
	Sexual Assault With An Object	1
ASS	SAULT OFFENSES	116
	Aggravated Assault	5
	Intimidation	37
	Simple Assault	75
KID	NAPING/ABDUCTION	1
	Kidnaping/Abduction	1
BUI	RGLARY/BREAKING & ENTERING	46
	Burglary/Breaking & Entering	46
LAF	RCENY/THEFT OFFENSES	83
	All Other Larceny	44
	Shoplifting	5
	Theft From Motor Vehicle	15
	Theft of Motor Vehicle Parts/Accessories	19
MO	TOR VEHICLE THEFT	7
	Motor Vehicle Theft	7
CO	UNTERFEITING/FORGERY	10
	Counterfeiting/Forgery	10
DES	STRUCTION/DAMAGE/VANDALISM OF PRO	OPERTY 75
	Destruction/Damage/Vandalism of Property	75
FRA	AUD OFFENSES	24
	False Pretenses/Swindle/Confidence Game	22
	Impersonation	1
	Wire Fraud	1
STO	DLEN PROPERTY OFFENSES	5
	Stolen Property Offenses	5
DRI	JG/NARCOTIC OFFENSES	33
	Drug/Narcotic Violations	33
POI	RNOGRAPHY/OBSCENE MATERIAL	1
	Pornography/Obscene Material	1
WE	APON LAW VIOLATIONS	7
	Weapon Law Violations	7

# 2009

COUNTY			
COUNTY			
AGENC	1		
C	FF	ENSE	CATEGOR
			OFFENSE

Hancock	County	TOTAL		987
На	ncock Co S	80	TOTAL	83
	ASS/	AULT OFFENSE	S	42
		Aggravated Ass	sault	6
		Intimidation		4
		Simple Assault		33
	BURG	GLARY/BREAK	ING & ENTERING	4
		Burglary/Break	ing & Entering	4
	LARC	CENY/THEFT O	FFENSES	7
		All Other Larce	ny	5
		Theft From Mot	or Vehicle	2
	MOTO	OR VEHICLE TI	HEFT	4
		Motor Vehicle T	Theft	4
	DEST	TRUCTION/DAN	MAGE/VANDALISM OF PROPERTY	6
		Destruction/Dar	mage/Vandalism of Property	6
	FRAU	JD OFFENSES		3
		Credit Card/Aut	tomatic Teller Fraud	1
		False Pretenses	s/Swindle/Confidence Game	2
	STOL	EN PROPERT	Y OFFENSES	3
		Stolen Property	Offenses	3
	DRU	G/NARCOTIC O		12
		Drug/Narcotic \	/iolations	12
	WEA	PON LAW VIOL		1
		Weapon Law Vi	iolations	1

# 2009

$\sim$	I IN	ITV
CU	יוטי	1 I I

AGENCY

### OFFENSE CATEGORY

OFFENSE

	#	OF OFFENSES
New Cumberland SP	TOTAL	54
SEX OFFENSES, FORCIB	LE	4
Forcible Fondling		2
Forcible Rape		2
ASSAULT OFFENSES		9
Aggravated Assault		5
Intimidation		2
Simple Assault		2
BURGLARY/BREAKING &	ENTERING	2
Burglary/Breaking & E	Entering	2
LARCENY/THEFT OFFEN	SES	14
All Other Larceny		4
Theft From Building		1
Theft of Motor Vehicle	Parts/Accessories	9
MOTOR VEHICLE THEFT		2
Motor Vehicle Theft		2
COUNTERFEITING/FORG	ERY	1
Counterfeiting/Forger	у	1
DESTRUCTION/DAMAGE/	VANDALISM OF PROPER	TY 4
Destruction/Damage/\	/andalism of Property	4
<b>EMBEZZLEMENT</b>		1
Embezzlement		1
FRAUD OFFENSES		9
False Pretenses/Swin	dle/Confidence Game	9
DRUG/NARCOTIC OFFEN	SES	8
Drug/Narcotic Violatio	ons	8
tf Hancock-Brooke Drug	TOTAL	30
DRUG/NARCOTIC OFFEN		30
Drug/Narcotic Violation	ons	30

# 2009

	<b>-</b> V
COUNT	l T

### AGENCY

### OFFENSE CATEGORY

OFFENSE

eirton PD	TOT	AL	820
SEX OF	FENSES, FORCIBLE		9
F	orcible Fondling		4
F	orcible Rape		2
F	orcible Sodomy		3
SEX OF	FENSES, NONFORCIBLE		2
S	tatutory Rape		2
ASSAU	LT OFFENSES		200
Α	ggravated Assault		14
In	timidation		3
S	imple Assault		183
ROBBE	RY		6
R	obbery		6
BURGL	ARY/BREAKING & ENTERIN	IG	25
В	urglary/Breaking & Entering		25
LARCE	NY/THEFT OFFENSES		208
Α	II Other Larceny		46
P	urse-snatching		2
S	hoplifting		122
T	heft From Building		13
TI	heft From Motor Vehicle		24
TI	heft of Motor Vehicle Parts/Acc	essories	1
MOTOR	VEHICLE THEFT		7
М	otor Vehicle Theft		7
COUNT	ERFEITING/FORGERY		18
С	ounterfeiting/Forgery		18
DESTRI	JCTION/DAMAGE/VANDALI	SM OF PROPERTY	119
D	estruction/Damage/Vandalism	of Property	119
EMBEZ	ZLEMENT		6
E	mbezzlement		6
FRAUD	OFFENSES		20
С	redit Card/Automatic Teller Fra	ud	6
Fa	alse Pretenses/Swindle/Confide	nce Game	14
STOLE	N PROPERTY OFFENSES		67
S	tolen Property Offenses		67
DRUG/N	NARCOTIC OFFENSES		125
D	rug Equipment Violations		1

# 

COUNTY			
AGE	NCY		
	OFFENSE CATEGO	RY	
	OFFENS	E	
			# OF OFFENSES
	Drug/Narcoti	c Violations	124
	<b>WEAPON LAW VI</b>	OLATIONS	8
	Weapon Law	Violations	8
Hardy	County TOTAL		487
DN	IR - 2 - Hardy	TOTAL	2
	WEAPON LAW VI	OLATIONS	2
	Weapon Law	Violations	2
На	rdy Co SO	TOTAL	70
	ASSAULT OFFEN	SES	30
	Aggravated A	Assault	10
	Intimidation		2
	Simple Assa	ult	18
	BURGLARY/BRE	AKING & ENTERING	9
	Burglary/Bre	aking & Entering	9
	LARCENY/THEFT	OFFENSES	13
	All Other Lar	ceny	13
	MOTOR VEHICLE		2
	Motor Vehicl		2
	COUNTERFEITING		1
	Counterfeitir		1
		AMAGE/VANDALISM OF PRO	·
		Damage/Vandalism of Property	7
	DRUG/NARCOTIC Drug/Narcoti		6
	WEAPON LAW VI		6 <b>2</b>
	WEAPON LAW VI		2

# 2009

	<b>-</b> V
COUNT	l T

### AGENCY

### OFFENSE CATEGORY

OFFENSE

oorefield PD	TOTAL	226
HOMICIDE OFFENS	SES	1
Murder and No	onnegligent Manslaughter	1
SEX OFFENSES, F	ORCIBLE	1
Forcible Rape		1
SEX OFFENSES, N	IONFORCIBLE	1
Statutory Rap	e	1
ASSAULT OFFENS	<del></del>	44
Aggravated As	ssault	4
Intimidation		10
Simple Assaul	lt	30
BURGLARY/BREA	KING & ENTERING	14
Burglary/Brea	king & Entering	14
LARCENY/THEFT	OFFENSES	71
All Other Larc	eny	17
Shoplifting		11
Theft From Bu	ıilding	27
Theft From Mo	otor Vehicle	11
Theft of Motor	· Vehicle Parts/Accessories	5
MOTOR VEHICLE	THEFT	4
Motor Vehicle	Theft	4
ARSON		1
Arson		1
COUNTERFEITING	/FORGERY	13
Counterfeiting	y/Forgery	13
DESTRUCTION/DA	MAGE/VANDALISM OF PROPERTY	27
Destruction/D	amage/Vandalism of Property	27
FRAUD OFFENSES	5	15
False Pretense	es/Swindle/Confidence Game	14
Impersonation	ı	1
STOLEN PROPERT	TY OFFENSES	2
Stolen Proper	ty Offenses	2
DRUG/NARCOTIC	OFFENSES	30
Drug/Narcotic	Violations	30
PORNOGRAPHY/O	BSCENE MATERIAL	1
Pornography/	Obscene Material	1
WEAPON LAW VIO	LATIONS	1

# 2009

$\overline{}$	$\overline{}$	П	N	_	<u></u>
U	U	u	IN		T

### AGENCY

### OFFENSE CATEGORY

OFFENSE

OFFENSE	
<u> </u>	# OF OFFENSES
Weapon Law Violations	1
Moorefield SP TOTAL	189
SEX OFFENSES, FORCIBLE	10
Forcible Fondling	3
Forcible Rape	6
Forcible Sodomy	1
ASSAULT OFFENSES	51
Aggravated Assault	10
Intimidation	12
Simple Assault	30
<b>BURGLARY/BREAKING &amp; ENTERING</b>	20
Burglary/Breaking & Entering	20
LARCENY/THEFT OFFENSES	29
All Other Larceny	17
Shoplifting	2
Theft From Motor Vehicle	5
Theft of Motor Vehicle Parts/Accessories	5
MOTOR VEHICLE THEFT	5
Motor Vehicle Theft	5
ARSON	1
Arson	1
COUNTERFEITING/FORGERY	4
Counterfeiting/Forgery	4
DESTRUCTION/DAMAGE/VANDALISM OF PROPE	RTY 26
Destruction/Damage/Vandalism of Property	26
FRAUD OFFENSES	18
False Pretenses/Swindle/Confidence Game	16
Impersonation	2
DRUG/NARCOTIC OFFENSES	20
Drug/Narcotic Violations	20
PORNOGRAPHY/OBSCENE MATERIAL	1
Pornography/Obscene Material	1
WEAPON LAW VIOLATIONS	3
Weapon Law Violations	3
rison County TOTAL	4389

# 2009

$\overline{}$	$\overline{}$	П	N	_	<u></u>
U	U	u	IN		T

### AGENCY

### OFFENSE CATEGORY

OFFENSE

ridgeport PD	TOTAL	565
SEX OFFENSES, FO	RCIBLE	6
Forcible Fondli	ng	4
Sexual Assault	With An Object	2
ASSAULT OFFENSE	ES	64
Aggravated Ass	sault	8
Intimidation		8
Simple Assault		48
ROBBERY		4
Robbery		4
BURGLARY/BREAK	ING & ENTERING	36
Burglary/Breaki	ing & Entering	36
LARCENY/THEFT O	FFENSES	288
All Other Larce	ny	69
Purse-snatching	g	8
Shoplifting		137
Theft From Buil	ding	14
Theft From Coi	n Operated Machine or Device	7
Theft From Mot	or Vehicle	46
Theft of Motor \	/ehicle Parts/Accessories	7
MOTOR VEHICLE TI	HEFT	4
Motor Vehicle T	heft	4
ARSON		2
Arson		2
COUNTERFEITING/I	FORGERY	11
Counterfeiting/l	Forgery	11
DESTRUCTION/DAN	MAGE/VANDALISM OF PROPERTY	69
Destruction/Dar	mage/Vandalism of Property	69
<b>EMBEZZLEMENT</b>		3
Embezzlement		3
FRAUD OFFENSES		41
Credit Card/Aut	omatic Teller Fraud	19
False Pretenses	s/Swindle/Confidence Game	20
Impersonation		2
STOLEN PROPERTY	Y OFFENSES	1
Stolon Property	Offenses	

# 2009

1

3

AGENCY OFFENSE CATEGORY	
OFFENSE	# OF OFFENSES
DRUG/NARCOTIC OFFENSES  Drug Equipment Violations	<b>31</b> 1
Drug/Narcotic Violations	31
PORNOGRAPHY/OBSCENE MATERIAL	1
Pornography/Obscene Material	1

**WEAPON LAW VIOLATIONS** 

**Weapon Law Violations** 

# 2009

$\sim$	ITV
	1 T T
$\overline{}$	 

### AGENCY

### OFFENSE CATEGORY

OFFENSE

ridgeport SP	TOTAL	498
SEX OFFENSES, F	ORCIBLE	9
Forcible Fondl	ing	3
Forcible Rape		3
Sexual Assaul	t With An Object	3
ASSAULT OFFENS	ES	118
Aggravated As	sault	12
Intimidation		13
Simple Assaul	t	93
KIDNAPING/ABDU	CTION	1
Kidnaping/Abo	luction	1
BURGLARY/BREAK	KING & ENTERING	55
Burglary/Breal	king & Entering	55
LARCENY/THEFT (	OFFENSES	154
All Other Larce	eny	85
Shoplifting		3
Theft From Bu	ilding	4
Theft From Mo	otor Vehicle	15
Theft of Motor	Vehicle Parts/Accessories	47
MOTOR VEHICLE 1	THEFT	27
Motor Vehicle	Theft	27
ARSON		2
Arson		2
COUNTERFEITING	/FORGERY	16
Counterfeiting	/Forgery	16
DESTRUCTION/DA	MAGE/VANDALISM OF PROPERTY	82
Destruction/Da	amage/Vandalism of Property	82
<b>EMBEZZLEMENT</b>		1
Embezzlement	İ	1
FRAUD OFFENSES		7
	es/Swindle/Confidence Game	4
Impersonation		2
Wire Fraud		1
DRUG/NARCOTIC (	OFFENSES	24
Drug Equipme	nt Violations	1
Drug/Narcotic	Violations	22

### 2009

# AGENCY OFFENSE CATEGORY OFFENSE # OF OFFENSES WEAPON LAW VIOLATIONS Weapon Law Violations 2

# 2009

$\sim$	I IN	ITV
CU	יוטי	1 I I

### AGENCY

### OFFENSE CATEGORY

### OFFENSE

Clarksburg PD	TOTAL	2,026
SEX OFFENSES, FO	PRCIBLE	23
Forcible Fondli	ng	8
Forcible Rape		11
Sexual Assault	With An Object	5
SEX OFFENSES, NO	ONFORCIBLE	2
Incest		2
ASSAULT OFFENSE	ES	559
Aggravated Ass	sault	66
Intimidation		43
Simple Assault		457
KIDNAPING/ABDUC	TION	1
Kidnaping/Abd	uction	1
ROBBERY		17
Robbery		17
BURGLARY/BREAK		127
Burglary/Break	ing & Entering	127
LARCENY/THEFT O	FFENSES	722
All Other Larce	ny	389
Shoplifting		318
Theft From Mot	or Vehicle	17
MOTOR VEHICLE T	HEFT	29
Motor Vehicle T	Theft Theft	29
ARSON		14
Arson		14
COUNTERFEITING/I	FORGERY	32
Counterfeiting/	Forgery	32
DESTRUCTION/DAM	MAGE/VANDALISM OF PROPERTY	314
Destruction/Da	mage/Vandalism of Property	314
<b>EMBEZZLEMENT</b>		6
Embezzlement		6
FRAUD OFFENSES		97
Credit Card/Aut	tomatic Teller Fraud	28
False Pretenses	s/Swindle/Confidence Game	62
Impersonation		6
Wire Fraud		1
STOLEN PROPERT	Y OFFENSES	4

### 2009

# AGENCY OFFENSE CATEGORY OFFENSE # OF OFFENSES Stolen Property Offenses 4 DRUG/NARCOTIC OFFENSES 63 Drug/Narcotic Violations 63 WEAPON LAW VIOLATIONS Weapon Law Violations 6

# 2009

~	$\overline{}$	П	N	T	V
U	v	u	IN		I

### AGENCY

### OFFENSE CATEGORY

OFFENSE

Harrison Co SO	TOTAL	887
HOMICIDE OFFEN	SES	2
Murder and No	onnegligent Manslaughter	2
SEX OFFENSES, F	ORCIBLE	19
Forcible Fond	ling	7
Forcible Sodo	my	3
Sexual Assaul	t With An Object	9
ASSAULT OFFENS	SES	209
Aggravated As	ssault	53
Intimidation		8
Simple Assaul	lt	151
ROBBERY		6
Robbery		6
BURGLARY/BREA	KING & ENTERING	110
Burglary/Brea	king & Entering	110
LARCENY/THEFT	OFFENSES	255
All Other Larc	eny	243
Shoplifting		6
Theft From Mo	otor Vehicle	9
MOTOR VEHICLE	THEFT	19
Motor Vehicle	Theft	19
ARSON		3
Arson		3
COUNTERFEITING	/FORGERY	13
Counterfeiting	/Forgery	13
DESTRUCTION/DA	MAGE/VANDALISM OF PROPERTY	133
Destruction/Da	amage/Vandalism of Property	133
<b>EMBEZZLEMENT</b>		1
Embezzlemen		1
FRAUD OFFENSES		47
Credit Card/A	utomatic Teller Fraud	13
False Pretense	es/Swindle/Confidence Game	30
Impersonation	1	4
STOLEN PROPERT		8
Stolen Proper	ty Offenses	8
DRUG/NARCOTIC	OFFENSES	54
Drug/Narcotic	Violations	54

# 2009

AGENCY OFFENSE CATEGORY		
OFFENSE		# OF OFFFNOR
		# OF OFFENSES
WEAPON LAW VIOLATION	S	2
Weapon Law Violations		2
Lumberport PD	TOTAL	9
ASSAULT OFFENSES		4
Intimidation		2
Simple Assault		2
LARCENY/THEFT OFFENS	ES	3
All Other Larceny		3
DESTRUCTION/DAMAGE/V	ANDALISM OF P	ROPERTY 2

**Destruction/Damage/Vandalism of Property** 

# 2009

~	$\overline{}$	П	N	T	V
U	v	u	IN		I

### AGENCY

### OFFENSE CATEGORY

OFFENSE

Nutter Fort PD	TOTAL	116
ASSAULT OFFENSES	6	23
Aggravated Assa	ult	9
Intimidation		1
Simple Assault		13
ROBBERY		2
Robbery		2
BURGLARY/BREAKII	NG & ENTERING	8
Burglary/Breakin	g & Entering	8
LARCENY/THEFT OF	FENSES	45
All Other Larcen	y	29
Shoplifting		8
Theft From Build	ing	2
Theft From Moto	r Vehicle	5
Theft of Motor Ve	ehicle Parts/Accessories	1
MOTOR VEHICLE TH	EFT	4
Motor Vehicle Th	eft	4
ARSON		1
Arson		1
COUNTERFEITING/F	ORGERY	1
Counterfeiting/F	orgery	1
DESTRUCTION/DAM	AGE/VANDALISM OF PROPERTY	25
Destruction/Dam	age/Vandalism of Property	25
FRAUD OFFENSES		4
False Pretenses/	Swindle/Confidence Game	3
Impersonation		1
DRUG/NARCOTIC OF	FENSES	3
Drug/Narcotic Vi	olations	3

# 2009

$\overline{}$	$\overline{}$	П	N	_	<u></u>
U	U	u	IN		T

AGENCY

### OFFENSE CATEGORY

OFFENSE

Salem PD	TOTAL	68
SEX OFFENSES,	FORCIBLE	2
Forcible For	ndling	2
ASSAULT OFFEN	ISES	23
Aggravated	Assault	5
Intimidation		1
Simple Assa	nult	17
BURGLARY/BRE	AKING & ENTERING	8
Burglary/Bre	eaking & Entering	8
LARCENY/THEFT	T OFFENSES	19
All Other La	rceny	16
Shoplifting		1
Theft From I	Building	1
Theft From I	Motor Vehicle	1
ARSON		1
Arson		1
COUNTERFEITIN	G/FORGERY	1
Counterfeiti	ng/Forgery	1
DESTRUCTION/D	DAMAGE/VANDALISM OF PROPER	RTY 10
Destruction	Damage/Vandalism of Property	10
FRAUD OFFENSI	ES	1
False Preter	ses/Swindle/Confidence Game	1
STOLEN PROPE	RTY OFFENSES	1
Stolen Prop	erty Offenses	1
PORNOGRAPHY	OBSCENE MATERIAL	1
Pornograph	y/Obscene Material	1
WEAPON LAW V		1
Weapon Lav	v Violations	1

### 2009

~	$\overline{}$	П	N	T	V
U	v	u	IN		I

### **AGENCY**

### OFFENSE CATEGORY

**OFFENSE** 

### # OF OFFENSES Shinnston PD **TOTAL** 90 **ASSAULT OFFENSES** 35 **Aggravated Assault** 5 Intimidation 8 Simple Assault 22 **ROBBERY** Robbery **BURGLARY/BREAKING & ENTERING Burglary/Breaking & Entering** 3 LARCENY/THEFT OFFENSES 16 **All Other Larceny Shoplifting Theft From Motor Vehicle MOTOR VEHICLE THEFT Motor Vehicle Theft** 2 **DESTRUCTION/DAMAGE/VANDALISM OF PROPERTY** 2 **Destruction/Damage/Vandalism of Property** 2 **FRAUD OFFENSES** 8 False Pretenses/Swindle/Confidence Game 8 **DRUG/NARCOTIC OFFENSES** 23 **Drug/Narcotic Violations** 23 Stonewood PD **TOTAL 17 ASSAULT OFFENSES** 10 Intimidation 1 Simple Assault **BURGLARY/BREAKING & ENTERING Burglary/Breaking & Entering** LARCENY/THEFT OFFENSES Theft From Building **Theft From Motor Vehicle DESTRUCTION/DAMAGE/VANDALISM OF PROPERTY** 2 Destruction/Damage/Vandalism of Property

# 

COUNTY			
AGEI	NCY		
	OFFENSE CATEGOR	V	
		<u></u>	
	OFFENSE		
			# OF OFFENSES
		ı	
tf H	Harrison Co Drug & Vio	Crime TOTAL	113
	FRAUD OFFENSES	<u> </u>	3
	False Pretense	es/Swindle/Confidence Game	3
	DRUG/NARCOTIC (	OFFENSES	110
	Drug/Narcotic	Violations	110
Jackson	County TOTAL		562
Jac	ckson Co SO	TOTAL	95
	SEX OFFENSES, F		1
	Forcible Fondl		1
	ASSAULT OFFENS	ES	40
	Aggravated As	ssault	3
	Simple Assaul	t	38
	BURGLARY/BREAI	KING & ENTERING	7
	Burglary/Breal	king & Entering	7
	LARCENY/THEFT (	OFFENSES	31
	All Other Larce	eny	10
	Shoplifting		2
	Theft From Bu	ilding	21
	MOTOR VEHICLE 1	THEFT	10
	Motor Vehicle	Theft	10
	DESTRUCTION/DA	MAGE/VANDALISM OF PROPE	RTY 1
	Destruction/Da	amage/Vandalism of Property	1
	DRUG/NARCOTIC (	OFFENSES	1
	Drug/Narcotic	Violations	1
	<b>WEAPON LAW VIO</b>	LATIONS	1
	Weapon Law \	/iolations	1

# 2009

~	$\overline{}$	П	N	T	V
U	v	u	IN		I

### AGENCY

### OFFENSE CATEGORY

OFFENSE

Ravenswood	PD	TOTAL	104	
ASSA	AULT OFFENSES		- 2	28
	Aggravated Assault			7
	Intimidation			4
	Simple Assault			17
BUR	GLARY/BREAKING 8	& ENTERING	1	16
	Burglary/Breaking &	Entering		16
LAR	CENY/THEFT OFFEN	ISES	2	24
	All Other Larceny			7
	Shoplifting			9
	Theft From Building			2
	Theft From Coin Ope	rated Machine or Device		1
	Theft From Motor Vel	hicle		5
MOT	OR VEHICLE THEFT	•		4
	Motor Vehicle Theft			4
COU	NTERFEITING/FORG	BERY		5
	Counterfeiting/Forge	ry		5
DES	TRUCTION/DAMAGE	/VANDALISM OF PROPERTY	1	14
	Destruction/Damage/	Vandalism of Property		14
EMB	EZZLEMENT			1
	Embezzlement			1
FRAI	JD OFFENSES			2
	False Pretenses/Swir	ndle/Confidence Game		2
DRU	G/NARCOTIC OFFEN	NSES		8
	Drug/Narcotic Violati	ons		8
WEA	PON LAW VIOLATIO	ONS		2
	Weapon Law Violatio	ns		2

# 2009

	v
COUNT	1

AGENCY

### OFFENSE CATEGORY

OFFENSE

Ripley PD	TOTAL	161
ASSAULT OFFE	NSES	29
Aggravated	d Assault	2
Intimidatio	n	6
Simple Ass	sault	21
KIDNAPING/AB	DUCTION	1
Kidnaping/	'Abduction	1
ROBBERY		2
Robbery		2
BURGLARY/BR	EAKING & ENTERING	8
Burglary/B	reaking & Entering	8
LARCENY/THEF	T OFFENSES	71
All Other L	arceny	33
Pocket-pic	king	1
Purse-snat	ching	6
Shoplifting	ı	2
Theft From	Building	5
Theft From	Motor Vehicle	17
Theft of Mo	otor Vehicle Parts/Accessories	7
MOTOR VEHICL	E THEFT	2
Motor Vehi	cle Theft	2
COUNTERFEITI	NG/FORGERY	7
Counterfei	ting/Forgery	7
DESTRUCTION	DAMAGE/VANDALISM OF PROPERTY	24
Destruction	n/Damage/Vandalism of Property	24
EMBEZZLEMEN	IT	1
Embezzlen	nent	1
FRAUD OFFENS	SES	5
Credit Card	d/Automatic Teller Fraud	4
False Prete	enses/Swindle/Confidence Game	1
DRUG/NARCOT	IC OFFENSES	11
Drug/Narce	otic Violations	11

# 2009

$\overline{}$	$\overline{}$	П	N	_	<u></u>
U	U	u	IN		T

### AGENCY

### OFFENSE CATEGORY

OFFENSE

Ripley SP	TOTA	<u>L</u> 2	02
5	EX OFFENSES, FORCIBLE		2
	Forcible Fondling		
	Forcible Rape		
A	SSAULT OFFENSES		4
	Aggravated Assault		;
	Intimidation		2
	Simple Assault		1
K	IDNAPING/ABDUCTION		
	Kidnaping/Abduction		
E	URGLARY/BREAKING & ENTERING		28
	Burglary/Breaking & Entering		28
L	ARCENY/THEFT OFFENSES		43
	All Other Larceny		20
	Purse-snatching		•
	Shoplifting		
	Theft From Motor Vehicle		
	Theft of Motor Vehicle Parts/Acces	sories	,
N	OTOR VEHICLE THEFT		10
	Motor Vehicle Theft		10
C	OUNTERFEITING/FORGERY		3
	Counterfeiting/Forgery		;
	ESTRUCTION/DAMAGE/VANDALIS	M OF PROPERTY	29
	Destruction/Damage/Vandalism of	Property	29
E	MBEZZLEMENT		
	Embezzlement		
F	RAUD OFFENSES		7
	Credit Card/Automatic Teller Frauc	I	:
	False Pretenses/Swindle/Confiden	ce Game	
	Impersonation		
S	TOLEN PROPERTY OFFENSES		2
	Stolen Property Offenses		:
	RUG/NARCOTIC OFFENSES		3
	<b>Drug/Narcotic Violations</b>		3
on Cou	nty TOTAL		2351

# 2009

	<b>-</b> V
COUNT	l T

### AGENCY

### OFFENSE CATEGORY

OFFENSE

Charles Town PD	TOTAL	248
ASSAULT OFFENSES	<u></u>	50
Aggravated Assa	ult	7
Simple Assault		43
ROBBERY		1
Robbery		1
BURGLARY/BREAKIN	NG & ENTERING	23
Burglary/Breakin	g & Entering	23
LARCENY/THEFT OF		82
All Other Larceny	<i>'</i>	37
Pocket-picking		1
Purse-snatching		3
Shoplifting		3
Theft From Build	ing	5
Theft From Coin	Operated Machine or Device	2
Theft From Motor	r Vehicle	26
Theft of Motor Ve	hicle Parts/Accessories	5
MOTOR VEHICLE TH	EFT	8
Motor Vehicle Th	eft	8
COUNTERFEITING/FO	ORGERY	10
Counterfeiting/Fo	orgery	10
DESTRUCTION/DAMA	AGE/VANDALISM OF PROPERTY	38
Destruction/Dam	age/Vandalism of Property	38
FRAUD OFFENSES		4
False Pretenses/	Swindle/Confidence Game	3
Impersonation		1
DRUG/NARCOTIC OF	FENSES	32
Drug/Narcotic Vid	olations	32
DNR - 2 - Jefferson	TOTAL	4
BURGLARY/BREAKIN	NG & ENTERING	1
Burglary/Breakin	g & Entering	1
DRUG/NARCOTIC OF		1
Drug/Narcotic Vi	olations	1
WEAPON LAW VIOLA		2
Weapon Law Vio	lations	2

# 2009

$\sim$	I IN	ITV
CU	יוטי	1 I I

### AGENCY

### OFFENSE CATEGORY

OFFENSE

Harpers Ferry PD	TOTAL	63
ASSAULT OFFENSE	ES	21
Aggravated Ass	sault	1
Intimidation		1
Simple Assault		19
KIDNAPING/ABDUC	TION	1
Kidnaping/Abd	uction	1
ROBBERY		1
Robbery		1
BURGLARY/BREAK	ING & ENTERING	2
Burglary/Break	ing & Entering	2
LARCENY/THEFT O	FFENSES	10
All Other Larce	ny	7
Theft From Buil	ding	1
Theft From Mot	or Vehicle	2
MOTOR VEHICLE T	HEFT	1
Motor Vehicle 1	heft	1
DESTRUCTION/DAM	MAGE/VANDALISM OF PROPERTY	3
Destruction/Da	mage/Vandalism of Property	3
FRAUD OFFENSES		1
False Pretenses	s/Swindle/Confidence Game	1
DRUG/NARCOTIC O	FFENSES	20
Drug/Narcotic \	/iolations	20
PORNOGRAPHY/OF	SSCENE MATERIAL	3
Pornography/O	bscene Material	3

# 2009

$\overline{}$	$\overline{}$	П	N	_	<u></u>
U	U	u	IN		T

### AGENCY

### OFFENSE CATEGORY

OFFENSE

efferson Co SO	TOTAL	921
SEX OFFENSES, FO	RCIBLE	8
Forcible Fondlin	g	5
Sexual Assault V	Vith An Object	3
ASSAULT OFFENSE	S	183
Aggravated Assa	ault	33
Intimidation		28
Simple Assault		122
KIDNAPING/ABDUCT	TION	1
Kidnaping/Abdu	ction	1
ROBBERY		10
Robbery		10
<b>BURGLARY/BREAKI</b>	NG & ENTERING	134
Burglary/Breakir	ng & Entering	134
LARCENY/THEFT OF	FENSES	330
All Other Larcen	у	187
Pocket-picking		1
Shoplifting		32
Theft From Build	ling	42
Theft From Coin	Operated Machine or Device	1
Theft From Moto	r Vehicle	65
Theft of Motor V	ehicle Parts/Accessories	2
MOTOR VEHICLE TH	IEFT	20
Motor Vehicle Th	neft	20
ARSON		5
Arson		5
COUNTERFEITING/F	ORGERY	10
Counterfeiting/F	orgery	10
DESTRUCTION/DAM	AGE/VANDALISM OF PROPERTY	143
Destruction/Dam	nage/Vandalism of Property	143
<b>EMBEZZLEMENT</b>		3
Embezzlement		3
FRAUD OFFENSES		39
False Pretenses	/Swindle/Confidence Game	32
Impersonation		7
STOLEN PROPERTY	OFFENSES	7
Stolen Property	Offenses	7

### 2009

# AGENCY OFFENSE CATEGORY OFFENSE # OF OFFENSES DRUG/NARCOTIC OFFENSES Drug/Narcotic Violations 26 WEAPON LAW VIOLATIONS Weapon Law Violations 2

# 2009

	<b>-</b> V
COUNT	l T

### AGENCY

### OFFENSE CATEGORY

OFFENSE

Kearneysville SP	TOTAL	602
SEX OFFENSES, FO	ORCIBLE	9
Forcible Fondl	ing	5
Sexual Assault	: With An Object	4
ASSAULT OFFENS	ES	100
Aggravated As	sault	19
Intimidation		16
Simple Assault	t	66
KIDNAPING/ABDUC	CTION	1
Kidnaping/Abd	luction	1
ROBBERY		1
Robbery		1
BURGLARY/BREAK	KING & ENTERING	40
Burglary/Break	king & Entering	40
LARCENY/THEFT C		188
All Other Larce	eny	24
Shoplifting		56
Theft From Bui	ilding	46
Theft From Co	in Operated Machine or Device	2
Theft From Mo	tor Vehicle	40
Theft of Motor	Vehicle Parts/Accessories	20
MOTOR VEHICLE T	HEFT	30
Motor Vehicle	Theft	30
ARSON		1
Arson		1
COUNTERFEITING/	FORGERY	13
Counterfeiting	<u> </u>	13
	MAGE/VANDALISM OF PROPERTY	63
	mage/Vandalism of Property	63
EMBEZZLEMENT		6
Embezzlement		6
FRAUD OFFENSES		47
	tomatic Teller Fraud	15
False Pretense	s/Swindle/Confidence Game	28
Impersonation		6
STOLEN PROPERT		6
Stolen Property	y Offenses	6

# 

AGENCY  OFFENSE CATEGORY  OFFENSE	
	# OF OFFENSES
DRUG/NARCOTIC OFFENSES	87
Drug/Narcotic Violations	87
<b>WEAPON LAW VIOLATIONS</b>	7
Weapon Law Violations	7

# 2009

	<b>-</b> V
COUNT	l T

### AGENCY

### OFFENSE CATEGORY

OFFENSE

Ranson	PD	TOTAL	388
	SEX OFFENSES, FORCIBLE		5
	Forcible Fondling		1
	Forcible Rape		2
	Sexual Assault With An Obje	ect	2
	ASSAULT OFFENSES		85
	Aggravated Assault		1
	Intimidation		14
	Simple Assault		70
	<b>BURGLARY/BREAKING &amp; ENTE</b>	ERING	23
	Burglary/Breaking & Enterin	g	23
	LARCENY/THEFT OFFENSES		114
	All Other Larceny		77
	Shoplifting		28
	Theft From Motor Vehicle		8
	Theft of Motor Vehicle Parts	/Accessories	1
	MOTOR VEHICLE THEFT		8
	Motor Vehicle Theft		8
	ARSON		4
	Arson		4
	COUNTERFEITING/FORGERY		15
	Counterfeiting/Forgery		15
	DESTRUCTION/DAMAGE/VAND	ALISM OF PROPERTY	62
	Destruction/Damage/Vandal	ism of Property	62
	EMBEZZLEMENT		8
	Embezzlement		8
	FRAUD OFFENSES		17
	False Pretenses/Swindle/Co	nfidence Game	14
	Impersonation		2
	Wire Fraud		1
	STOLEN PROPERTY OFFENSE	S	6
	Stolen Property Offenses		6
	DRUG/NARCOTIC OFFENSES		38
	Drug/Narcotic Violations		38
	PORNOGRAPHY/OBSCENE MA	TERIAL	1
	Pornography/Obscene Mate	rial	1
	WEAPON I AW VIOLATIONS		2

# 2009

		м	_	~
	u	N		T.

AGENCY

### OFFENSE CATEGORY

OFFENSE

	# C	F OFFENSES	
Weapon Law Violation	ons	2	
Shepherd University	TOTAL	105	
SEX OFFENSES, FORCI	BLE	1	
Forcible Fondling		1	
ASSAULT OFFENSES		12	
Aggravated Assault		2	
Intimidation		3	
Simple Assault		7	
BURGLARY/BREAKING	& ENTERING	4	
Burglary/Breaking &	Entering	4	
LARCENY/THEFT OFFE	NSES	51	
All Other Larceny		45	
Theft From Building		4	
Theft From Motor Ve	hicle	2	
MOTOR VEHICLE THEF	г	1	
Motor Vehicle Theft		1	
DESTRUCTION/DAMAGI	E/VANDALISM OF PROPERT	Y 29	
Destruction/Damage	/Vandalism of Property	29	
STOLEN PROPERTY OF	FENSES	1	
Stolen Property Offe	nses	1	
DRUG/NARCOTIC OFFE	NSES	6	
Drug/Narcotic Violat	ions	6	

# 2009

AGENCY  OFFENSE CATEGORY  OFFENSE		# OF OFFENSES
Shepherdstown PD	TOTAL	20
ASSAULT OFFENSES		4
Simple Assault		4
BURGLARY/BREAKING	& ENTERING	3
Burglary/Breaking &	Entering	3
LARCENY/THEFT OFFEN	ISES	3
All Other Larceny		3
MOTOR VEHICLE THEFT	•	1
Motor Vehicle Theft		1
COUNTERFEITING/FORG	SERY	1
Counterfeiting/Forge	ry	1
DESTRUCTION/DAMAGE	/VANDALISM OF PROP	ERTY 7
Destruction/Damage/	Vandalism of Property	7
FRAUD OFFENSES		1
False Pretenses/Swii	ndle/Confidence Game	1
KANAWHA County TOTAL		17251

**TOTAL** 

**BCI - SO Charleston** 

**DRUG/NARCOTIC OFFENSES** 

**Drug/Narcotic Violations** 

**56** 

56

56

# 2009

	<b>-</b> V
COUNT	l T

### AGENCY

### OFFENSE CATEGORY

OFFENSE

harleston PD	TOTAL	6,268
HOMICIDE OFFENS	SES	6
Murder and No	onnegligent Manslaughter	6
SEX OFFENSES, F	ORCIBLE	72
Forcible Fondl	ling	23
Forcible Rape		18
Forcible Sodo	my	15
Sexual Assaul	t With An Object	16
SEX OFFENSES, N	ONFORCIBLE	2
Statutory Rape	9	2
<b>ASSAULT OFFENS</b>	ES	1,570
Aggravated As	sault	308
Intimidation		231
Simple Assaul	t	1,088
KIDNAPING/ABDU	CTION	23
Kidnaping/Abo	luction	23
ROBBERY		128
Robbery		128
BURGLARY/BREAK	KING & ENTERING	654
Burglary/Breal	king & Entering	654
LARCENY/THEFT (	OFFENSES	1,871
All Other Larce	eny	852
Purse-snatchii	ng	2
Shoplifting		606
Theft From Co	in Operated Machine or Device	1
Theft From Mo	otor Vehicle	412
Theft of Motor	Vehicle Parts/Accessories	7
MOTOR VEHICLE 1	THEFT	186
Motor Vehicle	Theft	186
ARSON		16
Arson		16
COUNTERFEITING	/FORGERY	120
Counterfeiting	/Forgery	120
DESTRUCTION/DA	MAGE/VANDALISM OF PROPERTY	667
Destruction/Da	amage/Vandalism of Property	667
<b>EMBEZZLEMENT</b>		48
Embezzlement		48

# 2009

$\overline{}$	$\overline{}$	П	N	_	<u></u>
U	U	u	IN		T

AGENCY

### OFFENSE CATEGORY

OFFENSE

	# OF OFFENSES	
FRAUD OFFENSES	259	
Credit Card/Automatic Teller Fraud	172	
False Pretenses/Swindle/Confidence Game	59	
Impersonation	32	
Wire Fraud	1	
STOLEN PROPERTY OFFENSES	38	
Stolen Property Offenses	38	
DRUG/NARCOTIC OFFENSES	439	
Drug Equipment Violations	6	
Drug/Narcotic Violations	435	
PROSTITUTION OFFENSES	28	
Assisting or Promoting Prostitution	19	
Prostitution	10	
WEAPON LAW VIOLATIONS	67	
Weapon Law Violations	67	
DNR - 5 - Kanawha TOTAL	8	
STOLEN PROPERTY OFFENSES	2	
Stolen Property Offenses	2	
DRUG/NARCOTIC OFFENSES	3	
Drug Equipment Violations	1	
Drug/Narcotic Violations	3	
WEAPON LAW VIOLATIONS	2	
Weapon Law Violations	2	

# 2009

$\sim$	I IN	ITV
UU	יוטי	1 I I

### AGENCY

### OFFENSE CATEGORY

OFFENSE

unbar	PD TO	OTAL	548
	SEX OFFENSES, FORCIBLE		1
	Forcible Rape		1
	ASSAULT OFFENSES		118
	Aggravated Assault		10
	Intimidation		Ę
	Simple Assault		104
	KIDNAPING/ABDUCTION		3
	Kidnaping/Abduction		3
	ROBBERY		•
	Robbery		6
	<b>BURGLARY/BREAKING &amp; ENTER</b>	RING	48
	Burglary/Breaking & Entering		48
	LARCENY/THEFT OFFENSES		128
	All Other Larceny		62
	Shoplifting		15
	Theft From Building		8
	Theft From Motor Vehicle		42
	Theft of Motor Vehicle Parts/A	ccessories	2
	MOTOR VEHICLE THEFT		<b>2</b> 1
	Motor Vehicle Theft		2
	ARSON		5
	Arson		
	COUNTERFEITING/FORGERY		16
	Counterfeiting/Forgery		16
	DESTRUCTION/DAMAGE/VANDA	LISM OF PROPERTY	97
	Destruction/Damage/Vandalis	m of Property	97
	EMBEZZLEMENT		3
	Embezzlement		3
	FRAUD OFFENSES		15
	Credit Card/Automatic Teller F		8
	False Pretenses/Swindle/Conf	idence Game	(
	Impersonation		2
	STOLEN PROPERTY OFFENSES		8
	Stolen Property Offenses		8
	DRUG/NARCOTIC OFFENSES		65
	Drug Equipment Violations		3

### 2009

### COUNTY **AGENCY** OFFENSE CATEGORY OFFENSE # OF OFFENSES **Drug/Narcotic Violations** 63 PORNOGRAPHY/OBSCENE MATERIAL 2 Pornography/Obscene Material 2 **WEAPON LAW VIOLATIONS** 8 **Weapon Law Violations** 8 **TOTAL East Bank PD** LARCENY/THEFT OFFENSES **All Other Larceny** Kanawha Co Parks **TOTAL**

LARCENY/THEFT OFFENSES
Theft From Motor Vehicle

# 2009

	<b>-</b> V
COUNT	l T

### AGENCY

### OFFENSE CATEGORY

OFFENSE

nawha Co SO	TOTAL	4,757
HOMICIDE OFFENSES	8	8
Murder and Nonn	egligent Manslaughter	8
SEX OFFENSES, FOR	CIBLE	64
Forcible Fondling	l	32
Forcible Rape		8
Forcible Sodomy		3
Sexual Assault W	ith An Object	21
SEX OFFENSES, NON	IFORCIBLE	4
Incest		1
Statutory Rape		3
ASSAULT OFFENSES		1,754
Aggravated Assa	ult	196
Intimidation		82
Simple Assault		1,504
KIDNAPING/ABDUCTI	ON	4
Kidnaping/Abduc	tion	4
ROBBERY		41
Robbery		41
BURGLARY/BREAKIN	IG & ENTERING	560
Burglary/Breaking	g & Entering	560
LARCENY/THEFT OF	FENSES	777
All Other Larceny		492
Shoplifting		54
Theft From Buildi	ng	16
Theft From Coin (	Operated Machine or Device	2
Theft From Motor	Vehicle	213
Theft of Motor Ve	hicle Parts/Accessories	3
MOTOR VEHICLE THE	<b>EFT</b>	122
Motor Vehicle The	eft	122
ARSON		30
Arson		30
COUNTERFEITING/FO	DRGERY	64
Counterfeiting/Fo	rgery	64
DESTRUCTION/DAMA	GE/VANDALISM OF PROPERTY	601
Destruction/Dama	age/Vandalism of Property	601

# 2009

$\sim$	ITV
	1 T T
$\overline{}$	 

### AGENCY

### OFFENSE CATEGORY

OFFENSE

		# OF OFFENSES	
	EMBEZZLEMENT	10	
	Embezzlement	10	
	FRAUD OFFENSES	87	
	Credit Card/Automatic Teller Fraud	44	
	False Pretenses/Swindle/Confidence Game	40	
	Impersonation	4	
	Wire Fraud	2	
	STOLEN PROPERTY OFFENSES	70	
	Stolen Property Offenses	70	
	DRUG/NARCOTIC OFFENSES	393	
	Drug Equipment Violations	60	
	Drug/Narcotic Violations	360	
	PORNOGRAPHY/OBSCENE MATERIAL	12	
	Pornography/Obscene Material	12	
	PROSTITUTION OFFENSES	1	
	Prostitution	1	
	WEAPON LAW VIOLATIONS	94	
	Weapon Law Violations	94	
Marmet	PD TOTAL	19	
	BURGLARY/BREAKING & ENTERING	5	
	Burglary/Breaking & Entering	5	
	LARCENY/THEFT OFFENSES	13	
	All Other Larceny	5	
	Shoplifting	1	
	Theft From Building	3	
	Theft From Motor Vehicle	4	
	MOTOR VEHICLE THEFT	1	
	Motor Vehicle Theft	1	

# 2009

### COUNTY

### AGENCY

### OFFENSE CATEGORY

OFFENSE

itro PD	TO	ΓAL	594
HON	IICIDE OFFENSES		1
	Murder and Nonnegligent Mans	aughter	1
SEX	OFFENSES, FORCIBLE		3
	Forcible Fondling		1
	Forcible Rape		1
	Sexual Assault With An Object		1
ASS	AULT OFFENSES		97
	Aggravated Assault		8
	Intimidation		•
	Simple Assault		86
KIDI	IAPING/ABDUCTION		1
	Kidnaping/Abduction		1
ROE	BERY		4
	Robbery		4
BUR	GLARY/BREAKING & ENTERI	NG	40
	Burglary/Breaking & Entering		40
LAR	CENY/THEFT OFFENSES		187
	All Other Larceny		76
	Purse-snatching		2
	Shoplifting		75
	Theft From Motor Vehicle		35
	Theft of Motor Vehicle Parts/Acc	essories	2
MOT	OR VEHICLE THEFT		10
	Motor Vehicle Theft		10
COL	NTERFEITING/FORGERY		16
	Counterfeiting/Forgery		16
DES	TRUCTION/DAMAGE/VANDAL		71
	Destruction/Damage/Vandalism	of Property	7′
EME	EZZLEMENT		4
	Embezzlement		4
FRA	UD OFFENSES  Credit Card/Automatic Teller Fra	nud	25
			(
	False Pretenses/Swindle/Confid	ence Game	15
	Wire Fraud		1
STO	LEN PROPERTY OFFENSES		4
	Stolen Property Offenses		

# 2009

14

14

COUNTY	
OFFENSE CATEGORY OFFENSE	
OFFENSE	# OF OFFENSES
DRUG/NARCOTIC OFFENSES	110
Drug Equipment Violations	1
Drug/Narcotic Violations	109
PORNOGRAPHY/OBSCENE MATERIAL	1
Pornography/Obscene Material	1

**WEAPON LAW VIOLATIONS** 

**Weapon Law Violations** 

# 2009

	<b>-</b> V
COUNT	l T

### AGENCY

### OFFENSE CATEGORY

OFFENSE

uincy SP	TOTAL	607
HOMICII	DE OFFENSES	1
Mı	urder and Nonnegligent Manslaughter	1
SEX OF	FENSES, FORCIBLE	7
Fo	orcible Fondling	5
Se	exual Assault With An Object	2
ASSAUL	LT OFFENSES	98
Ag	ggravated Assault	14
Int	timidation	g
Si	mple Assault	75
ROBBE	RY	1
Ro	obbery	1
BURGL	ARY/BREAKING & ENTERING	51
Вι	urglary/Breaking & Entering	51
LARCEN	NY/THEFT OFFENSES	144
Al	I Other Larceny	62
Sh	noplifting	30
Th	neft From Building	11
Th	neft From Motor Vehicle	22
Th	neft of Motor Vehicle Parts/Accessories	20
MOTOR	VEHICLE THEFT	21
Me	otor Vehicle Theft	21
ARSON		4
Ar	rson	4
COUNTE	ERFEITING/FORGERY	19
Co	ounterfeiting/Forgery	19
DESTRU	JCTION/DAMAGE/VANDALISM OF PROPERTY	71
De	estruction/Damage/Vandalism of Property	71
	OFFENSES	27
Cr	redit Card/Automatic Teller Fraud	8
Fa	alse Pretenses/Swindle/Confidence Game	18
Im	personation	1
W	ire Fraud	1
STOLEN	I PROPERTY OFFENSES	5
St	olen Property Offenses	5
DRUG/N	IARCOTIC OFFENSES	151
Dr	rug Equipment Violations	

# 

AGENCY OFFENSE CATEGORY OFFENSE	
OTTENOE	# OF OFFENSES
Drug/Narcotic Violations	147
<b>WEAPON LAW VIOLATIONS</b>	5
Weapon Law Violations	5

# 2009

	<b>-</b> V
COUNT	l T

### AGENCY

### OFFENSE CATEGORY

OFFENSE

So Charleston SP	TOTAL	1,951
SEX OFFENSES, FOR	CIBLE	22
Forcible Fondling		5
Forcible Rape		5
Forcible Sodomy		2
Sexual Assault W	ith An Object	10
ASSAULT OFFENSES		286
Aggravated Assau	ılt	34
Intimidation		70
Simple Assault		183
KIDNAPING/ABDUCTI	ON	4
Kidnaping/Abduc	tion	4
ROBBERY		4
Robbery		4
BURGLARY/BREAKIN	G & ENTERING	123
Burglary/Breaking	g & Entering	123
LARCENY/THEFT OFF	ENSES	540
All Other Larceny		123
Shoplifting		19
Theft From Buildi	ng	7
Theft From Coin C	Operated Machine or Device	2
Theft From Motor	Vehicle	53
Theft of Motor Vel	hicle Parts/Accessories	336
MOTOR VEHICLE THE	FT	53
Motor Vehicle The	eft	53
ARSON		3
Arson		3
COUNTERFEITING/FO	RGERY	40
Counterfeiting/Fo	rgery	40
	GE/VANDALISM OF PROPERTY	211
Destruction/Dama	ge/Vandalism of Property	211
EXTORTION/BLACKM	AIL	1
Extortion/Blackma	ail	1
FRAUD OFFENSES		88
Credit Card/Auton	natic Teller Fraud	8
Falso Protonsos/9	Swindle/Confidence Game	

# 2009

COUNTY	
AGEN	CY
	OFFENSE CAT

### OFFENSE CATEGORY

OFFENSE

	# OF OFFENSES	
Impersonation	9	
STOLEN PROPERTY OFFENSES	16	
Stolen Property Offenses	16	
DRUG/NARCOTIC OFFENSES	515	
Drug Equipment Violations	36	
Drug/Narcotic Violations	494	
PORNOGRAPHY/OBSCENE MATERIAL	3	
Pornography/Obscene Material	3	
PROSTITUTION OFFENSES	2	
Prostitution	2	
WEAPON LAW VIOLATIONS	21	
Weapon Law Violations	21	

# 2009

$\overline{}$	$\overline{}$	П	N	_	<u></u>
U	U	u	IN		T

### AGENCY

### OFFENSE CATEGORY

OFFENSE

outh Charleston PD	TOTAL	1,207
HOMICIDE OFFENSES		4
Murder and Nonne	gligent Manslaughter	4
SEX OFFENSES, FOR	CIBLE	7
Forcible Fondling		2
Forcible Rape		2
Forcible Sodomy		1
Sexual Assault Wit	th An Object	2
ASSAULT OFFENSES		215
Aggravated Assau	lt	42
Intimidation		21
Simple Assault		155
KIDNAPING/ABDUCTION	ON	4
Kidnaping/Abducti	ion	4
ROBBERY		13
Robbery		13
BURGLARY/BREAKING	G & ENTERING	80
Burglary/Breaking	& Entering	80
LARCENY/THEFT OFF	ENSES	397
All Other Larceny		212
Pocket-picking		1
Purse-snatching		2
Shoplifting		107
Theft From Buildin	g	10
Theft From Motor	Vehicle	65
Theft of Motor Veh	icle Parts/Accessories	3
MOTOR VEHICLE THE	FT	25
Motor Vehicle The	ft	25
ARSON		6
Arson		6
COUNTERFEITING/FO	RGERY	27
Counterfeiting/For	gery	27
DESTRUCTION/DAMAG	GE/VANDALISM OF PROPERTY	190
Destruction/Dama	ge/Vandalism of Property	190
<b>EMBEZZLEMENT</b>		8
Embezzlement		8

### 2009

COUNTY	

### AGENCY

### OFFENSE CATEGORY

OFFENSE

### # OF OFFENSES **FRAUD OFFENSES** 41 **Credit Card/Automatic Teller Fraud** 24 False Pretenses/Swindle/Confidence Game 16 Impersonation 1 **STOLEN PROPERTY OFFENSES** 15 **Stolen Property Offenses** 15 **DRUG/NARCOTIC OFFENSES** 141 **Drug Equipment Violations** 12 **Drug/Narcotic Violations** 137 PORNOGRAPHY/OBSCENE MATERIAL 1 Pornography/Obscene Material 1 **PROSTITUTION OFFENSES** 2 **Assisting or Promoting Prostitution** 2 **WEAPON LAW VIOLATIONS 17 Weapon Law Violations** 17

# 2009

### COUNTY

### AGENCY

### OFFENSE CATEGORY

OFFENSE

Albans PD	TOTAL	903
HOMICIDE OFFEN	ISES	1
Murder and N	lonnegligent Manslaughter	1
SEX OFFENSES, F	FORCIBLE	3
Forcible Fond	dling	2
Sexual Assau	ılt With An Object	1
ASSAULT OFFENS	SES	181
Aggravated A	ssault	19
Intimidation		29
Simple Assau	ılt	139
KIDNAPING/ABDU	ICTION	1
Kidnaping/Ab	duction	1
ROBBERY		7
Robbery		7
BURGLARY/BREA	KING & ENTERING	91
Burglary/Brea	aking & Entering	91
LARCENY/THEFT		347
All Other Lard	ceny	104
Purse-snatch	ing	11
Shoplifting		126
Theft From B	uilding	41
Theft From M	otor Vehicle	63
Theft of Moto	r Vehicle Parts/Accessories	e
MOTOR VEHICLE	THEFT	26
Motor Vehicle	e Theft	26
ARSON		3
Arson		3
COUNTERFEITING		15
Counterfeiting		15
	AMAGE/VANDALISM OF PROPERTY	141
	Damage/Vandalism of Property	141
EMBEZZLEMENT		4
Embezzlemer		4
FRAUD OFFENSE		19
	automatic Teller Fraud	6
	ses/Swindle/Confidence Game	11
Impersonatio	n	9

# 2009

$\overline{}$	$\overline{}$	П	N	_	<u></u>
U	U	u	IN		T

### AGENCY

### OFFENSE CATEGORY

### OFFENSE

	# OF OFFENSES
STOLEN PROPERTY OFFENSES	10
Stolen Property Offenses	10
DRUG/NARCOTIC OFFENSES	32
Drug Equipment Violations	2
Drug/Narcotic Violations	30
WEAPON LAW VIOLATIONS	11
Weapon Law Violations	11
tf Metro Drug Enforcement TOTAL	186
COUNTERFEITING/FORGERY	2
Counterfeiting/Forgery	2
FRAUD OFFENSES	1
False Pretenses/Swindle/Confidence Game	1
STOLEN PROPERTY OFFENSES	1
Stolen Property Offenses	1
DRUG/NARCOTIC OFFENSES	174
Drug Equipment Violations	20
Drug/Narcotic Violations	157
WEAPON LAW VIOLATIONS	5
Weapon Law Violations	5
Turnpike - Kanawha TOTAL	57
BURGLARY/BREAKING & ENTERING	1
Burglary/Breaking & Entering	1
LARCENY/THEFT OFFENSES	1
All Other Larceny	1
MOTOR VEHICLE THEFT	1
Motor Vehicle Theft	1
COUNTERFEITING/FORGERY	1
Counterfeiting/Forgery	1
DESTRUCTION/DAMAGE/VANDALISM OF PROF	
Destruction/Damage/Vandalism of Property	2
DRUG/NARCOTIC OFFENSES	50
Drug/Narcotic Violations	50
WEAPON LAW VIOLATIONS	1
Weapon Law Violations	1

# 2009

		м	_	~
	u	N		T.

AGENCY

### OFFENSE CATEGORY

		OFFENSE			
				# OF OFFEN	ISES
	WV STATE UN	NIVERSITY	TOTAL	88	
	SEX (	OFFENSES, FORCIBLE			3
		Forcible Fondling			2
		Forcible Sodomy			1
	ASSA	AULT OFFENSES			29
		Intimidation			10
		Simple Assault			19
	BURG	GLARY/BREAKING & EN	ITERING		5
		Burglary/Breaking & Ente	ring		5
	LARC	ENY/THEFT OFFENSES	3		21
		All Other Larceny			20
		Theft of Motor Vehicle Par	rts/Accessories		1
	MOTO	OR VEHICLE THEFT			1
		Motor Vehicle Theft			1
	COU	NTERFEITING/FORGER	<b>Y</b>		2
		Counterfeiting/Forgery			2
	DEST	RUCTION/DAMAGE/VAI		ERTY	20
		Destruction/Damage/Vano	dalism of Property		20
	DRUG	S/NARCOTIC OFFENSES	8		7
		Drug/Narcotic Violations			7
Lewis	County	TOTAL			354
	DNR - 3 - Lew		TOTAL	1	
	DRUG	G/NARCOTIC OFFENSES	8		1
		<b>Drug/Narcotic Violations</b>			1

### 2009

		м	_	~
	u	N		T.

AGENCY

### OFFENSE CATEGORY

OFFENSE

### # OF OFFENSES **Lewis Co SO TOTAL 51 ASSAULT OFFENSES** 34 **Aggravated Assault** 7 Intimidation 2 Simple Assault 25 **ROBBERY** Robbery **BURGLARY/BREAKING & ENTERING Burglary/Breaking & Entering** LARCENY/THEFT OFFENSES **All Other Larceny Shoplifting Theft From Building** Theft From Coin Operated Machine or Device **Theft From Motor Vehicle COUNTERFEITING/FORGERY** Counterfeiting/Forgery 2 **DRUG/NARCOTIC OFFENSES** 1 **Drug/Narcotic Violations**

# 2009

		м	_	~
	u	N		T.

AGENCY

### OFFENSE CATEGORY

OFFENSE

Weston PD	TOTAL	50
ASSAULT OFFE	NSES	20
Intimidation	า	1
Simple Ass	ault	19
LARCENY/THEF	T OFFENSES	16
All Other La	arceny	8
Shoplifting		7
Theft From	Motor Vehicle	1
MOTOR VEHICL	E THEFT	2
Motor Vehi	cle Theft	2
DESTRUCTION/	DAMAGE/VANDALISM OF PROPERTY	6
Destruction	n/Damage/Vandalism of Property	6
FRAUD OFFENS	SES	1
False Prete	nses/Swindle/Confidence Game	1
DRUG/NARCOT	C OFFENSES	4
Drug/Narco	tic Violations	4
WEAPON LAW \	/IOLATIONS	1
Weapon La	w Violations	1

# 2009

	<b>-</b> V
COUNT	l T

### AGENCY

### OFFENSE CATEGORY

OFFENSE

Veston SP	ТО	TAL	252
HOM	ICIDE OFFENSES		2
	Murder and Nonnegligent Mans	slaughter	1
	Negligent Manslaughter		1
SEX	OFFENSES, FORCIBLE		3
	Forcible Fondling		2
	Forcible Rape		1
ASS	AULT OFFENSES		43
	Aggravated Assault		7
	Intimidation		11
	Simple Assault		25
BUR	<b>GLARY/BREAKING &amp; ENTER</b>	ING	16
	Burglary/Breaking & Entering		16
LAR	CENY/THEFT OFFENSES		74
	All Other Larceny		47
	Shoplifting		10
	Theft From Building		2
	Theft From Motor Vehicle		14
	Theft of Motor Vehicle Parts/Ac	cessories	1
МОТ	OR VEHICLE THEFT		2
	Motor Vehicle Theft		2
cou	NTERFEITING/FORGERY		7
	Counterfeiting/Forgery		7
DES	TRUCTION/DAMAGE/VANDAI	LISM OF PROPERTY	49
	Destruction/Damage/Vandalisn	n of Property	49
EMB	EZZLEMENT		1
	Embezzlement		1
EXT	ORTION/BLACKMAIL		1
	Extortion/Blackmail		1
FRA	JD OFFENSES		15
	Credit Card/Automatic Teller Fi		1
	False Pretenses/Swindle/Confi	dence Game	13
	Impersonation		1
STO	LEN PROPERTY OFFENSES		1
	Stolen Property Offenses		1
DRU	G/NARCOTIC OFFENSES		35
	Drug/Narcotic Violations		35

# 

COUNTY					
AGE	NCY				
	OFFENSE (	CATEGORY			
		OFFENSE			
				# OF OFFENSE	S
	WEAPO	N LAW VIOLATIONS			3
	w	eapon Law Violations			3
Lincoln	County T	OTAL		10	31
На	amlin PD		TOTAL	11	
	ASSAUL	_T OFFENSES			6
	Ą	ggravated Assault			4
	Si	mple Assault			2
	LARCEN	NY/THEFT OFFENSES			2
	Al	I Other Larceny			2
	FRAUD	OFFENSES			1
	Fa	alse Pretenses/Swindle/C	Confidence Game		1
	DRUG/N	IARCOTIC OFFENSES	<b>3</b>		2
	Di	rug/Narcotic Violations			2

# 2009

	<b>-</b> V
COUNT	l T

### AGENCY

### OFFENSE CATEGORY

OFFENSE

Hamlin SP	TOTAL	1,020
HOMICIDE OFFE	NSES	2
Murder and	Nonnegligent Manslaughter	2
SEX OFFENSES	, FORCIBLE	14
Forcible For	ndling	4
Forcible Ra	ре	7
Forcible So	domy	1
Sexual Assa	ault With An Object	2
SEX OFFENSES	, NONFORCIBLE	1
Incest		1
ASSAULT OFFEI	NSES	243
Aggravated	Assault	31
Intimidation	1	60
Simple Assa	ault	158
ROBBERY		3
Robbery		3
BURGLARY/BRE	EAKING & ENTERING	132
Burglary/Br	eaking & Entering	132
LARCENY/THEF	T OFFENSES	189
All Other La	rceny	129
Shoplifting		12
Theft From	Motor Vehicle	7
Theft of Mo	tor Vehicle Parts/Accessories	41
MOTOR VEHICL	E THEFT	38
Motor Vehic	cle Theft	38
ARSON		12
Arson		12
COUNTERFEITIN	NG/FORGERY	23
Counterfeiti	ing/Forgery	23
DESTRUCTION/I	DAMAGE/VANDALISM OF PROPERTY	152
Destruction	/Damage/Vandalism of Property	152
EMBEZZLEMEN <sup>*</sup>	-	5
Embezzlem		5
EXTORTION/BLA		1
Extortion/B		1
FRAUD OFFENS		22
False Preter	nses/Swindle/Confidence Game	19

# 2009

# AGENCY OFFENSE CATEGORY OFFENSE

		# OF OFFENSES
	Impersonation	3
	STOLEN PROPERTY OFFENSES	2
	Stolen Property Offenses	2
	DRUG/NARCOTIC OFFENSES	166
	<b>Drug Equipment Violations</b>	3
	<b>Drug/Narcotic Violations</b>	163
	PROSTITUTION OFFENSES	1
	Prostitution	1
	WEAPON LAW VIOLATIONS	8
	<b>Weapon Law Violations</b>	8
Logan	County TOTAL	2627

### 2009

~	$\overline{}$	П	N	T	V
U	v	u	IN		I

### **AGENCY**

### OFFENSE CATEGORY

**OFFENSE** 

### # OF OFFENSES **Chapmanville PD TOTAL** 111 **ASSAULT OFFENSES** 19 **Aggravated Assault** Intimidation 4 Simple Assault 13 **BURGLARY/BREAKING & ENTERING** 5 **Burglary/Breaking & Entering** 5 LARCENY/THEFT OFFENSES 49 **All Other Larceny** 21 **Shoplifting** Theft From Building 6 **Theft From Motor Vehicle** Theft of Motor Vehicle Parts/Accessories 2 **MOTOR VEHICLE THEFT Motor Vehicle Theft ARSON** Arson **COUNTERFEITING/FORGERY** Counterfeiting/Forgery 2 **DESTRUCTION/DAMAGE/VANDALISM OF PROPERTY** 21 **Destruction/Damage/Vandalism of Property** 21 **FRAUD OFFENSES** 2 False Pretenses/Swindle/Confidence Game 2 **DRUG/NARCOTIC OFFENSES Drug/Narcotic Violations** 9 **WEAPON LAW VIOLATIONS Weapon Law Violations** 2 DNR - 5 - Logan **TOTAL** 5 **DRUG/NARCOTIC OFFENSES Drug/Narcotic Violations WEAPON LAW VIOLATIONS** 1 **Weapon Law Violations**

# 2009

	<b>-</b> V
COUNT	l T

### AGENCY

### OFFENSE CATEGORY

OFFENSE

Logan Co SO	TOTAL	205
SEX OFFENSES, F	ORCIBLE	1
Forcible Rape		1
ASSAULT OFFENS	SES	94
Aggravated As	ssault	15
Intimidation		11
Simple Assau	lt	68
ROBBERY		3
Robbery		3
BURGLARY/BREA	KING & ENTERING	8
Burglary/Brea	king & Entering	8
LARCENY/THEFT	OFFENSES	25
All Other Larc	eny	7
Purse-snatchi	ng	1
Shoplifting		5
Theft From Bu	ıilding	4
Theft From Mo	otor Vehicle	6
Theft of Motor	Vehicle Parts/Accessories	2
MOTOR VEHICLE	THEFT	3
Motor Vehicle	Theft	3
ARSON		2
Arson		2
COUNTERFEITING	/FORGERY	4
Counterfeiting	y/Forgery	4
DESTRUCTION/DA	MAGE/VANDALISM OF PROPERTY	27
Destruction/D	amage/Vandalism of Property	27
FRAUD OFFENSES	5	8
False Pretens	es/Swindle/Confidence Game	6
Impersonation	ı	2
STOLEN PROPER	TY OFFENSES	2
Stolen Proper	ty Offenses	2
DRUG/NARCOTIC	OFFENSES	25
Drug/Narcotic	Violations	25
<b>WEAPON LAW VIO</b>	PLATIONS	3
Weapon Law '	Violations	3

# 2009

$\boldsymbol{\sim}$	$\hat{}$		NI	$\tau$	•
U	U	u	IN		r

### AGENCY

### OFFENSE CATEGORY

OFFENSE

₋ogan PD	TOTAL	617
ASSAULT OFFEN	ISES	125
Aggravated A	Assault	11
Intimidation		19
Simple Assa	ult	95
ROBBERY		7
Robbery		7
BURGLARY/BRE	AKING & ENTERING	27
Burglary/Bre	aking & Entering	27
LARCENY/THEFT	OFFENSES	270
All Other Lar	ceny	8
Shoplifting		170
Theft From E	Building	57
Theft From C	Coin Operated Machine or Device	4
Theft From N	Notor Vehicle	20
Theft of Moto	or Vehicle Parts/Accessories	11
MOTOR VEHICLE	THEFT	5
Motor Vehicl	e Theft	5
ARSON		2
Arson		2
COUNTERFEITIN	G/FORGERY	7
Counterfeitir	ng/Forgery	7
DESTRUCTION/D	AMAGE/VANDALISM OF PROPERTY	78
Destruction/	Damage/Vandalism of Property	78
<b>EMBEZZLEMENT</b>		9
Embezzleme	nt	9
FRAUD OFFENSE	S	11
False Preten	ses/Swindle/Confidence Game	11
STOLEN PROPER	RTY OFFENSES	2
Stolen Prope	erty Offenses	2
DRUG/NARCOTIC	OFFENSES	65
Drug/Narcoti	ic Violations	65
PROSTITUTION C	OFFENSES	3
Assisting or	Promoting Prostitution	3
<b>WEAPON LAW VI</b>		6
Weapon Law	Violations	6

# 2009

COUNT	I T

### AGENCY

### OFFENSE CATEGORY

OFFENSE

ogan SP	TOTAL	1,679
HOMICIDE OFFE	ENSES	1
Murder and	l Nonnegligent Manslaughter	1
SEX OFFENSES	, FORCIBLE	16
Forcible Fo	ondling	3
Forcible Ra	аре	5
Forcible So	odomy	1
Sexual Ass	ault With An Object	7
SEX OFFENSES	, NONFORCIBLE	1
Incest		1
ASSAULT OFFE	NSES	326
Aggravated	l Assault	77
Intimidation	n	44
Simple Ass	ault	210
KIDNAPING/ABI	DUCTION	2
Kidnaping/	Abduction	2
ROBBERY		4
Robbery		4
BURGLARY/BRI	EAKING & ENTERING	211
Burglary/B	reaking & Entering	211
LARCENY/THEF	T OFFENSES	399
All Other La	arceny	117
Shoplifting		14
Theft From	Building	87
Theft From	Motor Vehicle	38
Theft of Mo	otor Vehicle Parts/Accessories	143
MOTOR VEHICL	E THEFT	74
Motor Vehi	cle Theft	74
ARSON		12
Arson		12
COUNTERFEITI	NG/FORGERY	41
Counterfeit	ing/Forgery	41
	DAMAGE/VANDALISM OF PROPERTY	Y 229
Destruction	n/Damage/Vandalism of Property	229
EMBEZZLEMEN		4
Embezzlem	nent	4
EXTORTION/BL	ACKMAII	1

# 2009

AGENCY

### OFFENSE CATEGORY

OFFENSE

	<u> </u>		_	# OF OFFENSES	3
	Extortion	on/Blackmail			1
	FRAUD OFFI	ENSES		4	14
	False P	retenses/Swindle/	Confidence Game	2	26
	Impers	onation			7
	Wire Fr	aud		,	11
	STOLEN PRO	PERTY OFFEN	SES	1	8
	Stolen	Property Offenses	;		18
	DRUG/NARC	OTIC OFFENSE	S	26	55
	Drug E	quipment Violation	ns		4
	Drug/N	arcotic Violations		20	62
	PORNOGRA	PHY/OBSCENE	MATERIAL		2
	Pornog	raphy/Obscene M	aterial		2
PROSTITUTION OFFENSES			1		
Assisting or Promoting Prostitution			1		
WEAPON LAW VIOLATIONS		2	22		
	Weapo	Law Violations		:	22
tf	U S 119 Task For	се	TOTAL	10	
	HOMICIDE O	FFENSES			1
	Murder	and Nonnegligen	t Manslaughter		1
COUNTERFEITING/FORGERY			1		
Counterfeiting/Forgery			1		
DRUG/NARCOTIC OFFENSES			8		
	Drug/N	arcotic Violations			8
MARION	County TOTA	L		200	2
ВС	- Fairmont		TOTAL	39	
	DRUG/NARC	OTIC OFFENSE	S	3	30
Drug/Narcotic Violations		;	30		
GAMBLING OFFENSES			8		
Gambling Equipment Violations			8		
	PROSTITUTI	ON OFFENSES			1
	Prostitu	ıtion			1

### 2009

# OF OFFENSES

1

COU	NTY

### AGENCY

### OFFENSE CATEGORY

OFFENSE

**DRUG/NARCOTIC OFFENSES** 

**Drug/Narcotic Violations** 

### **Fairmont Campus Police TOTAL 32 ASSAULT OFFENSES** 2 Simple Assault 2 **BURGLARY/BREAKING & ENTERING** 3 **Burglary/Breaking & Entering** 3 LARCENY/THEFT OFFENSES 15 Theft From Building 13 **Theft From Motor Vehicle** 2 **DESTRUCTION/DAMAGE/VANDALISM OF PROPERTY** 11 **Destruction/Damage/Vandalism of Property** 11

# 2009

$\overline{}$	$\overline{}$	П	N	_	<u></u>
U	U	u	IN		T

### AGENCY

### OFFENSE CATEGORY

OFFENSE

Fairmont PD	TOTAL	1,228
HOMICIDE OFFENSES		2
Murder and Nonneg	gligent Manslaughter	2
SEX OFFENSES, FORC	IBLE	28
Forcible Fondling		4
Forcible Rape		21
Forcible Sodomy		2
Sexual Assault With	h An Object	1
SEX OFFENSES, NONF	ORCIBLE	1
Statutory Rape		1
ASSAULT OFFENSES		262
Aggravated Assaul	t	27
Intimidation		17
Simple Assault		226
ROBBERY		15
Robbery		15
BURGLARY/BREAKING	& ENTERING	187
Burglary/Breaking	& Entering	187
LARCENY/THEFT OFFE	NSES	378
All Other Larceny		148
Pocket-picking		2
Purse-snatching		4
Shoplifting		45
Theft From Building	9	57
Theft From Motor V	'ehicle	110
Theft of Motor Vehi	cle Parts/Accessories	13
MOTOR VEHICLE THEF	T.	26
Motor Vehicle Thefi	t.	26
ARSON		10
Arson		10
COUNTERFEITING/FOR	RGERY	26
Counterfeiting/Forg	gery	26
DESTRUCTION/DAMAG	E/VANDALISM OF PROPERTY	201
Destruction/Damag	e/Vandalism of Property	201
<b>EMBEZZLEMENT</b>		4
Embezzlement		4

#### 2009

$\overline{C}$	LINITY
CO	OIVI

AGENCY

#### OFFENSE CATEGORY

OFFENSE

#### # OF OFFENSES **EXTORTION/BLACKMAIL** 1 Extortion/Blackmail 1 **FRAUD OFFENSES** 36 **Credit Card/Automatic Teller Fraud** 13 False Pretenses/Swindle/Confidence Game 23 **STOLEN PROPERTY OFFENSES** 5 **Stolen Property Offenses** 5 **DRUG/NARCOTIC OFFENSES 27 Drug/Narcotic Violations** 27 PORNOGRAPHY/OBSCENE MATERIAL Pornography/Obscene Material **PROSTITUTION OFFENSES** Prostitution **WEAPON LAW VIOLATIONS** 8 **Weapon Law Violations**

# 2009

	<b>-</b> V
COUNT	l T

# AGENCY

#### OFFENSE CATEGORY

OFFENSE

airmont SP	TC	OTAL	354
SEX C	FFENSES, FORCIBLE		8
	Forcible Fondling		3
	Forcible Rape		4
	Sexual Assault With An Object	t	1
ASSA	ULT OFFENSES		56
	Aggravated Assault		8
	Intimidation		8
	Simple Assault		41
BURG	LARY/BREAKING & ENTER	RING	44
	Burglary/Breaking & Entering		44
LARC	ENY/THEFT OFFENSES		99
	All Other Larceny		55
	Shoplifting		8
	Theft From Building		1
	Theft From Motor Vehicle		11
	Theft of Motor Vehicle Parts/A	ccessories	24
МОТО	R VEHICLE THEFT		9
	Motor Vehicle Theft		9
ARSO	N		1
	Arson		1
COUN	TERFEITING/FORGERY		7
	Counterfeiting/Forgery		7
DEST	RUCTION/DAMAGE/VANDA	LISM OF PROPERTY	80
	Destruction/Damage/Vandalism	n of Property	80
FRAU	D OFFENSES		27
	Credit Card/Automatic Teller F	raud	10
	False Pretenses/Swindle/Confi	idence Game	15
	Impersonation		2
STOL	EN PROPERTY OFFENSES		1
	Stolen Property Offenses		1
DRUG	/NARCOTIC OFFENSES		17
	Drug/Narcotic Violations		17
PORN	OGRAPHY/OBSCENE MAT		2
	Pornography/Obscene Materia	ıl	2
WEAF	ON LAW VIOLATIONS		2
	Weapon Law Violations		2

# 2009

# AGENCY OFFENSE CATEGORY OFFENSE # OF OFFENSES Mannington PD TOTAL 3 ASSAULT OFFENSES 1 Simple Assault 1 FRAUD OFFENSES 1

False Pretenses/Swindle/Confidence Game

DRUG/NARCOTIC OFFENSES
Drug/Narcotic Violations

# 2009

	<b>-</b> V
COUNT	l T

# AGENCY

#### OFFENSE CATEGORY

OFFENSE

arion Co SO	TOTAL	317
SEX OFFENSES, F	ORCIBLE	1
Forcible Fond	ling	1
SEX OFFENSES, N	IONFORCIBLE	1
Statutory Rap	e	1
ASSAULT OFFENS	SES	73
Aggravated A	ssault	27
Intimidation		22
Simple Assau	lt	30
BURGLARY/BREA	KING & ENTERING	24
Burglary/Brea	king & Entering	24
LARCENY/THEFT	OFFENSES	75
All Other Larc	eny	55
Shoplifting		16
Theft From Bu	uilding	5
Theft From Mo	otor Vehicle	2
MOTOR VEHICLE	THEFT	6
Motor Vehicle	Theft	6
COUNTERFEITING	FORGERY	3
Counterfeiting	g/Forgery	3
DESTRUCTION/DA	MAGE/VANDALISM OF PROPERTY	45
Destruction/D	amage/Vandalism of Property	45
<b>EMBEZZLEMENT</b>		2
Embezzlemen	t	2
FRAUD OFFENSES	5	8
False Pretens	es/Swindle/Confidence Game	7
Impersonation	า	1
STOLEN PROPER	TY OFFENSES	1
Stolen Proper	ty Offenses	1
DRUG/NARCOTIC	OFFENSES	61
Drug/Narcotic	Violations	61
PORNOGRAPHY/C	BSCENE MATERIAL	1
Pornography/	Obscene Material	1
WEAPON LAW VIO	DLATIONS	7
Weapon Law	Violations	7

# 

COUNTY		
AGENCY		
OFFENSE CATE	GORY	
<u> </u>		
OFF	ENSE	
		# OF OFFENSES
Manangah DD	TOTAL	7
Monongah PD	TOTAL HEFT OFFENSES	
	rom Building	6 1
	rom Motor Vehicle	5
DESTRUCTION	ON/DAMAGE/VANDALISM OF PROPE	•
Destruc	ction/Damage/Vandalism of Property	1
TF3 RIVERS	TOTAL	22
ASSAULT OF	FENSES	1
Simple	Assault	1
DRUG/NARC	OTIC OFFENSES	21
Drug/Na	arcotic Violations	21
Marshall County TOTA	L	1745
Benwood PD	TOTAL	30
	SES, FORCIBLE	1
Sexual	Assault With An Object	1
ASSAULT OF	FENSES	11
Intimida	ation	2
Simple	Assault	9
LARCENY/TH	HEFT OFFENSES	10
Shoplift	ting	9
Theft Fr	rom Building	1
DESTRUCTION	ON/DAMAGE/VANDALISM OF PROPE	RTY 6
Destruc	ction/Damage/Vandalism of Property	6
STOLEN PRO	OPERTY OFFENSES	1
Stolen I	Property Offenses	1
DRUG/NARC	OTIC OFFENSES	1
Drug/Na	arcotic Violations	1

# 2009

$\sim$	HIN	ITV
UU	יוטי	1 I I

# AGENCY

#### OFFENSE CATEGORY

OFFENSE

en Dale PD	TOTAL	112
SEX OFFENSE	S, FORCIBLE	1
Forcible F	Fondling	1
ASSAULT OFF	ENSES	14
Aggravate	ed Assault	2
Intimidation	on	3
Simple As	ssault	g
BURGLARY/BF	REAKING & ENTERING	10
Burglary/l	Breaking & Entering	10
LARCENY/THE	FT OFFENSES	42
All Other	Larceny	19
Shopliftin	ng	1
Theft From	m Building	g
Theft From	m Motor Vehicle	10
Theft of N	Notor Vehicle Parts/Accessories	3
MOTOR VEHIC	LE THEFT	1
Motor Vel	hicle Theft	1
ARSON		1
Arson		1
COUNTERFEIT	TING/FORGERY	2
Counterfe	eiting/Forgery	2
DESTRUCTION	N/DAMAGE/VANDALISM OF PROP	ERTY 29
Destruction	on/Damage/Vandalism of Property	29
FRAUD OFFEN	ISES	4
False Pre	tenses/Swindle/Confidence Game	3
Wire Frau	ıd	1
STOLEN PROP	PERTY OFFENSES	1
Stolen Pro	operty Offenses	1
DRUG/NARCO	TIC OFFENSES	4
Drug/Naro	cotic Violations	4
<b>WEAPON LAW</b>	VIOLATIONS	3
Weapon L	Law Violations	3

# 2009

$\sim$	ITV
	1 T T
$\overline{}$	 

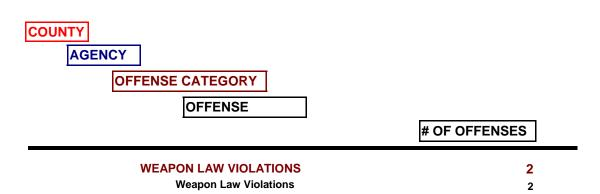
# AGENCY

#### OFFENSE CATEGORY

OFFENSE

larshall Co	SO	TOTAL	751
SEX	OFFENSES, FORCIBL	E	4
	Forcible Fondling		4
SEX	OFFENSES, NONFOR	CIBLE	1
	Incest		1
ASS	AULT OFFENSES		260
	Aggravated Assault		9
	Intimidation		88
	Simple Assault		164
KIDI	NAPING/ABDUCTION		2
	Kidnaping/Abduction		2
BUR	GLARY/BREAKING & I	ENTERING	68
	Burglary/Breaking & En	tering	68
LAR	CENY/THEFT OFFENS	ES	137
	All Other Larceny		91
	Purse-snatching		1
	Theft From Building		4
	Theft From Coin Operate	ted Machine or Device	1
	Theft From Motor Vehic	ele	27
	Theft of Motor Vehicle I	Parts/Accessories	13
МОТ	OR VEHICLE THEFT		18
	<b>Motor Vehicle Theft</b>		18
ARS	ON		1
	Arson		1
COU	INTERFEITING/FORGE	RY	6
	Counterfeiting/Forgery		6
DES	TRUCTION/DAMAGE/V	ANDALISM OF PROPERTY	188
	Destruction/Damage/Va	Indalism of Property	188
FRA	UD OFFENSES		20
	Credit Card/Automatic	Teller Fraud	7
	False Pretenses/Swind	le/Confidence Game	11
	Impersonation		2
STO	LEN PROPERTY OFFE	NSES	1
	Stolen Property Offense	es	1
DRU	G/NARCOTIC OFFENS	ES	40
	Drug Equipment Violati	ons	2
	Drug/Narcotic Violation	s	40

# 



# 2009

$\overline{}$	$\overline{}$	П	N	_	7
U	U	u	IN		T

# AGENCY

#### OFFENSE CATEGORY

OFFENSE

Moundsville PD	TOTAL	693
SEX OFFENSES, FOR	CIBLE	1
Forcible Rape		1
ASSAULT OFFENSES		148
Aggravated Assau	ılt	14
Intimidation		10
Simple Assault		125
ROBBERY		2
Robbery		2
<b>BURGLARY/BREAKIN</b>	G & ENTERING	63
Burglary/Breaking	g & Entering	63
LARCENY/THEFT OFF	ENSES	215
All Other Larceny		85
Shoplifting		39
Theft From Buildi	ng	6
Theft From Coin C	Operated Machine or Device	1
Theft From Motor	Vehicle	75
Theft of Motor Vel	hicle Parts/Accessories	12
MOTOR VEHICLE THE	FT	8
Motor Vehicle The	eft	8
ARSON		6
Arson		6
COUNTERFEITING/FO	RGERY	7
Counterfeiting/Fo	rgery	7
DESTRUCTION/DAMA	GE/VANDALISM OF PROPERTY	146
Destruction/Dama	ge/Vandalism of Property	146
<b>EMBEZZLEMENT</b>		4
Embezzlement		4
FRAUD OFFENSES		30
Credit Card/Autor	natic Teller Fraud	13
False Pretenses/S	windle/Confidence Game	17
STOLEN PROPERTY	OFFENSES	16
Stolen Property O	ffenses	16
DRUG/NARCOTIC OF	FENSES	32
Drug/Narcotic Vio	lations	32
PROSTITUTION OFFE	NSES	1
Assisting or Prom	oting Prostitution	1

# 2009

$\overline{}$	$\overline{}$	П	N	_	7
U	U	u	IN		T

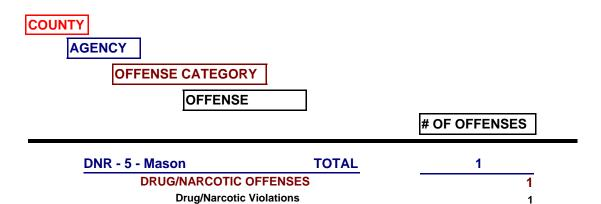
# AGENCY

# OFFENSE CATEGORY

OFFENSE

WEAPON LAW VIOLATIONS Weapon Law Violations  Moundsville SP TOTAL 159  SEX OFFENSES, FORCIBLE Forcible Fondling Forcible Sodomy SEX OFFENSES, NONFORCIBLE Statutory Rape ASSAULT OFFENSES	10 10 10 9 1 7 7 33
Moundsville SP TOTAL 159  SEX OFFENSES, FORCIBLE Forcible Fondling Forcible Sodomy  SEX OFFENSES, NONFORCIBLE Statutory Rape	10 9 1 7
SEX OFFENSES, FORCIBLE Forcible Fondling Forcible Sodomy SEX OFFENSES, NONFORCIBLE Statutory Rape	9 1 7 7
Forcible Fondling Forcible Sodomy SEX OFFENSES, NONFORCIBLE Statutory Rape	9 1 7 7
Forcible Sodomy  SEX OFFENSES, NONFORCIBLE  Statutory Rape	1 <b>7</b> 7
SEX OFFENSES, NONFORCIBLE Statutory Rape	<b>7</b> 7
Statutory Rape	7
	-
ASSAULT OFFENSES	33
ASSAULT OF LINGLS	
Aggravated Assault	1
Intimidation	3
Simple Assault	29
BURGLARY/BREAKING & ENTERING	2
Burglary/Breaking & Entering	2
LARCENY/THEFT OFFENSES	14
Shoplifting	1
Theft From Building	8
Theft of Motor Vehicle Parts/Accessories	5
MOTOR VEHICLE THEFT	4
Motor Vehicle Theft	4
COUNTERFEITING/FORGERY	2
Counterfeiting/Forgery	2
DESTRUCTION/DAMAGE/VANDALISM OF PROPERTY	6
Destruction/Damage/Vandalism of Property	6
FRAUD OFFENSES	9
False Pretenses/Swindle/Confidence Game	8
Impersonation	1
DRUG/NARCOTIC OFFENSES	67
Drug/Narcotic Violations	67
PORNOGRAPHY/OBSCENE MATERIAL	4
Pornography/Obscene Material	4
WEAPON LAW VIOLATIONS	1
Weapon Law Violations	1
ason County TOTAL	920

# 



# 2009

	<b>-</b> V
COUNT	l T

#### AGENCY

#### OFFENSE CATEGORY

OFFENSE

Mason Co SO	TOTAL	294
SEX OFFENSES, FO	ORCIBLE	5
Forcible Fondli	ing	4
Sexual Assault	With An Object	1
ASSAULT OFFENSI	ES	42
Aggravated As	sault	7
Intimidation		e
Simple Assault		29
KIDNAPING/ABDUC	CTION	1
Kidnaping/Abd	uction	1
ROBBERY		1
Robbery		1
LARCENY/THEFT O	FFENSES	159
All Other Larce	ny	14
Shoplifting		1
Theft From Bui	lding	134
Theft From Mo	tor Vehicle	g
Theft of Motor	Vehicle Parts/Accessories	1
MOTOR VEHICLE T	HEFT	17
Motor Vehicle	Γheft	17
COUNTERFEITING/	FORGERY	4
Counterfeiting/	Forgery	4
DESTRUCTION/DAI	MAGE/VANDALISM OF PROPERTY	49
Destruction/Da	mage/Vandalism of Property	49
FRAUD OFFENSES		6
Credit Card/Au	tomatic Teller Fraud	3
False Pretense	s/Swindle/Confidence Game	2
Wire Fraud		1
DRUG/NARCOTIC (	OFFENSES	8
Drug Equipmer	nt Violations	2
Drug/Narcotic \	Violations	6
PORNOGRAPHY/OI	BSCENE MATERIAL	1
Pornography/C	bscene Material	1
<b>WEAPON LAW VIO</b>	LATIONS	1
Weapon Law V	iolations	1

# 2009

~	$\overline{}$	П	N	T	V
U	v	u	IN		I

AGENCY

#### OFFENSE CATEGORY

OFFENSE

New Haven PD	TOTAL	27
SEX OFFENSES, N	ONFORCIBLE	1
Statutory Rape	9	1
ASSAULT OFFENS	ES	7
Aggravated As	ssault	1
Intimidation		1
Simple Assaul	t	5
BURGLARY/BREA	KING & ENTERING	8
Burglary/Breal	king & Entering	8
LARCENY/THEFT (	OFFENSES	6
All Other Larce	eny	3
Theft From Bu	ilding	1
Theft From Mo	otor Vehicle	2
MOTOR VEHICLE	THEFT	1
Motor Vehicle	Theft	1
COUNTERFEITING	/FORGERY	1
Counterfeiting	/Forgery	1
DESTRUCTION/DA	MAGE/VANDALISM OF PROPERTY	2
Destruction/Da	amage/Vandalism of Property	2
DRUG/NARCOTIC	OFFENSES	1
Drug/Narcotic	Violations	1

# 2009

	<b>-</b> V
COUNT	l T

# AGENCY

# OFFENSE CATEGORY

OFFENSE

oint Pleasant PD	TOTAL	382
SEX OFFENSES, FOR	CIBLE	5
Forcible Fondling		2
Forcible Rape		1
Sexual Assault Wi	th An Object	2
ASSAULT OFFENSES		68
Aggravated Assau	lt	12
Intimidation		7
Simple Assault		50
KIDNAPING/ABDUCTION	ON	1
Kidnaping/Abduct	ion	1
ROBBERY		5
Robbery		5
BURGLARY/BREAKING	G & ENTERING	31
Burglary/Breaking	& Entering	31
LARCENY/THEFT OFF	ENSES	128
All Other Larceny		80
Purse-snatching		4
Shoplifting		10
Theft From Buildir	ng	g
Theft From Coin O	perated Machine or Device	2
Theft From Motor	Vehicle	20
Theft of Motor Veh	icle Parts/Accessories	3
MOTOR VEHICLE THE	FT	g
Motor Vehicle The	ft	g
COUNTERFEITING/FO	RGERY	g
Counterfeiting/For	gery	g
DESTRUCTION/DAMA	GE/VANDALISM OF PROPERTY	71
Destruction/Dama	ge/Vandalism of Property	71
FRAUD OFFENSES		23
False Pretenses/S	windle/Confidence Game	22
Impersonation		2
STOLEN PROPERTY O	OFFENSES	3
Stolen Property Of	ffenses	3
DRUG/NARCOTIC OFF	ENSES	24
Drug/Narcotic Viol	ations	2/

# 

AGENCY  OFFENSE CATEGORY  OFFENSE	# OF OFFENSES
PORNOGRAPHY/OBSCENE MATERIAL	1
Pornography/Obscene Material	1
WEAPON LAW VIOLATIONS	2

# 2009

	<b>-</b> V
COUNT	l T

# AGENCY

#### OFFENSE CATEGORY

OFFENSE

Point Pleasant SP	TOTAL	216
HOMICIDE OFFENSES		1
Murder and Nonneg	ligent Manslaughter	1
SEX OFFENSES, FORCI	BLE	7
Forcible Fondling		2
Forcible Rape		3
Forcible Sodomy		1
Sexual Assault With	An Object	1
SEX OFFENSES, NONFO	ORCIBLE	1
Incest		1
ASSAULT OFFENSES		20
Aggravated Assault		3
Intimidation		6
Simple Assault		11
BURGLARY/BREAKING	& ENTERING	32
Burglary/Breaking &	Entering	32
LARCENY/THEFT OFFE	NSES	38
All Other Larceny		32
Shoplifting		3
Theft From Motor Ve	ehicle	1
Theft of Motor Vehic	le Parts/Accessories	2
MOTOR VEHICLE THEF	т	6
Motor Vehicle Theft	-	6
COUNTERFEITING/FOR	GERY	2
Counterfeiting/Forgo	ery	2
DESTRUCTION/DAMAG	E/VANDALISM OF PROPERTY	25
Destruction/Damage	e/Vandalism of Property	25
<b>EMBEZZLEMENT</b>		1
Embezzlement		1
FRAUD OFFENSES		16
False Pretenses/Swi	indle/Confidence Game	16
STOLEN PROPERTY OF	FENSES	2
Stolen Property Offe	enses	2
DRUG/NARCOTIC OFFE	NSES	64
Drug Equipment Vio	lations	3
Drug/Narcotic Violat	ions	62

# 

AGENCY		
OFFENSE CATEGORY		
OFFENSE		
		# OF OFFENSES
McDowell County TOTAL		545
DNR - 4 - McDowell	TOTAL	5
DRUG/NARCOTIC OFFE	5	
Drug/Narcotic Viola	5	

# 2009

#### COUNTY

#### AGENCY

#### OFFENSE CATEGORY

OFFENSE

Mc Dowell Co SO	TOTAL	214
HOMICIDE OFFENS	ES	2
Murder and Nor	nnegligent Manslaughter	2
SEX OFFENSES, NO	NFORCIBLE	1
Statutory Rape		1
ASSAULT OFFENSE	:S	92
Aggravated Ass	sault	7
Intimidation		37
Simple Assault		49
ROBBERY		2
Robbery		2
BURGLARY/BREAK	ING & ENTERING	20
Burglary/Breaki	ng & Entering	20
LARCENY/THEFT O	FFENSES	42
All Other Larce	<b>п</b> у	35
Theft From Buil	ding	4
Theft From Mot	or Vehicle	2
Theft of Motor \	/ehicle Parts/Accessories	1
MOTOR VEHICLE TI	HEFT	11
Motor Vehicle T	heft	11
COUNTERFEITING/F	FORGERY	2
Counterfeiting/I	Forgery	2
DESTRUCTION/DAM	MAGE/VANDALISM OF PROPERTY	24
Destruction/Dar	mage/Vandalism of Property	24
<b>EMBEZZLEMENT</b>		1
Embezzlement		1
FRAUD OFFENSES		1
False Pretenses	s/Swindle/Confidence Game	1
STOLEN PROPERTY	Y OFFENSES	2
Stolen Property	Offenses	2
DRUG/NARCOTIC O	FFENSES	12
Drug/Narcotic V	<b>/iolations</b>	12
<b>WEAPON LAW VIOL</b>	ATIONS	1
Weapon Law Vi	olations	1

# 2009

# OF OFFENSES

# AGENCY OFFENSE CATEGORY OFFENSE

**Welch PD TOTAL** 6 **ASSAULT OFFENSES** 1 Intimidation 1 LARCENY/THEFT OFFENSES 3 **All Other Larceny Shoplifting DESTRUCTION/DAMAGE/VANDALISM OF PROPERTY Destruction/Damage/Vandalism of Property DRUG/NARCOTIC OFFENSES** 1 **Drug/Narcotic Violations** 

# 2009

	<b>-</b> V
COUNT	l T

# AGENCY

# OFFENSE CATEGORY

OFFENSE

Welch SI	<u> </u>	TOTAL	320
	SEX OFFENSES, FORCIBLE		;
	Forcible Fondling		
	Sexual Assault With An	Object	2
	ASSAULT OFFENSES		148
	Aggravated Assault		38
	Intimidation		3.
	Simple Assault		79
	ROBBERY		2
	Robbery		2
	BURGLARY/BREAKING & E	NTERING	26
	Burglary/Breaking & Ent	ering	20
	LARCENY/THEFT OFFENSE	:S	90
	All Other Larceny		59
	Shoplifting		:
	Theft From Building		;
	Theft From Motor Vehicl	е	-
	Theft of Motor Vehicle P	arts/Accessories	19
	MOTOR VEHICLE THEFT		13
	Motor Vehicle Theft		1:
	COUNTERFEITING/FORGER	RY	2
	Counterfeiting/Forgery		:
	DESTRUCTION/DAMAGE/V/	ANDALISM OF PROPERTY	32
	Destruction/Damage/Var	ndalism of Property	32
	FRAUD OFFENSES		•
	False Pretenses/Swindle	e/Confidence Game	•
	DRUG/NARCOTIC OFFENSE	ES	2
	Drug/Narcotic Violations	3	:
	WEAPON LAW VIOLATIONS	3	•
	Weapon Law Violations		
Co	unty TOTAL		4628

# 2009

	11117/
( :( )	IINIY
$\mathbf{v}$	O1411

AGENCY

# OFFENSE CATEGORY

OFFENSE

BCI - Bluefield	TOTAL	357
ASSAULT OFFENSES		1
Aggravated Assau	lt	1
LARCENY/THEFT OFF	ENSES	1
All Other Larceny		1
FRAUD OFFENSES		1
False Pretenses/Swindle/Confidence Game		1
STOLEN PROPERTY OFFENSES		1
Stolen Property Offenses		1
DRUG/NARCOTIC OFFENSES		349
Drug/Narcotic Violations		349
PROSTITUTION OFFENSES		2
Prostitution		2
WEAPON LAW VIOLA	TIONS	2
Weapon Law Viola	ations	2

# 2009

$\sim$	HIN	ITV
UU	יוטי	1 I I

# AGENCY

#### OFFENSE CATEGORY

OFFENSE

luefield PD	тот	AL	<b>757</b>
HOMI	CIDE OFFENSES		2
	Murder and Nonnegligent Mansla	aughter	2
SEX C	FFENSES, FORCIBLE		11
	Forcible Fondling		3
	Forcible Rape		7
	Sexual Assault With An Object		1
ASSA	ULT OFFENSES		171
	Aggravated Assault		31
	Intimidation		9
	Simple Assault		135
ROBE	ERY		11
	Robbery		11
BURG	LARY/BREAKING & ENTERIN	IG	117
	Burglary/Breaking & Entering		117
LARC	ENY/THEFT OFFENSES		169
	All Other Larceny		88
	Shoplifting		25
	Theft From Building		8
	Theft From Coin Operated Machi	ne or Device	2
	Theft From Motor Vehicle		29
	Theft of Motor Vehicle Parts/Acc	essories	17
мото	R VEHICLE THEFT		16
	Motor Vehicle Theft		16
ARSO	N		2
	Arson		2
COUN	TERFEITING/FORGERY		19
	Counterfeiting/Forgery		19
DEST	RUCTION/DAMAGE/VANDALI	SM OF PROPERTY	151
	Destruction/Damage/Vandalism	of Property	151
EMBE	ZZLEMENT		3
	Embezzlement		3
FRAU	D OFFENSES		17
	Credit Card/Automatic Teller Fra	ud	8
	False Pretenses/Swindle/Confident	ence Game	8
	Wire Fraud		

# 2009

~	$\overline{}$	П	N	T	V
U	v	u	IN		I

# AGENCY

# OFFENSE CATEGORY

OFFENSE

	# OF OFFENSES
STOLEN PROPERTY OFFENSES	3
Stolen Property Offenses	3
DRUG/NARCOTIC OFFENSES	49
Drug Equipment Violations	1
Drug/Narcotic Violations	49
WEAPON LAW VIOLATIONS	11
Weapon Law Violations	11
Concord College Security TOTAL	74
ASSAULT OFFENSES	18
Aggravated Assault	2
Intimidation	16
<b>BURGLARY/BREAKING &amp; ENTERING</b>	10
Burglary/Breaking & Entering	10
LARCENY/THEFT OFFENSES	26
All Other Larceny	7
Theft From Building	16
Theft From Motor Vehicle	3
DESTRUCTION/DAMAGE/VANDALISM OF PROPE	RTY 9
Destruction/Damage/Vandalism of Property	9
FRAUD OFFENSES	1
Credit Card/Automatic Teller Fraud	1
DRUG/NARCOTIC OFFENSES	10
Drug/Narcotic Violations	10
DNR - 4 - Mercer TOTAL	1
DRUG/NARCOTIC OFFENSES	1
Drug/Narcotic Violations	1

# 2009

	<b>-</b> V
COUNT	l T

#### AGENCY

#### OFFENSE CATEGORY

OFFENSE

Mercer Co SO	TOTAL	1,380
HOMICIDE OFFENSES		2
Murder and Nonneg	ligent Manslaughter	2
SEX OFFENSES, FORCI	BLE	13
Forcible Fondling		6
Forcible Rape		2
Forcible Sodomy		4
Sexual Assault With	An Object	1
ASSAULT OFFENSES		361
Aggravated Assault		62
Intimidation		72
Simple Assault		234
KIDNAPING/ABDUCTION	N	3
Kidnaping/Abductio	n	3
ROBBERY		16
Robbery		16
BURGLARY/BREAKING	& ENTERING	229
Burglary/Breaking &	Entering	229
LARCENY/THEFT OFFE	NSES	268
All Other Larceny		51
Shoplifting		43
Theft From Building		87
Theft From Coin Op	erated Machine or Device	3
Theft From Motor Ve	ehicle	59
Theft of Motor Vehic	le Parts/Accessories	26
MOTOR VEHICLE THEF	г	35
Motor Vehicle Theft		35
ARSON		4
Arson		4
COUNTERFEITING/FOR	GERY	31
Counterfeiting/Forgo	ery	31
DESTRUCTION/DAMAG	E/VANDALISM OF PROPERTY	256
Destruction/Damage	/Vandalism of Property	256
<b>EMBEZZLEMENT</b>		8
Embezzlement		8
FRAUD OFFENSES		48
False Pretenses/Swi	ndle/Confidence Game	40

# 2009

COUN	ΤY	
,	AG	ENCY

# OFFENSE CATEGORY

OFFENSE

	# OF OFFENSES	
Impersonation	8	
STOLEN PROPERTY OFFENSES	8	
Stolen Property Offenses	8	
DRUG/NARCOTIC OFFENSES	67	
<b>Drug Equipment Violations</b>	5	
<b>Drug/Narcotic Violations</b>	64	
PORNOGRAPHY/OBSCENE MATERIAL	1	
Pornography/Obscene Material	1	
WEAPON LAW VIOLATIONS	20	
Weapon Law Violations	20	

# 2009

	<b>-</b> V
COUNT	l T

# AGENCY

#### OFFENSE CATEGORY

OFFENSE

rinceton PD	TOTAL	1,006
HOMICIDE OFF	ENSES	1
Murder and	d Nonnegligent Manslaughter	1
SEX OFFENSES	•	5
Forcible Fo	ondling	2
Forcible Ra	ape	2
Sexual Ass	sault With An Object	1
ASSAULT OFFE	ENSES	178
Aggravated	d Assault	24
Intimidatio	n	40
Simple Ass	sault	114
KIDNAPING/AB	DUCTION	1
Kidnaping/	/Abduction	1
ROBBERY		13
Robbery		13
BURGLARY/BR	EAKING & ENTERING	87
Burglary/B	reaking & Entering	87
LARCENY/THEF	T OFFENSES	330
All Other L	arceny	160
Purse-snat	ching	13
Shoplifting	ı	74
Theft From	Building	4
Theft From	Coin Operated Machine or Device	1
Theft From	Motor Vehicle	51
Theft of Mo	otor Vehicle Parts/Accessories	27
MOTOR VEHICL	E THEFT	23
Motor Vehi	icle Theft	23
ARSON		2
Arson		2
COUNTERFEITI	NG/FORGERY	39
Counterfei	ting/Forgery	39
DESTRUCTION	DAMAGE/VANDALISM OF PROPERTY	201
Destruction	n/Damage/Vandalism of Property	201
EMBEZZLEMEN	ІТ	3
Embezzlen	nent	3
FRAUD OFFENS	SES	23
Credit Care	N/Automatic Teller Fraud	

# 

COUNTY	
AGENO	CY
	OFFENSE CATEGORY
	OFFENSE

	# OF OFFENSES	
False Pretenses/Swindle/Confidence Game	19	
DRUG/NARCOTIC OFFENSES	79	
Drug/Narcotic Violations	79	
PORNOGRAPHY/OBSCENE MATERIAL	1	
Pornography/Obscene Material	1	
PROSTITUTION OFFENSES	10	
Assisting or Promoting Prostitution	1	
Prostitution	9	
WEAPON LAW VIOLATIONS	10	
Weapon Law Violations	10	

# 2009

$\overline{}$	$\overline{}$	П	N	_	<u></u>
U	U	u	IN		T

# AGENCY

# OFFENSE CATEGORY

OFFENSE

TOTAL	1,030
ES	1
nnegligent Manslaughter	1
RCIBLE	9
ng	5
	3
ру	1
NFORCIBLE	1
	1
S	243
sault	34
	65
	146
TION	1
uction	1
	12
	12
ING & ENTERING	133
ng & Entering	133
FFENSES	318
пу	185
	34
or Vehicle	95
/ehicle Parts/Accessories	4
HEFT	35
heft	35
	1
	1
FORGERY	12
• •	12
	144
nage/Vandalism of Property	144
	11
	11
	64
omatic Teller Fraud	8
	TOTAL  ES Innegligent Manslaughter  PRCIBLE Ing  Py INFORCIBLE IS Is ault  TION Inction  ING & ENTERING Ing & Entering  FFENSES Iny  Or Vehicle Vehicle Parts/Accessories HEFT Theft  FORGERY Forgery IAGE/VANDALISM OF PROPERTY Inage/Vandalism of Property  Omatic Teller Fraud

# 2009

	v
COUNT	1

AGENCY

# OFFENSE CATEGORY

OFFENSE

				# OF OFFENSES
	lmp	personation		12
	STOLEN	PROPERTY OFFEN	SES	3
	Sto	len Property Offenses		3
	DRUG/NA	ARCOTIC OFFENSE	S	34
	Dru	g/Narcotic Violations		34
	WEAPON	LAW VIOLATIONS		6
	We	apon Law Violations		6
Tu	ırnpike - Merce	r	TOTAL	23
	SEX OFF	ENSES, FORCIBLE		1
	Sex	cual Assault With An O	bject	1
	ASSAUL <sup>*</sup>	T OFFENSES		2
	Sin	nple Assault		2
	LARCEN	Y/THEFT OFFENSES	3	3
	All	Other Larceny		2
	The	eft From Motor Vehicle		1
	COUNTE	RFEITING/FORGER	Υ	2
	Co	unterfeiting/Forgery		2
	DESTRU	CTION/DAMAGE/VA	NDALISM OF PROPI	ERTY 4
	Des	struction/Damage/Vand	dalism of Property	4
	DRUG/NA	ARCOTIC OFFENSE	S	11
	Dru	g/Narcotic Violations		11
Mineral	County TC	TAL		1156

# 2009

	<b>-</b> V
COUNT	l T

#### AGENCY

#### OFFENSE CATEGORY

OFFENSE

Keyser PD	TOTAL	344
SEX OFFENSES	S, FORCIBLE	7
Forcible Forcible	ondling	2
Forcible R	аре	2
Sexual Ass	sault With An Object	3
SEX OFFENSES	S, NONFORCIBLE	1
Incest		1
ASSAULT OFFE	ENSES	49
Aggravate	d Assault	2
Intimidation	on	1
Simple As	sault	46
ROBBERY		4
Robbery		4
BURGLARY/BR	EAKING & ENTERING	49
Burglary/B	reaking & Entering	49
LARCENY/THEI	FT OFFENSES	108
Shoplifting	9	24
Theft From	n Building	51
Theft From	n Motor Vehicle	27
Theft of Me	otor Vehicle Parts/Accessories	6
MOTOR VEHICI	LE THEFT	3
Motor Veh	icle Theft	3
COUNTERFEITI	ING/FORGERY	2
Counterfei	iting/Forgery	2
DESTRUCTION	/DAMAGE/VANDALISM OF PROPERT	Y 42
Destructio	n/Damage/Vandalism of Property	42
FRAUD OFFENS	SES	9
Credit Car	d/Automatic Teller Fraud	5
False Pret	enses/Swindle/Confidence Game	2
Welfare Fr	aud	1
Wire Frauc	d .	1
DRUG/NARCOT	TIC OFFENSES	69
Drug Equi	pment Violations	6
Drug/Narc	otic Violations	63
PORNOGRAPH	Y/OBSCENE MATERIAL	1
<b>D</b>	hadoh a a a a Matadal	-

# 2009

$\overline{}$	$\overline{}$	П	N	_	<u></u>
U	U	u	IN		T

# AGENCY

#### OFFENSE CATEGORY

OFFENSE

Keyser SP	TOTAL	610
SEX	OFFENSES, FORCIBLE	7
	Forcible Fondling	3
	Forcible Rape	2
	Forcible Sodomy	2
SEX	OFFENSES, NONFORCIBLE	2
	Statutory Rape	2
ASS	AULT OFFENSES	144
	Aggravated Assault	16
	Intimidation	32
	Simple Assault	97
KIDI	NAPING/ABDUCTION	2
	Kidnaping/Abduction	2
ROE	BBERY	2
	Robbery	2
BUR	GLARY/BREAKING & ENTERING	88
	Burglary/Breaking & Entering	88
LAR	CENY/THEFT OFFENSES	122
	All Other Larceny	58
	Shoplifting	7
	Theft From Building	3
	Theft From Coin Operated Machine or Device	1
	Theft From Motor Vehicle	22
	Theft of Motor Vehicle Parts/Accessories	32
МОТ	OR VEHICLE THEFT	11
	Motor Vehicle Theft	11
ARS	ON	4
	Arson	4
COL	INTERFEITING/FORGERY	18
	Counterfeiting/Forgery	18
DES	TRUCTION/DAMAGE/VANDALISM OF PROPERTY	115
	Destruction/Damage/Vandalism of Property	115
EXT	ORTION/BLACKMAIL	1
	Extortion/Blackmail	1
FRA	UD OFFENSES	39
	Credit Card/Automatic Teller Fraud	2
	False Pretenses/Swindle/Confidence Game	33

# 2009

CO	UNTY

#### AGENCY

#### OFFENSE CATEGORY

OFFENSE

	# OF OFFENSES	
Impersonation	4	
STOLEN PROPERTY OFFENSES	5	
Stolen Property Offenses	5	
DRUG/NARCOTIC OFFENSES	37	
<b>Drug/Narcotic Violations</b>	37	
PORNOGRAPHY/OBSCENE MATERIAL	1	
Pornography/Obscene Material	1	
PROSTITUTION OFFENSES	1	
Assisting or Promoting Prostitution	1	
Prostitution	1	
WEAPON LAW VIOLATIONS	8	
Weapon Law Violations	8	

# 2009

COUNT	I T

#### AGENCY

#### OFFENSE CATEGORY

OFFENSE

Mineral Co SO	TOTAL	167
HOMICIDE OFFENSES		1
Murder and Nonne	gligent Manslaughter	1
SEX OFFENSES, FOR	CIBLE	4
Forcible Fondling		2
Forcible Sodomy		1
Sexual Assault Wit	h An Object	1
SEX OFFENSES, NONI	FORCIBLE	1
Incest		1
ASSAULT OFFENSES		76
Aggravated Assau	lt	62
Intimidation		9
Simple Assault		5
ROBBERY		2
Robbery		2
BURGLARY/BREAKING	3 & ENTERING	7
Burglary/Breaking	& Entering	7
LARCENY/THEFT OFF	ENSES	29
All Other Larceny		11
Purse-snatching		1
Shoplifting		7
Theft From Buildin	g	6
Theft From Motor	/ehicle	4
MOTOR VEHICLE THE	FT	1
Motor Vehicle The	it	1
COUNTERFEITING/FO	RGERY	2
Counterfeiting/For	gery	2
DESTRUCTION/DAMAG	SE/VANDALISM OF PROPERTY	12
Destruction/Damag	ge/Vandalism of Property	12
FRAUD OFFENSES		6
False Pretenses/S	windle/Confidence Game	6
DRUG/NARCOTIC OFF		24
Drug/Narcotic Viol	ations	24
WEAPON LAW VIOLAT		2
Weapon Law Viola	tions	2

#### 2009

# OF OFFENSES

COUNT	7		
A	GENCY	]	
	OFF	ENSE	CATEGORY
			OFFENSE

35 **Potomac State College Police TOTAL SEX OFFENSES, FORCIBLE** 1 Forcible Rape **ASSAULT OFFENSES** 2 Simple Assault **BURGLARY/BREAKING & ENTERING Burglary/Breaking & Entering** LARCENY/THEFT OFFENSES **All Other Larceny** Theft From Building **ARSON** Arson **DESTRUCTION/DAMAGE/VANDALISM OF PROPERTY** 8 **Destruction/Damage/Vandalism of Property** 8 **DRUG/NARCOTIC OFFENSES** 11 **Drug/Narcotic Violations** 11 Mingo 1062 **County TOTAL** DNR - 5 - Mingo **TOTAL DRUG/NARCOTIC OFFENSES** 1 **Drug/Narcotic Violations** 1

# 2009

#### COUNTY

#### AGENCY

#### OFFENSE CATEGORY

OFFENSE

Gilbert SP	TOTAL	304
SEX OFFENS	ES, FORCIBLE	3
Forcible	Fondling	1
Forcible	Rape	1
Sexual A	Assault With An Object	1
ASSAULT OF	FENSES	65
Aggrava	ated Assault	16
Intimida	tion	17
Simple A	Assault	33
KIDNAPING/A	ABDUCTION	2
Kidnapi	ng/Abduction	2
BURGLARY/E	BREAKING & ENTERING	32
Burglar	y/Breaking & Entering	32
LARCENY/TH	IEFT OFFENSES	70
All Othe	r Larceny	57
Theft of	Motor Vehicle Parts/Accessories	13
MOTOR VEHI	CLE THEFT	7
Motor V	ehicle Theft	7
ARSON		1
Arson		1
COUNTERFE	ITING/FORGERY	4
Counter	feiting/Forgery	4
DESTRUCTIO	N/DAMAGE/VANDALISM OF PROPERTY	27
Destruc	tion/Damage/Vandalism of Property	27
FRAUD OFFE	NSES	7
False Pr	retenses/Swindle/Confidence Game	5
Imperso	onation	2
STOLEN PRO	PERTY OFFENSES	8
Stolen F	Property Offenses	8
DRUG/NARC	OTIC OFFENSES	71
Drug/Na	rcotic Violations	71
WEAPON LA	W VIOLATIONS	6
Weapon	Law Violations	6

# 2009

~	$\overline{}$	П	N	T	V
U	v	u	IN		I

#### AGENCY

#### OFFENSE CATEGORY

OFFENSE

Mingo Co SO	TOTAL	88
HOMICIDE OFFEN	ISES	1
Murder and N	lonnegligent Manslaughter	1
SEX OFFENSES, I	FORCIBLE	1
Forcible Fond	dling	1
ASSAULT OFFEN	SES	71
Aggravated A	Assault	7
Intimidation		12
Simple Assau	ult	54
BURGLARY/BREA	KING & ENTERING	2
Burglary/Bre	aking & Entering	2
LARCENY/THEFT	OFFENSES	2
Theft From B	uilding	1
Theft From M	otor Vehicle	1
MOTOR VEHICLE	THEFT	2
Motor Vehicle	e Theft	2
DESTRUCTION/DA	AMAGE/VANDALISM OF PROPERT	Y 6
Destruction/[	Damage/Vandalism of Property	6
DRUG/NARCOTIC	OFFENSES	1
Drug/Narcoti	c Violations	1

# 2009

### COUNTY

### AGENCY

### OFFENSE CATEGORY

OFFENSE

Williamson PD	TOTAL	146
SEX OFFENSES, FOR	RCIBLE	1
Forcible Rape		1
ASSAULT OFFENSES	6	43
Aggravated Assa	ult	9
Intimidation		2
Simple Assault		32
KIDNAPING/ABDUCT	ION	1
Kidnaping/Abdud	etion	1
ROBBERY		1
Robbery		1
BURGLARY/BREAKIN	NG & ENTERING	22
Burglary/Breakin	g & Entering	22
LARCENY/THEFT OF	FENSES	23
All Other Larceny	1	18
Shoplifting		1
Theft From Build	ing	1
Theft From Motor	r Vehicle	3
MOTOR VEHICLE TH	EFT	4
Motor Vehicle Th	eft	4
COUNTERFEITING/FO	ORGERY	4
Counterfeiting/Fo	orgery	4
DESTRUCTION/DAM/	AGE/VANDALISM OF PROPERTY	32
Destruction/Dam	age/Vandalism of Property	32
FRAUD OFFENSES		3
False Pretenses/	Swindle/Confidence Game	1
Impersonation		2
STOLEN PROPERTY	OFFENSES	2
Stolen Property 0	Offenses	2
DRUG/NARCOTIC OF	FENSES	10
Drug/Narcotic Vic	olations	10

# 2009

$\boldsymbol{\sim}$	$\hat{}$		NI	$\tau$	•
U	U	u	IN		r

# AGENCY

# OFFENSE CATEGORY

OFFENSE

/illiamson SP	TOTAL	523
SEX OFFENSES, FOR	CIBLE	3
Forcible Fondling	l	2
Forcible Rape		1
SEX OFFENSES, NON	IFORCIBLE	1
Statutory Rape		1
ASSAULT OFFENSES		107
Aggravated Assau	ult	19
Intimidation		26
Simple Assault		63
KIDNAPING/ABDUCTI	ON	1
Kidnaping/Abduc	tion	1
ROBBERY		1
Robbery		1
BURGLARY/BREAKIN	IG & ENTERING	46
Burglary/Breaking	g & Entering	46
LARCENY/THEFT OFF		84
All Other Larceny		44
Shoplifting		5
Theft From Buildi	ng	2
Theft From Motor	Vehicle	5
Theft of Motor Ve	hicle Parts/Accessories	28
MOTOR VEHICLE THE	FT	23
Motor Vehicle The	eft	23
ARSON		3
Arson		3
COUNTERFEITING/FC	RGERY	7
Counterfeiting/Fo	rgery	7
	GE/VANDALISM OF PROPERTY	67
	age/Vandalism of Property	67
FRAUD OFFENSES		14
False Pretenses/S	Swindle/Confidence Game	9
Impersonation		5
STOLEN PROPERTY		1
Stolen Property O		1
DRUG/NARCOTIC OF		148
Drug Equipment \	/iolations	1

# 2009

# OFFENSE CATEGORY OFFENSE # OF OFFENSES Drug/Narcotic Violations 148 WEAPON LAW VIOLATIONS 15 Weapon Law Violations 15 Monongalia County TOTAL 4604

# 2009

	<b>-</b> V
COUNT	l T

# AGENCY

### OFFENSE CATEGORY

OFFENSE

Granville PD	TOTAL	148
SEX OFFENSES	S, FORCIBLE	3
Forcible Fo	ondling	1
Sexual Ass	sault With An Object	2
ASSAULT OFFE	ENSES	19
Aggravated	d Assault	12
Intimidatio	n	4
Simple Ass	sault	3
BURGLARY/BR	EAKING & ENTERING	6
Burglary/B	reaking & Entering	6
LARCENY/THEF	T OFFENSES	69
All Other L	arceny	27
Shoplifting	I	36
Theft From	n Building	2
Theft From	Motor Vehicle	4
ARSON		1
Arson		1
COUNTERFEITI	NG/FORGERY	3
Counterfei	ting/Forgery	3
DESTRUCTION/	DAMAGE/VANDALISM OF PROPERTY	10
Destruction	n/Damage/Vandalism of Property	10
<b>EMBEZZLEMEN</b>	IT	6
Embezzlen	nent	6
FRAUD OFFENS	SES	6
Credit Card	d/Automatic Teller Fraud	4
False Prete	enses/Swindle/Confidence Game	2
STOLEN PROPE	ERTY OFFENSES	1
Stolen Pro	perty Offenses	1
DRUG/NARCOT	IC OFFENSES	18
Drug/Narco	otic Violations	18
PORNOGRAPH	Y/OBSCENE MATERIAL	3
Pornograp	hy/Obscene Material	3
WEAPON LAW	VIOLATIONS	3
Weapon La	aw Violations	2

# 2009

	<b>-</b> V
COUNT	l T

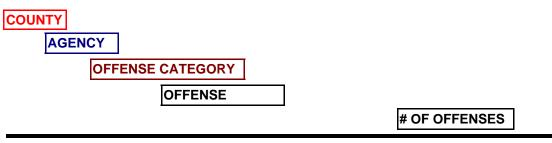
# AGENCY

# OFFENSE CATEGORY

OFFENSE

Ionongalia Co SO	TOTAL	890
SEX OFFENSES, FOR	CIBLE	2
Forcible Fondling		1
Forcible Rape		1
SEX OFFENSES, NON	FORCIBLE	1
Incest		1
ASSAULT OFFENSES		124
Aggravated Assau	ılt	56
Intimidation		15
Simple Assault		57
ROBBERY		2
Robbery		2
<b>BURGLARY/BREAKIN</b>	G & ENTERING	83
Burglary/Breaking	y & Entering	83
LARCENY/THEFT OFF	ENSES	412
All Other Larceny		293
Purse-snatching		2
Shoplifting		69
Theft From Buildin	ng	4
Theft From Motor	Vehicle	45
MOTOR VEHICLE THE	FT	20
Motor Vehicle The	eft	20
ARSON		4
Arson		4
COUNTERFEITING/FO	RGERY	9
Counterfeiting/Fo	rgery	9
DESTRUCTION/DAMA	GE/VANDALISM OF PROPERTY	171
Destruction/Dama	ge/Vandalism of Property	171
<b>EMBEZZLEMENT</b>		2
Embezzlement		2
FRAUD OFFENSES		34
Credit Card/Auton		9
False Pretenses/S	windle/Confidence Game	22
Impersonation		3
DRUG/NARCOTIC OF		19
Drug/Narcotic Vio		19
PORNOGRAPHY/OBS	CENE MATERIAL	2

# 2009



Pornography/Obscene Material

# 2009

$\overline{}$	$\overline{}$	П	N	_	<u></u>
U	U	u	IN		T

# AGENCY

### OFFENSE CATEGORY

OFFENSE

organtown PD	TOTAL	1,857
HOMICIDE OFFENS	ES	1
Murder and Nor	nnegligent Manslaughter	1
SEX OFFENSES, FO	RCIBLE	24
Forcible Fondlin	ng	5
Forcible Rape		11
Forcible Sodom	у	2
Sexual Assault	With An Object	6
ASSAULT OFFENSE	:S	254
Aggravated Ass	ault	88
Intimidation		18
Simple Assault		155
KIDNAPING/ABDUC	TION	1
Kidnaping/Abdu	ıction	1
ROBBERY		23
Robbery		23
BURGLARY/BREAK	ING & ENTERING	209
Burglary/Breaki	ng & Entering	209
LARCENY/THEFT O	FFENSES	632
All Other Larcer	ny	485
Shoplifting		82
Theft From Buil	ding	1
Theft From Motor	or Vehicle	5
Theft of Motor \	/ehicle Parts/Accessories	59
MOTOR VEHICLE TH	HEFT	21
Motor Vehicle T	heft	21
ARSON		5
Arson		5
COUNTERFEITING/F	FORGERY	18
Counterfeiting/F	Forgery	18
	IAGE/VANDALISM OF PROPERTY	516
	nage/Vandalism of Property	516
EMBEZZLEMENT		10
Embezzlement		10
EXTORTION/BLACK	<del></del>	2
Extortion/Black	maii	2
FRAUD OFFENSES		6

# 

COUNTY	
AG	ENCY
	OFFENSE CATEGORY
	OFFENSE

	# OF OFFENSES	
Credit Card/Automatic Teller Fraud	39	
False Pretenses/Swindle/Confidence Game	21	
Impersonation	2	
STOLEN PROPERTY OFFENSES	1	
Stolen Property Offenses	1	
DRUG/NARCOTIC OFFENSES	63	
Drug/Narcotic Violations	63	
WEAPON LAW VIOLATIONS	8	
Weapon Law Violations	8	

# 2009

	<b>-</b> V
COUNT	l T

### AGENCY

### OFFENSE CATEGORY

OFFENSE

organtown SP	TOTAL	1,223
SEX OFFENSES, FORCI	BLE	13
Forcible Fondling		7
Forcible Rape		3
Forcible Sodomy		1
Sexual Assault With	An Object	2
SEX OFFENSES, NONFO	ORCIBLE	1
Statutory Rape		1
ASSAULT OFFENSES		145
Aggravated Assault		26
Intimidation		28
Simple Assault		92
KIDNAPING/ABDUCTIO	N	1
Kidnaping/Abductio	n	1
ROBBERY		17
Robbery		17
BURGLARY/BREAKING	& ENTERING	192
Burglary/Breaking &	Entering	192
LARCENY/THEFT OFFE	NSES	410
All Other Larceny		118
Purse-snatching		1
Shoplifting		88
Theft From Building		38
Theft From Coin Op	erated Machine or Device	1
Theft From Motor Ve	ehicle	112
Theft of Motor Vehic	ele Parts/Accessories	56
MOTOR VEHICLE THEF	т	44
Motor Vehicle Theft		44
ARSON		2
Arson		2
COUNTERFEITING/FOR	GERY	28
Counterfeiting/Forgo	ery	28
DESTRUCTION/DAMAG	E/VANDALISM OF PROPERTY	254
Destruction/Damage	e/Vandalism of Property	254
<b>EMBEZZLEMENT</b>		17
Embezzlement		17

# 2009

		-\/
CO	UN	ΙY

AGENCY

# OFFENSE CATEGORY

OFFENSE

	# OF OFFENSES
FRAUD OFFENSES	54
Credit Card/Automatic Teller Fraud	17
False Pretenses/Swindle/Confidence Game	27
Impersonation	9
Wire Fraud	1
STOLEN PROPERTY OFFENSES	9
Stolen Property Offenses	9
DRUG/NARCOTIC OFFENSES	27
Drug/Narcotic Violations	27
PORNOGRAPHY/OBSCENE MATERIAL	1
Pornography/Obscene Material	1
WEAPON LAW VIOLATIONS	3
Weapon Law Violations	3
tf Monongalia Valley Drug TOTAL	21
DRUG/NARCOTIC OFFENSES	21
Drug/Narcotic Violations	21

# 2009

~	$\overline{}$	П	N	T	V
U	v	u	IN		I

AGENCY

### OFFENSE CATEGORY

OFFENSE

Westover PD	TOTAL	31
ASSAULT OFF	ENSES	14
Aggravat	ed Assault	1
Intimidat	ion	1
Simple A	ssault	12
ROBBERY		1
Robbery		1
BURGLARY/B	REAKING & ENTERING	6
Burglary	/Breaking & Entering	6
LARCENY/THI	EFT OFFENSES	1
All Other	Larceny	1
MOTOR VEHIC	CLE THEFT	1
Motor Ve	hicle Theft	1
COUNTERFEI	TING/FORGERY	1
Counterf	eiting/Forgery	1
DESTRUCTION	N/DAMAGE/VANDALISM OF PROPER	RTY 2
Destructi	ion/Damage/Vandalism of Property	2
FRAUD OFFE	NSES	2
False Pre	etenses/Swindle/Confidence Game	2
DRUG/NARCO	TIC OFFENSES	2
Drug/Nar	cotic Violations	2
WEAPON LAW	/ VIOLATIONS	1
Weapon	Law Violations	1

# 2009

$\boldsymbol{\sim}$	$\hat{}$		NI	$\tau$	•
U	U	u	IN		r

# AGENCY

# OFFENSE CATEGORY

OFFENSE

V UNIVERSITY - POLICE	TOTAL	434
SEX OFFENSES, FORCIBLE		5
Forcible Fondling		3
Forcible Rape		1
Forcible Sodomy		1
ASSAULT OFFENSES		84
Aggravated Assault		30
Intimidation		20
Simple Assault		37
ROBBERY		3
Robbery		3
<b>BURGLARY/BREAKING &amp; E</b>	ENTERING	10
Burglary/Breaking & En	tering	10
LARCENY/THEFT OFFENSE	ES	152
All Other Larceny		36
Pocket-picking		2
Theft From Building		82
Theft From Coin Operate	ed Machine or Device	2
Theft From Motor Vehic	le	30
MOTOR VEHICLE THEFT		4
Motor Vehicle Theft		4
ARSON		1
Arson		1
DESTRUCTION/DAMAGE/V	ANDALISM OF PROPERTY	111
Destruction/Damage/Val	ndalism of Property	111
<b>EMBEZZLEMENT</b>		1
Embezzlement		1
FRAUD OFFENSES		17
Credit Card/Automatic T	eller Fraud	4
False Pretenses/Swindle	e/Confidence Game	12
Impersonation		1
DRUG/NARCOTIC OFFENSI	ES	37
Drug Equipment Violation	ons	5
Drug/Narcotic Violations	5	37
WEAPON LAW VIOLATIONS	3	1
Weapon I aw Violations		1

# 2009

C	n	IIN	ITY
<b>U</b>	•	UIT	

AGENCY

### OFFENSE CATEGORY

OFFENSE

lonroe	County	TOTAL	338
	Monroe Co So	O TOTAL	121
•	ASSA	AULT OFFENSES	43
		Aggravated Assault	8
		Simple Assault	35
	ROBI	BERY	1
		Robbery	1
	BURG	GLARY/BREAKING & ENTERING	22
		Burglary/Breaking & Entering	22
	LARC	CENY/THEFT OFFENSES	22
		All Other Larceny	12
		Theft From Building	8
		Theft From Motor Vehicle	1
		Theft of Motor Vehicle Parts/Accessories	1
	DES1	TRUCTION/DAMAGE/VANDALISM OF PROPERTY	26
		Destruction/Damage/Vandalism of Property	26
	FRAU	JD OFFENSES	1
		Credit Card/Automatic Teller Fraud	1
	STOL	LEN PROPERTY OFFENSES	1
		Stolen Property Offenses	1
	DRU	G/NARCOTIC OFFENSES	1
		Drug/Narcotic Violations	1
	WEA	PON LAW VIOLATIONS	4
		Weapon Law Violations	4

# 2009

	<b>-</b> V
COUNT	l T

# AGENCY

# OFFENSE CATEGORY

OFFENSE

Union SP	TOTAL	217
SEX OFFENSES	, FORCIBLE	
Forcible Fo	ndling	
Sexual Ass	ault With An Object	
SEX OFFENSES	, NONFORCIBLE	
Statutory R	ape	
ASSAULT OFFE	NSES	5
Aggravated	l Assault	
Intimidation	1	3
Simple Ass	ault	1
BURGLARY/BRI	EAKING & ENTERING	4
Burglary/Bı	reaking & Entering	4
LARCENY/THEF	T OFFENSES	3
All Other La	arceny	2
Theft From	Building	
Theft From	Motor Vehicle	
Theft of Mo	tor Vehicle Parts/Accessories	
MOTOR VEHICL	E THEFT	
Motor Vehi	cle Theft	
COUNTERFEITI	NG/FORGERY	
Counterfeit	ing/Forgery	
DESTRUCTION/	DAMAGE/VANDALISM OF PROPERTY	2
Destruction	n/Damage/Vandalism of Property	2
FRAUD OFFENS	ES	1
False Prete	nses/Swindle/Confidence Game	1
STOLEN PROPE	RTY OFFENSES	
Stolen Prop	perty Offenses	
DRUG/NARCOT		1
_	tic Violations	1
	//OBSCENE MATERIAL	
	ny/Obscene Material	
WEAPON LAW \		
Weapon La	w Violations	
County TOTAL		576

# 2009

$\sim$	$\hat{}$		NI	$\tau$	•
U	U	u	IN		r

# AGENCY

# OFFENSE CATEGORY

OFFENSE

erkeley Springs SP	TOTAL	305
SEX OFFENSES, FORC	IBLE	2
Forcible Fondling		1
Forcible Rape		1
ASSAULT OFFENSES		71
Aggravated Assaul	t	11
Intimidation		22
Simple Assault		38
ROBBERY		1
Robbery		1
BURGLARY/BREAKING	& ENTERING	57
Burglary/Breaking	& Entering	57
LARCENY/THEFT OFFE	ENSES	70
All Other Larceny		18
Shoplifting		6
Theft From Building	g	17
Theft From Coin O	perated Machine or Device	2
Theft From Motor V	/ehicle	8
Theft of Motor Vehi	icle Parts/Accessories	19
MOTOR VEHICLE THE	-т	12
Motor Vehicle Thef	t	12
COUNTERFEITING/FOR	RGERY	6
Counterfeiting/Forg	gery	6
DESTRUCTION/DAMAG	SE/VANDALISM OF PROPERTY	57
Destruction/Damag	e/Vandalism of Property	57
<b>EMBEZZLEMENT</b>		1
Embezzlement		1
FRAUD OFFENSES		14
Credit Card/Automa	atic Teller Fraud	1
False Pretenses/Sv	vindle/Confidence Game	6
Impersonation		3
Wire Fraud		4
STOLEN PROPERTY O	FFENSES	4
Stolen Property Off	fenses	4
DRUG/NARCOTIC OFF		9
Drug/Narcotic Viola	ations	0

# 2009

# AGENCY OFFENSE CATEGORY OFFENSE # OF OFFENSES WEAPON LAW VIOLATIONS 1 Weapon Law Violations 1

# 2009

$\overline{}$	$\overline{}$	П	N	_	<u></u>
U	U	u	IN		T


# AGENCY

### OFFENSE CATEGORY

OFFENSE

organ Co SO	TOTAL	271
SEX OFFENSES, F	ORCIBLE	3
Forcible Fondl	ing	1
Forcible Rape		2
SEX OFFENSES, N	ONFORCIBLE	1
Statutory Rape	•	1
ASSAULT OFFENS	ES	64
Aggravated As	sault	8
Intimidation		7
Simple Assaul	t	49
BURGLARY/BREAK	KING & ENTERING	30
Burglary/Break	king & Entering	30
LARCENY/THEFT O	OFFENSES	70
All Other Larce	eny	56
Pocket-picking	J	2
Shoplifting		2
Theft From Bu	ilding	2
Theft From Mo	tor Vehicle	7
Theft of Motor	Vehicle Parts/Accessories	1
MOTOR VEHICLE T	HEFT	8
Motor Vehicle	Theft	8
ARSON		1
Arson		1
COUNTERFEITING	/FORGERY	1
Counterfeiting	/Forgery	1
DESTRUCTION/DA	MAGE/VANDALISM OF PROPERTY	53
Destruction/Da	amage/Vandalism of Property	53
FRAUD OFFENSES	<b>;</b>	12
Credit Card/Au	tomatic Teller Fraud	2
False Pretense	es/Swindle/Confidence Game	9
Impersonation		1
STOLEN PROPERT	Y OFFENSES	1
Stolen Propert	y Offenses	1
DRUG/NARCOTIC (	OFFENSES	23
Drug/Narcotic	Violations	23
<b>WEAPON LAW VIO</b>	LATIONS	4
Weapon Law V	liolations	

# 



# 2009

	<b>-</b> V
COUNT	l T

# AGENCY

# OFFENSE CATEGORY

OFFENSE

Nicholas Co SO	TOTAL	1,217
HOMICIDE OFFENSES	<u> </u>	1
Murder and Nonne	egligent Manslaughter	1
SEX OFFENSES, FOR		7
Forcible Fondling		3
Forcible Rape		3
Forcible Sodomy		1
ASSAULT OFFENSES		391
Aggravated Assau	ılt	33
Intimidation		197
Simple Assault		171
KIDNAPING/ABDUCTI	ON	12
Kidnaping/Abduct	tion	12
ROBBERY		2
Robbery		2
BURGLARY/BREAKIN		101
Burglary/Breaking	g & Entering	101
LARCENY/THEFT OFF	ENSES	358
All Other Larceny		157
Pocket-picking		1
Purse-snatching		1
Shoplifting		33
Theft From Buildin	ng	96
Theft From Coin C	Operated Machine or Device	1
Theft From Motor	Vehicle	38
Theft of Motor Vel	nicle Parts/Accessories	38
MOTOR VEHICLE THE	FT	30
Motor Vehicle The	eft	30
ARSON		2
Arson		2
COUNTERFEITING/FO	RGERY	21
Counterfeiting/For	rgery	21
DESTRUCTION/DAMA	GE/VANDALISM OF PROPERTY	197
Destruction/Dama	ge/Vandalism of Property	197
<b>EMBEZZLEMENT</b>		1
Embezzlement		1

# 2009

CO	IINTY
$\mathbf{c}$	O1111

AGENCY

### OFFENSE CATEGORY

OFFENSE

	# OF OFFENSES	
EXTORTION/BLACKMAIL	1	
Extortion/Blackmail	1	
FRAUD OFFENSES	30	
Credit Card/Automatic Teller Fraud	9	
False Pretenses/Swindle/Confidence Game	20	
Impersonation	1	
STOLEN PROPERTY OFFENSES	6	
Stolen Property Offenses	6	
DRUG/NARCOTIC OFFENSES	24	
Drug Equipment Violations	3	
Drug/Narcotic Violations	23	
WEAPON LAW VIOLATIONS	14	
Weapon Law Violations	14	

# 2009

$\sim$	I IN	ITV
UU	יוטי	1 I I

# AGENCY

### OFFENSE CATEGORY

OFFENSE

Richwood SP	TOTAL	113
HOMICIDE OFFER	NSES	1
Murder and I	Nonnegligent Manslaughter	1
SEX OFFENSES,	FORCIBLE	1
Sexual Assa	ult With An Object	1
ASSAULT OFFEN	ISES	20
Aggravated A	Assault	3
Intimidation		10
Simple Assa	ult	8
ROBBERY		1
Robbery		1
BURGLARY/BRE	AKING & ENTERING	4
Burglary/Bre	eaking & Entering	4
LARCENY/THEFT	OFFENSES	27
All Other Lar	ceny	10
Shoplifting		3
Theft From E	Building	5
Theft From M	Motor Vehicle	7
Theft of Motor	or Vehicle Parts/Accessories	2
MOTOR VEHICLE	THEFT	3
Motor Vehicl	le Theft	3
COUNTERFEITIN	G/FORGERY	9
Counterfeitir	ng/Forgery	9
DESTRUCTION/D	AMAGE/VANDALISM OF PROPERTY	14
	Damage/Vandalism of Property	14
FRAUD OFFENSE	S	9
Credit Card/	Automatic Teller Fraud	3
False Preten	ses/Swindle/Confidence Game	5
Impersonation	on	1
STOLEN PROPER		1
	erty Offenses	1
DRUG/NARCOTIC	•	20
	nent Violations	1
Drug/Narcoti		20
WEAPON LAW VI		1
Waspen Law		

# 2009

	<b>-</b> V
COUNT	l T

### AGENCY

### OFFENSE CATEGORY

OFFENSE

Summersville PD	TOTAL	352
ASSAULT OFFENS	ES	54
Aggravated As	sault	6
Intimidation		3
Simple Assault	t	47
BURGLARY/BREAK	(ING & ENTERING	11
Burglary/Break	king & Entering	11
LARCENY/THEFT C	FFENSES	210
All Other Larce	eny	62
Purse-snatchin	ng	4
Shoplifting		108
Theft From Bui	ilding	5
Theft From Coi	in Operated Machine or Device	2
Theft From Mo	tor Vehicle	26
Theft of Motor	Vehicle Parts/Accessories	3
MOTOR VEHICLE T	HEFT	6
Motor Vehicle	Theft	6
COUNTERFEITING/	FORGERY	12
Counterfeiting/	/Forgery	12
DESTRUCTION/DAI	MAGE/VANDALISM OF PROPERTY	29
Destruction/Da	mage/Vandalism of Property	29
FRAUD OFFENSES		4
Credit Card/Au	tomatic Teller Fraud	2
False Pretense	s/Swindle/Confidence Game	2
STOLEN PROPERT	Y OFFENSES	3
Stolen Property	y Offenses	3
DRUG/NARCOTIC (	OFFENSES	21
Drug/Narcotic '	Violations	21

# 2009

	<b>-</b> V
COUNT	l T

# AGENCY

### OFFENSE CATEGORY

OFFENSE

Summersville SP	TOTAL	173
HOMICIDE OFFENSE	S	1
Murder and Nonn	negligent Manslaughter	1
SEX OFFENSES, FOR	RCIBLE	3
Forcible Fondling	9	1
Sexual Assault W	/ith An Object	2
SEX OFFENSES, NON	NFORCIBLE	1
Statutory Rape		1
ASSAULT OFFENSES	6	25
Aggravated Assa	ult	2
Intimidation		8
Simple Assault		16
BURGLARY/BREAKIN	NG & ENTERING	16
Burglary/Breakin	g & Entering	10
LARCENY/THEFT OF		58
All Other Larceny	<i>'</i>	1:
Shoplifting		2
Theft From Buildi	ing	22
Theft From Motor	r Vehicle	11
Theft of Motor Ve	hicle Parts/Accessories	10
MOTOR VEHICLE THI	EFT	
Motor Vehicle The	eft	
COUNTERFEITING/FO	DRGERY	7
Counterfeiting/Fo	orgery	7
	AGE/VANDALISM OF PROPERTY	28
Destruction/Dama	age/Vandalism of Property	28
FRAUD OFFENSES		11
	matic Teller Fraud	
	Swindle/Confidence Game	9
STOLEN PROPERTY		3
Stolen Property C		;
DRUG/NARCOTIC OF		11
Drug/Narcotic Vic	Diations	1′
tf Central WV Drug	TOTAL	2
DRUG/NARCOTIC OF		2
Drug/Narcotic Vic	olations	

# 

COUNTY	OFFENSE CATEGORY OFFENSE	# O	F OFFENSES	
Ohio	County TOTAL		3130	
	Bethlehem PD	TOTAL	12	
	BURGLARY/BREAKING			
	Burglary/Breaking		1	
	LARCENY/THEFT OFFE	ENSES	4	
	All Other Larceny		1	
	Theft From Coin O	perated Machine or Device	3	
	COUNTERFEITING/FOR	RGERY	2	
	Counterfeiting/Forg	gery	2	
	DESTRUCTION/DAMAG	SE/VANDALISM OF PROPERTY	<b>'</b> 4	
	Destruction/Damag	ge/Vandalism of Property	4	
	STOLEN PROPERTY O	FFENSES	1	
	Stolen Property Off	fenses	4	

# 2009

	<b>-</b> V
COUNT	l T


# AGENCY

# OFFENSE CATEGORY

OFFENSE

hio Co SO	ТОТ	AL	292
SEX (	OFFENSES, FORCIBLE		7
	Forcible Fondling		4
	Forcible Rape		1
	Forcible Sodomy		1
	Sexual Assault With An Object		1
SEX (	OFFENSES, NONFORCIBLE		1
	Incest		1
ASSA	ULT OFFENSES		88
	Aggravated Assault		62
	Intimidation		13
	Simple Assault		13
BURG	LARY/BREAKING & ENTERING	NG	26
	Burglary/Breaking & Entering		26
LARC	ENY/THEFT OFFENSES		94
	All Other Larceny		40
	Shoplifting		34
	Theft From Building		8
	Theft From Motor Vehicle		12
МОТО	OR VEHICLE THEFT		$\epsilon$
	Motor Vehicle Theft		e
ARSC	N		1
	Arson		1
COUN	ITERFEITING/FORGERY		12
	Counterfeiting/Forgery		12
DEST	RUCTION/DAMAGE/VANDALI	SM OF PROPERTY	22
	Destruction/Damage/Vandalism	of Property	22
EMBE	ZZLEMENT		2
	Embezzlement		2
FRAU	D OFFENSES	_	13
	Credit Card/Automatic Teller Fra		6
	False Pretenses/Swindle/Confidence	ence Game	5
	Impersonation		2
DRUG	S/NARCOTIC OFFENSES		17
	Drug/Narcotic Violations		17
WEAR	PON LAW VIOLATIONS		3
	Weapon Law Violations		3

# 



# 2009

$\sim$	I IN	ITV
UU	יוטי	1 I I

# AGENCY

### OFFENSE CATEGORY

OFFENSE

Vheeling PD	TOTAL	2,635
HOMICIDE OFFEN	SES	1
Murder and N	onnegligent Manslaughter	1
SEX OFFENSES, F	FORCIBLE	34
Forcible Fond	lling	12
Forcible Rape	•	22
ASSAULT OFFENS	SES	672
Aggravated A	ssault	67
Intimidation		233
Simple Assau	ılt	382
KIDNAPING/ABDU	ICTION	2
Kidnaping/Ab	duction	2
ROBBERY		36
Robbery		36
BURGLARY/BREA	KING & ENTERING	202
Burglary/Brea	aking & Entering	202
LARCENY/THEFT	OFFENSES	753
All Other Lard	eny	403
Shoplifting		97
Theft From Bo	uilding	53
Theft From M	otor Vehicle	171
Theft of Moto	r Vehicle Parts/Accessories	31
MOTOR VEHICLE	THEFT	54
Motor Vehicle	e Theft	54
ARSON		4
Arson		4
COUNTERFEITING	G/FORGERY	70
Counterfeiting	g/Forgery	70
DESTRUCTION/DA	AMAGE/VANDALISM OF PROPERTY	508
Destruction/D	amage/Vandalism of Property	508
<b>EMBEZZLEMENT</b>		4
Embezzlemer		4
EXTORTION/BLAC	·····	1
Extortion/Black		1
FRAUD OFFENSES	-	96
	utomatic Teller Fraud	34
False Pretens	es/Swindle/Confidence Game	54

# 2009

$\overline{}$	LINITY
CU	UNIT

AGENCY

### OFFENSE CATEGORY

OFFENSE

	# OF OFFENSES	
Impersonation	8	
STOLEN PROPERTY OFFENSES	10	
Stolen Property Offenses	10	
DRUG/NARCOTIC OFFENSES	140	
Drug Equipment Violations	2	
Drug/Narcotic Violations	139	
PORNOGRAPHY/OBSCENE MATERIAL	3	
Pornography/Obscene Material	3	
PROSTITUTION OFFENSES	4	
Assisting or Promoting Prostitution	1	
Prostitution	3	
WEAPON LAW VIOLATIONS	28	
Weapon Law Violations	28	

# 2009

	<b>-</b> V
COUNT	l T

AGENCY

# OFFENSE CATEGORY

OFFENSE

Whe	eling SP TO	OTAL	127
	SEX OFFENSES, FORCIBLE		3
	Forcible Fondling		1
	Forcible Rape		1
	Sexual Assault With An Object	t	1
	ASSAULT OFFENSES		18
	Aggravated Assault		3
	Intimidation		5
	Simple Assault		10
	<b>BURGLARY/BREAKING &amp; ENTER</b>	RING	10
	Burglary/Breaking & Entering		10
	LARCENY/THEFT OFFENSES		41
	All Other Larceny		18
	Shoplifting		15
	Theft From Motor Vehicle		2
	Theft of Motor Vehicle Parts/A	ccessories	6
	MOTOR VEHICLE THEFT		4
	Motor Vehicle Theft		4
	COUNTERFEITING/FORGERY		5
	Counterfeiting/Forgery		5
	DESTRUCTION/DAMAGE/VANDA	LISM OF PROPERTY	12
	Destruction/Damage/Vandalisa	m of Property	12
	<b>EMBEZZLEMENT</b>		1
	Embezzlement		1
	FRAUD OFFENSES		11
	False Pretenses/Swindle/Conf	idence Game	10
	Impersonation		1
	DRUG/NARCOTIC OFFENSES		21
	<b>Drug/Narcotic Violations</b>		21
	PORNOGRAPHY/OBSCENE MAT	ERIAL	1
	Pornography/Obscene Materia	ıl	1
leton	County TOTAL		125

# 2009

	<b>-</b> V
COUNT	l T

# AGENCY

# OFFENSE CATEGORY

OFFENSE

Fran	klin SP T	OTAL	125
	SEX OFFENSES, FORCIBLE		6
	Forcible Fondling		3
	Forcible Rape		4
	ASSAULT OFFENSES		33
	Aggravated Assault		2
	Intimidation		9
	Simple Assault		23
	KIDNAPING/ABDUCTION		1
	Kidnaping/Abduction		1
	ROBBERY		1
	Robbery		1
	<b>BURGLARY/BREAKING &amp; ENTE</b>	RING	17
	Burglary/Breaking & Entering	g	17
	LARCENY/THEFT OFFENSES		23
	All Other Larceny		14
	Shoplifting		2
	Theft From Building		3
	Theft From Motor Vehicle		4
	MOTOR VEHICLE THEFT		3
	Motor Vehicle Theft		3
	ARSON		1
	Arson		1
	COUNTERFEITING/FORGERY		2
	Counterfeiting/Forgery		2
	DESTRUCTION/DAMAGE/VAND	ALISM OF PROPERTY	18
	Destruction/Damage/Vandali	sm of Property	18
	FRAUD OFFENSES		1
	Credit Card/Automatic Teller	Fraud	1
	STOLEN PROPERTY OFFENSE	S	2
	Stolen Property Offenses		2
	DRUG/NARCOTIC OFFENSES		13
	Drug/Narcotic Violations		13
	WEAPON LAW VIOLATIONS		2
	Weapon Law Violations		2
easants	County TOTAL		78

# 2009

COUNT	I T

# AGENCY

### OFFENSE CATEGORY

OFFENSE

	# O	F OFFENSES	
Pleasants Co SO	TOTAL	6	•
ASSAULT OFFENSES		3	
Aggravated Assaul	lt	1	
Simple Assault		2	
BURGLARY/BREAKING	3 & ENTERING	1	
Burglary/Breaking	& Entering	1	
DESTRUCTION/DAMAG	SE/VANDALISM OF PROPERTY	<b>/</b> 1	
Destruction/Damag	ge/Vandalism of Property	1	
DRUG/NARCOTIC OFF	ENSES	1	
Drug/Narcotic Viol	ations	1	
St Marys SP	TOTAL	72	
SEX OFFENSES, FOR	CIBLE	3	
Forcible Fondling		2	
Sexual Assault Wit	h An Object	1	
SEX OFFENSES, NONE	FORCIBLE	1	
Statutory Rape		1	
ASSAULT OFFENSES		24	
Aggravated Assaul	lt	2	
Intimidation		5	
Simple Assault		17	
BURGLARY/BREAKING	8 & ENTERING	5	
Burglary/Breaking	& Entering	5	
LARCENY/THEFT OFFI	ENSES	11	
All Other Larceny		10	
Theft From Buildin	g	1	
ARSON		1	
Arson		1	
COUNTERFEITING/FOI		2	
Counterfeiting/For		2	
	GE/VANDALISM OF PROPERTY	_	
•	ge/Vandalism of Property	13	
FRAUD OFFENSES		10	
Credit Card/Autom		1	
	windle/Confidence Game	9	
DRUG/NARCOTIC OFF		2	
Drug/Narcotic Viola	ations	2	

# 2009

$\sim$	$\hat{}$		NI	TV
U	U	u	IN	I T

AGENCY

### OFFENSE CATEGORY

OFFENSE

Pocahontas	County	TOTAL	224
Mar	linton SP	TOTAL	222
	SEX	OFFENSES, FORCIBLE	3
		Forcible Fondling	1
		Forcible Rape	1
		Sexual Assault With An Object	1
	ASS/	AULT OFFENSES	59
		Aggravated Assault	15
		Intimidation	10
		Simple Assault	35
	KIDN	APING/ABDUCTION	1
		Kidnaping/Abduction	1
	BURG	GLARY/BREAKING & ENTERING	25
		Burglary/Breaking & Entering	25
	LARC	CENY/THEFT OFFENSES	49
		All Other Larceny	36
		Shoplifting	11
		Theft From Motor Vehicle	2
	MOT	OR VEHICLE THEFT	2
		Motor Vehicle Theft	2
	ARSO	ON	1
		Arson	1
	COU	NTERFEITING/FORGERY	5
		Counterfeiting/Forgery	5
	DES1	RUCTION/DAMAGE/VANDALISM OF PROPERTY	36
		Destruction/Damage/Vandalism of Property	36
	EMBI	EZZLEMENT	1
		Embezzlement	1
	FRAU	JD OFFENSES	4
		False Pretenses/Swindle/Confidence Game	3
		Impersonation	1
	DRU	G/NARCOTIC OFFENSES	34
		Drug/Narcotic Violations	34
	PORI	NOGRAPHY/OBSCENE MATERIAL	1
		Pornography/Obscene Material	1

# 

COUNT	<u> </u>				
Α	GENCY				
_	OFFENS	E CATEGORY			
	OFFENS	E CATEGORY	<u>.</u>		
		OFFENSE			
			# (	OF OFFEN	ISES
	Pocahontas C	o SO	TOTAL	2	
	DRUG	S/NARCOTIC OFFENSES	3		2
		<b>Drug/Narcotic Violations</b>			2
Preston	County	TOTAL			792
	Kingwood PD		TOTAL	32	
		OFFENSES, FORCIBLE	_		1
		Forcible Rape			1
	ASSA	ULT OFFENSES			7
		Aggravated Assault			3
		Intimidation			1
		Simple Assault			3
	BURG	GLARY/BREAKING & EN	ITERING		2
		Burglary/Breaking & Ente	ring		2
	LARC	ENY/THEFT OFFENSES	6		14
		All Other Larceny			8
		Shoplifting			1
		Theft From Building			4
		Theft From Motor Vehicle			1
	COU	NTERFEITING/FORGERY	<b>(</b>		1
		Counterfeiting/Forgery			1
	DEST	RUCTION/DAMAGE/VAI		ΓΥ	5
		Destruction/Damage/Vano	lalism of Property		5
	DRUG	S/NARCOTIC OFFENSES	3		1
		Drug/Narcotic Violations			1
	WEA	PON LAW VIOLATIONS			1
		Weapon Law Violations			1

# 2009

$\sim$	$\sim$			~
	M	ш		v
v	•	91	<b>4</b> I	

# AGENCY

### OFFENSE CATEGORY

OFFENSE

ingwood SP	TOTAL	347
SEX OFFENSES,	FORCIBLE	8
Forcible Fon	dling	3
Forcible Rap	e	5
ASSAULT OFFEN	SES	67
Aggravated A	Assault	8
Intimidation		9
Simple Assa	ult	50
ROBBERY		1
Robbery		1
BURGLARY/BRE/	AKING & ENTERING	49
Burglary/Bre	aking & Entering	49
LARCENY/THEFT	OFFENSES	64
All Other Lar	ceny	51
Shoplifting		6
Theft From B	Building	1
Theft From N	Motor Vehicle	3
Theft of Moto	or Vehicle Parts/Accessories	3
MOTOR VEHICLE	THEFT	19
Motor Vehicl	e Theft	19
ARSON		2
Arson		2
COUNTERFEITING	G/FORGERY	5
Counterfeitin	ng/Forgery	5
DESTRUCTION/D	AMAGE/VANDALISM OF PROPERTY	72
Destruction/l	Damage/Vandalism of Property	72
<b>EMBEZZLEMENT</b>		2
Embezzleme	nt	2
FRAUD OFFENSE	S	14
False Preten	ses/Swindle/Confidence Game	12
Impersonation	on	3
STOLEN PROPER	RTY OFFENSES	1
Stolen Prope	erty Offenses	1
DRUG/NARCOTIC	OFFENSES	41
Drug/Narcoti	c Violations	41
WEAPON LAW VI		1
Weapon Law	Violations	1

# 2009

$\overline{}$	$\overline{}$	П	N	_	<u></u>
U	U	u	IN		T


# AGENCY

### OFFENSE CATEGORY

OFFENSE

Preston Co SO	TOTAL	413
SEX OFFENSES, FORCI	BLE	8
Forcible Fondling		1
Forcible Rape		2
Sexual Assault With	An Object	5
ASSAULT OFFENSES		141
Aggravated Assault		66
Intimidation		48
Simple Assault		29
BURGLARY/BREAKING	& ENTERING	59
Burglary/Breaking &	Entering	59
LARCENY/THEFT OFFEI	NSES	96
All Other Larceny		71
Shoplifting		8
Theft From Building		4
Theft From Coin Ope	erated Machine or Device	1
Theft From Motor Ve	hicle	9
Theft of Motor Vehic	le Parts/Accessories	3
MOTOR VEHICLE THEFT	г	16
Motor Vehicle Theft		16
ARSON		5
Arson		5
COUNTERFEITING/FOR	GERY	4
Counterfeiting/Forge	ery	4
DESTRUCTION/DAMAGE	E/VANDALISM OF PROPERTY	53
Destruction/Damage	/Vandalism of Property	53
<b>EMBEZZLEMENT</b>		1
Embezzlement		1
FRAUD OFFENSES		9
Credit Card/Automat	ic Teller Fraud	1
False Pretenses/Swi	ndle/Confidence Game	7
Impersonation		1
DRUG/NARCOTIC OFFE	NSES	15
Drug Equipment Vio	lations	1
Drug/Narcotic Violat	ions	14
WEAPON I AW VIOLATIO	ONS	1

# 



## 2009

	<b>-</b> V
COUNT	l T

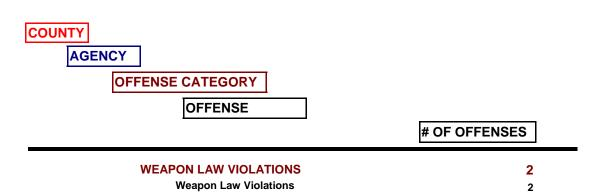
## AGENCY

## OFFENSE CATEGORY

OFFENSE

Iurricane PD	TOTAL	559
SEX OFFENSES, FO	RCIBLE	7
Forcible Rape		5
Forcible Sodom	у	2
ASSAULT OFFENSE	S	65
Aggravated Ass	ault	6
Intimidation		18
Simple Assault		41
ROBBERY		3
Robbery		3
BURGLARY/BREAKI	NG & ENTERING	15
Burglary/Breaki	ng & Entering	15
LARCENY/THEFT OF	FFENSES	173
All Other Larcer	ny	66
Shoplifting		55
Theft From Build	ding	17
Theft From Moto	or Vehicle	33
Theft of Motor V	ehicle Parts/Accessories	4
MOTOR VEHICLE TH	IEFT	10
Motor Vehicle T	heft	10
ARSON		1
Arson		1
COUNTERFEITING/F	ORGERY	2
Counterfeiting/F	orgery	2
DESTRUCTION/DAM	AGE/VANDALISM OF PROPERTY	98
Destruction/Dan	nage/Vandalism of Property	98
<b>EMBEZZLEMENT</b>		3
Embezzlement		3
FRAUD OFFENSES		22
Credit Card/Auto	omatic Teller Fraud	6
False Pretenses	/Swindle/Confidence Game	10
Impersonation		6
Wire Fraud		1
STOLEN PROPERTY	OFFENSES	1
Stolen Property	Offenses	1
DRUG/NARCOTIC O	FFENSES	154
Drug/Narcotic V	iolations	154

## 



## 2009

$\sim$	I IN	ITV
UU	יוטי	1 I I

## AGENCY

#### OFFENSE CATEGORY

OFFENSE

Putnam Co SO	TOTAL	1,678
HOMICIDE OFFENS	SES	2
Murder and No	onnegligent Manslaughter	2
SEX OFFENSES, F	ORCIBLE	12
Forcible Fond	ling	1
Forcible Rape		6
Forcible Sodo	my	1
Sexual Assaul	t With An Object	4
SEX OFFENSES, N	ONFORCIBLE	3
Statutory Rap	e	3
ASSAULT OFFENS	SES	351
Aggravated As	ssault	28
Intimidation		69
Simple Assaul	lt	257
KIDNAPING/ABDU	CTION	2
Kidnaping/Abo	duction	2
ROBBERY		13
Robbery		13
BURGLARY/BREA	KING & ENTERING	197
Burglary/Brea	king & Entering	197
LARCENY/THEFT	OFFENSES	487
All Other Larc	eny	293
Shoplifting		77
Theft From Bu	illding	13
Theft From Mo	otor Vehicle	105
MOTOR VEHICLE	THEFT	74
Motor Vehicle	Theft	74
ARSON		3
Arson		3
COUNTERFEITING	/FORGERY	33
Counterfeiting	/Forgery	33
DESTRUCTION/DA	MAGE/VANDALISM OF PROPERTY	327
Destruction/Destru	amage/Vandalism of Property	327
<b>EMBEZZLEMENT</b>		8
Embezzlemen	t	8
FRAUD OFFENSES		55
Credit Card/A	utomatic Teller Fraud	27

# 2009

$\overline{}$	$\overline{}$	П	N	_	<u></u>
U	U	u	IN		T

AGENCY

## OFFENSE CATEGORY

OFFENSE

			# OF OFFENSES	
	False Pretenses/Swindle/Co	onfidence Game	20	
	Impersonation		8	
STO	DLEN PROPERTY OFFENSE	ES	1	
	Stolen Property Offenses		1	
DR	UG/NARCOTIC OFFENSES		96	
	<b>Drug Equipment Violations</b>		10	
	<b>Drug/Narcotic Violations</b>		86	
WE	APON LAW VIOLATIONS		10	
	Weapon Law Violations		10	
Winfield PD		TOTAL	16	
AS	SAULT OFFENSES		3	
	Aggravated Assault		1	
	Intimidation		1	
	Simple Assault		1	
RO	BBERY		1	
	Robbery		1	
BU	RGLARY/BREAKING & ENT	ERING	2	
	Burglary/Breaking & Enterion	ng	2	
LAI	RCENY/THEFT OFFENSES		6	
	Purse-snatching		1	
	Theft From Building		4	
	Theft of Motor Vehicle Parts	s/Accessories	1	
DE	STRUCTION/DAMAGE/VANI	DALISM OF PROPE	RTY 3	
	Destruction/Damage/Vanda	lism of Property	3	
EM	BEZZLEMENT		1	
	Embezzlement		1	

## 2009

	<b>-</b> V
COUNT	l T

## AGENCY

## OFFENSE CATEGORY

OFFENSE

Winfield SP	TOTAL	604
SEX OFFENSES	S, FORCIBLE	11
Forcible F	ondling	3
Forcible R	ape	4
Sexual As	sault With An Object	4
SEX OFFENSES	S, NONFORCIBLE	1
Statutory I	Rape	1
ASSAULT OFFE	ENSES	89
Aggravate	d Assault	12
Intimidation	on	25
Simple As	sault	53
KIDNAPING/AB	DUCTION	1
Kidnaping	/Abduction	1
ROBBERY		1
Robbery		1
BURGLARY/BR	EAKING & ENTERING	38
Burglary/E	Breaking & Entering	38
LARCENY/THE	FT OFFENSES	165
All Other L	arceny	71
Purse-sna	tching	1
Shoplifting	g	18
Theft Fron	n Building	3
Theft Fron	n Coin Operated Machine or Device	1
Theft Fron	n Motor Vehicle	27
Theft of M	otor Vehicle Parts/Accessories	47
MOTOR VEHIC	LE THEFT	25
Motor Veh	icle Theft	25
COUNTERFEIT	ING/FORGERY	26
Counterfe	iting/Forgery	26
DESTRUCTION	/DAMAGE/VANDALISM OF PROPERTY	99
Destructio	n/Damage/Vandalism of Property	99
<b>EMBEZZLEMEN</b>	NT	2
Embezzler	ment	2
FRAUD OFFEN	SES	33
False Pret	enses/Swindle/Confidence Game	29
Impersona	ation	•

# 

COUNTY				
AGEN	ICY			
	OFFENS	E CATEGORY		
	0112110			
		OFFENSE		
				# OF OFFENSES
-		Wire Fraud		1
	STOL	EN PROPERTY OFFENSES		2
		Stolen Property Offenses		2
	DRU	S/NARCOTIC OFFENSES		86
		<b>Drug Equipment Violations</b>		12
		Drug/Narcotic Violations		86
	WEA	PON LAW VIOLATIONS		9
		Weapon Law Violations		9
RALEIGH	County	TOTAL		6735
BC	l - Beckley	тот	AL	54
	ASSA	ULT OFFENSES		2
		Aggravated Assault		1
		Simple Assault		1
	STOL	EN PROPERTY OFFENSES		1
		Stolen Property Offenses		1
	DRU	S/NARCOTIC OFFENSES		51
		Drug/Narcotic Violations		51

## 2009

$\overline{}$	$\overline{}$	П	N	_	<u></u>
U	U	u	IN		T

#### AGENCY

#### OFFENSE CATEGORY

OFFENSE

Beckley PD	TOTAL	3,451
HOMICIDE OFFENSE	ES	2
Murder and Non	negligent Manslaughter	2
SEX OFFENSES, FO	RCIBLE	32
Forcible Fondlir	ıg	12
Forcible Rape		17
Forcible Sodom	у	1
Sexual Assault	With An Object	2
SEX OFFENSES, NO	NFORCIBLE	2
Statutory Rape		2
ASSAULT OFFENSE	S	920
Aggravated Ass	ault	109
Intimidation		242
Simple Assault		580
KIDNAPING/ABDUC	TION	6
Kidnaping/Abdu	ction	6
ROBBERY		38
Robbery		38
BURGLARY/BREAKI	NG & ENTERING	246
Burglary/Breaki	ng & Entering	246
LARCENY/THEFT OF	FENSES	1,078
All Other Larcer	у	431
Purse-snatching	I	2
Shoplifting		368
Theft From Build	ding	37
Theft From Coin	Operated Machine or Device	2
Theft From Moto	or Vehicle	184
Theft of Motor V	ehicle Parts/Accessories	57
MOTOR VEHICLE TH	IEFT	57
Motor Vehicle T	heft	57
ARSON		4
Arson		4
COUNTERFEITING/F	ORGERY	62
Counterfeiting/F	orgery	62
DESTRUCTION/DAM	AGE/VANDALISM OF PROPERTY	577
Destruction/Dan	nage/Vandalism of Property	577

#### 2009

~	$\overline{}$	П	N	T	V
U	v	u	IN		I

#### AGENCY

#### OFFENSE CATEGORY

OFFENSE

#### # OF OFFENSES **EMBEZZLEMENT** 40 **Embezzlement** 40 **EXTORTION/BLACKMAIL** 1 Extortion/Blackmail 1 **FRAUD OFFENSES** 125 **Credit Card/Automatic Teller Fraud** 9 False Pretenses/Swindle/Confidence Game 109 Impersonation 10 **STOLEN PROPERTY OFFENSES** 7 **Stolen Property Offenses** 7 **DRUG/NARCOTIC OFFENSES** 202 **Drug/Narcotic Violations** 202 PORNOGRAPHY/OBSCENE MATERIAL 3 Pornography/Obscene Material 3 **PROSTITUTION OFFENSES** 1 **Assisting or Promoting Prostitution** 1 **WEAPON LAW VIOLATIONS** 31 **Weapon Law Violations** 31

## 2009

	<b>-</b> V
COUNT	l T

## AGENCY

## OFFENSE CATEGORY

OFFENSE

Beckley SP	TOTAL	731
SEX OFFENSES, F	ORCIBLE	8
Forcible Fond	ling	3
Forcible Rape		4
Sexual Assau	lt With An Object	1
SEX OFFENSES, N	IONFORCIBLE	1
Statutory Rap	e	1
ASSAULT OFFENS	SES	85
Aggravated As	ssault	20
Intimidation		10
Simple Assau	lt	55
ROBBERY		5
Robbery		5
BURGLARY/BREA	KING & ENTERING	71
Burglary/Brea	king & Entering	71
LARCENY/THEFT	OFFENSES	254
All Other Larc	eny	134
Shoplifting		11
Theft From Mo	otor Vehicle	19
Theft of Motor	Vehicle Parts/Accessories	91
MOTOR VEHICLE	THEFT	28
Motor Vehicle	Theft	28
ARSON		1
Arson		1
COUNTERFEITING	/FORGERY	74
Counterfeiting	g/Forgery	74
DESTRUCTION/DA	MAGE/VANDALISM OF PROPER	TY 88
Destruction/D	amage/Vandalism of Property	88
<b>EMBEZZLEMENT</b>		4
Embezzlemen	t	4
FRAUD OFFENSES	6	43
Credit Card/A	utomatic Teller Fraud	1
False Pretens	es/Swindle/Confidence Game	35
Impersonation	า	8
STOLEN PROPER	TY OFFENSES	18
Stolen Proper	ty Offenses	18
DRUG/NARCOTIC	OFFENSES	45

## 2009

#### COUNTY **AGENCY** OFFENSE CATEGORY OFFENSE # OF OFFENSES **Drug Equipment Violations** 1 **Drug/Narcotic Violations** 45 **WEAPON LAW VIOLATIONS** 3 **Weapon Law Violations** 3 DNR - 4 - Raleigh **TOTAL** 1 **WEAPON LAW VIOLATIONS** 1 **Weapon Law Violations**

## 2009

## COUNTY

#### AGENCY

#### OFFENSE CATEGORY

OFFENSE

Raleigh Co SO	TOTAL	2,463
HOMICIDE OFFENS	SES	2
Murder and No	nnegligent Manslaughter	2
SEX OFFENSES, F	ORCIBLE	27
Forcible Fondl	ing	9
Forcible Rape		10
Forcible Sodo	my	3
Sexual Assaul	t With An Object	5
SEX OFFENSES, N	ONFORCIBLE	8
Incest		1
Statutory Rape	•	7
ASSAULT OFFENS	ES	524
Aggravated As	sault	95
Intimidation		85
Simple Assaul	t	374
ROBBERY		23
Robbery		23
BURGLARY/BREAK	KING & ENTERING	391
Burglary/Breal	king & Entering	391
LARCENY/THEFT (	OFFENSES	655
All Other Larce	eny	404
Purse-snatchii	ng	4
Shoplifting		131
Theft From Bu	ilding	15
Theft From Co	in Operated Machine or Device	1
Theft From Mo	tor Vehicle	93
Theft of Motor	Vehicle Parts/Accessories	15
MOTOR VEHICLE 1	HEFT	75
Motor Vehicle	Theft	75
ARSON		17
Arson		17
COUNTERFEITING	FORGERY	68
Counterfeiting	/Forgery	68
DESTRUCTION/DA	MAGE/VANDALISM OF PROPERTY	422
Destruction/Da	amage/Vandalism of Property	422
<b>EMBEZZLEMENT</b>		8

# 2009

	<b>-</b> V
COUNT	l T

AGENCY

## OFFENSE CATEGORY

OFFENSE

# OF	OFFENSES
Embezzlement	8
FRAUD OFFENSES	63
Credit Card/Automatic Teller Fraud	7
False Pretenses/Swindle/Confidence Game	49
Impersonation	5
Wire Fraud	2
STOLEN PROPERTY OFFENSES	28
Stolen Property Offenses	28
DRUG/NARCOTIC OFFENSES	68
Drug/Narcotic Violations	68
WEAPON LAW VIOLATIONS	46
Weapon Law Violations	46
tf Tri-Lateral Drug Network Team TOTAL	4
DRUG/NARCOTIC OFFENSES	4
Drug/Narcotic Violations	4
Turnpike - Raleigh TOTAL	31
ASSAULT OFFENSES	6
Intimidation	1
Simple Assault	5
LARCENY/THEFT OFFENSES	3
All Other Larceny	1
Shoplifting	1
Theft From Motor Vehicle	1
DESTRUCTION/DAMAGE/VANDALISM OF PROPERTY	3
Destruction/Damage/Vandalism of Property	3
DRUG/NARCOTIC OFFENSES	19
Drug/Narcotic Violations	19
Randolph County TOTAL	1485

## 2009

~	$\overline{}$	П	N	T	V
U	v	u	IN		I

## AGENCY

#### OFFENSE CATEGORY

#### OFFENSE

Elkins PD	TOTAL	570
SEX OFFENSES,	FORCIBLE	3
Forcible Rap	De .	1
Sexual Assa	ult With An Object	2
ASSAULT OFFEN	ISES	113
Aggravated	Assault	19
Intimidation		9
Simple Assa	ult	85
KIDNAPING/ABD	UCTION	1
Kidnaping/A	bduction	1
ROBBERY		3
Robbery		3
BURGLARY/BRE	AKING & ENTERING	56
Burglary/Bre	eaking & Entering	56
LARCENY/THEFT	OFFENSES	203
All Other La	rceny	20
Pocket-picki	ing	1
Purse-snatc	hing	1
Shoplifting		32
Theft From E	Building	92
Theft From I	Motor Vehicle	58
Theft of Mot	or Vehicle Parts/Accessories	3
MOTOR VEHICLE	THEFT	7
Motor Vehic	le Theft	7
ARSON		3
Arson		3
COUNTERFEITIN	G/FORGERY	8
Counterfeiti	ng/Forgery	8
DESTRUCTION/D	AMAGE/VANDALISM OF PROPER	TY 125
Destruction/	Damage/Vandalism of Property	125
FRAUD OFFENSI	ES	3
Credit Card/	Automatic Teller Fraud	1
False Preten	ses/Swindle/Confidence Game	2
STOLEN PROPE	RTY OFFENSES	2
Stolen Propo	erty Offenses	2
DRUG/NARCOTIC	OFFENSES	37
Drug/Narcot	ic Violations	37

## 2009

# AGENCY OFFENSE CATEGORY OFFENSE # OF OFFENSES WEAPON LAW VIOLATIONS Weapon Law Violations 2

## 2009

$\sim$	ITV
	1 T T
$\overline{}$	 

## AGENCY

#### OFFENSE CATEGORY

OFFENSE

Elkins SP	TOTAL	692
SEX OFFENSES, FORCIB	LE	15
Forcible Fondling		6
Forcible Rape		1
Forcible Sodomy		2
Sexual Assault With A	n Object	6
ASSAULT OFFENSES		144
Aggravated Assault		23
Intimidation		30
Simple Assault		92
KIDNAPING/ABDUCTION		1
Kidnaping/Abduction		1
ROBBERY		1
Robbery		1
<b>BURGLARY/BREAKING &amp;</b>	ENTERING	74
Burglary/Breaking & E	intering	74
LARCENY/THEFT OFFENS	SES	215
All Other Larceny		145
Shoplifting		48
Theft From Building		1
Theft From Motor Veh	icle	23
MOTOR VEHICLE THEFT		13
Motor Vehicle Theft		13
COUNTERFEITING/FORG	ERY	14
Counterfeiting/Forger	y	14
DESTRUCTION/DAMAGE/	VANDALISM OF PROPERTY	132
Destruction/Damage/\	/andalism of Property	132
<b>EMBEZZLEMENT</b>		3
Embezzlement		3
FRAUD OFFENSES		20
False Pretenses/Swind	dle/Confidence Game	18
Impersonation		1
Wire Fraud		1
STOLEN PROPERTY OFF	ENSES	18
Stolen Property Offen		18
DRUG/NARCOTIC OFFEN	SES	31
Drug Equipment Viola	tions	1

# 

COUNTY AGENCY	
OFFENSE CATEGORY	
OFFENSE	
	# OF OFFENSES
Drug/Narcotic Violations	31
PORNOGRAPHY/OBSCENE MATERIAL	1
Pornography/Obscene Material	1
WEAPON LAW VIOLATIONS	6
Weapon Law Violations	6

# 2009

	<b>-</b> V
COUNT	l T

## AGENCY

## OFFENSE CATEGORY

OFFENSE

Ra	andolph Co SO	TOTAL	223
_	SEX OFFENSES, FO	ORCIBLE	1
	Sexual Assault	t With An Object	1
	ASSAULT OFFENS	ES	70
	Aggravated As	ssault	15
	Intimidation		7
	Simple Assault	t	48
	BURGLARY/BREAK	KING & ENTERING	23
	Burglary/Break	king & Entering	23
	LARCENY/THEFT C	OFFENSES	51
	All Other Larce	eny	7
	Pocket-picking	3	5
	Shoplifting		7
	Theft From Bu	ilding	17
	Theft From Mo	tor Vehicle	14
	Theft of Motor	Vehicle Parts/Accessories	1
	MOTOR VEHICLE T	THEFT	2
	Motor Vehicle	Theft	2
	ARSON		1
	Arson		1
	BRIBERY		1
	Bribery		1
	COUNTERFEITING/	/FORGERY	4
	Counterfeiting	/Forgery	4
	DESTRUCTION/DAI	MAGE/VANDALISM OF PROPERTY	44
	Destruction/Da	amage/Vandalism of Property	44
	<b>EMBEZZLEMENT</b>		2
	Embezzlement	t	2
	FRAUD OFFENSES	<b>3</b>	2
	False Pretense	es/Swindle/Confidence Game	2
	DRUG/NARCOTIC (		20
	Drug/Narcotic		20
	WEAPON LAW VIO		2
	Weapon Law V	/iolations	2
е	County TOTAL		402

## 2009

COUNTY
--------

AGENCY

#### OFFENSE CATEGORY

OFFENSE

#### # OF OFFENSES **Harrisville PD TOTAL** 13 **ASSAULT OFFENSES** 3 **Aggravated Assault** 1 Simple Assault 2 **BURGLARY/BREAKING & ENTERING Burglary/Breaking & Entering** LARCENY/THEFT OFFENSES 3 **All Other Larceny DESTRUCTION/DAMAGE/VANDALISM OF PROPERTY Destruction/Damage/Vandalism of Property EMBEZZLEMENT** 2 **Embezzlement**

## 2009

	<b>-</b> V
COUNT	l T

## AGENCY

#### OFFENSE CATEGORY

OFFENSE

larrisville SP	TOTAL	248
SEX OFFENSES,	FORCIBLE	5
Forcible For	ndling	1
Forcible Rap	pe	1
Forcible So	domy	1
Sexual Assa	ault With An Object	2
ASSAULT OFFER	NSES	61
Aggravated	Assault	5
Intimidation		7
Simple Assa	ault	49
BURGLARY/BRE	AKING & ENTERING	31
Burglary/Br	eaking & Entering	31
LARCENY/THEF	T OFFENSES	36
All Other La	rceny	14
Shoplifting		3
Theft From	Building	4
Theft From	Motor Vehicle	14
Theft of Mot	or Vehicle Parts/Accessories	1
MOTOR VEHICLI	THEFT	7
Motor Vehic	le Theft	7
ARSON		1
Arson		1
COUNTERFEITIN	IG/FORGERY	3
Counterfeiti	ng/Forgery	3
DESTRUCTION/D	DAMAGE/VANDALISM OF PROPERTY	23
Destruction	/Damage/Vandalism of Property	23
FRAUD OFFENS	_ <del>-</del> -	14
	nses/Swindle/Confidence Game	14
DRUG/NARCOTI		64
Drug Equipi	ment Violations	4
Drug/Narcot	tic Violations	60
	OBSCENE MATERIAL	1
<b>.</b>	y/Obscene Material	1
WEAPON LAW V		2
Weapon Lav	v Violations	2

#### 2009

$\sim$	HIN	ITV
UU	יוטי	1 I I

#### **AGENCY**

#### **OFFENSE CATEGORY**

**OFFENSE** 

#### # OF OFFENSES 141 **Ritchie Co SO TOTAL SEX OFFENSES, FORCIBLE** 2 Forcible Fondling 2 **ASSAULT OFFENSES** 33 **Aggravated Assault** 9 Intimidation 3 Simple Assault 22 **ROBBERY** 1 Robbery **BURGLARY/BREAKING & ENTERING** 29 **Burglary/Breaking & Entering** 29 LARCENY/THEFT OFFENSES 16 **All Other Larceny** 10 **Shoplifting** Theft From Building 2 **Theft From Motor Vehicle MOTOR VEHICLE THEFT Motor Vehicle Theft ARSON COUNTERFEITING/FORGERY** Counterfeiting/Forgery **DESTRUCTION/DAMAGE/VANDALISM OF PROPERTY** 29 Destruction/Damage/Vandalism of Property 29 **FRAUD OFFENSES** 9 False Pretenses/Swindle/Confidence Game 9 **DRUG/NARCOTIC OFFENSES** 10 **Drug Equipment Violations** 1 **Drug/Narcotic Violations** 9 446 Roane **County TOTAL**

## 2009

~	$\overline{}$	П	N	T	V
U	v	u	IN		I

## AGENCY

## OFFENSE CATEGORY

OFFENSE

Roane Co SO	TOTAL	60
ASSAULT OFFENS	SES	19
Aggravated A	ssault	2
Intimidation		3
Simple Assau	lt	15
<b>BURGLARY/BREA</b>	KING & ENTERING	1
Burglary/Brea	ıking & Entering	1
LARCENY/THEFT	OFFENSES	11
All Other Lard	eny	10
Theft From Bo	uilding	1
MOTOR VEHICLE	THEFT	2
Motor Vehicle	Theft	2
COUNTERFEITING	G/FORGERY	1
Counterfeiting	g/Forgery	1
DESTRUCTION/DA	AMAGE/VANDALISM OF PROPERTY	16
Destruction/D	amage/Vandalism of Property	16
DRUG/NARCOTIC	OFFENSES	9
Drug/Narcotic	: Violations	9

## 2009

	<b>-</b> V
COUNT	l T

## AGENCY

#### OFFENSE CATEGORY

OFFENSE

Spencer PD	TOTAL	173
SEX OFFENSES	, FORCIBLE	1
Forcible Fo	ndling	1
ASSAULT OFFEI	NSES	45
Aggravated	Assault	7
Intimidation	ı	8
Simple Ass	ault	31
BURGLARY/BRE	EAKING & ENTERING	10
Burglary/Br	eaking & Entering	10
LARCENY/THEF	T OFFENSES	52
All Other La	arceny	13
Shoplifting		20
Theft From	Building	7
Theft From	Coin Operated Machine or Device	1
Theft From	Motor Vehicle	10
Theft of Mo	tor Vehicle Parts/Accessories	1
MOTOR VEHICL	E THEFT	3
Motor Vehic	cle Theft	3
COUNTERFEITIN	NG/FORGERY	5
Counterfeit	ing/Forgery	5
DESTRUCTION/I	DAMAGE/VANDALISM OF PROPERTY	38
Destruction	/Damage/Vandalism of Property	38
FRAUD OFFENS	ES	1
False Prete	nses/Swindle/Confidence Game	1
STOLEN PROPE	RTY OFFENSES	3
Stolen Prop	perty Offenses	3
DRUG/NARCOTI	C OFFENSES	13
Drug Equip	ment Violations	1
Drug/Narco	tic Violations	12
WEAPON LAW V	/IOLATIONS	1
Weapon La	w Violations	1

## 2009

$\sim$	$\overline{}$			_	~
		u	N		Y

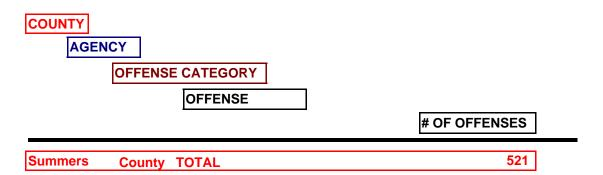
## AGENCY

## OFFENSE CATEGORY

OFFENSE

pencer SP	TOTAL	213
HOMICIDE	OFFENSES	1
Mure	der and Nonnegligent Manslaughter	1
SEX OFFE	ENSES, FORCIBLE	3
Ford	cible Fondling	2
Ford	cible Rape	1
ASSAULT	OFFENSES	60
Agg	ravated Assault	;
Intin	nidation	8
Sim	ple Assault	49
KIDNAPIN	IG/ABDUCTION	1
Kidn	naping/Abduction	
BURGLAR	RY/BREAKING & ENTERING	13
Burç	glary/Breaking & Entering	1;
LARCENY	//THEFT OFFENSES	29
All C	Other Larceny	23
Sho	plifting	
Thef	ft From Motor Vehicle	
Thef	ft of Motor Vehicle Parts/Accessories	
MOTOR V	EHICLE THEFT	
Moto	or Vehicle Theft	
ARSON		2
Arso	on	:
COUNTER	RFEITING/FORGERY	4
Cou	nterfeiting/Forgery	4
DESTRUC	TION/DAMAGE/VANDALISM OF PROPERT	Y 22
Dest	truction/Damage/Vandalism of Property	22
FRAUD OI	FFENSES	
Cred	dit Card/Automatic Teller Fraud	
Fals	e Pretenses/Swindle/Confidence Game	
STOLEN F	PROPERTY OFFENSES	•
Stole	en Property Offenses	
DRUG/NA	RCOTIC OFFENSES	60
Drug	g/Narcotic Violations	60
WEAPON	LAW VIOLATIONS	•
Wea	non Law Violations	

## 



## 2009

	<b>-</b> V
COUNT	l T

## AGENCY

## OFFENSE CATEGORY

OFFENSE

inton PD	TOTAL	178
SEX OFF	ENSES, FORCIBLE	1
Fo	rcible Sodomy	1
ASSAUL	T OFFENSES	41
Ag	gravated Assault	5
Int	imidation	4
Sir	nple Assault	32
BURGLA	RY/BREAKING & ENTERING	17
Bu	rglary/Breaking & Entering	17
LARCEN	Y/THEFT OFFENSES	58
All	Other Larceny	25
Ро	cket-picking	2
Sh	oplifting	15
Th	eft From Building	4
Th	eft From Motor Vehicle	6
Th	eft of Motor Vehicle Parts/Accessori	es e
MOTOR	VEHICLE THEFT	
Mo	tor Vehicle Theft	4
ARSON		4
Ar	son	4
COUNTE	RFEITING/FORGERY	7
Co	unterfeiting/Forgery	7
DESTRU	CTION/DAMAGE/VANDALISM O	F PROPERTY 28
De	struction/Damage/Vandalism of Pro	perty 28
EMBEZZ	LEMENT	1
En	nbezzlement	1
	OFFENSES	1
Fa	lse Pretenses/Swindle/Confidence G	
STOLEN	PROPERTY OFFENSES	3
	olen Property Offenses	3
	ARCOTIC OFFENSES	10
	ug/Narcotic Violations	10
	BRAPHY/OBSCENE MATERIAL	1
	rnography/Obscene Material	1
_	N LAW VIOLATIONS	2
We	anon I aw Violations	

## 2009

	<b>-</b> V
COUNT	l T

## AGENCY

## OFFENSE CATEGORY

OFFENSE

Hinton SP	TOTAL	183
SEX OFFENSES,	FORCIBLE	3
Forcible Fon	dling	1
Forcible Rap	e	2
SEX OFFENSES,	NONFORCIBLE	1
Statutory Ra	ре	1
ASSAULT OFFEN	ISES	26
Aggravated A	Assault	7
Intimidation		5
Simple Assa	ult	14
BURGLARY/BRE	AKING & ENTERING	47
Burglary/Bre	aking & Entering	47
LARCENY/THEFT	OFFENSES	50
All Other Lar	ceny	24
Shoplifting		1
Theft From B	Building	4
Theft From N	Notor Vehicle	21
MOTOR VEHICLE	THEFT	2
Motor Vehicl	e Theft	2
COUNTERFEITING	G/FORGERY	9
Counterfeitir	ng/Forgery	9
DESTRUCTION/D	AMAGE/VANDALISM OF PROPERTY	24
Destruction/	Damage/Vandalism of Property	24
<b>EMBEZZLEMENT</b>		1
Embezzleme	ent	1
FRAUD OFFENSE	ES	15
Credit Card/	Automatic Teller Fraud	3
False Preten	ses/Swindle/Confidence Game	11
Impersonation	on	1
STOLEN PROPER	RTY OFFENSES	1
Stolen Prope	erty Offenses	1
DRUG/NARCOTIC	OFFENSES	3
Drug/Narcoti	ic Violations	3
WEAPON LAW VI	OLATIONS	1
Weapon Law	Violations	

# 2009

$\sim$	
$\sim$	01411

AGENCY

## OFFENSE CATEGORY

OFFENSE

			#	OF OFFENS	ES
	Summers Co	so	TOTAL	160	
	SEX (	OFFENSES, FORCIBLE			2
		Forcible Fondling			1
		Forcible Rape			1
	ASSA	AULT OFFENSES			58
		Aggravated Assault			10
		Intimidation			10
		Simple Assault			38
	ROBI	BERY			1
		Robbery			1
	BURG	GLARY/BREAKING & EN	TERING		23
		Burglary/Breaking & Enter	ing		23
	LARC	ENY/THEFT OFFENSES	;		39
		All Other Larceny			32
		Theft From Building			4
		Theft From Motor Vehicle			3
	COU	NTERFEITING/FORGERY	•		1
		Counterfeiting/Forgery			1
	DEST	RUCTION/DAMAGE/VAN	NDALISM OF PROPER	RTY	18
		Destruction/Damage/Vand	alism of Property		18
	DRUG	G/NARCOTIC OFFENSES	8		17
		<b>Drug/Narcotic Violations</b>			17
	WEA	PON LAW VIOLATIONS			1
		Weapon Law Violations			1
lor	County	TOTAL			63
	Grafton PD		TOTAL	19	
	ASSA	AULT OFFENSES			16
		Aggravated Assault			4
		Intimidation			1
		Simple Assault			11
	COU	NTERFEITING/FORGERY	•		2
		Counterfeiting/Forgery			2
	DRUG	G/NARCOTIC OFFENSES	3		1
		Drug/Narcotic Violations			1

# 2009

	<b>-</b> V
COUNT	l T

AGENCY

## OFFENSE CATEGORY

OFFENSE

	01121102	J	# OF OFFENSES
<b>Grafton SP</b>		TOTAL	41
SEX	OFFENSES, FORCIBLE		2
	Forcible Fondling		2
SEX	( OFFENSES, NONFORCI	BLE	1
	Statutory Rape		1
AS	SAULT OFFENSES		7
	Aggravated Assault		2
	Simple Assault		5
BU	RGLARY/BREAKING & EN	ITERING	11
	Burglary/Breaking & Ente	ring	11
LAI	RCENY/THEFT OFFENSES	3	5
	All Other Larceny		1
	Theft From Motor Vehicle		4
MO	TOR VEHICLE THEFT		3
	Motor Vehicle Theft		3
DE	STRUCTION/DAMAGE/VAI	NDALISM OF PROPE	RTY 7
	Destruction/Damage/Vand	dalism of Property	7
EM	BEZZLEMENT		2
	Embezzlement		2
FR	AUD OFFENSES		1
	False Pretenses/Swindle/	Confidence Game	1
DR	UG/NARCOTIC OFFENSES	S	2
	<b>Drug/Narcotic Violations</b>		2
Taylor Co S	0	TOTAL	3
AS	SAULT OFFENSES		2
	Simple Assault		2
BU	RGLARY/BREAKING & EN	ITERING	1
	Burglary/Breaking & Ente	ring	1
er Count	y TOTAL		123
	7		

## 2009

	<b>-</b> V
COUNT	l T

## AGENCY

## OFFENSE CATEGORY

OFFENSE

Parsons SP		TOTAL	108
SEX OF	ENSES, FORCIBLE		1
Se	xual Assault With An Ol	oject	1
ASSAUL	T OFFENSES		33
Ag	gravated Assault		3
Int	imidation		9
Siı	mple Assault		22
ROBBER	RY		1
Ro	bbery		1
BURGLA	ARY/BREAKING & EN	TERING	5
Bu	ırglary/Breaking & Enter	ing	5
LARCEN	IY/THEFT OFFENSES		24
All	Other Larceny		11
Po	cket-picking		1
Sh	oplifting		3
Th	eft From Building		5
Th	eft From Motor Vehicle		4
MOTOR	VEHICLE THEFT		2
Mo	otor Vehicle Theft		2
ARSON			1
Ar	son		1
COUNTE	RFEITING/FORGERY	•	1
Co	ounterfeiting/Forgery		1
DESTRU	ICTION/DAMAGE/VAN	IDALISM OF PROPE	RTY 16
De	estruction/Damage/Vand	alism of Property	16
EMBEZZ	LEMENT		1
En	nbezzlement		1
	OFFENSES		4
Fa	lse Pretenses/Swindle/C	Confidence Game	3
lm	personation		1
DRUG/N	ARCOTIC OFFENSES	6	16
Dr	ug/Narcotic Violations		16
WEAPOI	N LAW VIOLATIONS		2
We	eapon Law Violations		2

# 2009

COUNTY	
AG	ENC

#### **OFFENSE CATEGORY**

OFFENSE

OFFENSE		
		# OF OFFENSES
Tucker Co SO	TOTAL	15
ASSAULT OFFENSES		1
Simple Assault		1
LARCENY/THEFT OFFE	NSES	6
All Other Larceny		5
Theft From Building	I	1
DESTRUCTION/DAMAG	E/VANDALISM OF PR	ROPERTY 6
Destruction/Damage	e/Vandalism of Property	6
FRAUD OFFENSES		1
False Pretenses/Sw	indle/Confidence Game	1
DRUG/NARCOTIC OFFE	INSES	1
Drug/Narcotic Viola	tions	1
Tyler County TOTAL		26
Paden City PD	TOTAL	14
ASSAULT OFFENSES		5
Simple Assault		5
LARCENY/THEFT OFFE	NSES	2
Shoplifting		1
Theft From Motor V	ehicle	1
DRUG/NARCOTIC OFFE	NSES	7
Drug/Narcotic Viola	tions	7
Tyler Co SO	TOTAL	12
BURGLARY/BREAKING	& ENTERING	6
Burglary/Breaking 8	k Entering	6
LARCENY/THEFT OFFE	NSES	4
Theft From Building	I	4
DRUG/NARCOTIC OFFE	NSES	2
Drug/Narcotic Viola	tions	2
UPSHUR County TOTAL		672
BCI - Buckhannon	TOTAL	31
DRUG/NARCOTIC OFFE	NSES	31
Drug/Narcotic Viola	tions	31

## 2009

	<b>-</b> V
COUNT	l T

## AGENCY

#### OFFENSE CATEGORY

OFFENSE

uckhannon PD	TOTAL	241
HOMICIDE OFFENS	ES	1
Murder and Nor	nnegligent Manslaughter	1
SEX OFFENSES, FO	RCIBLE	5
Forcible Fondlin	ng	3
Forcible Rape		2
ASSAULT OFFENSE	ES .	57
Aggravated Ass	sault	2
Intimidation		6
Simple Assault		50
ROBBERY		1
Robbery		1
BURGLARY/BREAK	ING & ENTERING	24
Burglary/Breaki	ing & Entering	24
LARCENY/THEFT O	FFENSES	48
All Other Larce	ny	14
Shoplifting		15
Theft From Buil	ding	8
Theft From Mot	or Vehicle	11
MOTOR VEHICLE TI	HEFT	9
Motor Vehicle T	heft	9
ARSON		2
Arson		2
COUNTERFEITING/F	FORGERY	7
Counterfeiting/I	Forgery	7
DESTRUCTION/DAN	MAGE/VANDALISM OF PROPERTY	39
Destruction/Dar	mage/Vandalism of Property	39
FRAUD OFFENSES		3
Credit Card/Aut	omatic Teller Fraud	2
False Pretenses	s/Swindle/Confidence Game	1
STOLEN PROPERTY	Y OFFENSES	1
Stolen Property	Offenses	1
DRUG/NARCOTIC O	FFENSES	37
Drug/Narcotic V	/iolations	37
PORNOGRAPHY/OF	SSCENE MATERIAL	1
Pornography/O	bscene Material	1
WEAPON LAW VIOL	ATIONS	5

# 2009

~	$\overline{}$	П	N	T	V
U	v	u	IN		I

## AGENCY

## OFFENSE CATEGORY

OFFENSE

OTTENSE	
# C	F OFFENSES
Weapon Law Violations	5
Buckhannon SP TOTAL	253
SEX OFFENSES, FORCIBLE	5
Forcible Fondling	2
Forcible Rape	3
ASSAULT OFFENSES	44
Aggravated Assault	3
Intimidation	12
Simple Assault	30
<b>BURGLARY/BREAKING &amp; ENTERING</b>	23
Burglary/Breaking & Entering	23
LARCENY/THEFT OFFENSES	80
All Other Larceny	52
Pocket-picking	1
Shoplifting	1
Theft From Motor Vehicle	2
Theft of Motor Vehicle Parts/Accessories	24
MOTOR VEHICLE THEFT	11
Motor Vehicle Theft	11
COUNTERFEITING/FORGERY	5
Counterfeiting/Forgery	5
DESTRUCTION/DAMAGE/VANDALISM OF PROPERT	Y 63
Destruction/Damage/Vandalism of Property	63
FRAUD OFFENSES	8
Credit Card/Automatic Teller Fraud	2
False Pretenses/Swindle/Confidence Game	5
Impersonation	1
DRUG/NARCOTIC OFFENSES	11
Drug/Narcotic Violations	11
WEAPON LAW VIOLATIONS	2
Weapon Law Violations	2

#### 2009

COUNT	I T

#### **AGENCY**

#### OFFENSE CATEGORY

**OFFENSE** 

#### # OF OFFENSES **Upshur Co SO** 147 **TOTAL SEX OFFENSES, FORCIBLE** 1 Forcible Fondling 1 **ASSAULT OFFENSES 50 Aggravated Assault** 2 Intimidation 6 Simple Assault 42 **BURGLARY/BREAKING & ENTERING** 11 **Burglary/Breaking & Entering** 11 LARCENY/THEFT OFFENSES **32 All Other Larceny** 31 Theft of Motor Vehicle Parts/Accessories **MOTOR VEHICLE THEFT Motor Vehicle Theft** 5 **ARSON** Arson 2 **COUNTERFEITING/FORGERY** Counterfeiting/Forgery 1 **DESTRUCTION/DAMAGE/VANDALISM OF PROPERTY** 27 Destruction/Damage/Vandalism of Property 27 **FRAUD OFFENSES** False Pretenses/Swindle/Confidence Game 8 Impersonation **DRUG/NARCOTIC OFFENSES** 6 **Drug/Narcotic Violations** 6 **WEAPON LAW VIOLATIONS** 1 **Weapon Law Violations** Wayne 1599 **County TOTAL**

## 2009

~	$\overline{}$	П	N	T	V
U	v	u	IN		I

## AGENCY

#### OFFENSE CATEGORY

OFFENSE

Ceredo PD	TOTAL	75
ASSAULT OFF	ENSES	11
Aggravate	ed Assault	1
Intimidati	on	4
Simple As	ssault	6
ROBBERY		1
Robbery		1
BURGLARY/BR	REAKING & ENTERING	7
Burglary/	Breaking & Entering	7
LARCENY/THE	FT OFFENSES	23
All Other	Larceny	2
Theft From	m Building	7
Theft From	m Motor Vehicle	13
Theft of N	Notor Vehicle Parts/Accessories	1
MOTOR VEHIC	LE THEFT	3
Motor Vel	hicle Theft	3
COUNTERFEIT	ING/FORGERY	1
Counterfe	eiting/Forgery	1
DESTRUCTION	N/DAMAGE/VANDALISM OF PROPER	TY 8
Destruction	on/Damage/Vandalism of Property	8
FRAUD OFFEN	ISES	1
False Pre	tenses/Swindle/Confidence Game	1
DRUG/NARCO	TIC OFFENSES	20
Drug/Naro	cotic Violations	20

#### 2009

#### COUNTY

AGENCY

#### OFFENSE CATEGORY

**OFFENSE** 

#### # OF OFFENSES **TOTAL Fort Gay PD** 38 **SEX OFFENSES, FORCIBLE** 1 Sexual Assault With An Object 1 **ASSAULT OFFENSES** 16 **Aggravated Assault** 2 Intimidation 3 Simple Assault 11 **BURGLARY/BREAKING & ENTERING** 5 **Burglary/Breaking & Entering** 5 LARCENY/THEFT OFFENSES 13 **All Other Larceny** 6 **Pocket-picking Purse-snatching Shoplifting Theft From Motor Vehicle MOTOR VEHICLE THEFT Motor Vehicle Theft DESTRUCTION/DAMAGE/VANDALISM OF PROPERTY** 2

**Destruction/Damage/Vandalism of Property** 

## 2009

$\overline{}$	$\overline{}$	П	N	_	<u></u>
U	U	u	IN		T

## AGENCY

#### OFFENSE CATEGORY

OFFENSE

enova PD	TOTAL	316
SEX OFFENSE	S, FORCIBLE	1
Forcible R	Rape	1
ASSAULT OFFI	ENSES	42
Aggravate	ed Assault	4
Intimidation	on	5
Simple As	sault	33
ROBBERY		4
Robbery		4
BURGLARY/BR	REAKING & ENTERING	48
Burglary/E	Breaking & Entering	48
LARCENY/THE	FT OFFENSES	146
All Other I	Larceny	85
Pocket-pio	cking	7
Purse-sna	tching	1
Shoplifting	g	13
Theft Fron	n Building	3
Theft From	n Motor Vehicle	30
Theft of M	otor Vehicle Parts/Accessories	7
MOTOR VEHIC	LE THEFT	4
Motor Veh	nicle Theft	4
COUNTERFEIT	ING/FORGERY	3
Counterfe	iting/Forgery	3
DESTRUCTION	/DAMAGE/VANDALISM OF PROPERT	Υ 39
Destruction	on/Damage/Vandalism of Property	39
EMBEZZLEMEN	NT	1
Embezzlei	ment	1
FRAUD OFFEN	<del></del>	3
False Pret	enses/Swindle/Confidence Game	2
Impersona	ation	1
	TIC OFFENSES	24
Drug Equi	pment Violations	7
Drug/Narc	cotic Violations	17
WEAPON LAW	VIOLATIONS	1
Weapon L	aw Violations	1

## 2009

CO	LIN	ITV
CU	UIV	

### AGENCY

### OFFENSE CATEGORY

OFFENSE

Wayne Co SO	TOTAL	219
ASSAULT OFFENSES		51
Intimidation		3
Simple Assault		48
ROBBERY		1
Robbery		1
BURGLARY/BREAKING	& ENTERING	78
Burglary/Breaking	& Entering	78
LARCENY/THEFT OFFI	ENSES	67
All Other Larceny		25
Theft From Buildin	g	18
Theft From Coin O	perated Machine or Device	2
Theft From Motor \	/ehicle	22
MOTOR VEHICLE THE	Ŧ	18
Motor Vehicle Thef	t	18
DRUG/NARCOTIC OFF	ENSES	4
Drug/Narcotic Viola	ations	4
Wayne PD	TOTAL	25
ASSAULT OFFENSES		4
Intimidation		2
Simple Assault		2
BURGLARY/BREAKING	& ENTERING	2
Burglary/Breaking	& Entering	2
LARCENY/THEFT OFFI	ENSES	14
All Other Larceny		8
Theft From Motor \	/ehicle	5
Theft of Motor Veh	cle Parts/Accessories	1
MOTOR VEHICLE THE	<del>-</del> T	3
Motor Vehicle Thef	t	3
DRUG/NARCOTIC OFF	ENSES	2
Drug/Narcotic Viola	ations	2

## 2009

	<b>-</b> V
COUNT	l T

### AGENCY

### OFFENSE CATEGORY

OFFENSE

layne SP	TOTAL	926
HOM	IICIDE OFFENSES	1
	Murder and Nonnegligent Manslaughter	1
SEX	OFFENSES, FORCIBLE	8
	Forcible Fondling	3
	Forcible Rape	3
	Forcible Sodomy	2
ASS	AULT OFFENSES	186
	Aggravated Assault	31
	Intimidation	24
	Simple Assault	133
ROB	BERY	3
	Robbery	3
BUR	GLARY/BREAKING & ENTERING	171
	Burglary/Breaking & Entering	171
LAR	CENY/THEFT OFFENSES	291
	All Other Larceny	72
	Pocket-picking	1
	Shoplifting	6
	Theft From Building	130
	Theft From Coin Operated Machine or Device	1
	Theft From Motor Vehicle	55
	Theft of Motor Vehicle Parts/Accessories	28
МОТ	OR VEHICLE THEFT	30
	Motor Vehicle Theft	30
ARS	ON	3
	Arson	3
COU	NTERFEITING/FORGERY	10
	Counterfeiting/Forgery	10
DES	TRUCTION/DAMAGE/VANDALISM OF PROPERT	ΓY 150
	Destruction/Damage/Vandalism of Property	150
EMB	EZZLEMENT	3
	Embezzlement	3
FRA	UD OFFENSES	14
	Credit Card/Automatic Teller Fraud	3
	Falso Protoneos/Swindlo/Confidence Game	•

COUNTY	NCY	
	OFFENSE CATEGORY	
	OFFENSE	
		# OF OFFENSES
	Impersonation	3
	STOLEN PROPERTY OFFENSES	7
	Stolen Property Offenses	7
	DRUG/NARCOTIC OFFENSES	40
	Drug/Narcotic Violations	40
	PORNOGRAPHY/OBSCENE MATERIAL	1
	Pornography/Obscene Material	1
	WEAPON LAW VIOLATIONS	4
	Weapon Law Violations	4
Webster	County TOTAL	177

### 2009

$\boldsymbol{\sim}$	$\hat{}$		NI	$\tau$	•
U	U	u	IN		r

### AGENCY

#### OFFENSE CATEGORY

OFFENSE

Upperglade SP	TOTAL	177
HOMICIDE OFFENSE	S	2
Murder and Nonn	egligent Manslaughter	2
SEX OFFENSES, FOR	CIBLE	3
Forcible Fondling	]	2
Forcible Sodomy		1
SEX OFFENSES, NO	IFORCIBLE	1
Statutory Rape		1
ASSAULT OFFENSES	6	39
Aggravated Assa	ult	22
Intimidation		8
Simple Assault		9
BURGLARY/BREAKIN	IG & ENTERING	18
Burglary/Breakin	g & Entering	18
LARCENY/THEFT OF	FENSES	38
All Other Larceny	•	27
Shoplifting		3
Theft From Build	ing	2
Theft From Motor	· Vehicle	1
Theft of Motor Ve	hicle Parts/Accessories	5
MOTOR VEHICLE TH	EFT	2
Motor Vehicle Th	eft	2
COUNTERFEITING/FO	DRGERY	5
Counterfeiting/Fo	orgery	5
DESTRUCTION/DAMA	AGE/VANDALISM OF PROPERTY	27
Destruction/Dama	age/Vandalism of Property	27
<b>EMBEZZLEMENT</b>		1
Embezzlement		1
FRAUD OFFENSES		5
Credit Card/Auto	matic Teller Fraud	2
False Pretenses/	Swindle/Confidence Game	2
Impersonation		1
STOLEN PROPERTY	OFFENSES	2
Stolen Property 0	Offenses	2
DRUG/NARCOTIC OF	FENSES	30
Drug/Narcotic Vid		30
PORNOGRAPHY/OBS	SCENE MATERIAL	1

COUNT	T		
Δ	GENCY		
_	OFFENS	E CATEGORY	
		OFFENSE	
			" OF OFFENORO
		Ŀ	# OF OFFENSES
•		Pornography/Obscene Material	1
	WEA	PON LAW VIOLATIONS	3
		Weapon Law Violations	3
Wetzel	County	TOTAL	184
	Hundred SP	TOTAL	109
	SEX	OFFENSES, FORCIBLE	2
		Forcible Fondling	1
		Forcible Rape	1
	ASSA	AULT OFFENSES	34
		Aggravated Assault	5
		Intimidation	4
		Simple Assault	25
	BUR	GLARY/BREAKING & ENTERING	6
		Burglary/Breaking & Entering	6
	LAR	CENY/THEFT OFFENSES	18
		All Other Larceny	11
		Pocket-picking	1
		Theft From Building	4
		Theft From Motor Vehicle	1
		Theft of Motor Vehicle Parts/Accessories	1
	MOTO	OR VEHICLE THEFT  Motor Vehicle Theft	3
	COLI	NTERFEITING/FORGERY	3 1
	COO	Counterfeiting/Forgery	1
	DEST	RUCTION/DAMAGE/VANDALISM OF PROPE	•
	220	Destruction/Damage/Vandalism of Property	17
	FRAU	JD OFFENSES	6
		False Pretenses/Swindle/Confidence Game	5
		Impersonation	1
	DRU	G/NARCOTIC OFFENSES	20
		Drug/Narcotic Violations	20
	PORI	NOGRAPHY/OBSCENE MATERIAL	1
		Pornography/Obscene Material	1
	WEA	PON LAW VIOLATIONS	1
		Weapon Law Violations	1

## 2009

	<b>-</b> V
COUNT	l T

### AGENCY

### OFFENSE CATEGORY

OFFENSE

Paden City SP TOTAL	75
HOMICIDE OFFENSES	
Negligent Manslaughter	
SEX OFFENSES, FORCIBLE	•
Sexual Assault With An Object	•
ASSAULT OFFENSES	19
Aggravated Assault	;
Intimidation	-
Simple Assault	10
<b>BURGLARY/BREAKING &amp; ENTERING</b>	9
Burglary/Breaking & Entering	!
LARCENY/THEFT OFFENSES	7
All Other Larceny	
Theft From Building	
Theft From Motor Vehicle	•
MOTOR VEHICLE THEFT	•
Motor Vehicle Theft	
ARSON	1
Arson	
COUNTERFEITING/FORGERY	
Counterfeiting/Forgery	;
DESTRUCTION/DAMAGE/VANDALISM OF PROPERTY	10
Destruction/Damage/Vandalism of Property	1
EMBEZZLEMENT	•
Embezzlement	
FRAUD OFFENSES	!
Credit Card/Automatic Teller Fraud	
False Pretenses/Swindle/Confidence Game	;
Impersonation	
DRUG/NARCOTIC OFFENSES	10
Drug/Narcotic Violations	1
PORNOGRAPHY/OBSCENE MATERIAL	
Pornography/Obscene Material	•
County TOTAL	216

## 2009

~	$\overline{}$	П	N	T	V
U	v	u	IN		I

AGENCY

### OFFENSE CATEGORY

OFFENSE

OFFENSE		
	#	OF OFFENSES
DNR - 6 - Wirt	TOTAL	1
DRUG/NARCOTIC OFFENSE		1
Drug/Narcotic Violations	3	1
Elizabeth SP	TOTAL	143
SEX OFFENSES, FORCIBLE	_	4
Forcible Fondling		2
Sexual Assault With An	Object	2
ASSAULT OFFENSES		32
Aggravated Assault		5
Intimidation		8
Simple Assault		20
KIDNAPING/ABDUCTION		1
Kidnaping/Abduction		1
<b>BURGLARY/BREAKING &amp; E</b>	NTERING	16
Burglary/Breaking & Ent	ering	16
LARCENY/THEFT OFFENSE	S	27
All Other Larceny		22
Theft From Building		1
Theft From Motor Vehicl	е	2
Theft of Motor Vehicle P	arts/Accessories	2
MOTOR VEHICLE THEFT		4
Motor Vehicle Theft		4
DESTRUCTION/DAMAGE/V/	ANDALISM OF PROPER	TY 28
Destruction/Damage/Var	ndalism of Property	28
FRAUD OFFENSES		2
False Pretenses/Swindle	e/Confidence Game	1
Impersonation		1
STOLEN PROPERTY OFFER	NSES	1
Stolen Property Offense	s	1
DRUG/NARCOTIC OFFENSE		23
Drug/Narcotic Violations	3	23
WEAPON LAW VIOLATIONS	3	4
Weapon Law Violations		4

## 2009

		м	_	~
	u	N		T.

AGENCY

### OFFENSE CATEGORY

		OFFENSE			
				# OF OFFEN	ISES
	Wirt Co SO		TOTAL	72	
	ASSA	ULT OFFENSES			16
		Aggravated Assault			2
		Intimidation			5
		Simple Assault			9
	BURG	LARY/BREAKING & EN	ITERING		10
		Burglary/Breaking & Ente	ring		10
	LARC	ENY/THEFT OFFENSES	3		13
		All Other Larceny			5
		Theft From Building			3
		Theft From Motor Vehicle			5
	МОТО	R VEHICLE THEFT			3
		Motor Vehicle Theft			3
	ARSO	N			6
		Arson			6
	COUN	TERFEITING/FORGER	Y		2
		Counterfeiting/Forgery			2
		RUCTION/DAMAGE/VAI		RTY	16
		Destruction/Damage/Vand	dalism of Property		16
		D OFFENSES			3
		False Pretenses/Swindle/	Confidence Game		3
		/NARCOTIC OFFENSES	S		1
		Drug/Narcotic Violations			1
		ON LAW VIOLATIONS			2
		Weapon Law Violations			2
Wood	County	TOTAL			5066
	DNR - 6 - Wood	<del>-</del>	TOTAL	1	
	WEAP	ON LAW VIOLATIONS			1
		Weapon Law Violations			1

## 2009

	<b>-</b> V
COUNT	l T

### AGENCY

### OFFENSE CATEGORY

OFFENSE

rkersburg PD	TOTAL	2,696
HOMICIDE OFFENSES	<u> </u>	2
Murder and Nonne	egligent Manslaughter	2
SEX OFFENSES, FOR	CIBLE	43
Forcible Fondling		16
Forcible Rape		18
Forcible Sodomy		4
Sexual Assault W	ith An Object	5
SEX OFFENSES, NON	FORCIBLE	18
Incest		1
Statutory Rape		17
ASSAULT OFFENSES		591
Aggravated Assau	ılt	51
Intimidation		44
Simple Assault		497
KIDNAPING/ABDUCTI	ON	5
Kidnaping/Abduct	tion	5
ROBBERY		21
Robbery		21
<b>BURGLARY/BREAKIN</b>	G & ENTERING	272
Burglary/Breaking	y & Entering	272
LARCENY/THEFT OFF	ENSES	895
All Other Larceny		506
Pocket-picking		1
Shoplifting		176
Theft From Coin C	Operated Machine or Device	1
Theft From Motor	Vehicle	212
MOTOR VEHICLE THE	FT	58
Motor Vehicle The	eft	58
ARSON		13
Arson		13
COUNTERFEITING/FO	RGERY	45
Counterfeiting/Fo	rgery	45
DESTRUCTION/DAMA	GE/VANDALISM OF PROPERTY	411
Destruction/Dama	ge/Vandalism of Property	411
<b>EMBEZZLEMENT</b>		7
Embezzlement		7

COUNTY	
AGEN	CY
	OFFENSE CATEGORY
	OFFENSE

	# OF OFFENSES	
FRAUD OFFENSES	124	
False Pretenses/Swindle/Confidence Game	124	
STOLEN PROPERTY OFFENSES	2	
Stolen Property Offenses	2	
DRUG/NARCOTIC OFFENSES	175	
Drug/Narcotic Violations	175	
WEAPON LAW VIOLATIONS	12	
Weapon Law Violations	12	

## 2009

	<b>-</b> V
COUNT	l T

### AGENCY

### OFFENSE CATEGORY

OFFENSE

Parkersburg SP	TOTAL	393
SEX OFFENSES, FO	RCIBLE	4
Forcible Fondlir	ng	2
Sexual Assault \	With An Object	2
ASSAULT OFFENSE	S	45
Aggravated Ass	ault	4
Intimidation		7
Simple Assault		36
BURGLARY/BREAKI	NG & ENTERING	23
Burglary/Breaki	ng & Entering	23
LARCENY/THEFT OF	FFENSES	112
All Other Larcer	у	96
Shoplifting		5
Theft From Moto	or Vehicle	10
Theft of Motor V	ehicle Parts/Accessories	1
MOTOR VEHICLE TH	IEFT	12
Motor Vehicle T	heft	12
COUNTERFEITING/F	ORGERY	4
Counterfeiting/F	orgery	4
DESTRUCTION/DAM	AGE/VANDALISM OF PROPERTY	33
Destruction/Dan	nage/Vandalism of Property	33
FRAUD OFFENSES		21
Credit Card/Auto	omatic Teller Fraud	2
False Pretenses	/Swindle/Confidence Game	18
Impersonation		1
STOLEN PROPERTY	OFFENSES	3
Stolen Property	Offenses	3
DRUG/NARCOTIC O	FFENSES	129
Drug Equipmen	t Violations	4
Drug/Narcotic V	iolations	128
PORNOGRAPHY/OB	SCENE MATERIAL	1
Pornography/Ob	oscene Material	1
WEAPON LAW VIOL		1
Weapon Law Vi	alations	4

COUNTY	
AGENCY	
OFFENSE CATEGORY	
OFFENSE	
	# OF OFFENSES
tf Parkersburg Vio Crime Narc TOTAL	31
HOMICIDE OFFENSES	1
Murder and Nonnegligent Manslaughter	1
DRUG/NARCOTIC OFFENSES	30
Drug/Narcotic Violations	30

## 2009

	<b>-</b> V
COUNT	l T

### AGENCY

### OFFENSE CATEGORY

OFFENSE

enna PD	TOTAL	428
SEX OFFENSE	S, FORCIBLE	6
Forcible F	Fondling	1
Forcible F	Rape	4
Sexual As	ssault With An Object	1
ASSAULT OFF	ENSES	77
Aggravate	ed Assault	7
Intimidation	on	18
Simple As	ssault	52
ROBBERY		2
Robbery		2
BURGLARY/BF	REAKING & ENTERING	19
Burglary/l	Breaking & Entering	19
LARCENY/THE	FT OFFENSES	208
All Other	Larceny	54
Shopliftin	g	123
Theft From	m Building	7
Theft From	m Motor Vehicle	23
Theft of M	lotor Vehicle Parts/Accessories	1
MOTOR VEHIC	LE THEFT	6
Motor Veh	nicle Theft	6
COUNTERFEIT	ING/FORGERY	15
Counterfe	eiting/Forgery	15
DESTRUCTION	I/DAMAGE/VANDALISM OF PROPERTY	38
Destruction	on/Damage/Vandalism of Property	38
EMBEZZLEME	NT	4
Embezzle	ment	4
FRAUD OFFEN		23
Credit Ca	rd/Automatic Teller Fraud	12
False Pre	tenses/Swindle/Confidence Game	9
Imperson	ation	1
Wire Frau	d	1
STOLEN PROP	PERTY OFFENSES	3
Stolen Pro	operty Offenses	3
DRUG/NARCO	TIC OFFENSES	24
Drug/Nard	cotic Violations	2/

## 2009

~	$\overline{}$	П	N	T	V
U	v	u	IN		I

### AGENCY

### OFFENSE CATEGORY

OFFENSE

	# OF OFFENSES
WEAPON LAW VIOLATIONS Weapon Law Violations	<b>3</b> 3
Williamstown PD TOTAL	71
ASSAULT OFFENSES	22
Aggravated Assault	4
Intimidation	3
Simple Assault	15
ROBBERY	1
Robbery	1
<b>BURGLARY/BREAKING &amp; ENTERING</b>	5
Burglary/Breaking & Entering	5
LARCENY/THEFT OFFENSES	24
All Other Larceny	6
Purse-snatching	3
Shoplifting	2
Theft From Building	2
Theft From Motor Vehicle	9
Theft of Motor Vehicle Parts/Accessories	2
MOTOR VEHICLE THEFT	1
Motor Vehicle Theft	1
COUNTERFEITING/FORGERY	1
Counterfeiting/Forgery	1
DESTRUCTION/DAMAGE/VANDALISM OF PROPE	RTY 10
Destruction/Damage/Vandalism of Property	10
FRAUD OFFENSES	4
Credit Card/Automatic Teller Fraud	3
False Pretenses/Swindle/Confidence Game	1
DRUG/NARCOTIC OFFENSES	3
Drug/Narcotic Violations	3

## 2009

$\overline{}$	$\overline{}$	П	N	_	<u></u>
U	U	u	IN		T

### AGENCY

#### OFFENSE CATEGORY

#### OFFENSE

ood Co SO	тот	AL	1,446
SEX	OFFENSES, FORCIBLE		24
	Forcible Fondling		12
	Forcible Rape		2
	Sexual Assault With An Object		10
SEX	OFFENSES, NONFORCIBLE		3
	Statutory Rape		3
ASSA	AULT OFFENSES		464
	Aggravated Assault		42
	Intimidation		153
	Simple Assault		273
KIDN	APING/ABDUCTION		1
	Kidnaping/Abduction		1
ROB	BERY		7
	Robbery		7
BUR	SLARY/BREAKING & ENTERIN	G	164
	Burglary/Breaking & Entering		164
LAR	ENY/THEFT OFFENSES		357
	All Other Larceny		200
	Shoplifting		35
	Theft From Building		1
	Theft From Coin Operated Machi	ne or Device	3
	Theft From Motor Vehicle		108
	Theft of Motor Vehicle Parts/Acce	essories	12
MOT	OR VEHICLE THEFT		37
	Motor Vehicle Theft		37
ARSO	DN		13
	Arson		13
COU	NTERFEITING/FORGERY		16
	Counterfeiting/Forgery		16
DEST	RUCTION/DAMAGE/VANDALIS		253
	Destruction/Damage/Vandalism of	of Property	253
EMB	EZZLEMENT		5
	Embezzlement		5
FRAL	JD OFFENSES		14
	Credit Card/Automatic Teller Fran		5
	False Pretenses/Swindle/Confide	nce Game	q

AGE	OFFENSE CATEGOR		
	OFFENSE		# OF OFFENSES
	STOLEN PROPERT	Y OFFENSES	4
	Stolen Propert	y Offenses	4
	DRUG/NARCOTIC (	OFFENSES	55
	Drug/Narcotic	Violations	55
	PORNOGRAPHY/O	BSCENE MATERIAL	3
	Pornography/0	Obscene Material	3
	PROSTITUTION OF	FENSES	1
	Assisting or Pr	romoting Prostitution	1
	<b>WEAPON LAW VIO</b>	LATIONS	19
	Weapon Law V	/iolations	19
Wyoming	County TOTAL		820
DN	R - 4 - Wyoming	TOTAL	4
	DRUG/NARCOTIC (	OFFENSES	4
	Drug/Narcotic	Violations	4

## 2009

$\sim$	HIN	ITV
UU	יוטי	1 I I

AGENCY

#### OFFENSE CATEGORY

OFFENSE

Jesse SP	TOTAL	86
SEX C	OFFENSES, FORCIBLE	7
	Forcible Fondling	4
	Forcible Rape	2
	Sexual Assault With An Object	1
ASSA	ULT OFFENSES	16
	Aggravated Assault	6
	Intimidation	2
	Simple Assault	8
BURG	GLARY/BREAKING & ENTERING	13
	Burglary/Breaking & Entering	13
LARC	ENY/THEFT OFFENSES	26
	All Other Larceny	16
	Theft From Building	1
	Theft From Motor Vehicle	6
	Theft of Motor Vehicle Parts/Accessories	3
MOTO	OR VEHICLE THEFT	2
	Motor Vehicle Theft	2
COUN	ITERFEITING/FORGERY	7
	Counterfeiting/Forgery	7
DEST	RUCTION/DAMAGE/VANDALISM OF PROPERTY	′ 11
	Destruction/Damage/Vandalism of Property	11
FRAU	D OFFENSES	1
	False Pretenses/Swindle/Confidence Game	1
DRUG	6/NARCOTIC OFFENSES	3
	Drug/Narcotic Violations	3

## 2009

~	$\overline{}$	П	N	T	V
U	v	u	IN		I

### AGENCY

### OFFENSE CATEGORY

OFFENSE

Mullens PD	TOTAL	121
ASSAULT OF	FENSES	37
Aggrava	ated Assault	4
Intimida	ation	3
Simple A	Assault	30
BURGLARY/E	BREAKING & ENTERING	27
Burglary	y/Breaking & Entering	27
LARCENY/TH	IEFT OFFENSES	37
All Othe	er Larceny	22
Purse-s	natching	1
Shoplift	ing	3
Theft Fr	om Building	4
Theft Fr	om Motor Vehicle	7
MOTOR VEHI	ICLE THEFT	1
Motor V	ehicle Theft	1
DESTRUCTIO	N/DAMAGE/VANDALISM OF PROPER	RTY 19
Destruc	tion/Damage/Vandalism of Property	10

### 2009

~	$\overline{}$	П	N	T	V
U	v	u	IN		I

### AGENCY

### OFFENSE CATEGORY

OFFENSE

Oceana PD	T	OTAL	174
SEX OF	FENSES, FORCIBLE		2
Fo	rcible Rape		1
Se	exual Assault With An Object	t	1
ASSAUL	T OFFENSES		17
Aç	gravated Assault		7
Si	mple Assault		10
ROBBEI	RY		1
Ro	obbery		1
BURGL	ARY/BREAKING & ENTE	RING	6
Ві	ırglary/Breaking & Entering		6
LARCEN	IY/THEFT OFFENSES		54
Al	l Other Larceny		22
Pu	ırse-snatching		1
Sh	oplifting		29
Th	eft From Building		1
Th	eft From Motor Vehicle		1
MOTOR	VEHICLE THEFT		2
Me	otor Vehicle Theft		2
COUNT	ERFEITING/FORGERY		4
Co	ounterfeiting/Forgery		4
DESTRU	ICTION/DAMAGE/VANDA	ALISM OF PROPERTY	37
De	estruction/Damage/Vandalis	m of Property	37
FRAUD	OFFENSES		11
Fa	lse Pretenses/Swindle/Con	fidence Game	11
STOLEN	PROPERTY OFFENSES	;	1
St	olen Property Offenses		1
DRUG/N	ARCOTIC OFFENSES		39
Dr	ug/Narcotic Violations		20

## 2009

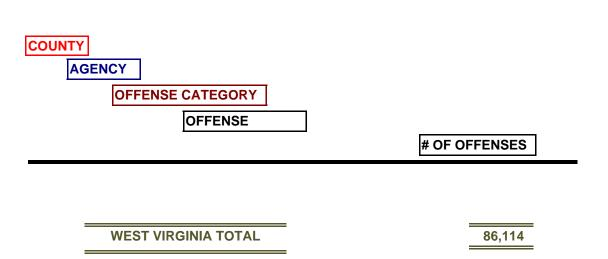
	<b>-</b> V
COUNT	l T

### AGENCY

#### OFFENSE CATEGORY

OFFENSE

yoming Co SO	TOTAL	435
HOMICIDE OFFENSI	ES	1
Murder and Nor	nnegligent Manslaughter	1
SEX OFFENSES, FO	RCIBLE	2
Forcible Fondlin	ng	1
Forcible Rape		1
SEX OFFENSES, NO	NFORCIBLE	1
Statutory Rape		1
ASSAULT OFFENSE	S	61
Aggravated Ass	ault	23
Intimidation		1
Simple Assault		37
KIDNAPING/ABDUC	TION	1
Kidnaping/Abdu	ıction	1
ROBBERY		2
Robbery		2
BURGLARY/BREAK	ING & ENTERING	111
Burglary/Breaki	ng & Entering	111
LARCENY/THEFT O	FFENSES	158
All Other Larcer	ıy	143
Theft From Buil	ding	1
Theft From Motor	or Vehicle	14
MOTOR VEHICLE TH	HEFT	24
Motor Vehicle T	heft	24
ARSON		2
Arson		2
COUNTERFEITING/F	FORGERY	2
Counterfeiting/F	Forgery	2
DESTRUCTION/DAN	IAGE/VANDALISM OF PROPERTY	64
Destruction/Dar	nage/Vandalism of Property	64
EXTORTION/BLACK	<del></del>	1
Extortion/Black	mail	1
FRAUD OFFENSES		3
Credit Card/Aut	omatic Teller Fraud	1
False Pretenses	s/Swindle/Confidence Game	2
WEAPON LAW VIOL	ATIONS	2
Weapon Law Vi	olations	2



		# of ARRESTS	Adult Arrests	Juvenile Arrests
Barbour County	1			
Barbour Co SO				
Simple Assault		6	6	0
Burglary/Breaking & Entering	g	1	1	0
Drug/Narcotic Violations		6	6	0
Driving Under The Influence		11	11	0
Drunkenness		2	2	0
Liquor Law Violations		3	3	0
All Other Offenses		18	18	0
Barbour Co SO	TOTAL	47	47	0
<b>Belington PD</b>				
Aggravated Assault		3	3	0
Burglary/Breaking & Entering	g	1	1	0
Destruction/Damage/Vandal	ism of Property	2	2	0
Shoplifting		1	1	0
Drug/Narcotic Violations		2	2	0
Driving Under The Influence		2	2	0
Liquor Law Violations		1	0	1
All Other Offenses		5	5	0
<b>Belington PD</b>	TOTAL	17	16	1
DNR - 1 - Barbour				
Driving Under The Influence		3	3	0
Liquor Law Violations		23	23	0
All Other Offenses		103	98	3
DNR - 1 - Barbour	TOTAL	129	124	3
Philippi PD				
Simple Assault		16	13	3
Intimidation		3	3	0
Counterfeiting/Forgery		1	1	0
False Pretenses/Swindle/Co	nfidence Game	2	2	0
Shoplifting		8	8	0
Theft From Building		1	1	0
Drug/Narcotic Violations		6	5	1
Disorderly Conduct		1	1	0
Driving Under The Influence		14	13	1
Drunkenness		2	2	0
Liquor Law Violations		16	15	1
All Other Offenses		7	6	1
Philippi PD	TOTAL	77	70	7

### 2009

			# of ARRESTS	Adult Arrests	Juvenile Arrests
Philippi S	SP .				
Forcible R	ape		1	1	0
Aggravate	d Assault		11	10	1
Simple As	sault		16	16	0
Intimidatio	n		5	5	0
Kidnaping/	/Abduction		2	2	0
Burglary/B	reaking & Enteri	ng	3	3	0
Destruction	n/Damage/Vand	alism of Property	5	5	0
Theft of Motor Vehicle Parts/Accessories		1	1	0	
Motor Vehicle Theft		1	1	0	
Drug/Narcotic Violations		3	3	0	
Weapon L	aw Violations		1	1	0
Driving Un	der The Influenc	e	14	14	0
Drunkenne	ess		5	4	1
Liquor Lav	v Violations		18	16	2
All Other C	Offenses		10	10	0
Others			1	1	0
hilippi SP		TOTAL	97	93	4
Barbour	County	TOTAL	367	350	15

Berkeley County

		# of ARRESTS	Adult Arrests	Juvenile Arrests
Berkeley Co SO				
Forcible Rape		2	2	0
Sexual Assault With An O	biect	2	2	0
Forcible Fondling	.,	4	4	0
Statutory Rape		1	1	0
Aggravated Assault		22	22	0
Simple Assault		282	263	19
Intimidation		21	19	2
Kidnaping/Abduction		1	1	0
Robbery		7	7	0
Arson		3	3	0
Burglary/Breaking & Enter	ring	24	22	2
Counterfeiting/Forgery		15	15	0
Destruction/Damage/Vand	dalism of Property	19	19	0
False Pretenses/Swindle/		9	9	0
Credit Card/Automatic Te	ller Fraud	2	2	0
Impersonation		1	1	0
Shoplifting		50	50	0
Theft From Building		1	1	0
Theft From Motor Vehicle		3	3	0
Motor Vehicle Theft		6	6	0
Stolen Property Offenses		14	14	0
Drug/Narcotic Violations		78	73	5
Prostitution		4	4	0
Weapon Law Violations		10	10	0
Bad Checks		30	30	0
Disorderly Conduct		19	19	0
Driving Under The Influen	ce	121	121	0
Drunkenness		7	7	0
Family Offenses (Nonviole	ent)	1	1	0
Liquor Law Violations		2	2	0
Trespass of Real Property	/	3	3	0
All Other Offenses		222	220	2
Others		26	24	2
erkeley Co SO	TOTAL	1,012	980	32
DNR - 2 - Berkeley				
Drug/Narcotic Violations		1	1	0
Weapon Law Violations		2	2	0
Trespass of Real Property	/	2	2	0
All Other Offenses		135	129	5
NR - 2 - Berkeley	TOTAL	140	134	5
		1-10		_

		# of ARRESTS	Adult Arrests	Juvenile Arrests
Martinsburg PD				
Forcible Rape		1	0	1
Sexual Assault With An	Object	3	3	0
Forcible Fondling		1	1	0
Aggravated Assault		35	31	4
Simple Assault		247	212	35
Intimidation		17	17	0
Kidnaping/Abduction		1	1	0
Robbery		14	14	0
Arson		3	3	0
Burglary/Breaking & En	tering	19	17	2
Counterfeiting/Forgery		11	11	0
Destruction/Damage/Va	andalism of Property	54	40	14
False Pretenses/Swind	le/Confidence Game	18	18	0
Credit Card/Automatic	Teller Fraud	7	7	0
Impersonation		2	2	0
Shoplifting		565	430	135
Theft From Motor Vehic	cle	2	0	2
Motor Vehicle Theft		1	1	0
Stolen Property Offense	es	30	29	1
Drug/Narcotic Violation	S	340	321	19
Prostitution		1	1	0
Weapon Law Violations	<b>;</b>	27	19	8
Bad Checks		8	8	0
Curfew/Loitering/Vagra	ncy Violations	42	9	33
Disorderly Conduct		296	257	39
Driving Under The Influ	ence	178	177	1
Drunkenness		543	542	1
Liquor Law Violations		131	126	5
Runaway		10	0	10
Trespass of Real Prope	erty	38	31	7
All Other Offenses		780	753	27
Others		55	44	11
Martinsburg PD	TOTAL	3,480	3,125	355

	# of ARRESTS	Adult Arrests	Juvenile Arrests
Martinsburg SP			
Forcible Rape	3	3	0
Sexual Assault With An Object	2	2	0
Forcible Fondling	7	6	1
Statutory Rape	2	1	1
Aggravated Assault	37	32	5
Simple Assault	117	108	9
Intimidation	82	77	5
Kidnaping/Abduction	2	2	0
Robbery	8	8	0
Burglary/Breaking & Entering	31	29	2
Counterfeiting/Forgery	25	25	0
Destruction/Damage/Vandalism of Property	31	28	3
False Pretenses/Swindle/Confidence Game	10	10	0
Credit Card/Automatic Teller Fraud	2	2	0
Impersonation	4	4	0
Shoplifting	47	43	4
Theft From Building	7	7	0
Theft From Motor Vehicle	10	9	1
Theft of Motor Vehicle Parts/Accessories	5	5	0
Motor Vehicle Theft	8	6	2
Stolen Property Offenses	12	11	1
Drug/Narcotic Violations	320	312	8
Pornography/Obscene Material	1	1	0
Weapon Law Violations	8	8	0
Disorderly Conduct	9	9	0
Driving Under The Influence	252	250	2
Drunkenness	32	32	0
Family Offenses (Nonviolent)	1	1	0
Liquor Law Violations	34	25	9
Trespass of Real Property	3	3	0
All Other Offenses	164	160	4
Others	29	27	2
Martinsburg SP TOTAL	1,305	1,246	59
tf Eastern Panhandle Drug			
Extortion/Blackmail	1	1	0
False Pretenses/Swindle/Confidence Game	1	1	0
Drug/Narcotic Violations	207	207	0
Weapon Law Violations	1	1	0
f Eastern Panhandle Drug & VTOTAL	210	210	0
BERKELEY County TOTAL	6,147	5,695	451
Boone County			

		# of ARRESTS	Adult Arrests	Juvenile Arrests
Boone Co SO				
Aggravated Assault		5	3	2
Simple Assault		4	4	0
Burglary/Breaking & Ente	ering	2	2	0
Destruction/Damage/Van	dalism of Property	1	1	0
Boone Co SO	TOTAL	12	10	2
DNR - 5 - Boone				
All Other Offenses		55	53	2
DNR - 5 - Boone	TOTAL	<b>55</b>	53	2
Madison SP				
Forcible Rape		1	1	0
Forcible Fondling		1	0	1
Aggravated Assault		10	9	1
Simple Assault		35	32	3
Intimidation		16	15	1
Robbery		3	3	0
Arson		2	2	0
Burglary/Breaking & Entering		11	11	0
Counterfeiting/Forgery		12	12	0
Destruction/Damage/Van	dalism of Property	11	7	4
False Pretenses/Swindle	/Confidence Game	2	2	0
Impersonation		3	3	0
Shoplifting		22	22	0
Theft From Building		2	2	0
Theft of Motor Vehicle Pa	arts/Accessories	2	2	0
Motor Vehicle Theft		2	2	0
Stolen Property Offenses	<b>;</b>	1	1	0
Drug/Narcotic Violations		66	66	0
Drug Equipment Violation	ns	1	1	0
Weapon Law Violations		5	5	0
Bad Checks		1	1	0
Driving Under The Influence		10	10	0
Family Offenses (Nonviolent)		5	5	0
Liquor Law Violations		1	1	0
Trespass of Real Propert	ty	2	2	0
All Other Offenses		15	15	0
Others		10	10	0
Madison SP	TOTAL	252	242	10

			# of ARRESTS	Adult Arrests	Juvenile Arrests
Whitesville	SP		<u> </u>		
Aggravated A			5	5	0
Simple Assa			7	7	0
Intimidation			1	1	0
Arson			1	1	0
	aking & Enteri	na	6	6	0
Counterfeitin		9	1	1	0
	Automatic Tell	er Fraud	1	1	0
Stolen Prope			2	2	0
Drug/Narcoti			23	23	0
Disorderly Co			3	3	0
-	r The Influenc	e	8	8	0
	ses (Nonviole		1	1	0
	Real Property		25	25	0
All Other Offe			41	41	0
Others			8	8	0
Whitesville SP		TOTAL	133	133	0
Boone	County	TOTAL	452	438	14
Braxton	Count	у			
Braxton Co	SO				
Aggravated A	Assault		10	10	0
Simple Assa	ult		2	2	0
Intimidation			3	3	0
Burglary/Brea	aking & Enteri	ng	3	3	0
Destruction/[	Damage/Vanda	alism of Property	3	3	0
False Preten	ses/Swindle/C	onfidence Game	6	6	0
Shoplifting			6	6	0
Motor Vehicle	e Theft		1	1	0
Drug/Narcoti	c Violations		19	19	0
Disorderly Co	onduct		1	1	0
Driving Unde	r The Influenc	е	12	12	0
Drunkenness	3		9	9	0
Liquor Law V	iolations/		7	7	0
Trespass of	Real Property		1	1	0
All Other Offe	enses		11	11	0
Others			7	7	0
<b>Braxton Co SC</b>	)	TOTAL	101	101	0
DNR - 3 - B	raxton				
All Other Offe	enses		48	45	3
DNR - 3 - Brax	ton	TOTAL	48	45	3

			# of ARRESTS	Adult Arrests	Juvenile Arrests
Sutton Si	•				
Aggravated Assault			9	9	0
Simple Assault			20	20	0
=	reaking & Enteri	ng	9	9	0
	ting/Forgery		6	6	0
Destruction	n/Damage/Vand	alism of Property	11	11	0
Shoplifting			1	1	0
Theft From	n Building		6	6	0
Theft From	Motor Vehicle		1	1	0
Motor Veh	icle Theft		1	1	0
Drug/Narc	otic Violations		29	28	1
Weapon L	aw Violations		4	4	0
Disorderly	Conduct		1	1	0
Driving Un	der The Influenc	e	26	26	0
Drunkenne	ess		4	4	0
All Other C	Offenses		22	21	1
Others			14	14	0
Sutton SP		TOTAL	164	162	2
Braxton	County	TOTAL	313	308	5
Brooke	Count	У			
Brooke C	o SO				
Forcible Fo	ondling		1	1	0
Aggravate	d Assault		3	3	0
Simple As	sault		23	22	1
Intimidatio	n		3	3	0
Burglary/B	reaking & Enteri	ng	6	6	0
Destruction	n/Damage/Vand	alism of Property	5	5	0
False Pret	enses/Swindle/C	Confidence Game	1	1	0
Shoplifting			2	2	0
Theft From	•		1	1	0
Theft From	n Motor Vehicle		2	2	0
Motor Veh			4	4	0
	perty Offenses		4	4	0
Drug/Narcotic Violations		4	4	0	
Bad Check			1	1	0
Disorderly			1	1	0
	der The Influenc	e	12	12	0
Drunkenne			1	1	0
	of Real Property		3	3	0
All Other C	Offenses		45	45	0
Others			9	9	0
Brooke Co S	<b>60</b>	TOTAL	131	130	1

		# of ARRESTS	Adult Arrests	Juvenile Arrests
DNR - 1 - Brooke				
All Other Offenses		37	34	2
DNR - 1 - Brooke	TOTAL	<b>37</b>	34	2
Follansbee PD				
Aggravated Assault		4	4	0
Simple Assault		15	15	0
Intimidation		1	1	0
Burglary/Breaking & En	tering	1	1	0
Counterfeiting/Forgery		1	1	0
False Pretenses/Swind	le/Confidence Game	2	2	0
Shoplifting		1	1	0
Theft From Motor Vehic	cle	1	1	0
Drug/Narcotic Violation	S	16	16	0
Disorderly Conduct		4	4	0
Driving Under The Influ	ence	21	21	0
Drunkenness		1	1	0
All Other Offenses		2	2	0
Follansbee PD	TOTAL	70	70	0
Wellsburg PD				
Forcible Fondling		1	1	0
Aggravated Assault		5	5	0
Simple Assault		15	14	1
Intimidation		6	6	0
Robbery		1	1	0
Burglary/Breaking & En	tering	1	1	0
Counterfeiting/Forgery		2	2	0
Destruction/Damage/Va	andalism of Property	1	1	0
False Pretenses/Swind	le/Confidence Game	5	5	0
Shoplifting		7	7	0
Motor Vehicle Theft		1	1	0
Drug/Narcotic Violation	S	11	10	1
Bad Checks		4	4	0
Curfew/Loitering/Vagra	ncy Violations	5	0	5
Disorderly Conduct	·	1	1	0
Driving Under The Influ	ence	15	15	0
Drunkenness		5	5	0
All Other Offenses		31	28	3
Others		9	9	0
Wellsburg PD	TOTAL	126	116	10

		# of ARRESTS	Adult Arrests	Juvenile Arrests
Wellsburg SP		_		
Forcible Rape		1	1	0
Forcible Fondling		1	1	0
Aggravated Assault		1	1	0
Simple Assault		3	3	0
Intimidation		4	3	1
Kidnaping/Abduction		1	1	0
Destruction/Damage/Var	ndalism of Property	2	2	0
False Pretenses/Swindle	/Confidence Game	1	1	0
Drug/Narcotic Violations		9	9	0
Driving Under The Influe	nce	14	13	1
Family Offenses (Nonvio	lent)	3	3	0
Liquor Law Violations		2	0	2
All Other Offenses		14	14	0
Others		1	1	0
Wellsburg SP	TOTAL	57	53	4
Brooke County	TOTAL	421	403	17
Cabell Cour	nty			
Barboursville PD				
Simple Assault		27	19	8
Burglary/Breaking & Ente	ering	1	0	1
Destruction/Damage/Var	ndalism of Property	3	3	0
Shoplifting		413	348	65
Stolen Property Offenses	3	3	3	0
Drug/Narcotic Violations		33	31	2
Weapon Law Violations		4	4	0
Curfew/Loitering/Vagrand	cy Violations	1	0	1
Disorderly Conduct		4	4	0
Driving Under The Influe	nce	17	17	0
Drunkenness		9	5	4
Liquor Law Violations		1	1	0
Trespass of Real Proper	ty	3	2	1
All Other Offenses		68	58	10
Others		4	2	2
Barboursville PD	TOTAL	591	497	94

		# of ARRESTS	Adult Arrests	Juvenile Arrests
Cabell CO SO				
Forcible Rape		1	1	0
Forcible Sodomy		1	1	0
Aggravated Assault		3	3	0
Simple Assault		101	89	12
Burglary/Breaking & En	tering	7	7	0
Counterfeiting/Forgery		7	7	0
Destruction/Damage/Va	andalism of Property	5	5	0
False Pretenses/Swind	le/Confidence Game	1	1	0
Shoplifting		80	79	1
Theft From Motor Vehic	cle	2	2	0
Motor Vehicle Theft		4	4	0
Stolen Property Offense	es	14	12	2
Drug/Narcotic Violation	S	121	110	11
Weapon Law Violations	3	14	11	3
Disorderly Conduct		17	17	0
Driving Under The Influ	ence	62	62	0
Drunkenness		40	40	0
Family Offenses (Nonvi	iolent)	1	1	0
Liquor Law Violations		13	13	0
Runaway		1	1	0
Trespass of Real Prope	erty	5	5	0
All Other Offenses		1,206	1,169	37
Others		7	4	3
Cabell CO SO	TOTAL	1,713	1,644	69
DNR - 5 - Cabell				
Drug/Narcotic Violation	 S	1	1	0
Weapon Law Violations	3	1	1	0
All Other Offenses		49	44	5
DNR - 5 - Cabell	TOTAL	51	46	5

		# of ARRESTS	Adult Arrests	Juvenile Arrests
<b>Huntington PD</b>		-		
Murder and Nonneglig	gent Manslaughter	7	6	1
Forcible Rape		1	1	0
Forcible Fondling		2	2	0
Aggravated Assault		31	31	0
Simple Assault		241	219	22
Kidnaping/Abduction		1	1	0
Robbery		37	34	3
Arson		3	3	0
Burglary/Breaking & E	intering	69	63	6
Counterfeiting/Forgery	/	8	8	0
Destruction/Damage/\	/andalism of Property	11	11	0
Extortion/Blackmail		1	1	0
False Pretenses/Swin	dle/Confidence Game	3	3	0
Shoplifting		11	10	1
Motor Vehicle Theft		8	7	1
Stolen Property Offens	ses	11	11	0
Drug/Narcotic Violatio	ns	205	189	16
Prostitution		50	50	0
Assisting or Promoting	g Prostitution	1	1	0
Weapon Law Violation	ns	13	13	0
Bad Checks		13	13	0
Disorderly Conduct		129	125	4
Driving Under The Infl	uence	134	133	1
Drunkenness		130	130	0
Liquor Law Violations		322	321	1
Trespass of Real Prop	perty	80	80	0
All Other Offenses		745	733	12
Others		26	24	2
Huntington PD	TOTAL	2,293	2,223	70

	# of ARRESTS	Adult Arrests	Juvenile Arrests
luntington SP	_		
Forcible Fondling	1	1	0
Aggravated Assault	7	7	0
Simple Assault	48	44	4
Intimidation	3	3	0
Robbery	3	3	0
Burglary/Breaking & Entering	17	14	3
Counterfeiting/Forgery	5	5	0
Destruction/Damage/Vandalism of Property	19	18	1
False Pretenses/Swindle/Confidence Game	5	5	0
Credit Card/Automatic Teller Fraud	1	1	0
Impersonation	1	1	0
Purse-snatching	1	1	0
Shoplifting	219	195	24
Theft From Motor Vehicle	3	3	0
Theft of Motor Vehicle Parts/Accessories	3	3	0
Motor Vehicle Theft	2	1	1
Stolen Property Offenses	3	1	2
Drug/Narcotic Violations	152	151	1
Drug Equipment Violations	1	1	0
Prostitution	2	2	0
Assisting or Promoting Prostitution	1	1	0
Weapon Law Violations	7	6	1
Disorderly Conduct	8	8	0
Driving Under The Influence	48	48	0
Drunkenness	25	25	0
Liquor Law Violations	39	39	0
Trespass of Real Property	5	5	0
All Other Offenses	84	81	3
Others	13	13	0
Intington SP TOTAL	<b>726</b>	686	40

	# of ARRESTS	Adult Arrests	Juvenile Arrests
Marshall Univ Police	_		•
Aggravated Assault	1	1	0
Simple Assault	8	8	0
Intimidation	2	2	0
Robbery	1	1	0
Burglary/Breaking & Entering	4 1 12 3 1	4 1 12 3 1	0 0 0 0 0
Destruction/Damage/Vandalism of Property			
Shoplifting			
Theft From Building			
Theft of Motor Vehicle Parts/Accessories			
Stolen Property Offenses	3	3	0
Drug/Narcotic Violations	33	31	2
Disorderly Conduct	2	2	0
Driving Under The Influence	24	24	0
Drunkenness	7	6	1
Liquor Law Violations	73	71	2
Trespass of Real Property	1	1	0
All Other Offenses	2	2	0
Marshall Univ Police TOTAL	178	173	5
Milton PD			
Forcible Rape	1	1	0
	2	2	0
Aggravated Assault Simple Assault	6	6	0
Burglary/Breaking & Entering	1	1	0
Destruction/Damage/Vandalism of Property	2 2	2 2	0 0 0
Shoplifting			
Drug/Narcotic Violations	1	0	1
Driving Under The Influence	1 1 1 1	1 1 1 1	0 0 0 0
Drunkenness			
Family Offenses (Nonviolent)			
All Other Offenses			
Wilton PD TOTAL	19	18	1
	19	10	•
tf Huntington Drug & Vio			
Drug/Narcotic Violations	65	65	0
Weapon Law Violations	4	4	0
All Other Offenses	14	14	0
f Huntington Drug & Vio CrimTOTAL	83	83	0
CABELL County TOTAL	5,654	5,370	284
Calhoun County			

		# of ARRESTS	Adult Arrests	Juvenile Arrests
DNR - 6 - Calhoun				
Driving Under The Influe	nce	1	1	0
All Other Offenses		38	35	3
DNR - 6 - Calhoun	TOTAL	39	36	3
Grantsville SP				
Murder and Nonnegligen	t Manslaughter	1	1	0
Aggravated Assault	· ·	1	1	0
Simple Assault		11	11	0
Intimidation		1	1	0
Burglary/Breaking & Ente	ering	1	1	0
Counterfeiting/Forgery		1	1	0
Destruction/Damage/Var	ndalism of Property	3	3	0
Impersonation		1	1	0
Drug/Narcotic Violations		17	17	0
Drug Equipment Violation	ns	1	1	0
Weapon Law Violations		3	3	0
Driving Under The Influe	nce	11	10	1
Liquor Law Violations		2	2	0
Trespass of Real Proper	ty	1	1	0
All Other Offenses	,	10	8	2
Grantsville SP	TOTAL	65	62	3
Calhoun County	TOTAL	104	98	6
Clay Cour	ntv			
Clay SP				
Aggravated Assault		7	7	0
Simple Assault		17	17	0
Intimidation		2	2	0
Burglary/Breaking & Ente	ering	4	4	0
Counterfeiting/Forgery	ŭ	1	1	0
Destruction/Damage/Var	ndalism of Property	5	3	1
False Pretenses/Swindle		1	1	0
Theft From Motor Vehicle		2	2	0
Motor Vehicle Theft		3	1	2
Stolen Property Offenses	3	1	1	0
Drug/Narcotic Violations	•	11	11	0
Drug Equipment Violation	ns	1	1	0
Weapon Law Violations	110	4	4	0
Driving Under The Influe	nce	5	5	0
Liquor Law Violations	1100	1	0	1
Trespass of Real Proper	tv	1	1	0
All Other Offenses	·y	12	11	1
Clay SP	TOTAL	78	72	5
July Oi	IOIAL	10	12	J

1	^	^	^
Z	U	U	9

		# of ARRESTS	Adult Arrests	Juvenile Arrests
DNR - 3 - Clay				L
All Other Offense		43	43	0
DNR - 3 - Clay	TOTAL	43	43	0
Clay Co	unty TOTAL	121	115	5
Doddridge (	County			
DNR - 6 - Dodo	dridge			
Weapon Law Viol	lations	1	1	0
All Other Offense	S	19	19	0
DNR - 6 - Doddridg	ge TOTAL	20	20	0
Doddridge Co	SO			
Simple Assault		1	1	0
Intimidation		1	1	0
Disorderly Condu	ct	1	1	0
Driving Under The	e Influence	6	6	0
All Other Offense	S	4	4	0
Doddridge Co SO	TOTAL	13	13	0
West Union SI	P			
Murder and Nonn	negligent Manslaughter	1	1	0
Forcible Rape		1	1	0
Aggravated Assa	ult	6	6	0
Simple Assault		13	12	1
Intimidation		1	1	0
Drug/Narcotic Vic	olations	7	7	0
Weapon Law Viol	lations	1	1	0
Driving Under The	e Influence	10	10	0
Drunkenness		1	1	0
Family Offenses (	(Nonviolent)	2	2	0
Trespass of Real	Property	1	1	0
All Other Offense	S	1	1	0
Others		2	2	0
West Union SP	TOTAL	47	46	1
Doddridge Co	unty TOTAL	80	79	1
Fayette (	County			
DNR - 4 - Faye	ette			
Weapon Law Viol	lations	2	2	0
All Other Offense		85	80	4
DNR - 4 - Fayette	TOTAL	87	82	4
•				

		# of ARRESTS	Adult Arrests	Juvenile Arrests
Fayette Co SO				•
Murder and Nonnegligen	t Manslaughter	2	2	0
Forcible Rape		1	1	0
Aggravated Assault		7	7	0
Simple Assault		82	82	0
Intimidation		23	23	0
Kidnaping/Abduction		1	1	0
Robbery		1	1	0
Arson		1	1	0
Burglary/Breaking & Ente	ering	15	15	0
Destruction/Damage/Var	ndalism of Property	1	1	0
False Pretenses/Swindle	/Confidence Game	2	2	0
Motor Vehicle Theft		2	2	0
Stolen Property Offenses	3	5	5	0
Drug/Narcotic Violations		14	14	0
Weapon Law Violations		3	3	0
Disorderly Conduct		9	9	0
Driving Under The Influe	nce	1	1	0
All Other Offenses		2	2	0
Others		1	1	0
Fayette Co SO	TOTAL	173	173	0
Gauley Bridge SP				
Aggravated Assault		1	1	0
Simple Assault		4	4	0
Destruction/Damage/Var	ndalism of Property	1	1	0
False Pretenses/Swindle	/Confidence Game	1	1	0
Drug/Narcotic Violations		2	2	0
Driving Under The Influe	nce	2	2	0
Drunkenness		2	2	0
Liquor Law Violations		1	1	0
All Other Offenses		7	7	0
Others		2	2	0
Gauley Bridge SP	TOTAL	23	23	0

Montgomery PD			L
Simple Assault	7	7	0
Robbery	1	1	0
Burglary/Breaking & Entering	1	1	0
Destruction/Damage/Vandalism of Property	6	6	0
Shoplifting	5	5	0
Drug Equipment Violations	1	1	0
Weapon Law Violations	1	1	0
Disorderly Conduct	31	31	0
Driving Under The Influence	4	4	0
Drunkenness	12	12	0
Liquor Law Violations	3	3	0
All Other Offenses	3	3	0
Iontgomery PD TOTAL	75	75	0
Oak Hill PD			
Murder and Nonnegligent Manslaughter	1	1	0
Aggravated Assault	8	7	1
Simple Assault	55	55	0
Intimidation	5	5	0
Arson	1	1	0
Counterfeiting/Forgery	1	1	0
Destruction/Damage/Vandalism of Property	6	6	0
Shoplifting	18	15	3
Theft From Building	9	9	0
Motor Vehicle Theft	3	3	0
Drug/Narcotic Violations	25	24	1
Drug Equipment Violations	2	2	0
Weapon Law Violations	4	4	0
Disorderly Conduct	16	16	0
Driving Under The Influence	40	40	0
Drunkenness	17	17	0
Liquor Law Violations	6	6	0
Runaway	1	0	1
Trespass of Real Property	2	2	0
All Other Offenses	71	70	1
Others	14	13	1
oak Hill PD TOTAL	305	297	8

Oak Hill SP  Aggravated Assault Simple Assault Intimidation Arson	1 10 9 1 2 5	1 10 9 1	0 0 0
Simple Assault Intimidation	10 9 1 2	10 9	0
Intimidation	9 1 2	9	_
	1 2		0
Arson	2	1	
7 11 0 0 11			0
Burglary/Breaking & Entering	5	2	0
Counterfeiting/Forgery		5	0
Destruction/Damage/Vandalism of Property	5	5	0
False Pretenses/Swindle/Confidence Game	3	3	0
Theft From Building	1	1	0
Theft From Motor Vehicle	1	1	0
Motor Vehicle Theft	1	1	0
Stolen Property Offenses	2	2	0
Drug/Narcotic Violations	16	16	0
Weapon Law Violations	2	2	0
Disorderly Conduct	1	1	0
Driving Under The Influence	32	32	0
Family Offenses (Nonviolent)	1	1	0
All Other Offenses	11	11	0
Others	1	1	0
Oak Hill SP TOTAL	105	105	0
Turnpike - Fayette			
Drug/Narcotic Violations	1	1	0
Driving Under The Influence	3	3	0
All Other Offenses	1	1	0
Turnpike - Fayette TOTAL	5	5	0
WVU Tech-Security			
Simple Assault	1	1	0
Destruction/Damage/Vandalism of Property	3	3	0
Others	3	3	0
WVU Tech-Security TOTAL	7	7	0
Fayette County TOTAL	780	767	12
Gilmer County			
DNR - 6 - Gilmer			
All Other Offenses	35	33	2
DNR - 6 - Gilmer TOTAL	35	33	2
Gilmer Co SO			
Driving Under The Influence	1	1	0
Gilmer Co SO TOTAL	1	1	0

		# of ARRESTS	Adult Arrests	Juvenile Arrests					
Glenville PD									
Simple Assault		2	1	1					
Destruction/Damage/Va	andalism of Property	_ 1	1	0					
Shoplifting	and another troporty	1	1	0					
Theft From Coin Operated Machine or Device Weapon Law Violations Driving Under The Influence Drunkenness		1 2 3 2	1	0 0 0 0					
			2						
			3						
			2						
Liquor Law Violations		3	3	0					
All Other Offenses		9	3	6					
Others		1	1	0					
Glenville PD	TOTAL	25	18	7					
Glenville SP									
Aggravated Assault		11	11	0					
Simple Assault		8	8	0					
Intimidation		17	17	0					
Burglary/Breaking & En	tering	4	4	0					
Counterfeiting/Forgery		4	4	0					
Destruction/Damage/Vandalism of Property False Pretenses/Swindle/Confidence Game Shoplifting Theft From Motor Vehicle Theft of Motor Vehicle Parts/Accessories		4 2 1 1 4	4 2 1 1 4	0 0 0 0					
					Motor Vehicle Theft		2	2	0
					Stolen Property Offense	es	1	1	0
					Drug/Narcotic Violations	3	32	32	0
					Bad Checks		31	31	0
Disorderly Conduct		1	1	0					
Driving Under The Influ	ence	6	6	0					
Drunkenness		1	1	0					
All Other Offenses		9	9	0					
Others		17	16	1					
Glenville SP	TOTAL	156	155	1					
Gilmer County	TOTAL	217	207	10					
Grant Cou	nty								
DNR - 2 - Grant									
Drug/Narcotic Violations	<del></del>	3	3	0					
All Other Offenses		90	87	3					
DNR - 2 - Grant	TOTAL	93	90	3					

7 20 3 3 5 1 10 1 8 1 16 6 84 1 1 1 24 6 4 1	7 20 3 3 3 5 1 10 1 8 1 14 6 82 1 1 1 24 6 4	0 0 0 0 0 0 0 0 0 0 2 0 2
20 3 3 5 1 10 1 8 1 16 6 84 1 1 1 24 6 4	20 3 3 5 1 10 1 8 1 14 6 82 1 1 1 24 6	0 0 0 0 0 0 0 0 0 0 2 0 2
3 3 5 1 10 1 8 1 16 6 84 1 1 1 24 6 4	3 3 3 5 1 10 1 8 1 14 6 82	0 0 0 0 0 0 0 0 0 2 0 2
3 3 5 1 10 1 8 1 16 6 84 1 1 1 24 6 4	3 3 5 1 10 1 8 1 14 6 82	0 0 0 0 0 0 0 0 2 0 2
3 5 1 10 1 8 1 16 6 84 1 1 1 24 6 4	3 5 1 10 1 8 1 14 6 82 1 1 1 1 24 6	0 0 0 0 0 0 0 2 0 2
5 1 10 1 8 1 16 6 84 1 1 1 24 6 4	5 1 10 1 8 1 14 6 82 1 1 1 1 24 6	0 0 0 0 0 0 2 0 2
1 10 1 8 1 16 6 84 1 1 1 24 6 4	1 10 1 8 1 14 6 82 1 1 1 1 24 6	0 0 0 0 0 2 0 2
10 1 8 1 16 6 84 1 1 1 24 6 4	10 1 8 1 14 6 82 1 1 1 24 6	0 0 0 0 2 0 2
1 8 1 16 6 84 1 1 1 24 6 4	1 8 1 14 6 82 1 1 1 24 6	0 0 0 2 0 2 0 0 0 0
8 1 16 6 84 1 1 1 24 6 4	8 1 14 6 82 1 1 1 24 6	0 0 2 0 2 0 0 0 0
1 16 6 84 1 1 1 24 6 4	1 14 6 82 1 1 1 24 6	0 2 0 2 0 0 0 0
16 6 84 1 1 1 24 6 4	14 6 82 1 1 1 24 6	2 0 2 0 0 0 0
6 84 1 1 1 24 6 4	6 82 1 1 1 24 6	0 2 0 0 0 0
1 1 1 24 6 4	82 1 1 1 24 6	0 0 0 0 0
1 1 1 24 6 4	1 1 1 24 6	0 0 0 0
1 1 24 6 4	6	0 0 0 0
1 1 24 6 4	6	0 0 0 0
1 24 6 4	6	0 0 0
24 6 4	6	0
6 4	6	0
4	_	_
	4	0
1		U
	1	0
3	3	0
2	2	0
1	1	0
1	1	0
18	17	1
10	10	0
3	3	0
3	1	2
10	9	1
1	1	0
90	86	4
8	8	0
8	8	0
275	266	9
	10 3 3 10 1 90	10 10 3 3 3 3 1 1 10 9 1 1 1 90 86 8 8 8

		# of ARRESTS	Adult Arrests	Juvenile Arrests
DNR - 4 - Greenbrie	r			
All Other Offenses		93	89	3
DNR - 4 - Greenbrier	TOTAL	93	89	3
Greenbrier Co SO				
Aggravated Assault		6	6	0
Simple Assault		24	24	0
Intimidation		3	3	0
Robbery		1	1	0
Burglary/Breaking & Enter	ring	2	2	0
Destruction/Damage/Vand	dalism of Property	1	1	0
Shoplifting		1	1	0
Drug/Narcotic Violations		1	1	0
Weapon Law Violations		1	1	0
Disorderly Conduct		1	1	0
Driving Under The Influen	ce	34	34	0
All Other Offenses		6	6	0
Greenbrier Co SO	TOTAL	81	81	0
Lewisburg PD				
Forcible Fondling		1	1	0
Simple Assault		3	3	0
Intimidation		1	1	0
Burglary/Breaking & Enter	ring	1	1	0
Shoplifting		1	1	0
Drug/Narcotic Violations		2	2	0
Disorderly Conduct		1	1	0
Driving Under The Influen	ce	35	35	0
All Other Offenses		5	5	0
Lewisburg PD	TOTAL	50	<b>50</b>	0

		# of ARRESTS	Adult Arrests	Juvenile Arrests
Lewisburg SP		_		
Forcible Rape		1	1	0
Sexual Assault With A	n Object	10	10	0
Forcible Fondling		1	1	0
Aggravated Assault		3	3	0
Simple Assault		9	9	0
Intimidation		2	2	0
Robbery		1	1	0
Burglary/Breaking & E	Entering	2	1	1
Counterfeiting/Forgery	/	2	1	1
Destruction/Damage/\	Vandalism of Property	2	2	0
False Pretenses/Swin	dle/Confidence Game	5	5	0
Shoplifting		10	10	0
Motor Vehicle Theft		1	0	1
Drug/Narcotic Violatio	ns	39	38	1
Disorderly Conduct		1	1	0
Driving Under The Infl	luence	25	25	0
Drunkenness		6	6	0
Liquor Law Violations		11	9	2
Trespass of Real Prop	perty	1	1	0
All Other Offenses		13	13	0
Others		5	4	1
Lewisburg SP	TOTAL	150	143	7
Rainelle SP				
Aggravated Assault		1	1	0
Simple Assault		6	5	1
Destruction/Damage/\	Vandalism of Property	4	4	0
False Pretenses/Swin	dle/Confidence Game	3	3	0
Shoplifting		5	5	0
Stolen Property Offen	ses	1	1	0
Drug/Narcotic Violatio	ns	11	11	0
Weapon Law Violation	าร	1	1	0
Liquor Law Violations		2	2	0
All Other Offenses		1	1	0
Others		7	7	0
Rainelle SP	TOTAL	42	41	1

		# of ARRESTS	Adult Arrests	Juvenile Arrests
Ronceverte PD		_		
Aggravated Assault		4	4	0
Simple Assault		2	2	0
Intimidation		1	1	0
Burglary/Breaking & Entering	g	1	1	0
Drug/Narcotic Violations		2	2	0
Driving Under The Influence		17	17	0
Liquor Law Violations		1	1	0
All Other Offenses		1	1	0
Others		2	2	0
Ronceverte PD	TOTAL	31	31	0
tf Greenbrier Co Drug	J			
Drug/Narcotic Violations		12	12	0
Drug Equipment Violations		1	1	0
Greenbrier Co Drug	TOTAL	13	13	0
White Sulphur Springs	s PI			
Sexual Assault With An Obje	ect	1	1	0
Aggravated Assault		2	2	0
Simple Assault		7	7	0
Intimidation		1	1	0
Destruction/Damage/Vandal	ism of Property	1	1	0
Theft From Building		2	2	0
Drug/Narcotic Violations		2	2	0
Weapon Law Violations		1	1	0
Driving Under The Influence		79	79	0
All Other Offenses		2	2	0
Vhite Sulphur Springs PD	TOTAL	98	98	0
Breenbrier County	TOTAL	558	546	11
Hampshire County	,			
DNR - 2 - Hampshire				
All Other Offenses		151	146	5
DNR - 2 - Hampshire	TOTAL	151	146	5

	# of ARRESTS	Adult Arrests	Juvenile Arrests
Hampshire Co SO	<u> </u>		
Aggravated Assault	18	18	0
Simple Assault	67	66	1
Intimidation	9	9	0
Robbery	1	1	0
Arson	6	6	0
Burglary/Breaking & Entering	34	34	0
Counterfeiting/Forgery	3	3	0
Destruction/Damage/Vandalism of Property	4	4	0
False Pretenses/Swindle/Confidence Game	2	2	0
Purse-snatching	1	1	0
Theft From Building	4	4	0
Theft From Motor Vehicle	1	1	0
Motor Vehicle Theft	1	1	0
Stolen Property Offenses	1	1	0
Drug/Narcotic Violations	24	24	0
Pornography/Obscene Material	1	1	0
Weapon Law Violations	3	3	0
Driving Under The Influence	22	22	0
Family Offenses (Nonviolent)	2	2	0
Liquor Law Violations	2	0	2
Trespass of Real Property	1	1	0
All Other Offenses	19	19	0
Others	8	8	0
Hampshire Co SO TOTAL	234	231	3

	# of ARRESTS	Adult Arrests	Juvenile Arrests
Romney SP			
Forcible Rape	2	2	0
Sexual Assault With An Object	1	1	0
Forcible Fondling	1	1	0
Aggravated Assault	3	3	0
Simple Assault	45	45	0
Intimidation	17	17	0
Kidnaping/Abduction	1	1	0
Burglary/Breaking & Entering	8	8	0
Counterfeiting/Forgery	8	8	0
Destruction/Damage/Vandalism of Property	20	20	0
False Pretenses/Swindle/Confidence Game	3	3	0
Shoplifting	3	3	0
Theft From Motor Vehicle	1	1	0
Theft of Motor Vehicle Parts/Accessories	1	1	0
Motor Vehicle Theft	1	1	0
Stolen Property Offenses	5	5	0
Drug/Narcotic Violations	34	34	0
Weapon Law Violations	1	1	0
Driving Under The Influence	56	56	0
Drunkenness	9	9	0
Family Offenses (Nonviolent)	7	7	0
Liquor Law Violations	7	6	1
Trespass of Real Property	2	2	0
All Other Offenses	46	46	0
Others	11	11	0
comney SP TOTAL	293	292	1
lampshire County TOTAL	678	669	9
lancock County			
DNR - 1 - Hancock			
All Other Offenses	26	26	0
ONR - 1 - Hancock TOTAL	26	26	0

		# of ARRESTS	Adult Arrests	Juvenile Arrests
Hancock Co SO		<u> </u>		2.2.2.2.3.3.3.3
Simple Assault		10	9	1
Intimidation		1	1	0
Burglary/Breaking & Entering	g	1	1	0
Motor Vehicle Theft	•	1	1	0
Stolen Property Offenses		2	2	0
Drug/Narcotic Violations		10	10	0
Disorderly Conduct		9	9	0
Driving Under The Influence		54	54	0
Drunkenness		10	10	0
Liquor Law Violations		2	2	0
Trespass of Real Property		3	3	0
All Other Offenses		7	7	0
Others		1	1	0
Hancock Co SO	TOTAL	111	110	1
New Cumberland SP				
Aggravated Assault		5	5	0
Simple Assault		1	1	0
Counterfeiting/Forgery		1	1	0
Drug/Narcotic Violations		1	1	0
Driving Under The Influence		93	93	0
Family Offenses (Nonviolent	)	2	2	0
All Other Offenses		15	15	0
Others		3	3	0
New Cumberland SP	TOTAL	121	121	0
tf Hancock-Brooke D	rug			
Drug/Narcotic Violations	<u> </u>	15	15	0
All Other Offenses		1	1	0
tf Hancock-Brooke Drug	TOTAL	16	16	0

			# of ARRESTS	Adult Arrests	Juvenile Arrests
Weirton F	PD				
Forcible R	ape		1	1	0
Forcible S			2	2	0
Forcible Fo	•		2	2	0
Statutory F	-		1	1	0
Aggravate			11	10	1
Simple As	sault		68	49	18
Intimidatio	n		1	1	0
Burglary/B	reaking & Enteri	ng	8	8	0
	ting/Forgery		7	7	0
Destructio	n/Damage/Vand	alism of Property	8	6	2
False Pret	enses/Swindle/C	onfidence Game	9	9	0
Credit Car	d/Automatic Tell	er Fraud	2	2	0
Shoplifting			121	105	16
Theft Fron	n Motor Vehicle		1	1	0
Stolen Pro	perty Offenses		11	10	1
Drug/Narc	otic Violations		142	138	4
Drug Equi	pment Violations		1	1	0
Weapon L	aw Violations		8	6	2
Disorderly	Conduct		55	47	8
Driving Un	der The Influenc	е	54	53	1
Drunkenne	ess		64	64	0
Family Off	enses (Nonviole	nt)	1	0	1
Liquor Lav	v Violations		24	17	7
Trespass	of Real Property		13	12	1
All Other C	Offenses		74	64	10
Others			8	7	1
Weirton PD		TOTAL	697	623	73
Hancock	County	TOTAL	971	896	74
Hardy	Count	у			
DNR - 2 -	Hardy				
Weapon L	aw Violations		2	2	0
All Other C	Offenses		108	99	9
DNR - 2 - Ha	rdy	TOTAL	110	101	9

	# of ARRESTS	Adult Arrests	Juvenile Arrests
Hardy Co SO			
Aggravated Assault	9	9	0
Simple Assault	18	18	0
Intimidation	1	1	0
Burglary/Breaking & Entering	3	3	0
Destruction/Damage/Vandalism of Property	1	1	0
Drug/Narcotic Violations	4	4	0
Driving Under The Influence	15	13	2
Trespass of Real Property	3	3	0
All Other Offenses	7	7	0
Others	3	3	0
Hardy Co SO TOTAL	64	<b>62</b>	2
Moorefield PD			
Murder and Nonnegligent Manslaughter	1	1	0
Aggravated Assault	4	4	0
Simple Assault	26	25	1
Intimidation	5	5	0
Burglary/Breaking & Entering	5	4	1
Counterfeiting/Forgery	6	6	0
Destruction/Damage/Vandalism of Property	6	6	0
False Pretenses/Swindle/Confidence Game	7	7	0
Shoplifting	5	5	0
Theft From Building	15	15	0
Theft From Motor Vehicle	2	2	0
Motor Vehicle Theft	1	1	0
Stolen Property Offenses	1	1	0
Drug/Narcotic Violations	23	23	0
Bad Checks	1	1	0
Driving Under The Influence	44	44	0
Liquor Law Violations	1	1	0
Trespass of Real Property	2	2	0
All Other Offenses	8	8	0
Others	3	3	0
Moorefield PD TOTAL	166	164	2

#### 2009

			# of ARRESTS	Adult Arrests	Juvenile Arrests
Moorefield S	Р		-		
Forcible Rape			2	2	0
Forcible Sodon	ny		1	1	0
Aggravated Ass	sault		6	6	0
Simple Assault			15	14	1
Intimidation			5	5	0
Arson			1	0	1
Counterfeiting/I	orgery		1	1	0
		alism of Property	4	4	0
		onfidence Game	1	1	0
Shoplifting			1	1	0
Theft From Mo	or Vehicle		2	2	0
Drug/Narcotic \	/iolations		16	16	0
Driving Under 1	he Influenc	e	12	12	0
Trespass of Re	al Property		2	2	0
All Other Offen			18	18	0
Others			1	0	1
oorefield SP		TOTAL	88	85	3
ardy C	ounty	TOTAL	428	412	16

Harrison County

	# of ARRESTS	Adult Arrests	Juvenile Arrests
Bridgeport PD		<u> </u>	
Forcible Fondling	2	2	0
Aggravated Assault	6	5	1
Simple Assault	38	28	10
Robbery	3	3	0
Burglary/Breaking & Entering	13	6	7
Counterfeiting/Forgery	1	1	0
Destruction/Damage/Vandalism of Prop	perty 10	5	5
False Pretenses/Swindle/Confidence G	same 8	8	0
Credit Card/Automatic Teller Fraud	6	6	0
Purse-snatching	2	2	0
Shoplifting	150	103	47
Theft From Building	3	3	0
Theft From Coin Operated Machine or	Device 1	1	0
Theft From Motor Vehicle	4	4	0
Stolen Property Offenses	1	1	0
Drug/Narcotic Violations	31	19	12
Weapon Law Violations	2	0	2
Disorderly Conduct	4	4	0
Driving Under The Influence	33	33	0
Drunkenness	14	14	0
Liquor Law Violations	3	3	0
Peeping Tom	1	1	0
Trespass of Real Property	1	1	0
All Other Offenses	146	126	20
Others	19	19	0
ridgeport PD TOTA	L 502	398	104

		# of ARRESTS	Adult Arrests	Juvenile Arrests
Bridgeport SP		<u> </u>		
Forcible Rape		2	2	0
Forcible Fondling		1	1	0
Aggravated Assault		8	7	1
Simple Assault		60	58	1
Intimidation		3	3	0
Kidnaping/Abduction		1	1	0
Burglary/Breaking & E	intering	8	7	1
Counterfeiting/Forgery	/	5	5	0
Destruction/Damage/\	/andalism of Property	12	12	0
False Pretenses/Swine	dle/Confidence Game	2	2	0
Welfare Fraud		1	1	0
Shoplifting		2	2	0
Theft of Motor Vehicle	Parts/Accessories	1	1	0
Motor Vehicle Theft		3	3	0
Stolen Property Offens	ses	2	2	0
Drug/Narcotic Violation	ns	17	17	0
Weapon Law Violation	ns	2	2	0
Driving Under The Infl	uence	24	24	0
Liquor Law Violations		5	4	1
Runaway		2	0	2
Trespass of Real Property		2	2	0
All Other Offenses		26	25	1
Others		12	12	0
Bridgeport SP	TOTAL	201	193	7

		# of ARRESTS	Adult Arrests	Juvenile Arrests
Clarksburg PD				
Forcible Rape		3	3	0
Sexual Assault With An Obj	ect	1	1	0
Forcible Fondling		2	2	0
Aggravated Assault		32	31	1
Simple Assault		261	253	8
Kidnaping/Abduction		1	1	0
Robbery		2	1	1
Arson		1	1	0
Burglary/Breaking & Enterin	g	16	16	0
Counterfeiting/Forgery		3	3	0
Destruction/Damage/Vanda	lism of Property	18	18	0
False Pretenses/Swindle/Co	onfidence Game	11	11	0
Impersonation		2	2	0
Shoplifting		271	260	11
Theft From Motor Vehicle		1	1	0
Motor Vehicle Theft		3	3	0
Stolen Property Offenses		1	1	0
Drug/Narcotic Violations		36	31	5
Weapon Law Violations		1	1	0
Disorderly Conduct		16	16	0
Driving Under The Influence	•	102	102	0
Drunkenness		1	1	0
Family Offenses (Nonviolen	t)	3	3	0
Liquor Law Violations		1	1	0
Runaway		1	0	1
Trespass of Real Property		2	2	0
All Other Offenses		194	188	6
Others		47	46	1
arksburg PD	TOTAL	1,033	999	34
DNR - 1 - Harrison				
All Other Offenses		86	81	5
NR - 1 - Harrison	TOTAL	86	81	5

		# of ARRESTS	Adult Arrests	Juvenile Arrests
Harrison Co SO				
Murder and Nonnegligent M	anslaughter	4	4	0
Sexual Assault With An Obje		2	2	0
Aggravated Assault		33	32	1
Simple Assault		68	68	0
Intimidation		4	4	0
Robbery		6	6	0
Arson		2	2	0
Burglary/Breaking & Entering	g	7	7	0
Counterfeiting/Forgery		2	2	0
Destruction/Damage/Vandal	ism of Property	15	15	0
False Pretenses/Swindle/Co		18	18	0
Credit Card/Automatic Teller		31	31	0
Shoplifting		6	6	0
Motor Vehicle Theft		4	4	0
Stolen Property Offenses		1	1	0
Drug/Narcotic Violations		45	43	2
Pornography/Obscene Mate	rial	1	1	0
Weapon Law Violations		1	1	0
Bad Checks		57	57	0
Disorderly Conduct		4	4	0
Driving Under The Influence		96	96	0
Drunkenness		2	2	0
Liquor Law Violations		1	1	0
Trespass of Real Property		3	3	0
All Other Offenses		288	284	4
Others		28	28	0
Harrison Co SO	TOTAL	729	722	7
Lumberport PD				
Intimidation		1	1	0
Lumberport PD	TOTAL	1	1	0
Nutter Fort PD	TOTAL	•	•	
		2	•	_
Simple Assault		3	3	0
Robbery		2	2	0
Shoplifting		3	3	0
Drug/Narcotic Violations		1	1	0
Driving Under The Influence		10	10	0
All Other Offenses		21	21	0
Others		3	3	0
Nutter Fort PD	TOTAL	43	43	0

		# of ARRESTS	Adult Arrests	Juvenile Arrests
Salem PD				
Forcible Fondling		2	2	0
Aggravated Assault		1	1	0
Simple Assault		5	5	0
Burglary/Breaking & Enterir	ıa	2	2	0
Stolen Property Offenses	9	1	1	0
Pornography/Obscene Mate	erial	1	1	0
Driving Under The Influence		1	1	0
Drunkenness		1	1	0
Others		2	2	0
Salem PD	TOTAL	16	16	0
Shinnston PD				
Aggravated Assault		2	2	0
Simple Assault		12	12	0
Robbery		1	1	0
Burglary/Breaking & Enterir	ıg	1	1	0
False Pretenses/Swindle/Co	onfidence Game	2	2	0
Shoplifting		3	3	0
Drug/Narcotic Violations		17	17	0
Disorderly Conduct		1	1	0
Driving Under The Influence	e	3	3	0
Drunkenness		4	4	0
Liquor Law Violations		4	3	1
All Other Offenses		3	3	0
Others		3	3	0
Shinnston PD	TOTAL	56	55	1
tf Harrison Co Drug 8	k Vio			
False Pretenses/Swindle/Co	onfidence Game	9	9	0
Drug/Narcotic Violations		10	10	0
All Other Offenses		2	2	0
tf Harrison Co Drug & Vio	CrimTOTAL	21	21	0
HARRISON County	TOTAL	2,688	2,529	158
Jackson County	/			
DNR - 6 - Jackson				
Driving Under The Influence	<del></del>	1	1	0
Trespass of Real Property		1	1	0
All Other Offenses		84	81	3
DNR - 6 - Jackson	TOTAL	86	83	3

	# of ARRESTS	Adult Arrests	Juvenile Arrests
Jackson Co SO	<u> </u>		
Aggravated Assault	3	3	0
Simple Assault	34	33	1
Drug/Narcotic Violations	2	2	0
Weapon Law Violations	1	1	0
Driving Under The Influence	72	71	1
All Other Offenses	6	6	0
Jackson Co SO TOTAL	118	116	2
Ravenswood PD			
Aggravated Assault	7	7	0
Simple Assault	16	13	3
Intimidation	4	4	0
Burglary/Breaking & Entering	5	5	0
Counterfeiting/Forgery	2	2	0
Destruction/Damage/Vandalism of Property	5	5	0
False Pretenses/Swindle/Confidence Game	2	2	0
Shoplifting	9	7	2
Theft From Building	1	1	0
Theft From Motor Vehicle	1	1	0
Motor Vehicle Theft	3	3	0
Drug/Narcotic Violations	8	8	0
Weapon Law Violations	2	2	0
Disorderly Conduct	1	1	0
Driving Under The Influence	19	19	0
Drunkenness	3	3	0
Liquor Law Violations	4	4	0
All Other Offenses	2	2	0
Others	1	1	0
Ravenswood PD TOTAL	95	90	5

### 2009

		# of ARRESTS	Adult Arrests	Juvenile Arrests
Ripley PD				
Simple Assault		12	12	0
Intimidation		3	3	0
Kidnaping/Abduction	n	1	1	0
Robbery		2	2	0
Burglary/Breaking &	Entering	3	3	0
Counterfeiting/Forge	ery	3	3	0
False Pretenses/Sw	indle/Confidence Game	2	2	0
Credit Card/Automa	tic Teller Fraud	2	2	0
Shoplifting		1	1	0
Theft From Motor V	ehicle	2	2	0
Motor Vehicle Theft		2	1	1
Drug/Narcotic Violat	tions	9	9	0
Disorderly Conduct		1	1	0
Driving Under The I	nfluence	17	17	0
All Other Offenses		3	2	1
Others		4	4	0
Ripley PD	TOTAL	67	65	2
Ripley SP				
Forcible Sodomy		1	1	0
Aggravated Assault		2	2	0
Simple Assault		13	12	1
Intimidation		14	14	0
Burglary/Breaking &	Entering	2	2	0
	e/Vandalism of Property	6	6	0
Motor Vehicle Theft		5	5	0
Stolen Property Offe	enses	1	1	0
Drug/Narcotic Violat		32	32	0
Drug Equipment Vic		3	3	0
Driving Under The I		9	9	0
Drunkenness		3	3	0
Family Offenses (No	onviolent)	1	1	0
Liquor Law Violation		5	4	1
All Other Offenses		12	12	0
Others		6	4	2
Ripley SP	TOTAL	115	111	4
Jackson Cour	nty TOTAL	481	465	16

Jefferson County

		# of ARRESTS	Adult Arrests	Juvenile Arrests
Charles Town PD				
Aggravated Assault		3	3	0
Simple Assault		15	13	2
Burglary/Breaking & Ente	ering	4	4	0
Counterfeiting/Forgery		2	2	0
Destruction/Damage/Var	ndalism of Property	2	0	2
Purse-snatching		1	1	0
Drug/Narcotic Violations		32	27	5
Disorderly Conduct		5	3	2
Driving Under The Influe	nce	43	43	0
Drunkenness		1	1	0
All Other Offenses		26	23	3
Others		1	1	0
Charles Town PD	TOTAL	135	121	14
DNR - 2 - Jefferson				
Burglary/Breaking & Ente	ering	1	1	0
Drug/Narcotic Violations	· ·	1	1	0
Weapon Law Violations		2	2	0
Trespass of Real Proper	ty	1	1	0
All Other Offenses		228	225	2
ONR - 2 - Jefferson	TOTAL	233	230	2
Harpers Ferry PD				
Aggravated Assault		2	2	0
Simple Assault		6	4	2
Burglary/Breaking & Ente	ering	1	1	0
Destruction/Damage/Var	ndalism of Property	1	0	1
Drug/Narcotic Violations		21	21	0
Pornography/Obscene M	1aterial	2	2	0
Driving Under The Influence		19	19	0
Drunkenness		1	1	0
Liquor Law Violations		13	13	0
All Other Offenses		6	6	0
Others		1	1	0
Harpers Ferry PD	TOTAL	73	70	3

		# of ARRESTS	Adult Arrests	Juvenile Arrests
Jefferson Co SO		<u> </u>		
Aggravated Assault		6	6	0
Simple Assault		45	45	0
Intimidation		3	3	0
Arson		1	1	0
Burglary/Breaking & Ente	erina	13	13	0
False Pretenses/Swindle		1	1	0
Shoplifting	,, , , , , , , , , , , , , , , , , , , ,	10	10	0
Theft From Motor Vehicle	e	1	1	0
Motor Vehicle Theft		1	1	0
Stolen Property Offenses	3	5	5	0
Drug/Narcotic Violations		22	21	1
Disorderly Conduct		2	2	0
Driving Under The Influe	nce	78	78	0
Trespass of Real Proper		1	1	0
All Other Offenses	,	43	43	0
Jefferson Co SO	TOTAL	232	231	1
Kearneysville SP				
Sexual Assault With An (	Object	1	1	0
Forcible Fondling		1	1	0
Aggravated Assault		13	13	0
Simple Assault		29	29	0
Intimidation		14	14	0
Burglary/Breaking & Ente	ering	3	3	0
Counterfeiting/Forgery		8	8	0
Destruction/Damage/Var	ndalism of Property	11	11	0
False Pretenses/Swindle	/Confidence Game	6	6	0
Credit Card/Automatic Te	eller Fraud	3	2	1
Shoplifting		52	50	2
Theft From Building		2	2	0
Theft From Motor Vehicle	е	1	1	0
Motor Vehicle Theft		6	6	0
Stolen Property Offenses	3	3	3	0
Drug/Narcotic Violations		86	84	2
Weapon Law Violations		1	1	0
Disorderly Conduct		8	8	0
Driving Under The Influe	nce	184	184	0
Drunkenness		18	18	0
Liquor Law Violations		12	8	4
Trespass of Real Proper	ty	4	4	0
All Other Offenses		74	73	1
Others		5	5	0
Kearneysville SP	TOTAL	545	535	10

Sexual Assault With An Object			# of ARRESTS	Adult Arrests	Juvenile Arrests
Simple Assault	Ranson PD				
Simple Assault	Sexual Assault With An Ob	oject	1	1	0
False Pretenses/Swindle/Confidence Game   4		•	15	14	1
Shoplifting	Intimidation		1	1	0
Stolen Property Offenses   2	False Pretenses/Swindle/C	onfidence Game	4	4	0
Drug/Narcotic Violations   18	Shoplifting		7	7	0
Weapon Law Violations	Stolen Property Offenses		2	2	0
Disorderly Conduct   7	Drug/Narcotic Violations		18	18	0
Driving Under The Influence   52   52   0	Weapon Law Violations		1	1	0
Drunkenness   18	Disorderly Conduct		7	7	0
Liquor Law Violations	Driving Under The Influence	e	52	52	0
Trespass of Real Property	Drunkenness		18	18	0
All Other Offenses Others  Ranson PD TOTAL 154 153 1  Shepherd University    Destruction/Damage/Vandalism of Property   2   2   2   0     Theft From Motor Vehicle   2   2   2   0     Drug/Narcotic Violations   10   10   0   0     Disorderly Conduct   1   1   0     Drunkenness   1   1   1   0     Liquor Law Violations   4   4   4   0     Trespass of Real Property   2   2   2   0     Others   2   2   0     Shepherd University   TOTAL   24   24   24   0    Shepherdstown PD    Simple Assault   2   2   2   0     Counterfeiting/Forgery   1   1   0     False Pretenses/Swindle/Confidence Game   1   1   0     Drunkenness   1   1   0     Trespass of Real Property   1   1   0     False Pretenses/Swindle/Confidence Game   1   1   0     Trespass of Real Property   1   1   0     All Other Offenses   7   7   0     Shepherdstown PD   TOTAL   13   13   0     Defferson   County   TOTAL   1,409   1,377   31      KANAWHA   County   County   County   Counterleston   County   Counterleston   County   County	Liquor Law Violations		1	1	0
All Other Offenses Others  Ranson PD TOTAL 154 153 1  Shepherd University    Destruction/Damage/Vandalism of Property   2   2   2   0     Theft From Motor Vehicle   2   2   2   0     Drug/Narcotic Violations   10   10   0   0     Disorderly Conduct   1   1   0     Drunkenness   1   1   1   0     Liquor Law Violations   4   4   4   0     Trespass of Real Property   2   2   2   0     Others   2   2   0     Shepherd University   TOTAL   24   24   24   0    Shepherdstown PD    Simple Assault   2   2   2   0     Counterfeiting/Forgery   1   1   0     False Pretenses/Swindle/Confidence Game   1   1   0     Drunkenness   1   1   0     Trespass of Real Property   1   1   0     False Pretenses/Swindle/Confidence Game   1   1   0     Trespass of Real Property   1   1   0     All Other Offenses   7   7   0     Shepherdstown PD   TOTAL   13   13   0     Defferson   County   TOTAL   1,409   1,377   31      KANAWHA   County   County   County   Counterleston   County   Counterleston   County   County	Trespass of Real Property		1	1	0
Shepherd University			18	18	0
Destruction/Damage/Vandalism of Property   2   2   0	Others		8	8	0
Destruction/Damage/Vandalism of Property   2   2   0	Ranson PD	TOTAL	154	153	1
Theft From Motor Vehicle	<b>Shepherd University</b>				
Drug/Narcotic Violations   10   10   0   0	Destruction/Damage/Vanda	alism of Property	2	2	0
Disorderly Conduct	Theft From Motor Vehicle		2	2	0
Drunkenness	Drug/Narcotic Violations		10	10	0
Liquor Law Violations	Disorderly Conduct		1	1	0
Trespass of Real Property	Drunkenness		1	1	0
Others   2   2   0	Liquor Law Violations		4	4	0
Shepherd University   TOTAL   24   24   24   0	Trespass of Real Property		2	2	0
Shepherdstown PD	Others		2	2	0
Simple Assault   2   2   0	Shepherd University	TOTAL	24	24	0
Counterfeiting/Forgery       1       1       0         False Pretenses/Swindle/Confidence Game       1       1       0         Drunkenness       1       1       0         Trespass of Real Property       1       1       0         All Other Offenses       7       7       0         Shepherdstown PD       TOTAL       13       13       0         Jefferson County       TOTAL       1,409       1,377       31         KANAWHA County         BCI - SO Charleston         Drug/Narcotic Violations       2       2       0	Shepherdstown PD				
False Pretenses/Swindle/Confidence Game       1       1       0         Drunkenness       1       1       1       0         Trespass of Real Property       1       1       0       0         All Other Offenses       7       7       0       0         Shepherdstown PD       TOTAL       13       13       0         Jefferson County       TOTAL       1,409       1,377       31         KANAWHA County         BCI - SO Charleston         Drug/Narcotic Violations       2       2       0	Simple Assault		2	2	0
Drunkenness         1         1         0           Trespass of Real Property         1         1         0           All Other Offenses         7         7         0           Shepherdstown PD         TOTAL         13         13         0           Jefferson County         TOTAL         1,409         1,377         31           KANAWHA County           BCI - SO Charleston           Drug/Narcotic Violations         2         2         0	Counterfeiting/Forgery		1	1	0
Trespass of Real Property         1         1         0           All Other Offenses         7         7         0           Shepherdstown PD         TOTAL         13         13         0           Jefferson County         TOTAL         1,409         1,377         31           KANAWHA County           BCI - SO Charleston           Drug/Narcotic Violations         2         2         0	False Pretenses/Swindle/C	onfidence Game	1	1	0
All Other Offenses 7 7 0 Shepherdstown PD TOTAL 13 13 0  Jefferson County TOTAL 1,409 1,377 31  KANAWHA County  BCI - SO Charleston  Drug/Narcotic Violations 2 2 0	Drunkenness		1	1	0
Shepherdstown PD         TOTAL         13         13         0           Jefferson County         TOTAL         1,409         1,377         31           KANAWHA County           BCI - SO Charleston         2         2         0	Trespass of Real Property		1	1	0
Sefferson   County   TOTAL   1,409   1,377   31     Sefferson   Seffes   Sefferson   Sefferson   Sefferson   Sefferson   Sefferson   Sefferson   Seffes   Sef	All Other Offenses		7	7	0
KANAWHA County  BCI - SO Charleston  Drug/Narcotic Violations 2 2 0	Shepherdstown PD	TOTAL	13	13	0
BCI - SO Charleston  Drug/Narcotic Violations 2 2 0	Jefferson County	TOTAL	1,409	1,377	31
BCI - SO Charleston Drug/Narcotic Violations 2 2 0	KANAWHA Count	V			
2 July Marcolle Molations					
RCL SO Charleston TOTAL 2 2 2	Drug/Narcotic Violations		2	2	0
JOI - JO CHARLESTON TOTAL Z Z U	BCI - SO Charleston	TOTAL	2	2	0

		# of ARRESTS	Adult Arrests	Juvenile Arrests
Charleston PD				
Murder and Nonnegligent	Manslaughter	4	4	0
Forcible Sodomy		1	1	0
Forcible Fondling		3	3	0
Aggravated Assault		116	112	4
Simple Assault		478	461	17
Intimidation		62	55	7
Kidnaping/Abduction		13	12	1
Robbery		20	19	1
Burglary/Breaking & Enter	ring	42	34	8
Counterfeiting/Forgery		31	31	0
Destruction/Damage/Vand	dalism of Property	45	39	6
False Pretenses/Swindle/	Confidence Game	7	7	0
Credit Card/Automatic Te	ller Fraud	10	10	0
Impersonation		1	1	0
Shoplifting		622	591	31
Theft From Motor Vehicle		13	11	2
Motor Vehicle Theft		10	5	5
Stolen Property Offenses		30	26	4
Drug/Narcotic Violations		406	386	20
Drug Equipment Violation	S	2	2	0
Prostitution		17	17	0
Assisting or Promoting Pro	ostitution	22	22	0
Weapon Law Violations		26	24	2
Bad Checks		3	3	0
Disorderly Conduct		54	53	1
Driving Under The Influen	ce	440	440	0
Drunkenness		1,225	1,225	0
Family Offenses (Nonviole	ent)	3	2	1
Liquor Law Violations		29	26	3
Trespass of Real Property	/	24	22	2
All Other Offenses		2,191	2,158	33
Others		35	35	0
harleston PD	TOTAL	5,985	5,837	148
DNR - 5 - Kanawha				
Stolen Property Offenses		2	2	0
Drug/Narcotic Violations		3	3	0
Weapon Law Violations		2	2	0
All Other Offenses		179	160	19
NR - 5 - Kanawha	TOTAL	186	167	19

	# of ARRESTS	Adult Arrests	Juvenile Arrests
ounbar PD			
Aggravated Assault	6	6	0
Simple Assault	52	52	0
Kidnaping/Abduction	1	1	0
Robbery	2	2	0
Arson	1	1	0
Burglary/Breaking & Entering	5	5	0
Counterfeiting/Forgery	3	3	0
Destruction/Damage/Vandalism of Property	7	7	0
Shoplifting	14	13	1
Theft From Building	1	1	0
Theft From Motor Vehicle	4	4	0
Stolen Property Offenses	3	3	0
Drug/Narcotic Violations	53	49	4
Drug Equipment Violations	3	2	1
Pornography/Obscene Material	1	1	0
Weapon Law Violations	2	2	0
Disorderly Conduct	2	2	0
Driving Under The Influence	11	11	0
Drunkenness	3	3	0
Liquor Law Violations	1	1	0
All Other Offenses	46	46	0
Others	6	6	0
nbar PD TOTAL	227	221	6

		# of ARRESTS	Adult Arrests	Juvenile Arrests
Kanawha Co SO				
Murder and Nonneglige	nt Manslaughter	6	6	0
Forcible Rape	ŭ	1	0	1
Forcible Sodomy		1	0	1
Sexual Assault With An	Object	4	4	0
Forcible Fondling	•	2	1	1
Statutory Rape		1	1	0
Aggravated Assault		120	110	10
Simple Assault		675	607	68
Intimidation		20	20	0
Robbery		21	20	1
Arson		3	3	0
Burglary/Breaking & En	tering	57	47	10
Counterfeiting/Forgery		19	18	1
Destruction/Damage/Va	andalism of Property	53	48	5
False Pretenses/Swindle	e/Confidence Game	12	12	0
Credit Card/Automatic T	Teller Fraud	6	6	0
Shoplifting		29	25	4
Theft From Motor Vehic	ele	20	18	2
Motor Vehicle Theft		9	5	4
Stolen Property Offense	es	27	26	1
Drug/Narcotic Violations	3	352	327	25
Drug Equipment Violation	ons	14	14	0
Prostitution		1	1	0
Pornography/Obscene I	Material	3	3	0
Weapon Law Violations		36	32	4
Bad Checks		11	11	0
Curfew/Loitering/Vagrar	ncy Violations	1	1	0
Disorderly Conduct		9	4	5
Driving Under The Influence	ence	301	301	0
Drunkenness		352	351	1
Family Offenses (Nonvi	olent)	1	1	0
Liquor Law Violations		51	46	5
Trespass of Real Prope	erty	11	10	1
All Other Offenses		1,427	1,296	131
Others		60	52	8
Kanawha Co SO	TOTAL	3,716	3,427	289
Marmet PD				
Driving Under The Influe	ence	1	1	0
Marmet PD	TOTAL	1	1	0

		# of ARRESTS	Adult Arrests	Juvenile Arrests
Nitro PD		-		
Aggravated Assault		7	7	0
Simple Assault		43	43	0
Intimidation		3	3	0
Robbery		3	3	0
Burglary/Breaking &	& Entering	3	3	0
Counterfeiting/Forg	ery	5	5	0
Destruction/Damag	e/Vandalism of Property	3	3	0
	vindle/Confidence Game	4	4	0
Shoplifting		60	60	0
Theft From Motor V	'ehicle	2	2	0
Motor Vehicle Thef	t	2	2	0
Stolen Property Off	enses	6	6	0
Drug/Narcotic Viola	tions	112	110	2
Drug Equipment Vi	olations	1	1	0
Weapon Law Violat	ions	9	9	0
Curfew/Loitering/Va	grancy Violations	8	0	8
Disorderly Conduct		11	11	0
Driving Under The	nfluence	56	56	0
Drunkenness		63	63	0
Liquor Law Violation	ns	8	8	0
All Other Offenses		43	43	0
Others		6	6	0
litro PD	TOTAL	458	448	10

		# of ARRESTS	Adult Arrests	Juvenile Arrests
Quincy SP		-		
Murder and Nonnegl	igent Manslaughter	1	1	0
Forcible Fondling		3	3	0
Aggravated Assault		8	8	0
Simple Assault		43	41	2
Intimidation		5	5	0
Arson		1	1	0
Burglary/Breaking &	Entering	5	3	2
Counterfeiting/Forge	ry	3	3	0
Destruction/Damage	/Vandalism of Property	7	6	1
False Pretenses/Swi	ndle/Confidence Game	4	4	0
Credit Card/Automat	ic Teller Fraud	4	4	0
Shoplifting		25	23	2
Theft From Building		6	4	2
Theft From Motor Ve	hicle	1	1	0
Theft of Motor Vehicle	le Parts/Accessories	1	1	0
Motor Vehicle Theft		1	0	1
Stolen Property Offer	nses	2	2	0
Drug/Narcotic Violati	ons	146	145	1
Drug Equipment Viol	ations	5	5	0
Weapon Law Violation	ons	4	4	0
Bad Checks		1	1	0
Disorderly Conduct		2	2	0
Driving Under The In	fluence	26	26	0
Drunkenness		31	31	0
Liquor Law Violations	S	1	1	0
Trespass of Real Pro	pperty	10	10	0
All Other Offenses		47	45	2
Others		13	13	0
Quincy SP	TOTAL	406	393	13

	# of ARRESTS	Adult Arrests	Juvenile Arrests
o Charleston SP			
Forcible Sodomy	1	1	0
Sexual Assault With An Object	1	1	0
Aggravated Assault	13	12	1
Simple Assault	114	103	10
Intimidation	26	25	1
Robbery	2	1	1
Burglary/Breaking & Entering	10	8	2
Counterfeiting/Forgery	23	23	0
Destruction/Damage/Vandalism of Property	27	26	1
False Pretenses/Swindle/Confidence Game	15	15	0
Shoplifting	9	8	1
Theft From Building	1	1	0
Theft From Coin Operated Machine or Device	1	1	0
Theft From Motor Vehicle	2	2	0
Motor Vehicle Theft	9	9	0
Stolen Property Offenses	10	9	0
Drug/Narcotic Violations	520	511	9
Drug Equipment Violations	32	32	0
Prostitution	2	2	0
Pornography/Obscene Material	2	2	0
Weapon Law Violations	9	9	0
Disorderly Conduct	7	7	0
Driving Under The Influence	93	92	1
Drunkenness	46	46	0
Family Offenses (Nonviolent)	1	1	0
Liquor Law Violations	16	13	3
Trespass of Real Property	2	2	0
All Other Offenses	156	151	5
Others	15	15	0
Charleston SP TOTAL	1,165	1,128	35

	# of ARRESTS	Adult Arrests	Juvenile Arrests
outh Charleston PD			
Murder and Nonnegligent Manslaughter	1	1	0
Aggravated Assault	24	24	0
Simple Assault	70	68	2
Intimidation	6	6	0
Kidnaping/Abduction	5	3	2
Robbery	3	3	0
Burglary/Breaking & Entering	5	5	0
Counterfeiting/Forgery	3	3	0
Destruction/Damage/Vandalism of Property	21	21	0
False Pretenses/Swindle/Confidence Game	5	5	0
Credit Card/Automatic Teller Fraud	1	1	0
Impersonation	1	1	0
Shoplifting	89	88	1
Theft From Motor Vehicle	2	2	0
Motor Vehicle Theft	5	4	1
Stolen Property Offenses	13	13	0
Drug/Narcotic Violations	137	135	2
Drug Equipment Violations	6	6	0
Assisting or Promoting Prostitution	3	3	0
Weapon Law Violations	8	8	0
Curfew/Loitering/Vagrancy Violations	2	1	1
Disorderly Conduct	17	17	0
Driving Under The Influence	90	90	0
Drunkenness	87	87	0
Family Offenses (Nonviolent)	1	1	0
Liquor Law Violations	38	37	1
Trespass of Real Property	4	4	0
All Other Offenses	128	125	3
Others	23	22	1
uth Charleston PD TOTAL	798	784	14

		# of ARRESTS	Adult Arrests	Juvenile Arrests
St Albans PD		<u> </u>		
Aggravated Assault		8	8	0
Simple Assault		73	70	3
Intimidation		11	9	2
Robbery		4	4	0
Arson		2	2	0
Burglary/Breaking & Entering		14	10	4
Counterfeiting/Forgery		1	1	0
Destruction/Damage/Vandalis	sm of Property	11	9	2
False Pretenses/Swindle/Con		1	1	0
Credit Card/Automatic Teller		1	1	0
Purse-snatching		1	1	0
Shoplifting		109	98	11
Theft From Building		8	8	0
Theft From Motor Vehicle		1	0	1
Theft of Motor Vehicle Parts/	Accessories	1	1	0
Motor Vehicle Theft		2	1	1
Stolen Property Offenses		5	5	0
Drug/Narcotic Violations		24	20	4
Weapon Law Violations		2	1	1
Driving Under The Influence		9	9	0
Drunkenness		4	4	0
Liquor Law Violations		6	5	1
All Other Offenses		9	7	2
Others		9	9	0
St Albans PD	TOTAL	316	284	32
tf Metro Drug Enforce	me			
Counterfeiting/Forgery	<del></del>	2	2	0
False Pretenses/Swindle/Con	fidence Game	- 1	1	0
Stolen Property Offenses	macrice Game	1	1	0
Drug/Narcotic Violations		193	193	0
Drug Equipment Violations		32	32	0
Weapon Law Violations		2	2	0
All Other Offenses		4	4	0
tf Metro Drug Enforcement	TOTAL	235	235	0
Turnpike - Kanawha			_33	-
Drug/Narcotic Violations		50	49	4
Weapon Law Violations		1	49 1	1
Driving Under The Influence		15	15	0
All Other Offenses		8	8	0
Turnpike - Kanawha	TOTAL	74	73	1
rumpike - Kanawna	IUIAL	74	13	1

		# of ARRESTS	Adult Arrests	Juvenile Arrests
WV STATE UNIVERS	ITY	<u> </u>		
Forcible Rape	<del></del>	1	1	0
Forcible Fondling		1	1	0
Simple Assault		6	6	0
Burglary/Breaking & Enterion	ng	2	2	0
Destruction/Damage/Vanda	alism of Property	3	3	0
Drug/Narcotic Violations		4	4	0
Disorderly Conduct		5	5	0
Drunkenness		1	1	0
All Other Offenses		4	4	0
Others		2	1	1
WV STATE UNIVERSITY	TOTAL	29	28	1
Kanawha County	TOTAL	13,598	13,028	568
Lewis Count	у			
DNR - 3 - Lewis				
All Other Offenses		86	84	2
DNR - 3 - Lewis	TOTAL	86	84	2
Lewis Co SO				
Aggravated Assault		6	6	0
Simple Assault		18	18	0
Intimidation		2	2	0
Robbery		1	1	0
False Pretenses/Swindle/C	onfidence Game	1	1	0
Shoplifting		1	1	0
Theft From Building		1	1	0
Drug/Narcotic Violations		1	1	0
Driving Under The Influenc	е	24	24	0
Liquor Law Violations		3	3	0
All Other Offenses		6	6	0
Lewis Co SO	TOTAL	64	64	0

			# of ARRESTS	Adult Arrests	Juvenile Arrests
Weston	PD		-		
Simple A	ssault		20	19	1
Intimidat	ion		2	2	0
Destruct	ion/Damage/Vand	alism of Property	5	4	1
	etenses/Swindle/C		1	0	1
Shopliftir	ng		8	5	3
Theft Fro	om Motor Vehicle		1	1	0
Motor Ve	ehicle Theft		3	2	1
Drug/Na	rcotic Violations		4	3	1
Curfew/L	oitering/Vagrancy	Violations	2	0	2
Disorder	ly Conduct		4	4	0
Driving L	Jnder The Influenc	е	11	11	0
Drunken	ness		1	1	0
Liquor La	aw Violations		2	0	2
Trespass	s of Real Property		5	5	0
Others			9	9	0
Weston PD	)	TOTAL	78	66	12
Weston	SP				
Murder a	and Nonnegligent N	Manslaughter	1	1	0
Negligen	t Manslaughter		1	1	0
Forcible	Fondling		1	1	0
Aggrava	ted Assault		5	5	0
Simple A	Assault		17	17	0
Intimidat	ion		8	8	0
Burglary	/Breaking & Enteri	ng	5	5	0
Counterf	eiting/Forgery		3	3	0
Destruct	ion/Damage/Vand	alism of Property	8	7	1
False Pr	etenses/Swindle/C	onfidence Game	7	7	0
Shopliftir	ng		9	6	3
Motor Ve	ehicle Theft		2	2	0
Stolen P	roperty Offenses		2	2	0
Drug/Na	rcotic Violations		35	33	2
Drug Eq	uipment Violations		1	1	0
Pornogra	aphy/Obscene Mat	erial	1	1	0
Weapon	Law Violations		3	3	0
Disorderly Conduct			1	1	0
Driving Under The Influence		11	11	0	
Family Offenses (Nonviolent)		3	3	0	
Liquor Law Violations		3	2	1	
All Other Offenses		22	22	0	
Others			7	7	0
Weston SP	)	TOTAL	156	149	7
Lewis	County	TOTAL	384	363	21

		# of ARRESTS	Adult Arrests	Juvenile Arrests
Lincoln County				
DNR - 5 - Lincoln				
All Other Offenses		27	25	2
DNR - 5 - Lincoln	TOTAL	27	25	2
Hamlin PD				
Aggravated Assault		1	1	0
Driving Under The Influence		1	1	0
Hamlin PD	TOTAL	2	2	0

## 

	# of ARRESTS	Adult Arrests	Juvenile Arrests
lamlin SP			
Murder and Nonnegligent Manslaughter	2	2	0
Forcible Rape	1	0	1
Sexual Assault With An Object	1	1	0
Forcible Fondling	2	2	0
Incest	1	1	0
Aggravated Assault	16	16	0
Simple Assault	117	113	4
Intimidation	38	38	0
Robbery	2	2	0
Arson	1	1	0
Burglary/Breaking & Entering	33	30	3
Counterfeiting/Forgery	13	13	0
Destruction/Damage/Vandalism of Property	29	29	0
False Pretenses/Swindle/Confidence Game	6	6	0
Impersonation	1	1	0
Shoplifting	9	9	0
Theft From Motor Vehicle	1	1	0
Theft of Motor Vehicle Parts/Accessories	1	1	0
Motor Vehicle Theft	4	3	1
Stolen Property Offenses	1	1	0
Drug/Narcotic Violations	154	147	7
Drug Equipment Violations	3	2	1
Prostitution	1	1	0
Weapon Law Violations	3	3	0
Bad Checks	1	1	0
Disorderly Conduct	3	3	0
Driving Under The Influence	40	40	0
Drunkenness	54	53	1
Family Offenses (Nonviolent)	2	2	0
Liquor Law Violations	16	9	7
Trespass of Real Property	2	2	0
All Other Offenses	31	30	1
Others	26	26	0
mlin SP TOTAL	615	589	26
ncoln County TOTAL	644	616	28

		# of ARRESTS	Adult Arrests	Juvenile Arrests
Chapmanville PD				
Aggravated Assault		2	2	0
Simple Assault		3	3	0
Intimidation		1	1	0
Counterfeiting/Forgery		1	1	0
False Pretenses/Swindle	e/Confidence Game	1	1	0
Drug/Narcotic Violations		4	4	0
Disorderly Conduct		3	3	0
Driving Under The Influe	ence	3	3	0
Family Offenses (Nonvi		1	1	0
All Other Offenses	,	3	3	0
Others		2	2	0
Chapmanville PD	TOTAL	24	24	0
DNR - 5 - Logan				
Drug/Narcotic Violations	 3	4	4	0
Weapon Law Violations		1	1	0
Trespass of Real Prope		1	1	0
All Other Offenses	·	74	69	5
DNR - 5 - Logan	TOTAL	80	75	5
Logan Co SO				
Aggravated Assault		11	11	0
Simple Assault		32	31	1
Intimidation		2	2	0
Arson		2	2	0
Burglary/Breaking & En	tering	1	1	0
Counterfeiting/Forgery	· ·	1	1	0
Destruction/Damage/Va	indalism of Property	6	6	0
False Pretenses/Swindle		2	2	0
Shoplifting		3	2	1
Theft From Building		1	1	0
Stolen Property Offense	es	2	2	0
Drug/Narcotic Violations		21	21	0
Weapon Law Violations		1	1	0
Disorderly Conduct		3	3	0
Driving Under The Influe	ence	19	19	0
Drunkenness		9	9	0
Liquor Law Violations		1	0	1
Trespass of Real Prope	rty	1	1	0
All Other Offenses		23	23	0
Others		2	2	0
Logan Co SO	TOTAL	143	140	3

		# of ARRESTS	Adult Arrests	Juvenile Arrests
Logan PD				
Aggravated Assaul	<u></u> t	5	5	0
Simple Assault		53	52	1
Intimidation		5	5	0
Robbery		4	4	0
Arson		1	1	0
Burglary/Breaking 8	& Entering	3	2	1
Counterfeiting/Forg	ery	1	0	1
Destruction/Damag	e/Vandalism of Property	2	2	0
	vindle/Confidence Game	4	4	0
Shoplifting		166	158	8
Theft From Building		6	5	1
Theft From Coin O	perated Machine or Device	1	1	0
Theft From Motor \		3	3	0
Theft of Motor Vehi	cle Parts/Accessories	2	2	0
Motor Vehicle Thef	t	1	1	0
Drug/Narcotic Viola	ations	41	36	5
Assisting or Promo	ting Prostitution	2	2	0
Weapon Law Viola	tions	1	1	0
Disorderly Conduct		2	2	0
Driving Under The		23	23	0
Drunkenness		6	6	0
Trespass of Real P	roperty	3	3	0
All Other Offenses		13	13	0
Others		2	1	1
Logan PD	TOTAL	350	332	18

		# of ARRESTS	Adult Arrests	Juvenile Arrests
Logan SP				
Murder and Nonnegligent M	 /lanslaughter	1	1	0
Sexual Assault With An Ob		3	3	0
Aggravated Assault		48	48	0
Simple Assault		121	118	3
Intimidation		17	17	0
Kidnaping/Abduction		2	2	0
Arson		1	0	1
Burglary/Breaking & Enterir	ng	49	43	6
Counterfeiting/Forgery		18	17	0
Destruction/Damage/Vanda	alism of Property	27	26	1
False Pretenses/Swindle/Co	onfidence Game	9	9	0
Impersonation		2	1	1
Wire Fraud		3	3	0
Shoplifting		11	11	0
Theft From Building		20	19	1
Theft From Motor Vehicle		6	6	0
Motor Vehicle Theft		10	9	1
Stolen Property Offenses		15	15	0
Drug/Narcotic Violations		265	258	7
Drug Equipment Violations		3	3	0
Assisting or Promoting Pros	stitution	1	1	0
Pornography/Obscene Mate		1	1	0
Weapon Law Violations		11	11	0
Disorderly Conduct		8	8	0
Driving Under The Influence	е	58	58	0
Drunkenness		49	47	2
Family Offenses (Nonvioler	nt)	4	4	0
Liquor Law Violations		13	10	3
Trespass of Real Property		6	6	0
All Other Offenses		68	66	2
Others		19	18	1
Logan SP	TOTAL	869	839	29
tf US 119 Task Ford	e			
Drug/Narcotic Violations		2	2	0
All Other Offenses		6	6	0
tf US 119 Task Force	TOTAL	8	8	0
LOGAN County	TOTAL	1,474	1,418	55
MARION County	y			

		# of ARRESTS	Adult Arrests	Juvenile Arrests
<b>BCI - Fairmont</b>		-		
Drug/Narcotic Violations		44	44	0
Drug Equipment Violations		1	1	0
Gambling Equipment Violation	ons	12	12	0
Prostitution		3	3	0
All Other Offenses		4	4	0
<b>BCI - Fairmont</b>	TOTAL	64	64	0
DNR - 1 - Marion				
Liquor Law Violations		1	1	0
All Other Offenses		124	115	7
DNR - 1 - Marion	TOTAL	125	116	7
Fairmont Campus Pol	ice			
Drug/Narcotic Violations		2	2	0
Liquor Law Violations		1	1	0
All Other Offenses		1	1	0
<b>Fairmont Campus Police</b>	TOTAL	4	4	0

		# of ARRESTS	Adult Arrests	Juvenile Arrests
airmont PD				
Murder and Nonneglig	gent Manslaughter	1	1	0
Forcible Rape		7	5	2
Forcible Sodomy		1	0	1
Aggravated Assault		17	15	2
Simple Assault		137	132	5
Intimidation		10	9	1
Robbery		6	6	0
Arson		6	1	5
Burglary/Breaking & E	intering	19	14	5
Counterfeiting/Forgery	1	6	6	0
Destruction/Damage/\	/andalism of Property	25	24	1
Extortion/Blackmail		1	1	0
False Pretenses/Swin	dle/Confidence Game	3	3	0
Shoplifting		34	34	0
Theft From Building		6	6	0
Theft From Motor Veh	icle	2	2	0
Motor Vehicle Theft		8	7	1
Stolen Property Offens	ses	2	2	0
Drug/Narcotic Violatio	ns	23	21	2
Prostitution		1	1	0
Pornography/Obscene	e Material	1	1	0
Weapon Law Violation	ns	4	4	0
Bad Checks		5	5	0
Disorderly Conduct		37	36	1
Driving Under The Infl	uence	118	117	1
Liquor Law Violations		131	117	14
Runaway		4	0	4
Trespass of Real Prop	perty	6	6	0
All Other Offenses		265	253	12
Others		12	12	0
rmont PD	TOTAL	898	841	57

		# of ARRESTS	Adult Arrests	Juvenile Arrests
Fairmont SP				
Forcible Rape		1	1	0
Sexual Assault With An	Object	2	2	0
Forcible Fondling	•	1	1	0
Aggravated Assault		8	8	0
Simple Assault		12	12	0
Intimidation		3	3	0
Burglary/Breaking & En	tering	9	9	0
Counterfeiting/Forgery		2	2	0
Destruction/Damage/Va	andalism of Property	9	9	0
False Pretenses/Swindl	e/Confidence Game	3	3	0
Credit Card/Automatic	Teller Fraud	2	2	0
Shoplifting		12	12	0
Theft From Motor Vehic	cle	1	1	0
Motor Vehicle Theft		2	2	0
Stolen Property Offense	es	1	1	0
Drug/Narcotic Violations	S	13	12	1
Pornography/Obscene	Material	1	1	0
Weapon Law Violations		1	1	0
Bad Checks		1	1	0
Driving Under The Influ	ence	8	8	0
Family Offenses (Nonvi	olent)	2	2	0
Liquor Law Violations		1	1	0
Runaway		1	0	1
All Other Offenses		16	16	0
Others		17	17	0
Fairmont SP	TOTAL	129	127	2
Mannington PD				
Forcible Fondling		1	1	0
Simple Assault		1	1	0
False Pretenses/Swindle/Confidence Game		1	1	0
Drug/Narcotic Violations		1	1	0
Driving Under The Influ	ence	3	3	0
Liquor Law Violations		1	1	0
Mannington PD	TOTAL	8	8	0

		# of ARRESTS	Adult Arrests	Juvenile Arrests
Marion Co SO				
Murder and Nonnegligent N	Murder and Nonnegligent Manslaughter		1	0
Statutory Rape		1	0	1
Aggravated Assault		20	20	0
Simple Assault		21	18	3
Intimidation		8	6	2
Burglary/Breaking & Enteri	ng	5	5	0
Counterfeiting/Forgery		2	2	0
Destruction/Damage/Vanda	alism of Property	9	8	1
False Pretenses/Swindle/C	onfidence Game	3	3	0
Shoplifting		12	9	3
Motor Vehicle Theft		3	3	0
Drug/Narcotic Violations		56	54	2
Pornography/Obscene Mat	erial	1	1	0
Weapon Law Violations		5	5	0
Disorderly Conduct		12	12	0
Driving Under The Influence	е	59	59	0
Drunkenness		6	4	2
Liquor Law Violations		17	16	1
Runaway		1	0	1
All Other Offenses		34	31	3
Others		17	16	1
Marion Co SO	TOTAL	293	273	20
Monongah PD				
All Other Offenses		2	2	0
Monongah PD	TOTAL	2	2	0
TF3 RIVERS				
Simple Assault		1	1	0
Drug/Narcotic Violations		20	18	2
All Other Offenses		7	7	0
TF3 RIVERS	TOTAL	28	26	2
MARION County	TOTAL	1,551	1,461	88

		# of ARRESTS	Adult Arrests	Juvenile Arrests
Benwood PD				L
Forcible Fondling		2	2	0
Simple Assault		11	10	1
Intimidation		1	1	0
Destruction/Damage/Vand	dalism of Property	3	3	0
Shoplifting		9	9	0
Stolen Property Offenses		1	1	0
Disorderly Conduct		1	1	0
Driving Under The Influen	ce	29	29	0
Drunkenness		5	5	0
All Other Offenses		16	16	0
Benwood PD	TOTAL	78	77	1
Cameron PD				
Driving Under The Influen	ice	4	4	0
Trespass of Real Property		1	1	0
All Other Offenses	,	1	1	0
Cameron PD	TOTAL	6	6	0
DNR - 1 - Marshall				
Trespass of Real Property	<u> </u>	1	0	1
All Other Offenses		15	13	1
DNR - 1 - Marshall	TOTAL	16	13	2
Glen Dale PD				
Aggravated Assault		2	2	0
Simple Assault		4	4	0
Burglary/Breaking & Ente	ring	1	0	1
Destruction/Damage/Vand	dalism of Property	1	1	0
Drug/Narcotic Violations		1	1	0
Disorderly Conduct		2	2	0
Driving Under The Influen	ce	17	17	0
Drunkenness		4	4	0
Liquor Law Violations		7	6	1
All Other Offenses		1	1	0
Glen Dale PD	TOTAL	40	38	2

		# of ARRESTS	Adult Arrests	Juvenile Arrests
Marshall Co SO				
Forcible Fondling		1	1	0
Aggravated Assault		6	5	1
Simple Assault		76	57	19
Intimidation		8	8	0
Kidnaping/Abduction		1	1	0
Arson		1	1	0
Burglary/Breaking & En	tering	2	1	1
Destruction/Damage/Va	andalism of Property	4	1	3
Motor Vehicle Theft		1	1	0
Drug/Narcotic Violations	3	26	25	1
Bad Checks		1	1	0
Disorderly Conduct		4	3	1
Driving Under The Influ	ence	57	57	0
Drunkenness		5	5	0
Liquor Law Violations		1	0	1
Trespass of Real Prope	erty	3	0	3
All Other Offenses		281	242	39
Others		13	5	8
Marshall Co SO	TOTAL	491	414	77

	# of ARRESTS	Adult Arrests	Juvenile Arrests
Moundsville PD	<u></u>		
Forcible Rape	1	1	0
Aggravated Assault	9	9	0
Simple Assault	60	60	0
Robbery	4	0	4
Burglary/Breaking & Entering	1	1	0
Counterfeiting/Forgery	4	4	0
Destruction/Damage/Vandalism of Property	5	5	0
False Pretenses/Swindle/Confidence Game	5	5	0
Credit Card/Automatic Teller Fraud	1	1	0
Shoplifting	35	32	3
Theft From Motor Vehicle	1	1	0
Motor Vehicle Theft	1	1	0
Stolen Property Offenses	3	2	1
Drug/Narcotic Violations	29	28	1
Assisting or Promoting Prostitution	1	1	0
Weapon Law Violations	3	3	0
Bad Checks	2	2	0
Disorderly Conduct	46	46	0
Driving Under The Influence	32	32	0
Drunkenness	23	23	0
Family Offenses (Nonviolent)	3	3	0
Liquor Law Violations	9	6	3
Trespass of Real Property	1	1	0
All Other Offenses	30	30	0
Others	7	6	1
oundsville PD TOTAL	316	303	13

		# of ARRESTS	Adult Arrests	Juvenile Arrests
Moundsville SP				
Forcible Fondling		5	5	0
Statutory Rape		6	6	0
Aggravated Assault		2	2	0
Simple Assault		15	14	1
Counterfeiting/Forgery		1	1	0
False Pretenses/Swindle/0	Confidence Game	1	1	0
Shoplifting		1	1	0
Theft From Building		3	3	0
Motor Vehicle Theft		2	2	0
<b>Drug/Narcotic Violations</b>		71	71	0
Pornography/Obscene Ma	terial	4	4	0
Bad Checks		6	6	0
Driving Under The Influen	ce	13	13	0
Liquor Law Violations		12	12	0
Trespass of Real Property	•	1	1	0
All Other Offenses		20	19	1
Moundsville SP	TOTAL	163	161	2
Marshall County	TOTAL	1,110	1,012	97
Mason Coun	ty			
DNR - 5 - Mason				
Drug/Narcotic Violations		1	1	0
All Other Offenses		91	87	4
DNR - 5 - Mason	TOTAL	92	88	4
Mason Co SO				
Aggravated Assault		4	4	0
Simple Assault		14	14	0
Intimidation		2	2	0
Kidnaping/Abduction		1	1	0
Robbery		1	1	0
Counterfeiting/Forgery		1	1	0
Destruction/Damage/Vand	dalism of Property	2	2	0
Theft From Building		1	1	0
Motor Vehicle Theft		1	1	0
Drug/Narcotic Violations		1	1	0
Drug Equipment Violations		3	3	0
Driving Under The Influence		2	2	0
Family Offenses (Nonviolent)		1	1	0
Trespass of Real Property	1	1	1	0
All Other Offenses		4	4	0
Mason Co SO	TOTAL	39	39	0

		# of ARRESTS	Adult Arrests	Juvenile Arrests
New Haven PD		-		
Aggravated Assault		1	1	0
Simple Assault		3	3	0
Burglary/Breaking & Ent	ering	4	4	0
Counterfeiting/Forgery		1	1	0
Theft From Motor Vehicl	е	2	2	0
Drug/Narcotic Violations		1	1	0
Driving Under The Influe	ence	2	2	0
All Other Offenses		1	1	0
New Haven PD	TOTAL	15	15	0
Point Pleasant PD				
Forcible Rape		1	1	0
Sexual Assault With An	Object	1	1	0
Forcible Fondling	•	1	1	0
Aggravated Assault		7	7	0
Simple Assault		18	18	0
Intimidation		3	3	0
Robbery		2	2	0
Burglary/Breaking & Ent	ering	10	10	0
Counterfeiting/Forgery	J	7	7	0
Destruction/Damage/Va	ndalism of Property	14	14	0
False Pretenses/Swindle	• •	6	6	0
Shoplifting		10	9	1
Theft From Motor Vehicl	е	4	4	0
Theft of Motor Vehicle P	arts/Accessories	5	5	0
Motor Vehicle Theft		2	2	0
Drug/Narcotic Violations		21	21	0
Weapon Law Violations		1	1	0
Disorderly Conduct		4	4	0
Driving Under The Influe	ence	9	9	0
Drunkenness		4	4	0
All Other Offenses		4	4	0
Others		11	11	0
Point Pleasant PD	TOTAL	145	144	1

		# of ARRESTS	Adult Arrests	Juvenile Arrests
Point Pleasant SP				
Forcible Rape		1	1	0
Forcible Fondling		3	3	0
Incest		1	1	0
Statutory Rape		1	1	0
Aggravated Assault		1	1	0
Simple Assault		7	6	1
Intimidation		4	3	1
Burglary/Breaking & Ente	ering	11	11	0
Counterfeiting/Forgery		4	4	0
Destruction/Damage/Var	ndalism of Property	7	4	3
False Pretenses/Swindle	/Confidence Game	6	6	0
Shoplifting		3	3	0
Motor Vehicle Theft		1	1	0
Drug/Narcotic Violations		58	57	1
Bad Checks		1	1	0
Driving Under The Influence		9	9	0
Drunkenness		3	3	0
Family Offenses (Nonvio	lent)	1	1	0
Liquor Law Violations		14	11	3
Trespass of Real Proper	ty	1	1	0
All Other Offenses		28	27	1
Others		7	7	0
Point Pleasant SP	TOTAL	172	162	10
Mason County	TOTAL	463	448	15
McDowell Cour	nty			
DNR - 4 - McDowell				
Drug/Narcotic Violations		5	5	0
All Other Offenses		96	88	7
DNR - 4 - McDowell	TOTAL	101	93	7

		# of ARRESTS	Adult Arrests	Juvenile Arrests
Mc Dowell Co SO				
Murder and Nonneglige	ent Manslaughter	2	2	0
Incest		1	1	0
Statutory Rape		1	1	0
Aggravated Assault		6	6	0
Simple Assault		23	23	0
Intimidation		21	21	0
Robbery		2	2	0
Burglary/Breaking & Er	ntering	2	2	0
Destruction/Damage/V	andalism of Property	6	6	0
False Pretenses/Swind	lle/Confidence Game	1	1	0
Stolen Property Offens	es	1	1	0
Drug/Narcotic Violation	ıs	13	13	0
Weapon Law Violations	3	1	1	0
Bad Checks		7	7	0
Driving Under The Influence		59	59	0
Trespass of Real Prop	erty	1	1	0
All Other Offenses		25	25	0
Others		8	8	0
Mc Dowell Co SO	TOTAL	180	180	0
Welch PD				
Intimidation		1	1	0
Destruction/Damage/V	andalism of Property	1	1	0
Shoplifting		2	2	0
Drug/Narcotic Violations		1	1	0
Bad Checks		1	1	0
Driving Under The Influence		13	13	0
All Other Offenses		8	8	0
Welch PD	TOTAL	27	27	0

			# of ARRESTS	Adult Arrests	Juvenile Arrests
Welch SP	•				
Forcible Rape		2	2	0	
Sexual As	sault With An Ob	ject	2	2	0
Aggravate			31	31	0
Simple As	sault		62	62	0
Intimidatio	n		23	23	0
Burglary/B	reaking & Enteri	ng	2	2	0
Counterfei	ting/Forgery		3	3	0
Destruction	n/Damage/Vanda	alism of Property	3	3	0
Shoplifting			1	1	0
Theft From	n Building		1	1	0
Theft of M	otor Vehicle Part	s/Accessories	1	1	0 0
Motor Veh	icle Theft		1	1	
Drug/Narcotic Violations Disorderly Conduct			2	2	0
		2	2	0	
Driving Un	der The Influenc	е	11	11	0
Drunkenne	ess		6	6	0
Liquor Lav	v Violations		1	1	0
Trespass	of Real Property		12	12	0
All Other C	Offenses		53	53	0
Others			11	11	0
Welch SP		TOTAL	230	230	0
McDowell	County	TOTAL	538	530	7
Mercer	Count	у			
BCI - Blue	efield				
Stolen Property Offenses		2	2	0	
Drug/Narcotic Violations		218	212	0	
Prostitution	n		1	1	0
Weapon L	aw Violations		1	1	0
Others			1	1	0
BCI - Bluefie	eld	TOTAL	223	217	0

		# of ARRESTS	Adult Arrests	Juvenile Arrests
Bluefield PD				
Murder and Nonnegligent Ma	 anslaughter	1	1	0
Forcible Fondling	J	1	1	0
Aggravated Assault		20	20	0
Simple Assault		115	111	4
Intimidation		4	4	0
Robbery		3	3	0
Burglary/Breaking & Entering	1	23	22	1
Counterfeiting/Forgery		2	2	0
Destruction/Damage/Vandali	sm of Property	20	18	2
False Pretenses/Swindle/Cor		2	2	0
Credit Card/Automatic Teller	Fraud	2	2	0
Shoplifting		20	17	3
Theft From Building		1	1	0
Theft From Motor Vehicle		1	1	0
Motor Vehicle Theft		3	3	0
Stolen Property Offenses		3	3	0
Drug/Narcotic Violations		43	40	3
Weapon Law Violations	_		5	0
Curfew/Loitering/Vagrancy Vi	iolations	1	0	1
Disorderly Conduct		30	29	1
Driving Under The Influence		53	53	0
Drunkenness		34	33	1
Liquor Law Violations		12	10	2
Trespass of Real Property		1	1	0
All Other Offenses		133	129	4
Others		16	16	0
Bluefield PD	TOTAL	549	527	22
Concord College Secu	ırity			
Intimidation		4	4	0
Destruction/Damage/Vandali	sm of Property	1	1	0
Drug/Narcotic Violations		6	6	0
Liquor Law Violations		7	7	0
All Other Offenses		1	1	0
Concord College Security	TOTAL	19	19	0
DNR - 4 - Mercer				
Drug/Narcotic Violations	<del></del>	1	1	0
Bad Checks		1	1	0
All Other Offenses		57	53	4
DNR - 4 - Mercer	TOTAL	59	55	4

		# of ARRESTS	Adult Arrests	Juvenile Arrests
Mercer Co SO		-		
Murder and Nonnegligent	Manslaughter	2	1	1
Forcible Rape	-	1	1	0
Forcible Sodomy		1	1	0
Sexual Assault With An C	Object	1	1	0
Forcible Fondling	•	3	2	1
Aggravated Assault		32	32	0
Simple Assault		148	147	1
Intimidation		15	15	0
Kidnaping/Abduction		2	2	0
Robbery		5	5	0
Arson		1	1	0
Burglary/Breaking & Ente	ring	38	38	0
Counterfeiting/Forgery	•	10	10	0
Destruction/Damage/Van	dalism of Property	24	24	0
False Pretenses/Swindle/		16	16	0
Credit Card/Automatic Te	eller Fraud	1	1	0
Shoplifting		46	38	8
Theft From Building		19	19	0
Theft From Coin Operate	d Machine or Device	1	1	0
Theft From Motor Vehicle		2	2	0
Theft of Motor Vehicle Pa	arts/Accessories	3	3	0
Motor Vehicle Theft		4	4	0
Stolen Property Offenses	i	2	2	0
Drug/Narcotic Violations		58	55	3
Drug Equipment Violation	ns	3	3	0
Weapon Law Violations		5	5	0
Bad Checks		117	117	0
Disorderly Conduct		10	10	0
Driving Under The Influer	nce	37	36	1
Drunkenness		8	8	0
Family Offenses (Nonviol	ent)	3	3	0
Liquor Law Violations	·	3	3	0
Runaway		2	0	2
Trespass of Real Propert	у	4	4	0
All Other Offenses		304	302	2
Others		8	8	0
Mercer Co SO	TOTAL	939	920	19

		# of ARRESTS	Adult Arrests	Juvenile Arrests
Princeton PD		<u> </u>		
Forcible Rape		1	1	0
Aggravated Assault		14	14	0
Simple Assault		50	50	0
Intimidation		18	16	2
Robbery		8	8	0
Arson		1	1	0
Burglary/Breaking & E	Entering	19	19	0
Counterfeiting/Forger	у	10	10	0
Destruction/Damage/	Vandalism of Property	14	14	0
	ndle/Confidence Game	15	15	0
Shoplifting		7	7	0
Theft From Motor Vel	nicle	4	4	0
Theft of Motor Vehicle	e Parts/Accessories	2	2	0
Motor Vehicle Theft		6	6	0
Stolen Property Offer	ises	1	1	0
Drug/Narcotic Violation		39	38	1
Prostitution		8	8	0
Weapon Law Violation	ns	4	4	0
Disorderly Conduct		63	63	0
Driving Under The Inf	fluence	40	40	0
Drunkenness		1	1	0
Family Offenses (Nor	nviolent)	2	2	0
Liquor Law Violations		3	3	0
All Other Offenses		171	171	0
Others		25	25	0
rinceton PD	TOTAL	<b>526</b>	<b>523</b>	3

		# of ARRESTS	Adult Arrests	Juvenile Arrests
Princeton SP			•	
Murder and Nonnegligent	Manslaughter	2	2	0
Forcible Rape	Ü	2	2	0
Forcible Fondling		4	4	0
Statutory Rape		1	1	0
Aggravated Assault		30	30	0
Simple Assault		125	122	3
Intimidation		51	51	0
Robbery		8	8	0
Burglary/Breaking & Ente	rina	13	13	0
Counterfeiting/Forgery	9	6	6	0
Destruction/Damage/Van	dalism of Property	24	23	1
False Pretenses/Swindle/		23	23	0
Credit Card/Automatic Te		6	6	0
Impersonation	mor i rada	2	2	0
Shoplifting		_ 27	- 27	0
Theft From Motor Vehicle	1	3	3	0
Motor Vehicle Theft	,	3	3	0
Stolen Property Offenses		2	2	0
Drug/Narcotic Violations		31	31	0
Weapon Law Violations		6	6	0
Disorderly Conduct		4	4	0
<u>-</u>	200	86	86	
Driving Under The Influer Drunkenness	ice	3	3	0
		1	0	0
Runaway		1	1	1
Trespass of Real Propert	у		-	0
All Other Offenses		75 45	74	1
Others		45	44	1
Princeton SP	TOTAL	584	577	7
Turnpike - Mercer				
Sexual Assault With An C	Object	1	1	0
Simple Assault		1	1	0
Drug/Narcotic Violations		12	11	1
Driving Under The Influer	nce	9	9	0
All Other Offenses		4	4	0
Turnpike - Mercer	TOTAL	27	26	1
Mercer County	TOTAL	2,926	2,864	56
Mineral Coun	ty			
DNR - 2 - Mineral				
All Other Offenses		36	36	0
DNR - 2 - Mineral	TOTAL	36	36	0

	# of ARRESTS	Adult Arrests	Juvenile Arrests
eyser PD			•
Forcible Fondling	1	1	0
Aggravated Assault	3	3	0
Simple Assault	28	26	2
Intimidation	1	1	0
Robbery	3	3	0
Burglary/Breaking & Entering	2	2	0
Counterfeiting/Forgery	2	2	0
Destruction/Damage/Vandalism of Property	3	3	0
Shoplifting	18	16	2
Theft From Building	4	0	4
Theft of Motor Vehicle Parts/Accessories	1	1	0
Drug/Narcotic Violations	85	78	7
Drug Equipment Violations	6	5	1
Pornography/Obscene Material	1	0	1
Disorderly Conduct	12	11	1
Driving Under The Influence	36	36	0
Drunkenness	63	62	1
Liquor Law Violations	42	37	5
All Other Offenses	20	20	0
yser PD TOTAL	<b>331</b>	307	24

	# of ARRESTS	Adult Arrests	Juvenile Arrests
Keyser SP			
Forcible Rape	2	2	0
Forcible Fondling	3	3	0
Statutory Rape	1	1	0
Aggravated Assault	9	9	0
Simple Assault	54	53	1
Intimidation	11	9	1
Kidnaping/Abduction	1	1	0
Burglary/Breaking & Entering	10	10	0
Counterfeiting/Forgery	6	6	0
Destruction/Damage/Vandalism of Property	8	8	0
False Pretenses/Swindle/Confidence Game	6	6	0
Credit Card/Automatic Teller Fraud	1	1	0
Shoplifting	6	6	0
Theft From Building	1	1	0
Theft From Motor Vehicle	1	1	0
Theft of Motor Vehicle Parts/Accessories	3	3	0
Motor Vehicle Theft	1	1	0
Stolen Property Offenses	4	2	2
Drug/Narcotic Violations	28	28	0
Prostitution	1	1	0
Assisting or Promoting Prostitution	1	1	0
Pornography/Obscene Material	1	1	0
Weapon Law Violations	3	3	0
Bad Checks	9	9	0
Driving Under The Influence	65	65	0
Drunkenness	5	5	0
Family Offenses (Nonviolent)	2	2	0
Liquor Law Violations	5	4	1
Trespass of Real Property	1	1	0
All Other Offenses	39	39	0
Others	12	12	0
Keyser SP TOTAL	300	294	5

		# of ARRESTS	Adult Arrests	Juvenile Arrests
Mineral Co SO				
Sexual Assault With	n An Object	1	1	0
Aggravated Assault		56	54	2
Simple Assault		4	3	1
Intimidation		7	7	0
Robbery		2	2	0
Burglary/Breaking &	& Entering	6	6	0
Counterfeiting/Forg	ery	1	1	0
Destruction/Damag	e/Vandalism of Property	2	1	1
False Pretenses/Sv	vindle/Confidence Game	4	4	0
Shoplifting		6	6	0
Theft From Building	)	5	5	0
Theft From Motor V	'ehicle	2	2	0
Drug/Narcotic Viola	tions	25	25	0
Weapon Law Violat	ions	2	2	0
Disorderly Conduct		1	1	0
Driving Under The I	Influence	35	35	0
Drunkenness		5	5	0
Liquor Law Violation	ns	6	2	4
All Other Offenses		20	20	0
Others		7	7	0
Mineral Co SO	TOTAL	197	189	8
Potomac State	College Po			
Simple Assault		1	1	0
Destruction/Damag	e/Vandalism of Property	3	3	0
Theft From Building	]	1	1	0
Drug/Narcotic Viola	tions	12	12	0
Disorderly Conduct		2	2	0
Drunkenness		2	2	0
Liquor Law Violation	ns	27	27	0
Others		1	1	0
Potomac State Colle	ege Police TOTAL	49	49	0
Mineral Cour	nty TOTAL	913	875	37
Mingo C	ounty			
DNR - 5 - Mingo	•			
Drug/Narcotic Viola	tions	1	1	0
All Other Offenses		68	60	7
DNR - 5 - Mingo	TOTAL	69	61	7

		# of ARRESTS	Adult Arrests	Juvenile Arrests
Gilbert SP		-		
Forcible Fondling		1	1	0
Aggravated Assault		10	10	0
Simple Assault		16	16	0
Intimidation		8	8	0
Kidnaping/Abduction		4	4	0
Burglary/Breaking & E	Entering	7	7	0
Counterfeiting/Forger	y	2	2	0
Destruction/Damage/	Vandalism of Property	5	5	0
Purse-snatching		1	1	0
Motor Vehicle Theft		1	1	0
Stolen Property Offen	ses	2	2	0
Drug/Narcotic Violatio	ons	90	90	0
Weapon Law Violation	ns	4	4	0
Driving Under The Inf	luence	12	12	0
Drunkenness		3	3	0
Family Offenses (Non		2	2	0
Liquor Law Violations		4	4	0
All Other Offenses		10	10	0
Others		15	14	0
Gilbert SP	TOTAL	197	196	0
Mingo Co SO				
Murder and Nonneglig	gent Manslaughter	1	1	0
Forcible Fondling		1	1	0
Aggravated Assault		7	7	0
Simple Assault		54	54	0
Intimidation		10	10	0
Burglary/Breaking & E	Entering	1	1	0
Destruction/Damage/	Vandalism of Property	4	4	0
Impersonation		1	1	0
Theft From Building		1	1	0
Motor Vehicle Theft		1	1	0
Drug/Narcotic Violatio	ons	1	1	0
Disorderly Conduct		2	2	0
Driving Under The Influence		41	41	0
Drunkenness		2	2	0
All Other Offenses		3	3	0
Mingo Co SO	TOTAL	130	130	0

		# of ARRESTS	Adult Arrests	Juvenile Arrests
Williamson PD				
Aggravated Assault		5	5	0
Simple Assault		23	23	0
Kidnaping/Abduction		1	1	0
Robbery		1	1	0
Burglary/Breaking & E	ntering	7	7	0
Counterfeiting/Forgery	1	3	3	0
Destruction/Damage/\	/andalism of Property	3	3	0
Shoplifting		1	1	0
Theft From Motor Veh	icle	2	2	0
Stolen Property Offens	ses	3	3	0
Drug/Narcotic Violation	ns	44	44	0
Disorderly Conduct		5	5	0
Driving Under The Infl	uence	7	7	0
Drunkenness	-		6	0
Trespass of Real Property		1	1	0
All Other Offenses	·	13	13	0
Others		6	6	0
Williamson PD	TOTAL	131	131	0

			<del></del>	
		# of ARRESTS	Adult Arrests	Juvenile Arrests
Williamson SP				
Forcible Rape		1	1	0
Aggravated Assault		10	10	0
Simple Assault		49	47	2
Intimidation		17	13	4
Robbery		1	1	0
Burglary/Breaking & E	Entering	6	6	0
Counterfeiting/Forger	у	4	4	0
Destruction/Damage/	Vandalism of Property	9	8	1
Impersonation		1	1	0
Shoplifting		4	3	1
Theft From Building		3	3	0
Theft From Motor Vel	nicle	1	1	0
Theft of Motor Vehicle	e Parts/Accessories	2	2	0
Motor Vehicle Theft		5	5	0
Stolen Property Offer	ises	1	1	0
Drug/Narcotic Violations		157	156	1
Weapon Law Violations		7	7	0
Disorderly Conduct		1	1	0
Driving Under The Inf	luence	8	8	0
Drunkenness		24	23	1
Family Offenses (Nor	nviolent)	1	1	0
Liquor Law Violations		5	3	2
All Other Offenses		44	43	1
Others		7	7	0
Williamson SP	TOTAL	368	355	13
Mingo Count	y TOTAL	895	873	20
Monongalia Co	unty			
DNR - 1 - Monong	galia			
Curfew/Loitering/Vag	rancy Violations	2	2	0
All Other Offenses		63	54	3
DNR - 1 - Monongalia	TOTAL	65	56	3

		# of ARRESTS	Adult Arrests	Juvenile Arrests
Granville PD				
Aggravated Assault		7	7	0
Simple Assault		1	1	0
Intimidation		1	1	0
Burglary/Breaking & Enter	ina	3	3	0
Counterfeiting/Forgery	3	4	4	0
Destruction/Damage/Vand	dalism of Property	2	2	0
False Pretenses/Swindle/0		3	3	0
Shoplifting		27	23	4
Theft From Building		1	1	0
Stolen Property Offenses		1	1	0
Drug/Narcotic Violations		17	17	0
Weapon Law Violations		2	2	0
Disorderly Conduct		2	2	0
Driving Under The Influen	ce	14	14	0
Drunkenness		3	3	0
Liquor Law Violations		3	3	0
Trespass of Real Property	,	1	1	0
All Other Offenses		34	33	1
Others		9	9	0
Granville PD	TOTAL	135	130	5
Monongalia Co SO				
Aggravated Assault		31	29	2
Simple Assault		36	33	3
Intimidation		3	3	0
Arson		2	2	0
Burglary/Breaking & Enter	ing	6	6	0
Counterfeiting/Forgery		3	3	0
Destruction/Damage/Vand	dalism of Property	9	6	3
False Pretenses/Swindle/0	Confidence Game	1	1	0
Credit Card/Automatic Tel	ler Fraud	3	3	0
Shoplifting		41	31	10
Drug/Narcotic Violations		8	8	0
Bad Checks		2	2	0
Disorderly Conduct		4	4	0
Driving Under The Influence	ce	198	195	3
Drunkenness		4	4	0
Liquor Law Violations		11	10	1
Trespass of Real Property	•	4	4	0
All Other Offenses		51	50	1
Others		12	12	0
Monongalia Co SO	TOTAL	429	406	23

	# of ARRESTS	Adult Arrests	Juvenile Arrests
Morgantown PD			
Murder and Nonnegligent Manslaughter	1	1	0
Forcible Fondling	1	1	0
Aggravated Assault	45	44	1
Simple Assault	39	35	4
Intimidation	4	4	0
Robbery	11	11	0
Burglary/Breaking & Entering	13	13	0
Counterfeiting/Forgery	6	6	0
Destruction/Damage/Vandalism of Property	19	15	4
False Pretenses/Swindle/Confidence Game	17	15	2
Credit Card/Automatic Teller Fraud	5	5	0
Shoplifting	44	33	11
Theft of Motor Vehicle Parts/Accessories	2	2	0
Motor Vehicle Theft	4	2	2
Stolen Property Offenses	2	2	0
Drug/Narcotic Violations	55	47	8
Weapon Law Violations	5	5	0
Bad Checks	2	2	0
Disorderly Conduct	46	44	2
Driving Under The Influence	154	154	0
Drunkenness	34	34	0
Liquor Law Violations	14	12	2
Runaway	1	0	1
Trespass of Real Property	5	5	0
All Other Offenses	106	106	0
Others	23	22	1
organtown PD TOTAL	658	620	38

		# of ARRESTS	Adult Arrests	Juvenile Arrests
Morgantown SP		_		
Negligent Manslaughter		1	1	0
Forcible Fondling		1	0	0
Aggravated Assault		12	12	0
Simple Assault		27	26	1
Intimidation		8	8	0
Kidnaping/Abduction		1	1	0
Robbery		7	7	0
Arson		2	2	0
Burglary/Breaking & Enteri	ng	16	16	0
Counterfeiting/Forgery		6	5	1
Destruction/Damage/Vanda	alism of Property	13	12	1
False Pretenses/Swindle/C		1	1	0
Credit Card/Automatic Tello	er Fraud	1	1	0
Shoplifting		77	61	16
Theft From Building		1	1	0
Theft From Motor Vehicle		1	1	0
Theft of Motor Vehicle Part	s/Accessories	1	1	0
Motor Vehicle Theft		5	3	2
Stolen Property Offenses		1	1	0
Drug/Narcotic Violations		25	25	0
Weapon Law Violations		1	1	0
Disorderly Conduct		1	1	0
Driving Under The Influence		46	46	0
Liquor Law Violations		11	11	0
Trespass of Real Property		3	2	1
All Other Offenses		26	22	4
Others		9	8	1
Morgantown SP	TOTAL	304	276	27
tf Monongalia Valley	Dru:			
Drug/Narcotic Violations	<u></u> <u>'</u>	25	25	0
tf Monongalia Valley Drug	TOTAL	25	25	0
Westover PD				
Aggravated Assault		1	1	0
Simple Assault		10	10	0
Intimidation		1	1	0
Counterfeiting/Forgery		1	1	0
False Pretenses/Swindle/Confidence Game		1	1	0
Drug/Narcotic Violations		1	1	0
Weapon Law Violations		1	1	0
Driving Under The Influence	е	4	4	0
All Other Offenses		1	0	1
Westover PD	TOTAL	21	20	1

		# of ARRESTS	Adult Arrests	Juvenile Arrests
WV UNIVERSITY - POI	_ICI			
Forcible Fondling		1	1	0
Aggravated Assault	7	7	0	
Simple Assault		9	8	1
Intimidation		1	1	0
Destruction/Damage/Vandali	sm of Property	8	8	0
False Pretenses/Swindle/Cor		3	3	0
Impersonation		1	1	0
Theft From Building		4	4	0
Theft From Motor Vehicle		3	3	0
Drug/Narcotic Violations		33	33	0
Weapon Law Violations		1	1	0
Disorderly Conduct		3	3	0
Driving Under The Influence		27	27	0
Drunkenness		84	84	0
Liquor Law Violations		334	332	2
All Other Offenses		17	17	0
Others		1	1	0
WV UNIVERSITY - POLICE	TOTAL	537	534	3
MONONGALI County	TOTAL	2,174	2,067	100
Monroe County				
DNR - 4 - Monroe				
All Other Offenses		68	61	7
DNR - 4 - Monroe	TOTAL	68	61	7
Monroe Co SO				
Aggravated Assault		6	6	0
Simple Assault		28	28	0
Burglary/Breaking & Entering		2	2	0
Destruction/Damage/Vandalism of Property		5	5	0
Theft From Building		1	1	0
Drug/Narcotic Violations		1	1	0
Weapon Law Violations		3	3	0
Driving Under The Influence		6	6	0
All Other Offenses		7	7	0
Monroe Co SO	TOTAL	59	<b>59</b>	0

			# of ARRESTS	Adult Arrests	Juvenile Arrests
Union SP	•				
Sexual As	sault With An Ol	oject	1	1	0
Forcible F			1	1	0
Statutory I	Rape		2	2	0
Aggravate	ed Assault		4	4	0
Simple As	sault		9	9	0
Intimidation	n		17	17	0
Burglary/E	Breaking & Enteri	ing	3	3	0
Destructio	n/Damage/Vand	alism of Property	6	6	0
False Pret	tenses/Swindle/C	Confidence Game	14	14	0
Theft Fron	n Motor Vehicle		1	1	0
Drug/Narc	otic Violations		11	10	1
Pornograp	hy/Obscene Ma	terial	1	1	0
Weapon L	aw Violations		1	1	0
Disorderly	Conduct		2	2	0
Driving Ur	nder The Influenc	ce	2	2	0
Liquor Lav	w Violations		3	1	2
All Other (	Offenses		10	9	1
Others			1	1	0
Union SP		TOTAL	89	85	4
Monroe	County	TOTAL	216	205	11
Morgan	Count	:V			
	Springs SP				
	d Nonnegligent		1	1	0
Aggravate		· ·	8	8	0
Simple As			21	19	2
Intimidatio	n		10	10	0
Burglary/E	Breaking & Enteri	ing	2	2	0
Counterfe	iting/Forgery		2	2	0
Destructio	n/Damage/Vand	alism of Property	2	2	0
False Pret	tenses/Swindle/C	Confidence Game	1	1	0
Shoplifting	)		5	5	0
Theft Fron	n Building		1	1	0
Motor Veh	icle Theft		3	1	2
Stolen Property Offenses		4	4	0	
Drug/Narcotic Violations		10	10	0	
Bad Checks		1	1	0	
Disorderly Conduct		3	3	0	
Driving Ur	nder The Influenc	ce	5	5	0
Liquor Lav	w Violations		6	5	1
All Other (	Offenses		23	23	0
Berkeley Sp	rings SP	TOTAL	108	103	5

		# of ARRESTS	Adult Arrests	Juvenile Arrests
DNR - 2 - Morgan				
Trespass of Real Prope	erty	1	1	0
All Other Offenses	•	37	37	0
ONR - 2 - Morgan	TOTAL	38	38	0
Morgan Co SO				
Forcible Rape		1	1	0
Sexual Assault With An	Object	1	1	0
Statutory Rape		1	1	0
Aggravated Assault		3	3	0
Simple Assault		24	24	0
Intimidation		1	1	0
Kidnaping/Abduction		1	1	0
Burglary/Breaking & En	tering	6	6	0
Destruction/Damage/Va	andalism of Property	2	2	0
False Pretenses/Swindle	e/Confidence Game	2	2	0
Shoplifting		1	1	0
Theft From Motor Vehicle		1	1	0
Stolen Property Offenses		1	1	0
Drug/Narcotic Violations	3	12	12	0
Weapon Law Violations		3	3	0
Bad Checks		1	1	0
Driving Under The Influ	ence	25	24	1
Liquor Law Violations		5	1	4
All Other Offenses		15	15	0
Others		4	3	1
lorgan Co SO	TOTAL	110	104	6
lorgan County	TOTAL	256	245	11
Nicholas Cou	nty			
DNR - 3 - Nicholas				
Bad Checks		1	1	0
Driving Under The Influ	ence	1	1	0
All Other Offenses		111	107	3
ONR - 3 - Nicholas	TOTAL	113	109	3

	# of ARRESTS	Adult Arrests	Juvenile Arrests
Nicholas Co SO	_		
Forcible Rape	5	5	0
Forcible Fondling	3	3	0
Aggravated Assault	21	21	0
Simple Assault	114	110	4
Intimidation	50	47	3
Kidnaping/Abduction	1	1	0
Burglary/Breaking & Entering	14	14	0
Counterfeiting/Forgery	4	4	0
Destruction/Damage/Vandalism of Property	8	8	0
False Pretenses/Swindle/Confidence Game	6	6	0
Credit Card/Automatic Teller Fraud	1	1	0
Shoplifting	21	21	0
Theft From Building	14	14	0
Theft From Motor Vehicle	3	3	0
Theft of Motor Vehicle Parts/Accessories	1	1	0
Motor Vehicle Theft	7	7	0
Stolen Property Offenses	1	1	0
Drug/Narcotic Violations	17	15	2
Weapon Law Violations	4	4	0
Bad Checks	102	102	0
Disorderly Conduct	3	3	0
Driving Under The Influence	68	68	0
Drunkenness	2	2	0
Family Offenses (Nonviolent)	11	11	0
Liquor Law Violations	4	3	1
Runaway	3	0	3
Trespass of Real Property	4	4	0
All Other Offenses	144	127	17
Others	12	11	1
icholas Co SO TOTAL	648	617	31

		# of ARRESTS	Adult Arrests	Juvenile Arrests
Richwood SP				
Murder and Nonneglige	ent Manslaughter	1	1	0
Statutory Rape	<b>5</b> ·-	1	1	0
Aggravated Assault		2	2	0
Simple Assault		4	4	0
Robbery		3	2	1
Counterfeiting/Forgery		4	4	0
Destruction/Damage/Va	andalism of Property	4	4	0
False Pretenses/Swindl		3	3	0
Shoplifting		1	1	0
Theft From Building		1	1	0
Motor Vehicle Theft		1	1	0
Drug/Narcotic Violations	S	19	19	0
Driving Under The Influ	ence	6	6	0
Drunkenness		3	3	0
Liquor Law Violations		1	0	1
Trespass of Real Prope	erty	4	3	1
All Other Offenses		10	10	0
Others		6	6	0
Richwood SP	TOTAL	74	71	3
Summersville PD				
Aggravated Assault		4	4	0
Simple Assault		43	43	0
Intimidation		3	3	0
Counterfeiting/Forgery		2	2	0
Destruction/Damage/Va	andalism of Property	5	5	0
False Pretenses/Swindl	le/Confidence Game	5	5	0
Shoplifting		118	109	9
Theft From Building		4	4	0
Theft From Motor Vehic	cle	2	2	0
Motor Vehicle Theft		1	1	0
Stolen Property Offense	es	3	3	0
Drug/Narcotic Violations		14	13	1
Disorderly Conduct		5	5	0
Driving Under The Influ	ence	25	25	0
Drunkenness		21	21	0
Liquor Law Violations		1	1	0
Trespass of Real Prope	erty	1	1	0
All Other Offenses		5	5	0
Others		14	14	0
Summersville PD	TOTAL	276	266	10

		# of ARRESTS	Adult Arrests	Juvenile Arrests
Summersville SP				
Murder and Nonnegligent Manslaughter		1	1	0
Sexual Assault With A	n Object	1	1	0
Forcible Fondling		2	1	1
Statutory Rape		2	2	0
Simple Assault		11	9	2
Burglary/Breaking & E	ntering	3	3	0
Counterfeiting/Forgery		4	4	0
Destruction/Damage/V	andalism of Property	4	4	0
False Pretenses/Swind	dle/Confidence Game	1	1	0
Credit Card/Automatic	Teller Fraud	1	1	0
Shoplifting		2	2	0
Theft From Building		5	5	0
Motor Vehicle Theft		1	1	0
Drug/Narcotic Violation		9	9	0
Driving Under The Influence		4	4	0
Drunkenness		1	1	0
All Other Offenses		14	12	2
Others		4	4	0
Summersville SP	TOTAL	70	65	5
tf Central WV Dru	g			
Counterfeiting/Forgery		1	1	0
Drug/Narcotic Violation	าร	56	56	0
f Central WV Drug	TOTAL	57	57	0
NICHOLAS County	TOTAL	1,238	1,185	52
Ohio Cou	ınty			
Bethlehem PD				
Counterfeiting/Forgery		1	1	0
Bethlehem PD	TOTAL	1	1	0
DNR - 1 - Ohio				
All Other Offenses		16	15	1
DNR - 1 - Ohio	TOTAL	16	15	1

		# of ARRESTS	Adult Arrests	Juvenile Arrests
Ohio Co SO				
Forcible Rape		1	1	0
Forcible Sodomy		1	0	1
Sexual Assault With	An Object	1	1	0
Forcible Fondling		1	1	0
Aggravated Assault		31	29	2
Simple Assault		5	5	0
Intimidation		2	2	0
Burglary/Breaking &	Entering	3	3	0
Counterfeiting/Forge	ery	3	3	0
Destruction/Damage	/Vandalism of Property	1	1	0
Shoplifting		16	13	3
Drug/Narcotic Violati	ions	7	6	1
Weapon Law Violation	ons	2	2	0
Bad Checks		1	1	0
Driving Under The Ir	nfluence	51	51	0
Drunkenness		6	6	0
Liquor Law Violations		4	4	0
All Other Offenses		42	42	0
Others		5	5	0
Ohio Co SO	TOTAL	183	176	7

		# of ARRESTS	Adult Arrests	Juvenile Arrests
Wheeling PD				
Murder and Nonnegl	igent Manslaughter	2	2	0
Forcible Rape		4	4	0
Forcible Fondling		2	2	0
Incest		1	1	0
Aggravated Assault		56	56	0
Simple Assault		168	159	9
Intimidation		36	33	3
Robbery		7	7	0
Burglary/Breaking &	Entering	16	16	0
Counterfeiting/Forge		14	14	0
Destruction/Damage	/Vandalism of Property	29	22	7
False Pretenses/Swi	ndle/Confidence Game	4	4	0
Credit Card/Automat	ic Teller Fraud	2	2	0
Shoplifting		35	31	4
Theft From Building		4	4	0
Theft From Motor Ve	hicle	5	4	1
Stolen Property Offe	nses	5	5	0
Drug/Narcotic Violati	ons	81	78	3
Drug Equipment Viol	ations	1	1	0
Prostitution		13	13	0
Assisting or Promotin	ng Prostitution	1	1	0
Weapon Law Violation		13	13	0
Bad Checks		3	3	0
Curfew/Loitering/Vag	rancy Violations	19	1	18
Disorderly Conduct	•	9	9	0
Driving Under The In	fluence	97	97	0
Drunkenness		83	83	0
Liquor Law Violations	S	58	51	6
Trespass of Real Pro		5	5	0
All Other Offenses		371	353	18
Others		30	30	0
Wheeling PD	TOTAL	1,174	1,104	69

		# of ARRESTS	Adult Arrests	Juvenile Arrests
Wheeling SP		-		
Forcible Rape		1	1	0
Aggravated Assault		2	2	0
Simple Assault		3	3	0
Intimidation		3	3	0
Counterfeiting/Forgery		2	2	0
False Pretenses/Swind	dle/Confidence Game	2	2	0
Shoplifting		15	11	4
Drug/Narcotic Violation	ns	18	18	0
<b>Disorderly Conduct</b>		1	1	0
Driving Under The Influ	uence	34	33	1
Drunkenness		1	1	0
Family Offenses (Nonv	violent)	1	1	0
Liquor Law Violations		10	9	1
All Other Offenses		13	13	0
Others		5	5	0
Wheeling SP	TOTAL	111	105	6
Ohio County	TOTAL	1,485	1,401	83
Pendleton Cou	ınty			
DNR - 2 - Pendleto				
All Other Offenses		29	29	0
DNR - 2 - Pendleton	TOTAL	29	29	0
Franklin SP				
Forcible Rape		3	3	0
Aggravated Assault		2	2	0
Simple Assault		25	24	1
Intimidation		6	6	0
Arson		2	2	0
Burglary/Breaking & Er	ntering	2	2	0
Counterfeiting/Forgery		1	1	0
Destruction/Damage/V	andalism of Property	4	3	1
Shoplifting		1	1	0
Theft From Building		1	1	0
Drug/Narcotic Violation	ns	11	11	0
Weapon Law Violation	S	3	3	0
Driving Under The Influ	uence	19	18	1
Drunkenness		2	2	0
Liquor Law Violations		7	6	1
All Other Offenses		23	14	9
Others		7	7	0
Franklin SP	TOTAL	119	106	13

		2009		
		# of ARRESTS	Adult Arrests	Juvenile Arrests
Pendleton County	TOTAL	148	135	13
Pleasants County	,			
DNR - 6 - Pleasants				
All Other Offenses		21	20	1
DNR - 6 - Pleasants	TOTAL	21	20	1
Pleasants Co SO				
Aggravated Assault		1	1	0
Simple Assault		2	2	0
Drug/Narcotic Violations		1	0	1
Disorderly Conduct		1	1	0
Driving Under The Influence		4	4	0
Family Offenses (Nonviolent	)	1	1	0
Pleasants Co SO	TOTAL	10	9	1
St Marys SP				
Aggravated Assault		1	1	0
Simple Assault		6	6	0
Drug/Narcotic Violations		2	2	0
Driving Under The Influence		2	2	0
Liquor Law Violations		1	0	1
Trespass of Real Property		1	1	0
All Other Offenses		4	4	0
St Marys SP	TOTAL	17	16	1
Pleasants County	TOTAL	48	45	3
Pocahontas County	,			
DNR - 3 - Pocahontas				
All Other Offenses		36	32	4
DNR - 3 - Pocahontas	TOTAL	<b>36</b>	32	4

### 2009

	# of ARRESTS	Adult Arrests	Juvenile Arrests
Marlinton SP	<u>-</u>		
Forcible Sodomy	1	1	0
Aggravated Assault	11	11	0
Simple Assault	15	14	1
Intimidation	1	1	0
Kidnaping/Abduction	1	1	0
Burglary/Breaking & Entering	5	5	0
Counterfeiting/Forgery	1	1	0
Destruction/Damage/Vandalism of Property	1	1	0
False Pretenses/Swindle/Confidence Game	1	1	0
Shoplifting	9	8	1
Theft From Building	1	1	0
Motor Vehicle Theft	1	1	0
Stolen Property Offenses	1	1	0
Drug/Narcotic Violations	33	33	0
Pornography/Obscene Material	1	1	0
Bad Checks	2	2	0
Driving Under The Influence	15	15	0
Drunkenness	9	9	0
Liquor Law Violations	4	4	0
All Other Offenses	9	9	0
Others	1	1	0
Marlinton SP TOTAL	123	121	2
Pocahontas Co SO			
Aggravated Assault	3	3	0
Simple Assault	10	10	0
Intimidation	1	1	0
Burglary/Breaking & Entering	3	3	0
Destruction/Damage/Vandalism of Property	2	2	0
Theft From Building	1	1	0
Drug/Narcotic Violations	2	2	0
Weapon Law Violations	1	1	0
Driving Under The Influence	7	7	0
All Other Offenses	4	4	0
Others	1	1	0
Pocahontas Co SO TOTAL	35	35	0
Pocahontas County TOTAL	194	188	6

Preston County

		# of ARRESTS	Adult Arrests	Juvenile Arrests
DNR - 1 - Preston		<u>_</u>		
Driving Under The Influence	e	1	1	0
Trespass of Real Property		6	6	0
All Other Offenses		97	86	6
DNR - 1 - Preston	TOTAL	104	93	6
Kingwood PD				
Simple Assault		2	2	0
Shoplifting		2	2	0
Theft From Building		2	1	1
Drug/Narcotic Violations		1	1	0
Weapon Law Violations		1	1	0
Drunkenness		1	1	0
Kingwood PD	TOTAL	9	8	1
Kingwood SP				
Murder and Nonnegligent I	Manslaughter	1	1	0
Forcible Rape		3	3	0
Aggravated Assault		3	3	0
Simple Assault		29	28	1
Intimidation		3	3	0
Robbery		1	1	0
Burglary/Breaking & Enteri	ng	4	4	0
Destruction/Damage/Vand	alism of Property	4	4	0
Shoplifting		1	1	0
Motor Vehicle Theft		3	3	0
Drug/Narcotic Violations		29	29	0
Weapon Law Violations		1	1	0
Driving Under The Influence	е	15	15	0
All Other Offenses		12	12	0
Others		5	5	0
Kingwood SP	TOTAL	114	113	1
Preston Co SO				
Aggravated Assault		2	2	0
Preston Co SO	TOTAL	2	2	0
Preston County	TOTAL	229	216	8
Putnam Count	У			
DNR - 5 - Putnam				
Weapon Law Violations		1	1	0
All Other Offenses		73	69	4
DNR - 5 - Putnam	TOTAL	74	70	4

	# of ARRESTS	Adult Arrests	Juvenile Arrests
Hurricane PD			
Aggravated Assault	1	1	0
Simple Assault	21	21	0
Intimidation	2	2	0
Robbery	5	5	0
Burglary/Breaking & Entering	1	1	0
Destruction/Damage/Vandalism of Prop	perty 7	7	0
False Pretenses/Swindle/Confidence G	ame <b>2</b>	2	0
Shoplifting	47	47	0
Theft From Building	3	3	0
Theft From Motor Vehicle	2	2	0
Motor Vehicle Theft	2	2	0
Drug/Narcotic Violations	169	169	0
Weapon Law Violations	2	2	0
Disorderly Conduct	2	2	0
Driving Under The Influence	89	89	0
Drunkenness	32	32	0
Family Offenses (Nonviolent)	1	1	0
Liquor Law Violations	45	45	0
All Other Offenses	34	33	1
Others	14	14	0
rricane PD TOTA	L 481	480	1

		# of ARRESTS	Adult Arrests	Juvenile Arrests
Putnam Co SO				
Murder and Nonneglig	ent Manslaughter	1	1	0
Sexual Assault With A	n Object	1	1	0
Statutory Rape		1	1	0
Aggravated Assault		13	13	0
Simple Assault		114	114	0
Intimidation		10	10	0
Kidnaping/Abduction		2	2	0
Robbery		6	6	0
Burglary/Breaking & E	ntering	22	22	0
Counterfeiting/Forgery	•	3	3	0
Destruction/Damage/\	andalism of Property	14	14	0
False Pretenses/Swind	dle/Confidence Game	3	3	0
Credit Card/Automatic	Teller Fraud	2	2	0
Shoplifting		33	33	0
Theft From Motor Veh	icle	5	5	0
Motor Vehicle Theft		4	3	1
Drug/Narcotic Violation	าร	74	74	0
Drug Equipment Viola	tions	7	7	0
Weapon Law Violation	S	5	5	0
Bad Checks		47	47	0
Disorderly Conduct		6	6	0
Driving Under The Infl	uence	47	47	0
Drunkenness		4	4	0
Family Offenses (Non-	violent)	2	2	0
Trespass of Real Prop	erty	4	4	0
All Other Offenses	•	57	56	1
Others		15	15	0
utnam Co SO	TOTAL	502	500	2
Winfield PD				
Purse-snatching		1	1	0
/infield PD	TOTAL	1	1	0

			# of ARRESTS	Adult Arrests	Juvenile Arrests
Winfield S	SP .		<b>_</b>		
Forcible Fo	ndling		1	1	0
Aggravated	l Assault		11	11	0
Simple Ass	ault		35	35	0
Intimidation	1		9	9	0
Robbery			1	1	0
Burglary/Br	eaking & Enteri	ng	9	9	0
Counterfeiti	ing/Forgery		9	9	0
Destruction	/Damage/Vand	alism of Property	17	17	0
False Prete	enses/Swindle/C	Confidence Game	2	2	0
Shoplifting			13	13	0
Theft From	Motor Vehicle		3	3	0
Theft of Mo	tor Vehicle Par	ts/Accessories	1	1	0
Motor Vehic	cle Theft		4	4	0
Drug/Narco	tic Violations		86	85	1
Drug Equip	ment Violations		1	1	0
Weapon La	w Violations		7	7	0
Disorderly (	Conduct		2	2	0
Driving Und	der The Influenc	e	34	34	0
Drunkenne	SS		3	3	0
Liquor Law	Violations		36	31	5
Trespass of	f Real Property		4	4	0
All Other O	ffenses		24	22	2
Others			10	10	0
Winfield SP		TOTAL	322	314	8
Putnam	County	TOTAL	1,380	1,365	15
RALEIGH	Count	У			
BCI - Becl	kley				
Aggravated Assault			2	2	0
Simple Assault			1	1	0
False Prete	enses/Swindle/C	Confidence Game	5	5	0
Stolen Prop	perty Offenses		2	2	0
Drug/Narco	tic Violations		41	40	0
Prostitution			1	1	0
BCI - Beckley	1	TOTAL	52	51	0

		# of ARRESTS	Adult Arrests	Juvenile Arrests
eckley PD				
Murder and Nonneglig	ent Manslaughter	2	2	0
Forcible Rape		3	3	0
Sexual Assault With A	n Object	1	1	0
Forcible Fondling		4	3	1
Aggravated Assault		53	51	2
Simple Assault		266	238	28
Intimidation		39	33	6
Kidnaping/Abduction		3	2	1
Robbery		35	21	14
Burglary/Breaking & E	ntering	34	28	6
Counterfeiting/Forgery	1	18	18	0
Destruction/Damage/\		60	39	21
False Pretenses/Swin	dle/Confidence Game	40	40	0
Credit Card/Automatic	: Teller Fraud	1	1	0
Shoplifting		339	289	50
Theft From Building		10	7	3
Theft From Motor Veh	icle	40	33	7
Theft of Motor Vehicle	Parts/Accessories	3	3	0
Motor Vehicle Theft		15	11	4
Stolen Property Offens	ses	3	3	0
Drug/Narcotic Violatio		152	142	10
Pornography/Obscene		2	2	0
Weapon Law Violation		13	10	3
Bad Checks		1	1	0
Curfew/Loitering/Vagr	ancy Violations	5	0	5
Disorderly Conduct	•	71	62	9
Driving Under The Infl	uence	151	150	1
Drunkenness		821	819	2
Liquor Law Violations		43	35	8
Runaway		4	0	4
Trespass of Real Prop	perty	25	24	1
All Other Offenses	•	271	234	37
Others		76	72	4
ckley PD	TOTAL	2,604		227

		# of ARRESTS	Adult Arrests	Juvenile Arrests
Beckley SP				
Forcible Rape		1	1	0
Forcible Fondling		1	1	0
Aggravated Assault		11	11	0
Simple Assault		24	24	0
Intimidation		1	1	0
Robbery		5	5	0
Burglary/Breaking & Ent	ering	8	8	0
Counterfeiting/Forgery		16	16	0
Destruction/Damage/Va	ndalism of Property	10	10	0
False Pretenses/Swindle	e/Confidence Game	10	9	0
Shoplifting		15	14	0
Theft of Motor Vehicle P	arts/Accessories	4	4	0
Stolen Property Offense	S	10	10	0
Drug/Narcotic Violations		41	39	2
Weapon Law Violations		2	2	0
Bad Checks		1	1	0
Disorderly Conduct		2	2	0
Driving Under The Influe	ence	19	19	0
Drunkenness		2	2	0
Family Offenses (Nonvio	olent)	1	1	0
Liquor Law Violations		1	1	0
All Other Offenses		34	30	4
Others		18	18	0
Beckley SP	TOTAL	237	229	6
DNR - 4 - Raleigh				
Weapon Law Violations		1	1	0
All Other Offenses		49	47	2
ONR - 4 - Raleigh	TOTAL	50	48	2

	# of ARRESTS	Adult Arrests	Juvenile Arrests
Raleigh Co SO			
Murder and Nonnegligent Manslaughter	2	2	0
Forcible Rape	2	2	0
Sexual Assault With An Object	3	3	0
Forcible Fondling	1	1	0
Statutory Rape	2	1	1
Aggravated Assault	60	59	1
Simple Assault	160	159	1
Intimidation	20	20	0
Robbery	12	12	0
Burglary/Breaking & Entering	44	44	0
Counterfeiting/Forgery	23	23	0
Destruction/Damage/Vandalism of Property	17	17	0
False Pretenses/Swindle/Confidence Game	7	7	0
Credit Card/Automatic Teller Fraud	1	1	0
Impersonation	2	2	0
Purse-snatching	1	1	0
Shoplifting	91	89	2
Theft From Motor Vehicle	6	6	0
Motor Vehicle Theft	9	9	0
Stolen Property Offenses	18	18	0
Drug/Narcotic Violations	46	45	1
Weapon Law Violations	8	8	0
Bad Checks	81	81	0
Curfew/Loitering/Vagrancy Violations	1	1	0
Disorderly Conduct	8	8	0
Driving Under The Influence	66	66	0
Drunkenness	51	51	0
Family Offenses (Nonviolent)	2	2	0
Liquor Law Violations	26	20	6
Trespass of Real Property	5	5	0
All Other Offenses	265	263	2
Others	34	34	0
aleigh Co SO TOTAL	1,074	1,060	14
tf Tri-Lateral Drug Networ			
Drug/Narcotic Violations	4	4	0
Tri-Lateral Drug Network TeaTOTAL	4	4	0

			# of ARRESTS	Adult Arrests	Juvenile Arrests
Turnpike	e - Raleigh				
Simple A	ssault		5	5	0
Intimidati	on		1	1	0
Shopliftin	g		1	1	0
Drug/Nar	cotic Violations		24	22	2
Driving Under The Influence		е	20	20	0
Trespass	of Real Property		1	1	0
All Other	Offenses		3	3	0
Turnpike - I	Raleigh	TOTAL	55	53	2
Raleigh	County	TOTAL	4,076	3,822	251
Randolp	h Count	У			
DNR - 3	- Randolph				
All Other Offenses		110	106	4	
DNR - 3 - R	andolph	TOTAL	110	106	4

	# of ARRESTS	Adult Arrests	Juvenile Arrests
Ikins PD	·		
Aggravated Assault	13	13	0
Simple Assault	72	71	1
Intimidation	8	8	0
Kidnaping/Abduction	1	1	0
Robbery	1	1	0
Burglary/Breaking & Entering	15	13	2
Counterfeiting/Forgery	3	3	0
Destruction/Damage/Vandalism of Property	23	23	0
False Pretenses/Swindle/Confidence Game	1	1	0
Credit Card/Automatic Teller Fraud	2	2	0
Pocket-picking	1	1	0
Shoplifting	32	22	10
Theft From Building	22	19	3
Theft From Motor Vehicle	4	3	1
Motor Vehicle Theft	3	3	0
Stolen Property Offenses	1	1	0
Drug/Narcotic Violations	36	36	0
Weapon Law Violations	2	2	0
Bad Checks	1	1	0
Curfew/Loitering/Vagrancy Violations	1	0	1
Disorderly Conduct	38	38	0
Driving Under The Influence	69	69	0
Drunkenness	34	33	1
Family Offenses (Nonviolent)	2	2	0
Liquor Law Violations	57	50	7
Runaway	11	0	11
Trespass of Real Property	12	12	0
All Other Offenses	38	31	7
Others	9	9	0
kins PD TOTAL	512	468	44

		# of ARRESTS	Adult Arrests	Juvenile Arrests
Ikins SP				
Forcible Rape		1	1	0
Sexual Assault With An	Object	6	6	0
Forcible Fondling		1	1	0
Aggravated Assault		12	12	0
Simple Assault		33	33	0
Intimidation		17	17	0
Kidnaping/Abduction		2	2	0
Burglary/Breaking & En	tering	4	1	3
Counterfeiting/Forgery		4	4	0
Destruction/Damage/Va	andalism of Property	15	15	0
False Pretenses/Swind	le/Confidence Game	5	5	0
Impersonation		2	2	0
Shoplifting		50	40	10
Theft From Motor Vehic	cle	5	5	0
Motor Vehicle Theft		1	1	0
Stolen Property Offense	es	13	13	0
Drug/Narcotic Violation	S	26	26	0
Weapon Law Violations	<b>;</b>	2	2	0
Bad Checks		38	38	0
Disorderly Conduct		3	3	0
Driving Under The Influ	ence	23	23	0
Drunkenness		5	5	0
Family Offenses (Nonvi	iolent)	3	3	0
Liquor Law Violations		13	9	4
All Other Offenses		50	44	6
Others		31	31	0
cins SP	TOTAL	365	342	23

			# of ARRESTS	Adult Arrests	Juvenile Arrests
Randolph	Co SO				L
Forcible R			1	1	0
Sexual Ass	sault With An Ob	oject	1	1	0
Aggravate	d Assault		7	6	1
Simple Ass	sault		20	19	1
Intimidatio	n		4	4	0
Arson			1	1	0
Burglary/B	reaking & Enteri	ng	1	1	0
Bribery			1	1	0
Destruction	n/Damage/Vand	alism of Property	9	4	5
False Pret	enses/Swindle/C	Confidence Game	1	1 4 3 2 7	0 3 0 1 1
Shoplifting			7 3 3 8		
Theft From	n Building				
Motor Veh	icle Theft				
Drug/Narc	otic Violations				
Weapon L	aw Violations		2	2	0
Disorderly	Conduct		2	2	0
Driving Un	der The Influenc	e	11	11	0
Liquor Law	v Violations		18	6	12
All Other C	Offenses		16	16	0
Others			4	4	0
Randolph Co	SO SO	TOTAL	120	96	24
Randolph	County	TOTAL	1,107	1,012	95
Ritchie	Count	У			
DNR - 6 -	Ritchie				
All Other C	Offenses		24	23	1
DNR - 6 - Rit	chie	TOTAL	24	23	1
Harrisville	e PD				
All Other C	Offenses		1	1	0
Harrisville P	D	TOTAL	1	1	0

		# of ARRESTS	Adult Arrests	Juvenile Arrests
Harrisville SP				
Forcible Rape		3	3	0
Aggravated Assault		3	3	0
Simple Assault		30	28	2
Intimidation		4	4	0
Burglary/Breaking & Enterion	ng	3	2	0
Counterfeiting/Forgery		2	2	0
Destruction/Damage/Vanda	alism of Property	7	7	0
False Pretenses/Swindle/C	onfidence Game	5	5	0
Shoplifting		1	1	0
Theft From Motor Vehicle		1	1	0
Motor Vehicle Theft		1	1	0
Stolen Property Offenses		1	1	0
Drug/Narcotic Violations		58	54	4
Drug Equipment Violations		2	2	0
Driving Under The Influence	е	30	30	0
Drunkenness		7	7	0
Family Offenses (Nonvioler	nt)	1	1	0
Liquor Law Violations		1	0	1
Trespass of Real Property		1	1	0
All Other Offenses		11	10	1
Others		6	5	0
larrisville SP	TOTAL	178	168	8
Ritchie Co SO				
Sexual Assault With An Ob	ject	1	1	0
Aggravated Assault		2	2	0
Simple Assault		3	3	0
Intimidation		1	1	0
Burglary/Breaking & Enterion	ng	1	1	0
Drug/Narcotic Violations		3	3	0
Bad Checks		1	1	0
Driving Under The Influence	е	2	2	0
Family Offenses (Nonvioler	nt)	3	3	0
All Other Offenses		2	2	0
Ritchie Co SO	TOTAL	19	19	0
Ritchie County	TOTAL	222	211	9
Roane Count	у			
DNR - 6 - Roane		22		_
All Other Offenses		38	37	1
ONR - 6 - Roane	TOTAL	38	37	1

		# of ARRESTS	Adult Arrests	Juvenile Arrests
Roane Co SO		<u> </u>		
Aggravated Assault		4	3	1
Simple Assault		10	9	1
Destruction/Damage/V	andalism of Property	1	1	0
Drug/Narcotic Violation	าร	9	9	0
Bad Checks		5	5	0
Disorderly Conduct		1	1	0
Driving Under The Influ	uence	2	2	0
Drunkenness		5	5	0
Liquor Law Violations		4	0	4
Trespass of Real Prop	erty	3	3	0
All Other Offenses		11	11	0
Others		1	1	0
Roane Co SO	TOTAL	<b>56</b>	50	6
Spencer PD				
Forcible Fondling		1	1	0
Aggravated Assault		9	9	0
Simple Assault		27	27	0
Intimidation		5	5	0
Burglary/Breaking & Er	ntering	4	4	0
Counterfeiting/Forgery		1	1	0
Destruction/Damage/V	andalism of Property	3	2	1
Shoplifting		20	17	3
Theft From Building		11	11	0
Theft From Motor Vehi	icle	2	2	0
Motor Vehicle Theft		5	3	2
Stolen Property Offens	ses	2	2	0
Drug/Narcotic Violation	าร	12	12	0
Drug Equipment Violat	tions	2	2	0
Disorderly Conduct		1	1	0
Driving Under The Influ	uence	7	7	0
Drunkenness		13	13	0
Trespass of Real Prop	erty	2	2	0
All Other Offenses		6	2	4
Others		3	3	0
Spencer PD	TOTAL	136	126	10
•				

		# of ARRESTS	Adult Arrests	Juvenile Arrests
Spencer SP				L
Murder and Nonnegligent Mans	slaughter	1	1	0
Forcible Sodomy		1	1	0
Forcible Fondling		2	2	0
Aggravated Assault		2	2	0
Simple Assault		39	36	3
Intimidation		4	4	0
Kidnaping/Abduction		1	1	0
Arson		1	0	1
Burglary/Breaking & Entering		5	5	0
Counterfeiting/Forgery		3	3	0
Destruction/Damage/Vandalism	n of Property	3	3	0
False Pretenses/Swindle/Confid	dence Game	1	1	0
Credit Card/Automatic Teller Fr	aud	2	1	1
Shoplifting		1	1	0
Motor Vehicle Theft		2	1	1
Drug/Narcotic Violations		56	55	1
Weapon Law Violations		6	5	1
Disorderly Conduct		7	7	0
Driving Under The Influence		16	15	1
Drunkenness		24	23	1
Family Offenses (Nonviolent)		2	2	0
Liquor Law Violations		4	4	0
All Other Offenses		28	20	8
Others		3	3	0
pencer SP	TOTAL	214	196	18
Roane County	TOTAL	444	409	35
Summers County				
DNR - 4 - Summers				
Trespass of Real Property	<u> </u>	1	1	0
All Other Offenses		61	59	2
NR - 4 - Summers	TOTAL	<b>62</b>	60	2

		# of ARRESTS	Adult Arrests	Juvenile Arrests
Hinton PD		<u>.                                      </u>		
Aggravated Assault	_	2	2	0
Simple Assault		14	14	0
Intimidation		1	1	0
Arson		2	2	0
Burglary/Breaking & Entering		4	4	0
Counterfeiting/Forgery		2	2	0
Theft From Building		1	1	0
Motor Vehicle Theft		1	1	0
Stolen Property Offenses		1	1	0
Drug/Narcotic Violations		1	1	0
Disorderly Conduct		2	2	0
Driving Under The Influence		4	4	0
All Other Offenses		4	4	0
Others		2	2	0
inton PD 1	TOTAL	41	41	0
Hinton SP				
Forcible Rape	_	1	1	0
Statutory Rape		1	1	0
Aggravated Assault		2	2	0
Simple Assault		12	12	0
Intimidation		1	1	0
Burglary/Breaking & Entering		8	8	0
Counterfeiting/Forgery		3	3	0
Destruction/Damage/Vandalism of	of Property	1	1	0
False Pretenses/Swindle/Confide	ence Game	3	3	0
Impersonation		1	1	0
Theft From Building		1	1	0
Stolen Property Offenses		1	1	0
Driving Under The Influence		5	5	0
Family Offenses (Nonviolent)		1	1	0
All Other Offenses		3	3	0
Others		7	6	1
inton SP	OTAL	51	50	1

	# of ARRESTS	Adult Arrests	Juvenile Arrests
Summers Co SO		<u> </u>	
Incest	1	1	0
Aggravated Assault	5	5	0
Simple Assault	13	13	0
Intimidation	3	3	0
Destruction/Damage/Vandalism of Pro	perty 1	1	0
Theft From Motor Vehicle	1	1	0
Drug/Narcotic Violations	14	14	0
Disorderly Conduct	1	1	0
Driving Under The Influence	16	16	0
All Other Offenses	2	2	0
Others	3	3	0
Summers Co SO TOTA	L 60	60	0
Summers County TOTA	L 214	211	3
Taylor County			
DNR - 1 - Taylor			
Liquor Law Violations	16	16	0
Trespass of Real Property	1	1	0
All Other Offenses	41	39	1
DNR - 1 - Taylor TOTA	L 58	56	1
Grafton PD			
Simple Assault	7	7	0
Drug/Narcotic Violations	1	1	0
Driving Under The Influence	6	6	0
Family Offenses (Nonviolent)	1	1	0
Grafton PD TOTA	L 15	15	0
Grafton SP			
Aggravated Assault	1	1	0
Simple Assault	2	2	0
Burglary/Breaking & Entering	1	1	0
Destruction/Damage/Vandalism of Pro		1	0
False Pretenses/Swindle/Confidence G	ame 1	1	0
Drug/Narcotic Violations	2	2	0
Driving Under The Influence	6	6	0
All Other Offenses	3	3	0
Grafton SP TOTA	L 17	17	0
Taylor Co SO	_		
Driving Under The Influence	1	1	0
Taylor Co SO TOTA	L 1	1	0
Taylor County TOTA	L 91	89	1

		# of ARRESTS	Adult Arrests	Juvenile Arrests
Tucker Count	У			
DNR - 1 - Tucker				
Disorderly Conduct		1	1	0
Trespass of Real Property		4	4	0
All Other Offenses		29	27	0
DNR - 1 - Tucker	TOTAL	34	32	0
Parsons SP				
Murder and Nonnegligent N	Manslaughter	1	1	0
Aggravated Assault		2	2	0
Simple Assault		13	13	0
Intimidation		3	3	0
Robbery		1	1	0
Burglary/Breaking & Enteri	ng	2	2	0
Destruction/Damage/Vanda	alism of Property	2	2	0
False Pretenses/Swindle/C	onfidence Game	1	1	0
Shoplifting		2	1	1
Theft From Building		1	1	0
Drug/Narcotic Violations		18	17	1
Weapon Law Violations		1	1	0
Bad Checks		2	2	0
Disorderly Conduct		1	1	0
Driving Under The Influence	е	9	8	1
Drunkenness		2	2	0
Liquor Law Violations		5	4	1
Trespass of Real Property		1	1	0
All Other Offenses		8	8	0
Others		2	2	0
Parsons SP	TOTAL	77	73	4
Tucker Co SO				
Destruction/Damage/Vanda	alism of Property	1	1	0
Drug/Narcotic Violations		1	0	1
Driving Under The Influence	е	2	2	0
Family Offenses (Nonviole	nt)	1	1	0
Tucker Co SO	TOTAL	5	4	1
Tucker County	TOTAL	116	109	5
Tyler Count	у			
DNR - 6 - Tyler				
All Other Offenses		14	12	2
DNR - 6 - Tyler	TOTAL	14	12	2

		# of ARRESTS	Adult Arrests	Juvenile Arrests
Paden City PD		-	<u> </u>	
Simple Assault		5	5	0
Shoplifting		1	1	0
Theft From Motor V	ehicle	1	0	1
Drug/Narcotic Viola	tions	7	7	0
Disorderly Conduct		3	3	0
Driving Under The I	nfluence	5	5	0
Drunkenness		9	9	0
Liquor Law Violation	าร	1	1	0
All Other Offenses		4	4	0
Paden City PD	TOTAL	<b>36</b>	35	1
Tyler Co SO				
Burglary/Breaking 8	Entering	10	10	0
Theft From Building		4	4	0
Drug/Narcotic Viola	tions	2	2	0
Bad Checks		1	1	0
Driving Under The I	nfluence	18	18	0
Liquor Law Violation	าร	1	1	0
All Other Offenses		9	8	1
Tyler Co SO	TOTAL	45	44	1
Tyler Cour	nty TOTAL	95	91	4
UPSHUR C	ounty			
BCI - Buckhann	on			
Drug/Narcotic Viola	tions	12	12	0
BCI - Buckhannon	TOTAL	12	12	0

	# of ARRESTS	Adult Arrests	Juvenile Arrests
suckhannon PD			
Murder and Nonnegligent Manslaughter	1	1	0
Forcible Rape	1	1	0
Forcible Fondling	1	0	1
Aggravated Assault	2	2	0
Simple Assault	41	38	2
Intimidation	3	3	0
Burglary/Breaking & Entering	9	9	0
Counterfeiting/Forgery	5	5	0
Destruction/Damage/Vandalism of Property	7	7	0
False Pretenses/Swindle/Confidence Game	1	1	0
Shoplifting	18	8	10
Theft From Building	4	3	1
Theft From Motor Vehicle	2	2	0
Motor Vehicle Theft	2	2	0
Drug/Narcotic Violations	37	33	4
Pornography/Obscene Material	1	1	0
Weapon Law Violations	2	1	1
Disorderly Conduct	6	6	0
Driving Under The Influence	1	1	0
Drunkenness	4	4	0
Liquor Law Violations	6	5	1
Trespass of Real Property	4	4	0
All Other Offenses	20	19	1
Others	11	10	0
ckhannon PD TOTAL	189	166	21

		# of ARRESTS	Adult Arrests	Juvenile Arrests
Buckhannon SP				
Forcible Rape		3	3	0
Sexual Assault With An (	Object	1	1	0
Aggravated Assault	•	3	3	0
Simple Assault		21	20	1
Intimidation		6	6	0
Burglary/Breaking & Ente	ering	2	2	0
Counterfeiting/Forgery		2	2	0
Destruction/Damage/Var	ndalism of Property	16	16	0
False Pretenses/Swindle	/Confidence Game	1	1	0
Shoplifting		1	1	0
Theft From Motor Vehicle	е	1	1	0
Motor Vehicle Theft		4	4	0
Drug/Narcotic Violations		9	9	0
Weapon Law Violations		2	2	0
Driving Under The Influe	nce	12	12	0
Drunkenness		4	4	0
Family Offenses (Nonvio	lent)	1	1	0
Liquor Law Violations		8	7	1
Trespass of Real Proper	ty	1	1	0
All Other Offenses	•	17	15	2
Others		12	11	1
Buckhannon SP	TOTAL	127	122	5
DNR - 3 - Upshur Co	0			
All Other Offenses		70	67	3
DNR - 3 - Upshur Co	TOTAL	70	67	3
Upshur Co SO				
Aggravated Assault		2	2	0
Simple Assault		29	25	1
Intimidation		2	0	0
Burglary/Breaking & Ente	ering	2	2	0
Counterfeiting/Forgery		1	1	0
Destruction/Damage/Var	ndalism of Property	4	4	0
False Pretenses/Swindle		4	2	0
Motor Vehicle Theft		1	1	0
		4	3	0
Drug/Narcotic Violations	nce	4	4	0
Drug/Narcotic Violations Driving Under The Influen		4 1	4 1	0 0
Drug/Narcotic Violations			_	-
Drug/Narcotic Violations Driving Under The Influent Trespass of Real Properties		1	1	0
Drug/Narcotic Violations Driving Under The Influer Trespass of Real Propert All Other Offenses		1 6	1 6	0

		# of ARRESTS	Adult Arrests	Juvenile Arrests
Wayne County	у			
Ceredo PD				
Aggravated Assault		1	1	0
Simple Assault		3	3	0
Burglary/Breaking & Enterir	ng	2	2	0
Counterfeiting/Forgery		1	1	0
Destruction/Damage/Vanda	alism of Property	1	1	0
Theft of Motor Vehicle Parts	s/Accessories	1	1	0
Drug/Narcotic Violations		10	10	0
Disorderly Conduct		1	1	0
Driving Under The Influence	9	22	22	0
Drunkenness		2	2	0
All Other Offenses		7	7	0
Ceredo PD	TOTAL	51	51	0
DNR - 5 - Wayne				
Trespass of Real Property		1	0	1
All Other Offenses		84	82	2
DNR - 5 - Wayne	TOTAL	85	82	3
Fort Gay PD				
Sexual Assault With An Ob	ject	1	1	0
Simple Assault		6	6	0
Pocket-picking		1	1	0
Driving Under The Influence	е	1	1	0
Drunkenness		1	1	0
All Other Offenses		1	1	0
Others		1	1	0
Fort Gay PD	TOTAL	12	12	0
Kenova PD				
Simple Assault		8	8	0
Robbery		1	1	0
Burglary/Breaking & Enterir	ng	3	3	0
Pocket-picking		1	1	0
Shoplifting		1	1	0
<b>Drug/Narcotic Violations</b>		12	12	0
<b>Drug Equipment Violations</b>		3	3	0
Driving Under The Influence	е	23	23	0
Drunkenness		3	3	0
Trespass of Real Property		1	1	0
All Other Offenses		25	25	0
Kenova PD	TOTAL	81	81	0

		# of ARRESTS	Adult Arrests	Juvenile Arrests
Wayne Co SO		_ <del></del>		
Simple Assault		34	34	0
Intimidation		1	1	0
Burglary/Breaking & Enter	ing	4	4	0
Drug/Narcotic Violations		4	4	0
Driving Under The Influence	ce	37	37	0
Drunkenness		1	1	0
All Other Offenses		7	7	0
Wayne Co SO	TOTAL	88	88	0
Wayne PD				
Drug/Narcotic Violations		2	2	0
Driving Under The Influence	ce	1	1	0
All Other Offenses		1	1	0
Others		1	1	0
Wayne PD	TOTAL	5	5	0
Wayne SP				
Murder and Nonnegligent	Manslaughter	1	1	0
Forcible Sodomy		1	0	1
Forcible Fondling		1	1	0
Aggravated Assault		6	6	0
Simple Assault		41	37	4
Intimidation		2	2	0
Burglary/Breaking & Enter	ing	9	9	0
Counterfeiting/Forgery		3	2	1
Destruction/Damage/Vand	lalism of Property	5	5	0
Shoplifting		3	3	0
Theft From Building		9	8	1
Drug/Narcotic Violations		33 1	31	2
Weapon Law Violations		13	1 13	0
Driving Under The Influence Family Offenses (Nonviole		13	13	0 0
Liquor Law Violations	1111)	3	3	0
Trespass of Real Property		2	2	0
All Other Offenses		_ 21	20	1
Others		10	10	0
Wayne SP	TOTAL	165	155	10
Wayne County	TOTAL	487	474	13
Webster Count	Ly			
DNR - 3 - Webster  All Other Offenses		88	86	2
DNR - 3 - Webster	TOTAL	88	86	2

			# of ARRESTS	Adult Arrests	Juvenile Arrests
Uppergla	de SP				
Murder an	Murder and Nonnegligent Manslaughter			2	0
Forcible F	ondling		1	0	1
Statutory	Rape		1	1	0
Aggravate	ed Assault		15	14	1
Simple As	sault		7	7	0
Intimidation	on		4	4	0
Burglary/E	Breaking & Enteri	ng	1	1	0
Counterfe	iting/Forgery		1	1	0
Destructio	n/Damage/Vand	alism of Property	4	4	0
False Pre	tenses/Swindle/C	onfidence Game	1	1	0
Shoplifting	9		3	3	0
Theft Fror	n Building		3	3	0
Stolen Pro	operty Offenses		4	4	0
Drug/Narcotic Violations Weapon Law Violations Driving Under The Influence		2	28	0	
			2	0	
			13	0	
Drunkenn	ess		1	1	0
Liquor Lav	w Violations		3	3	0
Trespass	of Real Property		1	1	0
All Other (	Offenses		13	10	3
Others			7	7	0
<b>Upperglade</b>	SP	TOTAL	115	110	5
Webster	County	TOTAL	203	196	7
Wetzel	Count	у			
DNR - 1 -	Wetzel				
All Other (	Offenses		15	15	0
<b>DNR - 1 - We</b>	DNR - 1 - Wetzel TOTAL		15	15	0

		# of ARRESTS	Adult Arrests	Juvenile Arrests
Hundred SP		<u> </u>		
Sexual Assault With An	Object	1	1	0
Aggravated Assault	•	3	3	0
Simple Assault		20	20	0
Intimidation		2	2	0
Burglary/Breaking & Ente	ering	3	3	0
Destruction/Damage/Var		9	9	0
False Pretenses/Swindle	e/Confidence Game	3	3	0
Theft From Building		1	1	0
Drug/Narcotic Violations		18	16	2
Bad Checks		2	2	0
Disorderly Conduct		2	2	0
Driving Under The Influe	nce	13	13	0
Trespass of Real Proper	ty	4	3	1
All Other Offenses		9	9	0
Hundred SP	TOTAL	90	87	3
Paden City SP				
Murder and Nonnegliger	nt Manslaughter	1	1	0
Aggravated Assault	Ü	1	1	0
Simple Assault		12	12	0
Intimidation		4	4	0
Burglary/Breaking & Ente	ering	1	1	0
False Pretenses/Swindle		3	3	0
Drug/Narcotic Violations		19	19	0
Driving Under The Influe		4	3	1
Drunkenness		4	4	0
Family Offenses (Nonvio	olent)	1	1	0
Liquor Law Violations	,	1	0	1
All Other Offenses		14	14	0
Others		3	3	0
Paden City SP	TOTAL	68	66	2
Wetzel County	TOTAL	173	168	5
Wirt Cour	nty			
DNR - 6 - Wirt				
Drug/Narcotic Violations		1	1	0
All Other Offenses		29	29	0
DNR - 6 - Wirt	TOTAL	30	30	0

		# of ARRESTS	Adult Arrests	Juvenile Arrests
Elizabeth SP				
Forcible Rape		1	1	0
Sexual Assault With Ar	Object	1	1	0
Statutory Rape		1	1	0
Aggravated Assault		2	2	0
Simple Assault		17	17	0
Intimidation		9	9	0
Kidnaping/Abduction		1	1	0
Burglary/Breaking & Er	ntering	6	6	0
Destruction/Damage/Va	andalism of Property	1	1	0
Stolen Property Offens		2	2	0
Drug/Narcotic Violation	S	24	23	1
Weapon Law Violations		2	2	0
Disorderly Conduct		1	1	0
Driving Under The Influ	ence	8	8	0
Drunkenness		18	18	0
Liquor Law Violations		8	8	0
All Other Offenses		13	12	1
Others		1	1	0
Elizabeth SP	TOTAL	116	114	2
Wirt Co SO				
Simple Assault		2	2	0
Intimidation		2	2	0
Arson		1	1	0
Destruction/Damage/Va	andalism of Property	1	1	0
Theft From Building		1	1	0
Drug/Narcotic Violation	S	1	1	0
Bad Checks		7	7	0
Driving Under The Influ	ence	5	5	0
Family Offenses (Nonv		2	2	0
Liquor Law Violations	,	1	1	0
All Other Offenses		11	11	0
Wirt Co SO	TOTAL	34	34	0
Wirt County	TOTAL	180	178	2
Wood Cou	nty			
DNR - 6 - Wood				
Weapon Law Violations	<del></del>	1	1	0
All Other Offenses		95	94	1
DNR - 6 - Wood	TOTAL	96	95	1

		# of ARRESTS	Adult Arrests	Juvenile Arrests
Parkersburg PD				
Aggravated Assault		2	1	1
Simple Assault		13	2	11
Intimidation		1	0	1
Robbery		1	1	0
Burglary/Breaking & En	ntering	2	0	2
Destruction/Damage/Va	andalism of Property	3	0	3
False Pretenses/Swind	le/Confidence Game	1	1	0
Shoplifting		22	0	22
Theft From Motor Vehic	cle	2	0	2
Drug/Narcotic Violation	S	17	10	7
Weapon Law Violations	3	1	1	0
Bad Checks		6	6	0
Disorderly Conduct		44	44	0
Driving Under The Influ	ence	120	120	0
Drunkenness		522	522	0
Family Offenses (Nonvi	iolent)	8	8	0
Liquor Law Violations		69	69	0
Trespass of Real Prope	erty	20	20	0
All Other Offenses		303	303	0
Parkersburg PD	TOTAL	1,157	1,108	49

		# of ARRESTS	Adult Arrests	Juvenile Arrests
Parkersburg SP				
Forcible Rape		2	2	0
Sexual Assault With A	n Object	1	1	0
Aggravated Assault		3	3	0
Simple Assault		26	26	0
Intimidation		1	1	0
Burglary/Breaking & E	intering	4	4	0
Counterfeiting/Forgery	/	3	3	0
Destruction/Damage/\	/andalism of Property	7	7	0
False Pretenses/Swin	dle/Confidence Game	7	7	0
Impersonation		2	2	0
Shoplifting		6	6	0
Stolen Property Offen	ses	2	2	0
Drug/Narcotic Violatio	ns	131	127	4
Drug Equipment Violations		2	2	0
Curfew/Loitering/Vagr	ancy Violations	1	1	0
Disorderly Conduct		2	2	0
Driving Under The Infl	uence	88	87	1
Drunkenness		15	15	0
Family Offenses (Non	violent)	1	1	0
Liquor Law Violations		17	12	5
All Other Offenses		26	25	1
Others		12	12	0
Parkersburg SP	TOTAL	359	348	11
tf Parkersburg Vi	o Crime			
Murder and Nonneglig	gent Manslaughter	1	1	0
Drug/Narcotic Violations		42	42	0
All Other Offenses		2	2	0
tf Parkersburg Vio Cri	me Narc TOTAL	45	45	0

		# of ARRESTS	Adult Arrests	Juvenile Arrests
Vienna PD				34.557586
		4	4	-
Statutory Rape		1	1	0
Aggravated Assault		1	1	0
Simple Assault		20	20	0
Intimidation		5	5	0
Burglary/Breaking & Entering	J	4	4	0
Counterfeiting/Forgery		3	3	0
Destruction/Damage/Vandali		2	2	0
False Pretenses/Swindle/Co		1	1	0
Credit Card/Automatic Teller	Fraud	3	3	0
Shoplifting		72	72	0
Theft of Motor Vehicle Parts/	Accessories	1	1	0
Motor Vehicle Theft		2	2	0
Stolen Property Offenses		3	3	0
Drug/Narcotic Violations		9	9	0
Weapon Law Violations		1	1	0
Bad Checks		1	1	0
Disorderly Conduct		3	3	0
Driving Under The Influence		44	44	0
Liquor Law Violations		4	4	0
All Other Offenses		3	3	0
Others		10	10	0
Vienna PD	TOTAL	193	193	0
Williamstown PD				
Aggravated Assault		3	3	0
Simple Assault		5	5	0
Intimidation		1	1	0
Burglary/Breaking & Entering	J	1	1	0
Shoplifting		2	2	0
Drug/Narcotic Violations		2	2	0
Driving Under The Influence		4	4	0
All Other Offenses		2	2	0
Williamstown PD	TOTAL	20	20	0

			# of ARRESTS	Adult Arrests	Juvenile Arrests
Wood C	o SO				
Murder a	and Nonnegligent N	Manslaughter	1	1	0
	Assault With An Ob		3	3	0
	Fondling	•	2	2	0
Aggrava	ited Assault		25	25	0
Simple A	Assault		115	115	0
Intimidat	tion		12	12	0
Robbery	,		1	1	0
Arson			1	1	0
Burglary	/Breaking & Enteri	ng	14	14	0
Counter	feiting/Forgery		5	5	0
Destruct	tion/Damage/Vanda	alism of Property	12	12	0
False Pr	retenses/Swindle/C	onfidence Game	5	4	1
Credit C	ard/Automatic Telle	er Fraud	2	2	0
Shoplifti	ng		26	26	0 0 0
Theft Fro	om Motor Vehicle		7	7 9	
Motor V	ehicle Theft		9		
Stolen Property Offenses		1	1	0	
_	rcotic Violations		47	47	0
Assisting	Assisting or Promoting Prostitution		2	2	0
Pornography/Obscene Material		2	2	0	
Weapon	Law Violations		9	9 7	0 0
Bad Che	ecks		7		
	rly Conduct		27	27	0
Driving l	Jnder The Influenc	e	94	94	0
Drunken	ness		70	70	0
Family C	Offenses (Nonvioler	nt)	9	9	0
	aw Violations		30	30	0
Trespas	s of Real Property		2	2	0
	r Offenses		98	95	3
Others			13	13	0
Wood Co S	80	TOTAL	651	647	4
Wood	County	TOTAL	2,521	2,456	65
Wyomir	ng Count	у			
DNR - 4	- Wyoming				
Drug/Na	rcotic Violations	<del></del>	4	4	0
All Othe	r Offenses		37	37	0
<b>DNR - 4 - V</b>	Vyoming	TOTAL	41	41	0

		# of ARRESTS	Adult Arrests	Juvenile Arrests
Jesse SP				
Forcible Sodomy		2	2	0
Forcible Fondling		1	1	0
Aggravated Assault		5	5	0
Simple Assault		7	7	0
Intimidation		3	3	0
Burglary/Breaking & Entering	)	1	1	0
Counterfeiting/Forgery		1	1	0
Theft From Motor Vehicle		1	1	0
Motor Vehicle Theft		1	1	0
Drug/Narcotic Violations		1	1	0
Driving Under The Influence		2	2	0
All Other Offenses		5	5	0
Others		1	1	0
Jesse SP	TOTAL	31	31	0
Mullens PD				
Aggravated Assault		1	1	0
Simple Assault		9	9	0
Burglary/Breaking & Entering	)	2	2	0
Driving Under The Influence		4	4	0
Others		1	1	0
Mullens PD	TOTAL	17	17	0
Oceana PD				
Aggravated Assault		2	2	0
Simple Assault		1	1	0
Drug/Narcotic Violations		2	2	0
All Other Offenses		2	2	0
Oceana PD	TOTAL	7	7	0
<b>Wyoming Co SO</b>				
Murder and Nonnegligent Ma	anslaughter	1	1	0
Aggravated Assault		7	7	0
Simple Assault		6	5	1
Kidnaping/Abduction		1	1	0
Robbery		1	1	0
Burglary/Breaking & Entering		11	11	0
False Pretenses/Swindle/Co	nfidence Game	1	1	0
Theft From Building		1	1	0
Weapon Law Violations		1	1	0
All Other Offenses		2	2	0
Others		14	14	0
Wyoming Co SO	TOTAL	46	45	1
Wyoming County	TOTAL	142	141	1

2009

# of ARRESTS | Adult Arrests | Juvenile Arrests |

WEST VIRGINIA TOTAL 64,540 61,518 2,964

### NOTE

Some arrests did not report an age, so they could not be counted in either the juvenile or adult category. This explains why sometimes the two columns do NOT add to the total in the # ofArrests column.

This report only counts the one arrest listed in the incident for the person arrested. It does not include additional offenses in the incident that were cleared by the arrest.

# Section III Special Topics

"Crack" Cocaine		
	Drug Type Measure	Quantity
Additional Drug Types Beyond the two alread	dy reported	
<u> </u>	Drug Type Measure	Quantity
Amphetamines/Methamphetamines		
	Drug Type Measure	Quantity
Barbituates		
	Drug Type Measure	Quantity
Cocaine		
	Drug Type Measure	Quantity
Heroin	David Time Measure	Overetity
	Drug Type Measure	Quantity
Marijuana	Drug Type Measure	Quantity
	Drug Type Measure	Quantity
Manakina		
Morphine	Drug Type Measure	Quantity
	Drug Typo modedio	Quantity
Opium		
Органі	Drug Type Measure	Quantity
	<u> </u>	-
Other Depressants (Glutethimide, Quaaludes	etc.)	
omer popressame (orateminae), quadrades	Drug Type Measure	Quantity
Other Drugs (Antidepressants, Tranquilizers,	etc.)	
	Drug Type Measure	Quantity
Other Hallucinogens (BMDA, DMT, Mescaline	e, Peyote, etc.)	
	Drug Type Measure	Quantity
Other Narcotics (Codeine, Demerol, Dilaudid,		
	Drug Type Measure	Quantity

Other Stimulants (Adipex, Fastine, Benzadri	ne, etc.)		
	•	Drug Type Measure	Quantity
Unknown Type Drug			
		Drug Type Measure	Quantity
"Crack" Cocaine	_		
	Dose Units/Iter	Drug Type Measure	Quantity 193.55
	Gallon	115	4.00
	Gram		3,726.18
	Not Reported Ounce		15.00 43.60
Additional Drug Types Beyond the two alrea	dy reporte	ed	
<u> </u>	, ,	Drug Type Measure	Quantity
Amphetamines/Methamphetamines			
		Drug Type Measure	Quantity
	Dose Units/Iter Fluid Ounce	ns	326.03 1.00
	Gram		301.60
	Not Reported Ounce		2.00 5.00
	Ourice		5.00
Barbituates	_		_
	Dose Units/Iter	Drug Type Measure	<b>Quantity</b> 1,434.50
	Dose Offics/fiel	113	1,434.50
Cocaine			
	Dana Halla III.	Drug Type Measure	Quantity
	Dose Units/Iter Gallon	ns	53.80 10.00
	Gram		3,269.75
	Kilogram Not Reported		5.00 6.00
	Ounce		34.30
Hashish			
		Drug Type Measure	Quantity
	Gram		6.00
	Not Reported Ounce		1.00 2.00
Hamada.			
Heroin		Drug Type Messure	Overtity
	Dose Units/Iter	Drug Type Measure	<b>Quantity</b> 1,914.12
	Gram		1,056.96
	Milliliter Not Reported		35.00 10.00
	Ounce		8.25

LSD		
	Drug Type Measure	Quantity
	Dose Units/Items Gram	0.04 3.10
Marijuana		
	Drug Type Measure	Quantity
	Dose Units/Items Fluid Ounce	1,450.15 35.50
	Gallon	39.70
	Gram	48,986.19
	Kilogram Not Reported	1.00 83.00
	Number of Plants	4,143.12
	Ounce	518.54
	Pound	228.20
Morphine		0
	Drug Type Measure Dose Units/Items	<b>Quantity</b> 3,278.50
	Gram	83.00
Opium		
Органі	Drug Type Measure	Quantity
	Dose Units/Items Gram	495.00 6.00
		0.00
Other Depressants (Glutethimide, Quaalu		
	Drug Type Measure  Dose Units/Items	<b>Quantity</b> 6,275.06
	Fluid Ounce	6,275.06 1.00
	Gram	45.09
	Milliliter Not Reported	1.00 3.00
	Ounce	15.50
Other Drugs (Antidepressants, Tranquiliz	zers. etc.)	
	Drug Type Measure	Quantity
	Dose Units/Items	7,373.10
	Fluid Ounce Gallon	43.00 2.00
	Gram	283.68
	Milliliter	3.00
	Not Reported	9.00
Other Hallucinogens (BMDA, DMT, Mesc		
	Drug Type Measure	Quantity
	Dose Units/Items Gram	873.00 107.71
	Liter	1.00
	Not Reported	1.00
	Number of Plants Ounce	2.00 12.00
	Pound	3.00

#### 2009

Drug Type Measure	Quantity
Dose Units/Items	62,491.94
Fluid Ounce	17.00
Gallon	3.00
Gram	1,253.80
Not Reported	10.00
Ounce	12.00

#### Other Stimulants (Adipex, Fastine, Benzadrine, etc.)

Drug Type Measure	Quantity
Dose Units/Items	1,967.00
Fluid Ounce	8.00
Gram	254.15
Milliliter	502.00
Not Reported	1.00
Ounce	5.00

#### Unknown Type Drug

Drug Type Measure	Quantity
Dose Units/Items	3,278.03
Fluid Ounce	8.00
Gram	2,114.20
Milliliter	2.00
Not Reported	13.00
Ounce	0.12

#### **DOMESTIC VIOLENCE**

#### 2009

Domestic violence is a phenomenon that erodes the infrastructure of our families; our social makeup and our culture as well threaten the integrity of our future. Because the West Virginia legislature has recognized the importance of addressing this issue, the WV code (§ 48-27-101) expresses that:

"Every person has a right to be safe and secure in his or her home and family and to be free from domestic violence.

Children are often physically assaulted or witness violence against one of their parents or other family or household members, violence which too often untimely results in death. These children may suffer deep and lasting emotional harm from victimization and exposure from domestic violence.

Domestic violence is a major health and law enforcement problem with enormous costs to the state in both dollars and human lives. It affects people of all racial and ethnic backgrounds and all socioeconomic classes; and

Domestic violence can be deterred, prevented or reduced by legal intervention that treats this problem with the seriousness that it deserves."

"Domestic violence "or "abuse" in West Virginia is defined by §48-27-202 as the occurrence of one or more of the following acts between family or household members:

"Attempting to cause or intentionally knowingly or recklessly causing physical harm to another with or without dangerous or deadly weapons;

Placing another in reasonable apprehension of physical harm; Creating fear of physical harm by harassment, psychological abuse or threatening acts;

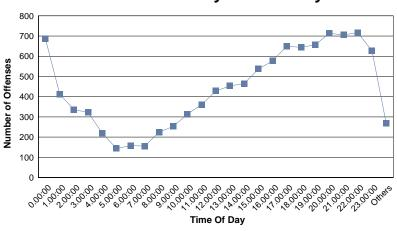
Committing either sexual assault or sexual abuse...; Holding, confining detaining or abducting another person against that person's will."

The following reports summarize the information on Domestic Violence in West Virginia as reported to law enforcement during 2009.

#### **Domestic Violence**

#### 2009 Offenses and Time of Day

#### Offenses by Time of Day



	0.00:00	1.00:00	2.00:00	3.00:00	4.00:00	5.00:00	6.00:00	7.00:00	8.00:00	9.00:00	10.00:00	11.00:00	12.00:00	13.00:00	14.00:00	15.00:00	16.00:00	17.00:00	18.00:00	19.00:00	20.00:00	21.00:00	22.00:00	23.00:00	Others	Total
Aggravated Assault	75	37	28	45	33	16	19	18	22	23	34	29	30	65	36	51	48	71	61	94	58	71	78	64	18	1,124
Forcible Fondling	27	1	3	2	2	0	1	1	5	8	8	6	14	7	8	7	14	6	10	4	5	6	1	2	9	157
Forcible Rape	18	0	3	2	0	0	0	2	7	2	3	3	7	6	5	1	3	1	3	2	2	3	3	6	2	84
Forcible Sodomy	3	0	0	0	0	0	1	0	0	0	8	0	4	0	1	0	0	1	1	2	0	0	1	0	0	22
Incest	1	0	0	0	0	0	0	0	1	0	2	0	3	0	0	1	1	0	0	0	1	0	0	1	1	12
Intimidation	97	39	30	31	16	13	14	12	37	41	43	48	65	57	59	67	81	90	85	75	78	81	84	74	36	1,353
Kidnaping/Abduction	4	1	1	2	1	0	0	1	6	1	2	1	1	1	2	4	1	2	0	4	1	5	2	1	1	45
Murder and Nonnegligent	4	0	0	0	0	0	0	1	1	0	2	1	1	1	0	1	1	1	1	1	0	1	1	0	0	18
Sexual Assault With An Object	4	1	1	1	0	0	0	2	5	2	2	0	2	1	2	1	5	0	1	3	4	2	1	1	2	43
Simple Assault	448	334	270	239	167	115	123	119	140	175	210	273	301	315	352	403	423	478	482	472	564	536	546	476	199	8,160
Statutory Rape	6	0	0	1	0	0	0	0	1	1	0	0	0	0	0	1	0	0	0	0	0	1	0	2	1	14
Total	687	413	336	323	219	144	158	156	225	253	314	361	428	453	465	537	577	650	644	657	713	706	717	627	269	11,032

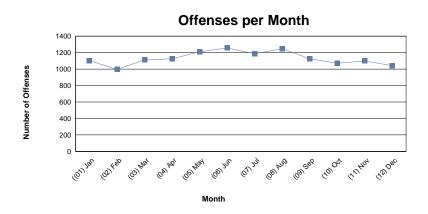
#### **NOTE**

An INCIDENT (or investigation) may involve more than one offense. This explains why domestic violence totals vary in different reports.

Times are listed in military time. Offenses that did not have a time reported were not included in this report.

#### Offenses and Incident Month

#### **2009 Domestic Violence**



	((01) Jan	(02) Feb	(03) Mar	(04) Apr	(05) May	(06) Jun	(07) Jul	(08) Aug	(09) Sep	(10) Oct	(11) Nov	(12) Dec	Total
Aggravated Assault	114	131	133	120	146	144	139	169	127	170	143	105	1,641
Forcible Fondling	30	23	16	14	24	11	24	11	18	7	11	27	216
Forcible Rape	13	5	8	10	6	12	7	9	15	9	7	6	107
Forcible Sodomy	3	2	1	0	4	6	0	2	5	2	3	4	32
Incest	5	3	2	1	3	2	0	0	4	1	0	4	25
Intimidation	131	133	163	129	155	163	122	121	146	120	127	105	1,615
Kidnaping/Abduction	5	4	6	3	4	10	6	7	5	3	7	8	68
Murder and Nonnegligent Manslaughter	0	0	0	0	3	3	4	1	3	3	4	2	23
Sexual Assault With An Object	11	10	2	6	2	8	3	8	9	6	5	10	80
Simple Assault	791	682	778	841	863	891	881	918	791	749	791	770	9,746
Statutory Rape	0	4	4	1	1	6	0	2	2	1	1	0	22
Total	1,103	997	1,113	1,125	1,211	1,256	1,186	1,248	1,125	1,071	1,099	1,041	13,575

#### **NOTE**

An INCIDENT (or investigation) may involve more than one offense. This explains the difference in domestic violence totals in different reports.

## Offenses and Victim to Offender Relationships

	Child of Intimate Partner	Estrange d Spouse	Homose xual Relations hip	Intimate Partner	Other Househo Id Member	Victim was Boyfrien d/Girlfrie nd	Victim was Child	Victim was Common -Law Spouse	Victim was Ex-Spou se	Victim was Grandchi Id	Victim was Grandpa rent	Victim was Inlaw	Victim was Other Family Member	Victim was Parent	Victim was Sibling (Brother or Sister)	Victim was Spouse	Victim was Stepchild	Victim was Steppare nt	Victim was Stepsibli ng (Stepbrot her or Stepsiste	Total
Aggravated Assault	18	16	13	212	36	165	337	79	17	32	8	30	99	109	87	212	46	16	4	1,536
Forcible Fondling	6	1	0	2	7	3	51	2	1	17	0	1	59	0	14	1	23	5	7	200
Forcible Rape	5	3	0	19	8	9	14	0	4	5	0	2	11	1	5	6	4	1	6	103
Forcible Sodomy	1	1	1	3	2	0	8	0	0	1	0	0	6	0	3	0	1	0	0	27
Incest	1	0	0	0	0	0	10	0	0	0	0	0	2	1	0	0	4	0	1	19
Intimidation	4	77	10	284	16	198	49	115	100	4	23	33	53	154	61	300	15	13	4	1,513
Kidnaping/ Abduction	1	2	0	20	0	4	19	0	5	7	0	0	3	2	0	5	0	0	0	68
Murder and Nonneglige nt Manslaugh	0	1	1	6	0	0	4	1	0	0	0	1	0	2	0	5	0	0	0	21

	Child of Intimate Partner	Estrange d Spouse	Homose xual Relations hip	Intimate Partner	Other Househo Id Member	Victim was Boyfrien d/Girlfrie nd	Victim was Child	Victim was Common -Law Spouse	Victim was Ex-Spou se	Victim was Grandchi Id	Victim was Grandpa rent	Victim was Inlaw	Victim was Other Family Member	Victim was Parent	Victim was Sibling (Brother or Sister)	Victim was Spouse	Victim was Stepchild	Victim was Steppare nt	Victim was Stepsibli ng (Stepbrot her or Stepsiste	Total
Sexual Assault With An Object	2	3	1	7	0	9	23	0	0	3	0	1	10	0	4	1	4	0	2	70
Simple Assault	58	178	84	2,182	280	1,055	502	725	203	23	49	165	504	832	568	1,935	117	96	21	9,577
Statutory Rape	1	0	0	5	0	7	1	0	0	0	0	0	4	0	1	0	2	0	1	22
Total	97	282	110	2,740	349	1,450	1,018	922	330	92	80	233	751	1,101	743	2,465	216	131	46	13,156

#### NOTE

This report lists offenses. An INCIDENT may contain more than one offense. This explains differences in domestic violence totals in various reports.

## Victim/Offender Relationship and Weapon Used During Offense

	Asphyxiati on (by Drowning, Strangula	Blunt Object (Club, Hammer,	Drugs/Na rcotics/SI eeping Pills	Fire/Incen diary Device	Firearm (Type Not Stated)	Handgun	Handgun - Automatic	Knife/Cutt ing Instrumen t (Icepick,	Motor Vehicle (When Used as	None	Other	Other Firearm	Personal Weapons (Hands, Feet,	Rifle	Rifle - Automatic	Shotgun	Shotgun - Automatic	Unknown	Total
Child of Intimate Partner	0	0	0	0	0	1	0	1	0	6	8	0	75	1	0	0	0	5	97
Estranged Spouse	0	4	0	0	0	4	0	3	4	35	10	0	138	1	0	1	0	11	211
Homosexual Relationship	0	1	0	0	0	0	0	5	1	9	6	0	75	0	0	1	0	3	101
Intimate Partner	0	22	0	1	6	17	0	64	7	300	155	0	1,875	5	0	4	0	88	2,544
Other Household Member	0	2	1	0	2	0	0	9	0	15	30	0	262	2	0	0	0	15	338
Victim was Boyfriend/Girl friend	0	9	0	0	2	9	1	20	8	142	31	1	1,001	0	0	1	0	43	1,268
Victim was Child	0	9	6	1	6	4	3	11	7	126	142	0	596	11	0	3	0	78	1,003
Victim was Common-La w Spouse	0	7	0	0	4	4	0	15	0	127	44	0	601	1	1	4	0	19	827

	Asphyxiati on (by Drowning, Strangula	Blunt Object (Club, Hammer,	Drugs/Na rcotics/SI eeping Pills	Fire/Incen diary Device	Firearm (Type Not Stated)	Handgun	Handgun - Automatic	Knife/Cutt ing Instrumen t (Icepick,	Motor Vehicle (When Used as	None	Other	Other Firearm	Personal Weapons (Hands, Feet,	Rifle	Rifle - Automatic	Shotgun	Shotgun - Automatic	Unknown	Total
Victim was Ex-Spouse	0	1	0	0	3	1	1	2	2	53	15	0	153	0	0	2	0	5	238
Victim was Grandchild	0	0	0	0	1	4	0	1	1	24	11	0	41	1	0	2	1	4	91
Victim was Grandparent	0	0	0	0	0	1	0	3	0	7	5	0	37	1	0	0	0	5	59
Victim was Inlaw	0	5	0	0	3	4	0	4	1	23	16	0	148	1	0	2	0	4	211
Victim was Other Family Member	0	8	0	1	1	7	1	21	3	84	62	0	496	0	0	1	0	40	725
Victim was Parent	0	11	0	0	1	5	2	35	0	149	69	0	677	3	0	5	0	29	986
Victim was Sibling (Brother or Sister)	0	8	0	0	2	5	1	29	2	66	51	0	503	3	0	2	0	34	706
Victim was Spouse	1	14	0	0	6	29	0	36	8	341	140	0	1,551	7	2	6	0	64	2,205
Victim was Stepchild	0	2	0	0	1	3	0	4	1	31	21	0	137	0	0	0	0	3	203
Victim was Stepparent	0	3	0	0	1	0	0	2	0	15	6	0	88	1	0	1	0	2	119
Victim was Stepsibling (Stepbrother or Stepsister)	0	0	0	0	0	0	0	3	0	6	1	0	30	0	0	0	0	2	42
Total	1	106	7	3	39	98	9	268	45	1559	823	1	8484	38	3	35	1	454	11,974

			Victim Se	x	_		Victim Race	•		Vic	tim Ethnic	ity	Vict	im Resident Sta	itus
Offense	Age Group	Male	Female	Unk	White	Black	Asian	Indian	Unk	Hispanic N	lonHisp.	Unk	Resident	NonResident	Unk
Aggravated Assault															
	'00' - Unknown	18	30	0	39	6	0	0	3	0	46	2	39	5	0
	10 and Under	158	131	5	245	32	2	0	15	2	232	58	267	19	4
	11 - 12	16	16	1	32	1	0	0	0	0	33	0	30	3	0
	13 - 14	15	16	0	26	3	0	0	2	0	25	6	29	2	0
	15	5	10	0	14	1	0	0	0	0	13	2	13	1	0
	16	8	19	0	25	2	0	0	0	0	24	3	27	0	0
	17	7	13	0	19	0	0	0	1	0	17	2	18	2	0
	18	15	19	0	29	5	0	0	0	0	32	1	28	4	0
	19	10	20	0	27	3	0	0	0	0	28	2	26	3	0
	20	3	28	0	29	1	0	0	1	0	26	5	28	2	0
	21	6	30	0	31	5	0	0	0	0	34	1	29	7	0
	22	6	33	0	37	2	0	0	0	0	33	4	33	5	0
	23	6	22	0	28	0	0	0	0	0	26	2	25	1	0
	24	15	25	0	35	4	0	0	1	0	36	3	34	5	0
	25 - 29	39	130	0	147	15	1	0	6	1	147	19	149	17	0
	30 - 34	47	105	0	140	9	0	0	3	1	136	15	137	10	0
	35 - 39	39	105	0	135	9	0	0	0	0	138	6	133	8	0
	40 - 44	52	65	0	104	11	0	0	2	0	110	6	106	6	1
	45 - 49	39	67	0	97	9	0	0	0	0	97	7	97	7	0
	50 - 54	39	32	0	63	7	1	0	0	0	64	6	66	4	1
	55 - 59	12	23	0	31	3	0	0	1	0	35	0	32	2	0
	60 - 64	3	8	0	11	0	0	0	0	0	11	0	10	1	0
	65 and Over	9	21	0	30	0	0	0	0	0	28	1	29	0	0
Forcible Fondling															
	'00' - Unknown	0	2	0	1	0	0	0	1	0	1	1	1	0	1
	10 and Under	49	91	0	134	5	0	0	1	0	125	15	107	20	0
	11 - 12	0	15	0	14	0	0	1	0	0	14	1	14	1	0
	13 - 14	4	10	0	12	2	0	0	0	0	14	0	12	2	0
	15	1	12	0	13	0	0	0	0	0	11	1	9	3	0
	16	0	6	0	6	0	0	0	0	0	4	2	3	2	0
	17	0	2	0	2	0	0	0	0	0	2	0	2	0	0
	18	0	3	0	3	0	0	0	0	0	3	0	2	1	0
	19	0	2	0	2	0	0	0	0	0	1	1	2	0	0
	21	0	1	0	0	1	0	0	0	0	1	0	1	0	0
	22	0	2	0	2	0	0	0	0	0	1	1	2	0	0
	23	0	1	0	1	0	0	0	0	0	1	0	1	0	0

			Victim Se	X	_	,	Victim Race	€		Vi	ictim Ethnic	city	Vict	im Resident Sta	itus
Offense	Age Group	Male	Female	Unk	White	Black	Asian	Indian	Unk	Hispanic	NonHisp.	Unk	Resident	NonResident	Unk
	25 - 29	0	5	0	5	0	0	0	0	0	5	0	4	0	0
	30 - 34	0	2	0	2	0	0	0	0	0	2	0	1	1	0
	35 - 39	0	2	0	2	0	0	0	0	0	2	0	2	0	0
	55 - 59	0	1	0	1	0	0	0	0	0	1	0	1	0	0
	65 and Over	0	1	0	1	0	0	0	0	0	1	0	1	0	0
Forcible Rape															
	'00' - Unknown	0	3	0	1	0	0	0	2	0	0	3	3	0	0
	10 and Under	0	27	0	22	3	0	0	2	0	24	3	20	5	1
	11 - 12	0	7	0	7	0	0	0	0	1	4	2	6	0	0
	13 - 14	0	14	0	14	0	0	0	0	0	12	2	14	0	0
	15	1	5	0	6	0	0	0	0	0	5	1	4	2	0
	16	0	3	0	3	0	0	0	0	0	3	0	3	0	0
	17	0	4	0	2	2	0	0	0	0	4	0	4	0	0
	18	0	3	0	3	0	0	0	0	0	3	0	2	0	0
	19	0	1	0	1	0	0	0	0	0	1	0	1	0	0
	22	0	2	0	2	0	0	0	0	0	2	0	2	0	0
	23	0	4	0	4	0	0	0	0	0	4	0	2	1	0
	24	0	3	0	3	0	0	0	0	0	3	0	3	0	0
	25 - 29	0	7	0	7	0	0	0	0	0	6	1	7	0	0
	30 - 34	0	9	0	9	0	0	0	0	0	8	1	8	0	0
	35 - 39	0	7	0	6	1	0	0	0	0	7	0	5	1	0
	40 - 44	0	3	0	2	0	0	0	1	0	2	1	3	0	0
	45 - 49	0	2	0	2	0	0	0	0	0	2	0	1	0	0
	50 - 54	0	1	0	1	0	0	0	0	0	1	0	1	0	0
Forcible Sodomy															
-	'00' - Unknown	0	1	0	1	0	0	0	0	0	1	0	0	1	0
	10 and Under	17	5	0	20	1	0	0	1	1	18	3	15	6	1
	13 - 14	1	1	0	2	0	0	0	0	0	2	0	1	1	0
	15	0	1	0	1	0	0	0	0	0	1	0	0	1	0
	16	0	1	0	1	0	0	0	0	0	1	0	0	1	0
	45 - 49	0	1	0	1	0	0	0	0	0	1	0	1	0	0
Incest															
	10 and Under	5	1	0	4	0	2	0	0	0	5	1	4	2	0
	11 - 12	0	5	0	5	0	0	0	0	0	4	1	3	0	0
	13 - 14	1	1	0	2	0	0	0	0	0	2	0	1	1	0
	15	0	2	0	2	0	0	0	0	0	2	0	2	0	0
	16	0	1	0	1	0	0	0	0	0	1	0	1	0	0

			Victim Se	x	_	,	Victim Race	•		v	ictim Ethnic	city	Vict	im Resident Sta	atus
Offense	Age Group	Male	Female	Unk	White	Black	Asian	Indian	Unk	Hispanic	NonHisp.	Unk	Resident	NonResident	Unk
	18	0	1	0	1	0	0	0	0	0	1	0			
	25 - 29	0	2	0	2	0	0	0	0	0	2	0	2	0	0
	30 - 34	0	1	0	1	0	0	0	0	0	1	0	1	0	0
Intimidation															
	'00' - Unknown	14	31	0	38	2	0	0	5	0	36	9	38	5	1
	10 and Under	5	8	0	13	0	0	0	0	1	12	0	13	0	0
	11 - 12	3	3	0	6	0	0	0	0	0	6	0	6	0	0
	13 - 14	4	6	0	8	2	0	0	0	0	9	1	8	2	0
	15	3	2	0	5	0	0	0	0	0	5	0	5	0	0
	16	2	10	1	12	Ō	0	0	1	0	11	2	10	2	1
	17	0	15	0	15	0	0	0	0	0	13	2	12	3	0
	18	6	30	0	35	1	0	0	0	0	35	1	29	7	0
	19	1	25	0	25	1	0	0	0	0	23	3	25	1	0
	20	4	41	0	40	4	1	0	0	0	45	0	39	5	0
	21	9	39	Ö	44	2	0	0	2	Ō	39	9	46	2	0
	22	8	31	0	33	6	0	0	0	0	36	3	35	4	0
	23	8	45	0	48	5	0	0	0	0	52	1	50	2	0
	24	9	36	0	38	5	0	0	2	0	42	3	40	2	2
	25 - 29	46	197	0	233	8	0	0	2	Ō	230	13	230	12	0
	30 - 34	37	166	0	197	6	0	0	0	2	185	15	182	16	1
	35 - 39	36	142	Ö	161	14	0	0	3	0	167	11	168	6	1
	40 - 44	31	147	0	160	13	1	0	4	1	163	14	164	8	3
	45 - 49	24	72	Ö	87	7	0	0	2	0	91	5	87	6	2
	50 - 54	28	68	0	91	5	0	0	0	Ō	90	6	95	1	0
	55 - 59	20	32	0	48	4	0	0	0	0	51	1	50	2	0
	60 - 64	10	19	0	24	4	0	0	1	0	28	1	26	1	2
	65 and Over	19	28	0	45	0	0	0	2	0	42	5	45	1	1
Kidnaping/Abduction		_	_	-		-						_			
Thanaphig, to addition	'00' - Unknown	2	0	0	2	0	0	0	0	0	1	1	1	1	0
	10 and Under	10	9	0	15	4	0	0	0	0	19	0	15	3	0
	11 - 12	2	0	0	2	0	0	0	0	0	2	0	10	1	0
	13 - 14	1	1	0	2	0	0	0	0	0	2	0	2	0	0
	15 - 14	1	1	0	2	0	0	0	0	0	2	0	2	0	0
	16	0	1	0	1	0	0	0	0	0	1	0	2	U	U
	17	0	1	0	1	0	0	0	0	0	1	0	1	0	0
	20	1	3	0	4	0	0	0	0	0	3	1	4	0	0
	22	0	1	0	1	0	0	0	0	0	1	0	1	0	0
	44	U	1	U		U	U	U	U	U	1	U	ı	U	U

		Victim Se	x	_	,	Victim Race	•		v	ictim Ethnic	city	Vict	im Resident Sta	itus
Offense Age	Group Male	Female	Unk	White	Black	Asian	Indian	Unk	Hispanic	NonHisp.	Unk	Resident	NonResident	Unk
23	0	3	0	3	0	0	0	0	0	2	1	2	0	0
24	0	2	0	2	0	0	0	0	0	2	0	1	1	0
25 - 2	29 2	4	0	6	0	0	0	0	0	6	0	4	1	0
30 - 3		5	0	7	0	0	0	0	0	7	0	6	1	0
35 - 3		6	0	6	1	0	0	0	0	6	1	6	1	0
40 - 4	<b>14</b> 0	2	0	2	0	0	0	0	0	2	0	2	0	0
45 - 4		1	0	2	0	0	0	0	0	2	0	2	0	0
50 - 5	<b>54</b> 0	2	0	1	1	0	0	0	0	2	0	1	0	0
55 - 5	<b>59</b> 1	0	0	1	0	0	0	0	0	1	0	1	0	0
60 - 6	<b>64</b> 0	1	0	1	0	0	0	0	0	1	0	1	0	0
65 ar	nd Over 0	1	0	1	0	0	0	0	0	1	0	1	0	0
Murder and Nonnegligent Mansla	aughter													
	- Unknown 0	1	0	1	0	0	0	0	0	1	0	1	0	0
10 ar	nd Under 0	1	0	1	0	0	0	0	0	1	0	1	0	0
22	1	1	0	2	0	0	0	0	0	2	0	1	0	0
25 - 2	<b>29</b> 1	1	0	2	0	0	0	0	0	2	0	2	0	0
30 - 3	<b>34</b> 1	0	0	0	1	0	0	0	0	1	0	1	0	0
35 - 3	39 2	2	0	3	1	0	0	0	0	4	0	4	0	0
40 - 4	<b>14</b> 0	1	0	1	0	0	0	0	0	1	0	0	1	0
45 - 4		2	0	3	0	0	0	0	0	3	0	3	0	0
50 - 5		2	0	1	1	0	0	0	0	2	0	2	0	0
55 - 5		0	0	1	0	0	0	0	0	1	0	0	1	0
	nd Over 1	2	0	1	2	0	0	0	0	2	1	3	0	0
Sexual Assault With An Object														
'00' -	- Unknown 0	1	0	1	0	0	0	0	0	1	0	1	0	0
	nd Under 7	23	0	29	0	1	0	0	1	27	2	26	2	0
11 - 1		4	0	7	0	0	0	0	0	6	1	7	0	0
13 - 1	14 0	8	0	8	0	0	0	0	0	4	4	5	2	1
15	0	3	0	3	0	0	0	0	0	3	0	2	1	0
16	0	6	0	5	0	0	0	1	0	5	1	4	1	1
18	1	1	0	2	0	0	0	0	0	2	0	1	1	0
21	0	1	0	0	1	0	0	0	0	1	0	1	0	0
22	0	1	0	1	0	0	0	0	0	1	0	1	0	0
25 - 2		7	0	7	0	0	0	0	0	7	0	6	1	0
30 - 3		2	0	2	1	0	0	0	0	3	0	2	1	0
35 - 3	<b>39</b> 0	6	0	6	0	0	0	0	0	6	0	5	1	0
Simple Assault														

# Victim Offense/Age and Characteristics 2009 Domestic Violence

			Victim Sex	<b>(</b>	_	,	Victim Race	e		v	ictim Ethnic	ity	Vict	im Resident Sta	tus
Offense	Age Group	Male	Female	Unk	White	Black	Asian	Indian	Unk	Hispanic	NonHisp.	Unk	Resident	NonResident	Unk
	'00' - Unknown	33	98	3	116	11	0	0	7	0	100	34	117	4	2
	10 and Under	79	65	3	132	10	0	0	5	3	128	16	114	16	3
	11 - 12	30	36	2	60	5	0	0	3	1	57	10	55	4	3
	13 - 14	57	53	0	103	5	1	0	1	0	102	8	94	7	0
	15	38	68	2	96	10	0	0	2	0	95	13	94	3	1
	16	46	91	1	127	9	0	0	2	0	123	15	118	9	1
	17	50	112	1	148	14	0	0	1	1	150	12	138	12	5
	18	43	179	0	204	16	0	0	2	1	190	31	191	16	0
	19	49	255	0	262	37	1	1	3	0	272	32	249	21	2
	20	76	268	0	291	42	5	0	6	2	296	46	277	35	3
	21	61	266	0	283	33	2	2	7	3	270	53	282	17	3
	22	63	259	0	293	27	0	0	2	1	290	30	261	25	1
	23	49	228	0	248	24	0	0	5	0	241	35	221	23	0
	24	63	254	0	285	27	0	0	5	1	272	44	255	28	3
	25 - 29	340	1,250	0	1,459	115	2	1	13	10	1,394	186	1,323	112	7
	30 - 34	300	973	0	1,166	86	4	2	15	7	1,103	163	1,070	80	4
	35 - 39	260	877	1	1,053	73	6	0	6	10	997	131	953	79	2
	40 - 44	235	678	0	853	50	3	0	7	4	806	103	790	41	4
	45 - 49	228	478	1	641	60	1	1	4	1	630	76	627	25	6
	50 - 54	153	297	1	420	28	0	0	3	1	402	48	386	19	1
	55 - 59	107	157	0	242	19	0	0	3	0	232	32	230	12	3
	60 - 64	45	77	0	114	8	Ō	0	0	0	107	15	106	5	0
	65 and Over	70	120	0	182	8	0	0	0	0	160	30	169	6	1
Statutory Rape	00 u.i.u 0 10.	. •	0	· ·		· ·	· ·	ŭ	Ü	ŭ		00		· ·	•
	'00' - Unknown	0	1	0	1	0	0	0	0	0	1	0	1	0	0
	10 and Under	0	2	0	2	0	0	0	0	0	2	0	2	0	0
	11 - 12	0	2	0	0	0	0	0	2	0	0	2	0	0	2
	13 - 14	0	9	0	9	0	0	0	0	0	9	0	8	0	0
	15	2	5	0	7	0	0	0	0	0	7	0	6	1	0
	16	0	1	0	1	0	0	0	0	0	1	0	1	0	0
	Total	3,494	9,727	22	12,067	962	34	8	172	57	11,691	1,475	11,344	875	82

NOTE

This report lists offenses. An INCIDENT may contain more than one offense. This explains difference in domestic violence totals in various reports.

#### **Domestic Violence**

						Exter Abus			Ac	tion Taken			
	Total Investi- gations	Is the Complainant the Victim?	Repeat Complainants	How many previous calls?	Simple Assaults	Aggra- vated Assaults	Homicides	Other	Arrest	Refferal	Other	Average Response Time in minutes	Total Time Involved in hours
Barbour County													
Barbour Co SO	11	14	5	15	13	0	0	1	2	3	9	16	979
Belington PD	3	1	0	0	0	3	0	0	3	0	0	1	2
Philippi PD	10	11	2	8	13	0	0	2	14	4	3	5	41
Philippi SP	20	29	6	19	16	11	0	9	12	6	20	30	63
TOTAL for Barbour County	44	55	13	42	42	14	o	12	31	13	32	19	1,085
Berkeley County	ì												
Berkeley Co SO	312	270	121	247	460	23	0	41	343	38	159	17	939
Martinsburg PD	169	185	85	202	161	24	0	33	163	1	54	3	269
Martinsburg SP	198	224	99	198	145	29	1	83	153	19	92	14	480
TOTAL for Berkeley County	679	679	305	647	766	76	1	157	659	58	305	13	1,688
Boone County													
Boone Co SO	24	25	0	1	8	16	0	1	9	15	1	19	52

						Exten Abus			Ad	ction Taken			
	Total Investi- gations	Is the Complainant the Victim?	Repeat Complainants	How many previous calls?	Simple Assaults	Aggra- vated Assaults	Homicides	Other	Arrest	Refferal	Other	Average Response Time in minutes	Total Time Involved in hours
Madison SP	57	58	19	59	34	8	0	24	28	12	26	17	96
Whitesville SP	17	21	5	5	13	11	0	1	13	0	12	32	62
TOTAL for Boone County	98	104	24	65	55	35	o	26	50	27	39	20	210
Braxton County	ì												
Braxton Co SO	12	14	0	0	0	11	0	4	14	0	1	11	74
Sutton SP	23	23	8	22	17	8	1	13	22	2	15	19	229
TOTAL for Braxton County	35	37	8	22	17	19	1	17	36	2	16	16	303
<b>Brooke County</b>													
Brooke Co SO	33	34	13	29	23	3	0	8	15	3	18	14	27
Follansbee PD	7	6	0	0	5	2	0	1	7	0	1	3	10
Wellsburg PD	24	33	16	7	18	1	0	14	13	11	9	14	25
Wellsburg SP	11	8	1	11	4	1	0	6	4	0	7	26	18
TOTAL for Brooke County	75	81	30	47	50	7	o	29	39	14	35	15	80
CABELL County	ì												
Cabell CO SO	210	220	20	20	236	9	0	60	128	2	179	28	419
Barboursville PD	30	44	19	19	43	0	0	3	19	43	20	57	81
Huntington PD	431	488	12	50	459	13	1	17	227	11	252	23	781
Milton PD	7	7	0	7	4	2	0	1	5	2	0	2	15

						Exten Abus			Ac	tion Taken			
	Total Investi- gations	Is the Complainant the Victim?	Repeat Complainants	How many previous calls?	Simple Assaults	Aggra- vated Assaults	Homicides	Other	Arrest	Refferal	Other	Average Response Time in minutes	Total Time Involved in hours
Marshall Univ Police	5	4	0	0	1	0	0	5	0	1	5	2	219
Huntington SP	68	55	27	88	58	3	0	10	31	22	18	9	80
TOTAL for Cabell County	751	818	78	184	801	27	1	96	410	81	474	24	1,595
Calhoun County													
Grantsville SP	21	23	10	16	19	3	0	2	9	13	2	26	229
TOTAL for Calhoun County	21	23	10	16	19	3	0	2	9	13	2	26	229
Clay County													
Clay SP	29	21	8	13	22	2	0	6	7	7	16	21	71
TOTAL for Clay County	29	21	8	13	22	2	0	6	7	7	16	21	71
Doddridge County													
Doddridge Co SO	7	7	0	7	3	0	0	4	0	7	0	2	15
West Union PD	2	2	0	0	0	0	0	2	0	2	0	8	120
West Union SP	17	23	9	10	10	1	0	12	8	14	3	21	146
TOTAL for Doddridge County	26	32	9	17	13	1	o	18	8	23	3	15	281
Fayette County													
Fayette Co SO	153	147	24	39	135	18	0	40	80	6	107	22	295
Montgomery PD	5	3	1	1	5	0	0	0	5	0	0	5	219
Oak Hill PD	46	59	4	2	42	5	1	11	36	1	22	7	75
Gauley Bridge SP	5	3	1	2	8	0	0	0	2	6	0	20	32

						Exten Abus			Ac	ction Taken			
	Total Investi- gations	Is the Complainant the Victim?	Repeat Complainants	How many previous calls?	Simple Assaults	Aggra- vated Assaults	Homicides	Other	Arrest	Refferal	Other	Average Response Time in minutes	Total Time Involved in hours
Oak Hill SP	14	13	3	17	11	3	0	0	1	4	9	19	55
TOTAL for Fayette County	223	225	33	61	201	26	1	51	124	17	138	18	676
Gilmer County	]												
Gilmer Co SO	5	2	3	6	1	2	0	2	0	2	3	62	219
Glenville PD	1	1	0	0	1	0	0	0	0	0	1	2	1
Glenville SP	40	55	17	44	13	26	0	30	12	22	35	30	174
TOTAL for Gilmer County	46	58	20	50	15	28	0	32	12	24	39	33	394
Grant County													
Grant Co SO	28	23	0	0	19	7	0	7	27	0	6	12	1,249
Petersburg SP	31	29	11	28	26	5	0	11	22	6	14	30	80
TOTAL for Grant County	59	52	11	28	45	12	0	18	49	6	20	21	1,329
Greenbrier County	ī												
Greenbrier Co SO	54	54	6	10	50	5	0	5	30	1	29	13	7,375
Lewisburg PD	8	4	1	2	6	0	0	2	5	3	4	3	84
Ronceverte PD	3	2	1	2	2	0	0	1	1	0	2	4	36
White Sulphur Springs PD	7	8	3	6	8	0	0	1	9	0	0	5	68
Lewisburg SP	30	26	6	8	23	2	0	5	5	13	12	13	44
Rainelle SP	8	7	2	11	6	1	0	1	3	0	5	10	15

						Exter Abus			Ad	ction Taken			
	Total Investi- gations	Is the Complainant the Victim?	Repeat Complainants	How many previous calls?	Simple Assaults	Aggra- vated Assaults	Homicides	Other	Arrest	Refferal	Other	Average Response Time in minutes	Total Time Involved in hours
TOTAL for Greenbrier County	110	101	19	39	95	8	o	15	53	17	52	11	7,622
Hampshire County	1												
Hampshire Co SO	65	76	35	71	66	14	0	9	64	6	19	22	8,015
Romney SP	62	93	32	47	71	2	0	33	57	14	35	21	233
TOTAL for Hampshire County	127	169	67	118	137	16	0	42	121	20	54	21	8,248
Hancock County	1												
Hancock Co SO	22	25	10	10	19	0	0	6	11	3	15	12	29
Weirton PD	97	103	32	73	90	6	0	7	36	39	38	23	72
New Cumberland SP	7	2	0	0	1	2	0	4	3	0	4	15	29
TOTAL for Hancock County	126	130	42	83	110	8	o	17	50	42	57	20	130
Hardy County	1												
Hardy Co SO	19	26	0	0	20	8	0	0	28	0	0	3	29
Moorefield PD	24	23	11	16	22	1	1	6	19	4	7	5	73
Moorefield SP	39	60	22	15	105	9	0	20	44	19	71	113	266
TOTAL for Hardy County	80	109	33	31	147	18	1	26	91	23	78	57	368
Harrison County	1												
Harrison Co SO	130	102	44	149	115	37	1	28	81	77	23	17	348
Bridgeport PD	31	29	11	14	23	9	0	5	18	0	19	18	6

1,238

Clarksburg PD

						Exten Abus			Ac	tion Taken			
	Total Investi- gations	Is the Complainant the Victim?	t Repeat Complainants	How many previous calls?	Simple Assaults	Aggra- vated Assaults	Homicides	Other	Arrest	Refferal	Other	Average Response Time in minutes	Total Time Involved in hours
Salem PD	8	6	3	8	5	3	0	0	3	1	4	5	19
Shinnston PD	14	13	3	17	5	4	0	5	7	4	3	2	1,367
Stonewood PD	2	2	0	2	2	0	0	0	0	2	0	2	4
Nutter Fort PD	13	12	4	10	6	7	0	2	0	5	10	2	426
Lumberport PD	2	2	1	2	1	0	0	1	1	1	0	2	5
Bridgeport SP	55	58	18	79	77	5	0	7	30	21	38	23	182
TOTAL for Harrison County	557	524	271	845	561	162	1	96	358	114	348	11	3,595
Jackson County	ì												
Jackson Co SO	32	24	4	20	33	3	0	0	35	0	1	5	1,058
Ravenswood PD	18	16	8	39	12	4	0	3	19	0	0	2	75
Ripley PD	13	14	0	0	13	1	0	1	11	1	3	0	0
Ripley SP	17	17	2	8	9	1	0	11	14	4	11	30	2,830
TOTAL for Jackson County	80	71	14	67	67	9	0	15	79	5	15	9	3,963
Jefferson County	ì												
Jefferson Co SO	100	102	0	0	79	17	0	15	43	0	68	34	5,295
Charles Town PD	27	24	29	4	29	2	0	0	14	0	17	1,575	3
Shepherdstown PD	2	2	1	1	2	0	0	0	1	0	1	3	5
Ranson PD	44	45	2	1	37	0	0	10	13	6	28	1,210	53

						Exter Abus			Ac	tion Taken			
	Total Investi- gations	Is the Complainant the Victim?	Repeat Complainants	How many previous calls?	Simple Assaults	Aggra- vated Assaults	Homicides	Other	Arrest	Refferal	Other	Average Response Time in minutes	Total Time Involved in hours
Harpers Ferry PD	11	11	7	1	10	0	0	2	4	5	3	3	15
Shepherd University	1	1	0	0	1	0	0	0	0	1	0	1	15
Kearneysville SP	51	49	30	99	36	8	0	11	28	5	26	10	136
TOTAL for Jefferson County	236	234	69	106	194	27	0	38	103	17	143	423	5,522
Kanawha County													
Kanawha Co SO	1,361	1,346	547	961	1,664	220	7	275	662	480	1,036	21	16,513
Charleston PD	796	990	340	691	914	197	1	267	625	308	450	10	81,629
Dunbar PD	71	107	15	26	122	5	0	14	71	35	35	4	749
Nitro PD	48	61	6	7	57	7	0	4	27	36	5	7	37
St Albans PD	79	92	39	129	76	28	0	20	59	23	42	5	3,391
South Charleston PD	106	105	16	70	105	22	0	24	41	63	49	7	1,404
WV STATE UNIVERSITY	4	2	1	2	3	0	0	1	3	1	0	4	8
Quincy SP	59	57	68	94	43	7	1	17	39	10	21	12	128
So Charleston SP	125	137	56	198	121	9	0	47	94	31	78	18	228
TOTAL for Kanawha County	2,649	2,897	1,088	2,178	3,105	495	9	669	1,621	987	1,716	15	104,087
Lewis County	]												
Lewis Co SO	20	16	2	12	12	6	0	2	20	0	0	14	316
Weston PD	13	0	3	4	12	0	0	2	12	0	2	2	56

						Exter Abus			Ad	ction Taken			
	Total Investi- gations	Is the Complainant the Victim?	Repeat Complainants	How many previous calls?	Simple Assaults	Aggra- vated Assaults	Homicides	Other	Arrest	Refferal	Other	Average Response Time in minutes	Total Time Involved in hours
Weston SP	26	32	17	71	37	7	0	8	37	11	4	22	120
TOTAL for Lewis County	59	48	22	87	61	13	О	12	69	11	6	15	492
Lincoln County	ì												
Hamlin PD	1	1	0	0	0	1	0	0	1	0	0	0	0
Hamlin SP	125	135	53	125	103	18	1	35	98	23	54	21	215
TOTAL for Lincoln County	126	136	53	125	103	19	1	35	99	23	54	20	215
Logan County	1												
Logan Co SO	58	57	23	47	42	10	0	14	37	19	10	12	78
Logan PD	63	57	0	71	41	7	0	23	39	1	31	7	2,190
Chapmanville PD	7	3	0	7	5	1	0	1	5	0	2	5	380
Logan SP	210	290	66	275	201	60	0	81	177	35	136	21	473
TOTAL for Logan County	338	407	89	400	289	78	o	119	258	55	179	16	3,121
Marion County	ì .												
Marion Co SO	45	46	66	235	28	41	0	24	58	0	35	220	484
Fairmont PD	143	242	62	56	173	8	0	61	136	37	81	9	511
Mannington PD	1	1	1	2	1	0	0	0	1	0	0	3	60
Fairmont Campus Police	1	1	0	0	1	0	0	0	1	0	0	1	0
Fairmont SP	39	30	17	35	29	9	0	13	10	14	27	19	125

						Exter Abus			Ac	tion Taken			
	Total Investi- gations	Is the Complainant the Victim?	Repeat Complainants	How many previous calls?	Simple Assaults	Aggra- vated Assaults	Homicides	Other	Arrest	Refferal	Other	Average Response Time in minutes	Total Time Involved in hours
TOTAL for Marion County	229	320	146	328	232	58	o	98	206	51	143	52	1,180
Marshall County	ì												
Marshall Co SO	128	129	21	37	129	10	0	27	66	2	98	14	238
Benwood PD	10	4	5	10	15	0	0	2	14	0	3	6	66
Glen Dale PD	2	2	0	0	2	0	0	0	2	0	0	1	0
Moundsville PD	73	83	27	50	78	12	0	7	58	23	16	3	122
Moundsville SP	9	6	3	7	6	0	0	6	2	0	10	11	93
TOTAL for Marshall County	222	224	56	104	230	22	0	42	142	25	127	10	519
Mason County	1												
Mason Co SO	28	22	2	13	19	2	0	7	18	0	10	12	28
Point Pleasant PD	35	34	6	16	25	7	0	4	16	4	16	3	31
New Haven PD	4	4	0	0	3	0	0	1	2	0	2	0	0
Point Pleasant SP	15	11	4	6	6	1	1	9	12	1	4	6	349
TOTAL for Mason County	82	71	12	35	53	10	1	21	48	5	32	6	408

McDowell County

Mc Dowell Co SO

Welch PD

Welch SP

2,215

		is the				Exter Abus			Ac	tion Taken			
	Total Investi- gations	Is the Complainant the Victim?	Repeat Complainants	How many previous calls?	Simple Assaults	Aggra- vated Assaults	Homicides	Other	Arrest	Refferal	Other	Average Response Time in minutes	Total Time Involved in hours
TOTAL for McDowell County	136	142	27	85	66	24	o	58	104	31	13	23	2,452
Mercer County	ì i												
Mercer Co SO	217	245	76	174	216	31	0	72	142	166	11	17	388
Bluefield PD	95	153	27	62	135	85	0	94	281	1	32	9	624
Princeton PD	66	67	24	60	62	11	1	24	33	11	56	20	10
Princeton SP	124	127	60	231	121	26	0	21	130	22	52	18	327
Turnpike - Mercer	1	1	0	0	0	0	0	1	1	0	0	33	2
TOTAL for Mercer County	503	593	187	527	534	153	1	212	587	200	151	16	1,351
Mineral County													
Mineral Co SO	54	43	1	79	5	55	1	17	62	4	12	27	2,574
Keyser PD	26	25	1	39	28	4	0	7	31	8	0	7	2,400
Keyser SP	89	122	37	69	94	11	0	26	47	11	73	33	348
TOTAL for Mineral County	169	190	39	187	127	70	1	50	140	23	85	27	5,322
Mingo County	ì .												
Mingo Co SO	56	62	35	104	51	2	1	9	63	0	0	30	254
Williamson PD	18	19	2	2	16	2	0	1	14	1	4	11	1,095
Williamson SP	59	78	19	64	63	7	0	32	69	7	26	32	116

Gilbert SP

Extent of Abuse

**Action Taken** 

						Abus	е						
	Total Investi- gations	Is the Complainant the Victim?	t Repeat Complainants	How many previous calls?	Simple Assaults	Aggra- vated Assaults	Homicides	Other	Arrest	Refferal	Other	Average Response Time in minutes	Total Time Involved in hours
TOTAL for Mingo County	166	189	64	189	152	19	1	49	165	8	48	26	1,510
Monongalia County	i I												
Monongalia Co SO	66	74	58	200	45	32	0	15	45	3	44	23	160
Morgantown PD	69	60	45	74	24	51	0	11	35	1	50	5	43
Westover PD	9	3	8	35	8	1	0	0	8	0	1	2	13
WV UNIVERSITY - POLICE	9	4	10	10	8	4	0	2	8	0	6	11	17
Granville PD	12	9	10	27	1	11	0	3	7	2	8	2	9
Morgantown SP	73	74	25	70	76	7	0	11	38	12	44	14	123
TOTAL for Monongalia County	238	224	156	416	162	106	0	42	141	18	153	13	365
Monroe County	ì i												
Monroe Co SO	20	16	2	2	19	2	0	0	13	2	10	12	87
Union SP	30	28	3	21	5	2	0	24	23	2	6	16	89
<b>TOTAL for Monroe County</b>	50	44	5	23	24	4	0	24	36	4	16	14	176
Morgan County	ī												
Morgan Co SO	30	24	1	10	26	0	0	5	21	2	10	79	146
Berkeley Springs SP	36	35	13	42	25	5	0	11	8	22	11	16	109
TOTAL for Morgan County	66	59	14	52	51	5	О	16	29	24	21	44	255
Nicholas County													
Nicholas Co SO	267	299	150	459	196	19	1	212	226	93	109	24	588

					Extent of Abuse				Ac	tion Taken			
	Total Investi- gations	Is the Complainant the Victim?	Repeat Complainants	How many previous calls?	Simple Assaults	Aggra- vated Assaults	Homicides	Other	Arrest	Refferal	Other	Average Response Time in minutes	Total Time Involved in hours
Summersville PD	37	37	1	1	35	4	0	4	36	0	7	5	121
Richwood SP	12	10	3	3	20	18	0	15	38	12	3	107	103
Summersville SP	21	20	5	6	12	0	0	17	7	11	11	13	79
TOTAL for Nicholas County	337	366	159	469	263	41	1	248	307	116	130	24	891
Ohio County	7												
Ohio Co SO	48	33	24	57	6	43	0	10	30	6	23	70	449
Wheeling PD	296	385	48	172	323	46	0	145	199	33	286	203	1,013
Wheeling SP	11	8	2	3	5	2	0	4	1	1	9	8	20
TOTAL for Ohio County	355	426	74	232	334	91	o	159	230	40	318	179	1,482
Pendleton County	1												
Franklin SP	25	27	7	12	13	1	0	20	23	4	7	10	145
TOTAL for Pendleton County	25	27	7	12	13	1	0	20	23	4	7	10	145
Pleasants County	1												
Pleasants Co SO	3	3	0	0	2	1	0	0	3	0	0	13	8
St Marys SP	8	6	2	3	5	0	0	3	1	3	4	8	12
TOTAL for Pleasants County	11	9	2	3	7	1	0	3	4	3	4	10	20
Pocahontas County	1												
Pocahontas Co SO	12	7	4	4	10	1	0	2	13	1	1	12	32

			Extent of Abuse							ction Taken			
	Total Investi- gations	Is the Complainant the Victim?	Repeat Complainants	How many previous calls?	Simple Assaults	Aggra- vated Assaults	Homicides	Other	Arrest	Refferal	Other	Average Response Time in minutes	Total Time Involved in hours
Marlinton SP	41	34	11	19	26	9	0	10	13	2	30	20	147
TOTAL for Pocahontas County	53	41	15	23	36	10	0	12	26	3	31	19	179
Preston County	]												
Preston Co SO	73	51	58	216	13	68	0	18	28	23	48	67	65
Kingwood SP	46	45	21	74	41	3	0	19	38	20	25	17	200
TOTAL for Preston County	119	96	79	290	54	71	o	37	66	43	73	48	265
Putnam County	ì .												
Putnam Co SO	216	231	97	627	201	8	0	50	85	69	105	6	259
Hurricane PD	31	33	1	39	20	3	0	14	10	20	7	6	1,280
Winfield PD	2	2	1	2	1	1	0	0	0	0	2	10	45
Winfield SP	61	72	29	50	51	8	0	39	60	22	16	13	238
TOTAL for Putnam County	310	338	128	718	273	20	o	103	155	111	130	7	1,822
Raleigh County													
Raleigh Co SO	313	368	147	292	282	73	2	175	158	292	82	27	6,067
Beckley PD	356	424	99	256	402	19	2	110	140	131	262	10	14,552
Beckley SP	42	33	6	26	30	10	0	11	22	9	20	11	86
Turnpike - Raleigh	2	2	0	0	1	0	0	1	2	0	0	13	4
BCI - Beckley	2	1	0	0	1	4	0	0	5	0	0	70	10

Extent of Abuse

**Action Taken** 

						Abusi	<del>.</del>						
	Total Investi- gations	Is the Complainant the Victim?	Repeat Complainants	How many previous calls?	Simple Assaults	Aggra- vated Assaults	Homicides	Other	Arrest	Refferal	Other	Average Response Time in minutes	Total Time Involved in hours
TOTAL for RALEIGH County	715	828	252	574	716	106	4	297	327	432	364	18	20,719
Randolph County	ì i												
Randolph Co SO	22	14	3	23	15	6	0	2	16	3	4	5	583
Elkins PD	38	42	14	19	36	4	0	3	24	15	4	3	321
Elkins SP	71	77	28	59	48	24	0	21	64	22	35	14	170
TOTAL for Randolph County	131	133	45	101	99	34	o	26	104	40	43	9	1,074
Ritchie County	ì i												
Ritchie Co SO	18	15	9	13	10	16	0	6	22	3	13	21	302
Harrisville PD	2	1	0	0	1	1	0	0	0	0	2	2	8
Harrisville SP	41	34	13	37	32	4	0	6	24	12	6	17	105
TOTAL for Ritchie County	61	50	22	50	43	21	0	12	46	15	21	18	415
Roane County	1												
Roane Co SO	11	13	1	1	9	1	0	3	10	0	3	20	26
Spencer PD	20	20	8	49	17	3	0	5	22	0	3	8	1,503
Spencer SP	28	24	8	24	23	1	0	5	21	3	5	20	64
TOTAL for Roane County	59	57	17	74	49	5	О	13	53	3	11	16	1,593
Summers County	ī												
Summers Co SO	29	23	0	6	20	2	0	7	12	0	17	12	479
Hinton PD	20	18	3	10	17	1	0	2	13	0	7	108	693

		_				Abus			A	ction Taken	ı		
	Total Investi- gations	Is the Complainant the Victim?	t Repeat Complainants	How many previous calls?	Simple Assaults	Aggra- vated Assaults	Homicides	Other	Arrest	Refferal	Other	Average Response Time in minutes	Total Time Involved in hours
Hinton SP	12	12	4	12	6	2	0	6	8	2	4	17	47
TOTAL for Summers County	61	53	7	28	43	5	0	15	33	2	28	45	1,219
Taylor County	1												
Taylor Co SO	1	1	0	1	1	0	0	0	0	1	0	2	2
Grafton PD	12	12	0	12	9	2	0	1	2	10	0	2	26
Grafton SP	7	7	0	0	5	4	0	2	2	2	7	14	16
TOTAL for Taylor County	20	20	0	13	15	6	0	3	4	13	7	6	44
Tucker County	1												
Tucker Co SO	1	1	0	0	1	0	0	0	1	0	0	1,305	0
Parsons SP	16	12	3	5	13	2	0	4	14	1	4	21	67
TOTAL for Tucker County	17	13	3	5	14	2	0	4	15	1	4	97	67
Tyler County	1												
Paden City PD	4	4	0	0	4	0	0	0	2	0	2	1	8
TOTAL for Tyler County	4	4	0	0	4	0	0	0	2	o	2	1	8
Upshur County	1												
Upshur Co SO	21	21	2	0	21	0	0	0	17	0	4	1	13
Buckhannon PD	22	41	29	10	28	0	0	13	28	1	12	77	68
Buckhannon SP	27	24	11	22	23	6	0	14	24	6	13	16	113

Extent of Abuse

**Action Taken** 

						Abus	<b>5</b>						
	Total Investi- gations	Is the Complainant the Victim?	Repeat Complainants	How many previous calls?	Simple Assaults	Aggra- vated Assaults	Homicides	Other	Arrest	Refferal	Other	Average Response Time in minutes	Total Time Involved in hours
TOTAL for Upshur County	70	86	42	32	72	6	0	27	69	7	29	31	194
Wayne County													
Wayne Co SO	48	48	22	151	45	0	0	3	33	15	0	24	2,630
Ceredo PD	7	3	0	4	4	1	0	3	4	6	2	7	324
Kenova PD	13	12	1	5	11	0	0	2	3	6	4	5	386
Wayne PD	2	2	2	6	0	0	0	2	0	2	0	7	90
Fort Gay PD	6	6	0	0	6	0	0	0	2	0	4	14	211
Wayne SP	114	121	48	139	101	16	0	29	58	75	57	41	244
TOTAL for Wayne County	190	192	73	305	167	17	О	39	100	104	67	32	3,885
Webster County													
Upperglade SP	25	31	19	39	12	12	0	12	20	6	12	19	94
TOTAL for Webster County	25	31	19	39	12	12	0	12	20	6	12	19	94
Wetzel County	i												
Paden City SP	3	3	1	1	2	0	0	1	3	0	0	1	4
Hundred SP	17	14	4	6	10	3	0	7	9	0	11	30	61
TOTAL for Wetzel County	20	17	5	7	12	3	0	8	12	0	11	26	65
Wirt County													
Wirt Co SO	10	10	1	1	5	1	0	6	4	4	4	17	29
Elizabeth SP	13	26	15	50	12	10	0	5	13	8	16	37	61

						Exter Abus			Ac	tion Taken			
	Total Investi- gations	Is the Complainant the Victim?	Repeat Complainants	How many previous calls?	Simple Assaults	Aggra- vated Assaults	Homicides	Other	Arrest	Refferal	Other	Average Response Time in minutes	Total Time Involved in hours
TOTAL for Wirt County	23	36	16	51	17	11	0	11	17	12	20	29	90
Wood County	1												
Wood Co SO	310	257	27	29	194	14	0	155	86	272	5	7	376
Parkersburg PD	280	283	8	71	279	0	0	4	0	282	1	9	369
Vienna PD	35	25	4	5	26	4	0	12	14	19	9	66	43
Williamstown PD	12	10	6	11	7	2	0	3	5	0	7	3	154
Parkersburg SP	25	23	3	27	23	1	0	3	20	8	1	25	158
TOTAL for Wood County	662	598	48	143	529	21	o	177	125	581	23	11	1,100
Wyoming County													
Wyoming Co SO	17	19	3	28	11	5	1	3	5	2	17	16	1,528
Mullens PD	11	11	0	0	8	0	0	3	7	2	2	10	1,299
Oceana PD	10	8	5	14	5	5	0	0	3	0	7	4	79
Jesse SP	17	16	8	29	11	4	0	11	16	0	10	27	518
TOTAL for Wyoming County	55	54	16	71	35	14	1	17	31	4	36	16	3,424
Total for West Virginia	11,680	12,542	4,051	10,457	11,353	2,072	26	3,403	7,703	3,528	5,981	31	197,637

#### NOTE

Total Investigations is the DISTINCT COUNT of incidents. Other categories count the number of Offenses, so the total may be larger than the number of investigations.

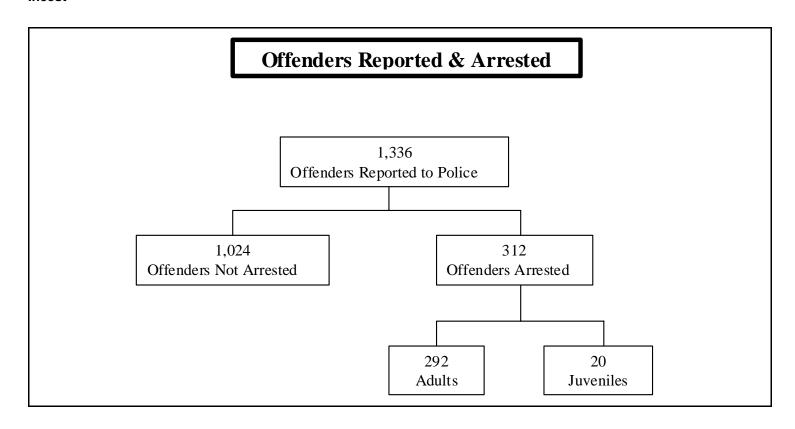
#### **SEXUAL ASSAULTS**

#### 2009

Sexual offenses in Incident Based Reporting are Forcible (Forcible Rape, Forcible Sodomy, Sexual Assault with an Object and Forcible Fondling) and Nonforcible (Statutory Rape and Incest). These offenses are crimes, not acts of uncontrolled sexual lust. The victims may be of either sex and of any age. The offense of Forcible Rape requires that the victim and offender to be of opposite sexes, while the other offenses may have both the victim and offender of the same sex.

	<u>VICTIMS</u>	<u>OFFENDERS</u>
Gender	82.9% were female 16.9% were male	6.2% were female 93.3% were male
	0.2% were unknown	0.5% were unknown
Race	93% were white	85.2% were white
	5% were black 2% were other or unknown	11.8% were black 3% were other or unknown
_		
Age	Average age was 17 Most common age was 15	Average age was 31  Most common age was 20
	64.8% were juveniles	29.4% were juveniles

OFFENSE	ADULT OFFENDERS	JUVENILE OFFENDERS
Forcible Rape	32 %	20 %
·	5 %	13 %
Forcible Sodomy	20 %	11 %
Sexual Assault With An Object		
Forcible Fondling	34 %	47 %
Statutory Rape	7 %	8 %
Incest	2 %	1 %



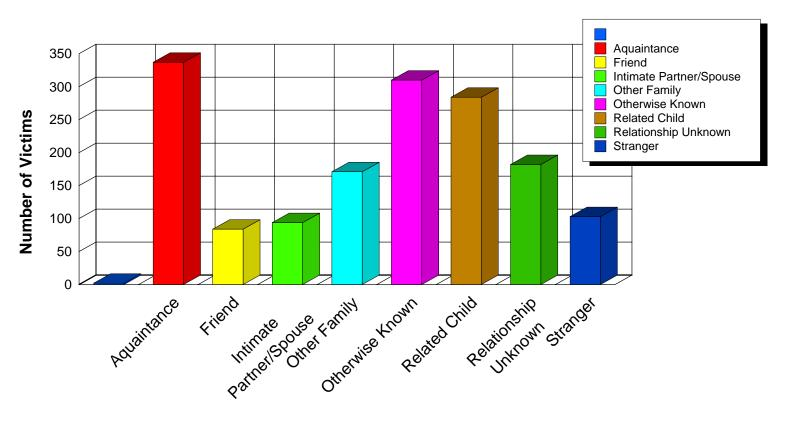
## Sexual Assaults - Adult vs. Juvenile Victims

<u>OFFENSE</u>	ADULT VICTIMS	JUVENILE VICTIMS
Forcible Fondling	22 %	46 %
Forcible Rape	50 %	19 %
Forcible Sodomy	7 %	8 %
Incest	1 %	2 %
Sexual Assault With An Object	20 %	16 %
Statutory Rape	0 %	10 %

OFFENDER WAS	ADULT VICTIMS	JUVENILE VICTIMS
NOT RELATED to Victim	88%	66%
RELATED to Victim	12%	34%

## Sexual Assault - Victim's Relationship to Offender

#### 2009



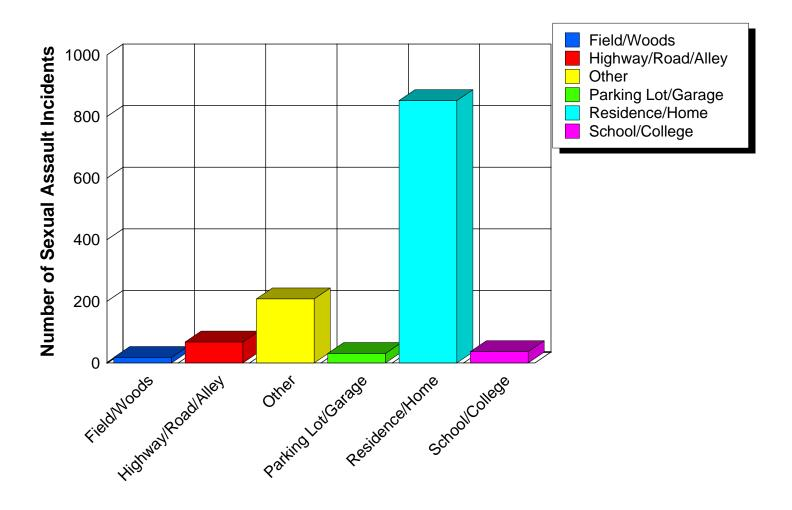
#### NOTE

Related Child includes child, grandchild, stepchild, child of boyfriend/girlfriend and child of intimate partner. Intimate Partner/Spouse includes spouse, ex-spouse, cohabitating partner, boyfriend/girlfriend, estranged spouse, intimate partner and homosexual partner.

Other Family includes parent, in-law, sibling, grandparent, stepparent, stepsibling and parent.

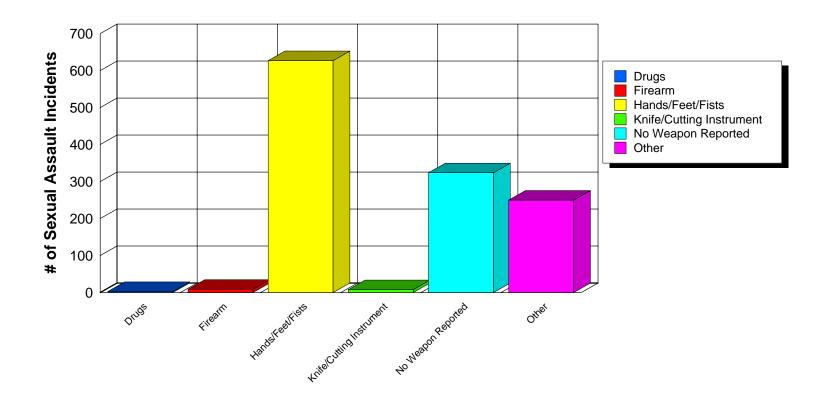
Otherwise Known includes employer, employee, babysittee, other household member, neighbor and otherwise known.

## **Sexual Asault - Location**



## Sexual Assault - Weapons Used





### **Hate / Bias Crimes**

#### 2009

Bias incidents having a racial, religious, ethnic, sexual or gender component as well as crimes against individuals with a handicap, manifest themselves in a wide spectrum of criminal activities. These bias incidents jeopardize the active and open pursuit of freedom and opportunity. They attack our citizens based on their race, religion, ethnic heritage sexual orientation, handicap, political affiliation or gender. Closely linked to such heritage are individual values, beliefs and identities which are constitutionally protected and are challenged by bias motivated crimes. Not only is the person who is personally touched by these offenses victimized, but the entire class of individual residing in the community is affected, as well as damaging the basic fabric of society.

Hate crimes are not separate distinct crimes, but rather "traditional" offenses motivated by an offender's bias. For example, an offender may commit an assault because of his/her bias against the victim's race, religion, sexual orientation, ethnicity/national origin, disability, gender or political affiliation. So it's not necessary to list these offenses in a new crime category. Hate crime data is obtained by collecting additional information about crimes currently being reported to the UCR program, with the bias motivations being specifically addressed. Because of the difficulty in determining an offender's subjective motivation in the commission of a crime, bias is to be reported only after law enforcement investigation revealed sufficient evidence that offender's actions were motivated, in whole or in part, in bias.

In response to a growing concern about such crimes, the President, on April 23, 1990 signed into law the "Hate Crime Statistics Act of 1990", which required the Attorney General to establish guidelines and collect, as part of the UCR program, data "...about crimes that manifest evidence of prejudice based on race, religion, sexual orientation or ethnicity..." Disability was added to the act in 1997.

These reports summarize the hate/bias incidents in West Virginia <u>as reported to law</u> enforcement.

West Virginia also recognizes the right for its citizens to be "... free from any violence, or intimidation by threat of violence committed against their persons or property because of their race, color religion, ancestry, national origin, political affiliation or sex."§61-6-2 also states that "if any person does by force or threat of force, willfully injure, intimidate or interfere with or attempt to injure, intimidate or interfere with, or oppress or threaten any other person in the free exercise or enjoyment of any right or privilege secured to him or her... or ... if any person conspires with another person conspires with another person or persons to willfully injure, oppress threaten or intimidate or interfere with any citizen... and in willful furtherance thereof to assemble with one or more persons for the purpose of teaching any technique or means capable of causing property damage, bodily injury or death when such person or persons intend to employ such techniques or means to violate... they shall be guilty of a felony."

# Agencies Reporting Hate Crimes By Bias Motivation

	Disability Bias	Ethnicity/N ational Origin Bias	Racial Bias	Religious Bias	Sexual Orientation Bias	Total
Berkeley Co SO			1			1
Buckhannon PD			1			1
Clarksburg PD			1	1		2
Fairmont PD			1			1
Glen Dale PD			1			1
Huntington PD			1			1
Jefferson Co SO			1			1
Kanawha Co SO			2			2
Marshall Univ Police			4			4
Martinsburg PD					1	1
Monongalia Co SO		1				1
Morgantown PD			1			1
Moundsville PD			2			2
South Charleston PE					1	1
Summers Co SO			1			1
Upshur Co SO			1			1
Weirton PD	1		3			4
Wheeling PD					1	1
Total	1	1	21	1	3	27

# Location of Hate Crime Incidents By Bias Motivation

	Disability Bias	Ethnicity/ National	Racial Bias	Religious Bias	Sexual Orientati	Total
Church/Synagogue/Temple			2			2
Convenience Store			1		1	2
Drug Store/Doctors Office/Hospital			1			1
Government/Public Building			1			1
Grocery/Supermarket			1			1
Highway/Road/Alley	1		2		1	4
Parking Lot/Garage					1	1
Residence/Home		1	8	1		10
School/College			4			4
Specialty store (TV, Fur, Etc.)			1			1
Total	1	1	21	1	3	27

## Number of Incidents by Bias Motivation and Type of Offense

		Crimes Against Persons				Crimes Against Property					Crimes Against Society			
		Aggravated Assault	Intimidation	Simple Assault	Total	Burglary/Breaking & Entering	Counterfeiting/Forgery	Destruction/Damage/Vandalis m of Property	Shoplifting	Total	Drug/Narcotic Violations	Weapon Law Violations	Total	
Disability Bias	Anti-Physical Handicap			1	1									1
	Total			1	1									1
Ethnicity/National Origin Bias	Anti-Hispanic							1		1				1
	Total							1		1				1
Racial Bias	Anti-Black		4	1	5	2		3		5	1	1	2	12
	Anti-White	2		2	4	1	1		1	3	1	1	2	9
	Total	2	4	3	9	3	1	3	1	8	2	2	4	21
Religious Bias	Anti-Protesta nt		1		1									1

		Crimes Against Persons				Crimes Against Property				Crimes Against Society			Total	
		Aggravated Assault	Intimidation	Simple Assault	Total	Burglary/Breaking & Entering	Counterfeiting/Forgery	Destruction/Damage/Vandalis m of Property	Shoplifting	Total	Drug/Narcotic Violations	Weapon Law Violations	Total	
Religious Bias	Total		1		1									1
Sexual Orientation Bias	Anti-Female Homosexual (Lesbian)							1		1				1
	Anti-Male Homosexual (Gay)	1			1				1	1				2
	Total	1			1			1	1	2				3
Total		3	5	4	12	3	1	5	2	11	2	2	4	27

# Incidents, Offenses, Known Offenders and Victims by Bias Motivation

BIAS MOTIV	ATION	INCIDENTS	OFFENSES	KNOWN OFFENDERS VICTIMS		
Disability		1	1	1	1	
	Anti-Physical Handicap	1	1	1	1	
Ethnicity/Na	tional Origin_	1	1	0	1	
	Anti-Hispanic	1	1	0	1	
Race		18	44	38	44	
	Anti-Black	10	23	17	23	
	Anti-White	9	21	21	21	
Religion		1	1	1	1	
	Anti-Protestant	1	1	1	1	
Sexual Orier	ntation	3	5	3	5	
	Anti-Female Homosexual (Lesbian)	1	2	0	2	
	Anti-Male Homosexual (Gay)	2	3	3	3	
TOTAL		24	52	2 43	52	

# APPENDIX Offense Definitions

The national UCR Program collects and reports crime incident data for the Nation, states, counties, and cities, through NIBRS and the state programs such as WVIBR. Essential to the maintenance of uniform and consistent data is the utilization of standard definitions of the offenses which are set forth and explained on the following pages.

The definitions, which were developed for NIBRS and WVIBR, are not meant to be used for charging persons with crimes. To the contrary, they are meant to be "receptacles" or "pigeonholes" for reporting crimes that are committed throughout the United States. The purpose for UCR, as developed by law enforcement, is to provide a "common denominator" language which transcends varying local and state laws. State statutes and local ordinances must be very specific in defining crimes so that persons facing prosecution will know the exact charges being placed against them. On the other hand, the definitions used in the NIBRS and WVIBR are generic in order not to exclude varying state and Federal statutes relating to the same type of crime.

Accordingly, the offense definitions in NIBRS are based on the common law definitions found in *Black's Law Dictionary*, as well as those used in the *Uniform Crime Reporting Handbook* and the NCIC Uniform Offense Classifications. Since most state statutes are also based on the common law definitions, even though they may vary as to specifics, most should fit into the corresponding NIBRS and WVIBR offense classifications.

State statute definitions may cross the NIBRS definitions and vice versa. In these cases, the non-conforming offenses should be reported according to their NIBRS offense classifications. For example, some states have "larceny" statutes which are so broadly worded they include the crime of embezzlement. If an embezzlement, as defined in NIBRS, is perpetuated within such a state, it should be reported to the FBI as Embezzlement, not Larceny/Theft, even though the offender is charged locally with larceny.

There are 22 Group "A" crime categories made up of 46 Group "A" offenses. The crime categories are listed below in alphabetical order. Immediately following the name of each category is an indication of whether it involves a "Crime Against Person", "Crime Against Property" or "Crime Against Society." For purposes of this report, violent crimes are murder and nonnegligent manslaughter, forcible sex offenses, assault offenses, kidnapping/abduction and robbery.

#### NIBRS/WVIBR GROUP A OFFENSE DEFINITIONS

**1. Arson** (Crime Against Property)

**Definition:** To unlawfully and intentionally damage, or attempt to damage, any real or

personal property by fire or incendiary device.

2. Assault Offense (Crime Against Person)

**Definition:** An unlawful attack by one person upon another.

[Note: By definition, there can be no "attempted" assaults, only "completed" assaults.]

(a) Aggravated Assault

**Definition:** An unlawful attack by one person upon another wherein the offender uses a

weapon or displays it in a threatening manner, or the victim suffers obvious severe or aggravated bodily injury involving apparent broken bones, loss of teeth, possible internal injury, severe laceration, or loss of consciousness.

[Note: For purposes of Aggravated Assault reporting, a "weapon" is a commonly known weapon (a gun, knife, club, etc.) or any other item which, although not usually thought of as a weapon,

becomes one when used in a manner that could cause the types of severe bodily injury described in the above definition.

A "severe laceration" is one which should receive medical attention.

A "loss of consciousness" must be the direct result of force inflicted on the victim by the offender.]

#### (b) Simple Assault

**Definition:** An unlawful physical attack by one person upon another where neither the

offender displays a weapon, nor the victim suffers obvious severe or aggravated bodily injury involving apparent broken bones, loss of teeth, possible internal

injury, severe laceration, or loss of consciousness.

#### (c) Intimidation

**Definition:** To unlawfully place another person in reasonable fear of bodily harm through

the use of threatening words and/or other conduct, but without displaying a

weapon or subjecting the victim to actual physical attack.

[Note: This offense includes stalking]

#### **3. Bribery** (Except "Sports Bribery") (Crime Against Property)

**Definition:** The offering, giving, receiving, or soliciting of anything of value (i.e., a bribe,

gratuity, or kickback) to sway the judgment or action of a person in a position of

trust or influence.

[Note: If the bribery involves changing the outcome of a sporting contest or event, it is reported under Gambling Offenses as Sports Tampering, not Bribery.]

#### **4. Burglary/Breaking and Entering** (Crime Against Property)

**Definition:** The unlawful entry into a building or other structure with intent to commit a

felony or theft.

[Note: An unlawful entry can be made with or without force. Forced entry is where force of any degree or a mechanical contrivance of any kind (e.g., passkey or skeleton key is used to unlawfully enter a building or other structure. An unforced entry is one where the unlawful entry is achieved through an unlocked door or window.]

#### **5. Counterfeiting/Forgery** (Crime Against Property)

**Definition:** The altering, copying, or imitation of something without authority or right, with

the intent to deceive or defraud by passing the copy or thing altered or imitated as that which is original or genuine: or the selling, buying, or possession of an altered, copied, or imitated thing with the intent to deceive or defraud.

#### **6. Destruction/Damage/Vandalism of Property** (Except "Arson") (Crime Against Property)

**Definition:** To willfully or maliciously destroy, damage, deface, or otherwise injure real or

personal property without the consent of the owner or the person having

custody or control of it.

[Note: This offense is reported <u>only if</u> the reporting agency deems that substantial injury to property has occurred. This offense includes a broad range of injury to property, i.e., from deliberate, extensive destruction at one extreme to mischievous, less extensive damage to the other extreme. It does not include destruction or damage to property caused by the crime of Arson. Incidental damage (e.g., a forced door, broken window, dynamited safe, etc. resulting from another offense (e.g., Burglary, Assault, Homicide, Larceny, Robbery, etc.) is also reported

in this offense category if the reporting agency deems the amount of damage to be <u>substantial</u>. However, for the crime of Arson, incidental damage resulting from fighting the fire is included as part of the loss caused by burning.]

# **7. Drug/Narcotic Offenses** (Except "Driving Under the Influence") (Crimes Against Society)

**Definition:** The violation of the laws prohibiting the production, distribution, and/or use of

certain controlled substances and the equipment or devices utilized in their

preparation and/or use.

#### (a) Drug/Narcotic Violation

**Definition:** The unlawful cultivation, manufacture, distribution, sale, purchase, use,

possession, transportation, or importation of any controlled drug or narcotic

substance.

#### (b) Drug Equipment Violation

**Definition:** The unlawful manufacture, sale, purchase, possession, or transportation of

equipment or devices utilized in preparing and/or using drugs or narcotics.

#### **8.** Embezzlement (Crime Against Property)

**Definition:** The unlawful misappropriation by an offender to his/her own use or purpose, of

money, property, or some other thing of value entrusted to his/her care, custody,

or control.

#### Extortion/Blackmail (Crime Against Property)

**Definition:** To unlawfully obtain money, property, or any other thing of value, either tangible

or intangible, through the use or threat of force, misuse of authority, threat of criminal prosecution, threat of destruction of reputation or social standing, or

through other coercive means.

# **10. Fraud Offenses** (Except "Counterfeiting/Forgery" and "Bad Checks") (Crimes Against Property)

**Definition:** The intentional perversion of the truth for the purpose of inducing another

person or other entity in reliance upon it to part with some thing of value or to

surrender a legal right.

#### (a) False Pretenses/Swindle/Confidence Game

**Definition:** The intentional misrepresentation of existing fact or condition, or the use of

some other deceptive scheme or device, to obtain money, goods, or other

things of value.

#### (b) Credit Card/Automatic Teller Machine Fraud

**Definition:** The unlawful use of a credit (or debit) card or automatic teller machine for

fraudulent purposes.

#### (c) Impersonation

**Definition:** Falsely representing one's identity or position and acting in the character or

position thus unlawfully assumed, to deceive others and thereby gain profit or

advantage, enjoy some right or privilege, or subject another person or entity to an expense, charge, or liability which would not have otherwise been incurred.

#### Welfare Fraud (d)

**Definition:** The use of deceitful statements, practices, or devices to unlawfully obtain

welfare benefits.

#### (e) Wire Fraud

**Definition:** The use of an electric or electronic communications facility to intentionally

transmit a false and/or deceptive message in furtherance of a fraudulent activity.

#### 11. Gambling Offenses (Crimes Against Society)

**Definition:** To unlawfully bet or wager money or something else of value; assist, promote,

or operate a game of chance for money or some other stake; possess or transmit wagering information; manufacture, sell, purchase, possess, or

transport gambling equipment, devices, or goods; or tamper with the outcome of

a sporting event or contest to win a gambling advantage.

#### (a) Betting/Wagering

**Definition:** To unlawfully stake money or something else of value on the happening of an

uncertain event or on the ascertainment of a fact in dispute.

#### (b) Operating/Promoting/Assisting Gambling

**Definition:** To unlawfully operate, promote, or assist in the operation of a game of chance,

lottery, or other gambling activity.

[Note: This offense includes bookmaking, numbers running, transmitting wagering information,

etc.]

#### (c) Gambling Equipment Violations

Definition: To unlawfully manufacture, sell, buy, possess, or transport equipment, devices,

and/or goods, used for gambling purposes.

#### (d) Sports Tampering

**Definition:** To unlawfully alter, meddle in, or otherwise interfere with a sporting contest or

event for the purpose of gaining a gambling advantage.

[Note: This offense includes engaging in bribery for gambling purposes. For example, if a jockey

was bribed to lose a horse race, it would be reported as Sports Tampering, not Bribery.]

#### Homicide Offenses (Crimes Against Persons)

**Definition:** The killing of one human being by another.

#### (a) Murder and Nonnegligent Manslaughter

**Definition:** The willful (nonnegligent) killing of one human being by another.

[Note: "Assault to Murder" and "Attempted Murder" are reported as Aggravated Assault.]

#### (b) Negligent Manslaughter

**Definition:** The killing of another person through negligence.

#### (c) Justifiable Homicide (not a crime)

**Definition:** The killing of a perpetrator of a serious criminal offense by a peace officer in the

line of duty; or the killing, during the commission of a serious criminal offense, of

the perpetrator by a private individual.

[Note: A "serious criminal offense" is a felony or high misdemeanor. The crime that was being committed when the justifiable homicide took place must be reported as a separate incident, therefore, justifiable homicide cases involve two incidents rather than one.]

#### **13. Kidnaping/Abduction** (Crime Against Person)

**Definition:** The unlawful seizure, transport, and/or detention of a person against his/her will,

or of a minor without the consent of his/her custodial parent(s) or legal guardian.

[Note: Kidnaping/Abduction includes hostage-taking.]

#### 14. Larceny/Theft (Crime Against Property)

**Definition:** The unlawful taking, carrying, leading, or riding away of property from the

possession, or constructive possession, of another person.

#### (a) Pocket-picking

**Definition:** The theft of articles from another person's physical possession by stealth where

the victim usually does not become immediately aware of the theft.

#### (b) Purse-snatching

**Definition:** The grabbing or snatching of a purse, handbag, etc., from the physical

possession of another person.

[Note: If more force is used than is actually necessary to snatch the purse form the grasp of the person, or if the victim resists the theft in any way, then a strong-arm Robbery occurred, rather than Purse-snatching.]

#### (c) Shoplifting

**Definition:** The theft, by someone other than an employee of the victim, of goods or

merchandise exposed for sale.

#### (d) Theft From Building

**Definition:** A theft from within a building which is either open to the general public or where

the offender has legal access.

#### (e) Theft From Coin-Operated Machine or Device

**Definition:** A theft from a machine or device which is operated or activated by the use of

coins.

#### (f) Theft From Motor Vehicle

**Definition:** The theft of articles from a motor vehicle, whether locked or unlocked.

#### (g) Theft of Motor Vehicle Part or Accessories

**Definition:** The theft of any part or accessory affixed to the interior or exterior of a motor

vehicle in a manner in which would make the item an attachment of the vehicle

or necessary for its operation.

#### (h) All Other Larceny

**Definition:** All thefts which do not fit in any of the definition of the specific subcategories of

Larceny/Theft listed above.

[Note: This subcategory includes thefts from fenced enclosures, boats and airplanes. Thefts of animals, lawn mowers, lawn furniture, hand tools and farm and construction equipment are also included where no break-in of a structure was involved.]

#### **15. Motor Vehicle Theft** (Crime Against Property)

**Definition:** The theft of a motor vehicle.

[Note: A "motor vehicle" is defined for UCR purposes as a self-propelled vehicle that runs on land surface and not on rails and which fits in one of the following property descriptions: One offense is counted for each vehicle stolen.]

- Automobiles-Sedans, coupes, station wagons, convertibles, taxicabs, or other similar motor vehicles which serve the primary purpose of transporting people.
- Buses-Motor vehicles which are specifically designed (but not necessarily used) to transport groups of people on a commercial basis.
- Recreational Vehicles-Motor vehicles which are specifically designed (but not necessarily used) to transport people and also provide them temporary lodging for recreational purposes.
- Trucks-Motor vehicles which are specifically designed (but not necessarily used) to transport cargo on a commercial basis.
- Other Motor Vehicles-Any other motor vehicles (e.g., motorcycles, motor scooters, trail bikes, ATV's, mopeds, snowmobiles, golf carts) whose primary purpose is to transport people.

#### 16. Pornography/Obscene Material (Crime Against Society)

**Definition:** The violation of laws or ordinances prohibiting the manufacture, publishing,

sale, purchase, or possession of sexually explicit material, e.g., literature,

photographs, etc.

#### 17. Prostitution Offenses (Crimes Against Society)

**Definition:** To unlawfully engage in or promote sexual activities for profit.

#### (a) Prostitution

**Definition:** To unlawfully engage in sexual relations for profit.

[Note: This offense includes prostitution by both males and females.]

#### (b) Assisting or Promoting Prostitution

**Definition:** To solicit customers or transport persons for prostitution purposes; to own,

manufacture, or operate a dwelling or other establishment for the purpose of providing a place where prostitution is performed; or to otherwise assist or

promote prostitution.

#### **18. Robbery** (Crime Against Property)

**Definition:** 

The taking or attempting to take, anything of value under confrontational circumstances from the control, custody, or care of another person by force or threat of force or violence and/or by putting the victim in fear of immediate harm.

[Note: Because some type of assault is an element of the crime of Robbery, an assault is not reported as a separate crime as long as it was performed in furtherance of the robbery. However, if the injury results in death, a Homicide Offense is reported. The "victims" of a robbery include not only the persons or other entities (businesses, financial institutions, etc.) from whom the property was taken (or attempted to be taken), but also those persons toward whom the robber(s) directed force or threat of force in perpetrating the offense. Therefore, although the primary victim in a bank robbery would be the "Financial Institution", the teller toward whom the robber pointed a gun and made a demand is also reported as a victim.

#### **19. Sex Offenses, Forcible** (Crimes Against Persons)

**Definition:** Any sexual act directed against another person, either male or female, forcibly

and/or against that person's will; or not forcibly or against that person's will

where the victim is incapable of giving consent.

#### (a) Forcible Rape (Except "Statutory Rape")

**Definition:** The carnal knowledge of a person forcibly, either male or female and/or against

that person's will; or not forcibly or against that person's will where the victim is incapable of giving consent because of his/her temporary or permanent mental

or physical incapacity.

[Note: If force was used or threatened, the crime is classified as Forcible Rape regardless of the age of the victim or the relationship to the offender. If force was used or threatened and the victim was under the statutory age of consent or related to the offender within the degrees where marriage is prohibited, the crime is classified as Statutory Rape or Incest, respectively. Temporary mental or physical incapacity includes drug facilitated sexual assaults.]

#### (b) Forcible Sodomy

**Definition:** Oral or anal sexual intercourse with another person, either male or female,

forcibly and/or against that person's will; or not forcibly and/or against that person's will where the victim is incapable of giving his/her consent because of his/her youth or because of his/her temporary or permanent mental or physical

incapacity.

#### (c) Sexual Assault With An Object

**Definition:** To use an object or instrument to unlawfully, penetrate, however slightly, the

genital or anal opening of the body of another person (either male or female) forcibly and/or against his/her will; or not forcibly and/or against his/her will where the victim is incapable of giving his/her consent because of his/her youth or because of his/her temporary or permanent mental or physical incapacity.

[Note: An "object" or "instrument" is anything used by the offender other than the offender's genitalia. Examples are a finger, bottle, handgun, stick, etc.]

#### (d) Forcible Fondling

**Definition:** The touching of the private body parts of another person, either male or female,

for the purpose of sexual gratification, forcibly and/or against that person's will; or not forcibly and/or against that person's will where the victim is incapable of giving consent because of his/her youth or because of his/her temporary or

permanent mental or physical incapacity.

[Note: Forcible fondling includes "indecent liberties" and "child molesting". Because Forcible Fondling is an element of Forcible Rape, Forcible Sodomy, and Sexual Assault With An Object, it should be reported only if it is the **sole** forcible sex offense committed against the victim.]

#### **20. Sex Offenses, Nonforcible** (Except "Prostitution Offenses")

(Crimes Against Persons)

**Definition:** Unlawful, nonforcible sexual intercourse.

(a) Incest

**Definition:** Nonforcible sexual intercourse between persons who are related to each other

within the degrees wherein marriage is prohibited by law.

(b) Statutory Rape

**Definition:** Nonforcible sexual intercourse with a person who is under the statutory age of

consent.

[Note: If force was used or threatened or the victim was incapable of giving consent because of his/her youth or mental impairment, either temporary or permanent, the offense should be classified as Forcible Rape, not Statutory Rape.]

#### 21. Stolen Property Offenses (Crimes Against Property)

**Definition:** Receiving, buying, selling, possessing, concealing, or transporting any property

with the knowledge that it has been unlawfully taken, as by burglary,

embezzlement, fraud, larceny, robbery, etc. Examples include Areceiving or transferring stolen goods, receiving or dispensing of property stolen in another

state.@

#### 22. Weapon Law Violations (Crimes Against Society)

**Definition:** The violation of laws or ordinances prohibiting the manufacture, sale, purchase,

transportation, possession, concealment, or use of firearms, cutting instruments,

explosives, incendiary devices, or other deadly weapons.

#### **GROUP B OFFENSES**

There are 11 Group B offense categories and they encompass all of the crimes which are not Group A offenses, with the exception of most traffic offenses. Only arrestee data (or Group B Arrest Reports) need to be reported for Group B Crimes.

#### **Bad Checks**

**Definition:** Knowingly and intentionally writing and/or negotiating checks drawn against

insufficient or nonexistent funds.

#### **Curfew/Loitering/Vagrancy Violations**

**Definition:** The violation of a court order, regulation, ordinance, or law requiring the

withdrawal of persons from the streets or other specified areas; prohibiting persons from remaining in an area or place in an idle or aimless manner; or prohibiting persons from going from place to place without visible means of

support.

#### **Disorderly Conduct**

**Definition:** Any behavior that tends to disturb the public peace or decorum, scandalize the

community, or shock the public sense of morality.

#### **Diving Under the Influence**

**Definition:** Driving or operating a motor vehicle or common carrier while mentally or

physically impaired as the result of consuming an alcoholic beverage or using a

drug or narcotic.

#### **Drunkenness**

**Definition:** To drink alcoholic beverages to the extent that one's mental faculties and

physical coordination are subsequently impaired.

#### **Family Offenses**

**Definition:** Unlawful, nonviolent acts by a family member (or legal guardian) which threaten

the physical, mental, or economic well-being or morals of another family

member and which are not classified as other offenses, such as Assault, Incest, Statutory Rape, etc.

**Liquor Law Violations** 

**Definition:** The violation of laws or ordinances prohibiting the manufacture, sale, purchase,

transportation, possession, or use of alcoholic beverages.

**Peeping Tom** 

**Definition:** To secretly look through a window, doorway, keyhole, or other aperture for the

purpose of voveurism.

Runaway

**Definition:** A person under the age of 18 years of age who has left home without the

permission of his/her parent(s) or legal guardian.

Trespass of Real Property

**Definition:** To unlawfully enter land, a dwelling, or other real property.

**All Other Offenses** 

**Definition:** All crimes which are not Group A offenses and not included in one of the

specifically named Group B crime categories listed above.