Crime in West Virginia 2007



36th Edition

JOE MANCHIN III
Governor

COLONEL T. S. PACK Superintendent

TABLE OF CONTENTS (2007)

able of Contents	
oreword1	
ntroduction	
Collection Design	
Implementation	
Participation	
Methodology5	
inclined of ogy	
Population and Number of Officers by Agency6	
Crime Rate	
Pastian I	
Section I	
Number of Incidents, Offenses, Persons Victimized and Known Offenders142	
Number of Incidents, Offenses, Persons Victimized and Known Offenders	
(Crime against Persons) (Table)	
Number of Incidents, Offenses, Persons Victimized and Known Offenders	
(Crime against Property) (Table)163	
Number of Incidents, Offenses, Persons Victimized and Known Offenders	
(Crime against Society) (Table)164	
Incidents165	
Number of Incidents by Time of Day (Chart)165	
Number of Incidents by Time of Day (Table)166	
Offenses by Exceptional Clearance	
Exceptional Clearance Basis (Chart)	
Offenses by Exceptional Clearance (Table)	
Offenses	
Number and Percent of Offenses Completed and Attempted (Table)169	
Percent Distribution of Location by Type of Crime (Table)	
Number of Offenses by Weapons, Selected Offenses (Table)	
Victims	
Number of Victims by Type (Table)172	
Number of Violent Crime Victims by Age, Sex and Race (Table)175	
Number of Persons Victimized by Offenses and Resident Status (Table)177	
Property178	
Value of Property Loss Due to Criminal Action, Property Type (Table)179	
Value of Property Recovered or Seized by Law Enforcement Agencies,	
Property Type (Table)180	
Offenders	
Number of Known Offenders per Incident (Table)182	
Offender Race versus Victim Race, Violent Crime (Table)184	
Number of Persons Arrested: Types of Weapons Possessed,	
Offenses (Table)	
Group "B" Arrestee Count and Offenses (Table)	
Group B Arrestee Count and Orienses (Table)100	
Castian II Jurisdictional Departing	
Section II – Jurisdictional Reporting	
Age and Sex of Victims Known to Law Enforcement, Crimes Against	
Persons and Property (Table)	
Age and Sex of Offenders Known to Law Enforcement, Crimes Against	
Persons and Property (Table)248	
Offenses (Group "A") by Agency (Table)285	
Arrests (Group "A" and "B") by Agency <mark>(Table)</mark> 584	

FOREWORD

Over a decade ago, the National Incident-Based Reporting System (NIBRS) was developed as the "new" Uniform Crime Reporting (UCR) Program. Since that time, the agencies whose data appear in this publication have made the transition to the "new" system, leading the way to more relevant, flexible and reliable criminal justice statistics for the state as well as the nation. In many instances, the transitions were difficult and placed a strain on already tight information management resources. The presentations in this document represent the results of that extraordinary effort.

NIBRS and its state equivalent, West Virginia Incident-Based Reporting (WV-IBR), were developed to provide more and better information about crime. The presentations in this document illustrate only the barest potential of the system. As participation grows throughout the law enforcement community, so will the utility of the data and the ability to do complex analysis on a wide array of criminal justice issues. That ability will bring with it an understanding of crime never before possible. For taking the first steps toward making NIBRS and WV-IBR a reality, the chiefs, sheriffs, superintendents and directors of the law enforcement agencies are to be commended. They are leaders not only with vision, but with the commitment to continue law enforcement's advancement in all areas of information technology. Field officers that had to adapt to new reporting forms and procedures are also to be commended, as they are the true source of the information contained in this annual report.

INTRODUCTION

The National Incident-Based Reporting System, or NIBRS, was developed in response to law enforcement's call for more and better crime statistics. The Uniform Crime Reporting (UCR) Program had served law enforcement well since 1930, but the advent of computers, coupled with the evolution in the nature of criminality in the Nation and State, resulted in a need for modernization. The FBI, with support and funding from the Bureau of Justice Statistics, undertook the redesign process, and in 1989 after years of study and testing, launched NIBRS or the new UCR. States soon began implementing the new system that collects incident-based data as opposed to summary counts and addresses a wide array of offenses and details about crime and its nature.

West Virginia responded to need to modernize crime reporting by converting from the summary based collection system to an incident-based reporting (IBR) system. The state program is known as West Virginia Incident-Based Reporting (WV-IBR). This effort was greatly aided by funding from the US Bureau of Justice Statistics and the WV Division of Criminal Justice Services (WVDCJS). In September of 1998, West Virginia became the sixteenth state to receive NIBRS certification by the FBI. As of January 1, 1999, West Virginia fully committed to IBR by only accepting data in the WV-IBR format. Full conversion and adjustment to the new system is still ongoing.

Collection Design

NIBRS and WV-IBR collects information on each single incident and arrest within 22 crime categories composed of 46 offense types (known as Group A offenses). For each occurrence known to the police within these categories, incident, offense, victim property, offender and arrestee information is sent first to the state UCR program, where it is reviewed before being forwarded to the FBI and the WV Statistical Analysis Center (SAC).

Most of the general concepts for collecting, scoring and reporting UCR data are retained in NIBRS. Unlike the historical UCR system under which data were summarized monthly, NIBRS data are sent incident by incident, or disaggregated, lending great flexibility in terms of data compilation and analysis. The design of NIBRS allows extraction of information formerly collected through the summarized system to maintain the integrity of summary UCR's long-running statistical series on crime.

Implementation

NIBRS is designed to be a byproduct of a modern automated law enforcement law enforcement information system. It is incident-based, as are law enforcement records. Because NIBRS solicits considerably more detail about each criminal incident than did summary UCR, it is necessary, however that automated records systems be established or modified to extract the needed information from police records at the local level. These local agency systems must meet both NIBRS and the state-specific requirements (WV-IBR) that address state-level criminal justice issues.

Before a local agency begins submitting data to WV-IBR and the FBI, the agency must demonstrate its ability to meet NIBRS and WV-IBR reporting requirements. All agencies whose data appear in this document have successfully demonstrated that their record systems are capable of producing reliable crime information in the NIBRS and WV-IBR format.

Participation

For various reasons, the following agencies were unable or unwilling to submit any data in 2007.

Sheriff Departments:

Calhoun County SO
Clay County SO
Doddridge County SO

Lincoln County SO
Webster County SO
Wetzel County SO

Police Departments:

Kermit PD Albright PD Alderson PD Keystone PD Anawalt PD Kimball PD Anmore PD Kingwood PD Athens PD Lumberport PD Barrackville PD Marlington PD **Bavard PD** Masontown PD Belle PD Matewan PD Berkeley Springs PD Mitchell Heights PD Bluefield College PD Mount Hope PD Bradshaw PD New Martinsville PD Bramwell PD North Fork PD

Burnsville PD Parsons PD
Cedar Grove PD Petersburg PD
Clearview PD Pineville PD
Clendenin PD Pratt PD

Davy PD
East Bank PD
Fairview PD
Farmington PD
Gary PD
Gassaway PD
Gilbert PD
Glasgow PD
Grant Town PD
Grantsville PD
Handley PD
Hartford PD
Henderson PD
Hundred PD
laegar PD

Rainelle PD Rhodell PD Richwood PD Ridgeley PD Rowlesburg PD Salem PD Smithers PD Sutton PD Sylvester PD Tridelphia PD War PD

Webster Springs PD West Liberty PD West Milford PD Whitesville PD

Several agencies reported only 6 months of data or less. Those agencies are as follows:

Sheriff Departments:

Barbour County SD Pendleton County SD Tyler County SD

Police Departments:

Ansted PD New Cumberland PD

Bethany PD Paw Paw PD
Cameron PD Pennsboro PD
Capon Bridge PD Piedmont PD
Concord College PD Poca PD

Danville PD Protective Services- Capital

Eleanor PD
Granville PD
Hamlin PD
Kanawha Co Parks
Mabscott PD
Mabscott PD
Reedsville PD
Rivesville PD
Terra Alta PD
Wardensville PD

Man PDWellsburg PDMatoaka PDWest Liberty PDMonongah PDWest Logan PDMullens PDWestover PD

METHODOLOGY

Tables and narrative comments addressing the volume and types of criminal incidents reported to WV-IBR and the FBI in 2007 are presented throughout this document.

Criminal incidents in NIBRS are classified as crimes against persons, crimes against property and crimes against society. Incidents can involve more than one offense, victim or offender. For counting purposes, one offense is counted for each victim of *crimes against persons* (assault offenses, homicide offenses, kidnapping/abduction, and sex offenses, forcible and non-forcible). Regardless of the number of victims, one offense is counted for each distinct incident of *crimes against property* (bribery, burglary/breaking and entering, counterfeiting/forgery, destruction/damage/vandalism of property, embezzlement, extortion/blackmail, fraud offenses, larceny/theft offenses, motor vehicle theft, robbery, stolen property offenses) and *crimes against society* (drug/narcotic offenses, gambling offenses, pornography/obscene material, prostitution offenses and weapon law violations). Violent crimes are murder, forcible sex offenses, assault offenses, kidnapping/abduction and robbery. Robbery is a violent crime against property as it involves force or threat of force but its objective is to obtain money or property.

While "counting" in summary UCR was for the most part straight forward, NIBRS introduces a myriad of data aggregation or "counting" possibilities. In this document, the principles outlined in "Methods for Understanding and Analyzing NIBRS Data²" were followed. The "unit of count" varies from table to table, or even by column within tables. Explanatory notes accompany each table to clarify the method of aggregation.

IBR data are collected for 22 crime categories composed of 46 specific offenses (known as Group "A" offenses). For each offense known to police within these categories, incident, victim, property, offender and arrest information is gathered.

-

¹ See Appendix 1 for offense definitions.

² Yoshio Akiyama and James Nolan, "Methods for Understanding and Analyzing NIBRS Data," *Journal of Quantitative Criminology*, June 1999

POPULATION AND NUMBER OF OFFICERS BY AGENCY 2007

County Barbour	Department Name	Po	opulation	# Male Officers	# Female Officers
	Barbour Co SO		11,095	5	0
	Belington PD		1,831	2	0
	Philippi PD		2,821	6	0
	DNR - 1 - Barbour		2,021	1	0
	FIRE MARSHAL - Barbour			0	0
	Philippi SP			4	0
		Totals:	15,747	18	0
Berkeley					
	Martinsburg SP			23	1
	BCI - Martinsburg			5	0
	Berkeley Co SO		83,903	55	2
	Martinsburg PD		16,610	40	4
	DNR - 2 - Berkeley			2	0
	FIRE MARSHAL - Berkeley			0	0
	tf Eastern Panhandle Drug & Vio			0	0
		Totals:	100,513	125	7
Boone					
	Boone Co SO		21,164	22	0
	Madison PD		2,610	5	0
	Whitesville PD		510	1	0
	DNR - 5 - Boone			1	0
	Danville PD		538	3	0
	Sylvester PD		567	2	0
	FIRE MARSHAL - Boone			0	0
	Danville SP			5	1
	Whitesville SP			3	0
		Totals:	25,389	42	1
Braxton					
	Sutton SP			7	0
	Braxton Co SO		12,416	8	0
	Gassaway PD		879	1	0
	Sutton PD		987	1	0
	Burnsville PD		470	1	0
	DNR - 3 - Braxton			3	0
	FIRE MARSHAL - Braxton			0	0
		Totals:	14,752	21	0

County Brooke	<u>Department Name</u>	<u>Pc</u>	<u>opulation</u>	# Male Officers	# Female Officers
	Brooke Co SO		13,655	16	0
	Follansbee PD		2,893	7	0
	Wellsburg PD		2,648	6	0
	DNR - 1 - Brooke			1	0
	Bethany PD		977	0	0
	FIRE MARSHAL - Brooke			0	0
	Wellsburg SP			2	0
		Totals:	20,173	32	0
Cabell					
	Huntington SP			15	1
	Cabell CO SO		42,612	40	1
	Barboursville PD		3,276	17	0
	Huntington PD		48,669	82	6
	Milton PD		2,377	5	0
	Marshall Univ Police			18	4
	DNR - 5 - Cabell			1	0
	FIRE MARSHAL - Cabell			0	0
	tf Huntington Drug & Vio Crime			0	0
		Totals:	96,934	178	12
Calhoun					
	Calhoun Co SO		6,776	3	0
	Grantsville PD		542	1	0
	DNR - 6 - Calhoun			1	0
	FIRE MARSHAL - Calhoun			0	0
	Grantsville SP			3	0
		Totals:	7,318	8	0
Clay					
	Clay SP			4	0
	Clay Co SO		10,195	5	0
	DNR - 3 - Clay		-,	2	0
	FIRE MARSHAL - Clay			0	0
		Totals:	10,195	11	0
Doddridge					
	Doddridge Co SO		6,623	4	1
	West Union PD		806	1	0
	DNR - 6 - Doddridge		500	1	0
	FIRE MARSHAL - Doddridge			0	0
	West Union SP			4	0
		Totals:	7,429	10	1

County Fayette	Department Name	<u>Pc</u>	<u>opulation</u>	# Male Officers	# Female Officers
Tayono					
	Gauley Bridge SP			4	0
	Oak Hill SP			8	0
	Turnpike - Fayette			0	0
	Fayette Co SO		30,597	25	1
	Ansted PD		1,597	0	0
	Fayetteville PD		2,641	10	0
	Montgomery PD		1,925	6	0
	Mount Hope PD		1,386	3	1
	Oak Hill PD		7,230	13	0
	Smithers PD		849	4	0
	WVU Tech-Security			7	0
	DNR - 4 - Fayette			2	0
	Gauley Bridge PD		694	4	0
	FIRE MARSHAL - Fayette			0	0
		Totals:	46,919	86	2
Gilmer					
	Gilmer Co SO		5,434	5	0
	Glenville PD		1,470	3	0
	Glenville State College			2	0
	DNR - 6 - Gilmer			1	0
	FIRE MARSHAL - Gilmer			0	0
	Glenville SP			4	0
		Totals:	6,904	15	0
Grant					
	Petersburg SP			0	0
	Grant Co SO		8,926	8	0
	Petersburg PD		2,734	1	0
	DNR - 2 - Grant			1	0
	Bayard PD		290	0	0
	FIRE MARSHAL - GRANT			0	0
	tf Potomac Highland Drug & Vio			0	0
		Totals:	11,950	10	0

County Greenbrier	<u>Department Name</u>	<u>Pc</u>	opulation	# Male Officers	# Female Officers
	Greenbrier Co SO		24,940	29	1
	Lewisburg PD		3,554	11	0
	Rainelle PD		1,489	1	0
	Ronceverte PD		1,523	5	0
	White Sulphur Springs PD		2,323	7	0
	DNR - 4 - Greenbrier			2	0
	FIRE MARSHAL - Greenbrier			0	0
	tf Greenbrier Co Drug			0	0
	Rainelle SP			4	0
	Lewisburg SP			10	0
		Totals:	33,829	69	1
Hampshire					
	Romney SP			11	0
	Hampshire Co SO		20,472	13	1
	Romney PD		1,975	3	0
	DNR - 2 - Hampshire			4	0
	Capon Bridge PD		250	2	0
	FIRE MARSHAL - Hampshire			0	0
		Totals:	22,697	33	1
Hancock					
	Hancock Co SO		11,709	24	0
	Chester PD		2,371	5	0
	Weirton PD		19,095	34	0
	New Cumberland PD		1,021	2	0
	DNR - 1 - Hancock			1	0
	FIRE MARSHAL - Hancock			0	0
	tf Hancock-Brooke Drug			0	0
	New Cumberland SP			3	0
		Totals:	34,196	69	0
Hardy					
	Moorefield SP			6	0
	Hardy Co SO		10,784	7	1
	Moorefield PD		2,432	5	1
	Wardensville PD		246	1	0
	DNR - 2 - Hardy			1	0
	FIRE MARSHAL - Hardy			0	0
		Totals:	13,462	20	2

County Harrison	Department Name	<u>Pc</u>	opulation	# Male Officers	# Female Officers
	Harrison Co SO		34,011	41	0
	Bridgeport PD		7,806	20	1
	Clarksburg PD		16,420	36	2
	Salem PD		2,046	3	0
	Shinnston PD		2,238	6	0
	Stonewood PD		1,861	1	0
	Anmoore PD		786	2	0
	Nutter Fort PD		1,640	5	0
	Lumberport PD		975	2	0
	West Milford PD		651	0	0
	DNR - 1 - Harrison			3	0
	FIRE MARSHAL - Harrison			0	0
	tf Harrison Co Drug & Vio Crime			0	0
	Bridgeport SP			12	1
		Totals:	68,434	131	4
Jackson					
	Ripley SP			5	0
	Jackson Co SO		21,106	15	0
	Ravenswood PD		3,992	10	0
	Ripley PD		3,272	9	0
	DNR - 6 - Jackson			1	0
	FIRE MARSHAL - Jackson			0	0
		Totals:	28,370	40	0
Jefferson					
	Jefferson Co SO		40,794	25	2
	Charles Town PD		4,013	16	1
	Shepherdstown PD		1,168	4	0
	Ranson PD		4,067	13	2
	Harpers Ferry PD		1,413	3	0
	DNR - 2 - Jefferson			1	0
	Shepherd University			7	1
	FIRE MARSHAL - Jefferson			0	0
	Kearneysville SP			12	0
		Totals:	51,455	81	6

County Kanawha	Department Name	<u>P</u>	opulation	# Male Officers	# Female Officers
	Quincy SP			11	0
	WV State Police Hdqts			0	0
	So Charleston SP			18	2
	BCI - SO Charleston			4	0
	Turnpike - Kanawha			7	0
	Kanawha Co SO		94,104	89	4
	Belle PD		1,166	4	0
	Charleston PD		50,510	172	8
	Dunbar PD		7,612	13	0
	Nitro PD		6,723	16	0
	St Albans PD		10,999	21	0
	South Charleston PD		12,468	25	0
	Chesapeake PD		1,550	2	0
	Marmet PD		1,610	5	0
	East Bank PD		886	3	0
	Glasgow PD		739	2	0
	Clendenin PD		1,044	3	0
	Cedar Grove PD		809	2	0
	Pratt PD		529	1	1
	Handley PD		339	0	0
	WV STATE UNIVERSITY		333	8	1
	DNR - 5 - Kanawha			10	0
	FIRE MARSHAL - Kanawha			31	1
	Kanawha Co Parks			5	0
	Protective Services-Capitol			22	0
	tf Metro Drug Enforcement			0	0
		Totals:	191,088	474	17
Lewis					
	Lewis Co SO		12,867	13	0
	Weston PD		4,215	7	0
	DNR - 3 - Lewis			2	0
	FIRE MARSHAL - Lewis			0	0
	Weston SP			4	0
		Totals:	17,082	26	0
Lincoln					
	Hamlin SP			11	1
	Lincoln Co SO		21,188	8	0
	Hamlin PD		1,093	1	0
	DNR - 5 - Lincoln			2	0
	FIRE MARSHAL - LINCOLN			0	0
		Totals:	22,281	22	1

County Logan	Department Name	<u>Pc</u>	opulation	# Male Officers	# Female Officers
	Logan Co SO		31,821	19	1
	Logan PD		1,525	8	0
	Man PD		705	4	0
	Chapmanville PD		1,132	6	0
	DNR - 5 - Logan		.,	2	0
	West Logan PD		394	_ 1	0
	Mitchell Heights PD		277	0	0
	FIRE MARSHAL - Logan			0	0
	tf US 119 Task Force			0	0
	Logan SP			17	0
	BCI - Logan			3	0
	· ·	Totals:	35,854	60	1
Marion					
	Fairmont SP			11	0
	BCI - Fairmont			7	0
	Marion Co SO		30,667	27	1
	Fairmont PD		19,127	33	1
	Mannington PD		2,080	3	1
	Rivesville PD		915	1	0
	Monongah PD		911	1	0
	Fairview PD		437	0	0
	Farmington PD		388	1	0
	Grant Town PD		640	1	0
	DNR - 1 - Marion		0.10	5	0
	Barrackville PD		1,294	1	0
	Fairmont Campus Police		.,20 .	4	0
	FIRE MARSHAL - MARION			0	0
	TF3 RIVERS			0	0
		Totals:	56,459	95	3
Marshall					
	Marshall Co SO		18,008	23	1
	Benwood PD		1,463	5	0
	Cameron PD		1,110	1	0
	Glen Dale PD		1,443	5	0
	Mc Mechen PD		1,780	2	0
	Moundsville PD		9,385	16	0
	DNR - 1 - Marshall			1	0
	FIRE MARSHAL - MARSHALL			0	0
	Moundsville SP			6	1
		Totals:	33,189	59	2

County Mason	Department Name	<u>Pc</u>	<u>opulation</u>	# Male Officers	# Female Officers
	Point Pleasant SP			5	0
	Mason Co SO		17,749	16	0
	Point Pleasant PD		4,459	10	0
	New Haven PD		1,523	10	0
	Mason PD		1,044	4	0
	Henderson PD		311	1	0
	Hartford PD		515	1	0
	DNR - 5 - Mason		313	1	0
	FIRE MARSHAL - Mason			0	0
		Totals:	25,601	39	0
McDowell					
	Mc Dowell Co SO		17,300	15	1
	Keystone PD		381	1	0
	War PD		666	0	0
	Welch PD		2,283	7	0
	Anawalt PD		240	0	1
	Gary PD		771	1	0
	North Fork PD		437	3	0
	Davy PD		348	0	0
	Kimball PD		349	3	0
	laeger PD		303	1	0
	DNR - 4 - McDowell			1	0
	FIRE MARSHAL - McDOWELL			0	0
	Bradshaw PD		256	3	0
	Welch SP			10	0
		Totals:	23,334	45	2
Mercer					
	Turnpike - Mercer			7	0
	Princeton SP			16	1
	BCI - Bluefield			1	0
	Mercer Co SO		41,685	27	0
	Athens PD		1,177	1	0
	Bluefield PD		11,000	21	1
	Princeton PD		6,178	19	1
	Matoaka PD		302	2	0
	Bramwell PD		407	1	0
	Concord College Security			6	0
	Bluefield College			1	0
	DNR - 4 - Mercer			2	0
	FIRE MARSHAL - MERCER			0	0
	tf So Regional Drug & Vio Crime			0	0
		Totals:	60,749	104	3

County Mineral	Department Name	<u>Pc</u>	opulation	# Male Officers	# Female Officers
	Mineral Co SO		19,836	11	0
	Keyser PD		5,331	11	1
	Piedmont PD		925	1	0
	Ridgeley PD		690	3	0
	Potomac State College Police			4	1
	DNR - 2 - Mineral			2	0
	FIRE MARSHAL - MINERAL			0	0
	Keyser SP			7	0
		Totals:	26,782	39	2
Mingo					
	Gilbert SP			3	0
	Williamson SP			5	0
	Mingo Co SO		22,157	18	0
	Gilbert PD		396	4	0
	Williamson PD		3,128	8	0
	Kermit PD		225	2	0
	Delbarton PD		437	3	0
	Matewan PD		497	1	0
	DNR - 5 - Mingo			1	0
	FIRE MARSHAL - MINGO			0	0
		Totals:	26,840	45	0
Monongalia					
	Monongalia Co SO		49,705	32	1
	Morgantown PD		28,951	55	4
	Star City PD		1,404	5	0
	Westover PD		3,922	8	1
	WV UNIVERSITY - POLICE			42	9
	DNR - 1 - Monongalia			1	0
	Granville PD		780	10	0
	FIRE MARSHAL - Monongalia			0	0
	tf Monongalia Valley Drug			0	0
	Morgantown SP			18	0
		Totals:	84,762	171	15
Monroe					
	Union SP			3	0
	Monroe Co SO		12,828	6	0
	Alderson PD		1,081	1	0
	Peterstown PD		493	1	0
	DNR - 4 - Monroe			1	0
	FIRE MARSHAL - MONROE			0	0
		Totals:	14,402	12	0

County Morgan	Department Name	<u>Pc</u>	<u>opulation</u>	# Male Officers	# Female Officers
	Morgan Co SO		15,254	9	0
	Berkeley Springs (BATH) PD		698	3	0
	Paw Paw PD		503	1	0
	DNR - 2 - Morgan			1	0
	FIRE MARSHAL - MORGAN			0	0
	Berkeley Springs SP			5	0
		Totals:	16,455	19	0
Nicholas					
	Richwood SP			2	0
	Summersville SP			4	0
	Nicholas Co SO		20,596	20	1
	Richwood PD		2,340	5	0
	Summersville PD		3,366	14	1
	DNR - 3 - Nicholas			2	0
	FIRE MARSHAL - NICHOLAS			0	0
	tf Central WV Drug			0	0
		Totals:	26,302	47	2
Ohio					
	Ohio Co SO		10,239	27	0
	Wheeling PD		29,057	76	4
	Triadelphia PD		816	0	0
	Bethlehem PD		2,506	4	0
	West Liberty PD		1,236	0	0
	West Liberty College			4	0
	DNR - 1 - Ohio			1	0
	Clearview PD		558	0	0
	FIRE MARSHAL - OHIO			0	0
	tf Ohio Valley Drug & Vio Crime			0	0 0
	BCI - Wheeling Wheeling SP			2 5	0
	-	Totals:	44,412	119	4
Pendleton					
	Franklin SP			3	0
	Pendleton Co SO		7,575	4	0
	DNR - 2 - Pendleton			3	0
	FIRE MARSHAL - PENDLETON			0	0
		Totals:	7,575	10	0

County	Department Name	<u>Pc</u>	opulation	# Male Officers	# Female Officers
Pleasants					
	Pleasants Co SO		5,300	5	1
	St Marys PD		1,913	4	0
	DNR - 6 - Pleasants			1	0
	FIRE MARSHAL - PLEASANTS			0	0
	St Marys SP			2	0
		Totals:	7,213	12	1
Pocahontas					
	Marlinton SP			6	0
	Pocahontas Co SO		7,423	7	0
	Marlinton PD		1,241	1	0
	DNR - 3 - Pocahontas		•	2	0
	FIRE MARSHAL - POCAHONTAS			0	0
		Totals:	8,664	16	0
Preston					
	Preston Co SO		23,855	15	0
	Kingwood PD		2,957	4	1
	Terra Alta PD		1,517	1	0
	Rowlesburg PD		622	0	1
	Masontown PD		656	1	0
	Reedsville PD		534	1	0
	DNR - 1 - Preston			2	0
	FIRE MARSHAL - PRESTON			0	0
	Albright PD		253	0	0
	Kingwood SP			6	0
		Totals:	30,394	30	2
Putnam					
	Winfield SP			6	0
	Putnam Co SO		43,108	36	1
	Hurricane PD		6,179	14	0
	Winfield PD		2,060	4	0
	Eleanor PD		1,541	0	0
	Poca PD		1,035	0	0
	DNR - 5 - Putnam			5	0
	FIRE MARSHAL - PUTNAM			0	0
		Totals:	53,923	65	1

County Raleigh	Department Name	<u>P</u>	opulation	# Male Officers	# Female Office
	Raleigh Co SO		59,361	43	2
	Beckley PD		16,774	37	2
	Mabscott PD		1,344	4	0
	Sophia PD		1,242	4	0
	Rhodell PD		229	0	0
	DNR - 4 - Raleigh			6	0
	FIRE MARSHAL - Raleigh			0	0
	tf Tri-Lateral Drug Network Team			0	0
	Turnpike - Raleigh			10	1
	Beckley SP			18	0
	BCI - Beckley			4	1
		Totals:	78,950	126	6
Randolph					
	Elkins SP			16	0
	Randolph Co SO		21,312	9	0
	Elkins PD		7,050	8	0
	DNR - 3 - Randolph			4	0
	FIRE MARSHAL - RANDOLPH			0	0
		Totals:	28,362	37	0
Ritchie					
	Ritchie Co SO		7,540	6	0
	Harrisville PD		1,880	1	0
	Pennsboro PD		1,199	1	0
	DNR - 6 - Ritchie			1	0
	FIRE MARSHAL - Ritchie			0	0
	Harrisville SP			6	0
		Totals:	10,619	15	0
Roane					
	Spencer SP			4	0
	Roane Co SO		13,283	5	0
	Spencer PD		2,242	7	0
	DNR - 6 - Roane			1	0
	FIRE MARSHAL - ROANE			0	0
		Totals:	15,525	17	0
Summers					
	Summers Co SO		10,735	6	0
	Hinton PD		2,622	8	0
	DNR - 4 - Summers			3	0
	FIRE MARSHAL - SUMMERS			0	0
	Hinton SP			4	0
		Totals:	13,357	21	0

County Taylor	Department Name	<u>Pc</u>	opulation	# Male Officers	# Female Officers
	Grafton SP Taylor Co SO Grafton PD DNR - 1 - Taylor FIRE MARSHAL - Taylor		10,882 5,372	3 7 7 1 0	0 0 0 0
		Totals:	16,254	18	0
Tucker					
	Tucker Co SO Parsons PD DNR - 1 - Tucker		5,393 1,369	4 0 2	0 0 0
	FIRE MARSHAL - TUCKER			0	0
	Parsons SP			4	0
		Totals:	6,762	10	0
Tyler					
	Tyler Co SO		6,831	5	0
	Paden City PD		2,659	3	0
	Sistersville PD		1,479	3	0
	DNR - 6 - Tyler			1	0
	FIRE MARSHAL - TYLER			0	0
		Totals:	10,969	12	0
Upshur					
	Upshur Co SO		18,060	10	0
	Buckhannon PD		5,551	8	0
	DNR - 3 - Upshur Co			3	0
	FIRE MARSHAL - UPSHUR			0	0
	Buckhannon SP			5	0
	BCI - Buckhannon			4	0
		Totals:	23,611	30	0
Wayne					
	Wayne SP			8	0
	Wayne Co SO		30,517	18	1
	Ceredo PD		1,607	6	0
	Kenova PD		3,325	7	0
	Wayne PD		1,141	1	0
	Fort Gay PD		809	2	0
	DNR - 5 - Wayne			2	0
	FIRE MARSHAL - Wayne			0	0
		Totals:	37,399	44	1

County Webster	Department Name	<u>P</u>	<u>opulation</u>	# Male Officers	# Female Officers
	Webster Co SO Webster Springs PD DNR - 3 - Webster FIRE MARSHAL - WEBSTER Upperglade SP		8,880 769	4 2 3 0 4	0 0 0 0
		Totals:	9,649	13	0
Wetzel					
	Hundred SP Paden City SP Wetzel Co SO		8,743	3 4 9	0 0 0
	Hundred PD New Martinsville PD		326 5,604	0 11	0
	DNR - 1 - Wetzel FIRE MARSHAL - WETZEL			1 0	0 0
		Totals:	14,673	28	0
Wirt					
	Wirt Co SO DNR - 6 - Wirt		5,965	2 1	0
	FIRE MARSHAL - Wirt			0	0 0
	Elizabeth SP			3	0
		Totals:	5,965	6	0
Wood					
	Parkersburg SP			9	1
	Wood Co SO		40,791	35	1 2
	Parkersburg PD		31,562	59	1
	Vienna PD		10,667	17	0
	Williamstown PD		2,975	4	0
	DNR - 6 - Wood		,	6	0
	FIRE MARSHAL - WOOD			0	0
	tf Parkersburg Vio Crime Narc			0	0
		Totals:	85,995	130	4
Wyoming					
			00.407	40	0
	Wyoming Co SO		20,197	18	0
	Mullens PD		1,612	3	0
	Pineville PD		664	3	0
	Oceana PD DNR - 4 - Wyoming		1,445	5 2	0 0
	FIRE MARSHAL - Wyoming			0	0
	Jesse SP			3	0
		Totals:	23,918	34	0
		Grand Totals:	1,812,035	3,049	104

Crime Rate

2007

Barbour

Barbour Co SO			
Offense	Offense	Crime Rate (pe	er 1,000 persons)
All Other Larceny	1	0.0	09
Burglary/Breaking & Entering	3	0.2	27
Destruction/Damage/Vandalism of Property	4	0.3	36
Drug/Narcotic Violations	1	0.0	09
Simple Assault	3	0.2	27
Theft From Building	1	0.0	09
Theft From Motor Vehicle	1	0.0	09
Theft of Motor Vehicle Parts/Accessories	1	0.0	09
Index Offe	nse Count	Crime Rate	Population
Barbour Co SO 7		0.63	11,095
Belington PD			
Offense	Offense	Crime Rate (pe	er 1,000 persons)
Aggravated Assault	1	0.5	55
All Other Larceny	4	2.1	18
Burglary/Breaking & Entering	2	1.0	09
Destruction/Damage/Vandalism of Property	15	8.1	19
Drug Equipment Violations	2	1.0	09
Drug/Narcotic Violations	1	0.5	55
Forcible Sodomy	1	0.5	55
Motor Vehicle Theft	1	0.5	55
Shoplifting	2	1.0	09
Simple Assault	9	4.9	92
Theft From Building	1	0.5	55
Index Offe	nse Count	Crime Rate	<u>Population</u>
Belington PD 11		6.01	1,831
Philippi PD			
Offense	Offense	Crime Rate (pe	er 1,000 persons)
Aggravated Assault	3	1.0	06
All Other Larceny	7	2.4	48
Burglary/Breaking & Entering	12	4.2	25
Counterfeiting/Forgery	3	1.0	06
Destruction/Damage/Vandalism of Property	19	6.7	74

Drug/Narcotic Violations	11	3.90
False Pretenses/Swindle/Confidence Game	4	1.42
Forcible Fondling	2	0.71
Intimidation	9	3.19
Kidnaping/Abduction	1	0.35
Motor Vehicle Theft	4	1.42
Shoplifting	4	1.42
Simple Assault	30	10.63
Theft From Building	16	5.67
Theft From Coin Operated Machine or Device	1	0.35
Theft From Motor Vehicle	10	3.54

Philippi PD 1 1 20.21 Population 27 20.21 Population 2,821

Philippi SP

Offense	Offense	Crime Rate (p	er 1,000 persons)
Aggravated Assault	22		N/A
All Other Larceny	15		N/A
Burglary/Breaking & Entering	26		N/A
Counterfeiting/Forgery	6		N/A
Destruction/Damage/Vandalism of Property	/ 58		N/A
Drug/Narcotic Violations	10		N/A
False Pretenses/Swindle/Confidence Game	5		N/A
Forcible Fondling	3		N/A
Forcible Rape	1		N/A
Forcible Sodomy	3		N/A
Intimidation	10		N/A
Kidnaping/Abduction	1		N/A
Motor Vehicle Theft	11		N/A
Sexual Assault With An Object	1		N/A
Shoplifting	1		N/A
Simple Assault	31		N/A
Stolen Property Offenses	2		N/A
Theft From Building	12		N/A
Theft From Motor Vehicle	12		N/A
Theft of Motor Vehicle Parts/Accessories	8		N/A
Weapon Law Violations	2		N/A
Index Off	ense Count	Crime Rate	<u>Population</u>

Philippi SP 108

Berkelev

Berkeley Co SO

Offense	Offense	Crime Rate (per 1,000 persons)
Aggravated Assault	57	0.68
All Other Larceny	875	10.43
Arson	15	0.18

Assisting or Promoting Prostitution	1	0.01
Burglary/Breaking & Entering	281	3.35
Counterfeiting/Forgery	34	0.41
Credit Card/Automatic Teller Fraud	34	0.41
Destruction/Damage/Vandalism of Property	187	2.23
Drug Equipment Violations	1	0.01
Drug/Narcotic Violations	84	1.00
Embezzlement	1	0.01
False Pretenses/Swindle/Confidence Game	45	0.54
Forcible Fondling	3	0.04
Forcible Rape	1	0.01
Impersonation	2	0.02
Incest	2	0.02
Intimidation	165	1.97
Kidnaping/Abduction	2	0.02
Motor Vehicle Theft	59	0.70
Murder and Nonnegligent Manslaughter	3	0.04
Negligent Manslaughter	1	0.01
Pornography/Obscene Material	2	0.02
Prostitution	1	0.01
Robbery	19	0.23
Sexual Assault With An Object	24	0.29
Shoplifting	26	0.31
Simple Assault	496	5.91
Stolen Property Offenses	22	0.26
Theft From Motor Vehicle	15	0.18
Weapon Law Violations	19	0.23

Index Offense CountCrime RatePopulationBerkeley Co SO1,33615.9283,903

Martinsburg PD

Offense	Offense	Crime Rate (per 1,000 persons)	
Aggravated Assault	47	2.83	
All Other Larceny	305	18.36	
Arson	2	0.12	
Burglary/Breaking & Entering	109	6.56	
Counterfeiting/Forgery	36	2.17	
Credit Card/Automatic Teller Fraud	22	1.32	
Destruction/Damage/Vandalism of Property	97	5.84	
Drug/Narcotic Violations	314	18.90	
Embezzlement	20	1.20	
False Pretenses/Swindle/Confidence Game	31	1.87	
Forcible Fondling	4	0.24	
Forcible Rape	5	0.30	
Impersonation	1	0.06	
Intimidation	20	1.20	
Kidnaping/Abduction	2	0.12	

Motor Vehicle Theft	39	2.35
Murder and Nonnegligent Manslaughter	1	0.06
Prostitution	1	0.06
Robbery	29	1.75
Sexual Assault With An Object	4	0.24
Shoplifting	350	21.07
Simple Assault	273	16.44
Stolen Property Offenses	30	1.81
Theft From Motor Vehicle	181	10.90
Theft of Motor Vehicle Parts/Accessories	27	1.63
Weapon Law Violations	22	1.32

Index Offense CountCrime RatePopulationMartinsburg PD1,09365.8016,610

Martinsburg SP

Offense	Offense	Crime Rate (per 1,000 persons)
Aggravated Assault	68	N/A
All Other Larceny	167	N/A
Arson	8	N/A
Burglary/Breaking & Entering	159	N/A
Counterfeiting/Forgery	66	N/A
Credit Card/Automatic Teller Fraud	4	N/A
Destruction/Damage/Vandalism of Property	254	N/A
Drug Equipment Violations	1	N/A
Drug/Narcotic Violations	280	N/A
Embezzlement	7	N/A
False Pretenses/Swindle/Confidence Game	47	N/A
Forcible Fondling	9	N/A
Forcible Rape	9	N/A
Forcible Sodomy	6	N/A
Impersonation	13	N/A
Intimidation	97	N/A
Kidnaping/Abduction	4	N/A
Motor Vehicle Theft	55	N/A
Murder and Nonnegligent Manslaughter	2	N/A
Pornography/Obscene Material	1	N/A
Robbery	18	N/A
Sexual Assault With An Object	2	N/A
Shoplifting	14	N/A
Simple Assault	296	N/A
Statutory Rape	2	N/A
Stolen Property Offenses	21	N/A
Theft From Building	41	N/A
Theft From Motor Vehicle	95	N/A
Theft of Motor Vehicle Parts/Accessories	152	N/A
Weapon Law Violations	17	N/A
Wire Fraud	1	N/A

Index Offense Count Crime Rate Population 780

tf Eastern Panhandle Drug & Vio

OffenseOffenseCrime Rate (per 1,000 persons)Drug/Narcotic Violations209N/AWeapon Law Violations4N/A

Index Offense Count Crime Rate Population

tf Eastern Panhandle Drug & Vio 0

Boone

Martinsburg SP

Boone C	o SO
----------------	------

Offense	Offense	Crime Rate (per 1,000 persons)
Aggravated Assault	22	1.04
All Other Larceny	30	1.42
Burglary/Breaking & Entering	26	1.23
Destruction/Damage/Vandalism of Property	37	1.75
False Pretenses/Swindle/Confidence Game	4	0.19
Forcible Fondling	5	0.24
Forcible Rape	3	0.14
Forcible Sodomy	2	0.09
Intimidation	32	1.51
Motor Vehicle Theft	16	0.76
Pocket-picking	1	0.05
Robbery	2	0.09
Sexual Assault With An Object	4	0.19
Simple Assault	42	1.98
Theft From Building	4	0.19
Theft From Motor Vehicle	7	0.33
Theft of Motor Vehicle Parts/Accessories	5	0.24

Boone Co SO Index Offense Count Crime Rate Population 5.48 Population 21,164

Danville PD

Offense	Offense	Crime Rate (per 1,000 persons)
All Other Larceny	4	7.43
Burglary/Breaking & Entering	2	3.72
Destruction/Damage/Vandalism of Property	1	1.86
Drug/Narcotic Violations	3	5.58
False Pretenses/Swindle/Confidence Game	1	1.86
Impersonation	1	1.86
Motor Vehicle Theft	2	3.72
Shoplifting	8	14.87
Simple Assault	2	3.72

Danville PD 16 Crime Rate Population 538

Danville SP

Offense	Offense	Crime Rate (p	er 1,000 persons)
Aggravated Assault	24		N/A
All Other Larceny	132	N/A	
Arson	4		N/A
Burglary/Breaking & Entering	60		N/A
Counterfeiting/Forgery	10		N/A
Credit Card/Automatic Teller Fraud	4		N/A
Destruction/Damage/Vandalism of Property	85		N/A
Drug Equipment Violations	1		N/A
Drug/Narcotic Violations	45		N/A
Embezzlement	1		N/A
False Pretenses/Swindle/Confidence Game	19		N/A
Forcible Fondling	1		N/A
Impersonation	10		N/A
Intimidation	19		N/A
Motor Vehicle Theft	27		N/A
Pornography/Obscene Material	1		N/A
Robbery	1		N/A
Sexual Assault With An Object	1	N/A	
Shoplifting	12	N/A	
Simple Assault	131	N/A	
Stolen Property Offenses	2	N/A	
Theft From Motor Vehicle	5	N/A	
Theft of Motor Vehicle Parts/Accessories	39	N/A	
Weapon Law Violations	3		N/A
Index Offe	ense Count	Crime Rate	Population
	00		
DNR - 5 - Boone			
Offense	Offense	Crime Rate (p	er 1,000 persons)
Destruction/Damage/Vandalism of Property	1		N/A
Drug/Narcotic Violations	3		N/A
Stolen Property Offenses	1		N/A
Weapon Law Violations	1		N/A
Index Offe	ense Count	Crime Rate	Population
)		
FIRE MARSHAL - Boone			
Offense	Offense	Crime Rate (p	er 1,000 persons)
Arson	1		N/A
Index Offe	ense Count	Crime Rate	<u>Population</u>
FIRE MARSHAL - Boone)		
Madison PD			
Offense	Offense	Crime Rate (p	er 1,000 persons)
Aggravated Assault	7	-	68

All Other Larceny	16	6.13
Arson	1	0.38
Burglary/Breaking & Entering	13	4.98
Counterfeiting/Forgery	2	0.77
Credit Card/Automatic Teller Fraud	1	0.38
Destruction/Damage/Vandalism of Property	18	6.90
Drug Equipment Violations	3	1.15
Drug/Narcotic Violations	10	3.83
False Pretenses/Swindle/Confidence Game	1	0.38
Intimidation	10	3.83
Kidnaping/Abduction	1	0.38
Motor Vehicle Theft	6	2.30
Robbery	1	0.38
Shoplifting	12	4.60
Simple Assault	39	14.94
Stolen Property Offenses	1	0.38
Theft From Building	4	1.53
Theft From Motor Vehicle	6	2.30
Theft of Motor Vehicle Parts/Accessories	1	0.38
Weapon Law Violations	1	0.38

Index Offense CountCrime RatePopulationMadison PD6625.292,610

Whitesville SP

Whitesville SP		
Offense	Offense	Crime Rate (per 1,000 persons)
Aggravated Assault	7	N/A
All Other Larceny	47	N/A
Arson	1	N/A
Burglary/Breaking & Entering	19	N/A
Counterfeiting/Forgery	7	N/A
Destruction/Damage/Vandalism of Property	28	N/A
Drug Equipment Violations	1	N/A
Drug/Narcotic Violations	17	N/A
False Pretenses/Swindle/Confidence Game	1	N/A
Forcible Rape	1	N/A
Impersonation	2	N/A
Intimidation	7	N/A
Motor Vehicle Theft	3	N/A
Robbery	1	N/A
Simple Assault	16	N/A
Stolen Property Offenses	3	N/A
Theft From Motor Vehicle	4	N/A
Theft of Motor Vehicle Parts/Accessories	3	N/A
Weapon Law Violations	5	N/A
Wire Fraud	12	N/A

Braxton

Braxton Co SO

Offense	Offense	Crime Rate (per 1,000 persons)
Aggravated Assault	9	0.72
All Other Larceny	24	1.93
Arson	1	0.08
Burglary/Breaking & Entering	10	0.81
Counterfeiting/Forgery	1	0.08
Destruction/Damage/Vandalism of Property	19	1.53
Drug/Narcotic Violations	15	1.21
False Pretenses/Swindle/Confidence Game	10	0.81
Forcible Fondling	1	0.08
Intimidation	7	0.56
Motor Vehicle Theft	1	0.08
Shoplifting	1	0.08
Simple Assault	10	0.81
Theft From Building	1	0.08
Theft of Motor Vehicle Parts/Accessories	1	0.08
Weapon Law Violations	2	0.16

Braxton Co SO Index Offense Count Crime Rate Population 12,416

Sutton SP

Offense	Offense	Crime Rate (per 1,000 persons)
Aggravated Assault	16	N/A
All Other Larceny	16	N/A
Arson	1	N/A
Burglary/Breaking & Entering	18	N/A
Counterfeiting/Forgery	8	N/A
Destruction/Damage/Vandalism of Property	49	N/A
Drug/Narcotic Violations	79	N/A
Embezzlement	1	N/A
False Pretenses/Swindle/Confidence Game	9	N/A
Forcible Fondling	1	N/A
Forcible Rape	5	N/A
Forcible Sodomy	1	N/A
Impersonation	3	N/A
Incest	1	N/A
Intimidation	8	N/A
Kidnaping/Abduction	2	N/A
Motor Vehicle Theft	13	N/A
Purse-snatching	1	N/A
Robbery	1	N/A

Sexual Assault With An Object	2	N/A
Shoplifting	4	N/A
Simple Assault	38	N/A
Stolen Property Offenses	4	N/A
Theft From Building	15	N/A
Theft From Motor Vehicle	14	N/A
Theft of Motor Vehicle Parts/Accessories	7	N/A
Weapon Law Violations	4	N/A

Index Offense Count Crime Rate Population 110

Sutton SP 11

Brooke

Beth	any	PD

Offense	Offense	Crime Rate (per 1,000 persons)	
Drug/Narcotic Violations	1	1.02	
Index C Bethany PD	Offense Count 0	Crime Rate Population 977	
Brooke Co SO			
Offense	Offense	Crime Rate (per 1,000 persons)	
Aggravated Assault	20	1.46	
All Other Larceny	32	2.34	
Arson	3	0.22	
Burglary/Breaking & Entering	23	1.68	
Counterfeiting/Forgery	5	0.37	
Credit Card/Automatic Teller Fraud	4	0.29	
Destruction/Damage/Vandalism of Prope	rty 52	3.81	
Drug Equipment Violations	1	0.07	
Drug/Narcotic Violations	15	1.10	
Embezzlement	1	0.07	
False Pretenses/Swindle/Confidence Gar	ne g	0.66	
Forcible Fondling	2	0.15	
Forcible Rape	1	0.07	
Intimidation	14	1.03	
Kidnaping/Abduction	1	0.07	
Motor Vehicle Theft	5	0.37	
Murder and Nonnegligent Manslaughter	1	0.07	
Purse-snatching	1	0.07	
Shoplifting	1	0.07	
Simple Assault	49	3.59	
Statutory Rape	1	0.07	
Theft From Building	1	0.07	
Theft From Coin Operated Machine or De	vic€ 1	0.07	
Theft From Motor Vehicle	11	0.81	
Theft of Motor Vehicle Parts/Accessories	2	0.15	
Weapon Law Violations	2	0.15	

Brooke Co SO	Index Offe 99	nse Count	Crime Rate 7.25	Population 13,655
	3.	,	7.20	10,000
Follansbee PD		044	Orima Data (n.	4 000 \
Offense		Offense		er 1,000 persons)
Aggravated Assault		2	0.6	
All Other Larceny Arson		3	1.0	
		2	0.6	
Burglary/Breaking & Entering		9	3.1	
Counterfeiting/Forgery	of Droporty	2	0.6	
Destruction/Damage/Vandalism	or Property	15	5.1	-
Drug/Narcotic Violations False Pretenses/Swindle/Confid	anaa Cama	1	0.3	
Intimidation	ence Game	2	0.6	
		4	1.3	-
Kidnaping/Abduction		1	0.3	
Motor Vehicle Theft		2	0.6	
Robbery		1	0.3	35
Simple Assault		16	5.5	
Stolen Property Offenses		2	0.6	69
Theft From Building		7	2.4	12
Theft From Motor Vehicle		8	2.7	77
	Index Offe	nse Count	Crime Rate	Population
Follansbee PD	32	2	11.06	2,893
Wellsburg PD				
Offense		Offense	Crime Rate (pe	er 1,000 persons)
All Other Larceny		1	0.38	
Burglary/Breaking & Entering		1	0.3	38
False Pretenses/Swindle/Confid	ence Game	2	0.7	76
	Index Offe	nse Count	Crime Rate	Population
Wellsburg PD	2		0.76	2,648
Wellsburg SP				
Offense		Offense	Crime Pate (no	er 1,000 persons)
Aggravated Assault			Crime Nate (pe	
All Other Larceny		3		N/A
Burglary/Breaking & Entering		5		N/A
Counterfeiting/Forgery		3	N/A	
Credit Card/Automatic Teller Fra	d	3	N/A	
		2	N/A	
Destruction/Damage/Vandalism	or Property	7	N/A	
Drug/Narcotic Violations		16		N/A
Embezzlement	anaa Cama	1	N/A	
False Pretenses/Swindle/Confid	ence Game	2		N/A
Forcible Rape		1		N/A
Intimidation		2		N/A
Kidnaping/Abduction		1		N/A
Pornography/Obscene Material		2		N/A

Sexual Assault With An Object	2	N/A
Simple Assault	3	N/A
Theft From Motor Vehicle	1	N/A
Theft of Motor Vehicle Parts/Accessories	1	N/A

Index Offense Count 14 Crime Rate Population

Wellsburg SP

Cabell

Barboursville PD

Offense	Offense	Crime Rate (per 1,000 persons)
Aggravated Assault	6	1.83
All Other Larceny	44	13.43
Burglary/Breaking & Entering	36	10.99
Counterfeiting/Forgery	15	4.58
Credit Card/Automatic Teller Fraud	11	3.36
Destruction/Damage/Vandalism of Property	60	18.32
Drug Equipment Violations	2	0.61
Drug/Narcotic Violations	37	11.29
Embezzlement	7	2.14
False Pretenses/Swindle/Confidence Game	14	4.27
Forcible Fondling	1	0.31
Impersonation	1	0.31
Intimidation	7	2.14
Motor Vehicle Theft	5	1.53
Robbery	1	0.31
Shoplifting	292	89.13
Simple Assault	44	13.43
Statutory Rape	1	0.31
Stolen Property Offenses	6	1.83
Theft From Building	11	3.36
Theft From Motor Vehicle	25	7.63
Theft of Motor Vehicle Parts/Accessories	12	3.66
Weapon Law Violations	3	0.92

	Index Offense Count	Crime Rate	<u>Population</u>
Barboursville PD	432	131.87	3,276

Cabell CO SO

Offense	Offense	Crime Rate (per 1,000 persons)
Aggravated Assault	20	0.47
All Other Larceny	315	7.39
Arson	6	0.14
Burglary/Breaking & Entering	218	5.12
Counterfeiting/Forgery	36	0.84
Credit Card/Automatic Teller Fraud	24	0.56
Destruction/Damage/Vandalism of Property	364	8.54
Drug Equipment Violations	1	0.02

Drug/Narcotic Violations	114	2.68
Embezzlement	27	0.63
False Pretenses/Swindle/Confidence Game	24	0.56
Forcible Fondling	7	0.16
Forcible Rape	6	0.14
Forcible Sodomy	1	0.02
Impersonation	9	0.21
Intimidation	3	0.07
Kidnaping/Abduction	2	0.05
Motor Vehicle Theft	89	2.09
Purse-snatching	1	0.02
Robbery	15	0.35
Shoplifting	56	1.31
Simple Assault	344	8.07
Stolen Property Offenses	12	0.28
Theft From Motor Vehicle	105	2.46
Theft of Motor Vehicle Parts/Accessories	45	1.06
Weapon Law Violations	7	0.16

Index Offense CountCrime RatePopulationCabell CO SO87020.4242,612

FIRE MARSHAL - Cabell

Offense	Offense	Crime Rate (per 1,000 persons)
Arson	5	N/A

FIRE MARSHAL - Cabell 0 Crime Rate Population

Huntington PD

Humington i D		
Offense	Offense	Crime Rate (per 1,000 persons)
Aggravated Assault	121	2.49
All Other Larceny	1,374	28.23
Arson	27	0.55
Assisting or Promoting Prostitution	1	0.02
Burglary/Breaking & Entering	1,149	23.61
Counterfeiting/Forgery	118	2.42
Destruction/Damage/Vandalism of Property	926	19.03
Drug/Narcotic Violations	215	4.42
Embezzlement	28	0.58
False Pretenses/Swindle/Confidence Game	132	2.71
Forcible Fondling	21	0.43
Forcible Rape	47	0.97
Intimidation	1	0.02
Kidnaping/Abduction	8	0.16
Motor Vehicle Theft	298	6.12
Murder and Nonnegligent Manslaughter	3	0.06
Prostitution	49	1.01
Purse-snatching	3	0.06

Robbery	181	3.7	72
Sexual Assault With An Object	9	0.	18
Shoplifting	68	1.4	40
Simple Assault	842	17.3	30
Theft From Building	13	0.2	27
Theft From Motor Vehicle	608	12.4	49
Weapon Law Violations	9	0.	18
Welfare Fraud	2	0.0	04
Inde	ex Offense Count	Crime Rate	Population
Huntington PD	3,865	79.41	48,669
Huntington SP			
Offense	Offense	Crime Rate (pe	er 1,000 persons)
Aggravated Assault	10		N/A
All Other Larceny	247		N/A
Arson	1		N/A
Assisting or Promoting Prostitution	1		N/A
Burglary/Breaking & Entering	115		N/A
Counterfeiting/Forgery	30		N/A
Credit Card/Automatic Teller Fraud	26		N/A
Destruction/Damage/Vandalism of Pro	perty 148		N/A
Drug/Narcotic Violations	98		N/A
Embezzlement	13		N/A
False Pretenses/Swindle/Confidence (Game 22		N/A
Forcible Fondling	17		N/A
Forcible Rape	2		N/A
Forcible Sodomy	1		N/A
Impersonation	9		N/A
Intimidation	32		N/A
Kidnaping/Abduction	1		N/A
Motor Vehicle Theft	50		N/A
Murder and Nonnegligent Manslaught	er 1		N/A
Purse-snatching	9		N/A
Sexual Assault With An Object	1		N/A
Shoplifting	230		N/A
Simple Assault	186		N/A
Statutory Rape	1		N/A
Stolen Property Offenses	4		N/A
Theft From Building	4		N/A
Theft From Motor Vehicle	. 45		N/A
Theft of Motor Vehicle Parts/Accessor	104		N/A
Weapon Law Violations	9		N/A
Inde Huntington SP	ex Offense Count 817	Crime Rate	<u>Population</u>
Marshall Univ Police	~··		
IVIAI SIIAII UIIIV FUIICE			

Offense

32

Crime Rate (per 1,000 persons)

Offense

Aggravated Assault	2	N/A
All Other Larceny	11	N/A
Arson	2	N/A
Burglary/Breaking & Entering	8	N/A
Counterfeiting/Forgery	2	N/A
Credit Card/Automatic Teller Fraud	2	N/A
Destruction/Damage/Vandalism of Property	65	N/A
Drug/Narcotic Violations	31	N/A
False Pretenses/Swindle/Confidence Game	5	N/A
Intimidation	15	N/A
Kidnaping/Abduction	1	N/A
Motor Vehicle Theft	2	N/A
Pocket-picking	1	N/A
Simple Assault	21	N/A
Stolen Property Offenses	17	N/A
Theft From Building	92	N/A
Theft From Motor Vehicle	18	N/A
Theft of Motor Vehicle Parts/Accessories	9	N/A
Weapon Law Violations	9	N/A

<u>Index Offense Count</u> <u>Crime Rate</u> <u>Population</u>

Marshall Univ Police 143

Milton PD

Offense	Offense	Crime Rate (per 1,000 persons)
Aggravated Assault	6	2.52
All Other Larceny	15	6.31
Burglary/Breaking & Entering	14	5.89
Counterfeiting/Forgery	1	0.42
Destruction/Damage/Vandalism of Property	3	1.26
Drug Equipment Violations	5	2.10
Drug/Narcotic Violations	13	5.47
Forcible Fondling	1	0.42
Intimidation	2	0.84
Motor Vehicle Theft	4	1.68
Shoplifting	1	0.42
Simple Assault	20	8.41
Statutory Rape	1	0.42
Theft From Building	10	4.21
Theft From Motor Vehicle	9	3.79
Weapon Law Violations	1	0.42

Index Offense CountCrime RatePopulationMilton PD5924.822,377

tf Huntington Drug & Vio Crime

Offense	Offense	Crime Rate (per 1,000 persons)
Counterfeiting/Forgery	1	N/A
Drug/Narcotic Violations	15	N/A

1

N/A

tf Huntington Drug & Vio Crime

Index Offense Count

Crime Rate

Population

Calhoun

			O-11	
FIRE	WAK	SHAL	- Calhou	ın

Offense	Offense	Crime Rate (per 1,000 persons)
Arson	1	N/A

Index Offense Count Crime Rate Population 0

FIRE MARSHAL - Calhoun

Grantsville SP

Grantsville SF			
Offense	Offense	Crime Rate (p	per 1,000 persons
Aggravated Assault	10		N/A
All Other Larceny	24		N/A
Arson	7		N/A
Burglary/Breaking & Entering	17		N/A
Counterfeiting/Forgery	5		N/A
Destruction/Damage/Vandalism of Property	42		N/A
Drug Equipment Violations	1		N/A
Drug/Narcotic Violations	15		N/A
False Pretenses/Swindle/Confidence Game	3		N/A
Forcible Fondling	2		N/A
Forcible Rape	1		N/A
Forcible Sodomy	2		N/A
Impersonation	2		N/A
Intimidation	14		N/A
Motor Vehicle Theft	14		N/A
Pocket-picking	1		N/A
Purse-snatching	1		N/A
Sexual Assault With An Object	1		N/A
Shoplifting	2		N/A
Simple Assault	43		N/A
Stolen Property Offenses	1		N/A
Theft From Building	5		N/A
Theft From Motor Vehicle	5		N/A
Theft of Motor Vehicle Parts/Accessories	4		N/A
Weapon Law Violations	2		N/A
Index Offe	nco Count	Crimo Bato	Population

Index Offense Count <u>Crime Rate</u> <u>Population</u>

Grantsville SP

84

Clay SP

Offense Offense Crime Rate (per 1,000 persons)

Aggravated Assault	6	N/A
All Other Larceny	34	N/A
Arson	4	N/A
Burglary/Breaking & Entering	29	N/A
Counterfeiting/Forgery	52	N/A
Credit Card/Automatic Teller Fraud	4	N/A
Destruction/Damage/Vandalism of Property	24	N/A
Drug Equipment Violations	1	N/A
Drug/Narcotic Violations	19	N/A
False Pretenses/Swindle/Confidence Game	6	N/A
Forcible Fondling	3	N/A
Forcible Rape	2	N/A
Forcible Sodomy	1	N/A
Impersonation	1	N/A
Intimidation	5	N/A
Motor Vehicle Theft	12	N/A
Pornography/Obscene Material	1	N/A
Robbery	1	N/A
Shoplifting	2	N/A
Simple Assault	43	N/A
Theft From Building	1	N/A
Theft From Motor Vehicle	5	N/A
Theft of Motor Vehicle Parts/Accessories	8	N/A
Weapon Law Violations	2	N/A

<u>Index Offense Count</u> <u>Crime Rate</u> <u>Population</u>
Clay SP 100

FIRE MARSHAL - Clay

Offense Offense Crime Rate (per 1,000 persons)

1 Ν/Δ

FIRE MARSHAL - Clay

INE MANORAL - Clay

Doddridae

Doddridge Co SO

Offense	Offense	Crime Rate (per 1,000 persons)
All Other Larceny	6	0.91
Arson	1	0.15
Drug/Narcotic Violations	5	0.75
Intimidation	2	0.30
Sexual Assault With An Object	1	0.15
Simple Assault	16	2.42
Theft From Motor Vehicle	1	0.15
Weapon Law Violations	1	0.15

	Index Offense Count	Crime Rate	Population
Doddridge Co SO	7	1.06	6,623

West Union PD

Offense	Offense	Crime Rate (per 1,000 persons)
All Other Larceny	2	2.48
Burglary/Breaking & Entering	2	2.48
Destruction/Damage/Vandalism of Property	2	2.48
Drug/Narcotic Violations	2	2.48
Simple Assault	7	8.68
Theft From Building	1	1.24
Theft From Motor Vehicle	1	1.24

West Union SP

Offense	Offense	Crime Rate (per 1,000 persons)
Aggravated Assault	2	N/A
All Other Larceny	7	N/A
Burglary/Breaking & Entering	13	N/A
Destruction/Damage/Vandalism of Property	11	N/A
Drug Equipment Violations	1	N/A
Drug/Narcotic Violations	6	N/A
Embezzlement	1	N/A
Extortion/Blackmail	1	N/A
False Pretenses/Swindle/Confidence Game	2	N/A
Forcible Fondling	1	N/A
Impersonation	1	N/A
Intimidation	6	N/A
Motor Vehicle Theft	2	N/A
Sexual Assault With An Object	2	N/A
Simple Assault	8	N/A
Weapon Law Violations	1	N/A

West Union SP Index Offense Count Crime Rate Population

24

Favette

Ansted PD

Offense	Offense	Crime Rate (per 1,000 persons)
All Other Larceny	2	1.25
Burglary/Breaking & Entering	2	1.25
Destruction/Damage/Vandalism of Property	1	0.63
Forcible Fondling	1	0.63
Shoplifting	2	1.25
Simple Assault	2	1.25
Theft of Motor Vehicle Parts/Accessories	1	0.63

Ansted PD	Index Offense Count 7		Crime Rate 4.38	Population 1,597
Fayette Co SO				
Offense		Offense	Crime Rate (pe	er 1,000 persons)
Aggravated Assault		 58	1.9	
All Other Larceny		120	3.9	
Arson		8	0.2	
Assisting or Promoting Prostitut	ion	1	0.0	03
Burglary/Breaking & Entering		161	5.2	26
Counterfeiting/Forgery		10	0.3	33
Credit Card/Automatic Teller Fra	ud	2	0.0	07
Destruction/Damage/Vandalism	of Property	158	5. ⁻	16
Drug/Narcotic Violations		13	0.4	42
Extortion/Blackmail		1	0.0	03
False Pretenses/Swindle/Confide	ence Game	27	0.0	88
Forcible Fondling		11	0.3	36
Forcible Rape		9	0.2	29
Forcible Sodomy		3	0.	10
Intimidation		31	1.0	01
Kidnaping/Abduction		1	0.0	
Motor Vehicle Theft		42	1.3	
Murder and Nonnegligent Mansla	aughter	1	0.0	
Purse-snatching		2	0.0	
Robbery		3	0.	
Sexual Assault With An Object		1	0.0	03
Shoplifting		4	0.	
Simple Assault		202	6.0	
Stolen Property Offenses		5	0.4	
Theft From Building		2	0.0	07
Theft From Coin Operated Machi	ne or Device	_	0.	_
Theft From Motor Vehicle		33	1.0	
Theft of Motor Vehicle Parts/Acc	essories	44	1.4	
Weapon Law Violations		14	0.4	
Fayette Co SO	Index Offer 482		<u>Crime Rate</u> 15.75	Population 30,597
Fayetteville PD		_		,
Offense		Offense	Crime Rate (no	er 1,000 persons)
All Other Larceny				
Burglary/Breaking & Entering		8	3.0	
Counterfeiting/Forgery		7	2.0	
Credit Card/Automatic Teller Fra	ud	2	0.7	
Destruction/Damage/Vandalism		1	0.3	
False Pretenses/Swindle/Confide		19	7.	
Forcible Fondling	JIICE Gaille	2	0.7	
-		1		38
Impersonation		1	0.3	38

Intimidation	5	1.8	39
Motor Vehicle Theft	3	1.1	14
Robbery	1	0.3	38
Shoplifting	12	4.5	54
Simple Assault	4	1.5	51
Theft From Building	18	6.8	32
Theft From Motor Vehicle	4	1.5	51
Theft of Motor Vehicle Parts/Accessories	4	1.5	51
Index Off	ense Count	Crime Rate	Population
	57	21.58	2,641
FIRE MARSHAL - Fayette			
Offense	Offense	Crime Rate (pe	er 1,000 persons)
Arson	2		N/A
Index Off	ense Count	Crime Rate	Population
	0		
Gauley Bridge PD			
Offense	Offense	Crime Rate (pe	er 1,000 persons)
All Other Larceny	2	2.8	38
Burglary/Breaking & Entering	1	1.4	14
Destruction/Damage/Vandalism of Property	/ 3	4.3	32
Simple Assault	4	5.7	76
Theft From Motor Vehicle	1	1.4	14
Index Off	ense Count	Crime Rate	Population
	4	5.76	694
Gauley Bridge SP			
Offense	Offense	Crime Rate (pe	er 1,000 persons)
Aggravated Assault	1		N/A
All Other Larceny	16		N/A
Burglary/Breaking & Entering	12		N/A
Counterfeiting/Forgery	4		N/A
Credit Card/Automatic Teller Fraud	1		N/A
Destruction/Damage/Vandalism of Property	/ 16		N/A
Drug Equipment Violations	1		N/A
Drug/Narcotic Violations	5		N/A
False Pretenses/Swindle/Confidence Game	1		N/A
Forcible Fondling	1		N/A
Intimidation	3		N/A
Motor Vehicle Theft	3		N/A
Pornography/Obscene Material	1		N/A
Simple Assault	13		N/A
Stolen Property Offenses	1		N/A
Theft From Building	1		N/A
I bott Evens Meter Velicie			

Theft From Motor Vehicle

Theft of Motor Vehicle Parts/Accessories

N/A

N/A

9

Gauley Bridge SP	Index Offer	_	Crime Rate	<u>Population</u>
, ,	71			
Montgomery PD				
Offense		Offense		er 1,000 persons)
Aggravated Assault		1	0.9	
All Other Larceny		11	5.7	
Arson		1	0.9	
Burglary/Breaking & Entering	(D	10	5.	. •
Destruction/Damage/Vandalism o	t Property	22	11.4	43
Drug Equipment Violations		6	3.	12
Drug/Narcotic Violations		1	0.9	52
Intimidation		2	1.0	04
Motor Vehicle Theft		5	2.0	60
Shoplifting		8	4.	16
Simple Assault		14	7.2	27
Theft From Building		3	1.5	56
Theft From Motor Vehicle		9	4.0	68
Theft of Motor Vehicle Parts/Acce	ssories	2	1.0	04
Weapon Law Violations		5	2.0	60
	Index Offer	nse Count	Crime Rate	Population
Montgomery PD	49		25.45	1,925
Oak Hill SP				
Offense		Offense	Crime Rate (pe	er 1,000 persons)
Aggravated Assault		5		N/A
All Other Larceny		46		N/A
Burglary/Breaking & Entering		49		N/A
Counterfeiting/Forgery		13		N/A
Credit Card/Automatic Teller Frau	ıd	3		N/A
Destruction/Damage/Vandalism o	f Property	40		N/A
Drug/Narcotic Violations		24		N/A
Embezzlement		2		N/A
False Pretenses/Swindle/Confider	nce Game	4		N/A
Forcible Fondling		7		N/A
Forcible Sodomy		3		N/A
Impersonation		2		N/A
Intimidation		_ 15		N/A
Kidnaping/Abduction		1		N/A
Motor Vehicle Theft		19		N/A
Murder and Nonnegligent Mansla	ughter	1		N/A
Sexual Assault With An Object		2		N/A
Simple Assault		38		N/A
Stolen Property Offenses		1		N/A
Theft From Building		1 12		N/A
Theft From Motor Vehicle		36		N/A
Theft of Motor Vehicle Parts/Acce	ssories	3		N/A
		5		14/7

Theft From Motor Vehicle

Gilmer Co SO

Troupon Law Troidinone	3		N/A
Oak Hill SP	dex Offense Count 171	Crime Rate	<u>Population</u>
Turnpike - Fayette			
Offense	Offense	Crime Rate (n	er 1,000 persons)
All Other Larceny	2	Jimo Rate (p	N/A
Destruction/Damage/Vandalism of P			N/A
Drug/Narcotic Violations	7		N/A
_	_		
	dex Offense Count	Crime Rate	<u>Population</u>
Turnpike - Fayette	2		
WVU Tech-Security			
Offense	Offense	Crime Rate (p	er 1,000 persons)
All Other Larceny	10		N/A
Arson	1		N/A
Burglary/Breaking & Entering	18		N/A
Destruction/Damage/Vandalism of P	roperty ₁₂		N/A
Drug/Narcotic Violations	1		N/A
Intimidation	10		N/A
Motor Vehicle Theft	2		N/A
Sexual Assault With An Object	1		N/A
Simple Assault	11		N/A
Theft From Building	7		N/A
Theft From Motor Vehicle	2		N/A
Weapon Law Violations	1		N/A
Ind WVU Tech-Security	dex Offense Count 39	Crime Rate	<u>Population</u>
Gilmer			
FIRE MARSHAL - Gilmer			
Offense	Offense	Crime Rate (p	er 1,000 persons)
Arson	1		N/A
FIRE MARSHAL - Gilmer	dex Offense Count 0	Crime Rate	<u>Population</u>
Gilmer Co SO			
Offense	Offense	Crime Rate (p	er 1,000 persons)
Aggravated Assault	1	0.	18
All Other Larceny	2	0.:	37
Destruction/Damage/Vandalism of P	roperty 11	2.	02
Simple Assault	3	0.	55
Theft From Building	1	0.	18

0.74

Crime Rate

1.47

Population

5,434

4

Index Offense Count

Glenville PD

Glenville PD			
Offense	Offense	Crime Rate (per 1,000 persons)	
Aggravated Assault	1	0.68	
All Other Larceny	3	2.04	
Burglary/Breaking & Entering	4	2.	72
Destruction/Damage/Vandalism of Property	4	2.	72
Drug/Narcotic Violations	2	1.	36
Impersonation	1	0.	68
Intimidation	1	0.	68
Motor Vehicle Theft	1		68
Shoplifting	7		76
Simple Assault	14		52
Theft From Building	3		04
Theft From Motor Vehicle	2		36
Weapon Law Violations	1		68
-			
	ense Count	Crime Rate	Population 4 470
Glenville PD 2	21	14.29	1,470
Glenville SP			
Offense	Offense	Crime Rate (p	er 1,000 persons)
Aggravated Assault	6		N/A
All Other Larceny	16	N/A	
Burglary/Breaking & Entering	11	N/A	
Counterfeiting/Forgery	4	N/A	
Destruction/Damage/Vandalism of Property	/ 18	N/A	
Drug/Narcotic Violations	17	N/A	
Embezzlement	1	N/A	
False Pretenses/Swindle/Confidence Game	5		N/A
Forcible Fondling	1		N/A
Forcible Rape	1		N/A
Impersonation	1		N/A
Intimidation	15		N/A
Motor Vehicle Theft	6		N/A
Shoplifting	3		N/A
Simple Assault	12		N/A
Stolen Property Offenses	2	N/A	
Theft From Building	2		N/A
Theft From Motor Vehicle	1	N/A N/A	
Weapon Law Violations	2		N/A
•			
	ense Count 16	Crime Rate	<u>Population</u>
Glenville State College			
Offense	Offense	Crime Rate (p	er 1,000 persons)

Offense	Offense	Crime Rate (per 1,000 persons)
All Other Larceny	11	N/A
Arson	1	N/A

Burglary/Breaking & Entering	7	N/A
Destruction/Damage/Vandalism of Property	1	N/A
Drug/Narcotic Violations	2	N/A
Theft From Building	2	N/A
Theft From Motor Vehicle	1	N/A

Index Offense Count Crime Rate Population

Glenville State College

Grant

Grant Co SO

Offense	Offense	Crime Rate (per 1,000 persons)
Aggravated Assault	6	0.67
All Other Larceny	10	1.12
Burglary/Breaking & Entering	5	0.56
Counterfeiting/Forgery	1	0.11
Destruction/Damage/Vandalism of Property	21	2.35
Drug Equipment Violations	1	0.11
Drug/Narcotic Violations	10	1.12
False Pretenses/Swindle/Confidence Game	1	0.11
Forcible Rape	1	0.11
Impersonation	1	0.11
Kidnaping/Abduction	1	0.11
Motor Vehicle Theft	2	0.22
Robbery	1	0.11
Shoplifting	3	0.34
Simple Assault	26	2.91
Statutory Rape	1	0.11
Theft From Building	2	0.22
Theft From Motor Vehicle	1	0.11
Theft of Motor Vehicle Parts/Accessories	1	0.11

Petersburg SP

Offense	Offense	Crime Rate (per 1,000 persons)
Aggravated Assault	3	N/A
All Other Larceny	10	N/A
Burglary/Breaking & Entering	9	N/A
Counterfeiting/Forgery	5	N/A
Destruction/Damage/Vandalism of Property	20	N/A
Drug/Narcotic Violations	21	N/A
False Pretenses/Swindle/Confidence Game	6	N/A
Forcible Fondling	3	N/A
Forcible Rape	3	N/A
Impersonation	2	N/A
Intimidation	10	N/A

Motor Vehicle Theft	5	N/A
Simple Assault	28	N/A
Theft From Building	2	N/A
Theft From Motor Vehicle	2	N/A
Theft of Motor Vehicle Parts/Accessories	4	N/A
Weapon Law Violations	4	N/A

Index Offense Count Crime Rate Population

Petersburg SP 38

tf Potomac Highland Drug & Vio

Offense Offense Crime Rate (per 1,000 persons)

Drug/Narcotic Violations 20 N/A

Index Offense Count Crime Rate Population

tf Potomac Highland Drug & Vio 0

Greenbrier

DNR - 4 - Greenbrier

Offense Offense Crime Rate (per 1,000 persons)

Drug/Narcotic Violations 3 N/A

Index Offense Count Crime Rate Population

DNR - 4 - Greenbrier

Greenbrier Co SO

Offense	Offense	Crime Rate (per 1,000 persons)
Aggravated Assault	8	0.32
All Other Larceny	15	0.60
Arson	2	0.08
Burglary/Breaking & Entering	58	2.33
Counterfeiting/Forgery	5	0.20
Credit Card/Automatic Teller Fraud	1	0.04
Destruction/Damage/Vandalism of Property	52	2.09
Drug Equipment Violations	1	0.04
Drug/Narcotic Violations	14	0.56
Embezzlement	2	0.08
False Pretenses/Swindle/Confidence Game	1	0.04
Forcible Fondling	2	0.08
Forcible Rape	1	0.04
Impersonation	3	0.12
Intimidation	19	0.76
Kidnaping/Abduction	1	0.04
Motor Vehicle Theft	14	0.56
Murder and Nonnegligent Manslaughter	1	0.04
Shoplifting	11	0.44
Simple Assault	34	1.36
Statutory Rape	1	0.04
Theft From Building	34	1.36

Theft From Coin Operated Machine o	r Device 1	0.0	04
Theft From Motor Vehicle	19	0.	
Theft of Motor Vehicle Parts/Accessor	ries 2	0.	08
Weapon Law Violations	3	0.	12
Wire Fraud	1	0.	04
Ind	ex Offense Count	Crime Rate	Po

	Index Offense Count	Crime Rate	<u>Population</u>
Greenbrier Co SO	164	6.58	24,940

Lewisburg PD

Offense	Offense	Crime Rate (per 1,000 persons)
Aggravated Assault	1	0.28
All Other Larceny	1	0.28
Burglary/Breaking & Entering	2	0.56
Counterfeiting/Forgery	1	0.28
Drug/Narcotic Violations	2	0.56
Embezzlement	1	0.28
False Pretenses/Swindle/Confidence Game	1	0.28
Motor Vehicle Theft	1	0.28
Shoplifting	7	1.97
Simple Assault	5	1.41
Theft From Building	4	1.13

Lewisburg PD Index Offense Count 6 Crime Rate 7 4.50 Population 3,554

Lewisburg SP

Offense	Offense	Crime Rate (per 1,000 persons)
Aggravated Assault	6	N/A
All Other Larceny	46	N/A
Assisting or Promoting Prostitution	1	N/A
Burglary/Breaking & Entering	28	N/A
Counterfeiting/Forgery	6	N/A
Credit Card/Automatic Teller Fraud	3	N/A
Destruction/Damage/Vandalism of Property	29	N/A
Drug/Narcotic Violations	24	N/A
Embezzlement	1	N/A
False Pretenses/Swindle/Confidence Game	11	N/A
Forcible Fondling	4	N/A
Forcible Rape	1	N/A
Impersonation	1	N/A
Intimidation	14	N/A
Motor Vehicle Theft	9	N/A
Purse-snatching	1	N/A
Sexual Assault With An Object	2	N/A
Shoplifting	2	N/A
Simple Assault	31	N/A
Statutory Rape	1	N/A
Stolen Property Offenses	1	N/A

Theft From Building	2	N/A
Theft From Motor Vehicle	8	N/A
Theft of Motor Vehicle Parts/Accessories	5	N/A
Weapon Law Violations	2	N/A

<u>Index Offense Count</u> <u>Crime Rate</u> <u>Population</u> 108

Lewisburg SP

Rainelle SP

Offense	Offense	Crime Rate (per 1,000 persons)
Aggravated Assault	3	N/A
All Other Larceny	29	N/A
Burglary/Breaking & Entering	20	N/A
Counterfeiting/Forgery	3	N/A
Destruction/Damage/Vandalism of Property	15	N/A
Drug/Narcotic Violations	1	N/A
False Pretenses/Swindle/Confidence Game	2	N/A
Impersonation	1	N/A
Intimidation	1	N/A
Motor Vehicle Theft	5	N/A
Pocket-picking	1	N/A
Purse-snatching	1	N/A
Sexual Assault With An Object	1	N/A
Shoplifting	3	N/A
Simple Assault	8	N/A
Theft From Building	2	N/A
Theft From Motor Vehicle	5	N/A
Theft of Motor Vehicle Parts/Accessories	6	N/A

Rainelle SP To Crime Rate Population Population

Ronceverte PD

Offense	Offense	Crime Rate (per 1,000 persons)
Aggravated Assault	3	1.97
All Other Larceny	5	3.28
Burglary/Breaking & Entering	16	10.51
Counterfeiting/Forgery	3	1.97
Destruction/Damage/Vandalism of Property	24	15.76
Drug/Narcotic Violations	7	4.60
False Pretenses/Swindle/Confidence Game	2	1.31
Forcible Rape	1	0.66
Impersonation	1	0.66
Intimidation	3	1.97
Motor Vehicle Theft	2	1.31
Simple Assault	17	11.16
Stolen Property Offenses	1	0.66
Theft From Building	20	13.13
Theft From Motor Vehicle	1	0.66

Ronceverte PD Index Offense Count 49 Crime Rate Population 1,523

tf Greenbrier Co Drug

OffenseOffenseCrime Rate (per 1,000 persons)Drug/Narcotic Violations6N/A

Index Offense Count Crime Rate Population

tf Greenbrier Co Drug (

White Sulphur Springs PD

Offense	Offense	Crime Rate (per 1,000 persons)	
Destruction/Damage/Vandalism of Property	1	0.43	
Drug/Narcotic Violations	1	0.43	
Intimidation	1	0.43	
Simple Assault	5	2.15	
Theft From Motor Vehicle	1	0.43	
White Sulphur Springs PD 1	nse Count	Crime Rate 0.43	Population 2.323

Hampshire

Capon Bridge PD

Offense	Offense	Crime Rate (per 1,000 persons)
All Other Larceny	1	4.00
Burglary/Breaking & Entering	1	4.00
Destruction/Damage/Vandalism of Property	2	8.00
False Pretenses/Swindle/Confidence Game	1	4.00
Shoplifting	2	8.00
Simple Assault	1	4.00

Index Offense CountCrime RatePopulationCapon Bridge PD416.00250

Hampshire Co SO

Offense	Offense	Crime Rate (per 1,000 persons)
Aggravated Assault	15	0.73
All Other Larceny	28	1.37
Arson	6	0.29
Burglary/Breaking & Entering	54	2.64
Counterfeiting/Forgery	9	0.44
Credit Card/Automatic Teller Fraud	3	0.15
Destruction/Damage/Vandalism of Property	50	2.44
Drug/Narcotic Violations	75	3.66
Embezzlement	2	0.10
False Pretenses/Swindle/Confidence Game	5	0.24
Forcible Fondling	1	0.05
Forcible Sodomy	1	0.05

Impersonation	4	0.20
Intimidation	23	1.12
Motor Vehicle Theft	13	0.64
Pocket-picking	2	0.10
Pornography/Obscene Material	1	0.05
Prostitution	1	0.05
Robbery	1	0.05
Sexual Assault With An Object	1	0.05
Shoplifting	3	0.15
Simple Assault	59	2.88
Stolen Property Offenses	1	0.05
Theft From Building	21	1.03
Theft From Coin Operated Machine or Devic€	3	0.15
Theft From Motor Vehicle	11	0.54
Theft of Motor Vehicle Parts/Accessories	17	0.83
Weapon Law Violations	5	0.24

	Index Offense Count	Crime Rate	<u>Population</u>
Hampshire Co SO	168	8.21	20,472

Romney PD Offense

Offense	Offense	Crime Rate (per 1,000 persons)
Aggravated Assault	4	2.03
All Other Larceny	1	0.51
Burglary/Breaking & Entering	6	3.04
Counterfeiting/Forgery	3	1.52
Destruction/Damage/Vandalism of Property	7	3.54
Drug/Narcotic Violations	13	6.58
Forcible Fondling	1	0.51
Motor Vehicle Theft	1	0.51
Shoplifting	3	1.52
Simple Assault	11	5.57
Theft From Building	1	0.51

	Index Offense Count	Crime Rate	Population
Romney PD	16	8.10	1,975

Romney SP

Offense	Offense	Crime Rate (per 1,000 persons)
Aggravated Assault	10	N/A
All Other Larceny	44	N/A
Arson	2	N/A
Assisting or Promoting Prostitution	1	N/A
Burglary/Breaking & Entering	55	N/A
Counterfeiting/Forgery	10	N/A
Credit Card/Automatic Teller Fraud	2	N/A
Destruction/Damage/Vandalism of Property	65	N/A
Drug Equipment Violations	2	N/A
Drug/Narcotic Violations	62	N/A

Extortion/Blackmail	1	N/A
False Pretenses/Swindle/Confidence Game	21	N/A
Forcible Fondling	8	N/A
Forcible Rape	3	N/A
Impersonation	1	N/A
Intimidation	58	N/A
Kidnaping/Abduction	1	N/A
Motor Vehicle Theft	23	N/A
Pornography/Obscene Material	1	N/A
Prostitution	1	N/A
Sexual Assault With An Object	2	N/A
Simple Assault	85	N/A
Statutory Rape	1	N/A
Stolen Property Offenses	2	N/A
Theft From Motor Vehicle	11	N/A
Theft of Motor Vehicle Parts/Accessories	30	N/A
Weapon Law Violations	11	N/A

Index Offense Count Crime Rate Population 176

Romney SP 17

Hancock

Chester PD

Offense	Offense	Crime Rate (per 1,000 persons)
Aggravated Assault	1	0.42
Burglary/Breaking & Entering	1	0.42
Counterfeiting/Forgery	1	0.42
Destruction/Damage/Vandalism of Property	2	0.84
Drug/Narcotic Violations	1	0.42
False Pretenses/Swindle/Confidence Game	2	0.84
Intimidation	2	0.84
Motor Vehicle Theft	1	0.42
Simple Assault	15	6.33
Stolen Property Offenses	1	0.42

Index Offense CountCrime RatePopulationChester PD31.272,371

Hancock Co SO

Offense	Offense	Crime Rate (per 1,000 persons)
Aggravated Assault	6	0.51
All Other Larceny	8	0.68
Burglary/Breaking & Entering	6	0.51
Counterfeiting/Forgery	2	0.17
Destruction/Damage/Vandalism of Property	13	1.11
Drug/Narcotic Violations	12	1.02
False Pretenses/Swindle/Confidence Game	2	0.17
Intimidation	2	0.17

Motor Vehicle Theft		1	0.0	09
Purse-snatching		2	0.′	17
Simple Assault		69	5.8	39
Theft From Building		2	0.4	17
Theft From Motor Vehicle		4	0.3	
Weapon Law Violations		1	0.0	
•		-		
Hancock Co SO	Index Offer 29		Crime Rate 2.48	Population 11,709
New Cumberland PD				
Offense		Offense	Crime Rate (pe	er 1,000 persons)
Simple Assault		2	1.9	
		2	1.3	90
New Cumberland PD	Index Offer	nse Count	Crime Rate 0.00	Population 1,021
New Cumberland SP				
Offense		Offense	Crimo Bato (no	or 1 000 pareage)
			Crime Rate (pe	er 1,000 persons)
Aggravated Assault		1		N/A
All Other Larceny		5		N/A
Burglary/Breaking & Entering		2		N/A
Counterfeiting/Forgery		1		N/A
Destruction/Damage/Vandalism o	of Property	5		N/A
Drug/Narcotic Violations		3		N/A
Embezzlement	_	1		N/A
False Pretenses/Swindle/Confide	nce Game	10		N/A
Forcible Rape		2		N/A
Impersonation		1		N/A
Intimidation		2		N/A
Motor Vehicle Theft		1		N/A
Pornography/Obscene Material		2		N/A
Sexual Assault With An Object		2		N/A
Simple Assault		2		N/A
Theft From Motor Vehicle		1		N/A
Theft of Motor Vehicle Parts/Acce	essories	9		N/A
Weapon Law Violations		2		N/A
	Index Offer	nse Count	Crime Rate	<u>Population</u>
New Cumberland SP	21			
tf Hancock-Brooke Dru	ıg			
Offense		Offense	Crime Rate (pe	er 1,000 persons)
Drug/Narcotic Violations		8		N/A
tf Hancock-Brooke Drug	Index Offer	nse Count	Crime Rate	<u>Population</u>
Weirton PD				
Offense		Offense	Crime Rate (ne	er 1,000 persons)
Aggravated Assault			-	
. Janarata Aboualt		19	1.0	JU

All Other Larceny	84	4.40
Assisting or Promoting Prostitution	1	0.05
Burglary/Breaking & Entering	51	2.67
Counterfeiting/Forgery	14	0.73
Credit Card/Automatic Teller Fraud	16	0.84
Destruction/Damage/Vandalism of Property	144	7.54
Drug/Narcotic Violations	80	4.19
Embezzlement	2	0.10
False Pretenses/Swindle/Confidence Game	4	0.21
Forcible Fondling	3	0.16
Forcible Rape	1	0.05
Intimidation	13	0.68
Motor Vehicle Theft	12	0.63
Pornography/Obscene Material	1	0.05
Robbery	7	0.37
Sexual Assault With An Object	1	0.05
Shoplifting	42	2.20
Simple Assault	188	9.85
Statutory Rape	4	0.21
Stolen Property Offenses	12	0.63
Theft From Building	14	0.73
Theft From Coin Operated Machine or Device	1	0.05
Theft From Motor Vehicle	34	1.78
Theft of Motor Vehicle Parts/Accessories	5	0.26
Weapon Law Violations	10	0.52

Weirton PD <u>Index Offense Count</u> <u>Crime Rate</u> <u>Population</u> 19,095

Hardy

DNR - 2 - Hardy

Offense	Offense	Crime Rate (per 1,000 persons)
Drug/Narcotic Violations	1	N/A

Index Offense Count Crime Rate Population

DNR - 2 - Hardy

Hardy Co SO

Offense	Offense	Crime Rate (per 1,000 persons)
Aggravated Assault	9	0.83
All Other Larceny	27	2.50
Arson	1	0.09
Burglary/Breaking & Entering	14	1.30
Destruction/Damage/Vandalism of Property	26	2.41
Drug/Narcotic Violations	2	0.19
Intimidation	5	0.46
Simple Assault	23	2.13
Statutory Rape	1	0.09

Moorefield PD			
Hardy Co SO	Index Offense Count 62	Crime Rate 5.75	Population 10,784
Weapon Law Violations	2	0.	19
Theft From Motor Vehicle	11	1.	02
Theft From Building	1	0.	09

Offense	Offense	Crime Rate (per 1,000 persons)
Aggravated Assault	14	5.76
All Other Larceny	8	3.29
Burglary/Breaking & Entering	9	3.70
Counterfeiting/Forgery	5	2.06
Destruction/Damage/Vandalism of Property	33	13.57
Drug Equipment Violations	1	0.41
Drug/Narcotic Violations	6	2.47
Embezzlement	3	1.23
False Pretenses/Swindle/Confidence Game	3	1.23
Forcible Rape	1	0.41
Impersonation	3	1.23
Intimidation	8	3.29
Motor Vehicle Theft	6	2.47
Purse-snatching	1	0.41
Shoplifting	1	0.41
Simple Assault	27	11.10
Stolen Property Offenses	1	0.41
Theft From Building	13	5.35
Theft From Motor Vehicle	7	2.88
Theft of Motor Vehicle Parts/Accessories	3	1.23
Weapon Law Violations	2	0.82

Crime Rate
25.90Population
2,432 **Index Offense Count Moorefield PD** 63

Moorefield SP

Offense	Offense	Crime Rate (per 1,000 persons)
Aggravated Assault	8	N/A
All Other Larceny	26	N/A
Arson	1	N/A
Assisting or Promoting Prostitution	1	N/A
Burglary/Breaking & Entering	17	N/A
Counterfeiting/Forgery	3	N/A
Destruction/Damage/Vandalism of Property	48	N/A
Drug/Narcotic Violations	10	N/A
False Pretenses/Swindle/Confidence Game	7	N/A
Forcible Fondling	3	N/A
Forcible Rape	2	N/A
Impersonation	3	N/A
Intimidation	13	N/A

Motor Vehicle Theft	4	N/A
Murder and Nonnegligent Manslaughter	3	N/A
Purse-snatching	1	N/A
Robbery	1	N/A
Sexual Assault With An Object	1	N/A
Shoplifting	2	N/A
Simple Assault	59	N/A
Stolen Property Offenses	1	N/A
Theft From Building	2	N/A
Theft From Motor Vehicle	3	N/A
Theft of Motor Vehicle Parts/Accessories	10	N/A
Weapon Law Violations	5	N/A

Index Offense CountCrime RatePopulationMoorefield SP79

Wardensville PD

Offense	Crime Rate (per 1,000 persons)
1	4.07
1	4.07
2	8.13
2	8.13
1	4.07
2	8.13
	1 1 2 2 1

Wardensville PD 1 1 1 2.20 Population 246

Harrison

Bridgeport PD

Offense	Offense	Crime Rate (per 1,000 persons)
Aggravated Assault	7	0.90
All Other Larceny	54	6.92
Arson	2	0.26
Burglary/Breaking & Entering	29	3.72
Counterfeiting/Forgery	16	2.05
Credit Card/Automatic Teller Fraud	21	2.69
Destruction/Damage/Vandalism of Property	66	8.46
Drug/Narcotic Violations	30	3.84
Embezzlement	4	0.51
Extortion/Blackmail	1	0.13
False Pretenses/Swindle/Confidence Game	10	1.28
Forcible Fondling	3	0.38
Forcible Rape	1	0.13
Intimidation	10	1.28
Kidnaping/Abduction	1	0.13
Motor Vehicle Theft	4	0.51
Pornography/Obscene Material	1	0.13

Purse-snatching	4	0.51
Robbery	2	0.26
Shoplifting	69	8.84
Simple Assault	49	6.28
Stolen Property Offenses	3	0.38
Theft From Building	6	0.77
Theft From Coin Operated Machine or Device	2	0.26
Theft From Motor Vehicle	28	3.59
Theft of Motor Vehicle Parts/Accessories	11	1.41
Weapon Law Violations	2	0.26

Bridgeport PD | Index Offense Count | Crime Rate | Population | 27.80 | 7,806

Bridgeport SP

Offense	Offense	Crime Rate (per 1,000 persons)
Aggravated Assault	11	N/A
All Other Larceny	67	N/A
Arson	2	N/A
Burglary/Breaking & Entering	40	N/A
Counterfeiting/Forgery	11	N/A
Credit Card/Automatic Teller Fraud	5	N/A
Destruction/Damage/Vandalism of Property	91	N/A
Drug/Narcotic Violations	40	N/A
Embezzlement	3	N/A
False Pretenses/Swindle/Confidence Game	14	N/A
Forcible Fondling	2	N/A
Forcible Rape	5	N/A
Impersonation	1	N/A
Intimidation	24	N/A
Motor Vehicle Theft	17	N/A
Robbery	1	N/A
Sexual Assault With An Object	7	N/A
Simple Assault	89	N/A
Stolen Property Offenses	2	N/A
Theft From Motor Vehicle	4	N/A
Theft of Motor Vehicle Parts/Accessories	54	N/A
Weapon Law Violations	2	N/A

Bridgeport SP Index Offense Count Crime Rate Population

199

Clarksburg PD

Offense	Offense	Crime Rate (per 1,000 persons)
Aggravated Assault	57	3.47
All Other Larceny	435	26.49
Arson	10	0.61
Burglary/Breaking & Entering	138	8.40
Counterfeiting/Forgery	42	2.56

Offense	Offense	Crime Rate (pe	r 1,00
FIRE MARSHAL - Harris		0: D. (4.64
Clarksburg PD	Index Offense Count 846	Crime Rate 51.52	<u>Pop</u>
Weapon Law Violations	11	0.6	7
Theft From Motor Vehicle	51	3.1	1
Stolen Property Offenses	5	0.3	0
Simple Assault	373	22.7	2
Shoplifting	108	6.58	8
Sexual Assault With An Object	5	0.3	0
Robbery	7	0.43	3
Prostitution	1	0.0	6
Pornography/Obscene Material	3	0.18	8
Motor Vehicle Theft	40	2.4	4
Kidnaping/Abduction	1	0.0	6
Intimidation	28	1.7	1
Impersonation	14	0.8	5
Forcible Sodomy	2	0.1	
Forcible Rape	10	0.6	
Forcible Fondling	20	1.2	_
False Pretenses/Swindle/Confide		3.3	_
Embezzlement	8	0.4	_
Drug/Narcotic Violations	32	1.9	
Destruction/Damage/Vandalism o		24.4	-
Credit Card/Automatic Teller Frau	ıd 28	1.7	1

<u>pulation</u> 16,420

Offense	Offense	Crime Rate (per 1,000 persons)
Arson	3	N/A

Index Offense Count 0 Crime Rate Population FIRE MARSHAL - Harrison

Harrison Co SO

Offense	Offense	Crime Rate (per 1,000 persons)
Aggravated Assault	48	1.41
All Other Larceny	312	9.17
Arson	2	0.06
Burglary/Breaking & Entering	136	4.00
Counterfeiting/Forgery	35	1.03
Credit Card/Automatic Teller Fraud	9	0.26
Destruction/Damage/Vandalism of Property	190	5.59
Drug/Narcotic Violations	79	2.32
Extortion/Blackmail	1	0.03
False Pretenses/Swindle/Confidence Game	36	1.06
Forcible Fondling	12	0.35
Forcible Sodomy	2	0.06
Impersonation	3	0.09
Intimidation	10	0.29
Motor Vehicle Theft	47	1.38

Murder and Nonnegligent Manslaughter	2	0.06
Robbery	3	0.09
Sexual Assault With An Object	10	0.29
Shoplifting	1	0.03
Simple Assault	189	5.56
Stolen Property Offenses	8	0.24
Theft From Motor Vehicle	22	0.65
Weapon Law Violations	8	0.24

Harrison Co SO Index Offense Count Crime Rate Population 16.79 34,011

Nutter Fort PD

Offense	Crime Rate (per 1,000 persons)
1	0.61
9	5.49
1	0.61
8	4.88
1	0.61
14	8.54
1	0.61
3	1.83
3	1.83
1	0.61
9	5.49
8	4.88
1	0.61
9	5.49
1	0.61
	1 9 1 8 1 14 1 3 3 1 9 8 1

Nutter Fort PD Index Offense Count 41 Crime Rate 25.00 Population 1,640

Shinnston PD

Offense	Offense	Crime Rate (per 1,000 persons)
Aggravated Assault	2	0.89
All Other Larceny	16	7.15
Burglary/Breaking & Entering	4	1.79
Destruction/Damage/Vandalism of Property	24	10.72
Drug/Narcotic Violations	5	2.23
False Pretenses/Swindle/Confidence Game	4	1.79
Intimidation	7	3.13
Kidnaping/Abduction	1	0.45
Pocket-picking	1	0.45
Sexual Assault With An Object	1	0.45
Shoplifting	5	2.23
Simple Assault	30	13.40
Theft From Building	2	0.89
Theft From Coin Operated Machine or Device	1	0.45

Motor Vehicle Theft

Murder and Nonnegligent Manslaughter

Olimentary DD	Index Offe		Crime Rate	Population 9 200
Shinnston PD	33	•	14.75	2,238
Stonewood PD				
Offense		Offense	Crime Rate (p	er 1,000 persons)
All Other Larceny		2	1.0	07
Burglary/Breaking & Entering		3	1.0	61
Destruction/Damage/Vandalism	of Property	6	3.:	22
False Pretenses/Swindle/Confid	ence Game	1	0	54
Intimidation		1	0.	54
Shoplifting		2	1.0	07
Simple Assault		3	1.0	61
Theft From Building		1	0.	54
Theft From Motor Vehicle		4	_	15
Stonewood PD	Index Offe		Crime Rate 6.45	Population 1,861
Stollewood FD	12	1	0.43	1,001
tf Harrison Co Drug & \	∕io Crime)		
Offense		Offense	Crime Rate (p	er 1,000 persons)
Drug Equipment Violations		1		N/A
Drug/Narcotic Violations		141		N/A
False Pretenses/Swindle/Confid	ence Game	19		N/A
Murder and Nonnegligent Mansl	aughter	1		N/A
Welfare Fraud		1		N/A
	l		Onima a Data	Damidatian
tf Harrison Co Drug & Vio Crime	Index Offe	nse Count	Crime Rate	<u>Population</u>
a riarrison do Brag a vio orinio	•			
Jackson				
Jackson				
FIRE MARSHAL - Jacks	son			
Offense		Offense	Crime Rate (p	er 1,000 persons)
Arson		1		N/A
		-		
FIRE MARCHAL Lockson	Index Offe	nse Count	Crime Rate	<u>Population</u>
FIRE MARSHAL - Jackson	0			
Jackson Co SO				
Offense		Offense	Crime Rate (p	er 1,000 persons)
Aggravated Assault		6	0.:	28
All Other Larceny		12		57
Burglary/Breaking & Entering		4		19
Drug/Narcotic Violations		4		19
Embezzlement		1		05
Intimidation		1		05 05
Kidnaping/Abduction		1		05 05
Mada a Malatala Tira		•	U.	UJ

15

2

0.71

0.09

Robbery	1	0.05
Simple Assault	22	1.04
Statutory Rape	1	0.05
Theft From Building	11	0.52
Theft From Motor Vehicle	2	0.09
Index Offe	naa Caumt	Crime Bate - Benulation
Jackson Co SO Index Offe 53		Crime Rate Population 2.51 21,106
Ravenswood PD		
Offense	Offense	Crime Rate (per 1,000 persons)
Aggravated Assault	1	0.25
All Other Larceny	4	1.00
Burglary/Breaking & Entering	7	1.75
Destruction/Damage/Vandalism of Property	8	2.00
Drug/Narcotic Violations	1	0.25
Intimidation	1	0.25
Shoplifting	1	0.25
Simple Assault	17	4.26
Theft From Building	2	0.50
Theft From Motor Vehicle	3	0.75
	3	0.73
Ravenswood PD 18		Crime Rate Population 4.51 3.992
	'	4.51 3,992
Ripley PD		4.51 3,992
Ripley PD Offense	Offense	Crime Rate (per 1,000 persons)
		·
Offense	Offense	Crime Rate (per 1,000 persons)
Offense Aggravated Assault	Offense 6	Crime Rate (per 1,000 persons) 1.83
Offense Aggravated Assault All Other Larceny	Offense 6 13	Crime Rate (per 1,000 persons) 1.83 3.97 0.31
Offense Aggravated Assault All Other Larceny Arson	Offense 6 13 1	Crime Rate (per 1,000 persons) 1.83 3.97
Offense Aggravated Assault All Other Larceny Arson Burglary/Breaking & Entering	Offense 6 13 1 3	Crime Rate (per 1,000 persons) 1.83 3.97 0.31 0.92
Offense Aggravated Assault All Other Larceny Arson Burglary/Breaking & Entering Counterfeiting/Forgery	Offense 6 13 1 3 5	Crime Rate (per 1,000 persons) 1.83 3.97 0.31 0.92 1.53
Offense Aggravated Assault All Other Larceny Arson Burglary/Breaking & Entering Counterfeiting/Forgery Destruction/Damage/Vandalism of Property	Offense 6 13 1 3 5 15	Crime Rate (per 1,000 persons) 1.83 3.97 0.31 0.92 1.53 4.58
Offense Aggravated Assault All Other Larceny Arson Burglary/Breaking & Entering Counterfeiting/Forgery Destruction/Damage/Vandalism of Property Drug Equipment Violations	Offense 6 13 1 3 5 15 1	Crime Rate (per 1,000 persons) 1.83 3.97 0.31 0.92 1.53 4.58 0.31
Offense Aggravated Assault All Other Larceny Arson Burglary/Breaking & Entering Counterfeiting/Forgery Destruction/Damage/Vandalism of Property Drug Equipment Violations Drug/Narcotic Violations	Offense 6 13 1 3 5 15 1	Crime Rate (per 1,000 persons) 1.83 3.97 0.31 0.92 1.53 4.58 0.31 1.22
Offense Aggravated Assault All Other Larceny Arson Burglary/Breaking & Entering Counterfeiting/Forgery Destruction/Damage/Vandalism of Property Drug Equipment Violations Drug/Narcotic Violations Embezzlement	Offense 6 13 1 3 5 15 1 4 2	Crime Rate (per 1,000 persons) 1.83 3.97 0.31 0.92 1.53 4.58 0.31 1.22 0.61
Offense Aggravated Assault All Other Larceny Arson Burglary/Breaking & Entering Counterfeiting/Forgery Destruction/Damage/Vandalism of Property Drug Equipment Violations Drug/Narcotic Violations Embezzlement False Pretenses/Swindle/Confidence Game	Offense 6 13 1 3 5 15 1 4 2 5	Crime Rate (per 1,000 persons) 1.83 3.97 0.31 0.92 1.53 4.58 0.31 1.22 0.61 1.53
Offense Aggravated Assault All Other Larceny Arson Burglary/Breaking & Entering Counterfeiting/Forgery Destruction/Damage/Vandalism of Property Drug Equipment Violations Drug/Narcotic Violations Embezzlement False Pretenses/Swindle/Confidence Game Forcible Fondling	Offense 6 13 1 3 5 15 1 4 2 5 1	Crime Rate (per 1,000 persons) 1.83 3.97 0.31 0.92 1.53 4.58 0.31 1.22 0.61 1.53 0.31
Offense Aggravated Assault All Other Larceny Arson Burglary/Breaking & Entering Counterfeiting/Forgery Destruction/Damage/Vandalism of Property Drug Equipment Violations Drug/Narcotic Violations Embezzlement False Pretenses/Swindle/Confidence Game Forcible Fondling Forcible Rape Impersonation Intimidation	Offense 6 13 1 3 5 15 1 4 2 5 1 3	Crime Rate (per 1,000 persons) 1.83 3.97 0.31 0.92 1.53 4.58 0.31 1.22 0.61 1.53 0.31 0.92
Offense Aggravated Assault All Other Larceny Arson Burglary/Breaking & Entering Counterfeiting/Forgery Destruction/Damage/Vandalism of Property Drug Equipment Violations Drug/Narcotic Violations Embezzlement False Pretenses/Swindle/Confidence Game Forcible Fondling Forcible Rape Impersonation Intimidation Kidnaping/Abduction	Offense 6 13 1 3 5 15 1 4 2 5 1 3 5	Crime Rate (per 1,000 persons) 1.83 3.97 0.31 0.92 1.53 4.58 0.31 1.22 0.61 1.53 0.31 0.92 1.53
Offense Aggravated Assault All Other Larceny Arson Burglary/Breaking & Entering Counterfeiting/Forgery Destruction/Damage/Vandalism of Property Drug Equipment Violations Drug/Narcotic Violations Embezzlement False Pretenses/Swindle/Confidence Game Forcible Fondling Forcible Rape Impersonation Intimidation	Offense 6 13 1 3 5 15 1 4 2 5 1 3 5 8	Crime Rate (per 1,000 persons) 1.83 3.97 0.31 0.92 1.53 4.58 0.31 1.22 0.61 1.53 0.31 0.92 1.53 2.44
Offense Aggravated Assault All Other Larceny Arson Burglary/Breaking & Entering Counterfeiting/Forgery Destruction/Damage/Vandalism of Property Drug Equipment Violations Drug/Narcotic Violations Embezzlement False Pretenses/Swindle/Confidence Game Forcible Fondling Forcible Rape Impersonation Intimidation Kidnaping/Abduction Motor Vehicle Theft Murder and Nonnegligent Manslaughter	Offense 6 13 1 3 5 15 1 4 2 5 1 3 5 8 1	Crime Rate (per 1,000 persons) 1.83 3.97 0.31 0.92 1.53 4.58 0.31 1.22 0.61 1.53 0.31 0.92 1.53 2.44 0.31
Offense Aggravated Assault All Other Larceny Arson Burglary/Breaking & Entering Counterfeiting/Forgery Destruction/Damage/Vandalism of Property Drug Equipment Violations Drug/Narcotic Violations Embezzlement False Pretenses/Swindle/Confidence Game Forcible Fondling Forcible Rape Impersonation Intimidation Kidnaping/Abduction Motor Vehicle Theft Murder and Nonnegligent Manslaughter Purse-snatching	Offense 6 13 1 3 5 15 1 4 2 5 1 3 5 8 1 3	Crime Rate (per 1,000 persons) 1.83 3.97 0.31 0.92 1.53 4.58 0.31 1.22 0.61 1.53 0.31 0.92 1.53 2.44 0.31 0.92
Offense Aggravated Assault All Other Larceny Arson Burglary/Breaking & Entering Counterfeiting/Forgery Destruction/Damage/Vandalism of Property Drug Equipment Violations Drug/Narcotic Violations Embezzlement False Pretenses/Swindle/Confidence Game Forcible Fondling Forcible Rape Impersonation Intimidation Kidnaping/Abduction Motor Vehicle Theft Murder and Nonnegligent Manslaughter	Offense 6 13 1 3 5 15 1 4 2 5 1 3 5 8 1 3 1	Crime Rate (per 1,000 persons) 1.83 3.97 0.31 0.92 1.53 4.58 0.31 1.22 0.61 1.53 0.31 0.92 1.53 2.44 0.31 0.92 0.31

Simple Assault

Theft From Building

10.70

4.89

35

Theft From Motor Vehicle	10	3.06
Theft of Motor Vehicle Parts/Accessories	1	0.31

	Index Offense Count	Crime Rate	<u>Population</u>
Ripley PD	67	20.48	3,272

Ripley SP

Ripley SP			
Offense	Offense	Crime Rate (p	er 1,000 persons)
Aggravated Assault	8		N/A
All Other Larceny	15		N/A
Burglary/Breaking & Entering	12		N/A
Counterfeiting/Forgery	4		N/A
Credit Card/Automatic Teller Fraud	1		N/A
Destruction/Damage/Vandalism of Property	/ 26		N/A
Drug/Narcotic Violations	12		N/A
Embezzlement	2		N/A
False Pretenses/Swindle/Confidence Game	3		N/A
Forcible Fondling	1		N/A
Forcible Rape	3		N/A
Impersonation	1		N/A
Incest	1		N/A
Intimidation	19		N/A
Justifiable Homicide	1		N/A
Motor Vehicle Theft	8		N/A
Robbery	1		N/A
Shoplifting	3		N/A
Simple Assault	19		N/A
Theft From Building	1		N/A
Theft From Motor Vehicle	13		N/A
Theft of Motor Vehicle Parts/Accessories	14		N/A
Weapon Law Violations	1		N/A
Wire Fraud	1		N/A
	ense Count	Crime Rate	<u>Population</u>
Piplov SD	70		

Ripley SP 78

<u>Jefferson</u>

Charles Town PD

Offense	Offense	Crime Rate (per 1,000 persons)
Aggravated Assault	7	1.74
All Other Larceny	57	14.20
Arson	1	0.25
Burglary/Breaking & Entering	19	4.73
Counterfeiting/Forgery	9	2.24
Destruction/Damage/Vandalism of Property	42	10.47
Drug/Narcotic Violations	82	20.43
Embezzlement	2	0.50
False Pretenses/Swindle/Confidence Game	1	0.25

Forcible Fondling	1	0.2	25
Impersonation	1	0.2	25
Intimidation	4	1.0	00
Motor Vehicle Theft	5	1.2	25
Robbery	2	0.5	50
Shoplifting	1	0.2	25
Simple Assault	53	13.2	21
Stolen Property Offenses	2	0.5	50
Theft From Building	1	0.2	25
Theft From Motor Vehicle	12	2.9	
Theft of Motor Vehicle Parts/Accessor		1.5	
Weapon Law Violations	5	1.2	
Ind Charles Town PD	ex Offense Count	Crime Rate	Population 4 042
Charles Town PD	110	27.41	4,013
DNR - 2 - Jefferson			
Offense	Offense	Crime Rate (pe	er 1,000 persons)
Drug/Narcotic Violations	2		N/A
Simple Assault	1		N/A
			-
Ind DNR - 2 - Jefferson	ex Offense Count 0	Crime Rate	<u>Population</u>
DIVIX - Z - Jellel Soll	U		
Harpers Ferry PD			
Offense	Offense	Crime Rate (pe	er 1,000 persons)
Aggravated Assault	1	0.7	71
All Other Larceny	19	13.4	45
Arson	1	0.7	71
Burglary/Breaking & Entering	1	0.7	71
Counterfeiting/Forgery	2	1.4	42
Destruction/Damage/Vandalism of Pr	operty ₁₃	9.2	20
Drug/Narcotic Violations	27	19.1	11
Extortion/Blackmail	1	0.7	71
False Pretenses/Swindle/Confidence	Game ₁	0.7	71
Intimidation	6	4.2	25
Robbery	1	0.7	71
Simple Assault	9	6.3	37
la d	av Offanaa Caumt	Crima Bata	Denulation
Harpers Ferry PD	ex Offense Count 22	Crime Rate 15.57	Population 1,413
•			.,
Jefferson Co SO			
Offense	Offense	Crime Rate (pe	er 1,000 persons)
Aggravated Assault	29	0.7	71
All Other Larceny	119	2.9	92
Arson	9	0.2	22
Burglary/Breaking & Entering	91	2.2	23
Countarioiting/Eargamy			
Counterfeiting/Forgery	35	0.0	36

Destruction/Damage/Vandalism of Property

4.63

Drug/Narcotic Violations	23	0.56
Embezzlement	5	0.12
False Pretenses/Swindle/Confidence Game	26	0.64
Forcible Fondling	5	0.12
Forcible Rape	8	0.20
Forcible Sodomy	1	0.02
Impersonation	12	0.29
Intimidation	45	1.10
Motor Vehicle Theft	51	1.25
Pornography/Obscene Material	1	0.02
Purse-snatching	1	0.02
Robbery	3	0.07
Sexual Assault With An Object	6	0.15
Shoplifting	10	0.25
Simple Assault	183	4.49
Statutory Rape	1	0.02
Stolen Property Offenses	11	0.27
Theft From Building	75	1.84
Theft From Coin Operated Machine or Device	2	0.05
Theft From Motor Vehicle	74	1.81
Theft of Motor Vehicle Parts/Accessories	16	0.39
Weapon Law Violations	6	0.15
Wire Fraud	1	0.02

	Index Offense Count	Crime Rate	<u>Population</u>
Jefferson Co SO	479	11.74	40,794

Kearneysville SP

Offense	Offense	Crime Rate (per 1,000 persons)
Aggravated Assault	33	N/A
All Other Larceny	86	N/A
Arson	2	N/A
Burglary/Breaking & Entering	64	N/A
Counterfeiting/Forgery	23	N/A
Credit Card/Automatic Teller Fraud	15	N/A
Destruction/Damage/Vandalism of Property	183	N/A
Drug/Narcotic Violations	54	N/A
Embezzlement	6	N/A
False Pretenses/Swindle/Confidence Game	52	N/A
Forcible Fondling	4	N/A
Forcible Rape	1	N/A
Impersonation	5	N/A
Intimidation	48	N/A
Kidnaping/Abduction	2	N/A
Motor Vehicle Theft	28	N/A
Murder and Nonnegligent Manslaughter	1	N/A
Purse-snatching	1	N/A
Robbery	1	N/A

Sexual Assault With An Object	2	N/A
Shoplifting	27	N/A
Simple Assault	131	N/A
Stolen Property Offenses	7	N/A
Theft From Building	51	N/A
Theft From Motor Vehicle	36	N/A
Theft of Motor Vehicle Parts/Accessories	54	N/A
Weapon Law Violations	11	N/A

Index Offense CountCrime RatePopulationKearneysville SP383

Ranson PD

Offense	Offense	Crime Rate (per 1,000 persons)
Aggravated Assault	9	2.21
All Other Larceny	20	4.92
Burglary/Breaking & Entering	1	0.25
Counterfeiting/Forgery	2	0.49
Destruction/Damage/Vandalism of Property	5	1.23
Drug/Narcotic Violations	17	4.18
Embezzlement	4	0.98
False Pretenses/Swindle/Confidence Game	8	1.97
Forcible Fondling	5	1.23
Intimidation	1	0.25
Kidnaping/Abduction	1	0.25
Motor Vehicle Theft	3	0.74
Robbery	4	0.98
Shoplifting	12	2.95
Simple Assault	60	14.75
Weapon Law Violations	2	0.49

Ranson PD Index Offense Count Crime Rate Population 49 12.05 4,067

Shepherd University

Offense	Offense	Crime Rate (per 1,000 persons)
Aggravated Assault	2	N/A
All Other Larceny	16	N/A
Burglary/Breaking & Entering	1	N/A
Destruction/Damage/Vandalism of Property	20	N/A
Drug/Narcotic Violations	8	N/A
Forcible Rape	1	N/A
Simple Assault	4	N/A
Theft From Building	3	N/A
Theft From Motor Vehicle	1	N/A

Shepherd University 24 <u>Crime Rate Population</u>

Shepherdstown PD

Offense	Offense	Crime Rate (p	er 1,000 persons)
Aggravated Assault	1	0.	86
All Other Larceny	1	0.	86
Burglary/Breaking & Entering	3	2.	57
Destruction/Damage/Vandalism of Property	1	0.	86
Drug/Narcotic Violations	3	2.	57
Intimidation	1	0.	86
Simple Assault	4	3.	42
Weapon Law Violations	1	0.	86
Index Offe	nse Count	Crime Rate	Population
Shepherdstown PD 5		4.28	1,168

KANAWHA

BCI - SO Charleston

Offense	Offense	Crime Rate (per 1,000 persons)
Drug/Narcotic Violations	106	N/A
Embezzlement	1	N/A

BCI - SO Charleston 0 Crime Rate Population

Charleston PD

Offense	Offense	Crime Rate (per 1,000 persons)
Aggravated Assault	366	7.25
All Other Larceny	984	19.48
Arson	33	0.65
Assisting or Promoting Prostitution	56	1.11
Burglary/Breaking & Entering	609	12.06
Counterfeiting/Forgery	181	3.58
Credit Card/Automatic Teller Fraud	156	3.09
Destruction/Damage/Vandalism of Property	904	17.90
Drug Equipment Violations	7	0.14
Drug/Narcotic Violations	603	11.94
Embezzlement	46	0.91
False Pretenses/Swindle/Confidence Game	58	1.15
Forcible Fondling	24	0.48
Forcible Rape	15	0.30
Forcible Sodomy	18	0.36
Impersonation	36	0.71
Intimidation	160	3.17
Kidnaping/Abduction	13	0.26
Motor Vehicle Theft	219	4.34
Murder and Nonnegligent Manslaughter	4	0.08
Prostitution	15	0.30
Purse-snatching	2	0.04
Robbery	131	2.59
Sexual Assault With An Object	14	0.28

Shoplifting	721	14.27	
Simple Assault	1,053	20.85	
Statutory Rape	8	0.16	
Stolen Property Offenses	48	0.95	
Theft From Building	4	0.08	
Theft From Motor Vehicle	537	10.63	
Theft of Motor Vehicle Parts/Accessories	24	0.48	
Weapon Law Violations	89	1.76	
Index Offe	noo Count	Crimo Boto Bonulation	
Charleston PD Index Offer 3,61		Crime Rate Population 71.59 50,510	
Chesapeake PD			
Offense	Offense	Crime Rate (per 1,000 persons	s)
All Other Larceny	5	3.23	
Burglary/Breaking & Entering	6	3.87	
Counterfeiting/Forgery	4	2.58	
Destruction/Damage/Vandalism of Property	6	3.87	
Simple Assault	1	0.65	
Index Offe	nco Count	Crime Rate Population	
Chesapeake PD Index Offer		7.10 7.550	
Dunbar PD		,,,,,,,,,,,,,,,,,,,,,,,,,,,,,,,,,,,,,,,	
	Offense	Crime Rate (per 1 000 persons	e)
Offense	Offense	Crime Rate (per 1,000 persons	s)
Offense Aggravated Assault	8	1.05	s)
Offense Aggravated Assault All Other Larceny	8 63	1.05 8.28	<u>s)</u>
Offense Aggravated Assault All Other Larceny Arson	8 63 2	1.05 8.28 0.26	<u>s)</u>
Offense Aggravated Assault All Other Larceny Arson Burglary/Breaking & Entering	8 63 2 39	1.05 8.28 0.26 5.12	<u>s)</u>
Offense Aggravated Assault All Other Larceny Arson Burglary/Breaking & Entering Counterfeiting/Forgery	8 63 2 39 19	1.05 8.28 0.26 5.12 2.50	<u>s)</u>
Offense Aggravated Assault All Other Larceny Arson Burglary/Breaking & Entering Counterfeiting/Forgery Credit Card/Automatic Teller Fraud	8 63 2 39 19	1.05 8.28 0.26 5.12 2.50 1.18	<u>s)</u>
Offense Aggravated Assault All Other Larceny Arson Burglary/Breaking & Entering Counterfeiting/Forgery Credit Card/Automatic Teller Fraud Destruction/Damage/Vandalism of Property	8 63 2 39 19 9	1.05 8.28 0.26 5.12 2.50 1.18 11.95	<u>s)</u>
Offense Aggravated Assault All Other Larceny Arson Burglary/Breaking & Entering Counterfeiting/Forgery Credit Card/Automatic Teller Fraud Destruction/Damage/Vandalism of Property Drug Equipment Violations	8 63 2 39 19 9	1.05 8.28 0.26 5.12 2.50 1.18 11.95 0.26	<u>s)</u>
Offense Aggravated Assault All Other Larceny Arson Burglary/Breaking & Entering Counterfeiting/Forgery Credit Card/Automatic Teller Fraud Destruction/Damage/Vandalism of Property Drug Equipment Violations Drug/Narcotic Violations	8 63 2 39 19 9 91 2	1.05 8.28 0.26 5.12 2.50 1.18 11.95 0.26 4.47	<u>s)</u>
Offense Aggravated Assault All Other Larceny Arson Burglary/Breaking & Entering Counterfeiting/Forgery Credit Card/Automatic Teller Fraud Destruction/Damage/Vandalism of Property Drug Equipment Violations Drug/Narcotic Violations Embezzlement	8 63 2 39 19 9 91 2 34 1	1.05 8.28 0.26 5.12 2.50 1.18 11.95 0.26 4.47 0.13	<u>s)</u>
Offense Aggravated Assault All Other Larceny Arson Burglary/Breaking & Entering Counterfeiting/Forgery Credit Card/Automatic Teller Fraud Destruction/Damage/Vandalism of Property Drug Equipment Violations Drug/Narcotic Violations Embezzlement False Pretenses/Swindle/Confidence Game	8 63 2 39 19 9 91 2 34 1 9	1.05 8.28 0.26 5.12 2.50 1.18 11.95 0.26 4.47 0.13 1.18	<u>s)</u>
Aggravated Assault All Other Larceny Arson Burglary/Breaking & Entering Counterfeiting/Forgery Credit Card/Automatic Teller Fraud Destruction/Damage/Vandalism of Property Drug Equipment Violations Drug/Narcotic Violations Embezzlement False Pretenses/Swindle/Confidence Game Forcible Fondling	8 63 2 39 19 9 91 2 34 1 9	1.05 8.28 0.26 5.12 2.50 1.18 11.95 0.26 4.47 0.13 1.18 0.13	<u>s)</u>
Aggravated Assault All Other Larceny Arson Burglary/Breaking & Entering Counterfeiting/Forgery Credit Card/Automatic Teller Fraud Destruction/Damage/Vandalism of Property Drug Equipment Violations Drug/Narcotic Violations Embezzlement False Pretenses/Swindle/Confidence Game Forcible Fondling Forcible Rape	8 63 2 39 19 9 91 2 34 1 9	1.05 8.28 0.26 5.12 2.50 1.18 11.95 0.26 4.47 0.13 1.18 0.13	<u>s)</u>
Offense Aggravated Assault All Other Larceny Arson Burglary/Breaking & Entering Counterfeiting/Forgery Credit Card/Automatic Teller Fraud Destruction/Damage/Vandalism of Property Drug Equipment Violations Drug/Narcotic Violations Embezzlement False Pretenses/Swindle/Confidence Game Forcible Fondling Forcible Rape Intimidation	8 63 2 39 19 9 91 2 34 1 9 1 5	1.05 8.28 0.26 5.12 2.50 1.18 11.95 0.26 4.47 0.13 1.18 0.13 0.66 0.26	<u>s)</u>
Offense Aggravated Assault All Other Larceny Arson Burglary/Breaking & Entering Counterfeiting/Forgery Credit Card/Automatic Teller Fraud Destruction/Damage/Vandalism of Property Drug Equipment Violations Drug/Narcotic Violations Embezzlement False Pretenses/Swindle/Confidence Game Forcible Fondling Forcible Rape Intimidation Motor Vehicle Theft	8 63 2 39 19 9 91 2 34 1 9 1 5 2	1.05 8.28 0.26 5.12 2.50 1.18 11.95 0.26 4.47 0.13 1.18 0.13 0.66 0.26 3.68	<u>s)</u>
Offense Aggravated Assault All Other Larceny Arson Burglary/Breaking & Entering Counterfeiting/Forgery Credit Card/Automatic Teller Fraud Destruction/Damage/Vandalism of Property Drug Equipment Violations Drug/Narcotic Violations Embezzlement False Pretenses/Swindle/Confidence Game Forcible Fondling Forcible Rape Intimidation Motor Vehicle Theft Robbery	8 63 2 39 19 9 91 2 34 1 9 1 5 2 28 5	1.05 8.28 0.26 5.12 2.50 1.18 11.95 0.26 4.47 0.13 1.18 0.13 0.66 0.26 3.68 0.66	<u>s)</u>
Offense Aggravated Assault All Other Larceny Arson Burglary/Breaking & Entering Counterfeiting/Forgery Credit Card/Automatic Teller Fraud Destruction/Damage/Vandalism of Property Drug Equipment Violations Drug/Narcotic Violations Embezzlement False Pretenses/Swindle/Confidence Game Forcible Fondling Forcible Rape Intimidation Motor Vehicle Theft Robbery Sexual Assault With An Object	8 63 2 39 19 9 91 2 34 1 9 1 5 2 28 5	1.05 8.28 0.26 5.12 2.50 1.18 11.95 0.26 4.47 0.13 1.18 0.13 0.66 0.26 3.68 0.66 0.13	<u>s)</u>
Offense Aggravated Assault All Other Larceny Arson Burglary/Breaking & Entering Counterfeiting/Forgery Credit Card/Automatic Teller Fraud Destruction/Damage/Vandalism of Property Drug Equipment Violations Drug/Narcotic Violations Embezzlement False Pretenses/Swindle/Confidence Game Forcible Fondling Forcible Rape Intimidation Motor Vehicle Theft Robbery Sexual Assault With An Object Shoplifting	8 63 2 39 19 9 91 2 34 1 9 1 5 2 28 5 1	1.05 8.28 0.26 5.12 2.50 1.18 11.95 0.26 4.47 0.13 1.18 0.13 0.66 0.26 3.68 0.66 0.13	<u>s)</u>
Offense Aggravated Assault All Other Larceny Arson Burglary/Breaking & Entering Counterfeiting/Forgery Credit Card/Automatic Teller Fraud Destruction/Damage/Vandalism of Property Drug Equipment Violations Drug/Narcotic Violations Embezzlement False Pretenses/Swindle/Confidence Game Forcible Fondling Forcible Rape Intimidation Motor Vehicle Theft Robbery Sexual Assault With An Object Shoplifting Simple Assault	8 63 2 39 19 9 91 2 34 1 9 1 5 2 28 5 1 3 95	1.05 8.28 0.26 5.12 2.50 1.18 11.95 0.26 4.47 0.13 1.18 0.13 0.66 0.26 3.68 0.66 0.13 0.39 12.48	<u>s)</u>
Offense Aggravated Assault All Other Larceny Arson Burglary/Breaking & Entering Counterfeiting/Forgery Credit Card/Automatic Teller Fraud Destruction/Damage/Vandalism of Property Drug Equipment Violations Drug/Narcotic Violations Embezzlement False Pretenses/Swindle/Confidence Game Forcible Fondling Forcible Rape Intimidation Motor Vehicle Theft Robbery Sexual Assault With An Object Shoplifting	8 63 2 39 19 9 91 2 34 1 9 1 5 2 28 5 1	1.05 8.28 0.26 5.12 2.50 1.18 11.95 0.26 4.47 0.13 1.18 0.13 0.66 0.26 3.68 0.66 0.13	<u>s)</u>

Theft From Coin Operated Machine or Device

Theft of Motor Vehicle Parts/Accessories

Theft From Motor Vehicle

0.66

5.12

0.66

5

39

Shoplifting

Simple Assault

Dunbar PD	dex Offense Cou 203	<u>unt</u>	Crime Rate 26.67	Population 7,612
FIRE MARSHAL - Kanawh	a			
Offense	Offens	se	Crime Rate (pe	er 1,000 persons)
Arson	2			N/A
Inc	lex Offense Cou	unt	Crime Rate	Population
FIRE MARSHAL - Kanawha	0	<u> </u>	<u>Grimo reaco</u>	<u>r opalation</u>
Kanawha Co Parks				
Offense	Offens	se	Crime Rate (pe	er 1,000 persons)
All Other Larceny	1			N/A
Simple Assault	2			N/A
Theft From Coin Operated Machine	_			N/A
			Outro Data	-
Kanawha Co Parks	<u>lex Offense Coι</u> 2	<u>unt</u>	Crime Rate	<u>Population</u>
Kanawha Ca CO	_			
Kanawha Co SO	011		Outro Data (a	4 000
Offense	Offens			er 1,000 persons)
Aggravated Assault	93		0.9	
All Other Larceny	544	=		78
Assisting an Branching Brantitution	25		0.2	
Assisting or Promoting Prostitution	1		0.0	
Burglary/Breaking & Entering	444	-		72
Counterfeiting/Forgery	81			86
Credit Card/Automatic Teller Fraud	40			43
Destruction/Damage/Vandalism of P				83
Drug Equipment Violations	53			56
Drug/Narcotic Violations Embezzlement	413	3	4.3	
	5			05
False Pretenses/Swindle/Confidence				52
Forcible Fondling Forcible Rape	24			26
Forcible Sodomy	12			13
•	2			02
Impersonation Intimidation	6			06
	42			45
Kidnaping/Abduction Motor Vehicle Theft	10			11
	142	2		51
Murder and Nonnegligent Manslaugh	-		0.0	
Pornography/Obscene Material Prostitution	2			02
	48		0.9	
Purse-snatching	2			02
Robbery	28			30
Sexual Assault With An Object	13		0.	14

0.60

14.49

56

1,364

Stolen Property Offenses	69	0.73
Theft From Building	19	0.20
Theft From Coin Operated Machine or Device	3	0.03
Theft From Motor Vehicle	123	1.31
Theft of Motor Vehicle Parts/Accessories	8	0.09
Weapon Law Violations	48	0.51
Welfare Fraud	1	0.01

	Index Offense Count	Crime Rate	<u>Population</u>
Kanawha Co SO	1,475	15.67	94,104

Marmet PD

Offense	Offense	Crime Rate (per 1,000 persons)
All Other Larceny	5	3.11
Burglary/Breaking & Entering	5	3.11
Motor Vehicle Theft	4	2.48
Robbery	1	0.62
Theft From Building	10	6.21
Theft From Coin Operated Machine or Device	1	0.62
Theft From Motor Vehicle	4	2.48

	Index Offense Count	Crime Rate	<u>Population</u>
Marmet PD	30	18.63	1,610

Nitro PD

Offense	Offense	Crime Rate (per 1,000 persons)
Aggravated Assault	8	1.19
All Other Larceny	96	14.28
Arson	5	0.74
Burglary/Breaking & Entering	40	5.95
Counterfeiting/Forgery	15	2.23
Credit Card/Automatic Teller Fraud	5	0.74
Destruction/Damage/Vandalism of Property	81	12.05
Drug Equipment Violations	1	0.15
Drug/Narcotic Violations	81	12.05
Embezzlement	10	1.49
False Pretenses/Swindle/Confidence Game	7	1.04
Forcible Fondling	2	0.30
Forcible Rape	1	0.15
Intimidation	8	1.19
Motor Vehicle Theft	25	3.72
Purse-snatching	2	0.30
Robbery	4	0.59
Sexual Assault With An Object	1	0.15
Shoplifting	55	8.18
Simple Assault	84	12.49
Stolen Property Offenses	7	1.04
Theft From Building	2	0.30
Theft From Motor Vehicle	31	4.61

Theft of Motor Vehicle Parts/Accessories	3		45
Weapon Law Violations	8	1.	19
Nitro PD Index Offe 26	nse Count 7	Crime Rate 39.71	Population 6,723
Protective Services-Capitol			
Offense	Offense	Crime Rate (p	er 1,000 persons
Aggravated Assault	1		N/A
All Other Larceny	4		N/A
Destruction/Damage/Vandalism of Property	1		N/A
False Pretenses/Swindle/Confidence Game	1		N/A
Simple Assault	1		N/A
Weapon Law Violations	1		N/A
	nse Count	Crime Rate	<u>Population</u>
Protective Services-Capitol 5			
Quincy SP			
Offense	Offense	Crime Rate (p	er 1,000 persons
Aggravated Assault	19		N/A
All Other Larceny	90		N/A
Arson	7		N/A
Burglary/Breaking & Entering	52		N/A
Counterfeiting/Forgery	31		N/A
Credit Card/Automatic Teller Fraud	9		N/A
Destruction/Damage/Vandalism of Property	90		N/A
Drug Equipment Violations	19		N/A
Drug/Narcotic Violations	237		N/A
Embezzlement	1		N/A
False Pretenses/Swindle/Confidence Game	11		N/A
Forcible Fondling	2		N/A
Forcible Sodomy	1		N/A
Impersonation	6		N/A
Intimidation	19		N/A
Kidnaping/Abduction	3		N/A
Motor Vehicle Theft	30		N/A
Pocket-picking	1		N/A
Robbery	4		N/A
Sexual Assault With An Object	2		N/A
Shoplifting	16		N/A
Simple Assault	104		N/A
Stolen Property Offenses	13		N/A
Theft From Building	38		N/A
Theft From Coin Operated Machine or Devic			N/A
Theft From Motor Vehicle	23		N/A
Theft of Motor Vehicle Parts/Accessories	39		N/A
Weapon Law Violations	15		N/A

Wire Fraud

N/A

So Charleston SP

Offense	Offense	Crime Rate (per 1,000 persons)
Aggravated Assault	32	N/A
All Other Larceny	157	N/A
Assisting or Promoting Prostitution	1	N/A
Burglary/Breaking & Entering	97	N/A
Counterfeiting/Forgery	30	N/A
Credit Card/Automatic Teller Fraud	8	N/A
Destruction/Damage/Vandalism of Property	155	N/A
Drug Equipment Violations	26	N/A
Drug/Narcotic Violations	256	N/A
False Pretenses/Swindle/Confidence Game	47	N/A
Forcible Fondling	11	N/A
Forcible Rape	3	N/A
Forcible Sodomy	2	N/A
Impersonation	17	N/A
Intimidation	70	N/A
Kidnaping/Abduction	1	N/A
Motor Vehicle Theft	62	N/A
Pornography/Obscene Material	1	N/A
Prostitution	1	N/A
Robbery	4	N/A
Sexual Assault With An Object	4	N/A
Shoplifting	17	N/A
Simple Assault	164	N/A
Stolen Property Offenses	7	N/A
Theft From Building	2	N/A
Theft From Motor Vehicle	69	N/A
Theft of Motor Vehicle Parts/Accessories	371	N/A
Weapon Law Violations	7	N/A
Welfare Fraud	1	N/A
Wire Fraud	1	N/A

Index Offense Count 814 Crime Rate Population

South Charleston PD

So Charleston SP

Offense	Offense	Crime Rate (per 1,000 persons)
Aggravated Assault	33	2.65
All Other Larceny	220	17.65
Arson	7	0.56
Assisting or Promoting Prostitution	1	0.08
Burglary/Breaking & Entering	84	6.74
Counterfeiting/Forgery	43	3.45
Credit Card/Automatic Teller Fraud	23	1.84

Destruction/Damage/Vandalism of Property	257	20.61
Drug Equipment Violations	18	1.44
Drug/Narcotic Violations	130	10.43
Embezzlement	10	0.80
False Pretenses/Swindle/Confidence Game	17	1.36
Forcible Fondling	2	0.16
Forcible Rape	2	0.16
Impersonation	4	0.32
Intimidation	48	3.85
Kidnaping/Abduction	5	0.40
Motor Vehicle Theft	42	3.37
Pocket-picking	2	0.16
Purse-snatching	1	0.08
Robbery	20	1.60
Sexual Assault With An Object	2	0.16
Shoplifting	198	15.88
Simple Assault	146	11.71
Stolen Property Offenses	17	1.36
Theft From Building	6	0.48
Theft From Coin Operated Machine or Device	10	0.80
Theft From Motor Vehicle	78	6.26
Theft of Motor Vehicle Parts/Accessories	14	1.12
Weapon Law Violations	25	2.01

	Index Offense Count	Crime Rate	<u>Population</u>
South Charleston PD	710	56.95	12,468

St Albans PD

Offense	Offense	Crime Rate (per 1,000 persons)
Aggravated Assault	26	2.36
All Other Larceny	95	8.64
Arson	4	0.36
Burglary/Breaking & Entering	108	9.82
Counterfeiting/Forgery	21	1.91
Credit Card/Automatic Teller Fraud	12	1.09
Destruction/Damage/Vandalism of Property	38	3.45
Drug Equipment Violations	1	0.09
Drug/Narcotic Violations	35	3.18
Embezzlement	3	0.27
False Pretenses/Swindle/Confidence Game	7	0.64
Forcible Fondling	1	0.09
Forcible Sodomy	1	0.09
Intimidation	28	2.55
Motor Vehicle Theft	44	4.00
Murder and Nonnegligent Manslaughter	1	0.09
Purse-snatching	9	0.82
Robbery	7	0.64
Shoplifting	70	6.36

Simple Assault	108	9.82
Stolen Property Offenses	7	0.64
Theft From Building	50	4.55
Theft From Motor Vehicle	54	4.91
Theft of Motor Vehicle Parts/Accessories	9	0.82
Weapon Law Violations	8	0.73

Index Offense CountCrime RatePopulationSt Albans PD47343.0010,999

tf Metro Drug Enforcement

Offense	Crime Rate (per 1,000 persons)
1	N/A
12	N/A
164	N/A
1	N/A
2	N/A
1	N/A
	1 12 164 1 2

tf Metro Drug Enforcement 0 Crime Rate Population

Turnpike - Kanawha

Offense	Offense	Crime Rate (per 1,000 persons)
All Other Larceny	4	N/A
Counterfeiting/Forgery	2	N/A
Destruction/Damage/Vandalism of Property	2	N/A
Drug/Narcotic Violations	45	N/A
Simple Assault	1	N/A
Weapon Law Violations	3	N/A
	3	IN/A

Turnpike - Kanawha 4 <u>Crime Rate Population</u>

WV STATE UNIVERSITY

Offense	Offense	Crime Rate (per 1,000 persons)
Aggravated Assault	2	N/A
All Other Larceny	29	N/A
Arson	2	N/A
Burglary/Breaking & Entering	9	N/A
Destruction/Damage/Vandalism of Property	23	N/A
Drug/Narcotic Violations	7	N/A
Forcible Fondling	1	N/A
Motor Vehicle Theft	2	N/A
Robbery	1	N/A
Simple Assault	13	N/A
Stolen Property Offenses	1	N/A
Theft From Coin Operated Machine or Device	1	N/A
Theft From Motor Vehicle	3	N/A

<u>_ewis</u>

		_	00
1 0	WIC	\cdot	SO
-c	44 I G		

Offense	Offense	Crime Rate (per 1,000 persons)
Aggravated Assault	3	0.23
All Other Larceny	7	0.54
Burglary/Breaking & Entering	8	0.62
Counterfeiting/Forgery	1	0.08
Credit Card/Automatic Teller Fraud	1	0.08
Destruction/Damage/Vandalism of Property	8	0.62
Drug/Narcotic Violations	3	0.23
False Pretenses/Swindle/Confidence Game	2	0.16
Impersonation	1	0.08
Intimidation	4	0.31
Motor Vehicle Theft	2	0.16
Shoplifting	1	0.08
Simple Assault	32	2.49
Stolen Property Offenses	1	0.08
Theft From Building	6	0.47
Theft From Motor Vehicle	5	0.39
Weapon Law Violations	2	0.16

Index Offense Count Crime Rate **Population Lewis Co SO** 2.49 12,867 32

Weston PD

Offense	Offense	Crime Rate (per 1,000 persons)
Aggravated Assault	1	0.24
All Other Larceny	7	1.66
Burglary/Breaking & Entering	1	0.24
Destruction/Damage/Vandalism of Property	3	0.71
Drug/Narcotic Violations	8	1.90
False Pretenses/Swindle/Confidence Game	1	0.24
Intimidation	2	0.47
Motor Vehicle Theft	1	0.24
Shoplifting	14	3.32
Simple Assault	14	3.32
Stolen Property Offenses	1	0.24
Theft of Motor Vehicle Parts/Accessories	1	0.24

Index Offense Count Crime Rate Population Weston PD 25 5.93 4,215

Weston SP

Crime Rate (per 1,000 persons) Offense Offense **Aggravated Assault** 4 N/A

All Other Larceny	68	N/A
Burglary/Breaking & Entering	11	N/A
Counterfeiting/Forgery	8	N/A
Credit Card/Automatic Teller Fraud	1	N/A
Destruction/Damage/Vandalism of Property	54	N/A
Drug Equipment Violations	1	N/A
Drug/Narcotic Violations	36	N/A
Embezzlement	1	N/A
False Pretenses/Swindle/Confidence Game	7	N/A
Forcible Fondling	2	N/A
Impersonation	4	N/A
Intimidation	13	N/A
Motor Vehicle Theft	10	N/A
Murder and Nonnegligent Manslaughter	1	N/A
Pornography/Obscene Material	1	N/A
Shoplifting	7	N/A
Simple Assault	52	N/A
Stolen Property Offenses	2	N/A
Theft From Building	1	N/A
Theft From Motor Vehicle	12	N/A
Weapon Law Violations	2	N/A

Index Offense Count Crime Rate Population

Weston SP 114

Lincoln

Hamlin PD

Offense	Offense	Crime Rate (per 1,000 persons)
All Other Larceny	1	0.91
Burglary/Breaking & Entering	1	0.91
Drug/Narcotic Violations	1	0.91
Forcible Fondling	1	0.91
Forcible Rape	1	0.91
Intimidation	1	0.91
Shoplifting	1	0.91
Simple Assault	6	5.49
Theft From Motor Vehicle	3	2.74

Hamlin PD To To Time Rate Population 7 6.40 1,093

Hamlin SP

Offense	Offense	Crime Rate (per 1,000 persons)	
Aggravated Assault	59	N/A	
All Other Larceny	99	N/A	
Arson	3	N/A	
Assisting or Promoting Prostitution	1	N/A	
Burglary/Breaking & Entering	95	N/A	

Counterfeiting/Forgery	7	N/A
Destruction/Damage/Vandalism of Property	105	N/A
Drug Equipment Violations	15	N/A
Drug/Narcotic Violations	118	N/A
False Pretenses/Swindle/Confidence Game	12	N/A
Forcible Fondling	5	N/A
Forcible Rape	9	N/A
Incest	2	N/A
Intimidation	51	N/A
Kidnaping/Abduction	1	N/A
Motor Vehicle Theft	35	N/A
Murder and Nonnegligent Manslaughter	1	N/A
Pornography/Obscene Material	1	N/A
Purse-snatching	1	N/A
Sexual Assault With An Object	2	N/A
Shoplifting	8	N/A
Simple Assault	103	N/A
Stolen Property Offenses	5	N/A
Theft From Motor Vehicle	15	N/A
Theft of Motor Vehicle Parts/Accessories	46	N/A
Weapon Law Violations	10	N/A

Hamlin SP <u>Index Offense Count Crime Rate Population</u>

<u>Logan</u>

Chapmanville PD

Offense	Offense	Crime Rate (per 1,000 persons)
Aggravated Assault	3	2.65
All Other Larceny	8	7.07
Burglary/Breaking & Entering	4	3.53
Counterfeiting/Forgery	2	1.77
Destruction/Damage/Vandalism of Property	13	11.48
Drug/Narcotic Violations	26	22.97
Embezzlement	1	0.88
False Pretenses/Swindle/Confidence Game	2	1.77
Impersonation	1	0.88
Intimidation	1	0.88
Motor Vehicle Theft	1	0.88
Purse-snatching	1	0.88
Robbery	1	0.88
Shoplifting	11	9.72
Simple Assault	9	7.95
Theft From Building	4	3.53
Theft From Motor Vehicle	8	7.07
Theft of Motor Vehicle Parts/Accessories	3	2.65

•		_		•
Chapmanville PD	Index Offe 44	nse Count I	Crime Rate 38.87	Population 1,132
DNR - 5 - Logan				
Offense		Offense	Crime Rate (no	er 1,000 persons)
Drug/Narcotic Violations		3	Ormic Hate (p	N/A
Purse-snatching		ა 1		N/A
3		1		N/A
DNR - 5 - Logan	Index Offe 1	nse Count	Crime Rate	<u>Population</u>
FIRE MARSHAL - Logar	1			
Offense		Offense	Crime Rate (pe	er 1,000 persons)
Arson		3		N/A
	la des Offe		Crima Bata	Donulation
FIRE MARSHAL - Logan	index Offe 0	nse Count	Crime Rate	<u>Population</u>
Logan Co SO				
Offense		Offense	Crime Rate (pe	er 1,000 persons)
Aggravated Assault		9	0.2	28
All Other Larceny		11	0.3	35
Arson		2	0.0	06
Burglary/Breaking & Entering		15	0.4	47
Counterfeiting/Forgery		5	0.	16
Credit Card/Automatic Teller Fra	ud	2	0.0	06
Destruction/Damage/Vandalism	of Property	23	0.7	72
Drug/Narcotic Violations		31	0.9	97
Embezzlement		1	0.0	03
False Pretenses/Swindle/Confident	ence Game	3	0.0	09
Forcible Fondling		1	0.0	03
Impersonation		1	0.0	03
Incest		1	0.0	03
Intimidation		18	0.9	57
Kidnaping/Abduction		2	0.0	06
Motor Vehicle Theft		6	0.	19
Pocket-picking		1	0.0	03
Purse-snatching		1	0.0	03
Robbery		3	0.0	09
Sexual Assault With An Object		1	0.0	03
Shoplifting		3	0.0	09
Simple Assault		71	2.2	23
Stolen Property Offenses		2	0.0	06
Theft From Building		20	0.0	63
Theft From Motor Vehicle		7	0.2	22
Theft of Motor Vehicle Parts/Acc	essories	4	0.	13
Weapon Law Violations		3	0.0	09

2

1.77

Weapon Law Violations

Lawan Ca CO	Index Offe		Crime Rate	Population 24 824
Logan Co SO	80	•	2.51	31,821
Logan PD				
Offense		Offense	Crime Rate (pe	er 1,000 persons)
Aggravated Assault		24	15.	74
All Other Larceny		17	11.	15
Arson		6	3.9	93
Burglary/Breaking & Entering		39	25.	57
Counterfeiting/Forgery		12	7.8	87
Destruction/Damage/Vandalism	of Property	89	58.	36
Drug Equipment Violations		4	2.0	62
Drug/Narcotic Violations		82	53.	77
Embezzlement		9	5.9	90
False Pretenses/Swindle/Confident	ence Game	12	7.8	87
Forcible Fondling		2	1.3	31
Forcible Rape		1	0.0	66
Impersonation		1	0.0	66
Intimidation		12	7.8	87
Kidnaping/Abduction		3	1.9	97
Motor Vehicle Theft		4	2.0	
Purse-snatching		2	1.3	31
Robbery		7	4.5	59
Sexual Assault With An Object		1	0.0	
Shoplifting		151	99.0	
Simple Assault		128	83.9	93
Stolen Property Offenses		11	7.:	
Theft From Building		49	32.	
Theft From Coin Operated Machi	ne or Device		1.3	
Theft From Motor Vehicle		10	6.	-
Theft of Motor Vehicle Parts/Acc	essories	17	11.	
Weapon Law Violations		13	8.	
·				
Legen DD	Index Offe		Crime Rate	Population
Logan PD	32	3	211.80	1,525
Logan SP				
Offense		Offense	Crime Rate (p	er 1,000 persons)
Aggravated Assault		75		N/A
All Other Larceny		200		N/A
Arson		10		N/A
Assisting or Promoting Prostitut	ion	3		N/A
Burglary/Breaking & Entering		227		N/A
Counterfeiting/Forgery		35		N/A
Credit Card/Automatic Teller Fra		5		N/A
Destruction/Damage/Vandalism of	of Property	249		N/A
Drug Equipment Violations		1		N/A
Drug/Narcotic Violations		399		N/A

Embezzlement	4		N/A
False Pretenses/Swindle/Confidence	Game 51		N/A
Forcible Fondling	4		N/A
Forcible Rape	10		N/A
Impersonation	11		N/A
Incest	1		N/A
Intimidation	82		N/A
Kidnaping/Abduction	1		N/A
Motor Vehicle Theft	84		N/A
Robbery	21		N/A
Sexual Assault With An Object	1		N/A
Shoplifting	9		N/A
Simple Assault	372		N/A
Stolen Property Offenses	8		N/A
Theft From Building	77		N/A
Theft From Motor Vehicle	54		N/A
Theft of Motor Vehicle Parts/Accesso	ries 175		N/A
Weapon Law Violations	28		N/A
Wire Fraud	4		N/A
		0: 5:	5 1.4
Logan SP	ex Offense Count 932	Crime Rate	<u>Population</u>
_	932		
Man PD			
Offense	Offense	Crime Rate (po	er 1,000 persons)
Simple Assault	1	1.4	42
Theft From Building	1	1.4	42
Theft From Motor Vehicle	2	2.8	84
Ind	ex Offense Count	Crime Rate	<u>Population</u>
Man PD	3	4.26	705
tf US 119 Task Force			
	Offense	Crima Bata (n	or 4 000 noroons)
Offense Drug/Narcotic Violations	Offense	Crime Rate (pe	er 1,000 persons)
False Pretenses/Swindle/Confidence	26		N/A
raise Freterises/Swindle/Confidence			
<u>Ind</u>	Game 1		N/A
	•	Crime Rate	N/A Population
tf US 119 Task Force	ex Offense Count 0	Crime Rate	
	ex Offense Count	Crime Rate	
West Logan PD	ex Offense Count 0		<u>Population</u>
West Logan PD Offense	ex Offense Count 0 Offense	Crime Rate (po	Population er 1,000 persons)
West Logan PD	ex Offense Count 0 Offense		Population er 1,000 persons)
West Logan PD Offense Destruction/Damage/Vandalism of Pro-	ex Offense Count 0 Offense	Crime Rate (po	Population er 1,000 persons) 54 Population
West Logan PD Offense Destruction/Damage/Vandalism of Pro	ex Offense Count 0 Offense operty 1	Crime Rate (po	Population er 1,000 persons)
West Logan PD Offense Destruction/Damage/Vandalism of Pro-	ex Offense Count 0 Offense operty 1 ex Offense Count	Crime Rate (po	Population er 1,000 persons) 54 Population

	rm	

Offense Offense Crime Rate (per 1,000 persons)

Index Offense Count

Crime Rate

Population

BCI - Fairmont	0	

Fairmont Campus Police

Offense	Offense	Crime Rate (per 1,000 persons)
Aggravated Assault	1	N/A
All Other Larceny	3	N/A
Burglary/Breaking & Entering	12	N/A
Destruction/Damage/Vandalism of Property	32	N/A
Drug Equipment Violations	4	N/A
Drug/Narcotic Violations	2	N/A
Forcible Rape	1	N/A
Intimidation	2	N/A
Simple Assault	8	N/A
Stolen Property Offenses	1	N/A
Theft From Building	19	N/A
Theft From Motor Vehicle	1	N/A
Theft of Motor Vehicle Parts/Accessories	3	N/A

Fairmont Campus Police Index Offense Count 40 Crime Rate Population

Fairmont PD

Offense	Offense	Crime Rate (per 1,000 persons)
Aggravated Assault	21	1.10
All Other Larceny	134	7.01
Arson	7	0.37
Burglary/Breaking & Entering	105	5.49
Counterfeiting/Forgery	14	0.73
Credit Card/Automatic Teller Fraud	21	1.10
Destruction/Damage/Vandalism of Property	235	12.29
Drug/Narcotic Violations	17	0.89
Embezzlement	7	0.37
False Pretenses/Swindle/Confidence Game	21	1.10
Forcible Fondling	3	0.16
Forcible Sodomy	1	0.05
Intimidation	11	0.58
Kidnaping/Abduction	1	0.05
Motor Vehicle Theft	25	1.31
Murder and Nonnegligent Manslaughter	1	0.05
Robbery	8	0.42
Shoplifting	26	1.36
Simple Assault	186	9.72
Statutory Rape	1	0.05
Stolen Property Offenses	2	0.10
Theft From Building	34	1.78
Theft From Coin Operated Machine or Device	2	0.10

Theft From Motor Vehicle	31	1.62
Theft of Motor Vehicle Parts/Accessories	4	0.21
Weapon Law Violations	10	0.52
Welfare Fraud	1	0.05

Fairmont PD Index Offense Count 20.44 Population 29.14 Population 19,127

Fairmont SP

Offense	Offense	Crime Rate (per 1,000 persons)
Aggravated Assault	9	N/A
All Other Larceny	62	N/A
Burglary/Breaking & Entering	35	N/A
Counterfeiting/Forgery	6	N/A
Credit Card/Automatic Teller Fraud	7	N/A
Destruction/Damage/Vandalism of Property	57	N/A
Drug/Narcotic Violations	24	N/A
Embezzlement	4	N/A
False Pretenses/Swindle/Confidence Game	17	N/A
Forcible Fondling	5	N/A
Forcible Rape	2	N/A
Impersonation	1	N/A
Incest	1	N/A
Intimidation	11	N/A
Motor Vehicle Theft	13	N/A
Pornography/Obscene Material	2	N/A
Sexual Assault With An Object	2	N/A
Shoplifting	15	N/A
Simple Assault	37	N/A
Theft From Building	3	N/A
Theft From Motor Vehicle	10	N/A
Theft of Motor Vehicle Parts/Accessories	41	N/A
Weapon Law Violations	1	N/A

Fairmont SP Index Offense Count Crime Rate Population

190

Mannington PD

Offense	Offense	Crime Rate (per 1,000 persons)
Aggravated Assault	2	0.96
Burglary/Breaking & Entering	5	2.40
Drug/Narcotic Violations	2	0.96
Intimidation	3	1.44
Shoplifting	1	0.48
Simple Assault	3	1.44

Index Offense CountCrime RatePopulationMannington PD83.852,080

Marion Co SO

Aggravated Assault All Other Larceny 125 All Other Larceny 125 All Other Larceny 125 All Other Larceny 125 Aurson Burglary/Breaking & Entering Counterfeiting/Forgery 8 0,225 Counterfeiting/Forgery 8 0,26 Credit Card/Automatic Teller Fraud 13 0,42 Destruction/Damage/Vandalism of Property 120 Destruction/Damage/Vandalism of Property 120 Trug/Narcotic Violations 30 0,98 Embezzlement 1 1 0,03 False Pretenses/Swindle/Confidence Game 14 0,46 Forcible Sodomy 1 1 0,03 Intimidation 15 0,049 Motor Vehicle Theft 23 0,75 Pornography/Obscene Material 1 0,03 Intimidation 15 0,049 Motor Vehicle Theft 23 0,75 Pornography/Obscene Material 1 0,03 Simple Assault 149 4,86 Statutory Rape 7 0,23 Theft From Building 4 0,13 Theft From Motor Vehicle Parts/Accessories 4 0,10 Marion Co SO Index Offense Count	Offense	Offense	Crime Rate (pe	er 1,000 persons)
Arson 2 0.07 Burglary/Breaking & Entering 69 2.25 Counterfeiting/Forgery 8 0.26 Credit Card/Automatic Teller Fraud 13 0.42 Destruction/Damager/Vandalism of Property 120 3.91 Drug/Narcotic Violations 30 0.98 Embezzlement 1 0.03 False Pretenses/Swindle/Confidence Game 14 0.46 Forcible Sodomy 1 0.03 Impersonation 1 0.03 Intimidation 15 0.49 Motor Vehicle Theft 23 0.75 Pornography/Obscene Material 1 0.03 Purse-snatching 3 0.10 Shoplifting 8 0.26 Simple Assault 149 4.86 Statutory Rape 7 0.23 Theft From Building 4 0.13 Theft From Building 4 0.13 Theft From Motor Vehicle Parts/Accessories 6 0.20 Weapon Law Violations 5 0.16 Marion Co SO 100 Monongah PD 001 Offense 0 016 Burglary/Breaking & Entering 1 1.10 Theft From Motor Vehicle	Aggravated Assault	18	0.5	59
Burglary/Breaking & Entering	All Other Larceny	125	4.0)8
Counterfeiting/Forgery 8 0.26	Arson	2	0.0)7
Destruction/Damage/Vandalism of Property 120 3.91	Burglary/Breaking & Entering	69	2.2	25
Destruction/Damage/Vandalism of Property 120 3.91	Counterfeiting/Forgery	8	0.2	26
Destruction/Damage/Vandalism of Property 120 3.91 Drug/Narcotic Violations 30 0.98 Embezzlement 1 0.03 False Pretenses/Swindle/Confidence Game 14 0.46 Forcible Sodomy 1 0.03 Impersonation 1 0.03 Intimidation 15 0.49 Motor Vehicle Theft 23 0.75 Pornography/Obscene Material 1 0.03 Purse-snatching 3 0.10 Shoplifting 8 0.26 Simple Assault 149 4.86 Statutory Rape 7 0.23 Theft From Building 4 0.13 Theft From Motor Vehicle Parts/Accessories 6 0.20 Weapon Law Violations 16 0.52 Theft of Motor Vehicle Parts/Accessories 6 0.20 Weapon Law Violations 1 1.10 Marion Co SO 272 2 2 2 Monongah PD 0 0 0 Offense 0 0 0 Burglary/Breaking & Entering 1 1.10 Forcible Sodomy 1 1.10 Theft From Motor Vehicle	Credit Card/Automatic Teller Fraud	13	0.4	12
Drug/Narcotic Violations 30 0.98	Destruction/Damage/Vandalism of Property	120	3.9	91
Embezzlement	Drug/Narcotic Violations	30		
False Pretenses/Swindle/Confidence Game 14 0.46 Forcible Sodomy 1 0.03 Impersonation 1 0.03 Intimidation 15 0.49 Motor Vehicle Theft 23 0.75 Pornography/Obscene Material 1 0.03 Purse-snatching 3 0.10 Shoplifting 8 0.26 Simple Assault 149 4.86 Statutory Rape 7 0.23 Theft From Building 4 0.13 Theft From Motor Vehicle 16 0.52 Theft of Motor Vehicle Parts/Accessories 6 0.20 Weapon Law Violations 5 0.16 Marion Co SO Index Offense Count 272 8.87 30,667 Monongah PD Offense Offense Crime Rate (per 1,000 persons) Burglary/Breaking & Entering 1 1.10 Forcible Sodomy 1 1.10 Theft From Motor Vehicle 1 1.10 Theft	Embezzlement	1		
Torcible Sodomy	False Pretenses/Swindle/Confidence Game	14		
Impersonation	Forcible Sodomy	1	_	
Intimidation	Impersonation	1		
Motor Vehicle Thefft 23 0.75 Pornography/Obscene Material 1 0.03 Purse-snatching 3 0.10 Shoplifting 8 0.26 Simple Assault 149 4.86 Statutory Rape 7 0.23 Theft From Building 4 0.13 Theft From Motor Vehicle Parts/Accessories 6 0.20 Weapon Law Violations 5 0.16 Marion Co SO Differse Count 8.87 Monongah PD Offense Offense Crime Rate (per 1,000 persons) Burglary/Breaking & Entering 1 1.10 Forcible Sodomy 1 1.10 Theft From Motor Vehicle 1 1.10 Theft F	Intimidation	=		
Pornography/Obscene Material Purse-snatching Purse-snatching Shoplifting Shoplifting Shoplifting Shoplifting Simple Assault 149 4.86 3 0.10 Simple Assault Statutory Rape Simple Assault Statutory Rape Theft From Building Theft From Building Theft From Motor Vehicle Parts/Accessories Weapon Law Violations So D.20 16 0.52 Theft of Motor Vehicle Parts/Accessories Weapon Law Violations So D.30 6 0.20 Marion Co SO Monongah PD Offense Description Surglary/Breaking & Entering Forcible Sodomy Strong Sodomy Strong Sodomy Strong Sodomy Strong Sodomy Strong Sodomy So	Motor Vehicle Theft			
Purse-snatching 3 0.10 Shoplifting 8 0.26 Simple Assault 149 4.86 Statutory Rape 7 0.23 Theft From Building 4 0.13 Theft From Motor Vehicle 16 0.52 Theft of Motor Vehicle Parts/Accessories 6 0.20 Weapon Law Violations 5 0.16 Marion Co SO 272 8.87 30,667 Monongah PD Crime Rate Population Burglary/Breaking & Entering 1 1.10 Forcible Sodomy 1 1.10 Theft From Motor Vehicle 1 1.10 Monongah PD 2 Crime Rate Population Monongah PD 2 Crime Rate Population Rivesville PD Offense Crime Rate Population Rivesville PD 0 0.00 915	Pornography/Obscene Material			_
Shoplifting 8 0.26 Simple Assault 149 4.86 Statutory Rape 7 0.23 Theft From Building 4 0.13 Theft From Motor Vehicle 16 0.52 Theft of Motor Vehicle Parts/Accessories 6 0.20 Weapon Law Violations 5 0.16 Marion Co SO 272 8.87 20 population Marion Co SO 272 8.87 30,667 Monongah PD Offense Crime Rate (per 1,000 persons) Burglary/Breaking & Entering 1 1.10 Forcible Sodomy 1 1.10 Theft From Motor Vehicle 1 1.10 Monongah PD 2 Crime Rate (per 1,000 persons) Rivesville PD Offense Offense Crime Rate (per 1,000 persons) Destruction/Damage/Vandalism of Property 4 4.37 Index Offense Count Crime Rate (per 1,000 persons) Rivesville PD 0 0.00 915 <td></td> <td>=</td> <td></td> <td></td>		=		
Simple Assault 149 4.86 Statutory Rape 7 0.23 Theft From Building 4 0.13 Theft From Motor Vehicle 16 0.52 Theft of Motor Vehicle Parts/Accessories 6 0.20 Weapon Law Violations 5 0.16 Marion Co SO Crime Rate Rate Population 8.87 Monongah PD Offense Crime Rate (per 1,000 persons) Burglary/Breaking & Entering Forcible Sodomy 1 1.10 Forcible Sodomy 1 1.10 Theft From Motor Vehicle 1 1.10 Monongah PD 2 2.20 911 Rivesville PD Offense Offense Count Destruction/Damage/Vandalism of Property Crime Rate (per 1,000 persons) Destruction/Damage/Vandalism of Property 4 4.37 Rivesville PD 0 0.00 915	Shoplifting			-
Statutory Rape 7 0.23 Theft From Building 4 0.13 Theft From Motor Vehicle 16 0.52 Theft of Motor Vehicle Parts/Accessories 6 0.20 Weapon Law Violations 5 0.16 Marion Co SO Index Offense Count 272 Crime Rate Population 30,667 Monongah PD Offense Offense Crime Rate (per 1,000 persons) Burglary/Breaking & Entering Forcible Sodomy 1 1.10 Theft From Motor Vehicle 1 1.10 Monongah PD 2 Crime Rate (per 1,000 persons) Monongah PD 2.20 911 Rivesville PD Offense Crime Rate (per 1,000 persons) Destruction/Damage/Vandalism of Property 4 4.37 Rivesville PD Index Offense Count 0.00 Crime Rate (per 1,000 persons) Population 0.00 915			_	
Theft From Building 4 0.13 Theft From Motor Vehicle 16 0.52 Theft of Motor Vehicle Parts/Accessories 6 0.20 Weapon Law Violations 5 0.16 Marion Co SO Crime Rate Population Marion Co SO 272 8.87 Population Monongah PD Offense Crime Rate (per 1,000 persons) Burglary/Breaking & Entering 1 1.10 Forcible Sodomy 1 1.10 Theft From Motor Vehicle 1 1.10 Monongah PD 2 2.20 Population Monongah PD 2 2.20 911 Rivesville PD Offense Offense Crime Rate (per 1,000 persons) Destruction/Damage/Vandalism of Property 4 4.37 Rivesville PD 0 0.00 915 TF3 RIVERS	-			
Theft From Motor Vehicle 16 0.52 Theft of Motor Vehicle Parts/Accessories 6 0.20 Weapon Law Violations 5 0.16 Index Offense Count 272 Crime Rate Rate Rate Rate Rate Rate Rate Rat		-		
Theft of Motor Vehicle Parts/Accessories Weapon Law Violations Index Offense Count 272 8.87 30,667	_	-		
Meapon Law Violations 5 0.1€ Marion Co SO Index Offense Count 272 Crime Rate 8.87 Population 30,667 Monongah PD Offense Offense Crime Rate (per 1,000 persons) Burglary/Breaking & Entering Forcible Sodomy 1 1.10 Theft From Motor Vehicle 1 1.10 Monongah PD Theft From Motor Vehicle 1 1.10 Monongah PD Theft From Motor Vehicle 2 Crime Rate (per 1,000 persons) Monongah PD The PD Offense Destruction/Damage/Vandalism of Property Offense Offense Count (persons) Crime Rate (per 1,000 persons) Rivesville PD Original PD Origina	Theft of Motor Vehicle Parts/Accessories			
Marion Co SO Index Offense Count 272 Crime Rate 8.87 Population 30,667 Monongah PD Offense Crime Rate (per 1,000 persons) Burglary/Breaking & Entering Forcible Sodomy 1 1.10 Theft From Motor Vehicle 1 1.10 Monongah PD 2 Crime Rate (per 1,000 persons) Monongah PD 2 2.20 911 Rivesville PD Offense Offense Offense Count Destruction/Damage/Vandalism of Property 4 4.37 Rivesville PD 0 0.00 915 TF3 RIVERS		•	_	
Monongah PD Offense Crime Rate (per 1,000 persons) Burglary/Breaking & Entering Forcible Sodomy 1 1.10 Theft From Motor Vehicle 1 1.10 Monongah PD 2 Crime Rate (per 1,000 persons) Monongah PD 2 Crime Rate (per 1,000 persons) Rivesville PD Offense Offense Crime Rate (per 1,000 persons) Destruction/Damage/Vandalism of Property 4 4.37 Index Offense Count Rivesville PD One Crime Rate (per 1,000 persons) TF3 RIVERS		3		10
Monongah PD Offense Offense Crime Rate (per 1,000 persons) Burglary/Breaking & Entering Forcible Sodomy 1 1.10 Theft From Motor Vehicle 1 1.10 Index Offense Count 2.20 Population Monongah PD 2 Crime Rate (per 1,000 persons) Rivesville PD Offense Offense Count 2.20 Population Offense Offense Crime Rate (per 1,000 persons) Destruction/Damage/Vandalism of Property 4 4.37 Index Offense Count Crime Rate (per 1,000 persons) Index Offense Count Crime Rate (per 1,000 persons) TF3 RIVERS			·	
Offense Offense Crime Rate (per 1,000 persons) Burglary/Breaking & Entering 1 1.10 Forcible Sodomy 1 1.10 Theft From Motor Vehicle 1 1.10 Index Offense Count Quanties Crime Rate Quanties Population Population Quanties Monongah PD 2 2.20 911 Rivesville PD Offense Offense Crime Rate (per 1,000 persons) Augraties 4 4.37 Index Offense Count Quanties Crime Rate Quanties Population Quanties Rivesville PD 0 0.00 915 TF3 RIVERS	Marion Co SO 21	/2	8.87	30,667
Burglary/Breaking & Entering Forcible Sodomy Theft From Motor Vehicle Index Offense Count Monongah PD Rivesville PD Offense Destruction/Damage/Vandalism of Property Rivesville PD Index Offense Count A Crime Rate A Population A POPULATION Crime Rate (per 1,000 persons) A A.37 Index Offense Count Rivesville PD O 0.00 TF3 RIVERS	Monongah PD			
Forcible Sodomy Theft From Motor Vehicle Index Offense Count Vehicle Index Offense Count Vehicle Index Offense Count Vehicle Very Vehicle Index Offense Count Vehicle Very Vehicle Vehicle Very Vehicle Vehic	Offense	Offense	Crime Rate (pe	er 1,000 persons)
Theft From Motor Vehicle 1 1.10 Index Offense Count Crime Rate Population 2.20 911 Rivesville PD Offense Crime Rate (per 1,000 persons) 2.20 Destruction/Damage/Vandalism of Property 4 4.37 Rivesville PD 0 0.00 915 TF3 RIVERS	Burglary/Breaking & Entering	1	1.1	10
Monongah PD 1 Rivesville PD Offense Offense Destruction/Damage/Vandalism of Property 4 Rivesville PD Crime Rate (per 1,000 persons) Crime Rate (per 1,000 persons) 1 Notation 2 Notation <td>Forcible Sodomy</td> <td>1</td> <td>1.1</td> <td>10</td>	Forcible Sodomy	1	1.1	10
Monongah PD 2 2.20 911 Rivesville PD Offense Offense Crime Rate (per 1,000 persons) Destruction/Damage/Vandalism of Property 4 4.37 Rivesville PD 0 0 0.00 915 TF3 RIVERS	Theft From Motor Vehicle	1	1.1	10
Monongah PD 2 2.20 911 Rivesville PD Offense Offense Crime Rate (per 1,000 persons) Destruction/Damage/Vandalism of Property 4 4.37 Rivesville PD 0 0 0.00 915 TF3 RIVERS		•	0: 0:	D
Rivesville PD Offense Destruction/Damage/Vandalism of Property Index Offense Count Rivesville PD TF3 RIVERS Offense Crime Rate (per 1,000 persons) 4 4.37 Crime Rate (per 1,000 persons) Crime Rate (per 1,000 persons) 6 0.00 persons) 7 0.00 persons) 1 0.00 persons)				
Offense Destruction/Damage/Vandalism of Property Index Offense Count Rivesville PD TF3 RIVERS Offense Crime Rate (per 1,000 persons) 4.37 Crime Rate (per 1,000 persons) 6.00 Population 915	_	_	2.20	311
Destruction/Damage/Vandalism of Property 4 4.37 Index Offense Count 0.00 Population 915 TF3 RIVERS	Rivesville PD			
Rivesville PD 10 10 10 10 10 10 10 10 10 10 10 10 10			Crime Rate (pe	er 1,000 persons)
Rivesville PD 0 0.00 915 TF3 RIVERS	Destruction/Damage/Vandalism of Property	4	4.3	37
Rivesville PD 0 0.00 915 TF3 RIVERS	Index Offi	ansa Count	Crime Rate	Population
Offense Crime Rate (ner 1 000 nersons)	TF3 RIVERS			
The state that the st	Offense	Offense	Crime Rate (pe	er 1,000 persons)
Drug/Narcotic Violations 28 N/A	Drug/Narcotic Violations	28		
Operating/Promoting/Assisting Gambling 2 N/A	_			
Prostitution 1 N/A	Prostitution			

Marshall

Re	nv	/O	od	P	D
	, i i v		Ju		_

Offense	Ottense	Crime Rate (per 1,000 persons)
Burglary/Breaking & Entering	2	1.37
Counterfeiting/Forgery	1	0.68
Destruction/Damage/Vandalism of Property	2	1.37
Drug Equipment Violations	1	0.68
Drug/Narcotic Violations	4	2.73
False Pretenses/Swindle/Confidence Game	2	1.37
Purse-snatching	1	0.68
Shoplifting	2	1.37
Simple Assault	11	7.52
Stolen Property Offenses	2	1.37
Theft From Building	1	0.68

	Index Offense Count	Crime Rate	Population
Benwood PD	6	4.10	1,463

Cameron PD

Offense	Offense	Crime Rate (per 1,000 persons)
Aggravated Assault	4	3.60
Simple Assault	1	0.90
	Index Offense Count	Crime Rate Population
Cameron PD	4	3.60 1,110

FIRE MARSHALL

Offense	Offense	Crime Rate (per 1,000 persons)
Arson	1	N/A

	Index Offense Count	Crime Rate	<u>Population</u>
FIRE MARSHAL - MARSHALL	0		

Glen Dale PD

Offense	Offense	Crime Rate (per 1,000 persons)
All Other Larceny	4	2.77
Arson	1	0.69
Burglary/Breaking & Entering	16	11.09
Counterfeiting/Forgery	5	3.47
Destruction/Damage/Vandalism of Property	14	9.70
Drug Equipment Violations	1	0.69
Drug/Narcotic Violations	8	5.54
False Pretenses/Swindle/Confidence Game	1	0.69
Intimidation	6	4.16
Motor Vehicle Theft	2	1.39
Shoplifting	1	0.69

Simple Assault	9	6.24
Theft From Building	5	3.47
Theft From Motor Vehicle	8	5.54
Theft of Motor Vehicle Parts/Accessories	2	1.39
Weapon Law Violations	1	0.69
Wire Fraud	1	0.69

Index Offense CountCrime RatePopulationGlen Dale PD3826.331,443

Marshall Co SO

Offense	Offense	Crime Rate (per 1,000 persons)
Aggravated Assault	9	0.50
All Other Larceny	102	5.66
Arson	3	0.17
Burglary/Breaking & Entering	58	3.22
Counterfeiting/Forgery	9	0.50
Credit Card/Automatic Teller Fraud	9	0.50
Destruction/Damage/Vandalism of Property	193	10.72
Drug Equipment Violations	1	0.06
Drug/Narcotic Violations	24	1.33
Embezzlement	1	0.06
False Pretenses/Swindle/Confidence Game	16	0.89
Forcible Fondling	3	0.17
Forcible Rape	1	0.06
Impersonation	1	0.06
Intimidation	86	4.78
Motor Vehicle Theft	23	1.28
Purse-snatching	1	0.06
Shoplifting	3	0.17
Simple Assault	134	7.44
Statutory Rape	3	0.17
Stolen Property Offenses	4	0.22
Theft From Building	14	0.78
Theft From Motor Vehicle	16	0.89
Theft of Motor Vehicle Parts/Accessories	10	0.56
Weapon Law Violations	6	0.33

Index Offense CountCrime RatePopulationMarshall Co SO23713.1618,008

Mc Mechen PD

Offense	Offense	Crime Rate (per 1,000 persons)
Aggravated Assault	1	0.56
All Other Larceny	5	2.81
Burglary/Breaking & Entering	2	1.12
Destruction/Damage/Vandalism of Property	4	2.25
Drug/Narcotic Violations	1	0.56
Motor Vehicle Theft	1	0.56

Simple Assault	2	1.12
Theft From Building	1	0.56
Theft From Motor Vehicle	4	2.25
Theft of Motor Vehicle Parts/Accessories	1	0.56

Index Offense CountCrime RatePopulationMc Mechen PD158.431,780

Moundsville PD

Offense	Offense	Crime Rate (per 1,000 persons)
Aggravated Assault	12	1.28
All Other Larceny	74	7.88
Arson	9	0.96
Burglary/Breaking & Entering	56	5.97
Counterfeiting/Forgery	15	1.60
Credit Card/Automatic Teller Fraud	4	0.43
Destruction/Damage/Vandalism of Property	74	7.88
Drug/Narcotic Violations	39	4.16
Embezzlement	7	0.75
False Pretenses/Swindle/Confidence Game	17	1.81
Forcible Fondling	6	0.64
Forcible Rape	4	0.43
Intimidation	5	0.53
Motor Vehicle Theft	14	1.49
Robbery	3	0.32
Shoplifting	19	2.02
Simple Assault	92	9.80
Statutory Rape	1	0.11
Theft From Building	7	0.75
Theft From Coin Operated Machine or Device	1	0.11
Theft From Motor Vehicle	54	5.75
Theft of Motor Vehicle Parts/Accessories	7	0.75
Weapon Law Violations	10	1.07

Index Offense CountCrime RatePopulationMoundsville PD25126.749,385

Moundsville SP

Offense	Offense	Crime Rate (per 1,000 persons)
Aggravated Assault	9	N/A
All Other Larceny	3	N/A
Burglary/Breaking & Entering	12	N/A
Counterfeiting/Forgery	2	N/A
Destruction/Damage/Vandalism of Property	11	N/A
Drug/Narcotic Violations	103	N/A
Embezzlement	1	N/A
False Pretenses/Swindle/Confidence Game	4	N/A
Forcible Fondling	7	N/A
Forcible Rape	2	N/A

Forcible Sodomy	1	N/A
Impersonation	2	N/A
Intimidation	16	N/A
Motor Vehicle Theft	2	N/A
Pocket-picking	2	N/A
Sexual Assault With An Object	2	N/A
Simple Assault	39	N/A
Statutory Rape	1	N/A
Theft From Building	15	N/A
Theft From Motor Vehicle	5	N/A
Theft of Motor Vehicle Parts/Accessories	1	N/A
Weapon Law Violations	2	N/A

Moundsville SP 51

Mason

FIRE MARSHAL - Mason

Offense	Offense	Crime Rate (per 1,000 persons)
Arson	1	N/A

FIRE MARSHAL - Mason 0 Crime Rate Population

Mason Co SO

Offense	Offense	Crime Rate (per 1,000 persons)
Aggravated Assault	7	0.39
All Other Larceny	37	2.08
Arson	1	0.06
Burglary/Breaking & Entering	6	0.34
Counterfeiting/Forgery	4	0.23
Credit Card/Automatic Teller Fraud	3	0.17
Destruction/Damage/Vandalism of Property	82	4.62
Drug/Narcotic Violations	14	0.79
False Pretenses/Swindle/Confidence Game	3	0.17
Forcible Fondling	3	0.17
Forcible Rape	2	0.11
Impersonation	4	0.23
Intimidation	23	1.30
Motor Vehicle Theft	21	1.18
Sexual Assault With An Object	1	0.06
Simple Assault	65	3.66
Theft From Building	103	5.80
Theft From Coin Operated Machine or Device	1	0.06
Theft From Motor Vehicle	20	1.13
Theft of Motor Vehicle Parts/Accessories	2	0.11
Weapon Law Violations	1	0.06

Mason Co SO	Index Offer 199		Crime Rate 11.21	Population 17,749
Mason PD				
Offense		Offense	Crime Rate (pe	er 1,000 persons)
Aggravated Assault		1	0.9	
All Other Larceny		4	3.8	
Burglary/Breaking & Entering		6	5.7	
Counterfeiting/Forgery		1	0.9	
Destruction/Damage/Vandalism	of Property	4	3.8	
Drug/Narcotic Violations		3	2.8	
Embezzlement		1	0.9	
False Pretenses/Swindle/Confid	lence Game	1	0.9	
Intimidation		1	0.9	
Motor Vehicle Theft		1	0.9	
Purse-snatching		1	0.9	
Shoplifting		1	0.9	
Simple Assault		6	5.7	
Stolen Property Offenses		1	0.9	
Theft of Motor Vehicle Parts/Ac	cessories	1	0.9	
Weapon Law Violations		1	0.9	
•		-		
Mason PD	Index Offer 15		<u>Crime Rate</u> 14.37	Population 1,044
	13		14.57	1,044
New Haven PD				
Offense		Offense	-	er 1,000 persons)
All Other Larceny		2	1.3	-
Burglary/Breaking & Entering	. (D	6	3.9	
Destruction/Damage/Vandalism	of Property	7	4.6	
Drug/Narcotic Violations		6	3.9	
Impersonation		2	1.3	31
Intimidation		2	1.3	31
Motor Vehicle Theft		3	1.9	97
Purse-snatching		1	0.6	66
Shoplifting		1	0.6	66
Simple Assault		7	4.6	50
Theft From Building		4	2.6	3
Theft From Motor Vehicle		2	1.3	31
Theft of Motor Vehicle Parts/Ac	cessories	1	0.6	66
	Index Offer	nse Count	Crime Rate	Population
New Haven PD	20		13.13	1,523
Point Pleasant PD				
Offense		Offense	Crime Rate (pe	er 1,000 persons)
Aggravated Assault		5	1.1	12
All Other Larceny		98	21.9	98
Arson		1	0.2	22

37	8.30
9	2.02
3	0.67
91	20.41
44	9.87
9	2.02
1	0.22
13	2.92
15	3.36
1	0.22
1	0.22
1	0.22
5	1.12
72	16.15
6	1.35
21	4.71
25	5.61
10	2.24
6	1.35
	9 3 91 44 9 1 13 15 1 1 5 72 6 21 25 10

Point Pleasant PD 218 Crime Rate Population 4,459

Point Pleasant SP

Offense	Offense	Crime Rate (per 1,000 persons)
Aggravated Assault	4	N/A
All Other Larceny	47	N/A
Arson	2	N/A
Burglary/Breaking & Entering	43	N/A
Counterfeiting/Forgery	3	N/A
Destruction/Damage/Vandalism of Property	18	N/A
Drug Equipment Violations	8	N/A
Drug/Narcotic Violations	69	N/A
False Pretenses/Swindle/Confidence Game	8	N/A
Forcible Fondling	2	N/A
Forcible Rape	2	N/A
Impersonation	1	N/A
Intimidation	5	N/A
Motor Vehicle Theft	18	N/A
Simple Assault	25	N/A
Theft From Building	1	N/A
Theft From Motor Vehicle	2	N/A
Theft of Motor Vehicle Parts/Accessories	10	N/A

Point Pleasant SP Index Offense Count Crime Rate Population
127

McDowell

DNR - 4 - McDowell			
Offense	Offense	Crime Rate (po	er 1,000 persons)
Drug/Narcotic Violations	8	Orinio reato (p	N/A
-	_		-
DNR - 4 - McDowell 0	nse Count	Crime Rate	<u>Population</u>
FIRE MARSHAL - McDOWELL			
Offense	Offense	Crime Rate (pe	er 1,000 persons)
Arson	1		N/A
FIRE MARSHAL - McDOWELL 0	nse Count	Crime Rate	<u>Population</u>
Mc Dowell Co SO			
Offense	Offense	Crime Rate (po	er 1,000 persons)
Aggravated Assault	12	0.0	69
All Other Larceny	13	0.	75
Arson	1	0.0	06
Burglary/Breaking & Entering	31	1.	79
Counterfeiting/Forgery	2	0.	12
Destruction/Damage/Vandalism of Property	23	1.3	33
Drug/Narcotic Violations	21	1.3	
False Pretenses/Swindle/Confidence Game	3	0.	17
Intimidation	23	1.3	33
Kidnaping/Abduction	1	0.0	06
Motor Vehicle Theft	15	0.8	3 7
Pocket-picking	1	0.0	06
Robbery	3	0.	17
Simple Assault	60	3.4	47
Stolen Property Offenses	3	0.	17
Theft From Building	26	1.5	
Theft From Motor Vehicle	2	0.	12
Theft of Motor Vehicle Parts/Accessories	1	0.0	06
Weapon Law Violations	3	0.	17
Mc Dowell Co SO Index Offe		Crime Rate 6.01	Population 17,300
Welch PD			
Offense	Offense	Crime Rate (po	er 1,000 persons)
Aggravated Assault	3	1.3	
All Other Larceny	2	0.0	
Burglary/Breaking & Entering	- 13	5.0	
Destruction/Damage/Vandalism of Property	22	9.0	
Davis Carriament Violetiene		J.,	

Drug Equipment Violations

Drug/Narcotic Violations

Motor Vehicle Theft

Purse-snatching

Intimidation

85

0.44

15.77

2.63

0.44

0.88

1

36

6

1

2

Robbery	2	0.88
Shoplifting	10	4.38
Simple Assault	80	35.04
Theft From Building	29	12.70
Theft From Motor Vehicle	2	0.88
Weapon Law Violations	2	0.88

Welch SP

Offense	Offense	Crime Rate (per 1,000 persons)
Aggravated Assault	4	N/A
All Other Larceny	6	N/A
Burglary/Breaking & Entering	1	N/A
Destruction/Damage/Vandalism of Property	6	N/A
Drug/Narcotic Violations	2	N/A
Forcible Rape	1	N/A
Incest	1	N/A
Intimidation	4	N/A
Simple Assault	10	N/A
Statutory Rape	1	N/A
Theft From Building	4	N/A
Theft From Motor Vehicle	3	N/A
Theft of Motor Vehicle Parts/Accessories	2	N/A

Welch SP 21 <u>Crime Rate Population</u>

Mercer

BCI - Bluefield

ense	Offense	Crime Rate (per 1,000 persons)
gravated Assault	1	N/A
unterfeiting/Forgery	1	N/A
ug/Narcotic Violations	224	N/A
se Pretenses/Swindle/Confidence Game	10	N/A
midation	2	N/A
rder and Nonnegligent Manslaughter	1	N/A
olen Property Offenses	1	N/A
midation rder and Nonnegligent Manslaughter	2	N/A N/A N/A

Index Offense Count Crime Rate Population 2

BCI - Bluefield

Bluefield PD

Offense	Offense	Crime Rate (per 1,000 persons)
Aggravated Assault	25	2.27
All Other Larceny	77	7.00
Arson	6	0.55
Burglary/Breaking & Entering	83	7.55

Counterfeiting/Forgery			
~ · · · · · · · · · · · · · · · · · · ·	20	1.8	32
Credit Card/Automatic Teller Fraud	2	0.1	18
Destruction/Damage/Vandalism of Property	179	16.2	27
Drug Equipment Violations	6	0.4	55
Drug/Narcotic Violations	97	8.8	
Embezzlement	5	0.4	
False Pretenses/Swindle/Confidence Game	8	0.7	
Forcible Fondling	4	0.3	
Forcible Rape	6	0.0	
Intimidation	17	1.5	
Motor Vehicle Theft	29	2.6	
Murder and Nonnegligent Manslaughter	1	0.0	
Purse-snatching	2	0.1	
Robbery	_		
Shoplifting	12	1.0	
Simple Assault	24	2.1	
Stolen Property Offenses	150	13.6	
Theft From Building	4	0.3	
_	7	0.6	
Theft From Coin Operated Machine or Device	•	0.0	
Theft From Motor Vehicle	45	4.0	
Theft of Motor Vehicle Parts/Accessories	28	2.5	55
Weapon Law Violations	17	1.5	55
Index Offe	nse Count	Crime Rate	Population
Bluefield PD 34		30.91	11,000
	-		,
Concord College Security			11,000
Concord College Security	Offense	Crima Bata (na	·
Offense	Offense	Crime Rate (pe	er 1,000 persons)
Offense All Other Larceny	1	Crime Rate (pe	er 1,000 persons) N/A
Offense All Other Larceny Burglary/Breaking & Entering	1 5	Crime Rate (pe	er 1,000 persons) N/A N/A
Offense All Other Larceny Burglary/Breaking & Entering Counterfeiting/Forgery	1	Crime Rate (pe	er 1,000 persons) N/A N/A N/A
Offense All Other Larceny Burglary/Breaking & Entering Counterfeiting/Forgery Destruction/Damage/Vandalism of Property	1 5	Crime Rate (pe	er 1,000 persons) N/A N/A N/A N/A
Offense All Other Larceny Burglary/Breaking & Entering Counterfeiting/Forgery Destruction/Damage/Vandalism of Property Drug/Narcotic Violations	1 5 1	Crime Rate (pe	er 1,000 persons) N/A N/A N/A
Offense All Other Larceny Burglary/Breaking & Entering Counterfeiting/Forgery Destruction/Damage/Vandalism of Property	1 5 1 4	Crime Rate (pe	er 1,000 persons) N/A N/A N/A N/A
Offense All Other Larceny Burglary/Breaking & Entering Counterfeiting/Forgery Destruction/Damage/Vandalism of Property Drug/Narcotic Violations Simple Assault	1 5 1 4 4		er 1,000 persons) N/A N/A N/A N/A N/A N/A N/A
Offense All Other Larceny Burglary/Breaking & Entering Counterfeiting/Forgery Destruction/Damage/Vandalism of Property Drug/Narcotic Violations	1 5 1 4 4	Crime Rate (pe	er 1,000 persons) N/A N/A N/A N/A N/A N/A
Offense All Other Larceny Burglary/Breaking & Entering Counterfeiting/Forgery Destruction/Damage/Vandalism of Property Drug/Narcotic Violations Simple Assault Index Offe Concord College Security 6	1 5 1 4 4		er 1,000 persons) N/A N/A N/A N/A N/A N/A N/A
Offense All Other Larceny Burglary/Breaking & Entering Counterfeiting/Forgery Destruction/Damage/Vandalism of Property Drug/Narcotic Violations Simple Assault Index Offe Concord College Security 6 FIRE MARSHAL - MERCER	1 5 1 4 4 1 nse Count	Crime Rate	er 1,000 persons) N/A N/A N/A N/A N/A N/A N/A Population
Offense All Other Larceny Burglary/Breaking & Entering Counterfeiting/Forgery Destruction/Damage/Vandalism of Property Drug/Narcotic Violations Simple Assault Index Offe Concord College Security 6 FIRE MARSHAL - MERCER Offense	1 5 1 4 4 1 1 mse Count	Crime Rate	er 1,000 persons) N/A N/A N/A N/A N/A N/A Population er 1,000 persons)
Offense All Other Larceny Burglary/Breaking & Entering Counterfeiting/Forgery Destruction/Damage/Vandalism of Property Drug/Narcotic Violations Simple Assault Index Offe Concord College Security 6 FIRE MARSHAL - MERCER	1 5 1 4 4 1 nse Count	Crime Rate	er 1,000 persons) N/A N/A N/A N/A N/A N/A N/A Population
Offense All Other Larceny Burglary/Breaking & Entering Counterfeiting/Forgery Destruction/Damage/Vandalism of Property Drug/Narcotic Violations Simple Assault Index Offe Concord College Security 6 FIRE MARSHAL - MERCER Offense Arson Index Offe	1 5 1 4 4 1 1 mse Count Offense 3	Crime Rate	er 1,000 persons) N/A N/A N/A N/A N/A N/A Population er 1,000 persons)
Offense All Other Larceny Burglary/Breaking & Entering Counterfeiting/Forgery Destruction/Damage/Vandalism of Property Drug/Narcotic Violations Simple Assault Index Offe Concord College Security 6 FIRE MARSHAL - MERCER Offense Arson	1 5 1 4 4 1 1 mse Count Offense 3	Crime Rate Crime Rate (pe	er 1,000 persons) N/A N/A N/A N/A N/A N/A Population er 1,000 persons) N/A
Offense All Other Larceny Burglary/Breaking & Entering Counterfeiting/Forgery Destruction/Damage/Vandalism of Property Drug/Narcotic Violations Simple Assault Index Offe Concord College Security 6 FIRE MARSHAL - MERCER Offense Arson Index Offe	1 5 1 4 4 1 1 mse Count Offense 3	Crime Rate Crime Rate (pe	er 1,000 persons) N/A N/A N/A N/A N/A N/A Population er 1,000 persons) N/A
Offense All Other Larceny Burglary/Breaking & Entering Counterfeiting/Forgery Destruction/Damage/Vandalism of Property Drug/Narcotic Violations Simple Assault Concord College Security FIRE MARSHAL - MERCER Offense Arson Index Offe Index Offe Index Offe Index Offe Offense Offense Arson	1 5 1 4 4 1 1 mse Count Offense 3	Crime Rate (pe	er 1,000 persons) N/A N/A N/A N/A N/A N/A Population N/A Population
Offense All Other Larceny Burglary/Breaking & Entering Counterfeiting/Forgery Destruction/Damage/Vandalism of Property Drug/Narcotic Violations Simple Assault Concord College Security 6 FIRE MARSHAL - MERCER Offense Arson Index Offe Index Offe Index Offe Offense Arson Index Offe Offense Offense	1 5 1 4 4 1 nse Count Offense 3 nse Count	Crime Rate (pe	er 1,000 persons) N/A N/A N/A N/A N/A N/A Population er 1,000 persons) N/A Population
Offense All Other Larceny Burglary/Breaking & Entering Counterfeiting/Forgery Destruction/Damage/Vandalism of Property Drug/Narcotic Violations Simple Assault Concord College Security 6 FIRE MARSHAL - MERCER Offense Arson Index Offe Index Offe	1 5 1 4 4 1 nse Count Offense 3 nse Count	Crime Rate (pe	er 1,000 persons) N/A N/A N/A N/A N/A N/A Population er 1,000 persons) N/A Population

Matoaka PD	1	3.31	302
	•	0.01	332
Mercer Co SO			
Offense	Offense	Crime Rate (pe	er 1,000 persons)
Aggravated Assault	74	1.7	78
All Other Larceny	68	1.6	33
Arson	1	0.0)2
Bribery	1	0.0)2
Burglary/Breaking & Entering	211	5.0	06
Counterfeiting/Forgery	42	1.0)1
Credit Card/Automatic Teller Fraud		0.0)2
Destruction/Damage/Vandalism of	Property 284	6.8	31
Drug Equipment Violations	7	0.1	17
Drug/Narcotic Violations	152	3.6	55
Embezzlement	10	0.2	24
False Pretenses/Swindle/Confidence	e Game 34	3.0	32
Forcible Fondling	5	0.1	12
Forcible Rape	3	0.0)7
Forcible Sodomy	4	0.1	10
Impersonation	9	0.2	22
Intimidation	61	1.4	16
Kidnaping/Abduction	5	0.1	12
Motor Vehicle Theft	49	1.1	18
Murder and Nonnegligent Manslaug	ghter 2	0.0)5
Robbery	9	0.2	22
Sexual Assault With An Object	1	0.0)2
Shoplifting	26	0.6	52
Simple Assault	264	6.3	33
Stolen Property Offenses	12	0.2	
Theft From Building	67	1.6	
Theft From Coin Operated Machine		0.0	
Theft From Motor Vehicle	94	2.2	
Theft of Motor Vehicle Parts/Access		0.9	
Weapon Law Violations	19	0.4	_
_			
<u>Ir</u> Mercer Co SO	ndex Offense Count	<u>Crime Rate</u> 15.47	Population 41,685
Princeton PD	645	15.47	41,005
Offense	Offense	Crime Pate (ne	er 1,000 persons)
Aggravated Assault		-	
All Other Larceny	42	6.8	
An Other Larceny	216	34.9	
Burglary/Breaking & Entering	4	0.6	
	92	14.8	
Counterfeiting/Forgery Credit Card/Automatic Teller Fraud	65	10.5	
		0.3	
Destruction/Damage/Vandalism of	Property 258	41.7	76

Index Offense Count

Crime Rate Population

Drug Equipment Violations	6	0.97
Drug/Narcotic Violations	34	5.50
Embezzlement	2	0.32
False Pretenses/Swindle/Confidence Game	11	1.78
Forcible Fondling	6	0.97
Forcible Rape	1	0.16
Impersonation	2	0.32
Intimidation	41	6.64
Kidnaping/Abduction	1	0.16
Motor Vehicle Theft	26	4.21
Murder and Nonnegligent Manslaughter	2	0.32
Purse-snatching	11	1.78
Robbery	9	1.46
Shoplifting	86	13.92
Simple Assault	137	22.18
Stolen Property Offenses	4	0.65
Theft From Building	19	3.08
Theft From Coin Operated Machine or Device	2	0.32
Theft From Motor Vehicle	60	9.71
Theft of Motor Vehicle Parts/Accessories	24	3.88
Weapon Law Violations	4	0.65

	Index Offense Count	Crime Rate	Population
Princeton PD	590	95.50	6.178

Princeton SP

Offense	Offense	Crime Rate (per 1,000 persons)
Aggravated Assault	27	N/A
All Other Larceny	196	N/A
Arson	1	N/A
Burglary/Breaking & Entering	131	N/A
Counterfeiting/Forgery	27	N/A
Credit Card/Automatic Teller Fraud	3	N/A
Destruction/Damage/Vandalism of Property	110	N/A
Drug/Narcotic Violations	13	N/A
Embezzlement	11	N/A
Extortion/Blackmail	1	N/A
False Pretenses/Swindle/Confidence Game	25	N/A
Forcible Fondling	3	N/A
Forcible Rape	3	N/A
Impersonation	10	N/A
Incest	1	N/A
Intimidation	61	N/A
Kidnaping/Abduction	2	N/A
Motor Vehicle Theft	42	N/A
Murder and Nonnegligent Manslaughter	1	N/A
Pornography/Obscene Material	1	N/A
Sexual Assault With An Object	4	N/A

Shoplifting	28		N/A
Simple Assault	149		N/A
Stolen Property Offenses	14		N/A
Theft From Building	1		N/A
Theft From Motor Vehicle	74		N/A
Theft of Motor Vehicle Parts/Accessories	6		N/A
Weapon Law Violations	4		N/A
Index C	Offense Count 509	Crime Rate	<u>Population</u>
tf So Regional Drug & Vio Cr	ime		
Offense	Offense	Crime Rate (p	er 1,000 persons)
Drug/Narcotic Violations	1		N/A
tf So Regional Drug & Vio Crime	Offense Count 0	Crime Rate	<u>Population</u>
Turnpike - Mercer			
Offense	Offense	Crime Rate (p	er 1,000 persons)
All Other Larceny	1		N/A
Destruction/Damage/Vandalism of Prope	rty 1		N/A
Drug/Narcotic Violations	6		N/A

Mineral

Turnpike - Mercer

DNK -	2 - IVIIN	erai
~ ((

Offense	Offense	Crime Rate (p	er 1,000 persons)
All Other Larceny	1		N/A
Weapon Law Violations	1		N/A
	Index Offense Count	Crime Rate	Population
DNR - 2 - Mineral	1		

Index Offense Count 1

Crime Rate Population

FIRE MARSHAL - MINERAL

Offense	Offense	Crime Rate (p	er 1,000 persons)
Arson	4		N/A
FIRE MARSHAL - MINERAL	Index Offense Count	Crime Rate	<u>Population</u>

Keyser PD

Offense	Offense	Crime Rate (per 1,000 persons)
Aggravated Assault	4	0.75
All Other Larceny	27	5.06
Burglary/Breaking & Entering	30	5.63
Credit Card/Automatic Teller Fraud	3	0.56
Destruction/Damage/Vandalism of Property	43	8.07
Drug Equipment Violations	2	0.38

Drug/Narcotic Violations	33	6.19
False Pretenses/Swindle/Confidence Game	5	0.94
Forcible Rape	4	0.75
Forcible Sodomy	1	0.19
Intimidation	1	0.19
Kidnaping/Abduction	1	0.19
Motor Vehicle Theft	7	1.31
Pocket-picking	2	0.38
Robbery	4	0.75
Shoplifting	- 17	3.19
Simple Assault	37	6.94
Theft From Building	44	8.25
Theft From Motor Vehicle	24	4.50
Theft of Motor Vehicle Parts/Accessories	2	0.38
Weapon Law Violations	1	0.38 0.19
	ı	0.19

Index Offense CountCrime RatePopulationKeyser PD16530.955,331

Keyser SP

Offense	Offense	Crime Rate (per 1,000 persons)
Aggravated Assault	35	N/A
All Other Larceny	68	N/A
Arson	6	N/A
Burglary/Breaking & Entering	78	N/A
Counterfeiting/Forgery	5	N/A
Credit Card/Automatic Teller Fraud	1	N/A
Destruction/Damage/Vandalism of Property	134	N/A
Drug/Narcotic Violations	15	N/A
Embezzlement	1	N/A
False Pretenses/Swindle/Confidence Game	30	N/A
Forcible Fondling	2	N/A
Forcible Rape	1	N/A
Forcible Sodomy	2	N/A
Impersonation	5	N/A
Intimidation	31	N/A
Motor Vehicle Theft	22	N/A
Pornography/Obscene Material	1	N/A
Robbery	3	N/A
Sexual Assault With An Object	2	N/A
Shoplifting	12	N/A
Simple Assault	89	N/A
Stolen Property Offenses	1	N/A
Theft From Coin Operated Machine or Device	-	N/A
Theft From Motor Vehicle	29	N/A
Theft of Motor Vehicle Parts/Accessories	40	N/A
Weapon Law Violations	4	N/A

Keyser SP	Index Offe 28		Crime Rate	<u>Population</u>
Mineral Co SO				
Offense		Offense	Crime Rate (pe	er 1,000 persons)
Aggravated Assault		51	2.5	
All Other Larceny		8	0.4	40
Arson		1	0.0	05
Burglary/Breaking & Entering		12	0.0	50
Counterfeiting/Forgery		5	0.2	25
Credit Card/Automatic Teller Fra	nud	1	0.0	05
Destruction/Damage/Vandalism	of Property	26	1.3	31
Drug Equipment Violations		4	0.2	20
Drug/Narcotic Violations		35	1.7	76
False Pretenses/Swindle/Confid	ence Game	7	0.3	35
Forcible Sodomy		1	0.0	05
Incest		1	0.0	
Intimidation		18	0.9	91
Motor Vehicle Theft		6	0.3	
Murder and Nonnegligent Mansl	aughter	1	0.0	05
Purse-snatching		1	0.0	
Robbery		1	0.0	05
Shoplifting		8	0.4	
Simple Assault		34	1.7	71
Stolen Property Offenses		5	0.2	25
Theft From Building		5	0.2	25
Theft From Motor Vehicle		3	0.1	15
Theft of Motor Vehicle Parts/Acc	essories	1	0.0	05
Weapon Law Violations		6	0.3	
	la des Offe		Oriena Data	Domilation
Mineral Co SO	Index Offe 97		Crime Rate 4.89	Population 19,836
	O.			10,000
Piedmont PD				
Offense		Offense		er 1,000 persons)
Aggravated Assault		1	1.0	08
Burglary/Breaking & Entering		1	1.0	
Theft From Motor Vehicle		1	1.0	08
Piedmont PD	Index Offe		Crime Rate 3.24	Population 925
Potomac State College	Police			
Potomac State College Offense	Police	Offense	Crima Bata (n	or 4 000 noroons)
All Other Larceny		Offense	Crime Rate (pe	er 1,000 persons)
Burglary/Breaking & Entering		1		N/A
Destruction/Damage/Vandalism	of Proporty	3		N/A
Drug/Narcotic Violations	or Froperty	4		N/A
Forcible Sodomy		19		N/A
i ordinie doddiny		1		N/A

Intimidation	2	N/A
Simple Assault	5	N/A
Stolen Property Offenses	1	N/A
Theft From Building	7	N/A
Theft From Motor Vehicle	1	N/A
Weapon Law Violations	1	N/A

<u>Index Offense Count</u> <u>Crime Rate</u> <u>Population</u>

Potomac State College Police

MINGO

Offense	Offense	Crime Rate (p	er 1,000 persons
Arson	1		N/A
	ense Count 0	Crime Rate	<u>Population</u>
Gilbert SP			
Offense	Offense	Crime Rate (p	er 1,000 persons
Aggravated Assault	14		N/A
All Other Larceny	49		N/A
Arson	1		N/A
Burglary/Breaking & Entering	15		N/A
Counterfeiting/Forgery	2		N/A
Destruction/Damage/Vandalism of Property	22		N/A
Drug Equipment Violations	3		N/A
Drug/Narcotic Violations	8		N/A
Embezzlement	1		N/A
False Pretenses/Swindle/Confidence Game	2		N/A
Forcible Fondling	2		N/A
Forcible Rape	2		N/A
Impersonation	2		N/A
Intimidation	7		N/A
Kidnaping/Abduction	1		N/A
Motor Vehicle Theft	7		N/A
Pocket-picking	3		N/A
Pornography/Obscene Material	1		N/A
Shoplifting	1		N/A
Simple Assault	17		N/A
Theft From Motor Vehicle	2		N/A
Theft of Motor Vehicle Parts/Accessories	16		N/A
Weapon Law Violations	6		N/A
	ense Count 09	Crime Rate	<u>Population</u>
Mingo Co SO			
Offense	Offense	Crime Rate (n	er 1,000 persons

Aggravated Assault	2	0.09
Intimidation	3	0.14
Motor Vehicle Theft	1	0.05
Simple Assault	36	1.62

Williamson PD

Offense	Offense	Crime Rate (per 1,000 persons)
Aggravated Assault	4	1.28
All Other Larceny	41	13.11
Burglary/Breaking & Entering	15	4.80
Counterfeiting/Forgery	8	2.56
Destruction/Damage/Vandalism of Property	46	14.71
Drug/Narcotic Violations	17	5.43
False Pretenses/Swindle/Confidence Game	7	2.24
Intimidation	1	0.32
Motor Vehicle Theft	4	1.28
Purse-snatching	1	0.32
Robbery	1	0.32
Simple Assault	29	9.27
Stolen Property Offenses	2	0.64
Theft From Building	1	0.32
Theft From Motor Vehicle	5	1.60
Theft of Motor Vehicle Parts/Accessories	2	0.64
Weapon Law Violations	1	0.32

Williamson PD Index Offense Count 74 Crime Rate Population 3,128

Williamson SP

Offense	Offense	Crime Rate (per 1,000 persons)
Aggravated Assault	36	N/A
All Other Larceny	80	N/A
Arson	1	N/A
Burglary/Breaking & Entering	47	N/A
Counterfeiting/Forgery	9	N/A
Destruction/Damage/Vandalism of Property	72	N/A
Drug/Narcotic Violations	127	N/A
False Pretenses/Swindle/Confidence Game	9	N/A
Forcible Fondling	1	N/A
Forcible Rape	2	N/A
Impersonation	5	N/A
Intimidation	40	N/A
Motor Vehicle Theft	40	N/A
Pornography/Obscene Material	1	N/A
Robbery	4	N/A
Shoplifting	2	N/A

Simple Assault	69	N/A
Statutory Rape	1	N/A
Stolen Property Offenses	3	N/A
Theft From Building	6	N/A
Theft From Motor Vehicle	13	N/A
Theft of Motor Vehicle Parts/Accessories	54	N/A
Weapon Law Violations	7	N/A

Index Offense Count 284 Crime Rate Population

Williamson SP 28

Monongalia

FIRE MARSHAL - Monongalia

Offense	Offense	Crime Rate (per 1,000 persons)
Arson	9	N/A

FIRE MARSHAL - Monongalia 0 Crime Rate Population

Granville PD

Offense	Offense	Crime Rate (per 1,000 persons)
All Other Larceny	2	2.56
Counterfeiting/Forgery	1	1.28
Embezzlement	1	1.28
Sexual Assault With An Object	1	1.28

Granville PD 2 Crime Rate Population 780

Monongalia Co SO

Offense	Offense	Crime Rate (per 1,000 persons)
Aggravated Assault	30	0.60
All Other Larceny	155	3.12
Arson	2	0.04
Burglary/Breaking & Entering	70	1.41
Counterfeiting/Forgery	18	0.36
Credit Card/Automatic Teller Fraud	27	0.54
Destruction/Damage/Vandalism of Property	187	3.76
Drug Equipment Violations	3	0.06
Drug/Narcotic Violations	69	1.39
Embezzlement	5	0.10
False Pretenses/Swindle/Confidence Game	22	0.44
Forcible Fondling	7	0.14
Forcible Rape	5	0.10
Impersonation	1	0.02
Incest	1	0.02
Intimidation	46	0.93
Motor Vehicle Theft	24	0.48
Murder and Nonnegligent Manslaughter	1	0.02

1	0.02
6	0.12
1	0.02
30	0.60
120	2.41
7	0.14
42	0.84
1	0.02
154	3.10
3	0.06
10	0.20
	6 1 30 120 7 42 1 154 3

Index Offense CountCrime RatePopulationMonongalia Co SO52210.5049,705

Morgantown PD Offense

morganio mir i		
Offense	Offense	Crime Rate (per 1,000 persons)
Aggravated Assault	38	1.31
All Other Larceny	264	9.12
Arson	3	0.10
Burglary/Breaking & Entering	250	8.64
Counterfeiting/Forgery	54	1.87
Credit Card/Automatic Teller Fraud	50	1.73
Destruction/Damage/Vandalism of Property	750	25.91
Drug Equipment Violations	13	0.45
Drug/Narcotic Violations	89	3.07
Embezzlement	17	0.59
Extortion/Blackmail	1	0.03
False Pretenses/Swindle/Confidence Game	45	1.55
Forcible Fondling	9	0.31
Forcible Rape	26	0.90
Forcible Sodomy	5	0.17
Intimidation	29	1.00
Kidnaping/Abduction	3	0.10
Motor Vehicle Theft	32	1.11
Murder and Nonnegligent Manslaughter	1	0.03
Pocket-picking	4	0.14
Robbery	31	1.07
Sexual Assault With An Object	2	0.07
Shoplifting	64	2.21
Simple Assault	264	9.12
Stolen Property Offenses	9	0.31
Theft From Building	129	4.46
Theft From Motor Vehicle	235	8.12
Theft of Motor Vehicle Parts/Accessories	54	1.87
Weapon Law Violations	18	0.62
Wire Fraud	1	0.03

Morgantown PD	1,12		38.96	28,951
Morgantown SP				
Offense		Offense	Crime Rate (po	er 1,000 persons)
Aggravated Assault	•	14	<u> </u>	N/A
All Other Larceny		153		N/A
Arson		3		N/A
Burglary/Breaking & Entering		118		N/A
Counterfeiting/Forgery		42		N/A
Credit Card/Automatic Teller Fra	ıud	8		N/A
Destruction/Damage/Vandalism	of Property	200		N/A
Drug/Narcotic Violations	. ,	50		N/A
Embezzlement		14		N/A
False Pretenses/Swindle/Confidence	ence Game	52		N/A
Forcible Fondling		4		N/A
Forcible Rape		5		N/A
Forcible Sodomy		3		N/A
Impersonation		9		N/A
Intimidation		38		N/A
Kidnaping/Abduction		2		N/A
Motor Vehicle Theft		35		N/A
Pocket-picking		33 1		N/A
Purse-snatching		4		N/A
Robbery		6		N/A
Sexual Assault With An Object		8		N/A
Shoplifting		0 126		N/A
Simple Assault		118		N/A
Stolen Property Offenses		7		N/A
Theft From Building		, 53		N/A
Theft From Coin Operated Mach	ine or Device			N/A N/A
Theft From Motor Vehicle		89		N/A
Theft of Motor Vehicle Parts/Acc	essories	69 15		N/A
Weapon Law Violations		3		N/A
apa		3		N/A
Morgantown SP	Index Offer 622		Crime Rate	<u>Population</u>
•	022	-		
Star City PD		044	Oriena Data (n	4 000 \
Offense	,	Offense		er 1,000 persons)
Aggravated Assault		1	0.	
All Other Larceny		12	8.9	
Burglary/Breaking & Entering		4	2.8	
Counterfeiting/Forgery Destruction/Demage/Vandalism	of Dranarts	1	0.	
Destruction/Damage/Vandalism	oi Property	15	10.0	
Drug Equipment Violations		2		42
Drug/Narcotic Violations		18	12.8	
Impersonation		1	0.	71

Index Offense Count

Crime Rate Population

Intimidation	3	2.1	14
Motor Vehicle Theft	1	0.7	71
Sexual Assault With An Object	1	0.7	71
Simple Assault	12	8.8	55
Stolen Property Offenses	1	0.7	71
Theft From Building	5	3.5	56
Theft From Motor Vehicle	11	7.8	33
Weapon Law Violations	4	2.8	35
Inday Off	ense Count	Crime Rate	<u>Population</u>
	34	24.22	1,404
tf Monongalia Valley Drug			
Offense	Offense	Crime Rate (ne	er 1,000 persons)
Drug/Narcotic Violations	26	<u> </u>	N/A
False Pretenses/Swindle/Confidence Game			N/A
	_		
	ense Count	Crime Rate	<u>Population</u>
5 , 5	0		
Westover PD			
Offense	Offense	Crime Rate (pe	er 1,000 persons)
Aggravated Assault	4	1.0	02
All Other Larceny	17	4.3	33
Burglary/Breaking & Entering	5	1.2	27
Counterfeiting/Forgery	1	0.2	25
Credit Card/Automatic Teller Fraud	1	0.2	25
Destruction/Damage/Vandalism of Property	/ 22	5.6	61
Drug/Narcotic Violations	10	2.5	55
Embezzlement	1	0.2	25
Intimidation	1	0.2	25
Motor Vehicle Theft	2	0.5	51
Robbery	2	0.5	51
Shoplifting	8	2.0	04
Simple Assault	7	1.7	78
Theft From Motor Vehicle	5	1.2	27
Theft of Motor Vehicle Parts/Accessories	10	2.5	55
·	ense Count 53	Crime Rate 13.51	Population 3,922
WV UNIVERSITY - POLICE			
Offense	Offense	Crime Rate (pe	er 1,000 persons)
Aggravated Assault	1		N/A
All Other Larceny	18		N/A
Burglary/Breaking & Entering	17		N/A
Countarialities/Countary			

Offense	Offense	Crime Rate (per 1,000 persons)
Aggravated Assault	1	N/A
All Other Larceny	18	N/A
Burglary/Breaking & Entering	17	N/A
Counterfeiting/Forgery	5	N/A
Destruction/Damage/Vandalism of Property	135	N/A
Drug/Narcotic Violations	85	N/A
Embezzlement	2	N/A

False Pretenses/Swindle/Confidence Game	11	N/A
Forcible Fondling	2	N/A
Forcible Rape	1	N/A
Intimidation	10	N/A
Motor Vehicle Theft	8	N/A
Purse-snatching	4	N/A
Robbery	2	N/A
Shoplifting	3	N/A
Simple Assault	75	N/A
Stolen Property Offenses	3	N/A
Theft From Building	139	N/A
Theft From Motor Vehicle	27	N/A
Theft of Motor Vehicle Parts/Accessories	11	N/A

Index Offense Count Crime Rate Population

WV UNIVERSITY - POLICE 231

Monroe

Monroe Co SO

Offense	Crime Rate (per 1,000 persons)
7	0.55
10	0.78
16	1.25
4	0.31
1	0.08
23	1.79
1	0.08
7	0.55
5	0.39
20	1.56
1	0.08
9	0.70
5	0.39
1	0.08
	7 10 16 4 1 23 1 7 5 20 1 9

Index Offense CountCrime RatePopulationMonroe Co SO524.0512,828

Peterstown PD

Offense	Offense	Crime Rate (per 1,000 persons)
All Other Larceny	9	18.26
Burglary/Breaking & Entering	12	24.34
Destruction/Damage/Vandalism of Property	14	28.40
Embezzlement	1	2.03
False Pretenses/Swindle/Confidence Game	1	2.03
Motor Vehicle Theft	5	10.14
Stolen Property Offenses	4	8.11
Theft From Motor Vehicle	2	4.06

N/A

N/A

N/A

1

•	•		00
Peterstown PD	ndex Offense Count 28	Crime Rate 56.80	Population 493
Union SP			
Offense	Offense	Crime Rate (p	er 1,000 persons)
Aggravated Assault	9		N/A
All Other Larceny	19		N/A
Arson	1		N/A
Burglary/Breaking & Entering	37		N/A
Counterfeiting/Forgery	46		N/A
Credit Card/Automatic Teller Frauc	1		N/A
Destruction/Damage/Vandalism of	Property 32		N/A
Drug/Narcotic Violations	2		N/A
Embezzlement	1		N/A
False Pretenses/Swindle/Confiden	ce Game 11		N/A
Incest	2		N/A
Intimidation	15		N/A
Motor Vehicle Theft	15		N/A
Murder and Nonnegligent Manslau	ighter 4		N/A
Sexual Assault With An Object	2		N/A
Simple Assault	29		N/A
Theft From Building	16		N/A

Index Offense Count 121 **Crime Rate Population**

11

10

1

Union SP

Theft of Motor Vehicle Parts/Accessories

Morgan

Berkeley Springs SP

Theft From Motor Vehicle

Weapon Law Violations

Offense	Offense	Crime Rate (per 1,000 persons)
Aggravated Assault	4	N/A
All Other Larceny	25	N/A
Arson	1	N/A
Burglary/Breaking & Entering	32	N/A
Counterfeiting/Forgery	3	N/A
Credit Card/Automatic Teller Fraud	1	N/A
Destruction/Damage/Vandalism of Property	57	N/A
Drug/Narcotic Violations	7	N/A
Embezzlement	2	N/A
False Pretenses/Swindle/Confidence Game	4	N/A
Forcible Fondling	1	N/A
Forcible Rape	1	N/A
Impersonation	1	N/A
Intimidation	5	N/A

Motor Vehicle Theft	14		N/A
Robbery	1		N/A
Shoplifting	1		N/A
Simple Assault	22		N/A
Stolen Property Offenses	1		N/A
Theft From Building	11		N/A
Theft From Coin Operated Machine or Devic	= =		N/A
Theft From Motor Vehicle	12		N/A
Theft of Motor Vehicle Parts/Accessories	4		N/A
Wire Fraud	6		N/A
Inday Offe	noo Count	Crimo Boto	Population
Berkeley Springs SP 10	nse Count 6	Crime Rate	<u>Population</u>
DNR - 2 - Morgan			
Offense	Offense	Crime Rate (pe	er 1,000 persons)
Embezzlement	1		N/A
False Pretenses/Swindle/Confidence Game	1		N/A
DNR - 2 - Morgan 0	ense Count	Crime Rate	<u>Population</u>
Morgan Co SO			
Offense	Offense	Crime Rate (pe	er 1,000 persons)
Aggravated Assault	11	0.7	72
All Other Larceny	23	1.5	51
Burglary/Breaking & Entering	21	1.3	38
Counterfeiting/Forgery	3	0.2	20
Credit Card/Automatic Teller Fraud	1	0.0	07
Destruction/Damage/Vandalism of Property	47	3.0	08
Drug/Narcotic Violations	13	0.8	35
False Pretenses/Swindle/Confidence Game	6	0.3	39
Intimidation	8	0.9	52
Kidnaping/Abduction	4	0.2	26
Motor Vehicle Theft	4	0.2	26
Pocket-picking	1	0.0	07
Pornography/Obscene Material	1	0.0	07
Robbery	2	0.	13
Shoplifting	2	0.	13
Simple Assault	28	1.8	34
Theft From Motor Vehicle	9	0.9	59
Theft of Motor Vehicle Parts/Accessories	1	0.0	07
Weapon Law Violations	3	0.2	20
	nse Count	Crime Rate	<u>Population</u>
Morgan Co SO 74	4	4.85	15,254
Paw Paw PD			
Offense	Offense	Crime Rate (po	er 1,000 persons)
Aggravated Assault	2	3.9	98

All Other Larceny	1	1.99
Burglary/Breaking & Entering	1	1.99
Destruction/Damage/Vandalism of Property	2	3.98
Drug/Narcotic Violations	2	3.98
Simple Assault	1	1.99

Paw Paw PD 4 7.95 Foundation Population

NICHOLAS

FIRE MARSHAL - NICHOLAS

Offense	Offense	Crime Rate (per 1,000 persons)
Arson	2	N/A

Index Offense Count Crime Rate Population

FIRE MARSHAL - NICHOLAS

Nicholas Co SO

Thomas of to		
Offense	Offense	Crime Rate (per 1,000 persons)
Aggravated Assault	24	1.17
All Other Larceny	131	6.36
Arson	3	0.15
Burglary/Breaking & Entering	91	4.42
Counterfeiting/Forgery	19	0.92
Credit Card/Automatic Teller Fraud	9	0.44
Destruction/Damage/Vandalism of Property	171	8.30
Drug Equipment Violations	2	0.10
Drug/Narcotic Violations	25	1.21
Embezzlement	1	0.05
False Pretenses/Swindle/Confidence Game	51	2.48
Forcible Fondling	2	0.10
Forcible Rape	8	0.39
Impersonation	2	0.10
Incest	1	0.05
Intimidation	160	7.77
Kidnaping/Abduction	3	0.15
Motor Vehicle Theft	35	1.70
Pocket-picking	1	0.05
Pornography/Obscene Material	1	0.05
Robbery	3	0.15
Sexual Assault With An Object	2	0.10
Shoplifting	30	1.46
Simple Assault	145	7.04
Stolen Property Offenses	9	0.44
Theft From Building	68	3.30
Theft From Coin Operated Machine or Device	4	0.19
Theft From Motor Vehicle	36	1.75
Theft of Motor Vehicle Parts/Accessories	50	2.43
		

11

Nicholas Co SO	ex Offense Count 481	Crime Rate 23.35	Population 20,596
Richwood SP			
Offense	Offense	Crime Rate (po	er 1,000 persons)
Aggravated Assault	10		N/A
All Other Larceny	9		N/A
Burglary/Breaking & Entering	13		N/A
Counterfeiting/Forgery	2		N/A
Destruction/Damage/Vandalism of Pro	perty 16		N/A
Drug/Narcotic Violations	16		N/A
False Pretenses/Swindle/Confidence	Same 4		N/A
Forcible Fondling	1		N/A
Intimidation	3		N/A
Motor Vehicle Theft	1		N/A
Sexual Assault With An Object	1		N/A
Shoplifting	3		N/A
Simple Assault	14		N/A
Statutory Rape	2		N/A
Theft From Building	8		N/A
Theft From Motor Vehicle	5		N/A
Theft of Motor Vehicle Parts/Accessor	_		N/A
Weapon Law Violations	3		N/A
11.		Onima a Data	Damulatian
Richwood SP	x Offense Count 56	Crime Rate	<u>Population</u>
		Crime Rate	<u>Population</u>
Richwood SP			Population er 1,000 persons)
Summersville PD	56		er 1,000 persons)
Richwood SP Summersville PD Offense	56 Offense	Crime Rate (po	er 1,000 persons)
Summersville PD Offense Aggravated Assault	Offense 4	Crime Rate (po	er 1,000 persons) 19 72
Richwood SP Summersville PD Offense Aggravated Assault All Other Larceny	56 Offense 4 26	Crime Rate (po	er 1,000 persons) 19 72 57
Richwood SP Summersville PD Offense Aggravated Assault All Other Larceny Burglary/Breaking & Entering	56 Offense 4 26 12	Crime Rate (po 1.: 7.: 3.: 2.:	er 1,000 persons) 19 72 57
Richwood SP Summersville PD Offense Aggravated Assault All Other Larceny Burglary/Breaking & Entering Counterfeiting/Forgery	56 Offense 4 26 12 8 2	Crime Rate (po 1.: 7.: 3.: 2.:	er 1,000 persons) 19 72 57 38 59
Richwood SP Summersville PD Offense Aggravated Assault All Other Larceny Burglary/Breaking & Entering Counterfeiting/Forgery Credit Card/Automatic Teller Fraud	56 Offense 4 26 12 8 2	Crime Rate (po 1. 7. 3. 2. 0.	er 1,000 persons) 19 72 57 38 59
Richwood SP Summersville PD Offense Aggravated Assault All Other Larceny Burglary/Breaking & Entering Counterfeiting/Forgery Credit Card/Automatic Teller Fraud Destruction/Damage/Vandalism of Pro	56 Offense 4 26 12 8 2 perty 25	Crime Rate (po 1. 7. 3.9 2.0 0.9	er 1,000 persons) 19 72 57 38 59 43
Richwood SP Summersville PD Offense Aggravated Assault All Other Larceny Burglary/Breaking & Entering Counterfeiting/Forgery Credit Card/Automatic Teller Fraud Destruction/Damage/Vandalism of Pro	56 Offense 4 26 12 8 2 eperty 25 34 1	Crime Rate (po 1. 7. 3.9 2.0 0.0 7.4 10.	er 1,000 persons) 19 72 57 38 59 43 10
Richwood SP Summersville PD Offense Aggravated Assault All Other Larceny Burglary/Breaking & Entering Counterfeiting/Forgery Credit Card/Automatic Teller Fraud Destruction/Damage/Vandalism of Pro Drug/Narcotic Violations Embezzlement	56 Offense 4 26 12 8 2 perty 25 34 1 Game 5	Crime Rate (per 1	er 1,000 persons) 19 72 57 38 59 43 10 30
Richwood SP Summersville PD Offense Aggravated Assault All Other Larceny Burglary/Breaking & Entering Counterfeiting/Forgery Credit Card/Automatic Teller Fraud Destruction/Damage/Vandalism of Pro Drug/Narcotic Violations Embezzlement False Pretenses/Swindle/Confidence of	56 Offense 4 26 12 8 2 perty 25 34 1	Crime Rate (po 1. 7. 3.9 2.3 0.9 7.4 10. 0.1 3.3	er 1,000 persons) 19 72 57 38 59 43 10 30 49
Richwood SP Summersville PD Offense Aggravated Assault All Other Larceny Burglary/Breaking & Entering Counterfeiting/Forgery Credit Card/Automatic Teller Fraud Destruction/Damage/Vandalism of Pro Drug/Narcotic Violations Embezzlement False Pretenses/Swindle/Confidence (Intimidation)	56 Offense 4 26 12 8 2 perty 25 34 1 Game 5 11	Crime Rate (po 1. 7. 3. 2. 0. 7. 10. 0. 1. 3. 1.	er 1,000 persons) 19 72 57 38 59 43 10 30 49 27
Summersville PD Offense Aggravated Assault All Other Larceny Burglary/Breaking & Entering Counterfeiting/Forgery Credit Card/Automatic Teller Fraud Destruction/Damage/Vandalism of Pro Drug/Narcotic Violations Embezzlement False Pretenses/Swindle/Confidence of Intimidation Motor Vehicle Theft	56 Offense 4 26 12 8 2 perty 25 34 1 Game 5 11 6 1	Crime Rate (po 1. 7. 3. 2. 0. 7. 10. 1. 3. 1. 0.	er 1,000 persons) 19 72 57 38 59 43 10 30 49 27 78
Summersville PD Offense Aggravated Assault All Other Larceny Burglary/Breaking & Entering Counterfeiting/Forgery Credit Card/Automatic Teller Fraud Destruction/Damage/Vandalism of Pro Drug/Narcotic Violations Embezzlement False Pretenses/Swindle/Confidence of Intimidation Motor Vehicle Theft Robbery	56 Offense 4 26 12 8 2 perty 25 34 1 6 11 6 1 19	Crime Rate (po 1. 7. 3.3 2.3 0.3 7. 10. 0.3 1. 0.5 5.	er 1,000 persons) 19 72 57 38 59 43 10 30 49 27 78 30 64
Summersville PD Offense Aggravated Assault All Other Larceny Burglary/Breaking & Entering Counterfeiting/Forgery Credit Card/Automatic Teller Fraud Destruction/Damage/Vandalism of Pro Drug/Narcotic Violations Embezzlement False Pretenses/Swindle/Confidence of Intimidation Motor Vehicle Theft Robbery Shoplifting	56 Offense 4 26 12 8 2 perty 25 34 1 Game 5 11 6 1	Crime Rate (po 1. 7. 3. 2. 0. 10. 1. 3. 1. 0. 5. 8.	er 1,000 persons) 19 72 57 38 59 43 10 30 49 27 78 30 64
Richwood SP Summersville PD Offense Aggravated Assault All Other Larceny Burglary/Breaking & Entering Counterfeiting/Forgery Credit Card/Automatic Teller Fraud Destruction/Damage/Vandalism of Pro Drug/Narcotic Violations Embezzlement False Pretenses/Swindle/Confidence of Intimidation Motor Vehicle Theft Robbery Shoplifting Simple Assault	56 Offense 4 26 12 8 2 perty 25 34 1 Game 5 11 6 1 19 30 1	Crime Rate (po 1. 7. 3.9 0.9 7. 10. 1. 3.1 0.1 5.1 8.9 0.1	er 1,000 persons) 19 72 57 38 59 43 10 30 49 27 78 30 64 91
Summersville PD Offense Aggravated Assault All Other Larceny Burglary/Breaking & Entering Counterfeiting/Forgery Credit Card/Automatic Teller Fraud Destruction/Damage/Vandalism of Pro Drug/Narcotic Violations Embezzlement False Pretenses/Swindle/Confidence of Intimidation Motor Vehicle Theft Robbery Shoplifting Simple Assault Stolen Property Offenses	Offense 4 26 12 8 2 perty 25 34 1 6 11 6 1 19 30 1 3	Crime Rate (po 1. 7. 3. 2. 0. 10. 1. 3. 1. 0. 5. 8. 0.	er 1,000 persons) 19 72 57 38 59 43 10 30 49 27 78 30 64 91 30 89
Summersville PD Offense Aggravated Assault All Other Larceny Burglary/Breaking & Entering Counterfeiting/Forgery Credit Card/Automatic Teller Fraud Destruction/Damage/Vandalism of Pro Drug/Narcotic Violations Embezzlement False Pretenses/Swindle/Confidence of Intimidation Motor Vehicle Theft Robbery Shoplifting Simple Assault Stolen Property Offenses Theft From Building	56 Offense 4 26 12 8 2 perty 25 34 1 Game 5 11 6 1 19 30 1	Crime Rate (por 1	er 1,000 persons) 19 72 57 38 59 43 10 30 49 27 78 30 64 91 30 89

O	Index Offer		Crime Rate	Population 2000
Summersville PD	90		26.74	3,366
Summersville SP				
Offense		Offense	Crime Rate (pe	er 1,000 persons)
Aggravated Assault		3		N/A
All Other Larceny		22		N/A
Arson		3		N/A
Burglary/Breaking & Entering		11		N/A
Counterfeiting/Forgery		4		N/A
Credit Card/Automatic Teller Fra		4		N/A
Destruction/Damage/Vandalism	of Property	17		N/A
Drug Equipment Violations		1		N/A
Drug/Narcotic Violations		14		N/A
False Pretenses/Swindle/Confid	ence Game	4		N/A
Forcible Fondling		1		N/A
Forcible Rape		2		N/A
Intimidation		16		N/A
Motor Vehicle Theft		10		N/A
Shoplifting		3		N/A
Simple Assault		21		N/A
Theft From Building		10		N/A
Theft From Motor Vehicle		4		N/A
Theft of Motor Vehicle Parts/Acc	essories	10		N/A
Weapon Law Violations		4		N/A
	Inday Offer	Caumt	Crima Bata	
Summersville SP	Index Offer 75		Crime Rate	<u>Population</u>
th Control W/V Drug				
tf Central WV Drug		011	Oriena Bata (n	
Offense		Offense	Crime Rate (pe	er 1,000 persons)
Drug Equipment Violations		9		N/A
Drug/Narcotic Violations False Pretenses/Swindle/Confid	C	37		N/A
Faise Pretenses/Swindle/Confid	ence Game	4		N/A
	Index Offer	nse Count	Crime Rate	<u>Population</u>
tf Central WV Drug	0			
Ohio				
<u>Ohio</u>				
Bethlehem PD				
Offense		Offense	Crime Rate (po	er 1,000 persons)
All Other Larceny		3	1.3	20
Burglary/Breaking & Entering		1	0.4	40
Destruction/Damage/Vandalism	of Property	12	4.	79
False Pretenses/Swindle/Confid	ence Game	1	0.4	
Theft From Motor Vehicle		3		20
	Inday Offar	nea Count	Crime Rate	Population
Bethlehem PD	Index Offer 7	ise coulii	2.79	2,506
· · · · · · · · · · · · · · · · · · ·	•			/

		_	
7 11	\sim	Co	C/ 1
. ,,			.71.
\sim		\mathbf{v}	\sim

Offense	Offense	Crime Rate (p	er 1,000 persons)
Aggravated Assault	13	1.3	 27
All Other Larceny	8	0.	78
Assisting or Promoting Prostitution	1	0.	10
Burglary/Breaking & Entering	18	1.1	76
Counterfeiting/Forgery	1	0.	10
Credit Card/Automatic Teller Fraud	4	0.:	39
Destruction/Damage/Vandalism of Property	39	3.	81
Drug Equipment Violations	1	0.	10
Drug/Narcotic Violations	25	2.	44
Embezzlement	1	0.	10
Forcible Fondling	4	0.:	39
Forcible Rape	2	0.:	20
Intimidation	16	1.	56
Motor Vehicle Theft	2	0.:	20
Robbery	1	0.	10
Sexual Assault With An Object	1	0.	10
Shoplifting	18	1.	76
Simple Assault	48	4.	69
Stolen Property Offenses	1	0.	10
Theft From Building	3	0.29	
Theft From Motor Vehicle	4	0.39	
Theft of Motor Vehicle Parts/Accessories	3	0.:	29
Weapon Law Violations	8	0.	78
Index Offe	noo Count	Crimo Boto	Donulation
Ohio Co SO Index Offer		Crime Rate 7.03	Population 10,239
			- ,
tf Ohio Valley Drug & Vio Crime			
Offense	Offense	Crime Rate (p	er 1,000 persons)
Drug Equipment Violations	1		N/A
Drug/Narcotic Violations	63		N/A
False Pretenses/Swindle/Confidence Game	1		N/A
Weapon Law Violations	1		N/A
Index Offer	nse Count	Crime Rate	Population
tf Ohio Valley Drug & Vio Crime 0			
West Liberty College			
Offense	Offense	Crime Rate (p	er 1,000 persons)
Aggravated Assault	1		N/A
All Other Larceny	4		N/A
Burglary/Breaking & Entering	1		N/A
Destruction/Damage/Vandalism of Property	2		N/A
Drug/Narcotic Violations	1		N/A
Simple Assault	1		N/A
Theft From Building	5		N/A

Index Offe	nse Count	Crime Rate	<u>Population</u>
West Liberty College 11			
Wheeling PD			
Offense	Offense	Crime Rate (p	er 1,000 persons)
Aggravated Assault	69		37
All Other Larceny	467	 16.	
Arson	5		17
Burglary/Breaking & Entering	216		43
Counterfeiting/Forgery	36	1.	24
Credit Card/Automatic Teller Fraud	17	0.	59
Destruction/Damage/Vandalism of Property	566	19.	48
Drug Equipment Violations	7	0.	24
Drug/Narcotic Violations	122	4.	20
Embezzlement	3	0.	10
False Pretenses/Swindle/Confidence Game	69	2.	37
Forcible Fondling	17	0.	59
Forcible Rape	16	0.	55
Impersonation	10	0.	34
Intimidation	223	7.	67
Kidnaping/Abduction	6	0.	21
Motor Vehicle Theft	71	2.	44
Murder and Nonnegligent Manslaughter	1	0.	03
Prostitution	12	0.	41
Robbery	35	1.	20
Shoplifting	66	2.	27
Simple Assault	469	16.	14
Stolen Property Offenses	14	0.	48
Theft From Building	38	1.	31
Theft From Motor Vehicle	94	3.	24
Theft of Motor Vehicle Parts/Accessories	37	1.	27
Weapon Law Violations	22	0.	76
Welfare Fraud	1	0.	03
Wheeling PD Index Offe Index Offe		Crime Rate 38.20	Population 29,057
Wheeling SP			
Offense	Offense	Crime Rate (p	er 1,000 persons)
Aggravated Assault	4		N/A
All Other Larceny	20		N/A
Burglary/Breaking & Entering	11		N/A
Counterfeiting/Forgery	1		N/A
Credit Card/Automatic Teller Fraud	1		N/A
Destruction/Damage/Vandalism of Property	18		N/A
Drug/Narcotic Violations	43		N/A

12

3

False Pretenses/Swindle/Confidence Game

Forcible Fondling

N/A

N/A

Forcible Rape	2	N/A
Impersonation	1	N/A
Intimidation	5	N/A
Motor Vehicle Theft	3	N/A
Murder and Nonnegligent Manslaughter	1	N/A
Robbery	2	N/A
Sexual Assault With An Object	2	N/A
Shoplifting	10	N/A
Simple Assault	16	N/A
Stolen Property Offenses	1	N/A
Theft From Building	2	N/A
Theft of Motor Vehicle Parts/Accessories	4	N/A
Weapon Law Violations	3	N/A

Wheeling SP

Pendleton

DNR - 2 -	Pendleton
------------------	------------------

Offense	Offense	Crime Rate (per 1,000 persons)
Weapon Law Violations	1	N/A

DNR - 2 - Pendleton 0 Crime Rate Population

Franklin SP

Offense	Crime Rate (per 1,000 persons)
3	N/A
8	N/A
12	N/A
16	N/A
3	N/A
1	N/A
2	N/A
5	N/A
8	N/A
2	N/A
23	N/A
1	N/A
1	N/A
2	N/A
2	N/A
4	N/A
	3 8 12 16 3 1 2 5 8 2 23 1 1 2 2

Index Offense Count 35 Crime Rate Population

Franklin SP

Pendleton Co SO

Offense Crime Rate (per 1,000 persons)

Destruction/Damage/Vandalism of Property	1	0.13
Drug/Narcotic Violations	4	0.53
Simple Assault	3	0.40
Weapon Law Violations	1	0.13

Pendleton Co SO Index Offense Count Orime Rate Population 7,575

Pleasants

DNR - 6 - Pleasants

Offense	Offense	Crime Rate (per 1,000 persons)
Drug/Narcotic Violations	2	N/A

Index Offense Count Crime Rate Population

DNR - 6 - Pleasants

FIRE MARSHAL - PLEASANTS

Offense	Offense	Crime Rate (per 1,000 persons)
Arson	1	N/A

FIRE WARSHAL - PLEASANT

Pleasants Co SO

Offense	Offense	Crime Rate (per 1,000 persons)
Aggravated Assault	1	0.19
All Other Larceny	1	0.19
Burglary/Breaking & Entering	7	1.32
Destruction/Damage/Vandalism of Property	1	0.19
Drug/Narcotic Violations	2	0.38
Simple Assault	12	2.26
Theft From Building	1	0.19
Theft From Motor Vehicle	1	0.19
Weapon Law Violations	1	0.19

Pleasants Co SO 11 Crime Rate Population 5,300

St Marys PD

Offense	Offense	Crime Rate (per 1,000 persons)
Aggravated Assault	4	2.09
All Other Larceny	9	4.70
Burglary/Breaking & Entering	1	0.52
Destruction/Damage/Vandalism of Property	7	3.66
Drug/Narcotic Violations	5	2.61
False Pretenses/Swindle/Confidence Game	2	1.05
Intimidation	2	1.05
Motor Vehicle Theft	1	0.52
Pornography/Obscene Material	1	0.52
Simple Assault	10	5.23

	Index Offense Count	Crime Rate	Population
St Marys PD	15	7.84	1,913

St Marys SP

Offense	Offense	Crime Rate (p	er 1,000 persons)
All Other Larceny	11		N/A
Arson	1		N/A
Burglary/Breaking & Entering	1		N/A
Counterfeiting/Forgery	3		N/A
Destruction/Damage/Vandalism of Property	5		N/A
Drug Equipment Violations	1		N/A
Drug/Narcotic Violations	3		N/A
False Pretenses/Swindle/Confidence Game	3		N/A
Intimidation	1		N/A
Motor Vehicle Theft	2		N/A
Sexual Assault With An Object	2		N/A
Simple Assault	6		N/A
Index Offe	nse Count	Crime Rate	Population

Index Offense Count Crime Rate Population

St Marys SP 1

Pocahontas

Marlinton SP

Offense	Offense	Crime Rate (per 1,000 persons)
Aggravated Assault	14	N/A
All Other Larceny	72	N/A
Arson	1	N/A
Burglary/Breaking & Entering	30	N/A
Counterfeiting/Forgery	5	N/A
Credit Card/Automatic Teller Fraud	1	N/A
Destruction/Damage/Vandalism of Property	57	N/A
Drug/Narcotic Violations	67	N/A
Embezzlement	1	N/A
False Pretenses/Swindle/Confidence Game	4	N/A
Forcible Fondling	1	N/A
Impersonation	3	N/A
Intimidation	13	N/A
Motor Vehicle Theft	1	N/A
Murder and Nonnegligent Manslaughter	1	N/A
Shoplifting	5	N/A
Simple Assault	48	N/A
Stolen Property Offenses	1	N/A
Theft From Building	5	N/A
Theft From Motor Vehicle	11	N/A
Weapon Law Violations	4	N/A

Index Offense Count	Crime Rate	Population
130		

Pocahontas Co SO

Marlinton SP

Offense	Offense	Crime Rate (per 1,000 person	
Aggravated Assault	4	0.54	
All Other Larceny	5	0.67	
Burglary/Breaking & Entering	7	0.	94
Counterfeiting/Forgery	1	0.	13
Destruction/Damage/Vandalism of Property	12	1.	62
Forcible Fondling	2	0.	27
Intimidation	4	0.	54
Motor Vehicle Theft	1	0.	13
Shoplifting	1	0.	13
Simple Assault	18	2.	42
Theft From Building	6	0.81	
Weapon Law Violations	1	0.	13
Index Offe	nse Count	Crime Rate	Population

Pocahontas Co SO Index Offense Count Crime Rate Population 3.23 7,423

PRESTON

FIRE MARSHAL - PRESTON

Offense	Offense	Crime Rate (per 1,000 persons)
Arson	1	N/A
	Index Offeres Count	Crime Bate - Denulation

FIRE MARSHAL - PRESTON Index Offense Count Orime Rate Population

Kingwood SP

Offense	Offense	Crime Rate (per 1,000 persons)
Aggravated Assault	13	N/A
All Other Larceny	59	N/A
Arson	1	N/A
Burglary/Breaking & Entering	51	N/A
Counterfeiting/Forgery	15	N/A
Credit Card/Automatic Teller Fraud	1	N/A
Destruction/Damage/Vandalism of Property	74	N/A
Drug/Narcotic Violations	48	N/A
Embezzlement	4	N/A
False Pretenses/Swindle/Confidence Game	19	N/A
Forcible Fondling	17	N/A
Forcible Rape	4	N/A
Impersonation	4	N/A
Intimidation	8	N/A
Motor Vehicle Theft	8	N/A
Murder and Nonnegligent Manslaughter	1	N/A
Pocket-picking	1	N/A

Pornography/Obscene Material		2		N/A
Robbery		1		N/A
Sexual Assault With An Object		2		N/A
Shoplifting		2		N/A
Simple Assault		40		N/A
Statutory Rape		1		N/A
Stolen Property Offenses		2		N/A
Theft From Building		1		N/A
Theft From Motor Vehicle		6		N/A
Theft of Motor Vehicle Parts/Acce	ssories	2		N/A
Weapon Law Violations		5		N/A
•		J		-
Kin mana a 100	Index Offer		Crime Rate	<u>Population</u>
Kingwood SP	149)		
Preston Co SO				
Offense		Offense	Crime Rate (pe	er 1,000 persons)
Aggravated Assault	•	1	0.0)4
Burglary/Breaking & Entering		6	0.2	25
Credit Card/Automatic Teller Frau	ıd	1	0.0)4
Destruction/Damage/Vandalism of	f Property	7	0.2	29
Drug/Narcotic Violations		1	0.0)4
Motor Vehicle Theft		4	0.1	
Simple Assault		8	0.34	
Theft From Motor Vehicle		2	0.0	
Weapon Law Violations		1	0.0	-
•		-		
Proceeding Co. CO.	Index Offer	ise Count	Crime Rate	Population 22.055
Preston Co SO	13		0.54	23,855
Reedsville PD				
Offense		Offense	Crime Rate (pe	er 1,000 persons)
All Other Larceny	·	1	1.8	37
Burglary/Breaking & Entering		2	3.7	75
Destruction/Damage/Vandalism of	f Property	2	3.7	75
Intimidation		1	1.8	37
Simple Assault		1	1.8	37
		0	Onima Data	Danulation
Reedsville PD	Index Offer	nse Count	Crime Rate	Population 534
Reedsville PD	Index Offer 3	nse Count	Crime Rate 5.62	Population 534
Reedsville PD Terra Alta PD	_	nse Count		
Terra Alta PD Offense	_	Offense	5.62	
Terra Alta PD Offense All Other Larceny	_		5.62	534 er 1,000 persons)
Terra Alta PD Offense All Other Larceny Burglary/Breaking & Entering	3	Offense	5.62 Crime Rate (pe	534 er 1,000 persons) 66
Terra Alta PD Offense All Other Larceny Burglary/Breaking & Entering Destruction/Damage/Vandalism of	3	Offense 1	5.62 Crime Rate (pe	534 er 1,000 persons) 66 66
Terra Alta PD Offense All Other Larceny Burglary/Breaking & Entering	3	Offense 1 1	5.62 Crime Rate (pe	534 er 1,000 persons) 66 66 98
Terra Alta PD Offense All Other Larceny Burglary/Breaking & Entering Destruction/Damage/Vandalism of	3	Offense 1 1 3	5.62 Crime Rate (pe 0.6 0.6	534 er 1,000 persons) 66 66 98
Terra Alta PD Offense All Other Larceny Burglary/Breaking & Entering Destruction/Damage/Vandalism of Simple Assault	3 f Property	Offense 1 1 3 3 1	5.62 Crime Rate (pe 0.6 0.6 1.9 1.9 0.6 0.6 0.6 0.6 0.6 0.6 0.6 0.6 0.6 0.6	534 er 1,000 persons) 66 66 98 98
Terra Alta PD Offense All Other Larceny Burglary/Breaking & Entering Destruction/Damage/Vandalism of Simple Assault	3	Offense 1 1 3 3 1	5.62 Crime Rate (per 0.6	534 er 1,000 persons) 66 66 98

Putnam

DNR - 5 - Putnam				
Offense		Offense	Crime Rate (pe	er 1,000 persons)
Weapon Law Violations			N/A	
Ind	lex Offer	nse Count	Crime Rate	Population
DNR - 5 - Putnam	0	100 00 4111	<u> </u>	<u>. opaia.ioii</u>
Eleanor PD				
Offense		Offense	Crime Rate (pe	er 1,000 persons)
Aggravated Assault		1	0.0	65
Ind Eleanor PD	lex Offer 1	nse Count	Crime Rate 0.65	Population 1,541
Hurricane PD				
Offense		Offense	Crime Rate (pe	er 1,000 persons)
Aggravated Assault		4	0.0	65
All Other Larceny		67	10.8	84
Arson		1	0.	16
Burglary/Breaking & Entering		27	4.3	37
Counterfeiting/Forgery		3	0.4	49
Credit Card/Automatic Teller Fraud		4	0.0	65
Destruction/Damage/Vandalism of Pr	roperty	93	15.0	05
Drug/Narcotic Violations		17	2.75	
False Pretenses/Swindle/Confidence	Game	2	0.32	
Forcible Fondling		5	0.8	81
Forcible Rape		3	0.4	49
Impersonation		2	0.3	32
Intimidation		34	5.5	50
Motor Vehicle Theft		12	1.9	94
Robbery		1	0.	16
Sexual Assault With An Object		1	0.	16
Shoplifting		10	1.0	62
Simple Assault		50	8.6	09
Statutory Rape		1	0.	16
Stolen Property Offenses		3	0.4	49
Theft From Building		36	5.8	83
Theft From Coin Operated Machine o	r Device	1	0.16	
Theft From Motor Vehicle		47	7.0	61
Theft of Motor Vehicle Parts/Accessor	ories	5	0.8	81
Weapon Law Violations		2	0.3	32
Ind Hurricane PD	lex Offer 213	nse Count	Crime Rate 34.47	Population 6,179
Poca PD	,			-,
Offense		Offense	Crime Pata (n	ar 1 000 narsans)
Oligiige		Onense	Crime Kate (p	er 1,000 persons)

Burglary/Breaking & Entering	1	0.97
Destruction/Damage/Vandalism of Property	1	0.97
Motor Vehicle Theft	1	0.97
Shoplifting	1	0.97
Simple Assault	3	2 90

Poca PD Index Offense Count Crime Rate Population 2.90 1,035

Putnam Co SO

Offense	Offense	Crime Rate (per 1,000 persons)
Aggravated Assault	38	0.88
All Other Larceny	456	10.58
Arson	9	0.21
Burglary/Breaking & Entering	165	3.83
Counterfeiting/Forgery	31	0.72
Credit Card/Automatic Teller Fraud	16	0.37
Destruction/Damage/Vandalism of Property	429	9.95
Drug Equipment Violations	7	0.16
Drug/Narcotic Violations	61	1.42
Embezzlement	17	0.39
False Pretenses/Swindle/Confidence Game	40	0.93
Forcible Fondling	10	0.23
Forcible Rape	12	0.28
Impersonation	10	0.23
Incest	1	0.02
Intimidation	141	3.27
Kidnaping/Abduction	3	0.07
Motor Vehicle Theft	79	1.83
Pocket-picking	1	0.02
Robbery	8	0.19
Sexual Assault With An Object	4	0.09
Shoplifting	44	1.02
Simple Assault	335	7.77
Statutory Rape	1	0.02
Stolen Property Offenses	4	0.09
Theft From Building	19	0.44
Theft From Motor Vehicle	174	4.04
Theft of Motor Vehicle Parts/Accessories	6	0.14
Weapon Law Violations	13	0.30

Putnam Co SO Index Offense Count 1,002 Crime Rate Population 43,108

Winfield PD

Offense	Offense	Crime Rate (per 1,000 persons)
Aggravated Assault	2	0.97
All Other Larceny	4	1.94
Burglary/Breaking & Entering	1	0.49

Destruction/Damage/Vandalism of Property	4	1.94
Drug/Narcotic Violations	1	0.49
Embezzlement	1	0.49
Forcible Fondling	1	0.49
Intimidation	2	0.97
Purse-snatching	1	0.49
Simple Assault	3	1.46
Theft From Building	1	0.49
Theft From Motor Vehicle	3	1.46

Winfield SP

Offense	Offense	Crime Rate (p	er 1,000 persons)
Aggravated Assault	16		N/A
All Other Larceny	81		N/A
Arson	1		N/A
Burglary/Breaking & Entering	34		N/A
Counterfeiting/Forgery	30		N/A
Destruction/Damage/Vandalism of Property	79		N/A
Drug Equipment Violations	12		N/A
Drug/Narcotic Violations	29		N/A
Embezzlement	6		N/A
False Pretenses/Swindle/Confidence Game	29		N/A
Forcible Fondling	5		N/A
Forcible Rape	5		N/A
Forcible Sodomy	1		N/A
Impersonation	7		N/A
Intimidation	44		N/A
Kidnaping/Abduction	2		N/A
Motor Vehicle Theft	25		N/A
Sexual Assault With An Object	1		N/A
Shoplifting	7		N/A
Simple Assault	66		N/A
Stolen Property Offenses	1		N/A
Theft From Building	8		N/A
Theft From Coin Operated Machine or Device	€ 1		N/A
Theft From Motor Vehicle	29		N/A
Theft of Motor Vehicle Parts/Accessories	49		N/A
Weapon Law Violations	2		N/A
Wire Fraud	2		N/A
Index Offe	nse Count	Crime Rate	<u>Population</u>

Winfield SP 255

RALEIGH

BCI - Beckley

Offense	Offense	Crime Rate (p	er 1,000 persons)
Drug/Narcotic Violations	79	N/A	
Theft of Motor Vehicle Parts/Accessories	1	N/A	
Weapon Law Violations	2		N/A
Index Off	ense Count	Crime Rate	<u>Population</u>
	1	Offine Rate	<u>i opalation</u>
Beckley PD			
Offense	Offense	Crime Rate (p	er 1,000 persons)
Aggravated Assault	105	6.:	26
All Other Larceny	367	21.	
Arson	13	0.	
Assisting or Promoting Prostitution	1	0.0	
Burglary/Breaking & Entering	199	11.	
Counterfeiting/Forgery	72	4.:	
Credit Card/Automatic Teller Fraud	4	0	
Destruction/Damage/Vandalism of Property	-	37.	
Drug Equipment Violations	2	0.	
Drug/Narcotic Violations	18		07
Embezzlement	46	2.	
False Pretenses/Swindle/Confidence Game			
Forcible Fondling	13	7.69 0.78	
Forcible Sodomy	4	0.78	
Impersonation	10	0.60	
Intimidation	260	15.50	
Kidnaping/Abduction	4	0.24	
Motor Vehicle Theft	4 80	4.77	
Murder and Nonnegligent Manslaughter	60 1		
Pornography/Obscene Material	-	0.06	
Prostitution	2	0.12 0.12	
Purse-snatching	2		
Robbery	1	0.1	
Sexual Assault With An Object	30		79
Shoplifting	1		06
Simple Assault	281	16.	
Statutory Rape	638	38.	
Stolen Property Offenses	6	0.3	
Theft From Building	7	0.42	
Theft From Coin Operated Machine or Devi	168	10.	
Theft From Motor Vehicle	_		12
Theft of Motor Vehicle Parts/Accessories	138	8.3	
	37	2.:	
Weapon Law Violations	26	1.5	55
	ense Count	Crime Rate	<u>Population</u>
Beckley PD 1,	409	84.00	16,774
Beckley SP			
Offense	Offense	Crime Rate (p	er 1,000 persons)

7 til Otilor Laroonly		147		N/A
Burglary/Breaking & Entering		67		N/A
Counterfeiting/Forgery		59		N/A
Credit Card/Automatic Teller Fra	ud	1		N/A
Destruction/Damage/Vandalism	of Property	133		N/A
Drug Equipment Violations		2		N/A
Drug/Narcotic Violations		42		N/A
Embezzlement		2		N/A
False Pretenses/Swindle/Confide	ence Game	32		N/A
Forcible Fondling		8		N/A
Forcible Rape		7		N/A
Impersonation		14		N/A
Incest		1		N/A
Intimidation		16		N/A
Kidnaping/Abduction		1		N/A
Motor Vehicle Theft		32		N/A
Pornography/Obscene Material		1		N/A
Purse-snatching		3		N/A
Sexual Assault With An Object		6		N/A
Shoplifting		11		N/A
Simple Assault		104		N/A
Stolen Property Offenses		14		N/A
Theft From Building		1		N/A
Theft From Motor Vehicle		28		N/A
Theft of Motor Vehicle Parts/Acc	essories	93		N/A
Weapon Law Violations		5		N/A
Beckley SP	Index Offe		Crime Rate	<u>Population</u>
•		•		
FIRE MARSHAL - Raleig	gh			
Offense		Offense	Crime Rate (po	er 1,000 persons)
Arson		3		N/A
	Index Offe	nse Count	Crime Rate	<u>Population</u>
FIRE MARSHAL - Raleigh	0	neo ocane	<u></u>	<u> </u>
Mabscott PD				
		044	Orima Data (m.	4 000
Offense Drug (Norgatio Violetians		Offense		er 1,000 persons)
Drug/Narcotic Violations		1	0.7	74
	Index Offe	nse Count	Crime Rate	Population
Mabscott PD	0		0.00	1,344
Raleigh Co SO				
Offense		Offense	Crime Rate (no	er 1,000 persons)
Aggravated Assault				
All Other Larceny		74 662	1.3	
Arson		663	11.1	
Aloon		15	0.2	25

25

147

N/A

N/A

Aggravated Assault

All Other Larceny

Burglary/Breaking & Entering	273	4.60
Counterfeiting/Forgery	36	0.61
Credit Card/Automatic Teller Fraud	15	0.25
Destruction/Damage/Vandalism of Property	476	8.02
Embezzlement	11	0.19
False Pretenses/Swindle/Confidence Game	54	0.91
Forcible Fondling	14	0.24
Forcible Sodomy	1	0.02
Impersonation	7	0.12
Incest	1	0.02
Intimidation	437	7.36
Kidnaping/Abduction	4	0.07
Motor Vehicle Theft	97	1.63
Murder and Nonnegligent Manslaughter	1	0.02
Pornography/Obscene Material	2	0.03
Robbery	16	0.27
Sexual Assault With An Object	1	0.02
Shoplifting	75	1.26
Simple Assault	467	7.87
Statutory Rape	4	0.07
Stolen Property Offenses	4	0.07
Theft From Building	12	0.20
Theft From Coin Operated Machine or Device	2	0.03
Theft From Motor Vehicle	103	1.74
Theft of Motor Vehicle Parts/Accessories	44	0.74
Weapon Law Violations	21	0.35

	Index Offense Count	Crime Rate	Population
Raleigh Co SO	1,360	22.91	59,361

Sophia PD

Offense	Offense	Crime Rate (per 1,000 persons)
Aggravated Assault	1	0.81
All Other Larceny	1	0.81
Burglary/Breaking & Entering	4	3.22
Counterfeiting/Forgery	2	1.61
Destruction/Damage/Vandalism of Property	14	11.27
Drug Equipment Violations	1	0.81
Impersonation	1	0.81
Intimidation	1	0.81
Motor Vehicle Theft	2	1.61
Robbery	1	0.81
Shoplifting	5	4.03
Simple Assault	1	0.81
Theft From Building	5	4.03
Theft From Coin Operated Machine or Device	1	0.81
Theft From Motor Vehicle	4	3.22

	Index Offense Count	Crime Rate	Population
Sophia PD	24	19.32	1,242

tf Tri-Lateral Drug Network Team

Offense	Offense	Crime Rate (p	er 1,000 persons)
Drug/Narcotic Violations	53		N/A
tf Tri-l ateral Drug Network Team	Index Offense Count	Crime Rate	<u>Population</u>

Turnpike - Raleigh

Offense	Offense	Crime Rate (per 1,000 persons)
All Other Larceny	4	N/A
Counterfeiting/Forgery	1	N/A
Destruction/Damage/Vandalism of Property	3	N/A
Drug/Narcotic Violations	16	N/A
Purse-snatching	1	N/A
Shoplifting	2	N/A
Simple Assault	2	N/A
Theft From Motor Vehicle	2	N/A
Weapon Law Violations	1	N/A

Index Offense Count 9 Crime Rate Population

Turnpike - Raleigh

Randolph

Elkins PD

Offense	Offense	Crime Rate (per 1,000 persons)
Aggravated Assault	13	1.84
All Other Larceny	37	5.25
Arson	2	0.28
Burglary/Breaking & Entering	39	5.53
Counterfeiting/Forgery	9	1.28
Credit Card/Automatic Teller Fraud	1	0.14
Destruction/Damage/Vandalism of Property	125	17.73
Drug Equipment Violations	1	0.14
Drug/Narcotic Violations	48	6.81
Embezzlement	1	0.14
False Pretenses/Swindle/Confidence Game	9	1.28
Forcible Fondling	1	0.14
Forcible Rape	2	0.28
Intimidation	7	0.99
Kidnaping/Abduction	1	0.14
Motor Vehicle Theft	2	0.28
Murder and Nonnegligent Manslaughter	1	0.14
Robbery	2	0.28
Shoplifting	28	3.97
Simple Assault	69	9.79

Statutory Rape	1	0.14
Stolen Property Offenses	6	0.85
Theft From Building	55	7.80
Theft From Coin Operated Machine or Device	2	0.28
Theft From Motor Vehicle	37	5.25
Theft of Motor Vehicle Parts/Accessories	15	2.13
Weapon Law Violations	2	0.28
Wire Fraud	1	0.14

Elkins PDIndex Offense Count
233Crime Rate
33.05Population
7,050

Elkins SP

Offense	Offense	Crime Rate (p	er 1,000 persons)
Aggravated Assault	20		N/A
All Other Larceny	97		N/A
Arson	1		N/A
Burglary/Breaking & Entering	56		N/A
Counterfeiting/Forgery	13		N/A
Credit Card/Automatic Teller Fraud	6		N/A
Destruction/Damage/Vandalism of Prope	rty 88		N/A
Drug/Narcotic Violations	53		N/A
Embezzlement	5		N/A
False Pretenses/Swindle/Confidence Gan	ne 13		N/A
Forcible Fondling	3		N/A
Forcible Rape	2		N/A
Impersonation	8		N/A
Intimidation	24		N/A
Kidnaping/Abduction	2		N/A
Motor Vehicle Theft	11		N/A
Robbery	5		N/A
Sexual Assault With An Object	5		N/A
Shoplifting	60		N/A
Simple Assault	107		N/A
Statutory Rape	1		N/A
Stolen Property Offenses	5		N/A
Theft From Building	1		N/A
Theft From Motor Vehicle	10		N/A
Weapon Law Violations	10		N/A
Wire Fraud	1		N/A
Index C	Offense Count	Crime Rate	Population

FIRE MARSHAL - RANDOLPH

Elkins SP

 Offense
 Offense
 Crime Rate (per 1,000 persons)

 Arson
 2
 N/A

 FIRE MARSHAL - RANDOLPH

 Offense
 Crime Rate
 Population

 0

262

Randolph Co SO

Offense	Offense	Crime Rate (per 1,000 persons)
Aggravated Assault	6	0.28
All Other Larceny	6	0.28
Burglary/Breaking & Entering	14	0.66
Destruction/Damage/Vandalism of Property	19	0.89
Drug/Narcotic Violations	3	0.14
False Pretenses/Swindle/Confidence Game	1	0.05
Forcible Fondling	1	0.05
Forcible Rape	1	0.05
Impersonation	1	0.05
Intimidation	1	0.05
Motor Vehicle Theft	3	0.14
Robbery	1	0.05
Shoplifting	2	0.09
Simple Assault	23	1.08
Theft From Building	5	0.23
Theft From Motor Vehicle	14	0.66
Weapon Law Violations	1	0.05
Index Offe	Ct	Crime Date - Denulation

Randolph Co SO <u>Index Offense Count</u> <u>Crime Rate</u> <u>Population</u> 21,312

Ritchie

Harrisville PD

Offense	Offense	Crime Rate (per 1,000 persons)
All Other Larceny	3	1.60
Burglary/Breaking & Entering	2	1.06
Destruction/Damage/Vandalism of Property	2	1.06
False Pretenses/Swindle/Confidence Game	1	0.53
Intimidation	1	0.53
Motor Vehicle Theft	1	0.53
Simple Assault	2	1.06
Theft From Motor Vehicle	1	0.53

Harrisville PD 7 Crime Rate Population 7, 3.72 1,880

Harrisville SP

Offense	Offense	Crime Rate (per 1,000 persons)
Aggravated Assault	9	N/A
All Other Larceny	22	N/A
Arson	3	N/A
Burglary/Breaking & Entering	26	N/A
Counterfeiting/Forgery	3	N/A
Destruction/Damage/Vandalism of Property	47	N/A
Drug Equipment Violations	2	N/A

Drug/Narcotic Violations	97	N/A
False Pretenses/Swindle/Confidence Game	6	N/A
Forcible Fondling	3	N/A
Forcible Rape	1	N/A
Intimidation	11	N/A
Kidnaping/Abduction	1	N/A
Motor Vehicle Theft	5	N/A
Murder and Nonnegligent Manslaughter	1	N/A
Pocket-picking	1	N/A
Pornography/Obscene Material	1	N/A
Shoplifting	1	N/A
Simple Assault	22	N/A
Statutory Rape	2	N/A
Stolen Property Offenses	1	N/A
Theft From Building	11	N/A
Theft From Motor Vehicle	12	N/A
Theft of Motor Vehicle Parts/Accessories	4	N/A
Weapon Law Violations	1	N/A
Wire Fraud	1	N/A

Harrisville SP <u>Index Offense Count</u> <u>Crime Rate</u> <u>Population</u>

Pennsboro PD

Offense	Offense	Crime Rate (per 1,000 persons)
Destruction/Damage/Vandalism of Property	2	1.67
Drug/Narcotic Violations	1	0.83
Simple Assault	2	1.67
Stolen Property Offenses	1	0.83
Theft From Building	3	2.50
Theft From Motor Vehicle	1	0.83

Pennsboro PD 4 Crime Rate Population 1,199

Ritchie Co SO

Offense	Offense	Crime Rate (per 1,000 persons)
Aggravated Assault	5	0.66
All Other Larceny	18	2.39
Burglary/Breaking & Entering	16	2.12
Counterfeiting/Forgery	2	0.27
Credit Card/Automatic Teller Fraud	1	0.13
Destruction/Damage/Vandalism of Property	33	4.38
Drug/Narcotic Violations	5	0.66
False Pretenses/Swindle/Confidence Game	1	0.13
Forcible Fondling	1	0.13
Forcible Rape	2	0.27
Intimidation	4	0.53
Kidnaping/Abduction	1	0.13

Motor Vehicle Theft	4	0.53
Murder and Nonnegligent Manslaughter	1	0.13
Negligent Manslaughter	1	0.13
Pornography/Obscene Material	1	0.13
Simple Assault	13	1.72
Statutory Rape	1	0.13
Stolen Property Offenses	1	0.13
Theft From Building	7	0.93
Theft From Motor Vehicle	4	0.53
Weapon Law Violations	2	0.27

Population Index Offense Count Crime Rate Ritchie Co SO 7.56 7,540 57

Roane

Roane Co SO

Offense	Offense	Crime Rate (per 1,000 persons)
Aggravated Assault	5	0.38
All Other Larceny	36	2.71
Arson	3	0.23
Burglary/Breaking & Entering	11	0.83
Counterfeiting/Forgery	1	0.08
Destruction/Damage/Vandalism of Property	41	3.09
Drug/Narcotic Violations	24	1.81
False Pretenses/Swindle/Confidence Game	3	0.23
Forcible Fondling	2	0.15
Impersonation	2	0.15
Intimidation	9	0.68
Motor Vehicle Theft	7	0.53
Simple Assault	42	3.16
Stolen Property Offenses	2	0.15
Theft From Building	5	0.38
Theft From Motor Vehicle	4	0.30
Weapon Law Violations	5	0.38

Index Offense Count Population Crime Rate Roane Co SO 5.12 13,283 68

Spencer PD

Offense	Offense	Crime Rate (per 1,000 persons)
Aggravated Assault	6	2.68
All Other Larceny	9	4.01
Burglary/Breaking & Entering	8	3.57
Counterfeiting/Forgery	3	1.34
Destruction/Damage/Vandalism of Property	43	19.18
Drug/Narcotic Violations	6	2.68
False Pretenses/Swindle/Confidence Game	5	2.23
Forcible Fondling	2	0.89

Forcible Rape	2	0.89
Impersonation	1	0.45
Intimidation	6	2.68
Motor Vehicle Theft	4	1.78
Robbery	1	0.45
Shoplifting	16	7.14
Simple Assault	24	10.70
Stolen Property Offenses	1	0.45
Theft From Building	20	8.92
Theft From Motor Vehicle	10	4.46
Theft of Motor Vehicle Parts/Accessories	3	1.34
Weapon Law Violations	3	1.34

Index Offense CountCrime RatePopulationSpencer PD7935.242,242

Spencer SP

Offense	Offense	Crime Rate (p	er 1,000 persons)
Aggravated Assault	6		N/A
All Other Larceny	9		N/A
Arson	5		N/A
Burglary/Breaking & Entering	16		N/A
Counterfeiting/Forgery	1		N/A
Destruction/Damage/Vandalism of Prop	perty 21		N/A
Drug Equipment Violations	4		N/A
Drug/Narcotic Violations	93		N/A
False Pretenses/Swindle/Confidence G	ame 6		N/A
Forcible Fondling	8		N/A
Forcible Rape	2		N/A
Forcible Sodomy	1		N/A
Intimidation	13		N/A
Kidnaping/Abduction	1		N/A
Motor Vehicle Theft	3		N/A
Simple Assault	25		N/A
Stolen Property Offenses	1		N/A
Theft of Motor Vehicle Parts/Accessorie	es 4		N/A
Weapon Law Violations	8		N/A
	Offense Count	Crime Rate	<u>Population</u>
Spencer SP	40		

SUMMERS

FIRE MARSHAL - SUMMERS

 Offense
 Offense
 Crime Rate (per 1,000 persons)

 Arson
 2
 N/A

 FIRE MARSHAL - SUMMERS

 Offense
 Crime Rate
 Population

Hinton PD

HINTON PD			
Offense	Offense	Crime Rate (per 1,000 persons)	
Aggravated Assault	9	3.43	
All Other Larceny	3	1.14	
Burglary/Breaking & Entering	14	5.34	
Counterfeiting/Forgery	2	0.76	
Destruction/Damage/Vandalism of Property	18	6.86	
Drug/Narcotic Violations	14	5.34	
False Pretenses/Swindle/Confidence Game	2	0.76	
Intimidation	6	2.29	
Motor Vehicle Theft	3	1.14	
Pocket-picking	2	0.76	
Robbery	2	0.76	
Shoplifting	11	4.20	
Simple Assault	61	23.26	
Statutory Rape	1	0.38	
Theft From Building	9	3.43	
Theft From Motor Vehicle	7	2.67	
Weapon Law Violations	6	2.29	
Hinton PD Index Offe		Crime Rate Population 22.88 2,622	
•	,	22.00 2,022	
Hinton SP			
Offense	Offense	Crime Rate (per 1,000 persons)	
Aggravated Assault	7	N/A	
All Other Larceny	20	N/A	
Arson	2	N/A	
Burglary/Breaking & Entering	31	N/A	
Counterfeiting/Forgery	5	N/A	
Credit Card/Automatic Teller Fraud	2	N/A	
Destruction/Damage/Vandalism of Property	21	N/A	
Drug Equipment Violations	1	N/A	
Drug/Narcotic Violations	6	N/A	
Embezzlement	1	N/A	
False Pretenses/Swindle/Confidence Game	6	N/A	
Forcible Rape	1	N/A	
Impersonation	1	N/A	
Intimidation	6	N/A	
Motor Vehicle Theft	6	N/A	
Murder and Nonnegligent Manslaughter	1	N/A	
Robbery	1	N/A	
Simple Assault	17	N/A	
Theft From Building	2	N/A	
Theft From Motor Vehicle	- 14	N/A	
THORE THOM MOUSE VOINGE			

N/A

1

Theft of Motor Vehicle Parts/Accessories

Index Offense Count	Crime Rate	Population
84		

Summers Co SO

Hinton SP

Offense	Offense	Crime Rate (per 1,000 persons)
Aggravated Assault	12	1.12
All Other Larceny	13	1.21
Arson	3	0.28
Burglary/Breaking & Entering	20	1.86
Credit Card/Automatic Teller Fraud	1	0.09
Destruction/Damage/Vandalism of Property	25	2.33
Drug Equipment Violations	1	0.09
Drug/Narcotic Violations	13	1.21
Forcible Fondling	3	0.28
Intimidation	2	0.19
Motor Vehicle Theft	6	0.56
Pocket-picking	2	0.19
Robbery	1	0.09
Shoplifting	1	0.09
Simple Assault	22	2.05
Stolen Property Offenses	1	0.09
Theft From Building	6	0.56
Theft From Motor Vehicle	3	0.28
Theft of Motor Vehicle Parts/Accessories	4	0.37

Summers Co SOIndex Offense Count
68Crime Rate
6.33Population
10,735

Taylor

FIRE MARSHAL - Taylor

Offense	Offense	Crime Rate (per 1,000 persons)
Arson	1	N/A

FIRE MARSHAL - Taylor 0 Crime Rate Population

Grafton PD

Offense	Offense	Crime Rate (per 1,000 persons)
Aggravated Assault	2	0.37
All Other Larceny	4	0.74
Burglary/Breaking & Entering	7	1.30
Counterfeiting/Forgery	1	0.19
Destruction/Damage/Vandalism of Property	1	0.19
Drug/Narcotic Violations	10	1.86
Intimidation	1	0.19
Motor Vehicle Theft	2	0.37
Pornography/Obscene Material	2	0.37
Shoplifting	10	1.86

Simple Assault	18	3.35
Theft From Building	4	0.74
Theft From Coin Operated Machine or Device	1	0.19
Theft From Motor Vehicle	6	1.12
Weapon Law Violations	2	0.37

	Index Offense Count	Crime Rate	Population
Grafton PD	36	6.70	5,372

Grafton SP

Offense	Offense	Crime Rate (p	er 1,000 persons)
Aggravated Assault	1		N/A
All Other Larceny	1		N/A
Burglary/Breaking & Entering	5		N/A
Counterfeiting/Forgery	2		N/A
Credit Card/Automatic Teller Fraud	3		N/A
Destruction/Damage/Vandalism of Property	13		N/A
Drug/Narcotic Violations	5		N/A
Embezzlement	1		N/A
Forcible Fondling	2		N/A
Intimidation	5		N/A
Motor Vehicle Theft	2		N/A
Simple Assault	15		N/A
Theft From Building	1		N/A
Theft From Motor Vehicle	3		N/A
Index Offe	nse Count	Crime Rate	Population

Grafton SP Index Offense Count Crime Rate Population

13

Taylor Co SO

Offense	Offense	Crime Rate (per 1,000 persons)
All Other Larceny	4	0.37
Burglary/Breaking & Entering	4	0.37
Credit Card/Automatic Teller Fraud	1	0.09
Forcible Fondling	2	0.18
Motor Vehicle Theft	2	0.18
Simple Assault	2	0.18
Theft From Building	3	0.28

Index Offense CountCrime RatePopulationTaylor Co SO131.1910,882

Tucker

Parsons SP

Offense	Offense	Crime Rate (per 1,000 persons)
Aggravated Assault	5	N/A
All Other Larceny	23	N/A
Arson	1	N/A
Burglary/Breaking & Entering	11	N/A

Counterfeiting/Forgery	4	N/A
Credit Card/Automatic Teller Fraud	1	N/A
Destruction/Damage/Vandalism of Property	25	N/A
Drug Equipment Violations	1	N/A
Drug/Narcotic Violations	7	N/A
Embezzlement	2	N/A
False Pretenses/Swindle/Confidence Game	5	N/A
Intimidation	5	N/A
Motor Vehicle Theft	3	N/A
Purse-snatching	1	N/A
Shoplifting	4	N/A
Simple Assault	18	N/A
Statutory Rape	1	N/A
Stolen Property Offenses	1	N/A
Theft From Building	2	N/A
Theft From Motor Vehicle	1	N/A
Weapon Law Violations	3	N/A

Parsons SP <u>Index Offense Count</u> <u>Crime Rate</u> <u>Population</u>

Tucker Co SO

Offense	Offense	Crime Rate (per 1,000 persor	
Aggravated Assault	2	0.37	
All Other Larceny	16	2.97	
Burglary/Breaking & Entering	1	0.	19
Destruction/Damage/Vandalism of Property	13	2.	41
Forcible Fondling	3	0	56
Intimidation	3	0	56
Kidnaping/Abduction	1	0.	19
Motor Vehicle Theft	1	0.	19
Shoplifting	1	0.	19
Simple Assault	11	2.	04
Index Offe	nse Count	Crime Rate	<u>Population</u>

Tucker Co SO 21 Crime Rate Population 5,393

Tvler

Paden City PD

Offense	Offense	Crime Rate (per 1,000 perso	
Aggravated Assault	2	0.75	
Burglary/Breaking & Entering	3	1.13	
Destruction/Damage/Vandalism of Property	3	1.	13
Drug/Narcotic Violations	6	2.:	26
Simple Assault	1	0.:	38
Index Offe	nse Count	Crime Rate	<u>Population</u>
Paden City PD 5		1.88	2.659

Sistersville PD

Offense	Offense	Crime Rate (per 1,000 persor	
All Other Larceny	2	1.35	
Destruction/Damage/Vandalism of Property	3	2.03	
Shoplifting	1	0.	68
Simple Assault	4	2.	70
Theft From Building	2	1.35	
Theft From Motor Vehicle	1	0.0	68
Index Offe	nse Count	Crime Rate	Population

Sistersville PD 6 4.06 7,479

Tyler Co SO

Offense	Offense	Crime Rate (per 1,000 persons)
Drug/Narcotic Violations	1	0.15
Theft From Building	1	0.15
Weapon Law Violations	2	0.29
	Index Offense Count	Crime Rate Population

Tyler Co SO 1 Crime Rate Population 0.15 6,831

<u>UPSHU</u>R

BCI - Buckhannon

Offense	Offense	Crime Rate (p	er 1,000 persons)
Drug/Narcotic Violations	82		N/A
BCI - Buckhannon	Index Offense Count 0	Crime Rate	<u>Population</u>

Buckhannon PD

Buckhannon PD		
Offense	Offense	Crime Rate (per 1,000 persons)
Aggravated Assault	14	2.52
All Other Larceny	21	3.78
Burglary/Breaking & Entering	8	1.44
Counterfeiting/Forgery	6	1.08
Credit Card/Automatic Teller Fraud	3	0.54
Destruction/Damage/Vandalism of Property	27	4.86
Drug/Narcotic Violations	10	1.80
False Pretenses/Swindle/Confidence Game	4	0.72
Forcible Fondling	1	0.18
Forcible Rape	4	0.72
Impersonation	1	0.18
Intimidation	6	1.08
Motor Vehicle Theft	8	1.44
Pornography/Obscene Material	1	0.18
Robbery	1	0.18
Shoplifting	28	5.04
Simple Assault	45	8.11

Theft From Building	10	1.80
Theft From Motor Vehicle	12	2.16
Theft of Motor Vehicle Parts/Accessories	1	0.18
Weapon Law Violations	2	0.36

Buckhannon PD 107 Crime Rate Population 5,551

Buckhannon SP

Offense	Offense	Crime Rate (per 1,000 persons)
Aggravated Assault	2	N/A
All Other Larceny	41	N/A
Arson	1	N/A
Burglary/Breaking & Entering	18	N/A
Counterfeiting/Forgery	9	N/A
Credit Card/Automatic Teller Fraud	5	N/A
Destruction/Damage/Vandalism of Property	76	N/A
Drug/Narcotic Violations	15	N/A
False Pretenses/Swindle/Confidence Game	3	N/A
Forcible Fondling	8	N/A
Impersonation	3	N/A
Intimidation	19	N/A
Motor Vehicle Theft	8	N/A
Pornography/Obscene Material	1	N/A
Sexual Assault With An Object	2	N/A
Simple Assault	53	N/A
Theft From Building	3	N/A
Theft From Coin Operated Machine or Device	1	N/A
Theft From Motor Vehicle	11	N/A
Theft of Motor Vehicle Parts/Accessories	26	N/A

Buckhannon SP Index Offense Count Crime Rate Population

Upshur Co SO

Offense	Offense	Crime Rate (per 1,000 persons)
Aggravated Assault	5	0.28
All Other Larceny	17	0.94
Arson	3	0.17
Burglary/Breaking & Entering	25	1.38
Counterfeiting/Forgery	7	0.39
Credit Card/Automatic Teller Fraud	1	0.06
Destruction/Damage/Vandalism of Property	38	2.10
Drug Equipment Violations	4	0.22
Drug/Narcotic Violations	15	0.83
Embezzlement	3	0.17
False Pretenses/Swindle/Confidence Game	8	0.44
Forcible Fondling	1	0.06
Intimidation	9	0.50

Kidnaping/Abduction	2	0.11
Motor Vehicle Theft	7	0.39
Robbery	1	0.06
Simple Assault	48	2.66
Statutory Rape	2	0.11
Theft From Building	2	0.11
Theft From Motor Vehicle	7	0.39
Theft of Motor Vehicle Parts/Accessories	5	0.28

Index Offense CountCrime RatePopulationUpshur Co SO693.8218,060

Wavne

Ceredo PD

Offense	Offense	Crime Rate (per 1,000 persons)
Aggravated Assault	2	1.24
Burglary/Breaking & Entering	14	8.71
Counterfeiting/Forgery	3	1.87
Destruction/Damage/Vandalism of Property	25	15.56
Drug/Narcotic Violations	19	11.82
Embezzlement	1	0.62
False Pretenses/Swindle/Confidence Game	3	1.87
Intimidation	3	1.87
Motor Vehicle Theft	4	2.49
Robbery	2	1.24
Simple Assault	9	5.60
Stolen Property Offenses	2	1.24
Theft From Building	19	11.82
Theft From Coin Operated Machine or Device	1	0.62
Theft From Motor Vehicle	16	9.96
Theft of Motor Vehicle Parts/Accessories	2	1.24
Weapon Law Violations	1	0.62
Intimidation Motor Vehicle Theft Robbery Simple Assault Stolen Property Offenses Theft From Building Theft From Coin Operated Machine or Device Theft From Motor Vehicle Theft of Motor Vehicle Parts/Accessories	3 4 2 9 2 19 1 16 2	1.87 2.49 1.24 5.60 1.24 11.82 0.62 9.96 1.24

Index Offense CountCrime RatePopulationCeredo PD6037.341,607

FIRE MARSHAL - Wayne

OffenseOffenseCrime Rate (per 1,000 persons)Arson2N/A

FIRE MARSHAL - Wayne 0 Crime Rate Population

Fort Gay PD

Offense	Offense	Crime Rate (per 1,000 persons)	
Aggravated Assault	3	3.71	
Burglary/Breaking & Entering	1	1.24	
Destruction/Damage/Vandalism of Property	3	3.71	
Drug/Narcotic Violations	2	2.47	

Intimidation		1	1.2	24
Simple Assault		16	19.7	78
la de	··· 044	naa Caumt	Crima Bata	Denulation
Fort Gay PD	<u>4 vire</u>	nse Count	Crime Rate 4.94	Population 809
Kenova PD				
Offense		Offense	Crime Rate (pe	er 1,000 persons)
Aggravated Assault		8	2.4	 11
All Other Larceny		78	23.4	16
Arson		1	0.3	30
Burglary/Breaking & Entering		22	6.6	52
Counterfeiting/Forgery		7	2.1	
Destruction/Damage/Vandalism of Pro	perty	57	17.1	
Drug Equipment Violations		6	1.8	
Drug/Narcotic Violations		35	10.5	
False Pretenses/Swindle/Confidence	Game	2	0.6	
Forcible Fondling		1	0.3	
Impersonation		3	0.0	
Intimidation		17	5.1	
Motor Vehicle Theft		12	3.6	
Pocket-picking		3	0.9	
Purse-snatching		2	0.6	
Robbery		2	0.0	
Shoplifting		12	3.6	
Simple Assault		45	3.0 13.5	
Stolen Property Offenses				
Theft From Building		3	0.0	
Theft From Motor Vehicle		2	0.6	
Theft of Motor Vehicle Parts/Accessor	ries	26	7.8	
Their of Motor Vehicle Farts/Accessor	100	2	0.6	50
		nse Count	Crime Rate	Population
Kenova PD	16	9	50.83	3,325
Wayne Co SO				
Offense		Offense	Crime Rate (pe	er 1,000 persons)
Aggravated Assault		4	0.1	13
All Other Larceny		33	1.0	08
Burglary/Breaking & Entering		78	2.5	56
Destruction/Damage/Vandalism of Pro	perty	1	0.0	03
Drug/Narcotic Violations		2	0.0	07
Intimidation		5	0.1	16
Motor Vehicle Theft		21	0.6	59
Simple Assault		87	2.8	
Theft From Building		9	0.2	29
Theft From Motor Vehicle		44	1.4	
Theft of Motor Vehicle Parts/Accessor	ies	6	0.2	
Inde	x Offe	nse Count	Crime Rate	<u>Population</u>
Wayne Co SO	19		6.39	30,517

Wayne SP

Offense	Offense	Crime Rate (p	er 1,000 persons)
Aggravated Assault	35		N/A
All Other Larceny	120		N/A
Arson	3		N/A
Burglary/Breaking & Entering	101		N/A
Counterfeiting/Forgery	9		N/A
Credit Card/Automatic Teller Fraud	8		N/A
Destruction/Damage/Vandalism of Property	181		N/A
Drug/Narcotic Violations	74		N/A
Embezzlement	1		N/A
False Pretenses/Swindle/Confidence Game	9		N/A
Forcible Fondling	3		N/A
Forcible Rape	1		N/A
Forcible Sodomy	1		N/A
Impersonation	6		N/A
Intimidation	50		N/A
Motor Vehicle Theft	39		N/A
Murder and Nonnegligent Manslaughter	2		N/A
Pocket-picking	1		N/A
Robbery	5		N/A
Sexual Assault With An Object	2		N/A
Shoplifting	3		N/A
Simple Assault	137		N/A
Stolen Property Offenses	4		N/A
Theft From Building	16		N/A
Theft From Coin Operated Machine or Device	1		N/A
Theft From Motor Vehicle	111		N/A
Theft of Motor Vehicle Parts/Accessories	6		N/A
Weapon Law Violations	5		N/A
Index Offer	nse Count	Crime Rate	<u>Population</u>

Wayne SP 441

WEBSTER

FIRE MARSHAL - WEBSTER

Offense	Offense	Crime Rate (p	er 1,000 persons)
Arson	1		N/A	
	Index Offense Count	Crime Rate	Population	

FIRE MARSHAL - WEBSTER

Upperglade SP

Offense	Offense	Crime Rate (per 1,000 persons)
Aggravated Assault	34	N/A
All Other Larceny	21	N/A
Burglary/Breaking & Entering	27	N/A

Counterfeiting/Forgery	7	N/A
Credit Card/Automatic Teller Fraud	2	N/A
Destruction/Damage/Vandalism of Property	31	N/A
Drug/Narcotic Violations	57	N/A
False Pretenses/Swindle/Confidence Game	4	N/A
Forcible Fondling	3	N/A
Impersonation	1	N/A
Intimidation	16	N/A
Kidnaping/Abduction	1	N/A
Motor Vehicle Theft	7	N/A
Pornography/Obscene Material	1	N/A
Robbery	2	N/A
Sexual Assault With An Object	1	N/A
Simple Assault	16	N/A
Stolen Property Offenses	2	N/A
Theft From Building	11	N/A
Theft From Motor Vehicle	3	N/A
Theft of Motor Vehicle Parts/Accessories	10	N/A
Weapon Law Violations	3	N/A

Index Offense Count 115 Crime Rate Population

Upperglade SP 1

Wetzel

Hundred SP

Offense	Offense	Crime Rate (per 1,000 persons)
Aggravated Assault	6	N/A
All Other Larceny	6	N/A
Arson	1	N/A
Burglary/Breaking & Entering	6	N/A
Counterfeiting/Forgery	1	N/A
Destruction/Damage/Vandalism of Property	20	N/A
Drug/Narcotic Violations	8	N/A
Embezzlement	1	N/A
False Pretenses/Swindle/Confidence Game	1	N/A
Forcible Fondling	1	N/A
Forcible Rape	1	N/A
Intimidation	5	N/A
Motor Vehicle Theft	5	N/A
Sexual Assault With An Object	1	N/A
Shoplifting	1	N/A
Simple Assault	8	N/A
Theft From Building	1	N/A
Theft From Motor Vehicle	4	N/A
Weapon Law Violations	1	N/A

133

Index Offense Count	Crime Rate	Population
30		

Paden City SP

Hundred SP

Offense	Offense	Crime Rate (p	er 1,000 persons)
Aggravated Assault	9		N/A
All Other Larceny	18		N/A
Arson	1		N/A
Burglary/Breaking & Entering	7		N/A
Counterfeiting/Forgery	3		N/A
Credit Card/Automatic Teller Fraud	1		N/A
Destruction/Damage/Vandalism of Propert	У 24		N/A
Drug/Narcotic Violations	14		N/A
Embezzlement	1		N/A
False Pretenses/Swindle/Confidence Gam	e 4		N/A
Forcible Fondling	4		N/A
Forcible Rape	1		N/A
Impersonation	1		N/A
Intimidation	12		N/A
Motor Vehicle Theft	8		N/A
Murder and Nonnegligent Manslaughter	1		N/A
Negligent Manslaughter	1		N/A
Pocket-picking	1		N/A
Purse-snatching	2		N/A
Simple Assault	17		N/A
Theft From Building	4		N/A
Theft From Motor Vehicle	10		N/A
Weapon Law Violations	4		N/A
	fense Count 61	Crime Rate	<u>Population</u>

Paden City SP

Elizabeth SP

Offense	Offense	Crime Rate (per 1,000 persons)
Aggravated Assault	10	N/A
All Other Larceny	26	N/A
Arson	1	N/A
Burglary/Breaking & Entering	19	N/A
Counterfeiting/Forgery	4	N/A
Destruction/Damage/Vandalism of Property	37	N/A
Drug/Narcotic Violations	4	N/A
False Pretenses/Swindle/Confidence Game	4	N/A
Forcible Fondling	2	N/A
Forcible Rape	1	N/A
Impersonation	1	N/A
Intimidation	9	N/A

8	N/A
2	N/A
1	N/A
33	N/A
2	N/A
1	N/A
2	N/A
2	N/A
	2 1 33 2 1 2

Index Offense Count Crime Rate Population

Elizabeth SP 68

Wirt Co SO

Offense	Offense	Crime Rate (per 1,000 persons)
Aggravated Assault	1	0.17
All Other Larceny	5	0.84
Burglary/Breaking & Entering	5	0.84
Counterfeiting/Forgery	2	0.34
Destruction/Damage/Vandalism of Property	11	1.84
False Pretenses/Swindle/Confidence Game	4	0.67
Forcible Fondling	1	0.17
Intimidation	1	0.17
Sexual Assault With An Object	1	0.17
Simple Assault	7	1.17
Statutory Rape	1	0.17
Theft From Building	2	0.34
Theft of Motor Vehicle Parts/Accessories	1	0.17

Wirt Co SO Index Offense Count Crime Rate Population 2.35 5,965

Wood

DNR - 6 - Wood

Offense	Offense	Crime Rate (per 1,000 persons)
Drug/Narcotic Violations	1	N/A
Weapon Law Violations	1	N/A

DNR - 6 - Wood 0 Crime Rate Population

Parkersburg PD

Offense	Offense	Crime Rate (per 1,000 persons)
Aggravated Assault	36	1.14
All Other Larceny	522	16.54
Arson	17	0.54
Burglary/Breaking & Entering	290	9.19
Counterfeiting/Forgery	63	2.00
Credit Card/Automatic Teller Fraud	2	0.06
Destruction/Damage/Vandalism of Property	577	18.28

Drug/Narcotic Violations		
_	208	6.59
Embezzlement	30	0.95
False Pretenses/Swindle/Confidence Game	125	3.96
Forcible Fondling	20	0.63
Forcible Rape	11	0.35
Forcible Sodomy	6	0.19
Incest	1	0.03
Intimidation	90	2.85
Kidnaping/Abduction	5	0.16
Motor Vehicle Theft	106	3.36
Murder and Nonnegligent Manslaughter	1	0.03
Pornography/Obscene Material	3	0.10
Robbery	18	0.57
Sexual Assault With An Object	2	0.06
Shoplifting	182	5.77
Simple Assault	528	16.73
Statutory Rape	21	0.67
Stolen Property Offenses	2	0.06
Theft From Building	15	0.48
Theft From Motor Vehicle	354	11.22
Theft of Motor Vehicle Parts/Accessories	5	0.16
Weapon Law Violations	17	0.54

Parkersburg PD Index Offense Count Crime Rate Population 48.79 31,562

Parkersburg SP

Offense	Offense	Crime Rate (per 1,000 persons)
Aggravated Assault	10	N/A
All Other Larceny	157	N/A
Arson	1	N/A
Burglary/Breaking & Entering	54	N/A
Counterfeiting/Forgery	9	N/A
Credit Card/Automatic Teller Fraud	9	N/A
Destruction/Damage/Vandalism of Property	81	N/A
Drug/Narcotic Violations	113	N/A
False Pretenses/Swindle/Confidence Game	18	N/A
Forcible Fondling	2	N/A
Forcible Rape	2	N/A
Impersonation	3	N/A
Intimidation	12	N/A
Motor Vehicle Theft	22	N/A
Sexual Assault With An Object	4	N/A
Shoplifting	9	N/A
Simple Assault	55	N/A
Stolen Property Offenses	3	N/A
Theft From Building	8	N/A
Theft From Motor Vehicle	43	N/A

Theft of Motor Vehicle Parts/Acc	essories	5		N/A
Weapon Law Violations		5		N/A
	Index Offe	nse Count	Crime Rate	Population
Parkersburg SP	31		<u> </u>	<u> </u>
tf Parkersburg Vio Crim	ne Narc			
Offense		Offense	Crime Rate (pe	er 1,000 persons)
Drug/Narcotic Violations		26		N/A
Extortion/Blackmail		1		N/A
Kidnaping/Abduction		1		N/A
Weapon Law Violations		1		N/A
	Index Offe	nse Count	Crime Rate	Population
tf Parkersburg Vio Crime Narc	0		<u>Orimo reato</u>	<u>r opalation</u>
Vienna PD				
Offense		Offense	Crime Rate (pe	er 1,000 persons)
Aggravated Assault		10	0.9	
All Other Larceny		72	6.	-
Burglary/Breaking & Entering		28	2.0	
Counterfeiting/Forgery		16	1.5	50
Credit Card/Automatic Teller Fra	ud	15	1.4	41
Destruction/Damage/Vandalism	of Property	61	5.	72
Drug Equipment Violations		1	0.0	09
Drug/Narcotic Violations		37	3.4	47
Embezzlement		15	1.4	41
False Pretenses/Swindle/Confident	ence Game	4	0.3	37
Forcible Fondling		3	0.2	28
Forcible Rape		3	0.2	28
Impersonation		2	0.	19
Intimidation		20	1.8	87
Motor Vehicle Theft		5	0.4	47
Purse-snatching		2	0.	19
Robbery		3	0.2	28
Sexual Assault With An Object		1	0.0	09
Shoplifting		135	12.0	66
Simple Assault		70	6.	56
Stolen Property Offenses		3	0.2	28
Theft From Building		1	0.0	09
Theft From Motor Vehicle		51	4.	78
Weapon Law Violations		4	0.3	37
Wire Fraud		1	0.0	09
	Index Offe	nse Count	Crime Rate	Population
Vienna PD	31	0	29.06	10,667
Williamstown PD				
Offense		Offense	Crime Rate (pe	er 1,000 persons)
Aggravated Assault		1	0.3	34

11	3.70
5	1.68
19	6.39
1	0.34
5	1.68
1	0.34
3	1.01
2	0.67
1	0.34
3	1.01
21	7.06
1	0.34
18	6.05
5	1.68
	5 19 1 5 1 3 2 1 3 21 1

Williamstown PD 46 Crime Rate Population 2,975

Wood Co SO

Offense	Offense	Crime Rate (per 1,000 persons)
Aggravated Assault	59	1.45
All Other Larceny	166	4.07
Arson	10	0.25
Burglary/Breaking & Entering	107	2.62
Counterfeiting/Forgery	22	0.54
Credit Card/Automatic Teller Fraud	9	0.22
Destruction/Damage/Vandalism of Property	248	6.08
Drug/Narcotic Violations	83	2.03
Embezzlement	5	0.12
False Pretenses/Swindle/Confidence Game	11	0.27
Forcible Fondling	8	0.20
Intimidation	126	3.09
Motor Vehicle Theft	23	0.56
Murder and Nonnegligent Manslaughter	3	0.07
Pornography/Obscene Material	1	0.02
Robbery	2	0.05
Sexual Assault With An Object	4	0.10
Shoplifting	28	0.69
Simple Assault	152	3.73
Statutory Rape	2	0.05
Stolen Property Offenses	6	0.15
Theft From Motor Vehicle	105	2.57
Theft of Motor Vehicle Parts/Accessories	8	0.20
Weapon Law Violations	16	0.39

Wood Co SO Index Offense Count Crime Rate Population 40,791

Wvomina

DNR - 4 - Wyoming Offense	Offense	Crime Rate (p	er 1,000 persons)
Drug/Narcotic Violations	5		N/A
Index Offe DNR - 4 - Wyoming 0	nse Count	Crime Rate	<u>Population</u>
FIRE MARSHAL - Wyoming			
Offense	Offense	Crima Pata (n	er 1,000 persons)
Arson		Crime Nate (p	
Algon	1		N/A
FIRE MARSHAL - Wyoming Index Offe 0	nse Count	Crime Rate	<u>Population</u>
Jesse SP			
Offense	Offense	Crime Rate (p	er 1,000 persons)
Aggravated Assault	9		N/A
All Other Larceny	67		N/A
Burglary/Breaking & Entering	29		N/A
Counterfeiting/Forgery	3		N/A
Destruction/Damage/Vandalism of Property	20		N/A
Drug/Narcotic Violations	3		N/A
Embezzlement	1		N/A
False Pretenses/Swindle/Confidence Game	2		N/A
Forcible Fondling	1		N/A
Forcible Rape	1		N/A
Forcible Sodomy	1		N/A
Impersonation	1		N/A
Intimidation	5		N/A
Kidnaping/Abduction	1		N/A
Motor Vehicle Theft	10		N/A
Robbery	1		N/A
Shoplifting	2		N/A
Simple Assault	17		N/A
Theft From Building	3		N/A
Theft From Motor Vehicle	11		N/A
Theft of Motor Vehicle Parts/Accessories	2		N/A
Jesse SP Index Offe	nse Count 5	Crime Rate	<u>Population</u>
Oceana PD			
Offense	Offense	Crime Rate (p	er 1,000 persons)
Aggravated Assault	10	6.92	
All Other Larceny	21		
Burglary/Breaking & Entering	13	14.53 9.00	
Counterfeiting/Forgery	15	10.	

Credit Card/Automatic Teller Fraud	1	0.69
Destruction/Damage/Vandalism of Property	21	14.53
Drug/Narcotic Violations	39	26.99
False Pretenses/Swindle/Confidence Game	16	11.07
Forcible Fondling	1	0.69
Intimidation	3	2.08
Motor Vehicle Theft	3	2.08
Shoplifting	33	22.84
Simple Assault	51	35.29
Stolen Property Offenses	7	4.84
Theft From Building	17	11.76
Theft From Coin Operated Machine or Device	1	0.69
Theft From Motor Vehicle	32	22.15
Weapon Law Violations	2	1.38

Oceana PD Index Offense Count Crime Rate Population 89.97 1,445

Wyoming Co SO Offense

Offense	Offense	Crime Rate (per 1,000 persons)
Aggravated Assault	2	0.10
All Other Larceny	5	0.25
Burglary/Breaking & Entering	153	7.58
Destruction/Damage/Vandalism of Property	12	0.59
Motor Vehicle Theft	7	0.35
Purse-snatching	2	0.10
Robbery	5	0.25
Sexual Assault With An Object	1	0.05
Simple Assault	16	0.79
Theft From Building	5	0.25
Theft From Motor Vehicle	39	1.93
Theft of Motor Vehicle Parts/Accessories	7	0.35

Wyoming Co SO Index Offense Count Crime Rate Population 225 11.14 20,197

SECTION 1

COUNTY	AGENCY	Population	Incidents	Offenses	Victims	Offenders
	Insync-test	0	14	61	52	50
	_	0	14	61	52	50
<u>Barbour</u>						
	Barbour Co SO	11,095	15	15	13	6
	Belington PD	1,831	39	39	28	16
	Philippi PD	2,821	131	175	108	140
	Philippi SP	0	213	318	275	223
		15,747	398	547	424	385
<u>Berkeley</u>						
	Berkeley Co SO	83,903	2,319	3,213	2,541	1,992
	Martinsburg PD	16,610	1,837	2,574	1,266	1,898
	tf Eastern Panhandle Drug & Vio	0	210	344	0	344
	Martinsburg SP	0	1,791	2,341	1,615	1,660
		100,513	6,157	8,472	5,422	5,894
<u>Boone</u>						
	Boone Co SO	21,164	240	251	227	187
	Madison PD	2,610	139	180	128	180
	DNR - 5 - Boone	0	5	6	0	6
	Danville PD	538	21	28	7	28
	FIRE MARSHAL - Boone	0	1	1	1	1
	Danville SP	0	586	698	539	518
	Whitesville SP	0	164	203	116	203
		24,312	1,156	1,367	1,018	1,123

COUNTY	AGENCY	Population	Incidents	Offenses	Victims	Offenders
<u>Braxton</u>						
	Braxton Co SO	12,416	104	169	121	169
	Sutton SP	0	281	511	263	402
	-	12,416	385	680	384	571
<u>Brooke</u>						
	Brooke Co SO	13,655	242	290	242	290
	Follansbee PD	2,893	73	82	71	82
	Wellsburg PD	2,648	3	4	3	4
	Bethany PD	977	1	1	0	1
	Wellsburg SP	0	54	69	34	69
	_	20,173	373	446	350	446
CABELL						
	Cabell CO SO	42,612	1,598	2,297	1,718	1,556
	Barboursville PD	3,276	579	838	262	669
	Huntington PD	48,669	6,232	6,685	5,297	2,624
	Milton PD	2,377	104	106	69	58
	Marshall Univ Police	0	280	647	310	637
	FIRE MARSHAL - Cabell	0	5	5	3	5
	tf Huntington Drug & Vio Crime	0	15	30	0	30
	Huntington SP	0	1,389	1,560	942	903
	_	96,934	10,000	12,168	8,601	6,482
<u>Calhoun</u>						
	FIRE MARSHAL - Calhoun	0	1	1	1	1
	Grantsville SP	0	210	249	216	176
			211	250	217	177

COUNTY	AGENCY	Population	Incidents	Offenses	Victims	Offenders
<u>Clay</u>						
	FIRE MARSHAL - Clay	0	1	1	1	1
	Clay SP	0	259	285	207	203
		-	260	286	208	204
<u>Doddridg</u>	<u>je</u>					
	Doddridge Co SO	6,623	33	34	25	28
	West Union PD	806	17	17	11	14
	West Union SP	0	64	65	46	61
		7,429	114	116	82	103
<u>Fayette</u>						
	Fayette Co SO	30,597	865	1,173	961	721
	Ansted PD	1,597	11	11	7	5
	Fayetteville PD	2,641	84	97	67	97
	Montgomery PD	1,925	100	104	71	48
	WVU Tech-Security	0	76	104	80	102
	Gauley Bridge PD	694	10	11	10	11
	FIRE MARSHAL - Fayette	0	2	2	2	2
	Gauley Bridge SP	0	83	103	78	58
	Oak Hill SP	0	305	357	275	186
	Turnpike - Fayette	0	10	10	0	7
		37.454	1.546	1.972	1.551	1.237

COUNTY	AGENCY	Population	Incidents	Offenses	Victims	Offenders
<u>Gilmer</u>						
	Gilmer Co SO	5,434	22	38	36	30
	Glenville PD	1,470	41	61	36	61
	Glenville State College	0	20	27	23	27
	FIRE MARSHAL - Gilmer	0	1	1	0	1
	Glenville SP	0	113	165	105	165
	-	6,904	197	292	200	284
<u>Grant</u>						
	Grant Co SO	8,926	92	99	74	99
	tf Potomac Highland Drug & Vio	0	20	36	0	36
	Petersburg SP	0	126	167	114	167
	_	8,926	238	302	188	302
<u>Greenbri</u>	<u>er</u>					
	Greenbrier Co SO	24,940	288	322	240	322
	Lewisburg PD	3,554	26	26	9	26
	Ronceverte PD	1,523	78	126	98	126
	White Sulphur Springs PD	2,323	9	10	8	9
	DNR - 4 - Greenbrier	0	3	3	0	3
	tf Greenbrier Co Drug	0	6	10	0	10
	Lewisburg SP	0	233	260	192	161
	Rainelle SP	0	106	129	101	58
		32,340	749	886	648	715

COUNTY	AGENCY	Population	Incidents	Offenses	Victims	Offenders
<u>Hampshi</u>	<u>re</u>					
	Hampshire Co SO	20,472	353	632	438	486
	Romney PD	1,975	48	59	30	56
	Capon Bridge PD	250	7	8	3	8
	Romney SP	0	456	804	615	804
		22,697	843	1,503	1,086	1,354
<u>Hancock</u>						
	Hancock Co SO	11,709	127	141	123	141
	Chester PD	2,371	27	27	24	24
	Weirton PD	19,095	750	840	584	840
	New Cumberland PD	1,021	2	2	2	2
	tf Hancock-Brooke Drug	0	8	11	0	11
	New Cumberland SP	0	52	57	45	55
		34,196	965	1,078	778	1,073
<u>Hardy</u>						
	Hardy Co SO	10,784	102	183	166	183
	Moorefield PD	2,432	127	192	143	189
	Wardensville PD	246	5	18	14	18
	DNR - 2 - Hardy	0	1	1	0	1
	Moorefield SP	0	210	313	263	313
		13,462	399	707	586	704

COUNTY	AGENCY	Population	Incidents	Offenses	Victims	Offenders
<u>Harrison</u>						
	Harrison Co SO	34,011	1,036	1,435	1,088	961
	Bridgeport PD	7,806	399	675	326	494
	Clarksburg PD	16,420	1,770	2,377	1,754	1,649
	Shinnston PD	2,238	101	111	80	111
	Stonewood PD	1,861	23	23	19	7
	Nutter Fort PD	1,640	60	110	59	80
	FIRE MARSHAL - Harrison	0	3	3	2	3
	tf Harrison Co Drug & Vio Crime	0	161	235	1	235
	Bridgeport SP	0	476	559	447	559
	_	63,976	4,027	5,528	3,776	4,099
<u>Jackson</u>						
	Jackson Co SO	21,106	82	88	78	53
	Ravenswood PD	3,992	45	45	36	28
	Ripley PD	3,272	144	175	126	121
	FIRE MARSHAL - Jackson	0	1	1	1	1
	Ripley SP	0	155	199	159	199
		28.370	427	508	400	402

COUNTY	AGENCY	Population	Incidents	Offenses	Victims	Offenders
<u>Jeffersor</u>	<u>1</u>					
	Jefferson Co SO	40,794	1,016	1,140	910	1,131
	Charles Town PD	4,013	306	320	185	320
	Shepherdstown PD	1,168	14	21	16	21
	Ranson PD	4,067	150	175	100	163
	Harpers Ferry PD	1,413	80	95	50	95
	DNR - 2 - Jefferson	0	3	3	1	3
	Shepherd University	0	56	57	28	57
	Kearneysville SP	0	900	1,064	778	735
		51.455	2.525	2,875	2.068	2.525

COUNTY	AGENCY	Population	Incidents	Offenses	Victims	Offenders
<u>Kanawha</u>						
	Kanawha Co SO	94,104	3,918	6,224	4,489	4,798
	Charleston PD	50,510	6,575	10,388	7,213	7,712
	Dunbar PD	7,612	451	603	449	389
	Nitro PD	6,723	534	815	498	560
	St Albans PD	10,999	679	962	691	961
	South Charleston PD	12,468	1,315	2,155	1,292	1,504
	Chesapeake PD	1,550	17	31	29	31
	Marmet PD	1,610	30	30	23	0
	WV STATE UNIVERSITY	0	91	119	79	63
	FIRE MARSHAL - Kanawha	0	2	2	2	2
	Kanawha Co Parks	0	4	4	2	2
	Protective Services-Capitol	0	8	11	4	11
	tf Metro Drug Enforcement	0	173	250	8	250
	Quincy SP	0	804	1,077	564	828
	So Charleston SP	0	1,525	1,825	1,277	1,096
	Turnpike - Kanawha	0	56	64	1	57
	BCI - SO Charleston	0	110	146	0	144
	_	185,576	16,292	24,706	16,621	18,408
<u>Lewis</u>						
	Lewis Co SO	12,867	85	96	72	86
	Weston PD	4,215	54	54	25	54
	Weston SP	0	271	384	237	259
		17,082	410	534	334	399

COUNTY	AGENCY	Population	Incidents	Offenses	Victims	Offenders
<u>Lincoln</u>						
	Hamlin PD	1,093	16	16	13	14
	Hamlin SP	0	742	900	633	649
	-	1,093	758	916	646	663
<u>Logan</u>						
	Logan Co SO	31,821	226	296	222	294
	Logan PD	1,525	590	935	510	934
	Man PD	705	4	4	3	4
	Chapmanville PD	1,132	95	104	53	103
	DNR - 5 - Logan	0	3	6	2	6
	West Logan PD	394	1	1	1	1
	FIRE MARSHAL - Logan	0	3	5	3	5
	tf US 119 Task Force	0	30	39	0	39
	Logan SP	0	2,036	2,683	1,861	2,682
	-	35,577	2,988	4,073	2,655	4,068
McDowe	<u>II</u>					
	Mc Dowell Co SO	17,300	234	258	206	251
	Welch PD	2,283	207	222	152	221
	DNR - 4 - McDowell	0	8	8	0	8
	FIRE MARSHAL - McDOWELL	0	1	1	1	1
	Welch SP	0	45	47	38	27
	-	19,583	495	536	397	508

COUNTY	AGENCY	Population	Incidents	Offenses	Victims	Offenders
<u>Marion</u>						
	Marion Co SO	30,667	629	665	482	660
	Fairmont PD	19,127	829	1,069	831	1,069
	Mannington PD	2,080	16	17	13	16
	Rivesville PD	915	4	4	4	4
	Monongah PD	911	3	3	3	3
	Fairmont Campus Police	0	85	110	77	108
	Fairmont SP	0	332	449	310	449
	BCI - Fairmont	0	42	106	0	101
	-	53,700	1,764	2,423	1,720	2,410
<u>Marshall</u>						
	Marshall Co SO	18,008	667	903	778	582
	Benwood PD	1,463	25	38	28	38
	Cameron PD	1,110	5	5	5	5
	Glen Dale PD	1,443	75	133	92	133
	Mc Mechen PD	1,780	22	22	20	5
	Moundsville PD	9,385	482	671	455	671
	FIRE MARSHAL - MARSHALL	0	1	1	1	1
	Moundsville SP	0	232	276	160	273
		33.189	1.509	2,049	1.539	1.708

COUNTY	AGENCY	Population	Incidents	Offenses	Victims	Offenders
<u>Mason</u>						
	Mason Co SO	17,749	401	410	359	211
	Point Pleasant PD	4,459	433	549	392	547
	New Haven PD	1,523	43	44	35	34
	Mason PD	1,044	30	46	24	41
	FIRE MARSHAL - Mason	0	1	1	1	1
	Point Pleasant SP	0	251	307	185	307
	_	24,775	1,159	1,357	996	1,141
<u>Mercer</u>						
	Mercer Co SO	41,685	1,357	2,246	1,722	2,246
	Bluefield PD	11,000	761	1,211	837	1,208
	Princeton PD	6,178	1,060	1,465	1,052	965
	Matoaka PD	302	2	2	2	2
	Concord College Security	0	16	32	20	32
	FIRE MARSHAL - MERCER	0	3	4	3	4
	tf So Regional Drug & Vio Crime	0	1	2	0	2
	Princeton SP	0	937	1,059	854	633
	Turnpike - Mercer	0	8	8	2	7
	BCI - Bluefield	0	240	283	9	282
		59,165	4,385	6,312	4,501	5,381

COUNTY	AGENCY	Population	Incidents	Offenses	Victims	Offenders
<u>Mineral</u>						
	Mineral Co SO	19,836	224	434	316	434
	Keyser PD	5,331	280	335	215	335
	Piedmont PD	925	3	3	2	3
	Potomac State College Police	0	44	71	29	59
	DNR - 2 - Mineral	0	2	2	1	2
	FIRE MARSHAL - MINERAL	0	4	4	4	4
	Keyser SP	0	541	944	772	924
	-	26,092	1,098	1,793	1,339	1,761
<u>Mingo</u>						
	Mingo Co SO	22,157	41	45	45	44
	Williamson PD	3,128	170	221	150	148
	FIRE MARSHAL - MINGO	0	1	1	1	1
	Williamson SP	0	592	744	564	564
	Gilbert SP	0	157	221	170	208
	<u>-</u>	25,285	961	1,232	930	965

COUNTY	AGENCY	Population	Incidents	Offenses	Victims	Offenders
<u>Mononga</u>	alia					
	Monongalia Co SO	49,705	944	1,590	1,108	1,383
	Morgantown PD	28,951	2,229	3,518	2,776	1,876
	Star City PD	1,404	75	143	97	122
	Westover PD	3,922	85	108	67	100
	Granville PD	780	5	5	1	5
	FIRE MARSHAL - Monongalia	0	9	9	7	9
	tf Monongalia Valley Drug	0	28	46	0	46
	Morgantown SP	0	1,110	1,324	863	938
		84,762	4,485	6,743	4,919	4,479
<u>Monroe</u>						
	Monroe Co SO	12,828	109	121	110	121
	Peterstown PD	493	43	58	35	58
	Union SP	0	254	324	269	233
		13,321	406	503	414	412
<u>Morgan</u>						
	Morgan Co SO	15,254	161	203	156	203
	Paw Paw PD	503	6	15	9	15
	DNR - 2 - Morgan	0	1	2	0	2
	Berkeley Springs SP	0	203	258	204	258
		15,757	371	478	369	478

COUNTY	AGENCY	Population	Incidents	Offenses	Victims	Offenders
<u>Nicholas</u>						
	Nicholas Co SO	20,596	974	1,360	1,072	1,027
	Summersville PD	3,366	192	298	176	294
	FIRE MARSHAL - NICHOLAS	0	2	2	2	2
	tf Central WV Drug	0	54	57	0	57
	Richwood SP	0	103	165	112	165
	Summersville SP	0	145	202	165	200
	_	23,962	1,470	2,084	1,527	1,745
<u>Ohio</u>						
	Ohio Co SO	10,239	216	339	250	293
	Wheeling PD	29,057	2,460	3,899	3,152	3,777
	Bethlehem PD	2,506	20	20	18	4
	West Liberty College	0	15	19	14	8
	tf Ohio Valley Drug & Vio Crime	0	65	80	0	80
	Wheeling SP	0	158	184	97	149
	_	41,802	2,934	4,541	3,531	4,311
<u>Pendletor</u>	<u>1</u>					
	Pendleton Co SO	7,575	9	9	4	9
	DNR - 2 - Pendleton	0	1	1	0	1
	Franklin SP	0	81	148	129	111
		7.575	91	158	133	121

COUNTY	AGENCY	Population	Incidents	Offenses	Victims	Offenders
<u>Pleasant</u>	<u>s</u>					
	Pleasants Co SO	5,300	27	34	30	22
	St Marys PD	1,913	41	47	32	47
	DNR - 6 - Pleasants	0	2	2	0	2
	FIRE MARSHAL - PLEASANTS	0	1	1	0	1
	St Marys SP	0	39	42	34	42
	-	7,213	110	126	96	114
<u>Pocahon</u>	<u>tas</u>					
	Pocahontas Co SO	7,423	56	66	60	49
	Marlinton SP	0	327	448	267	447
	_	7,423	383	514	327	496
<u>Preston</u>						
	Preston Co SO	23,855	24	39	29	35
	Terra Alta PD	1,517	9	10	10	5
	Reedsville PD	534	7	7	7	2
	FIRE MARSHAL - PRESTON	0	1	1	1	1
	Kingwood SP	0	362	471	353	466
	_	25,906	403	528	400	509

COUNTY	AGENCY	Population	Incidents	Offenses	Victims	Offenders
<u>Putnam</u>						
	Putnam Co SO	43,108	1,955	2,365	1,759	2,363
	Hurricane PD	6,179	389	482	339	274
	Winfield PD	2,060	24	25	18	15
	Eleanor PD	1,541	1	1	1	1
	Poca PD	1,035	7	7	5	4
	DNR - 5 - Putnam	0	1	1	0	1
	Winfield SP	0	512	677	495	447
		53,923	2,889	3,558	2,617	3,105
<u>Raleigh</u>						
	Raleigh Co SO	59,361	2,677	3,472	2,789	3,464
	Beckley PD	16,774	2,908	4,639	3,583	4,639
	Mabscott PD	1,344	1	1	0	1
	Sophia PD	1,242	37	45	27	45
	FIRE MARSHAL - Raleigh	0	3	3	3	3
	tf Tri-Lateral Drug Network Team	0	53	56	0	56
	Beckley SP	0	754	1,038	796	651
	Turnpike - Raleigh	0	32	34	8	28
	BCI - Beckley	0	82	99	1	99
		78,721	6.547	9,387	7.207	8,986

COUNTY	AGENCY	Population	Incidents	Offenses	Victims	Offenders
Randolpl	<u>h</u>					
	Randolph Co SO	21,312	99	108	85	55
	Elkins PD	7,050	475	594	373	352
	FIRE MARSHAL - RANDOLPH	0	2	2	2	2
	Elkins SP	0	585	706	471	525
		28,362	1,161	1,410	931	934
<u>Ritchie</u>						
	Ritchie Co SO	7,540	110	144	118	59
	Harrisville PD	1,880	13	17	13	12
	Pennsboro PD	1,199	10	10	8	8
	Harrisville SP	0	292	342	209	339
	-	10,619	425	513	348	418
<u>Roane</u>						
	Roane Co SO	13,283	192	210	162	118
	Spencer PD	2,242	157	233	145	173
	Spencer SP	0	222	239	110	198
	-	15,525	571	682	417	489
Summers	<u>s</u>					
	Summers Co SO	10,735	134	160	130	111
	Hinton PD	2,622	165	190	142	181
	FIRE MARSHAL - SUMMERS	0	2	2	2	2
	Hinton SP	0	144	165	137	163
	-	13,357	445	517	411	457

COUNTY	AGENCY	Population	Incidents	Offenses	Victims	Offenders
<u>Taylor</u>						
	Taylor Co SO	10,882	18	18	15	5
	Grafton PD	5,372	69	80	46	66
	FIRE MARSHAL - Taylor	0	1	1	1	1
	Grafton SP	0	58	60	49	34
		16,254	146	159	111	106
<u>Tucker</u>						
	Tucker Co SO	5,393	52	53	43	30
	Parsons SP	0	118	150	97	84
		5,393	170	203	140	114
<u>Tyler</u>						
	Tyler Co SO	6,831	4	4	1	4
	Paden City PD	2,659	15	15	9	15
	Sistersville PD	1,479	13	13	11	4
		10,969	32	32	21	23
<u>Upshur</u>						
	Upshur Co SO	18,060	202	211	146	145
	Buckhannon PD	5,551	204	247	163	230
	Buckhannon SP	0	273	400	321	266
	BCI - Buckhannon	0	82	99	0	99
		23,611	761	957	630	740

COUNTY	AGENCY	Population	Incidents	Offenses	Victims	Offenders
<u>Wayne</u>						
	Wayne Co SO	30,517	287	290	263	128
	Ceredo PD	1,607	112	187	110	187
	Kenova PD	3,325	346	367	247	210
	Fort Gay PD	809	26	27	25	27
	FIRE MARSHAL - Wayne	0	2	2	1	2
	Wayne SP	0	859	1,038	802	604
		36,258	1,592	1,911	1,448	1,158
WEBSTE	<u>:R</u>					
	FIRE MARSHAL - WEBSTER	0	1	1	1	1
	Upperglade SP	0	246	320	221	267
			247	321	222	268
<u>Wetzel</u>						
	Paden City SP	0	141	163	129	125
	Hundred SP	0	76	83	66	58
			217	246	195	183
<u>Wirt</u>						
	Wirt Co SO	5,965	38	105	94	94
	Elizabeth SP	0	157	182	156	180
		5,965	195	287	250	274

COUNTY	AGENCY	Population	Incidents	Offenses	Victims	Offenders
Wood						
	Wood Co SO	40,791	1,088	1,672	1,297	1,112
	Parkersburg PD	31,562	3,147	3,936	2,862	2,464
	Vienna PD	10,667	534	696	357	689
	Williamstown PD	2,975	97	106	79	66
	DNR - 6 - Wood	0	2	2	0	2
	tf Parkersburg Vio Crime Narc	0	27	40	2	40
	Parkersburg SP	0	616	659	422	659
	-	85,995	5,511	7,111	5,019	5,032
Wyoming						
	Wyoming Co SO	20,197	254	254	232	26
	Oceana PD	1,445	285	300	171	235
	DNR - 4 - Wyoming	0	5	5	0	5
	FIRE MARSHAL - Wyoming	0	1	1	1	1
	Jesse SP	0	180	220	158	111
	_	21,642	725	780	562	378
MARION						
	TF3 RIVERS	0	31	38	0	38
	-		31	38	0	38
MONONG	ALIA					
	WV UNIVERSITY - POLICE	0	541	720	401	398
	_		541	720	401	398
	Grand Total:		90,532	120 492	92,363	101 200
	Grana rotal.		30,332	130,482	32,303	101,308

Number of Incidents, Offenses, Persons Victimized and Known Offenders (*Crimes Against Persons*)

2007

Offense Type	Number of Incidents	Number of Offenses	Number of Persons Victimized	Number of Known Offenders
CRIMES AGAINST PERSONS				
Murder and Nonnegligent Manslaughter	68	134	133	130
Aggravated Assault	3,026	4,914	4,715	4,799
Simple Assault	16,168	22,763	22,295	22,501
Intimidation	4,087	5,146	5,008	5,071
Kidnaping/Abduction	142	220	215	214
Forcible Rape	378	454	452	450
Forcible Sodomy	89	107	106	105
Sexual Assault With An Object	222	269	267	263
Forcible Fondling	524	621	615	606
Incest	19	22	21	22
Statutory Rape	85	105	105	105
Others	2	2	2	2

NOTES

<u>Number of Incidents</u>-Incidents involving more than one offense type are included in each appropriate category.

<u>Number of Offenses</u>-Includes attempts. One offense is counted for each victim of crimes against persons and each incident of crime against society. For crimes against property, one offense is counted for each distinct operation.

<u>Number of Persons Victimized</u>-Victims of more than one offense within an incident are counted in each appropriate category. Society is always the victim in crimes against society.

<u>Number of Known Offenders</u>-Known means at least one characteristic (age, sex or race) was reported. Offenders of more than offense type are included in each appropriate category.

Number of Incidents, Offenses, Persons Victimized and Known Offenders (Crimes Against Property)

	2007			Number
Offense Type	Number of Incidents	Number of Offenses	Number of Persons Victimized	of Known Offenders
CRIMES AGAINST PROPERTY				
Arson	472	598	449	429
Bribery	1	4	3	4
Burglary/Breaking & Entering	9,744	11,990	9,562	6,921
Counterfeiting/Forgery	2,228	2,943	1,700	2,469
Destruction/Damage/Vandalism of Property	15,983	20,182	16,070	12,765
Embezzlement	509	621	63	597
Extortion/Blackmail	9	10	10	10
False Pretenses/Swindle/Confidence Game	2,214	2,786	1,452	2,491
Credit Card/Automatic Teller Fraud	832	977	873	673
Impersonation	379	403	379	289
Welfare Fraud	7	15	5	14
Wire Fraud	37	38	22	36
Pocket-picking	39	40	40	25
Purse-snatching	101	110	109	65
Shoplifting	4,468	5,697	131	5,475
Theft From Building	2,376	2,807	2,015	2,005
Theft From Coin Operated Machine or Device	71	81	9	36
Theft From Motor Vehicle	5,560	6,463	5,994	2,639
Theft of Motor Vehicle Parts/Accessories	2,339	2,501	2,207	1,004
All Other Larceny	14,828	16,709	11,252	10,096
Motor Vehicle Theft	3,246	3,652	3,298	2,245
Robbery	814	1,356	1,142	1,143
Stolen Property Offenses	618	1,137	683	1,118

NOTES

<u>Number of Incidents</u>-Incidents involving more than one offense type are included in each appropriate category.

<u>Number of Offenses</u>-Includes attempts. One offense is counted for each victim of crimes against persons and each incident of crime against society. For crimes against property, one offense is counted for each distinct operation.

<u>Number of Persons Victimized</u>-Victims of more than one offense within an incident are counted in each appropriate category. Society is always the victim in crimes against society.

<u>Number of Known Offenders</u>-Known means at least one characteristic (age, sex or race) was reported. Offenders of more than offense type are included in each appropriate category.

Number of Incidents, Offenses, Persons Victimized and Known Offenders (*Crimes Against Society*)

	200	7		
Offense Type	Number of Incidents	Number of Offenses	Number of Persons Victimized	Number of Known Offenders
CRIMES AGAINST SOCIETY				
Drug/Narcotic Violations	9,246	11,377		11,324
Drug Equipment Violations	324	435		421
Operating/Promoting/Assisting Gambling	2	2		2
Pornography/Obscene Material	48	50		48
Prostitution	133	157		157
Assisting or Promoting Prostitution	73	146		142
Weapon Law Violations	934	1,135		1,108

NOTES

<u>Number of Incidents</u>-Incidents involving more than one offense type are included in each appropriate category.

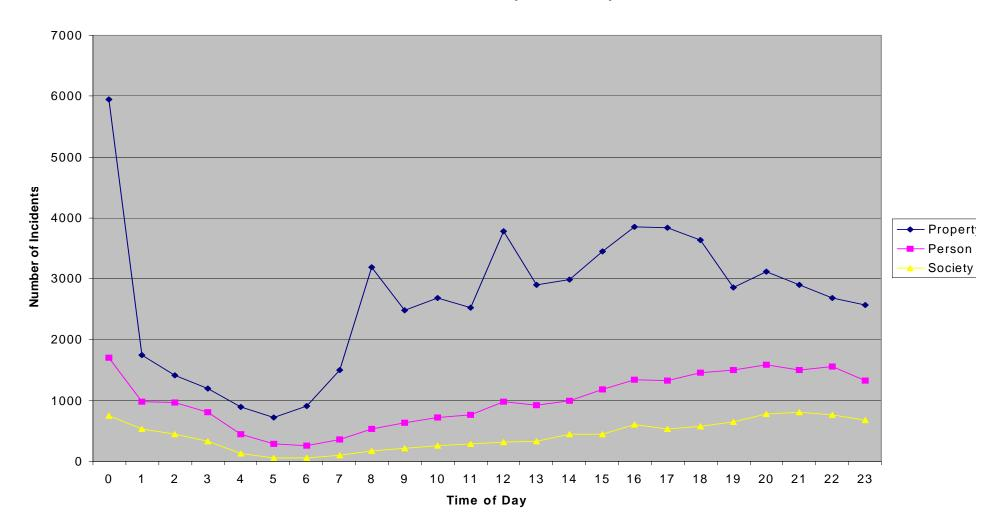
<u>Number of Offenses</u>-Includes attempts. One offense is counted for each victim of crimes against persons and each incident of crime against society. For crimes against property, one offense is counted for each distinct operation.

<u>Number of Persons Victimized</u>-Victims of more than one offense within an incident are counted in each appropriate category. Society is always the victim in crimes against society. <u>Number of Known Offenders</u>-Known means at least one characteristic (age, sex or race) was reported. Offenders of more than offense type are included in each appropriate category.

Incidents:

Criminal incidents can involve multiple offfenses, victims and offenders. Twenty four percent (24%) of all incidents involved crimes against persons, sixty six percent (66%) crimes against property and ten percent (10%) crimes against society. Fifty two percent (52%) of all crimes committed against persons, property and society for the year 2007 were committed between the hours of 15:00 and 0:00.

Number of Incidents by Time of Day 2007



Number of Incidents by Time of Day

2007

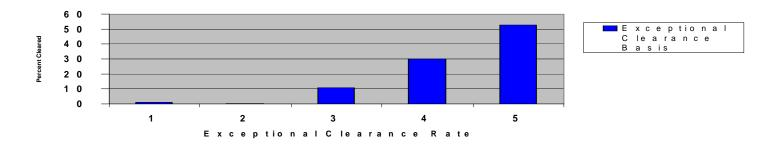
NOTE: An INCIDENT (or investigation) may involve more than one offense. This explains why totals vary in different reports. Times are listed in military time. Offenses that did not have a time reported were not included in this report.

	0.00:00	1.00:00	2.00:00	3.00:00	4.00:00	5.00:00	6.00:00	7.00:00	8.00:00	9.00:00	10.00:00	11.00:00	12.00:00	13.00:00	14.00:00	15.00:00	16.00:00	17.00:00	18.00:00	19.00:00	20.00:00	21.00:00	22.00:00	23.00:00	Others	Total
Aggravated Assault	219	151	150	122	/3	46	31	41	54	/3	79	65	90	85	123	129	162	151	1/8	191	192	189	200	185	96	3,081
All Other Larceny	1,173	266	202	153	135	109	179	342	725	626	684	684	1,007	724	789	903	927	890	830	622	663	544	443	452	1,071	15,143
Arson	56	32	21	26	27	13	12	8	11	6	9	15	19	14	10	12	10	13	21	15	21	24	27	27	29	478
Assisting or Promoting Prostitution	7	11	6	3	1	0	1	1	0	2	0	0	1	2	1	2	2	1	2	5	8	2	7	8	0	73
Bribery	0	0	0	0	0	0	0	0	0	0	0	0	0	0	1	0	0	0	0	0	0	0	0	0	0	1
Burglary/Breaking & Entering	783	267	222	207	185	149	215	305	493	389	391	348	517	387	367	487	554	613	604	398	450	403	366	319	574	9,993
Counterfeiting/Forgery	361	19	16	13	5	5	9	35	237	145	110	100	191	136	127	135	107	85	61	61	43	32	27	38	173	2,271
Credit Card/Automatic Teller Fraud	126	13	7	4	3	0	8	13	47	36	57	45	80	53	42	33	48	30	31	19	25	16	12	16	80	844
Destruction/Damage/Vandalism of Property	1,295	615	495	431	295	214	227	364	624	516	599	502	665	574	541	655	809	905	876	663	793	871	915	882	1,085	16,411
Drug Equipment Violations	27	16	11	10	5	2	1	3	13	8	6	9	11	8	12	12	17	10	12	23	15	24	21	21	32	329
Drug/Narcotic Violations	635	450	372	276	117	47	45	76	134	170	231	237	272	293	387	376	526	469	495	558	681	708	668	582	579	9,384
Embezzlement	84	6	4	4	0	3	4	10	46	20	25	21	52	22	25	24	35	12	17	12	17	13	10	9	65	540
Extortion/Blackmail	2	1	0	0	0	0	0	0	0	2	2	1	0	0	0	0	0	0	0	0	0	1	0	1	1	11
False Pretenses/Swindle/Confidence Game	412	11	10	10	6	4	17	24	214	135	121	96	203	125	112	114	119	92	53	41	43	28	22	26	281	2,319
Forcible Fondling	93	12	7	9	5	1	2	7	23	30	27	15	25	20	24	25	31	24	24	25	18	19	21	16	57	560
Forcible Rape	50	17	17	10	6	10	8	8	13	13	12	3	15	13	8	13	15	11	14	10	19	17	21	26	39	388
Forcible Sodomy	11	2	4	2	2	3	3	0	4	3	4	4	3	5	1	2	3	2	5	4	3	4	4	5	9	92
Impersonation	117	2	3	0	1	1	1	0	30	19	20	15	30	17	24	16	20	13	8	3	6	4	6	5	46	407
Incest	3	1	2	0	0	0	0	0	2	0	0	1	0	2	1	1	0	0	0	0	0	1	0	1	5	20
Intimidation	333	149	121	96	48	30	42	57	113	125	156	143	211	169	155	197	208	223	225	237	247	216	228	200	233	4,162
Justifiable Homicide	0	0	0	0	0	0	0	0	0	0	0	0	0	0	0	0	0	0	0	0	0	1	0	1	0	2
Kidnaping/Abduction	14	3	7	7	4	1	3	4	3	5	4	2	5	6	5	6	3	9	10	4	9	5	8	8	11	146
Motor Vehicle Theft	290	141	106	89	60	54	55	72	144	92	119	114	161	102	113	109	147	148	140	144	158	176	188	180	194	3,296
Murder and Nonnegligent Manslaughter	6	4	4	5	3	1	1	2	0	0	1	2	1	4	0	1	4	4	1	1	5	1	10	7	4	72
Negligent Manslaughter	0	0	1	0	0	0	0	0	0	0	0	0	0	0	2	0	0	0	0	0	0	0	0	0	0	3
Operating/Promoting/Assisting Gambling	0	0	0	0	0	0	0	0	0	0	0	0	0	0	0	0	0	0	2	0	0	0	0	0	0	2
Pocket-picking	3	1	1	0	0	0	0	0	0	0	2	1	5	3	5	0	4	2	3	3	2	0	1	2	1	39
Pornography/Obscene Material	8	1	1	0	0	0	1	1	5	2	1	2	2	1	4	4	4	1	0	2	4	2	1	3	6	56
Prostitution	6	3	2	2	0	0	0	2	2	3	2	0	0	2	0	5	9	9	12	14	16	19	12	13	0	133
Purse-snatching	5	1	0	3	0	0	1	1	2	0	6	6	4	9	6	9	13	3	7	3	7	8	7	0	0	101
Robbery	61	52	54	43	27	31	7	12	14	11	7	17	16	19	35	29	28	26	41	45	49	54	64	48	29	819
Sexual Assault With An Object	35	7	8	4	3	4	1	2	5	5	9	8	8	7	8	14	12	11	2	8	12	18	8	15	20	234
Shoplifting	84	68	58	45	26	28	18	24	36	60	123	169	243	281	321	417	449	392	380	352	304	224	107	95	226	4,530
Simple Assault	929	635	639	546	297	198	169	235	307	375	427	513	612	605	670	794	905	882	997	1,019	1,081	1,036	1,050	855	864	16,640
Statutory Rape	15	1	1	7	2	0	0	0	3	1	3	2	5	2	2	1	3	5	4	1	2	1	2	3	24	90
Stolen Property Offenses	58	21	23	16	14	5	4	11	29	25	15	26	41	33	26	29	26	29	31	34	26	26	28	23	17	616
Theft From Building	228	39	44	27	29	17	26	42	119	98	104	113	163	110	126	152	158	136	117	88	106	86	75	74	160	2,437
Theft From Coin Operated Machine or	8	4	2	0	2	2	0	0	2	3	3	2	3	1	3	2	3	5	4	3	2	2	6	8	3	73
Theft From Motor Vehicle	437	157	132	110	60	66	90	164	227	217	202	182	213	213	200	235	247	291	290	246	289	284	294	275	524	5,645
Theft of Motor Vehicle Parts/Accessories	353	32	16	13	20	21	40	68	182	77	89	70	168	77	105	84	153	153	128	104	117	101	92	89	40	2,392
Weapon Law Violations	74	57	53	37	10	5	9	13	26	28	16	34	27	30	45	47	45	41	48	43	60	60	52	54	42	956
Welfare Fraud	1	0	0	0	0	0	0	0	1	0	1	0	1	0	2	0	1	0	0	0	0	0	0	0	1	8
Wire Fraud	14	0	1	0	0	0	0	1	4	0	1	1	1	1	1	1	0	1	2	1	0	2	0	2	3	37
Total	8,416	3,268	2,823	2,330	1,471	1,070	1,236	1,948	3,894	3,320	3,668	3,568	5,071	4,155	4,429	5,075	5,807	5,692	5,675	5,002	5,493	5,222	5,003	4,574	6,624	104,834

OFFENSES BY EXCEPTIONAL CLEARANCE 2007

Law enforcement agencies recorded clearances in 31.8% of all the criminal incidents reported under WVIBRS. Incidents are cleared by arrest (28.1 of all incidents) or exceptional means (3.6% of all incidents) when some element beyond law enforcement precludes arrest, e.g. death of the offender. The most frequent basis for clearing incidents exceptionally was "victim refusing to cooperate".

Exceptional Clearance Basis, 2007



- 1. Death of Offender (1.0%)
- 2. Extradition Declined (0.3%)
- 3. Juvenile / No Custody (10.8%)
- 4. Prosecution Declined (30.0%)
- 5. Victim Refused to Cooperate (52.8%)

	Death of Offender	Extradition Denied	Juvenile/No Custody	Prosecution Declined	Victim Refused to Cooperate	Total
Aggravated Assault	6	0	23	70	84	183
All Other Larceny	1	1	19	82	173	276
Arson	1	0	3	2	3	9
Assisting or Promoting Prostitution	0	0	0	2	0	2
Burglary/Breaking & Entering	4	1	13	24	53	95
Counterfeiting/Forgery	0	0	1	24	58	83
Credit Card/Automatic Teller Fraud	0	0	0	7	9	16
Destruction/Damage/Vandalism of Property	2	2	80	92	165	341
Drug Equipment Violations	0	0	1	0	0	1
Drug/Narcotic Violations	7	0	28	51	1	87
Embezzlement	1	0	0	12	3	16
Extortion/Blackmail	0	0	1	2	0	3
False Pretenses/Swindle/Confidence Game	6	2	0	67	53	128
Forcible Fondling	0	0	6	40	16	62
Forcible Rape	0	0	1	13	15	29
Forcible Sodomy	0	0	2	5	1	8
Impersonation	0	0	0	9	5	14

	Death of Offender	Extradition Denied	Juvenile/No Custody	Prosecution Declined	Victim Refused to Cooperate	Total
Incest	0	0	0	3	0	3
Intimidation	1	1	28	134	263	427
Kidnaping/Abduction	0	0	0	9	3	12
Motor Vehicle Theft	0	0	16	30	69	115
Murder and Nonnegligent Manslaughter	2	0	0	1	0	3
Pocket-picking	0	0	0	1	1	2
Pornography/Obscene Material	0	0	1	5	2	8
Purse-snatching	0	0	0	0	1	1
Robbery	1	0	2	1	3	7
Sexual Assault With An Object	1	0	3	17	17	38
Shoplifting	1	0	20	6	16	43
Simple Assault	0	2	112	320	786	1,220
Statutory Rape	0	0	0	6	1	7
Stolen Property Offenses	0	0	0	3	1	4
Theft From Building	0	0	15	9	36	60
Theft From Coin Operated Machine or Device	0	0	0	1	0	1
Theft From Motor Vehicle	0	0	4	6	10	20
Theft of Motor Vehicle Parts/Accessories	0	0	1	4	5	10
Weapon Law Violations	1	0	4	5	3	13
Wire Fraud	0	0	0	1	2	3
Total	35	9	384	1,064	1,858	3,350

Offenses

NIBRS agencies report various information relating to each of the 46 offense classes in NIBRS. As stated earlier, there can be multiple types of crimes within an incident, and offense-specific data are recorded for each.

Of the 104,350 NIBRS offenses reported 24.3% were crimes against persons, 65.3% were crimes against property and 10.4% were crimes against society. Larceny/theft was the most frequently reported crime, accounting for 41% of the total. Assault offenses accounted for 22% of all the offenses and destruction/damage/vandalism of property for 16%.

Number and Percent of Offenses Completed and Attempted

2007

<u>CrimeAgainst</u>	<u>TOTAL</u>	% Completed	<u>% Attempted</u>
Crimes Against Property	68,130	98.5	1.5
Crimes Against Persons	25,323	99.8	0.2
Crimes Against Society	10,897	99.7	0.3
Grand Total:	104,350	99.7	0.3

NOTES:

If there were more than one occurrence of the same offense type within an incident and one was completed, all are considered "completed".

<u>Crimes Against Persons</u> are murder, assault offenses, Kidnaping and sex offenses (forcible and non-forcible).

<u>Crimes Against Property</u> are arson, bribery, burglary, counterfeiting/forgery, destruction/damage/vandalism, embezzlement, extortion/blackmail, fraud offenses, larceny-theft offenses, motor vehicle theft, robbery and stolen property offenses.

<u>Crimes Against Society</u> are drug /narcotic offenses, gambling offenses, pornography/obscene material, prostitution offenses and weapon law violations.

In 2007, the greatest percentage of the offenses, 44.7% occurred in/on residential properties. 19.8% occurred in/on commercial properties, 15.3% on highways/roads/alleys/streets, 7.8% in parking lots/garages, and 2.6% at schools/colleges. The remaining offenses were widely distributed among various locations. Crimes against persons and crimes against property were most frequently committed in residences and crimes against society on the streets and highways.

Percent Distribution of Location by Type of Crime

2007

<u>Locations</u>	Total	Crimes Against Persons	Crimes Against Property	Crimes Against Society
College/University	1.21%	0.79%	1.30 %	1.63%
Drug stores/Dr.'s Offices/Hospitals	1.21%	0.73%	1.46 %	0.81%
Food/Beverage/Lodging Facilities	3.77%	4.20%	3.81 %	2.50%
Government/Public Buildings	0.83%	1.28%	0.69 %	0.72%
Highway/Roads/Alleys	15.29%	13.67%	9.71 %	53.97%
Other Commercial Properties	2.45%	0.52%	3.52 %	0.25%
Other/Unknown	8.89%	5.42%	10.82 %	4.88%
Parking Lots/Garages	7.79%	4.40%	9.05 %	7.74%
Residences	44.72%	63.35%	41.37 %	22.38%
Retail Establishments	12.41%	3.16%	17.32 %	3.26%
School (other than College/University)	1.42%	2.49%	0.95 %	1.86%
Grand Total:	100.00%	100.00%	100.00%	100.00 %

NOTES:

If there were more than one occurrence of the same offense type within an incident and one was completed, all are considered "completed".

<u>Crimes Against Persons</u> are murder, assault offenses, Kidnaping and sex offenses (forcible and non-forcible).

<u>Crimes Against Property</u> are arson, bribery, burglary, counterfeiting/forgery,

destruction/damage/vandalism, embezzlement, extortion/blackmail, fraud offenses, larceny-theft offenses, motor vehicle theft, robbery and stolen property offenses.

<u>Crimes Against Society</u> are drug /narcotic offenses, gambling offenses, pornography/obscene material, prostitution offenses and weapon law violations.

Retail establishments include convenience store, department/discount store, gas/service station, grocery/supermarket, liquor store and specialty store.

Food/beverage/lodging facilities include bar/night club, hotel/motel and restaurant.

<u>Other commercial properties</u> include bank/savings and loan, commercial/office building and rental storage facility.

Government/public buildings include government/public building and jail/prison.

<u>Other/unknown</u> includes air/bus/train terminal, church/temple/synagogue, construction site, field/woods, lake/waterway and other/unknown.

Number of Offenses by Weapons, Selected Offenses

2007

Weapons Used

OFFENSES	Number of Offenses	Firearms	Dangerous Weapons	Personal Weapons	Unknown Weapons	Other Weapons	None
Aggravated Assault	3,173	693	1,037	926	120	293	104
Forcible Fondling	527	0	3	332	44	14	134
Forcible Rape	378	5	4	225	31	19	94
Oral or Anal Sexual Assault	89	2	5	43	5	3	31
Kidnaping/ Abduction	145	10	13	59	9	9	45
Murder	77	40	18	15	3	1	0
Robbery	837	289	142	282	39	32	53
Sexual Assault with an Object	224	0	13	146	6	5	54

Victims

In NIBRS, victims can be reported as persons, business, financial institutions, government, religious organizations or society as a whole. 72 of every 100 of the 110,447 reported crime victims were individuals (people). Following in terms of volume were businesses (16%), society/public (10%) and government (1%).

The victims of crimes against persons are always individuals, and society is always the victim in crimes against society. Victims of crimes against property can be any victim type except society. Persons (individuals), however, were the dominant victim types in all crimes against property except embezzlement and bribery.

Number of Victims by Type

		Business	Finiancial Instituation	Government	Individual	Law Enforcement	Other	Religious Organization	Society/Publi c	Unknown	Total
Crimes Against Persons	ASSAULT OFFENSES	0	0	0	26,336	6	0	0	0	0	26,342
	HOMICIDE OFFENSES	0	0	0	81	0	0	0	0	0	81
	KIDNAPING/ABDUCTION	0	0	0	167	0	0	0	0	0	167
	SEX OFFENSES, FORCIBLE	0	0	0	1,305	0	0	0	0	0	1,305

		Business	Finiancial Instituation	Government	Individual	Law Enforcement	Other	Religious Organization	Society/Publi c	Unknown	Total
Crimes Against Persons	SEX OFFENSES, NONFORCIBLE	0	0	0	113	0	0	0	0	0	113
	Total	0	0	0	28,002	6	0	0	0	0	28,008
Crimes Against Property	ARSON	83	0	18	395	0	3	5	0	9	513
, ,	BRIBERY	0	0	0	1	0	0	0	0	0	1
	BURGLARY/BREAKING & ENTERING	1,757	10	96	8,474	0	67	99	0	19	10,522
	COUNTERFEITING/FORGERY	795	108	93	1,484	0	11	3	0	5	2,499
	DESTRUCTION/DAMAGE/VANDALIS M OF PROPERTY	2,716	30	506	13,907	0	124	149	0	64	17,496
	EMBEZZLEMENT	476	1	12	60	0	6	0	0	1	556
	EXTORTION/BLACKMAIL	0	0	0	11	0	0	0	0	0	11
	FRAUD OFFENSES	1,145	43	63	2,514	0	12	3	0	9	3,789
	LARCENY/THEFT OFFENSES	10,452	12	305	20,244	0	69	85	0	42	31,209
	MOTOR VEHICLE THEFT	268	0	11	3,034	0	1	5	0	7	3,326

		Business	Finiancial Instituation	Government	Individual	Law Enforcement	Other	Religious Organization	Society/Publi c	Unknown	Total
Crimes Against Property	ROBBERY	159	5	0	782	0	0	0	0	0	946
riopony	STOLEN PROPERTY OFFENSES	148	0	50	448	0	5	0	0	16	667
	Total	17,999	209	1,154	51,354	0	298	349	0	172	71,535
Crimes Against Society	DRUG/NARCOTIC OFFENSES	0	0	0	0	0	0	0	9,693	0	9,693
Cociety	GAMBLING OFFENSES	0	0	0	0	0	0	0	2	0	2
	PORNOGRAPHY/OBSCENE MATERIAL	0	0	0	0	0	0	0	52	0	52
	PROSTITUTION OFFENSES	0	0	0	0	0	0	0	206	0	206
	WEAPON LAW VIOLATIONS	0	0	0	0	0	0	0	951	0	951
	Total	0	0	0	0	0	0	0	10,904	0	10,904
Total		17,999	209	1,154	79,356	6	298	349	10,904	172	110,447

NOTE

Victims of more than one offense type are included in each appropriate category.

According to NIBRS data reported, 24% of the persons victim ized in 2007 were targets of crimes against persons and 66% victims of crimes against property.

Among all persons reported victimized, 43.1% were males, 13.6% were under the age of 18 (juveniles) and 89.8% were white. And 47.0% of the victims were not injured, 4.5% received major injury and 48.0% received minor injury. Most persons were victimized in the localities in which they reside.

Number of Violent Crime Victims by Age, Sex and Race

			Female				Male						Unknow	n		Total
Age	Black	Other	Unknow	White	Total	Black	Other	Unknow	White	Total	Black	Other	Unknow	White	Total	
1-12	50	5	22	684	761	64	7	18	620	709	0	0	5	2	7	1,477
13-17	122	5	21	1,306	1,454	125	1	19	966	1,111	1	0	6	2	9	2,574
18-20	172	4	28	1,560	1,764	102	4	16	905	1,027	0	0	2	3	5	2,796
21-25	229	5	47	2,481	2,762	152	2	23	1,655	1,832	0	0	1	5	6	4,600
26-35	291	13	57	3,923	4,284	216	8	35	2,603	2,862	1	0	1	2	4	7,150
36-44	170	9	37	2,649	2,865	164	7	22	1,673	1,866	0	0	3	0	3	4,734
45-54	106	8	22	1,532	1,668	131	3	22	1,325	1,481	0	1	0	0	1	3,150
55-65	31	1	2	522	556	46	2	4	586	638	0	0	1	0	1	1,195

			Female			Male				Unknown				Total		
	Black	Other	Unknow	White	Total	Black	Other	Unknow	White	Total	Black	Other	Unknow	White	Total	
Over 65	6	2	5	220	233	14	1	1	199	215	0	0	4	0	4	452
Under 1	0	0	3	13	16	4	0	0	13	17	0	0	0	0	0	33
Unknown	21	1	74	320	416	36	1	90	964	1,091	0	0	94	4	98	1,605
Total	1,198	53	318	15,210	16,779	1,054	36	250	11,509	12,849	2	1	117	18	138	29,766

NOTE:

<u>Violent Crimes</u> are murder, forcible sex offenses, kidnaping/abduction, assault offenses and robbery.

Number of Persons Victimized by Offenses and Resident Status

2007

NOTE:

<u>A Resident</u> is a person who maintains his/her permanent legal residence in the locality or jurisdiction where the incident took place. Victims of more than offense are counted in each appropriate category.

		NonResident	Resident	Unknown	Total
Crimes Against	ASSAULT OFFENSES	3,176	21,691	391	25,258
Persons	HOMICIDE OFFENSES	21	68	4	93
	KIDNAPING/ABDUCTION	36	131	5	172
	SEX OFFENSES, FORCIBLE	188	999	10	1,197
	SEX OFFENSES, NONFORCIBLE	11	95	2	108
	Total	3,432	22,984	412	26,828
Crimes Against	ARSON	33	321	19	373
Property	BRIBERY	0	3	0	3
	BURGLARY/BREAKING & ENTERING	701	6,489	72	7,262
	COUNTERFEITING/FORGERY	327	1,030	17	1,374
	DESTRUCTION/DAMAGE/VANDALISM OF PROPERTY	2,143	10,897	178	13,218
	EMBEZZLEMENT	16	34	1	51
	EXTORTION/BLACKMAIL	3	7	0	10
	FRAUD OFFENSES	436	1,853	33	2,322
	LARCENY/THEFT OFFENSES	3,302	14,631	193	18,126
	MOTOR VEHICLE THEFT	418	2,206	32	2,656
	ROBBERY	156	443	12	611
	STOLEN PROPERTY OFFENSES	144	285	29	458
	Total	7,679	38,199	586	46,464
Total		11,111	61,183	998	73,292

PROPERTY

2007

Property

In NIBRS, property is reported as burned; counterfeited or forged; damaged/destroyed or vandalized; or stolen, embezzled, defrauded, etc. Law enforcement activity in relation to property is recorded as recovered (for property stolen) or seized (as in the case of proceeds from illegal gambling operation). The type of property involved, as well as its value, is recorded for each type of loss/activity.

The state's law enforcement agencies jointly reported \$94,691,943 in total property losses with \$78,643,288 (83.0%) stolen; \$1,106,729 (1.7%) counterfeited/forgery; \$9,321,507 (9.8%) damaged/destroyed or vandalized; and \$5,620,419 (5.9%) burned. Law enforcement agencies seized property valued at \$698,697 and recovered stolen property valued at \$11,548,886. These figures do not include seizures in connection with drug/narcotic violations.

By property type, the highest dollar losses due to thefts were recorded for motor vehicles, with automobiles composing the largest portion. Burning losses were highest for structures (dwellings, commercial buildings, etc.), and counterfeiting/forgery losses highest for negotiable instruments, such as bearer bonds or endorsed checks, money orders and traveler's checks. Among all types of property, motor vehicles resulted in the greatest dollar losses due to criminal activity.

Of the \$78,643,288 dollars worth of property that was stolen, embezzled, etc., the law enforcement departments reported recovering \$11,548,886 or 14.7%. The most successful recovery rate was for motor vehicles with \$19,831,810 stolen and \$8,682,220 (43.8%) recovered. In addition to the recovery of property, the agencies reported seizing money valued at \$346,788 and negotiable instruments at \$35,687.

Value of Property Loss Due to Criminal Action, Property Type

	Burned	Counterfeited/Forged	Destroyed/Damaged/ Vandalized	Stolen/Etc.	Total
Computer/Hardware /Software	\$0.00	\$2,083.00	\$38,802.00	\$2,197,029.00	\$2,237,914.00
Jewelry	\$0.00	\$0.00	\$8,570.00	\$3,935,744.00	\$3,944,314.00
Money	\$0.00	\$132,639.00	\$1,139.00	\$19,295,101.00	\$19,428,879.00
Motor Vehicle Parts or Accessories	\$51,460.00	\$176.00	\$1,983,523.00	\$1,350,725.00	\$3,385,884.00
Motor Vehicles	\$540,887.00	\$1.00	\$2,310,803.00	\$19,831,810.00	\$22,683,501.00
Negotiable Instruments	\$0.00	\$818,334.00	\$253.00	\$4,476,974.00	\$5,295,561.00
NonNegotiable Instruments	\$0.00	\$0.00	\$0.00	\$0.00	\$0.00
Other	\$419,839.00	\$153,496.00	\$3,426,130.00	\$17,706,430.00	\$21,705,895.00
Radios/TVs/VCR	\$0.00	\$0.00	\$79,673.00	\$1,850,937.00	\$1,930,610.00
Structures	\$4,601,683.00	\$0.00	\$1,413,798.00	\$67,106.00	\$6,082,587.00
Tools	\$6,550.00	\$0.00	\$58,816.00	\$7,931,432.00	\$7,996,798.00
Total	\$5,620,419.00	\$1,106,729.00	\$9,321,507.00	\$78,643,288.00	\$94,691,943.00

Value of Property Recovered or Seized by Law Enforcement Agencies, Property Type

	Recovered	Seized	Total
Computer/Hardware/Software	\$113,304.00	\$2,532.00	\$115,836.00
Jewelry	\$256,715.00	\$60.00	\$256,775.00
Money	\$133,797.00	\$212,991.00	\$346,788.00
Motor Vehicle Parts or Accessories	\$52,091.00	\$179.00	\$52,270.00
Motor Vehicles	\$8,666,718.00	\$15,504.00	\$8,682,222.00
Negotiable Instruments	\$26,603.00	\$9,084.00	\$35,687.00
NonNegotiable Instruments	\$0.00	\$0.00	\$0.00
Other	\$1,953,334.00	\$457,834.00	\$2,411,168.00
Radios/TVs/VCR	\$108,740.00	\$302.00	\$109,042.00
Structures	\$5,550.00	\$0.00	\$5,550.00
Tools	\$232,034.00	\$211.00	\$232,245.00

	Recovered	Seized	Total
Total	\$11,548,886.00	\$698,697.00	\$12,247,583.00

Offenders

WVIBR contributors are asked to supply information known about offenders even though no arrests have ever been made. The offender data, therefore, include information about arrestees, fugitives or even persons whose identities are not known but witnesses or victims have supplied characteristics such as approximate age, sex and/or race. In a single incident, one offender may victimize several persons, several victimize one person, or several offenders may victimize several people. According to the 2007 WVIBR data, the average number of known offenders ranged from 0.39 for theft of motor vehicle parts/accessories to 1.93 for assisting or promoting prostitution.

Number of Known Offenders per Incident

Offense Type	Number of Incidents	Number of Known Offenders	Average Number of Known Offenders
Murder and Nonnegligent Manslaughter	69	88	1.28
Aggravated Assault	3,026	3,463	1.14
Simple Assault	16,168	18,256	1.13
Intimidation	4,087	4,318	1.06
Kidnaping/Abduction	142	159	1.12
Forcible Rape	378	418	1.11
Forcible Sodomy	89	97	1.09
Sexual Assault With An Object	222	242	1.09
Forcible Fondling	525	540	1.03
Incest	19	19	1.00
Statutory Rape	85	95	1.12
Arson	472	382	0.81
Bribery	1	1	1.00
Burglary/Breaking & Entering	9,745	6,050	0.62
Counterfeiting/Forgery	2,229	2,123	0.95
Destruction/Damage/Vandalism of Property	15,988	10,569	0.66
Embezzlement	510	559	1.10
False Pretenses/Swindle/Confidence Game	2,218	2,226	1.00
Credit Card/Automatic Teller Fraud	833	618	0.74
Impersonation	380	278	0.73
Welfare Fraud	7	7	1.00
Wire Fraud	37	36	0.97
Pocket-picking	39	25	0.64

Offense Type	Number of Incidents	Number of Known Offenders	Average Number of Known Offenders
Purse-snatching	101	62	0.61
Shoplifting	4,468	5,140	1.15
Theft From Building	2,376	1,877	0.79
Theft From Coin Operated Machine or Device	71	32	0.45
Theft From Motor Vehicle	5,561	2,261	0.41
Theft of Motor Vehicle Parts/Accessories	2,340	912	0.39
All Other Larceny	14,831	9,527	0.64
Motor Vehicle Theft	3,246	2,119	0.65
Robbery	814	895	1.10
Stolen Property Offenses	618	850	1.38
Drug/Narcotic Violations	9,248	11,325	1.22
Drug Equipment Violations	324	421	1.30
Operating/Promoting/Assisting Gambling	2	2	1.00
Pornography/Obscene Material	48	48	1.00
Prostitution	133	157	1.18
Assisting or Promoting Prostitution	73	141	1.93
Weapon Law Violations	934	1,108	1.19
Others	10	11	1.10

NOTES:

<u>Number of Known Offenders per Incident</u> - Known means at least one characteristic (age, sex or race) of offender was reported.

<u>Number of Known Offenders</u> - Offenders of more than one offense are included in each appropriate

category.

Offender Race versus Victim Race, Violent Crime

2007

Offender Race, Percent

VICTIM'S RACE	White	Black	American Indian/ Alaskan Native	Asian/ Pacific Islander	Unknown Race	
Black	23.0	72.0	0.0	1.0	4.0	
Unknown Race	55.0	31.0	0.0	1.0	13.0	
White	72.0	20.0	0.0	0.0	7.0	
American Indian/ Alaskan Native	100.0	0.0	0.0	0.0	0.0	
Asian/ Pacific Islander	29.0	57.0	0.0	0.0	14.0	

NOTES

<u>Violent crimes</u> are murder, forcible sex offenses, assault offenses, kidnapping/abduction and robbery (a violent crime against property.)

The race of offenders victimizing more than one person is included in each appropriate category. Because of rounding percentages, this table may not add to 100.

Number of Persons Arrested: Types of Weapons Possessed, Offenses

		Club/Black-Jack/ Brass Knuckles	Firearm-Type Not Stated	Handgun	Lethal Cutting Instrument	Other Firearm	Rifle	Shotgun	Unarmed	Total
Crimes Against Persons	ASSAULT OFFENSES	44	20	96	210	5	33	43	10,967	11,418
	HOMICIDE OFFENSES	1	2	7	2	0	2	1	43	58
	KIDNAPING/ABDUCTION	0	0	1	0	0	0	0	66	67
	SEX OFFENSES, FORCIBLE	1	0	0	0	0	0	0	273	274
	SEX OFFENSES, NONFORCIBLE	0	0	0	0	0	0	0	46	46
	Total	46	22	104	212	5	35	44	11,395	11,863
Crimes Against Property	ARSON	0	0	1	3	0	0	0	94	98
	BRIBERY	0	0	0	0	0	0	0	1	1

		Club/Black-Jack/ Brass Knuckles	Firearm-Type Not Stated	Handgun	Lethal Cutting Instrument	Other Firearm	Rifle	Shotgun	Unarmed	Total
Crimes Against Property	BURGLARY/BREAKING & ENTERING	4	0	7	9	0	2	0	1,291	1,313
	COUNTERFEITING/FOR GERY	0	1	0	1	0	0	0	668	670
	DESTRUCTION/DAMAGE /VANDALISM OF PROPERTY	6	6	5	20	2	4	3	2,175	2,221
	EMBEZZLEMENT	0	0	0	0	0	0	0	191	191
	EXTORTION/BLACKMAIL	0	0	1	0	0	0	0	0	1
	FRAUD OFFENSES	1	0	0	2	0	1	0	777	781
	LARCENY/THEFT OFFENSES	1	5	7	38	6	9	2	5,854	5,922
	MOTOR VEHICLE THEFT	1	0	1	1	0	0	0	469	472
	ROBBERY	0	3	12	14	2	0	1	198	230
	STOLEN PROPERTY OFFENSES	0	2	19	5	0	0	1	541	568

		Club/Black-Jack/ Brass Knuckles	Firearm-Type Not Stated	Handgun	Lethal Cutting Instrument	Other Firearm	Rifle	Shotgun	Unarmed	Total
Crimes	Total	13	17	53	93	10	16	7	12,259	12,468
Crimes Against Society	DRUG/NARCOTIC OFFENSES	5	20	72	62	3	8	5	8,939	9,114
	GAMBLING OFFENSES	0	0	0	0	0	0	0	4	4
	PORNOGRAPHY/OBSCE NE MATERIAL	0	0	0	0	0	0	0	19	19
	PROSTITUTION OFFENSES	0	0	1	4	0	0	0	286	291
	WEAPON LAW VIOLATIONS	16	28	169	63	11	38	19	504	848
	Total	21	48	242	129	14	46	24	9,752	10,276
Total		80	87	399	434	29	97	75	33,406	34,607

Group "B" Arrestee Count and Offenses

Offense Description	Number of Arrests/Offense
Bad Checks	786
Curfew/Loitering/Vagrancy Violations	174
Disorderly Conduct	2,011
Driving Under The Influence	7,645
Drunkenness	6,228
Family Offenses (Nonviolent)	120
Liquor Law Violations	4,020
Peeping Tom	2
Runaway	104
Trespass of Real Property	866
All Other Offenses	17,942
Tota	I Group "B"Arrests 39,898

SECTION II JURISDICTIONAL REPORTING

The individual jurisdictional figures are shown in subsequent tables addressing cities, counties, universities and colleges and other law enforcement agencies. There are three sets of tables: one shows the number of incidents, offenses, victims and offenders recorded for each jurisdiction; the others, the age and sex of victims and of offenders for crimes against persons and property.

Due to the many factors than can affect the volume and type of crimes to vary from place to place, care must be exercised in making any comparisons among agencies. Population size is the only crime correlate used in this publication. While other factors are of equal concern, no attempt is made to relate them to the data presented in this document.

Age and Sex of Victims Known to Law Enforcement, Crimes Against Persons and Crimes Against Property

NOTE: 2007

See Appendix for list and definitions of offenses. Larceny includes Motor Vehicle Theft

			Crimes Against Persons						Crimes Against Property			
	V	ICTIMS	Assault Offenses	Forcible Sex Offenses	Murder	Other Crimes Against Persons	Total	Burglary/ B&E	Larceny	Other Crimes Against Property	Total	
Barbour County	Barbour Co SO	Adult Female	1	0	0	0	1	2	1	1	4	5
<u>oounty</u>		Adult Male	0	0	0	0	0	1	3	2	6	6
		Juvenile Female	1	0	0	0	1	0	0	0	0	1
		Total	2	0	0	0	2	3	4	3	10	12
	Belington PD	Adult Female	5	0	0	0	5	1	3	3	7	12
		Adult Male	3	0	0	0	3	1	1	3	5	8
		Juvenile Female	1	0	0	0	1	0	0	0	0	1
		Juvenile Male	0	1	0	0	1	0	0	0	0	1
		Total	9	1	0	0	10	2	4	6	12	22
	Philippi PD	Adult Female	21	0	0	0	21	6	11	4	21	42
		Adult Male	14	0	0	1	15	3	14	12	29	44
		Juvenile Female	6	2	0	0	8	0	1	0	1	9
		Juvenile Male	3	0	0	0	3	0	0	0	0	3
		Total	44	2	0	1	47	9	26	16	51	98
	Philippi SP	Adult Female	35	1	0	1	37	12	19	36	67	104

			Crimes Ag Persons	gainst				Crimes Ag Property	gainst			Total
			Assault Offenses	Forcible Sex Offenses	Murder	Other Crimes Against Persons	Total	Burglary/ B&E	Larceny	Other Crimes Against Property	Total	
<u>Barbour</u>	Philippi SP	Adult Male	33	1	0	0	34	14	33	32	79	113
County		Juvenile Female	5	6	0	0	11	0	0	0	0	11
		Juvenile Male	1	2	0	0	3	0	0	0	0	3
		Total	74	10	0	1	85	26	52	68	146	231
	Total	Total		13	0	2	144	40	86	93	219	363
Berkeley County	Berkeley Co SO		1	0	0	0	1	0	2	0	2	3
County		Adult Female	368	9	2	2	381	93	295	146	534	915
		Adult Male	283	2	0	1	286	131	371	137	639	925
		Juvenile Female	48	21	0	3	72	0	9	3	12	84
		Juvenile Male	38	0	1	0	39	2	10	4	16	55
		Total	738	32	3	6	779	226	687	290	1,203	1,982
	Martinsburg PD		0	0	0	0	0	1	0	0	1	1
		Adult Female	193	5	0	1	199	44	209	76	329	528
		Adult Male	116	0	1	0	117	45	202	70	317	434
		Juvenile Female	26	6	0	0	32	1	5	1	7	39
		Juvenile Male	24	2	0	0	26	2	7	1	10	36
		Total	359	13	1	1	374	93	423	148	664	1,038
	Martinsburg SP		0	0	0	0	0	0	3	0	3	3
		Adult Female	235	13	1	3	252	54	151	156	361	613
		Adult Male	163	1	1	1	166	78	191	180	449	615

			Crimes Ag Persons	jainst				Crimes Ag Property	gainst			Total
			Assault Offenses	Forcible Sex Offenses	Murder	Other Crimes Against Persons	Total	Burglary/ B&E	Larceny	Other Crimes Against Property	Total	
Berkeley	Martinsburg	Juvenile Female	20	7	0	4	31	3	3	3	9	40
County	SP	Juvenile Male	28	7	0	0	35	2	2	1	5	40
		Total	446	28	2	8	484	137	350	340	827	1,311
	Total	l	1,543	73	6	15	1,637	456	1,460	778	2,694	4,331
<u>Boone</u>	Boone Co SO	Adult Female	54	2	0	0	56	9	21	19	49	105
<u>County</u>	30	Adult Male	30	0	0	0	30	15	26	17	58	88
		Juvenile Female	7	10	0	0	17	0	0	0	0	17
		Juvenile Male	1	1	0	0	2	0	0	1	1	3
		Total	92	13	0	0	105	24	47	37	108	213
	Danville PD	Adult Female	0	0	0	0	0	1	1	2	4	4
		Adult Male	1	0	0	0	1	0	1	0	1	2
		Total	1	0	0	0	1	1	2	2	5	6
	Danville SP	Adult Female	94	0	0	0	94	27	76	50	153	247
		Adult Male	70	0	0	0	70	27	75	55	157	227
		Juvenile Female	8	2	0	0	10	0	2	0	2	12
		Juvenile Male	10	0	0	0	10	0	2	0	2	12
		Total	182	2	0	0	184	54	155	105	314	498
	Madison PD	Adult Female	25	0	0	1	26	3	10	10	23	49
		Adult Male	26	0	0	0	26	4	8	3	15	41
		Juvenile Female	4	0	0	0	4	0	1	1	2	6

			Crimes Ag Persons	ainst				Crimes Ag Property	gainst			Total
			Assault Offenses	Forcible Sex Offenses	Murder	Other Crimes Against Persons	Total	Burglary/ B&E	Larceny	Other Crimes Against Property	Total	
Boone County	Madison PD	Juvenile Male	2	0	0	0	2	0	2	0	2	4
County		Total	57	0	0	1	58	7	21	14	42	100
	Whitesville SP	Adult Female	16	0	0	0	16	3	9	11	23	39
	O.	Adult Male	16	0	0	0	16	12	22	16	50	66
		Juvenile Female	1	1	0	0	2	0	0	0	0	2
		Juvenile Male	1	0	0	0	1	0	0	0	0	1
		Total	34	1	0	0	35	15	31	27	73	108
	Total		366	16	0	1	383	101	256	185	542	925
Braxton County	Braxton Co SO	Adult Female	15	1	0	0	16	3	7	11	21	37
<u> </u>		Adult Male	15	0	0	0	15	11	11	7	29	44
		Juvenile Male	2	0	0	0	2	0	1	0	1	3
		Total	32	1	0	0	33	14	19	18	51	84
	Sutton SP	Adult Female	27	2	0	1	30	4	20	27	51	81
		Adult Male	34	0	0	0	34	11	32	29	72	106
		Juvenile Female	3	4	0	2	9	0	0	1	1	10
		Juvenile Male	4	1	0	0	5	0	1	1	2	7
		Total	68	7	0	3	78	15	53	58	126	204
	Total		100	8	0	3	111	29	72	76	177	288
Brooke County	Brooke Co SO		2	0	0	0	2	1	1	0	2	4
344		Adult Female	36	0	1	0	37	5	16	24	45	82

			Crimes Ag Persons	ainst				Crimes Ag Property	gainst			Total
			Assault Offenses	Forcible Sex Offenses	Murder	Other Crimes Against Persons	Total	Burglary/ B&E	Larceny	Other Crimes Against Property	Total	
Brooke County	Brooke Co SO	Adult Male	20	0	0	0	20	14	27	32	73	93
<u>oounty</u>		Juvenile Female	2	2	0	2	6	0	1	0	1	7
		Juvenile Male	9	0	0	0	9	0	0	3	3	12
		Total	69	2	1	2	74	20	45	59	124	198
	Follansbee PD	Adult Female	11	0	0	1	12	5	5	7	17	29
		Adult Male	8	0	0	0	8	4	7	8	19	27
		Juvenile Female	3	0	0	0	3	0	0	0	0	3
		Juvenile Male	3	0	0	0	3	0	0	0	0	3
		Total	25	0	0	1	26	9	12	15	36	62
	Wellsburg PD	Adult Male	0	0	0	0	0	1	1	0	2	2
		Total	0	0	0	0	0	1	1	0	2	2
	Wellsburg SP	Adult Female	4	0	0	0	4	0	2	5	7	11
		Adult Male	1	0	0	1	2	1	4	8	13	15
		Juvenile Female	0	3	0	0	3	0	0	0	0	3
		Juvenile Male	1	0	0	0	1	1	0	0	1	2
		Total	6	3	0	1	10	2	6	13	21	31
	Total		100	5	1	4	110	32	64	87	183	293
<u>Cabell</u> <u>County</u>	Barboursvill e PD	Adult Female	31	0	0	0	31	10	43	33	86	117
322	3.2	Adult Male	28	0	0	0	28	11	32	31	74	102
		Juvenile Female	2	1	0	1	4	0	1	1	2	6

			Crimes Ag Persons	jainst				Crimes Ag Property	gainst			Total
			Assault Offenses	Forcible Sex Offenses	Murder	Other Crimes Against Persons	Total	Burglary/ B&E	Larceny	Other Crimes Against Property	Total	
<u>Cabell</u>	Barboursvill e PD	Juvenile Male	4	0	0	0	4	0	0	0	0	4
County	e PD	Total	65	1	0	1	67	21	76	65	162	229
	Cabell CO SO		1	0	0	0	1	1	0	0	1	2
		Adult Female	198	9	0	1	208	90	198	220	508	716
		Adult Male	145	0	0	1	146	106	228	211	545	691
		Juvenile Female	19	5	0	1	25	3	6	7	16	41
		Juvenile Male	25	0	0	0	25	1	5	3	9	34
		Total	388	14	0	3	405	201	437	441	1,079	1,484
	Huntington PD		0	0	0	0	0	0	0	1	1	1
		Adult Female	491	50	1	6	548	383	870	480	1,733	2,281
		Adult Male	397	2	2	0	401	512	925	539	1,976	2,377
		Juvenile Female	59	21	0	1	81	3	7	3	13	94
		Juvenile Male	60	6	0	0	66	1	15	11	27	93
		Total	1,007	79	3	7	1,096	899	1,817	1,034	3,750	4,846
	Huntington SP	Adult Female	138	2	0	0	140	55	162	99	316	456
		Adult Male	82	1	1	0	84	42	191	90	323	407
		Juvenile Female	11	14	0	3	28	1	1	1	3	31
		Juvenile Male	8	5	0	0	13	0	1	0	1	14
		Total	239	22	1	3	265	98	355	190	643	908
	Marshall	Adult Female	22	0	0	0	22	0	25	15	40	62

			Crimes Ag Persons	ainst				Crimes Ag Property	ainst			Total
			Assault Offenses	Forcible Sex Offenses	Murder	Other Crimes Against Persons	Total	Burglary/ B&E	Larceny	Other Crimes Against Property	Total	
<u>Cabell</u> <u>County</u>	Marshall Univ Police	Adult Male	13	0	0	0	13	8	57	31	96	109
County	Offiv Folice	Juvenile Female	1	0	0	0	1	0	2	0	2	3
		Juvenile Male	0	0	0	0	0	0	1	0	1	1
		Total	36	0	0	0	36	8	85	46	139	175
	Milton PD	Adult Female	9	0	0	0	9	4	9	0	13	22
		Adult Male	11	0	0	0	11	8	16	2	26	37
		Juvenile Female	3	1	0	1	5	0	0	0	0	5
		Total	23	1	0	1	25	12	25	2	39	64
	Total		1,758	117	4	15	1,894	1,239	2,795	1,778	5,812	7,706
<u>Calhoun</u> <u>County</u>	FIRE MARSHAL -	Adult Female	0	0	0	0	0	0	0	1	1	1
	Calhoun	Total	0	0	0	0	0	0	0	1	1	1
	Grantsville SP	Adult Female	34	1	0	0	35	4	15	26	45	80
		Adult Male	31	0	0	0	31	12	34	31	77	108
		Juvenile Female	3	4	0	0	7	0	0	0	0	7
		Juvenile Male	6	1	0	0	7	0	0	0	0	7
		Total	74	6	0	0	80	16	49	57	122	202
	Total		74	6	0	0	80	16	49	58	123	203
Clay County	Clay SP	Adult Female	28	1	0	0	29	5	23	21	49	78
		Adult Male	23	0	0	0	23	17	20	40	77	100
		Juvenile Female	3	3	0	0	6	0	1	0	1	7

			Crimes Ag Persons	ainst				Crimes Ag Property	gainst			Total
			Assault Offenses	Forcible Sex Offenses	Murder	Other Crimes Against Persons	Total	Burglary/ B&E	Larceny	Other Crimes Against Property	Total	
<u>Clay</u>	Clay SP	Juvenile Male	2	0	0	0	2	0	2	0	2	4
County		Total	56	4	0	0	60	22	46	61	129	189
	Total		56	4	0	0	60	22	46	61	129	189
<u>Doddridge</u> <u>County</u>	Doddridge Co SO	Adult Female	10	0	0	0	10	0	1	1	2	12
County	0000	Adult Male	4	0	0	0	4	0	3	0	3	7
		Juvenile Female	0	1	0	0	1	0	0	0	0	1
		Juvenile Male	1	0	0	0	1	0	1	0	1	2
		Total	15	1	0	0	16	0	5	1	6	22
	West Union PD	Adult Female	5	0	0	0	5	1	1	0	2	7
		Adult Male	1	0	0	0	1	0	2	0	2	3
		Juvenile Male	1	0	0	0	1	0	0	0	0	1
		Total	7	0	0	0	7	1	3	0	4	11
	West Union SP	Adult Female	8	0	0	0	8	2	1	7	10	18
		Adult Male	6	1	0	0	7	7	5	6	18	25
		Juvenile Female	0	2	0	0	2	0	0	0	0	2
		Juvenile Male	1	0	0	0	1	0	0	0	0	1
		Total	15	3	0	0	18	9	6	13	28	46
	Total		37	4	0	0	41	10	14	14	38	79
<u>Fayette</u> <u>County</u>	Ansted PD	Adult Female	1	0	0	0	1	2	1	0	3	4
3200		Adult Male	1	0	0	0	1	0	0	1	1	2

			Crimes Ag Persons	ainst				Crimes Ag Property	gainst			Total
			Assault Offenses	Forcible Sex Offenses	Murder	Other Crimes Against Persons	Total	Burglary/ B&E	Larceny	Other Crimes Against Property	Total	
Fayette County	Ansted PD	Juvenile Female	0	1	0	0	1	0	0	0	0	1
<u>sounty</u>		Total	2	1	0	0	3	2	1	1	4	7
	Fayette Co SO	Adult Female	151	4	0	0	155	48	65	72	185	340
		Adult Male	96	0	3	0	99	79	118	95	292	391
		Juvenile Female	10	15	0	0	25	0	0	0	0	25
		Juvenile Male	16	3	0	1	20	1	2	2	5	25
		Total	273	22	3	1	299	128	185	169	482	781
	Fayetteville PD	Adult Female	2	0	0	0	2	1	11	7	19	21
		Adult Male	6	0	0	0	6	3	14	6	23	29
		Juvenile Female	0	1	0	0	1	0	1	0	1	2
		Juvenile Male	1	0	0	0	1	0	0	0	0	1
		Total	9	1	0	0	10	4	26	13	43	53
	Gauley Bridge PD	Adult Female	2	0	0	0	2	1	1	0	2	4
		Adult Male	2	0	0	0	2	0	2	2	4	6
		Total	4	0	0	0	4	1	3	2	6	10
	Gauley Bridge SP	Adult Female	11	0	0	0	11	4	6	8	18	29
		Adult Male	4	0	0	0	4	6	20	11	37	41
		Juvenile Female	1	0	0	0	1	0	0	0	0	1
		Juvenile Male	1	1	0	0	2	0	0	0	0	2
		Total	17	1	0	0	18	10	26	19	55	73

			Crimes Ag Persons	gainst				Crimes Ag Property	gainst			Total
			Assault Offenses	Forcible Sex Offenses	Murder	Other Crimes Against Persons	Total	Burglary/ B&E	Larceny	Other Crimes Against Property	Total	
<u>Fayette</u> <u>County</u>	Montgomer y PD	Adult Female	9	0	0	0	9	3	9	15	27	36
County	уРО	Adult Male	8	0	0	0	8	6	12	7	25	33
		Total	17	0	0	0	17	9	21	22	52	69
	Oak Hill SP	Adult Female	40	1	0	0	41	15	30	16	61	102
		Adult Male	24	0	1	0	25	29	55	37	121	146
		Juvenile Female	0	6	0	1	7	1	1	1	3	10
		Juvenile Male	2	3	0	0	5	0	1	0	1	6
		Total	66	10	1	1	78	45	87	54	186	264
	WVU Tech-Securi	Adult Female	14	1	0	0	15	1	4	1	6	21
	ty	Adult Male	7	0	0	0	7	23	13	2	38	45
		Juvenile Female	5	0	0	0	5	0	0	0	0	5
		Total	26	1	0	0	27	24	17	3	44	71
	Total		414	36	4	2	456	223	366	283	872	1,328
Gilmer County	Gilmer Co SO	Adult Female	1	0	0	0	1	0	1	4	5	6
<u> </u>		Adult Male	3	0	0	0	3	0	5	6	11	14
		Total	4	0	0	0	4	0	6	10	16	20
	Glenville PD	Adult Female	6	0	0	0	6	2	2	3	7	13
		Adult Male	5	0	0	0	5	1	2	1	4	9
		Juvenile Female	1	0	0	0	1	0	0	0	0	1
		Juvenile Male	1	0	0	0	1	0	0	0	0	1

			Crimes Ag Persons	ainst				Crimes Ag Property	gainst			Total
			Assault Offenses	Forcible Sex Offenses	Murder	Other Crimes Against Persons	Total	Burglary/ B&E	Larceny	Other Crimes Against Property	Total	
Gilmer County	Glenville	Total	13	0	0	0	13	3	4	4	11	24
Sounty	Glenville SP	Adult Female	14	0	0	0	14	2	9	12	23	37
		Adult Male	16	0	0	0	16	8	10	10	28	44
		Juvenile Female	1	2	0	0	3	0	0	0	0	3
		Juvenile Male	1	0	0	0	1	0	0	0	0	1
		Total	32	2	0	0	34	10	19	22	51	85
	Glenville State	Adult Female	0	0	0	0	0	1	4	1	6	6
	College	Adult Male	0	0	0	0	0	7	9	0	16	16
		Total	0	0	0	0	0	8	13	1	22	22
	Total		49	2	0	0	51	21	42	37	100	151
Grant County	Grant Co SO	Adult Female	24	0	0	1	25	3	4	10	17	42
		Adult Male	5	0	0	0	5	2	10	10	22	27
		Juvenile Female	0	0	0	1	1	0	0	0	0	1
		Juvenile Male	1	1	0	0	2	0	0	0	0	2
		Total	30	1	0	2	33	5	14	20	39	72
	Petersburg SP	Adult Female	28	2	0	0	30	3	5	14	22	52
		Adult Male	11	0	0	0	11	5	11	16	32	43
	J	Juvenile Female	1	4	0	0	5	0	0	0	0	5
		Juvenile Male	0	1	0	0	1	0	0	0	0	1
		Total	40	7	0	0	47	8	16	30	54	101

			Crimes Ag Persons	ainst				Crimes Ag Property	gainst			Total
			Assault Offenses	Forcible Sex Offenses	Murder	Other Crimes Against Persons	Total	Burglary/ B&E	Larceny	Other Crimes Against Property	Total	
Grant	Total		70	8	0	2	80	13	30	50	93	173
<u>Greenbrier</u> <u>County</u>	Greenbrier Co SO	Adult Female	32	1	0	1	34	14	29	19	62	96
<u>sounty</u>		Adult Male	24	0	2	0	26	21	31	23	75	101
		Juvenile Female	3	1	0	1	5	2	4	0	6	11
		Juvenile Male	2	1	0	1	4	0	1	0	1	5
		Total	61	3	2	3	69	37	65	42	144	213
	Lewisburg PD	Adult Female	4	0	0	0	4	1	0	1	2	6
		Adult Male	2	0	0	0	2	0	1	0	1	3
		Total	6	0	0	0	6	1	1	1	3	9
	Lewisburg SP		0	0	0	0	0	0	0	1	1	1
		Adult Female	34	2	0	0	36	13	32	18	63	99
		Adult Male	11	0	0	0	11	11	27	18	56	67
		Juvenile Female	2	4	0	1	7	0	0	0	0	7
		Juvenile Male	14	1	0	0	15	0	0	0	0	15
		Total	61	7	0	1	69	24	59	37	120	189
	Rainelle SP	Adult Female	7	0	0	0	7	11	17	6	34	41
		Adult Male	4	0	0	0	4	11	30	11	52	56
		Juvenile Female	1	1	0	0	2	0	0	0	0	2
		Total	12	1	0	0	13	22	47	17	86	99
	Ronceverte	Adult Female	9	1	0	0	10	10	16	16	42	52

			Crimes Ag Persons	ainst				Crimes Ag Property	gainst			Total
			Assault Offenses	Forcible Sex Offenses	Murder	Other Crimes Against Persons	Total	Burglary/ B&E	Larceny	Other Crimes Against Property	Total	
Greenbrier County	Ronceverte PD	Adult Male	10	0	0	0	10	5	10	7	22	32
County		Juvenile Female	3	0	0	0	3	0	0	0	0	3
		Juvenile Male	4	0	0	0	4	0	0	0	0	4
		Total	26	1	0	0	27	15	26	23	64	91
	White Sulphur	Adult Female	3	0	0	0	3	0	0	0	0	3
	Springs PD	Adult Male	3	0	0	0	3	0	0	1	1	4
		Total	6	0	0	0	6	0	0	1	1	7
	Total		172	12	2	4	190	99	198	121	418	608
<u>Hampshire</u> County	Capon Bridge PD	Adult Male	1	0	0	0	1	0	0	1	1	2
		Total	1	0	0	0	1	0	0	1	1	2
	Hampshire Co SO		1	0	0	0	1	0	0	1	1	2
		Adult Female	55	1	0	0	56	13	35	31	79	135
		Adult Male	66	0	0	0	66	29	63	48	140	206
		Juvenile Female	3	1	0	0	4	0	1	0	1	5
		Juvenile Male	6	1	0	0	7	0	2	0	2	9
		Total	131	3	0	0	134	42	101	80	223	357
	Romney PD	Adult Female	10	0	0	0	10	2	0	1	3	13
		Adult Male	5	1	0	0	6	0	0	8	8	14
		Juvenile Female	1	0	0	0	1	0	1	0	1	2
		Total	16	1	0	0	17	2	1	9	12	29

			Crimes Ag Persons	jainst				Crimes Ag Property	jainst			Total
			Assault Offenses	Forcible Sex Offenses	Murder	Other Crimes Against Persons	Total	Burglary/ B&E	Larceny	Other Crimes Against Property	Total	
Hampshire County	Romney SP	Adult Female	89	2	0	1	92	17	34	37	88	180
County		Adult Male	95	1	0	0	96	37	52	53	142	238
		Juvenile Female	10	9	0	1	20	1	0	1	2	22
		Juvenile Male	12	1	0	0	13	0	0	1	1	14
		Total	206	13	0	2	221	55	86	92	233	454
	Total		354	17	0	2	373	99	188	182	469	842
Hancock County	Chester PD	Adult Female	12	0	0	0	12	0	1	2	3	15
County		Adult Male	4	0	0	0	4	1	0	2	3	7
		Juvenile Male	1	0	0	0	1	0	0	0	0	1
		Total	17	0	0	0	17	1	1	4	6	23
	Hancock Co SO	Adult Female	41	0	0	0	41	3	6	5	14	55
		Adult Male	24	0	0	0	24	2	9	8	19	43
		Juvenile Female	1	0	0	0	1	0	0	0	0	1
		Juvenile Male	10	0	0	0	10	0	0	0	0	10
		Total	76	0	0	0	76	5	15	13	33	109
	New Cumberland	Adult Female	1	0	0	0	1	0	0	0	0	1
	PD	Adult Male	1	0	0	0	1	0	0	0	0	1
		Total	2	0	0	0	2	0	0	0	0	2
	New Cumberland	Adult Female	2	0	0	0	2	1	3	8	12	14
	SP	Adult Male	3	0	0	0	3	1	11	9	21	24

			Crimes Ag Persons	ainst				Crimes Ag Property	gainst			Total
			Assault Offenses	Forcible Sex Offenses	Murder	Other Crimes Against Persons	Total	Burglary/ B&E	Larceny	Other Crimes Against Property	Total	
Hancock County	New Cumberland	Juvenile Female	0	4	0	0	4	0	0	0	0	4
County	SP	Total	5	4	0	0	9	2	14	17	33	42
	Weirton PD		2	0	0	0	2	0	0	0	0	2
		Adult Female	117	4	0	0	121	21	44	63	128	249
		Adult Male	59	0	0	0	59	17	58	72	147	206
		Juvenile Female	17	0	0	4	21	1	2	0	3	24
		Juvenile Male	15	0	0	0	15	0	1	2	3	18
		Total	210	4	0	4	218	39	105	137	281	499
	Total		310	8	0	4	322	47	135	171	353	675
<u>Hardy</u> <u>County</u>	Hardy Co SO	Adult Female	21	0	0	0	21	5	16	10	31	52
		Adult Male	14	0	0	0	14	5	22	14	41	55
		Juvenile Female	1	0	0	1	2	0	0	0	0	2
		Total	36	0	0	1	37	10	38	24	72	109
	Moorefield PD	Adult Female	29	1	0	0	30	4	14	19	37	67
		Adult Male	20	0	0	0	20	4	13	15	32	52
		Juvenile Female	2	0	0	0	2	0	0	1	1	3
		Juvenile Male	3	0	0	0	3	0	1	0	1	4
		Total	54	1	0	0	55	8	28	35	71	126
	Moorefield SP	Adult Female	45	2	1	0	48	8	15	30	53	101
		Adult Male	31	1	3	0	35	10	23	28	61	96

			Crimes Against Persons Crimes Against Property									Total
			Assault Offenses	Forcible Sex Offenses	Murder	Other Crimes Against Persons	Total	Burglary/ B&E	Larceny	Other Crimes Against Property	Total	
Hardy County	Moorefield SP	Juvenile Female	9	4	1	0	14	0	0	0	0	14
County	OI .	Juvenile Male	12	0	0	0	12	0	0	1	1	13
		Total	97	7	5	0	109	18	38	59	115	224
	Wardensvill e PD	Adult Female	3	0	0	0	3	0	0	0	0	3
		Adult Male	2	0	0	0	2	0	0	1	1	3
		Total	5	0	0	0	5	0	0	1	1	6
	Total		192	8	5	1	206	36	104	119	259	465
<u>Harrison</u> <u>County</u>	Bridgeport PD		0	0	0	0	0	0	1	0	1	1
<u>oounty</u>		Adult Female	31	0	0	1	32	9	42	45	96	128
		Adult Male	29	0	0	0	29	7	43	37	87	116
		Juvenile Female	5	3	0	0	8	0	0	1	1	9
		Juvenile Male	11	1	0	0	12	0	3	2	5	17
		Total	76	4	0	1	81	16	89	85	190	271
	Bridgeport SP		2	0	0	0	2	0	0	0	0	2
		Adult Female	74	2	0	0	76	14	30	64	108	184
		Adult Male	42	0	1	0	43	21	74	49	144	187
		Juvenile Female	10	12	0	0	22	0	0	1	1	23
		Juvenile Male	12	1	0	0	13	2	2	0	4	17
		Total	140	15	1	0	156	37	106	114	257	413
	Clarksburg	Adult Female	228	11	0	0	239	58	197	220	475	714

			Crimes Ag Persons	ainst				Crimes Ag Property	Crimes Against Property			
			Assault Offenses	Forcible Sex Offenses	Murder	Other Crimes Against Persons	Total	Burglary/ B&E	Larceny	Other Crimes Against Property	Total	
Harrison County	Clarksburg	Adult Male	183	0	0	0	183	60	188	216	464	647
County		Juvenile Female	34	24	0	0	58	0	6	1	7	65
		Juvenile Male	53	5	0	1	59	0	9	2	11	70
		Total	498	40	0	1	539	118	400	439	957	1,496
	FIRE MARSHAL -	Adult Male	0	0	0	0	0	0	0	1	1	1
	Harrison	Total	0	0	0	0	0	0	0	1	1	1
	Harrison Co SO		1	0	0	0	1	0	0	1	1	2
		Adult Female	153	5	1	0	159	45	121	121	287	446
		Adult Male	108	0	3	0	111	55	150	92	297	408
		Juvenile Female	17	14	0	0	31	2	0	1	3	34
		Juvenile Male	15	5	0	0	20	1	4	0	5	25
		Total	294	24	4	0	322	103	275	215	593	915
	Nutter Fort PD	Adult Female	5	0	0	0	5	1	5	2	8	13
		Adult Male	3	0	0	0	3	4	8	9	21	24
		Juvenile Female	1	0	0	0	1	0	0	0	0	1
		Total	9	0	0	0	9	5	13	11	29	38
	Shinnston PD	Adult Female	20	0	0	0	20	0	9	3	12	32
		Adult Male	12	0	0	0	12	2	8	12	22	34
		Juvenile Female	3	1	0	0	4	0	0	1	1	5
		Juvenile Male	5	0	0	0	5	0	0	0	0	5

			Crimes Ag Persons	gainst				Crimes Ag Property	gainst			Total
			Assault Offenses	Forcible Sex Offenses	Murder	Other Crimes Against Persons	Total	Burglary/ B&E	Larceny	Other Crimes Against Property	Total	
<u>Harrison</u> County	Shinnston	Total	40	1	0	0	41	2	17	16	35	76
County	Stonewood PD	Adult Female	1	0	0	0	1	0	3	1	4	5
	FD	Adult Male	1	0	0	0	1	2	3	1	6	7
		Juvenile Female	1	0	0	0	1	0	0	0	0	1
		Total	3	0	0	0	3	2	6	2	10	13
	tf Harrison Co Drug &	Adult Male	0	0	1	0	1	0	0	0	0	1
	Vio Crime	Total	0	0	1	0	1	0	0	0	0	1
	Total		1,060	84	6	2	1,152	283	906	883	2,072	3,224
Jackson County	FIRE MARSHAL -	Adult Female	0	0	0	0	0	0	0	1	1	1
	Jackson	Total	0	0	0	0	0	0	0	1	1	1
	Jackson Co SO	Adult Female	16	0	2	1	19	0	13	0	13	32
		Adult Male	11	0	0	0	11	3	20	1	24	35
		Juvenile Female	1	0	0	2	3	0	2	0	2	5
		Juvenile Male	2	0	0	0	2	0	0	0	0	2
		Total	30	0	2	3	35	3	35	1	39	74
	Ravenswoo d PD	Adult Female	11	0	0	0	11	5	2	2	9	20
		Adult Male	4	0	0	0	4	1	4	2	7	11
		Juvenile Female	2	0	0	0	2	0	0	0	0	2
		Juvenile Male	2	0	0	0	2	0	1	0	1	3
		Total	19	0	0	0	19	6	7	4	17	36

	Crimes Against Persons Accounts Fourible Mundar Other Total								Crimes Against Property				
			Assault Offenses	Forcible Sex Offenses	Murder	Other Crimes Against Persons	Total	Burglary/ B&E	Larceny	Other Crimes Against Property	Total		
<u>Jackson</u>	Ripley PD	Adult Female	25	1	1	1	28	1	16	8	25	53	
County		Adult Male	28	0	0	0	28	0	12	14	26	54	
		Juvenile Female	3	3	0	0	6	0	0	0	0	6	
		Juvenile Male	2	0	0	0	2	0	0	0	0	2	
		Total	58	4	1	1	64	1	28	22	51	115	
	Ripley SP	Adult Female	20	1	0	0	21	5	14	15	34	55	
		Adult Male	18	0	0	0	18	6	24	14	44	62	
		Juvenile Female	3	3	0	1	7	0	1	0	1	8	
		Juvenile Male	1	0	0	0	1	0	0	0	0	1	
		Total	42	4	0	1	47	11	39	29	79	126	
	Total		149	8	3	5	165	21	109	57	187	352	
<u>Jefferson</u> <u>County</u>	Charles Town PD	Adult Female	31	0	0	0	31	10	25	18	53	84	
<u> </u>		Adult Male	20	0	0	0	20	7	23	24	54	74	
		Juvenile Female	3	1	0	0	4	0	1	0	1	5	
		Juvenile Male	8	0	0	0	8	0	2	0	2	10	
		Total	62	1	0	0	63	17	51	42	110	173	
	DNR - 2 - Jefferson	Adult Female	1	0	0	0	1	0	0	0	0	1	
		Total	1	0	0	0	1	0	0	0	0	1	
	Harpers Ferry PD	Adult Female	4	0	0	0	4	0	7	1	8	12	
	, , , _	Adult Male	8	0	0	0	8	0	4	7	11	19	

			Crimes Ag Persons	ainst				Crimes Ag Property	gainst			Total
			Assault Offenses	Forcible Sex Offenses	Murder	Other Crimes Against Persons	Total	Burglary/ B&E	Larceny	Other Crimes Against Property	Total	
<u>Jefferson</u> <u>County</u>	Harpers Ferry PD	Juvenile Female	2	0	0	0	2	0	0	0	0	2
County	relly FD	Juvenile Male	0	0	0	0	0	0	2	0	2	2
		Total	14	0	0	0	14	0	13	8	21	35
	Jefferson Co SO	Adult Female	154	5	0	0	159	26	122	109	257	416
		Adult Male	86	0	0	0	86	50	126	121	297	383
		Juvenile Female	15	12	0	1	28	0	1	0	1	29
		Juvenile Male	23	5	0	0	28	1	1	2	4	32
		Total	278	22	0	1	301	77	250	232	559	860
	Kearneysvill e SP		0	0	0	0	0	0	0	1	1	1
		Adult Female	104	4	0	1	109	22	66	122	210	319
		Adult Male	97	0	0	1	98	29	86	105	220	318
		Juvenile Female	13	4	0	0	17	0	1	1	2	19
		Juvenile Male	8	1	0	0	9	2	2	3	7	16
		Total	222	9	0	2	233	53	155	232	440	673
	Ranson PD	Adult Female	46	1	0	1	48	1	5	5	11	59
		Adult Male	18	0	0	0	18	0	4	3	7	25
		Juvenile Female	2	2	0	0	4	0	0	0	0	4
		Juvenile Male	1	2	0	0	3	0	0	0	0	3
		Total	67	5	0	1	73	1	9	8	18	91
	Shepherd	Adult Female	1	1	0	0	2	0	3	2	5	7

			Crimes Ag Persons										
			Assault Offenses	Forcible Sex Offenses	Murder	Other Crimes Against Persons	Total	Burglary/ B&E	Larceny	Other Crimes Against Property	Total		
<u>Jefferson</u>	Shepherd	Adult Male	5	0	0	0	5	0	8	6	14	19	
County	University	Juvenile Male	0	0	0	0	0	0	1	0	1	1	
		Total	6	1	0	0	7	0	12	8	20	27	
	Shepherdst own PD	Adult Female	2	0	0	0	2	2	1	0	3	5	
	OWITE	Adult Male	4	0	0	0	4	0	0	0	0	4	
		Total	6	0	0	0	6	2	1	0	3	9	
	Total		656	38	0	4	698	150	491	530	1,171	1,869	
Kanawha County	Charleston PD		2	0	0	0	2	2	0	1	3	5	
		Adult Female	921	41	0	7	969	233	786	634	1,653	2,622	
		Adult Male	679	5	3	5	692	266	734	660	1,660	2,352	
		Juvenile Female	111	25	0	13	149	9	17	16	42	191	
		Juvenile Male	99	9	1	1	110	1	21	11	33	143	
		Total	1,812	80	4	26	1,922	511	1,558	1,322	3,391	5,313	
	Chesapeak e PD	Adult Female	1	0	0	0	1	2	4	6	12	13	
		Adult Male	0	0	0	0	0	3	1	3	7	7	
		Total	1	0	0	0	1	5	5	9	19	20	
	Dunbar PD		0	0	0	0	0	0	0	2	2	2	
		Adult Female	70	6	0	0	76	20	64	63	147	223	
		Adult Male	38	1	0	0	39	15	62	49	126	165	
		Juvenile Female	3	2	0	0	5	1	2	0	3	8	

			Crimes Ag Persons	ainst				Crimes Ag Property	gainst			Total
			Assault Offenses	Forcible Sex Offenses	Murder	Other Crimes Against Persons	Total	Burglary/ B&E	Larceny	Other Crimes Against Property	Total	
Kanawha County	Dunbar PD	Juvenile Male	6	0	0	0	6	0	0	0	0	6
County		Total	117	9	0	0	126	36	128	114	278	404
	FIRE MARSHAL -	Adult Female	0	0	0	0	0	0	0	1	1	1
	Kanawha	Total	0	0	0	0	0	0	0	1	1	1
	Kanawha Co Parks	Juvenile Female	1	0	0	0	1	0	0	0	0	1
	oo r unto	Juvenile Male	1	0	0	0	1	0	0	0	0	1
		Total	2	0	0	0	2	0	0	0	0	2
	Kanawha Co SO		0	0	0	0	0	1	0	2	3	3
		Adult Female	1,000	26	0	8	1,034	130	279	342	751	1,785
		Adult Male	552	0	0	4	556	235	325	401	961	1,517
		Juvenile Female	80	21	0	2	103	4	2	2	8	111
		Juvenile Male	77	5	1	2	85	1	6	4	11	96
		Total	1,709	52	1	16	1,778	371	612	751	1,734	3,512
	Marmet PD	Adult Female	0	0	0	0	0	1	1	0	2	2
		Adult Male	0	0	0	0	0	0	3	0	3	3
		Total	0	0	0	0	0	1	4	0	5	5
	Nitro PD	Adult Female	57	1	0	0	58	13	59	45	117	175
		Adult Male	37	0	0	0	37	22	66	61	149	186
		Juvenile Female	5	3	0	0	8	0	2	0	2	10
		Juvenile Male	6	0	0	0	6	0	0	0	0	6

			Crimes Ag Persons	ainst		gainst						
			Assault Offenses	Forcible Sex Offenses	Murder	Other Crimes Against Persons	Total	Burglary/ B&E	Larceny	Other Crimes Against Property	Total	
Kanawha County	Nitro PD	Total	105	4	0	0	109	35	127	106	268	377
<u></u>	Protective Services-Ca	Adult Male	1	0	0	0	1	0	0	0	0	1
	pitol	Total	1	0	0	0	1	0	0	0	0	1
	Quincy SP	Adult Female	90	2	0	2	94	18	63	76	157	251
		Adult Male	55	0	0	0	55	23	86	63	172	227
		Juvenile Female	9	2	0	0	11	0	2	1	3	14
		Juvenile Male	5	1	0	1	7	0	0	0	0	7
		Total	159	5	0	3	167	41	151	140	332	499
	So Charleston	Adult Female	146	4	0	0	150	34	87	109	230	380
	SP	Adult Male	84	1	0	0	85	44	131	98	273	358
		Juvenile Female	6	13	0	0	19	0	3	0	3	22
		Juvenile Male	26	3	0	1	30	0	1	5	6	36
		Total	262	21	0	1	284	78	222	212	512	796
	South Charleston		0	0	0	0	0	0	2	4	6	6
	PD	Adult Female	113	4	0	4	121	39	153	167	359	480
		Adult Male	89	0	0	2	91	38	133	149	320	411
		Juvenile Female	16	3	0	0	19	1	4	0	5	24
		Juvenile Male	18	0	0	1	19	0	2	4	6	25
		Total	236	7	0	7	250	78	294	324	696	946
	St Albans		0	0	0	0	0	2	0	0	2	2

			Crimes Ag Persons											
			Assault Offenses	Forcible Sex Offenses	Murder	Other Crimes Against Persons	Total	Burglary/ B&E	Larceny	Other Crimes Against Property	Total			
Kanawha County	St Albans PD	Adult Female	92	2	0	0	94	31	75	39	145	239		
County	PD	Adult Male	57	0	2	0	59	47	109	43	199	258		
		Juvenile Female	8	0	0	0	8	1	3	2	6	14		
		Juvenile Male	9	0	0	0	9	1	4	1	6	15		
		Total	166	2	2	0	170	82	191	85	358	528		
	tf Metro Drug	Adult Male	0	0	0	0	0	0	0	1	1	1		
	Enforcemen	Total	0	0	0	0	0	0	0	1	1	1		
	Turnpike - Kanawha	Adult Female	1	0	0	0	1	0	0	0	0	1		
	, tanama	Total	1	0	0	0	1	0	0	0	0	1		
	WV STATE UNIVERSIT	Adult Female	5	0	0	0	5	2	11	7	20	25		
	Y	Adult Male	7	0	0	0	7	8	13	8	29	36		
		Juvenile Female	1	0	0	0	1	0	1	1	2	3		
		Juvenile Male	0	0	0	0	0	0	1	0	1	1		
		Total	13	0	0	0	13	10	26	16	52	65		
	Total		4,584	180	7	53	4,824	1,248	3,318	3,081	7,647	12,471		
<u>Lewis</u> <u>County</u>	Lewis Co SO	Adult Female	24	0	0	0	24	2	4	8	14	38		
		Adult Male	10	0	0	0	10	3	6	6	15	25		
		Juvenile Female	2	0	0	0	2	0	0	0	0	2		
		Juvenile Male	3	0	0	0	3	0	0	0	0	3		
		Total	39	0	0	0	39	5	10	14	29	68		

			Crimes Ag Persons	gainst				Crimes Aç Property	gainst			Total
			Assault Offenses	Forcible Sex Offenses	Murder	Other Crimes Against Persons	Total	Burglary/ B&E	Larceny	Other Crimes Against Property	Total	
<u>Lewis</u> County	Weston PD	Adult Female	12	0	0	0	12	1	0	1	2	14
County		Adult Male	4	0	0	0	4	0	2	4	6	10
		Juvenile Female	1	0	0	0	1	0	0	0	0	1
		Total	17	0	0	0	17	1	2	5	8	25
	Weston SP	Adult Female	37	0	0	0	37	1	14	24	39	76
		Adult Male	21	0	1	0	22	7	50	45	102	124
		Juvenile Female	7	3	0	0	10	0	2	0	2	12
		Juvenile Male	6	0	0	0	6	0	0	0	0	6
		Total	71	3	1	0	75	8	66	69	143	218
	Total		127	3	1	0	131	14	78	88	180	311
<u>Lincoln</u> <u>County</u>	Hamlin PD	Adult Female	3	1	0	0	4	0	2	0	2	6
<u>ooumy</u>		Adult Male	2	0	0	0	2	0	1	0	1	3
		Juvenile Female	0	1	0	0	1	0	0	0	0	1
		Total	5	2	0	0	7	0	3	0	3	10
	Hamlin SP	Adult Female	108	2	0	3	113	43	58	43	144	257
		Adult Male	77	0	0	0	77	39	90	48	177	254
		Juvenile Female	21	13	1	0	35	0	1	4	5	40
		Juvenile Male	9	0	0	0	9	0	2	1	3	12
		Total	215	15	1	3	234	82	151	96	329	563
	Total		220	17	1	3	241	82	154	96	332	573

			Crimes Ag Persons	ainst				Crimes Ag Property	gainst			Total
			Assault Offenses	Forcible Sex Offenses	Murder	Other Crimes Against Persons	Total	Burglary/ B&E	Larceny	Other Crimes Against Property	Total	
<u>Logan</u>	Chapmanvil le PD	Adult Female	4	0	0	0	4	2	10	5	17	21
<u>County</u>	le PD	Adult Male	5	0	0	0	5	1	11	6	18	23
		Total	9	0	0	0	9	3	21	11	35	44
	Logan Co SO		1	0	0	0	1	0	0	0	0	1
	30	Adult Female	48	0	0	1	49	2	15	8	25	74
		Adult Male	60	0	0	0	60	11	23	25	59	119
		Juvenile Female	1	1	0	2	4	0	0	0	0	4
		Juvenile Male	4	1	0	0	5	0	0	0	0	5
		Total	114	2	0	3	119	13	38	33	84	203
	Logan PD	Adult Female	64	0	0	4	68	11	25	44	80	148
		Adult Male	54	0	0	0	54	19	40	43	102	156
		Juvenile Female	7	3	0	0	10	0	4	1	5	15
		Juvenile Male	6	1	0	0	7	1	1	1	3	10
		Total	131	4	0	4	139	31	70	89	190	329
	Logan SP	Adult Female	341	4	0	0	345	82	198	163	443	788
		Adult Male	225	1	0	1	227	115	271	150	536	763
		Juvenile Female	22	11	0	1	34	0	1	2	3	37
		Juvenile Male	20	0	0	0	20	0	1	1	2	22
		Total	608	16	0	2	626	197	471	316	984	1,610
	Man PD	Adult Female	0	0	0	0	0	0	2	0	2	2

			Crimes Ag Persons	jainst				Crimes Ag Property	gainst			Total
			Assault Offenses	Forcible Sex Offenses	Murder	Other Crimes Against Persons	Total	Burglary/ B&E	Larceny	Other Crimes Against Property	Total	
<u>Logan</u>	Man PD	Adult Male	1	0	0	0	1	0	0	0	0	1
County		Total	1	0	0	0	1	0	2	0	2	3
	West Logan	Adult Male	0	0	0	0	0	0	0	1	1	1
		Total	0	0	0	0	0	0	0	1	1	1
	Total		863	22	0	9	894	244	602	450	1,296	2,190
Marion County	Fairmont Campus	Adult Female	7	1	0	0	8	4	10	11	25	33
County	Police	Adult Male	6	0	0	0	6	8	11	14	33	39
		Total	13	1	0	0	14	12	21	25	58	72
	Fairmont PD		0	0	0	0	0	1	1	4	6	6
		Adult Female	112	3	0	1	116	27	86	112	225	341
		Adult Male	66	0	1	0	67	45	87	115	247	314
		Juvenile Female	22	0	0	1	23	0	3	3	6	29
		Juvenile Male	22	1	0	0	23	0	3	1	4	27
		Total	222	4	1	2	229	73	180	235	488	717
	Fairmont SP	Adult Female	26	2	0	0	28	9	47	30	86	114
		Adult Male	25	0	0	0	25	17	48	40	105	130
		Juvenile Female	4	9	0	1	14	0	1	0	1	15
		Juvenile Male	1	1	0	0	2	0	0	1	1	3
		Total	56	12	0	1	69	26	96	71	193	262
	Mannington		3	0	0	0	3	0	0	0	0	3

			Crimes Ag Persons	ainst				Crimes Ag Property	gainst			Total
			Assault Offenses	Forcible Sex Offenses	Murder	Other Crimes Against Persons	Total	Burglary/ B&E	Larceny	Other Crimes Against Property	Total	
Marion County	Mannington PD	Adult Female	1	0	0	0	1	2	0	0	2	3
County		Adult Male	4	0	0	0	4	2	0	0	2	6
		Juvenile Female	1	0	0	0	1	0	0	0	0	1
		Total	9	0	0	0	9	4	0	0	4	13
	Marion Co SO		0	0	0	0	0	2	1	2	5	5
		Adult Female	96	1	0	0	97	16	49	47	112	209
		Adult Male	53	0	0	0	53	21	55	60	136	189
		Juvenile Female	10	0	0	7	17	0	0	0	0	17
		Juvenile Male	13	0	0	0	13	0	2	1	3	16
		Total	172	1	0	7	180	39	107	110	256	436
	Monongah PD	Adult Male	0	0	0	0	0	1	0	0	1	1
		Juvenile Female	0	1	0	0	1	0	0	0	0	1
		Juvenile Male	0	0	0	0	0	0	1	0	1	1
		Total	0	1	0	0	1	1	1	0	2	3
	Rivesville PD	Adult Female	0	0	0	0	0	0	0	2	2	2
		Adult Male	0	0	0	0	0	0	0	2	2	2
		Total	0	0	0	0	0	0	0	4	4	4
	Total		472	19	1	10	502	155	405	445	1,005	1,507
Marshall County	Benwood PD	Adult Female	3	0	0	0	3	0	1	0	1	4
		Adult Male	7	0	0	0	7	2	1	3	6	13

			Crimes Ag Persons	jainst				Crimes Ag Property	gainst			Total
			Assault Offenses	Forcible Sex Offenses	Murder	Other Crimes Against Persons	Total	Burglary/ B&E	Larceny	Other Crimes Against Property	Total	
Marshall County	Benwood PD	Juvenile Female	1	0	0	0	1	0	0	0	0	1
Gounty		Total	11	0	0	0	11	2	2	3	7	18
	Cameron PD	Adult Male	4	0	0	0	4	0	0	0	0	4
		Juvenile Male	1	0	0	0	1	0	0	0	0	1
		Total	5	0	0	0	5	0	0	0	0	5
	Glen Dale PD	Adult Female	6	0	0	0	6	5	6	8	19	25
		Adult Male	4	0	0	0	4	6	9	7	22	26
		Juvenile Female	4	0	0	0	4	0	2	0	2	6
		Juvenile Male	1	0	0	0	1	0	0	0	0	1
		Total	15	0	0	0	15	11	17	15	43	58
	Marshall Co SO	Adult Female	111	1	0	0	112	15	38	62	115	227
		Adult Male	64	0	0	0	64	25	59	69	153	217
		Juvenile Female	23	3	0	4	30	0	3	0	3	33
		Juvenile Male	24	0	0	0	24	0	1	1	2	26
		Total	222	4	0	4	230	40	101	132	273	503
	Mc Mechen PD	Adult Female	2	0	0	0	2	0	2	1	3	5
		Adult Male	0	0	0	0	0	2	9	2	13	13
		Juvenile Male	1	0	0	0	1	0	0	0	0	1
		Total	3	0	0	0	3	2	11	3	16	19
	Moundsville	Adult Female	57	4	0	0	61	22	58	43	123	184

			Crimes Ag Persons	gainst				Crimes Ag Property	gainst			Total
			Assault Offenses	Forcible Sex Offenses	Murder	Other Crimes Against Persons	Total	Burglary/ B&E	Larceny	Other Crimes Against Property	Total	
Marshall County	Moundsville PD	Adult Male	41	0	0	0	41	16	66	37	119	160
County	FD	Juvenile Female	9	7	0	1	17	0	1	0	1	18
		Juvenile Male	11	0	0	0	11	0	2	0	2	13
		Total	118	11	0	1	130	38	127	80	245	375
	Moundsville SP	Adult Female	26	3	0	0	29	6	9	15	30	59
	0.	Adult Male	37	0	0	0	37	6	17	5	28	65
		Juvenile Female	2	7	0	1	10	0	0	0	0	10
		Juvenile Male	4	2	0	0	6	0	0	0	0	6
		Total	69	12	0	1	82	12	26	20	58	140
	Total		443	27	0	6	476	105	284	253	642	1,118
Mason County	Mason Co SO	Adult Female	50	1	0	0	51	1	53	36	90	141
		Adult Male	23	0	0	0	23	3	99	55	157	180
		Juvenile Female	8	3	0	0	11	0	7	0	7	18
		Juvenile Male	15	2	0	0	17	0	0	0	0	17
		Total	96	6	0	0	102	4	159	91	254	356
	Mason PD	Adult Female	5	0	0	0	5	2	2	1	5	10
		Adult Male	1	0	0	0	1	3	3	4	10	11
		Juvenile Male	2	0	0	0	2	0	0	0	0	2
		Total	8	0	0	0	8	5	5	5	15	23
	New Haven	Adult Female	4	0	0	0	4	1	4	3	8	12

			Crimes Ag Persons	ainst				Crimes Ag Property	gainst			Total
			Assault Offenses	Forcible Sex Offenses	Murder	Other Crimes Against Persons	Total	Burglary/ B&E	Larceny	Other Crimes Against Property	Total	
<u>Mason</u>	New Haven	Adult Male	3	0	0	0	3	5	8	5	18	21
County	PD	Juvenile Female	2	0	0	0	2	0	0	0	0	2
		Total	9	0	0	0	9	6	12	8	26	35
	Point Pleasant	Adult Female	57	1	0	0	58	12	61	45	118	176
	PD	Adult Male	26	0	0	0	26	13	67	41	121	147
		Juvenile Female	7	1	0	0	8	0	3	0	3	11
		Juvenile Male	5	0	0	0	5	0	0	0	0	5
		Total	95	2	0	0	97	25	131	86	242	339
	Point Pleasant	Adult Female	17	1	0	0	18	8	17	8	33	51
	SP	Adult Male	11	0	0	0	11	27	45	17	89	100
		Juvenile Female	3	4	0	0	7	0	0	0	0	7
		Juvenile Male	4	0	0	0	4	0	1	0	1	5
		Total	35	5	0	0	40	35	63	25	123	163
	Total		243	13	0	0	256	75	370	215	660	916
McDowell County	Mc Dowell Co SO	Adult Female	58	0	0	0	58	8	13	11	32	90
<u> </u>		Adult Male	30	0	0	1	31	11	31	16	58	89
		Juvenile Female	3	0	0	0	3	0	0	0	0	3
		Juvenile Male	5	0	0	0	5	0	0	0	0	5
		Total	96	0	0	1	97	19	44	27	90	187
	Welch PD	Adult Female	31	0	0	0	31	3	12	12	27	58

			Crimes Ag Persons	gainst				Crimes Ag Property	gainst			Total
			Assault Offenses	Forcible Sex Offenses	Murder	Other Crimes Against Persons	Total	Burglary/ B&E	Larceny	Other Crimes Against Property	Total	
McDowell County	Welch PD	Adult Male	42	0	0	0	42	5	12	6	23	65
County		Juvenile Female	4	0	0	0	4	0	0	0	0	4
		Juvenile Male	1	0	0	0	1	0	0	0	0	1
		Total	78	0	0	0	78	8	24	18	50	128
	Welch SP	Adult Female	13	0	0	0	13	0	6	1	7	20
		Adult Male	3	0	0	0	3	0	5	3	8	11
		Juvenile Female	0	1	0	2	3	0	0	0	0	3
		Juvenile Male	1	0	0	0	1	0	0	0	0	1
		Total	17	1	0	2	20	0	11	4	15	35
	Total		191	1	0	3	195	27	79	49	155	350
Mercer County	BCI - Bluefield	Adult Female	3	0	0	0	3	0	0	1	1	4
County	Bideficia	Adult Male	0	0	1	0	1	0	0	0	0	1
		Total	3	0	1	0	4	0	0	1	1	5
	Bluefield PD	Adult Female	114	5	0	0	119	29	98	96	223	342
		Adult Male	89	0	1	0	90	41	78	90	209	299
		Juvenile Female	15	3	0	0	18	0	3	1	4	22
		Juvenile Male	9	3	0	0	12	0	0	1	1	13
		Total	227	11	1	0	239	70	179	188	437	676
	Concord College	Adult Female	1	0	0	0	1	2	0	2	4	5
	College	Adult Male	0	0	0	0	0	1	0	12	13	13

			Crimes Ag Persons	gainst				Crimes Ag Property	gainst			Total
			Assault Offenses	Forcible Sex Offenses	Murder	Other Crimes Against Persons	Total	Burglary/ B&E	Larceny	Other Crimes Against Property	Total	
Mercer County	Concord	Total	1	0	0	0	1	3	0	14	17	18
County	FIRE MARSHAL -	Adult Female	0	0	0	0	0	0	0	1	1	1
	MERCER	Adult Male	0	0	0	0	0	0	0	1	1	1
		Total	0	0	0	0	0	0	0	2	2	2
	Matoaka PD	Adult Male	1	0	0	0	1	0	0	1	1	2
		Total	1	0	0	0	1	0	0	1	1	2
	Mercer Co SO	Adult Female	228	5	1	3	237	70	131	136	337	574
		Adult Male	186	1	2	1	190	98	139	154	391	581
	_	Juvenile Female	18	7	0	1	26	2	1	3	6	32
		Juvenile Male	24	2	0	0	26	3	0	2	5	31
		Total	456	15	3	5	479	173	271	295	739	1,218
	Princeton PD		1	0	0	0	1	2	0	2	4	5
		Adult Female	119	4	0	0	123	24	126	118	268	391
		Adult Male	73	0	1	0	74	45	130	147	322	396
		Juvenile Female	27	4	1	1	33	0	4	3	7	40
	Princeton A	Juvenile Male	22	0	0	0	22	0	4	4	8	30
		Total	242	8	2	1	253	71	264	274	609	862
		Adult Female	125	5	0	1	131	41	106	75	222	353
		Adult Male	110	0	1	0	111	81	152	75	308	419
		Juvenile Female	12	7	0	2	21	0	2	2	4	25

			Crimes Ag Persons	gainst				Crimes Ag Property	gainst			Total
			Assault Offenses	Forcible Sex Offenses	Murder	Other Crimes Against Persons	Total	Burglary/ B&E	Larceny	Other Crimes Against Property	Total	
Mercer County	Princeton SP	Juvenile Male	13	0	0	0	13	0	0	0	0	13
County	35	Total	260	12	1	3	276	122	260	152	534	810
	Turnpike - Mercer	Adult Male	0	0	0	0	0	0	1	1	2	2
	Wercer	Total	0	0	0	0	0	0	1	1	2	2
	Total		1,190	46	8	9	1,253	439	975	928	2,342	3,595
Mineral County	Keyser PD	Adult Female	23	1	0	1	25	16	32	13	61	86
<u>ocunty</u>	<u>ounty</u>	Adult Male	12	0	0	0	12	8	28	20	56	68
		Juvenile Female	1	2	0	0	3	0	0	0	0	3
		Juvenile Male	4	1	0	0	5	0	1	0	1	6
		Total	40	4	0	1	45	24	61	33	118	163
	Keyser SP	Adult Female	90	2	0	0	92	28	73	75	176	268
		Adult Male	68	2	0	0	70	45	110	87	242	312
		Juvenile Female	13	1	0	0	14	0	1	1	2	16
		Juvenile Male	15	2	0	0	17	0	7	2	9	26
		Total	186	7	0	0	193	73	191	165	429	622
	Mineral Co SO	Adult Female	58	0	0	0	58	4	6	20	30	88
		Adult Male	37	1	0	0	38	9	13	22	44	82
		Juvenile Female	19	0	0	1	20	1	0	2	3	23
		Juvenile Male	13	0	0	0	13	0	0	5	5	18
		Total	127	1	0	1	129	14	19	49	82	211

			Crimes Ag Persons	gainst				Crimes Ag Property	jainst			Total
			Assault Offenses	Forcible Sex Offenses	Murder	Other Crimes Against Persons	Total	Burglary/ B&E	Larceny	Other Crimes Against Property	Total	
Mineral County	Piedmont PD	Adult Female	0	0	0	0	0	0	1	0	1	1
County		Juvenile Female	1	0	0	0	1	0	0	0	0	1
		Total	1	0	0	0	1	0	1	0	1	2
	Potomac State	Adult Female	3	0	0	0	3	0	2	1	3	6
	College	Adult Male	8	0	0	0	8	4	5	1	10	18
		Juvenile Female	0	1	0	0	1	0	0	0	0	1
		Total	11	1	0	0	12	4	7	2	13	25
	Total	_	365	13	0	2	380	115	279	249	643	1,023
Mingo County	FIRE MARSHAL -	Adult Female	0	0	0	0	0	0	0	1	1	1
	MINGO	Total	0	0	0	0	0	0	0	1	1	1
	Gilbert SP	Adult Female	24	2	0	0	26	5	21	17	43	69
		Adult Male	13	0	0	1	14	9	38	10	57	71
		Juvenile Female	1	1	0	0	2	0	0	0	0	2
		Juvenile Male	4	1	0	0	5	0	0	0	0	5
		Total	42	4	0	1	47	14	59	27	100	147
	Mingo Co SO	Adult Female	29	0	0	0	29	0	1	0	1	30
		Adult Male	11	0	0	0	11	0	0	0	0	11
		Juvenile Female	1	0	0	0	1	0	0	0	0	1
		Juvenile Male	3	0	0	0	3	0	0	0	0	3
		Total	44	0	0	0	44	0	1	0	1	45

			Crimes Ag Persons	ainst				Crimes Ag Property	gainst			Total
			Assault Offenses	Forcible Sex Offenses	Murder	Other Crimes Against Persons	Total	Burglary/ B&E	Larceny	Other Crimes Against Property	Total	
Mingo	Williamson	Adult Female	22	0	0	0	22	5	26	26	57	79
County	PD	Adult Male	13	0	0	0	13	9	19	18	46	59
		Juvenile Male	1	0	0	0	1	0	0	0	0	1
		Total	36	0	0	0	36	14	45	44	103	139
	Williamson SP		4	0	0	0	4	0	0	0	0	4
	Si Si	Adult Female	85	1	0	0	86	22	80	44	146	232
		Adult Male	67	0	0	0	67	23	90	55	168	235
		Juvenile Female	9	2	0	0	11	1	0	2	3	14
		Juvenile Male	10	0	0	0	10	0	0	1	1	11
		Total	175	3	0	0	178	46	170	102	318	496
	Total		297	7	0	1	305	74	275	174	523	828
Monongalia County	FIRE MARSHAL -	Adult Female	0	0	0	0	0	0	0	1	1	1
<u>oounty</u>	Monongalia	Adult Male	0	0	0	0	0	0	0	1	1	1
		Total	0	0	0	0	0	0	0	2	2	2
	Granville PD	Juvenile Female	0	1	0	0	1	0	0	0	0	1
		Total	0	1	0	0	1	0	0	0	0	1
M	Monongalia Co SO	Adult Female	123	9	0	1	133	30	124	97	251	384
		Adult Male	84	4	3	0	91	35	175	123	333	424
		Juvenile Female	12	3	0	0	15	0	1	2	3	18
		Juvenile Male	8	0	0	0	8	0	1	4	5	13

			Crimes Ag Persons	ainst				Crimes Ag Property	gainst			Total
			Assault Offenses	Forcible Sex Offenses	Murder	Other Crimes Against Persons	Total	Burglary/ B&E	Larceny	Other Crimes Against Property	Total	
Monongalia County	Monongalia	Total	227	16	3	1	247	65	301	226	592	839
<u> </u>	Morgantown PD		0	0	0	0	0	1	0	6	7	7
		Adult Female	153	38	1	2	194	101	293	308	702	896
		Adult Male	196	1	0	0	197	168	308	462	938	1,135
		Juvenile Female	10	6	0	1	17	0	11	4	15	32
		Juvenile Male	30	0	0	0	30	0	11	6	17	47
		Total	389	45	1	3	438	270	623	786	1,679	2,117
	Morgantown SP	Adult Female	109	8	0	0	117	24	107	134	265	382
		Adult Male	47	1	0	1	49	56	129	102	287	336
		Juvenile Female	11	10	0	1	22	0	0	0	0	22
		Juvenile Male	4	2	0	0	6	1	2	0	3	9
		Total	171	21	0	2	194	81	238	236	555	749
	Star City PD	Adult Female	6	1	0	0	7	1	17	13	31	38
		Adult Male	14	0	0	0	14	2	14	8	24	38
		Juvenile Male	2	0	0	0	2	0	0	1	1	3
		Total	22	1	0	0	23	3	31	22	56	79
	Westover PD	Adult Female	4	0	0	0	4	1	11	12	24	28
		Adult Male	4	0	0	0	4	1	7	4	12	16
		Total	8	0	0	0	8	2	18	16	36	44
	WV		1	0	0	0	1	0	0	0	0	1

			Crimes Ag Persons	gainst				Crimes Ag Property	gainst			Total
			Assault Offenses	Forcible Sex Offenses	Murder	Other Crimes Against Persons	Total	Burglary/ B&E	Larceny	Other Crimes Against Property	Total	
Monongalia County	WV UNIVERSIT	Adult Female	29	3	0	0	32	5	69	37	111	143
County	Y - POLICE	Adult Male	69	0	0	0	69	6	106	38	150	219
		Juvenile Female	0	0	0	0	0	0	1	0	1	1
		Juvenile Male	0	0	0	0	0	2	5	2	9	9
		Total	99	3	0	0	102	13	181	77	271	373
	Total		916	87	4	6	1,013	434	1,392	1,365	3,191	4,204
Monroe County	Monroe Co SO	Adult Female	16	0	0	0	16	6	7	13	26	42
		Adult Male	15	0	0	0	15	8	19	9	36	51
		Juvenile Female	0	0	0	0	0	0	1	0	1	1
		Juvenile Male	4	0	0	0	4	0	0	1	1	5
		Total	35	0	0	0	35	14	27	23	64	99
	Peterstown PD	Adult Female	0	0	0	0	0	3	5	9	17	17
		Adult Male	0	0	0	0	0	4	6	3	13	13
		Total	0	0	0	0	0	7	11	12	30	30
	Union SP	Adult Female	30	0	2	0	32	5	21	37	63	95
		Adult Male	24	0	1	0	25	28	46	23	97	122
		Juvenile Female	2	1	1	2	6	0	0	0	0	6
	Juvenile Male	Juvenile Male	3	1	0	0	4	0	0	0	0	4
		Total	59	2	4	2	67	33	67	60	160	227
	Total		94	2	4	2	102	54	105	95	254	356

			Crimes Ag Persons	ainst				Crimes Ag Property	gainst			Total
			Assault Offenses	Forcible Sex Offenses	Murder	Other Crimes Against Persons	Total	Burglary/ B&E	Larceny	Other Crimes Against Property	Total	
Morgan County	Berkeley Springs SP	Adult Female	19	0	0	0	19	12	20	32	64	83
County	Spilligs 3F	Adult Male	13	0	0	0	13	18	34	30	82	95
		Juvenile Female	0	3	0	0	3	0	0	0	0	3
		Juvenile Male	1	0	0	0	1	0	2	5	7	8
		Total	33	3	0	0	36	30	56	67	153	189
	Morgan Co SO	Adult Female	26	0	0	2	28	5	15	15	35	63
·		Adult Male	14	0	0	2	16	11	14	26	51	67
		Juvenile Female	7	0	0	0	7	0	1	0	1	8
		Juvenile Male	2	0	0	0	2	0	3	1	4	6
		Total	49	0	0	4	53	16	33	42	91	144
	Paw Paw PD	Adult Female	2	0	0	0	2	0	1	1	2	4
		Adult Male	1	0	0	0	1	0	0	1	1	2
		Total	3	0	0	0	3	0	1	2	3	6
	Total		85	3	0	4	92	46	90	111	247	339
Nicholas County	FIRE MARSHAL -	Adult Female	0	0	0	0	0	0	0	1	1	1
	NICHOLAS	Total	0	0	0	0	0	0	0	1	1	1
	Nicholas Co SO	Adult Female	200	5	0	2	207	19	92	82	193	400
		Adult Male	126	0	0	1	127	38	148	97	283	410
		Juvenile Female	23	8	0	1	32	0	3	0	3	35
		Juvenile Male	17	1	0	1	19	1	6	1	8	27

			Crimes Ag Persons	ainst				Crimes Ag Property	gainst			Total
			Assault Offenses	Forcible Sex Offenses	Murder	Other Crimes Against Persons	Total	Burglary/ B&E	Larceny	Other Crimes Against Property	Total	
Nicholas County	Nicholas Co	Total	366	14	0	5	385	58	249	180	487	872
	Richwood SP	Adult Female	11	0	1	0	12	1	8	8	17	29
		Adult Male	14	0	0	0	14	9	17	13	39	53
		Juvenile Female	0	1	0	1	2	0	0	0	0	2
		Juvenile Male	4	1	0	0	5	0	0	0	0	5
		Total	29	2	1	1	33	10	25	21	56	89
	Summersvill e PD	Adult Female	23	0	0	0	23	3	24	19	46	69
		Adult Male	23	0	0	0	23	5	16	18	39	62
		Juvenile Female	7	0	0	0	7	0	1	0	1	8
		Juvenile Male	3	0	0	0	3	0	1	0	1	4
		Total	56	0	0	0	56	8	42	37	87	143
	Summersvill e SP	Adult Female	28	2	0	0	30	2	21	14	37	67
		Adult Male	17	0	0	0	17	9	31	15	55	72
		Juvenile Female	2	1	0	0	3	0	0	0	0	3
		Juvenile Male	0	0	0	0	0	0	0	1	1	1
		Total	47	3	0	0	50	11	52	30	93	143
	Total		498	19	1	6	524	87	368	269	724	1,248
Ohio County	Bethlehem PD	Adult Female	0	0	0	0	0	0	4	4	8	8
		Adult Male	0	0	0	0	0	1	1	7	9	9
		Total	0	0	0	0	0	1	5	11	17	17

			Crimes Ag Persons	jainst				Crimes Ag Property	gainst			Total
			Assault Offenses	Forcible Sex Offenses	Murder	Other Crimes Against Persons	Total	Burglary/ B&E	Larceny	Other Crimes Against Property	Total	
<u>Ohio</u>	Ohio Co SO		0	0	0	0	0	0	1	0	1	1
County		Adult Female	43	6	0	0	49	6	11	22	39	88
		Adult Male	26	0	0	0	26	8	11	17	36	62
		Juvenile Female	9	2	0	0	11	0	0	0	0	11
		Juvenile Male	15	0	0	0	15	0	0	1	1	16
		Total	93	8	0	0	101	14	23	40	77	178
	West Liberty	Adult Female	2	0	0	0	2	0	2	1	3	5
	College	Adult Male	0	0	0	0	0	0	7	0	7	7
		Total	2	0	0	0	2	0	9	1	10	12
	Wheeling PD		3	0	0	0	3	1	5	3	9	12
		Adult Female	445	13	0	2	460	81	269	272	622	1,082
		Adult Male	351	0	1	0	352	101	259	279	639	991
		Juvenile Female	68	15	0	2	85	0	2	12	14	99
		Juvenile Male	56	7	0	2	65	2	15	7	24	89
		Total	923	35	1	6	965	185	550	573	1,308	2,273
	Wheeling SP	Adult Female	17	2	1	0	20	5	9	17	31	51
		Adult Male	7	0	0	0	7	4	9	12	25	32
		Juvenile Female	1	2	0	0	3	0	0	1	1	4
		Juvenile Male	3	1	0	0	4	0	0	0	0	4
		Total	28	5	1	0	34	9	18	30	57	91

			Crimes Ag Persons	gainst				Crimes Aç Property	gainst			Total
			Assault Offenses	Forcible Sex Offenses	Murder	Other Crimes Against Persons	Total	Burglary/ B&E	Larceny	Other Crimes Against Property	Total	
<u>Ohio</u>	Total		1,046	48	2	6	1,102	209	605	655	1,469	2,571
Pendleton County	Franklin SP	Adult Female	29	2	0	0	31	4	4	9	17	48
County		Adult Male	18	0	0	0	18	16	10	8	34	52
		Juvenile Female	0	4	0	0	4	0	0	0	0	4
		Juvenile Male	2	0	0	0	2	0	0	0	0	2
		Total	49	6	0	0	55	20	14	17	51	106
	Pendleton Co SO	Adult Male	1	0	0	0	1	0	0	1	1	2
		Juvenile Male	2	0	0	0	2	0	0	0	0	2
		Total	3	0	0	0	3	0	0	1	1	4
	Total		52	6	0	0	58	20	14	18	52	110
<u>Pleasants</u> <u>County</u>	Pleasants Co SO	Adult Female	8	0	0	0	8	2	0	1	3	11
		Adult Male	5	0	0	0	5	5	2	0	7	12
		Juvenile Female	0	0	0	0	0	0	4	0	4	4
		Juvenile Male	0	0	0	0	0	0	1	0	1	1
		Total	13	0	0	0	13	7	7	1	15	28
	St Marys PD		0	0	0	0	0	0	1	0	1	1
		Adult Female	9	0	0	0	9	1	4	2	7	16
		Adult Male	2	0	0	0	2	0	2	4	6	8
		Juvenile Female	2	0	0	0	2	0	0	0	0	2
		Juvenile Male	4	0	0	0	4	0	2	0	2	6

			Crimes Ag Persons	ainst				Crimes Ag Property	gainst			Total
			Assault Offenses	Forcible Sex Offenses	Murder	Other Crimes Against Persons	Total	Burglary/ B&E	Larceny	Other Crimes Against Property	Total	
Pleasants County	St Marys	Total	17	0	0	0	17	1	9	6	16	33
<u> </u>	St Marys SP	Adult Female	6	1	0	0	7	0	4	4	8	15
		Adult Male	1	0	0	0	1	1	6	6	13	14
		Juvenile Female	0	1	0	0	1	0	0	0	0	1
		Juvenile Male	0	0	0	0	0	0	1	0	1	1
		Total	7	2	0	0	9	1	11	10	22	31
	Total		37	2	0	0	39	9	27	17	53	92
Pocahontas County	Marlinton SP	Adult Female	44	0	0	0	44	6	24	16	46	90
<u>sount,</u>	0.	Adult Male	29	0	0	0	29	15	48	35	98	127
		Juvenile Female	6	1	0	0	7	0	3	0	3	10
		Juvenile Male	4	1	1	0	6	0	6	1	7	13
		Total	83	2	1	0	86	21	81	52	154	240
	Pocahontas Co SO		2	0	0	0	2	2	2	2	6	8
		Adult Female	16	0	0	0	16	3	1	4	8	24
		Adult Male	3	0	0	0	3	2	5	5	12	15
		Juvenile Female	1	0	0	0	1	0	0	0	0	1
		Juvenile Male	0	2	0	0	2	0	0	0	0	2
		Total	22	2	0	0	24	7	8	11	26	50
	Total		105	4	1	0	110	28	89	63	180	290
<u>Preston</u>	Kingwood	Adult Female	30	2	1	0	33	11	27	41	79	112

			Crimes Ag Persons	ainst				Crimes Ag Property	gainst			Total
			Assault Offenses	Forcible Sex Offenses	Murder	Other Crimes Against Persons	Total	Burglary/ B&E	Larceny	Other Crimes Against Property	Total	
Preston County	Kingwood SP	Adult Male	19	3	0	0	22	32	36	51	119	141
County	J.	Juvenile Female	6	12	0	1	19	0	1	0	1	20
		Juvenile Male	8	5	1	0	14	0	2	1	3	17
		Total	63	22	2	1	88	43	66	93	202	290
	Preston Co SO	Adult Female	4	0	0	0	4	0	1	1	2	6
		Adult Male	5	0	0	0	5	3	5	3	11	16
		Juvenile Female	1	0	0	0	1	0	0	0	0	1
		Total	10	0	0	0	10	3	6	4	13	23
	Reedsville PD	Adult Female	1	0	0	0	1	1	0	0	1	2
		Adult Male	1	0	0	0	1	1	0	2	3	4
		Total	2	0	0	0	2	2	0	2	4	6
	Terra Alta PD	Adult Female	3	0	0	0	3	1	0	1	2	5
		Adult Male	0	0	0	0	0	1	2	2	5	5
		Total	3	0	0	0	3	2	2	3	7	10
	Total		78	22	2	1	103	50	74	102	226	329
Putnam County	Eleanor PD	Adult Male	1	0	0	0	1	0	0	0	0	1
County		Total	1	0	0	0	1	0	0	0	0	1
	Hurricane PD	Adult Female	33	3	0	0	36	10	34	36	80	116
		Adult Male	16	0	0	0	16	8	59	34	101	117
		Juvenile Female	14	5	0	1	20	0	1	1	2	22

			Crimes Ag Persons	jainst				Crimes Ag Property	gainst			Total
			Assault Offenses	Forcible Sex Offenses	Murder	Other Crimes Against Persons	Total	Burglary/ B&E	Larceny	Other Crimes Against Property	Total	
Putnam County	Hurricane	Juvenile Male	5	1	0	0	6	0	1	0	1	7
County	PD	Total	68	9	0	1	78	18	95	71	184	262
	Poca PD	Adult Female	0	0	0	0	0	0	1	0	1	1
		Adult Male	1	0	0	0	1	0	0	1	1	2
		Juvenile Male	2	0	0	0	2	0	0	0	0	2
		Total	3	0	0	0	3	0	1	1	2	5
	Putnam Co SO		4	0	0	0	4	1	7	4	12	16
		Adult Female	287	9	0	0	296	48	200	178	426	722
		Adult Male	148	0	0	0	148	80	264	248	592	740
		Juvenile Female	21	12	0	3	36	0	2	2	4	40
		Juvenile Male	27	3	0	2	32	0	7	0	7	39
		Total	487	24	0	5	516	129	480	432	1,041	1,557
	Winfield PD	Adult Female	3	0	0	0	3	0	2	1	3	6
		Adult Male	0	0	0	0	0	0	3	0	3	3
		Juvenile Female	1	1	0	0	2	0	1	1	2	4
		Juvenile Male	3	0	0	0	3	0	2	0	2	5
		Total	7	1	0	0	8	0	8	2	10	18
	Winfield SP	Adult Female	80	2	0	1	83	10	51	64	125	208
		Adult Male	45	0	0	0	45	15	87	56	158	203
		Juvenile Female	15	7	0	1	23	0	0	1	1	24

			Crimes Ag Persons	jainst				Crimes Ag Property	gainst			Total
			Assault Offenses	Forcible Sex Offenses	Murder	Other Crimes Against Persons	Total	Burglary/ B&E	Larceny	Other Crimes Against Property	Total	
<u>Putnam</u>	Winfield SP	Juvenile Male	16	3	0	0	19	0	0	1	1	20
County		Total	156	12	0	2	170	25	138	122	285	455
	Total		722	46	0	8	776	172	722	628	1,522	2,298
Raleigh County	BCI - Beckley	Adult Female	0	0	0	0	0	0	1	0	1	1
County	Deckley	Total	0	0	0	0	0	0	1	0	1	1
	Beckley PD		2	1	0	0	3	0	1	0	1	4
		Adult Female	557	6	0	2	565	88	328	413	829	1,394
		Adult Male	462	1	1	0	464	93	324	353	770	1,234
		Juvenile Female	68	8	0	7	83	1	14	15	30	113
		Juvenile Male	103	7	0	3	113	4	18	8	30	143
		Total	1,192	23	1	12	1,228	186	685	789	1,660	2,888
	Beckley SP		1	0	0	0	1	1	2	0	3	4
		Adult Female	82	2	0	3	87	29	97	106	232	319
		Adult Male	56	0	0	0	56	25	125	96	246	302
		Juvenile Female	10	17	0	0	27	1	4	0	5	32
		Juvenile Male	5	1	0	0	6	1	5	0	6	12
		Total	154	20	0	3	177	57	233	202	492	669
	FIRE MARSHAL -	Adult Female	0	0	0	0	0	0	0	1	1	1
	Raleigh	Adult Male	0	0	0	0	0	0	0	2	2	2
		Total	0	0	0	0	0	0	0	3	3	3

			Crimes Ag Persons	ainst				Crimes Ag Property	gainst			Total
			Assault Offenses	Forcible Sex Offenses	Murder	Other Crimes Against Persons	Total	Burglary/ B&E	Larceny	Other Crimes Against Property	Total	
Raleigh County	Raleigh Co SO		1	1	0	0	2	0	0	0	0	2
County	30	Adult Female	633	2	0	3	638	106	251	235	592	1,230
		Adult Male	334	0	1	2	337	133	350	276	759	1,096
		Juvenile Female	59	13	0	6	78	0	7	9	16	94
		Juvenile Male	64	3	0	2	69	0	3	7	10	79
		Total	1,091	19	1	13	1,124	239	611	527	1,377	2,501
	Sophia PD	Adult Female	2	0	0	0	2	2	6	6	14	16
		Adult Male	1	0	0	0	1	0	3	6	9	10
		Total	3	0	0	0	3	2	9	12	23	26
	Turnpike - Raleigh	Adult Female	1	0	0	0	1	0	4	1	5	6
		Adult Male	1	0	0	0	1	0	0	1	1	2
		Total	2	0	0	0	2	0	4	2	6	8
	Total		2,442	62	2	28	2,534	484	1,543	1,535	3,562	6,096
Randolph County	Elkins PD	Adult Female	37	1	0	1	39	13	47	47	107	146
		Adult Male	44	0	1	0	45	14	51	69	134	179
		Juvenile Female	7	2	0	1	10	0	0	0	0	10
		Juvenile Male	5	0	0	0	5	0	7	0	7	12
		Total	93	3	1	2	99	27	105	116	248	347
I	Elkins SP	Adult Female	89	4	0	1	94	12	34	49	95	189
		Adult Male	46	1	0	1	48	32	52	70	154	202

			Crimes Ag Persons	gainst				Crimes Ag Property	gainst			Total
			Assault Offenses	Forcible Sex Offenses	Murder	Other Crimes Against Persons	Total	Burglary/ B&E	Larceny	Other Crimes Against Property	Total	
Randolph	Elkins SP	Juvenile Female	12	3	0	1	16	0	2	1	3	19
County		Juvenile Male	11	3	0	0	14	0	3	0	3	17
		Total	158	11	0	3	172	44	91	120	255	427
	Randolph Co SO	Adult Female	17	1	0	0	18	1	5	3	9	27
	0000	Adult Male	9	0	0	0	9	9	11	12	32	41
		Juvenile Female	3	1	0	0	4	0	0	0	0	4
		Juvenile Male	1	0	0	0	1	0	0	0	0	1
		Total	30	2	0	0	32	10	16	15	41	73
	Total		281	16	1	5	303	81	212	251	544	847
Ritchie County	Harrisville PD	Adult Female	2	0	0	0	2	0	1	0	1	3
		Adult Male	1	0	0	0	1	1	2	0	3	4
		Juvenile Female	1	0	0	0	1	0	0	0	0	1
		Total	4	0	0	0	4	1	3	0	4	8
	Harrisville SP	Adult Female	22	1	1	1	25	8	19	20	47	72
		Adult Male	18	0	0	0	18	18	26	33	77	95
		Juvenile Female	0	2	0	2	4	0	0	0	0	4
		Juvenile Male	3	0	0	0	3	0	1	1	2	5
		Total	43	3	1	3	50	26	46	54	126	176
	Pennsboro PD	Adult Female	1	0	0	0	1	0	0	0	0	1
	-	Adult Male	0	0	0	0	0	0	1	2	3	3

			Crimes Ag Persons	ainst				Crimes Ag Property	gainst			Total
			Assault Offenses	Forcible Sex Offenses	Murder	Other Crimes Against Persons	Total	Burglary/ B&E	Larceny	Other Crimes Against Property	Total	
Ritchie County	Pennsboro	Total	1	0	0	0	1	0	1	2	3	4
<u>oounty</u>	Ritchie Co SO	Adult Female	11	1	0	1	13	3	6	5	14	27
		Adult Male	7	0	1	0	8	12	15	26	53	61
		Juvenile Female	0	1	0	0	1	0	0	0	0	1
		Juvenile Male	0	0	0	1	1	0	2	0	2	3
		Total	18	2	1	2	23	15	23	31	69	92
	Total			5	2	5	78	42	73	87	202	280
Roane County	Roane Co SO	Adult Female	29	0	0	0	29	2	15	12	29	58
<u>Sounty</u>		Adult Male	24	0	0	0	24	9	27	28	64	88
		Juvenile Female	2	1	0	0	3	0	0	1	1	4
		Juvenile Male	4	1	0	0	5	0	1	0	1	6
		Total	59	2	0	0	61	11	43	41	95	156
	Spencer PD	Adult Female	17	2	0	0	19	5	14	12	31	50
		Adult Male	15	0	0	0	15	3	18	18	39	54
		Juvenile Female	0	2	0	0	2	0	2	0	2	4
		Juvenile Male	6	0	0	0	6	0	0	1	1	7
		Total	38	4	0	0	42	8	34	31	73	115
	Spencer SP	Adult Female	15	1	0	0	16	7	4	10	21	37
		Adult Male	14	0	0	0	14	8	6	15	29	43
		Juvenile Female	6	8	0	0	14	0	0	1	1	15

			Crimes Ag Persons	jainst				Crimes Ag Property	gainst			Total
			Assault Offenses	Forcible Sex Offenses	Murder	Other Crimes Against Persons	Total	Burglary/ B&E	Larceny	Other Crimes Against Property	Total	
Roane	Spencer SP	Juvenile Male	8	2	0	0	10	0	0	0	0	10
County		Total	43	11	0	0	54	15	10	26	51	105
	Total		140	17	0	0	157	34	87	98	219	376
Summers	FIRE	Adult Male	0	0	0	0	0	0	0	1	1	1
County	MARSHAL - SUMMERS	Total	0	0	0	0	0	0	0	1	1	1
F	Hinton PD		1	0	0	0	1	0	0	0	0	1
		Adult Female	28	0	0	0	28	4	11	11	26	54
		Adult Male	30	0	0	0	30	6	8	5	19	49
		Juvenile Female	4	0	0	1	5	0	0	0	0	5
		Juvenile Male	4	0	0	0	4	0	0	0	0	4
		Total	67	0	0	1	68	10	19	16	45	113
	Hinton SP	Adult Female	17	0	0	0	17	10	14	7	31	48
		Adult Male	10	0	1	0	11	16	22	18	56	67
		Juvenile Female	1	1	0	0	2	0	1	0	1	3
		Juvenile Male	3	0	0	0	3	0	0	1	1	4
		Total	31	1	1	0	33	26	37	26	89	122
	Summers Co SO	Adult Female	9	1	0	0	10	9	8	8	25	35
		Adult Male	18	0	0	0	18	7	17	14	38	56
		Juvenile Female	2	2	0	0	4	0	0	0	0	4
		Juvenile Male	4	0	0	0	4	0	1	1	2	6

			Crimes Ag Persons	ainst				Crimes Ag Property	gainst			Total
			Assault Offenses	Forcible Sex Offenses	Murder	Other Crimes Against Persons	Total	Burglary/ B&E	Larceny	Other Crimes Against Property	Total	
Summers County	Summers	Total	33	3	0	0	36	16	26	23	65	101
	Total		131	4	1	1	137	52	82	66	200	337
Taylor County	Grafton PD	Adult Female	7	0	0	0	7	1	3	0	4	11
<u>sounty</u>		Adult Male	6	0	0	0	6	1	4	0	5	11
		Juvenile Female	2	0	0	0	2	0	0	0	0	2
		Juvenile Male	1	0	0	0	1	0	0	0	0	1
		Total	16	0	0	0	16	2	7	0	9	25
	Grafton SP	Adult Female	10	0	0	0	10	2	1	7	10	20
		Adult Male	9	0	0	0	9	1	6	8	15	24
		Juvenile Female	3	1	0	0	4	0	0	0	0	4
		Total	22	1	0	0	23	3	7	15	25	48
	Taylor Co SO	Adult Female	0	0	0	0	0	1	1	0	2	2
		Adult Male	0	0	0	0	0	0	4	0	4	4
		Juvenile Female	0	2	0	0	2	0	0	0	0	2
		Total	0	2	0	0	2	1	5	0	6	8
	Total		38	3	0	0	41	6	19	15	40	81
Tucker County	Parsons SP	Adult Female	10	0	0	0	10	2	11	17	30	40
	ty A	Adult Male	16	0	0	0	16	4	11	14	29	45
		Juvenile Female	4	0	0	1	5	0	0	0	0	5
		Juvenile Male	1	0	0	0	1	0	0	0	0	1

			Crimes Ag Persons	ainst				Crimes Ag Property	gainst			Total
			Assault Offenses	Forcible Sex Offenses	Murder	Other Crimes Against Persons	Total	Burglary/ B&E	Larceny	Other Crimes Against Property	Total	
Tucker County	Parsons SP	Total	31	0	0	1	32	6	22	31	59	91
<u>Sounty</u>	Tucker Co SO	Adult Female	3	0	0	0	3	0	3	5	8	11
		Adult Male	10	0	0	0	10	1	10	3	14	24
		Juvenile Female	2	3	0	1	6	0	0	0	0	6
		Juvenile Male	1	0	0	0	1	0	0	0	0	1
		Total	16	3	0	1	20	1	13	8	22	42
	Total		47	3	0	2	52	7	35	39	81	133
Tyler County	Paden City PD	Adult Female	3	0	0	0	3	1	0	1	2	5
		Adult Male	0	0	0	0	0	2	0	2	4	4
		Total	3	0	0	0	3	3	0	3	6	9
	Sistersville PD	Adult Female	2	0	0	0	2	0	1	1	2	4
		Adult Male	1	0	0	0	1	0	0	1	1	2
		Juvenile Female	0	0	0	0	0	0	1	0	1	1
		Juvenile Male	0	0	0	0	0	0	1	0	1	1
		Total	3	0	0	0	3	0	3	2	5	8
	Tyler Co SO	Adult Male	0	0	0	0	0	0	1	0	1	1
		Total	0	0	0	0	0	0	1	0	1	1
	Total		6	0	0	0	6	3	4	5	12	18
<u>Upshur</u> County	Buckhanno n PD	Adult Female	28	2	0	0	30	0	20	6	26	56
300		Adult Male	26	0	0	0	26	3	17	19	39	65

			Crimes Ag Persons	gainst				Crimes Ag Property	gainst			Total
			Assault Offenses	Forcible Sex Offenses	Murder	Other Crimes Against Persons	Total	Burglary/ B&E	Larceny	Other Crimes Against Property	Total	
<u>Upshur</u>	Buckhanno	Juvenile Female	3	4	0	0	7	0	0	0	0	7
County	n PD	Juvenile Male	7	0	0	0	7	0	0	0	0	7
		Total	64	6	0	0	70	3	37	25	65	135
	Buckhanno n SP	Adult Female	46	1	0	0	47	8	29	42	79	126
	II SF	Adult Male	28	2	0	0	30	9	37	47	93	123
		Juvenile Female	6	4	0	0	10	0	2	1	3	13
		Juvenile Male	8	2	0	0	10	0	0	0	0	10
		Total	88	9	0	0	97	17	68	90	175	272
	Upshur Co SO	Adult Female	35	0	0	0	35	6	10	17	33	68
		Adult Male	21	0	0	2	23	6	17	24	47	70
		Juvenile Female	1	1	0	2	4	0	0	0	0	4
		Juvenile Male	2	1	0	0	3	0	0	0	0	3
		Total	59	2	0	4	65	12	27	41	80	145
	Total		211	17	0	4	232	32	132	156	320	552
Wayne County	Ceredo PD	Adult Female	10	0	0	0	10	3	15	13	31	41
<u>oounty</u>		Adult Male	2	0	0	0	2	5	17	10	32	34
		Total	12	0	0	0	12	8	32	23	63	75
	Fort Gay PD	Adult Female	10	0	0	0	10	1	0	0	1	11
		Adult Male	8	0	0	0	8	0	0	3	3	11
		Juvenile Female	1	0	0	0	1	0	0	0	0	1

			Crimes Ag Persons	ainst				Crimes Ag Property	gainst			Total
			Assault Offenses	Forcible Sex Offenses	Murder	Other Crimes Against Persons	Total	Burglary/ B&E	Larceny	Other Crimes Against Property	Total	
Wayne County	Fort Gay	Total	19	0	0	0	19	1	0	3	4	23
<u> </u>	Kenova PD	Adult Female	28	0	0	0	28	13	45	36	94	122
		Adult Male	36	0	0	0	36	5	42	21	68	104
		Juvenile Female	2	1	0	0	3	0	1	0	1	4
		Juvenile Male	4	0	0	0	4	0	0	0	0	4
		Total	70	1	0	0	71	18	88	57	163	234
	Wayne Co SO	Adult Female	70	0	0	0	70	14	10	0	24	94
		Adult Male	15	0	0	0	15	42	53	1	96	111
		Juvenile Female	5	0	0	0	5	0	0	0	0	5
		Juvenile Male	2	0	0	0	2	0	0	0	0	2
		Total	92	0	0	0	92	56	63	1	120	212
	Wayne SP	Adult Female	121	1	0	0	122	28	83	72	183	305
		Adult Male	93	0	2	0	95	61	148	113	322	417
		Juvenile Female	11	5	0	0	16	0	1	1	2	18
		Juvenile Male	11	1	0	0	12	0	4	0	4	16
	Total		236	7	2	0	245	89	236	186	511	756
	Total		429	8	2	0	439	172	419	270	861	1,300
Webster County	Upperglade SP	Adult Female	44	1	0	0	45	9	16	20	45	90
		Adult Male	35	0	0	0	35	11	28	25	64	99
		Juvenile Female	8	3	0	1	12	0	0	0	0	12

			Crimes Ag Persons	ainst				Crimes Ag Property	gainst			Total
			Assault Offenses	Forcible Sex Offenses	Murder	Other Crimes Against Persons	Total	Burglary/ B&E	Larceny	Other Crimes Against Property	Total	
<u>Webster</u>	Upperglade SP	Juvenile Male	3	0	0	0	3	0	0	0	0	3
County	55	Total	90	4	0	1	95	20	44	45	109	204
	Total		90	4	0	1	95	20	44	45	109	204
Wetzel County	Hundred SP	Adult Female	3	1	0	0	4	0	5	6	11	15
County		Adult Male	13	0	0	0	13	4	8	13	25	38
		Juvenile Female	3	2	0	0	5	0	1	0	1	6
		Juvenile Male	2	0	0	0	2	0	0	0	0	2
		Total	21	3	0	0	24	4	14	19	37	61
	Paden City SP	Adult Female	14	0	0	0	14	2	11	12	25	39
		Adult Male	18	0	1	0	19	4	25	20	49	68
		Juvenile Female	4	4	0	0	8	0	0	0	0	8
		Juvenile Male	3	1	0	0	4	0	1	0	1	5
		Total	39	5	1	0	45	6	37	32	75	120
	Total		60	8	1	0	69	10	51	51	112	181
Wirt County	Elizabeth SP	Adult Female	29	1	0	0	30	1	9	15	25	55
		Adult Male	20	0	0	0	20	12	18	27	57	77
		Juvenile Female	1	3	0	0	4	0	1	0	1	5
		Juvenile Male	5	1	0	0	6	0	1	0	1	7
		Total	55	5	0	0	60	13	29	42	84	144
	Wirt Co SO	Adult Female	7	0	0	0	7	5	2	7	14	21

			Crimes Ag Persons	gainst				Crimes Ag Property	gainst			Total
			Assault Offenses	Forcible Sex Offenses	Murder	Other Crimes Against Persons	Total	Burglary/ B&E	Larceny	Other Crimes Against Property	Total	
Wirt County	Wirt Co SO	Adult Male	5	0	0	0	5	1	4	19	24	29
		Juvenile Female	0	1	0	1	2	0	1	0	1	3
		Juvenile Male	0	1	0	0	1	0	0	1	1	2
		Total	12	2	0	1	15	6	7	27	40	55
	Total		67	7	0	1	75	19	36	69	124	199
Wood County	Parkersburg PD		0	0	0	0	0	0	0	1	1	1
County		Adult Female	342	17	0	2	361	112	376	285	773	1,134
		Adult Male	202	3	1	2	208	125	349	324	798	1,006
		Juvenile Female	60	20	0	19	99	3	5	6	14	113
		Juvenile Male	44	6	0	3	53	1	14	4	19	72
		Total	648	46	1	26	721	241	744	620	1,605	2,326
	Parkersburg SP	Adult Female	41	4	0	0	45	14	50	49	113	158
		Adult Male	17	0	0	0	17	29	112	40	181	198
		Juvenile Female	11	3	0	0	14	0	1	0	1	15
		Juvenile Male	11	1	0	0	12	0	3	0	3	15
		Total	80	8	0	0	88	43	166	89	298	386
	tf Parkersburg	Juvenile Male	0	0	0	1	1	0	0	1	1	2
	Vio Crime	Total	0	0	0	1	1	0	0	1	1	2
\	Vienna PD	Adult Female	50	4	0	0	54	11	51	35	97	151
		Adult Male	27	0	0	0	27	7	44	36	87	114

			Crimes Ag Persons	ainst				Crimes Aç Property	gainst			Total
			Assault Offenses	Forcible Sex Offenses	Murder	Other Crimes Against Persons	Total	Burglary/ B&E	Larceny	Other Crimes Against Property	Total	
Wood County	Vienna PD	Juvenile Female	8	3	0	0	11	0	1	0	1	12
County		Juvenile Male	12	0	0	0	12	0	4	3	7	19
		Total	97	7	0	0	104	18	100	74	192	296
	Williamstow n PD	Adult Female	7	0	0	0	7	2	10	10	22	29
		Adult Male	12	0	0	0	12	2	10	10	22	34
		Juvenile Female	3	1	0	0	4	0	1	0	1	5
		Juvenile Male	4	1	0	0	5	0	0	0	0	5
		Total	26	2	0	0	28	4	21	20	45	73
	Wood Co SO	Adult Female	205	5	1	0	211	43	104	112	259	470
		Adult Male	115	0	0	0	115	47	153	130	330	445
		Juvenile Female	12	9	1	3	25	1	0	1	2	27
		Juvenile Male	16	0	1	0	17	0	1	1	2	19
		Total	348	14	3	3	368	91	258	244	593	961
	Total		1,199	77	4	30	1,310	397	1,289	1,048	2,734	4,044
Wyoming County	FIRE MARSHAL -	Adult Female	0	0	0	0	0	0	0	1	1	1
	Wyoming	Total	0	0	0	0	0	0	0	1	1	1
	Jesse SP	Adult Female	19	1	0	0	20	11	25	9	45	65
		Adult Male	14	0	0	1	15	14	35	8	57	72
		Juvenile Female	3	2	0	0	5	0	0	0	0	5
		Juvenile Male	1	0	0	0	1	0	0	0	0	1

			Crimes Ag Persons	ainst				Crimes Ag Property	gainst			Total
			Assault Offenses	Forcible Sex Offenses	Murder	Other Crimes Against Persons	Total	Burglary/ B&E	Larceny	Other Crimes Against Property	Total	
Wyoming County	Jesse SP	Total	37	3	0	1	41	25	60	17	102	143
	Oceana PD	Adult Female	27	1	0	0	28	5	28	21	54	82
		Adult Male	32	0	0	0	32	3	25	14	42	74
	Adult Male Juvenile Female			0	0	0	3	0	1	0	1	4
		Juvenile Male	2	0	0	0	2	0	0	0	0	2
		Total	64	1	0	0	65	8	54	35	97	162
	Wyoming Co SO	Adult Female	9	1	0	0	10	53	24	2	79	89
	0000	Adult Male	9	0	0	0	9	87	34	13	134	143
		Total	18	1	0	0	19	140	58	15	213	232
	Total		119	5	0	1	125	173	172	68	413	538
Total	1		25,543	1,290	76	273	27,182	8,156	21,914	18,717	48,787	75,969

Age and Sex Of Offenders Known to Law Enforcement, Crimes Against Persons and Crimes Against Property

NOTE:

2007

See Appendix for list and definitions of offenses. Larceny includes Motor Vehicle Theft

			Crimes Ag Persons	gainst				Crimes Ag Property	ainst			Total
	C	OFFENDERS	Assault Offenses	Forcible Sex Offenses	Murder	Other Crimes Against Persons	Total	Burglary/ B&E	Larceny	Other Crimes Against Property	Total	
Barbour	Belington PD	Juvenile Female	1	0	0	0	1	0	0	0	0	1
County		Total	1	0	0	0	1	0	0	0	0	1
	Philippi PD		0	0	0	0	0	1	0	1	2	2
		Adult Female	3	0	0	0	3	0	0	0	0	3
		Adult Male	5	0	0	0	5	0	0	0	0	5
		Juvenile Male	3	0	0	0	3	0	0	0	0	3
		Total	11	0	0	0	11	1	0	1	2	13
	Philippi SP	Adult Female	4	0	0	0	4	0	0	0	0	4
		Adult Male	10	0	0	0	10	0	0	1	1	11
		Total	14	0	0	0	14	0	0	1	1	15
	Total		26	0	0	0	26	1	0	2	3	29
Berkeley County	Berkeley Co SO	Adult Female	55	0	0	0	55	0	0	1	1	56
County		Adult Male	79	3	0	3	85	6	2	3	11	96
		Juvenile Female	12	0	0	0	12	0	0	1	1	13

			Crimes Ag Persons	jainst				Crimes Ag Property	jainst			Total
			Assault Offenses	Forcible Sex Offenses	Murder	Other Crimes Against Persons	Total	Burglary/ B&E	Larceny	Other Crimes Against Property	Total	
Berkeley	Berkeley Co	Juvenile Male	5	2	0	0	7	0	0	0	0	7
County	SO	Total	151	5	0	3	159	6	2	5	13	172
	Martinsburg PD	Adult Female	13	0	0	0	13	0	2	1	3	16
		Adult Male	34	0	0	1	35	4	4	6	14	49
		Juvenile Female	3	0	0	0	3	0	0	0	0	3
	_	Juvenile Male	2	0	0	0	2	0	0	0	0	2
_		Total	52	0	0	1	53	4	6	7	17	70
		Adult Female	22	0	0	0	22	2	0	4	6	28
		Adult Male	46	1	0	0	47	2	2	8	12	59
		Juvenile Female	3	0	0	0	3	0	0	0	0	3
		Juvenile Male	13	1	0	0	14	0	0	0	0	14
		Total	84	2	0	0	86	4	2	12	18	104
	Total		287	7	0	4	298	14	10	24	48	346
Boone County	Boone Co SO	Adult Female	1	0	0	0	1	0	0	0	0	1
County		Adult Male	10	0	0	0	10	2	1	0	3	13
		Total	11	0	0	0	11	2	1	0	3	14
	Danville SP	Adult Female	2	0	0	0	2	0	1	0	1	3
		Adult Male	6	0	0	0	6	0	1	2	3	9
		Juvenile Female	1	0	0	0	1	0	0	0	0	1

			Crimes Ag Persons	jainst				Crimes Ag Property	gainst			Total
			Assault Offenses	Forcible Sex Offenses	Murder	Other Crimes Against Persons	Total	Burglary/ B&E	Larceny	Other Crimes Against Property	Total	
Boone	Danville SP	Total	9	0	0	0	9	0	2	2	4	13
County	Madison PD	Adult Female	4	0	0	0	4	0	0	0	0	4
		Adult Male	14	0	0	0	14	0	0	0	0	14
		Juvenile Female	3	0	0	0	3	0	0	0	0	3
		Total	21	0	0	0	21	0	0	0	0	21
	Whitesville SP	Adult Female	2	0	0	0	2	0	0	0	0	2
	58	Adult Male	2	0	0	0	2	0	1	0	1	3
		Total	4	0	0	0	4	0	1	0	1	5
	Total		45	0	0	0	45	2	4	2	8	53
Braxton	Braxton Co	Adult Female	1	0	0	0	1	0	0	1	1	2
County	SO	Adult Male	9	0	0	0	9	0	0	0	0	9
		Total	10	0	0	0	10	0	0	1	1	11
	Sutton SP	Adult Female	5	0	0	0	5	0	0	0	0	5
		Adult Male	9	0	0	0	9	0	0	1	1	10
		Total	14	0	0	0	14	0	0	1	1	15
	Total	1	24	0	0	0	24	0	0	2	2	26
Brooke	Brooke Co	Adult Male	3	0	0	0	3	0	0	0	0	3
County	SO	Total	3	0	0	0	3	0	0	0	0	3
	Follansbee	Adult Male	1	0	0	0	1	0	0	0	0	1

			Crimes Ag Persons	ainst				Crimes Ag Property	ainst			Total
			Assault Offenses	Forcible Sex Offenses	Murder	Other Crimes Against Persons	Total	Burglary/ B&E	Larceny	Other Crimes Against Property	Total	
Brooke	Follansbee	Total	1	0	0	0	1	0	0	0	0	1
County	Wellsburg SP		0	0	0	0	0	1	0	0	1	1
		Adult Female	0	0	0	1	1	0	0	0	0	1
		Juvenile Male	0	0	0	0	0	1	0	0	1	1
		Total	0	0	0	1	1	2	0	0	2	3
	Total		4	0	0	1	5	2	0	0	2	7
Cabell County	Barboursville PD	Adult Female	3	0	0	0	3	0	0	1	1	4
		Adult Male	5	0	0	0	5	0	1	0	1	6
		Juvenile Female	1	0	0	0	1	0	0	0	0	1
		Juvenile Male	1	0	0	0	1	0	0	0	0	1
		Total	10	0	0	0	10	0	1	1	2	12
	Cabell CO SO	Adult Female	3	1	0	0	4	2	1	2	5	9
		Adult Male	28	0	0	0	28	2	3	9	14	42
		Juvenile Female	1	0	0	0	1	0	0	0	0	1
		Juvenile Male	3	1	0	0	4	0	0	0	0	4
		Total	35	2	0	0	37	4	4	11	19	56
	Huntington PD	Adult Female	12	0	0	0	12	0	2	3	5	17
	. 5	Adult Male	29	3	0	1	33	2	7	10	19	52
		Juvenile Female	5	0	0	0	5	0	0	0	0	5
		Juvenile Male	10	2	0	0	12	0	0	1	1	13

			Crimes Ag Persons	gainst				Crimes Ag Property	gainst			Total
			Assault Offenses	Forcible Sex Offenses	Murder	Other Crimes Against Persons	Total	Burglary/ B&E	Larceny	Other Crimes Against Property	Total	
Cabell	Huntington	Total	56	5	0	1	62	2	9	14	25	87
County	Huntington	Adult Female	7	0	0	0	7	0	0	3	3	10
	SP	Adult Male	9	0	0	0	9	0	2	0	2	11
		Total	16	0	0	0	16	0	2	3	5	21
	Marshall Univ Police	Adult Male	5	0	0	0	5	5	4	9	18	23
	Police	Total	5	0	0	0	5	5	4	9	18	23
	Milton PD	Adult Male	1	0	0	0	1	0	0	0	0	1
		Total	1	0	0	0	1	0	0	0	0	1
	Total		123	7	0	1	131	11	20	38	69	200
Calhoun County	Grantsville SP	Adult Male	4	0	0	0	4	0	0	1	1	5
County	J.	Total	4	0	0	0	4	0	0	1	1	5
	Total		4	0	0	0	4	0	0	1	1	5
Clay County	Clay SP	Adult Female	1	0	0	0	1	0	0	0	0	1
County		Adult Male	2	0	0	0	2	1	0	0	1	3
_		Total	3	0	0	0	3	1	0	0	1	4
	Total		3	0	0	0	3	1	0	0	1	4
Doddridge County	Doddridge Co SO	Adult Female	1	0	0	0	1	0	0	0	0	1
County		Total	1	0	0	0	1	0	0	0	0	1
	Total		1	0	0	0	1	0	0	0	0	1

			Crimes Ag Persons	ainst				Crimes Ag Property	gainst			Total
			Assault Offenses	Forcible Sex Offenses	Murder	Other Crimes Against Persons	Total	Burglary/ B&E	Larceny	Other Crimes Against Property	Total	
Fayette	Fayette Co	Adult Female	8	0	0	0	8	2	0	0	2	10
County	so	Adult Male	10	0	0	0	10	0	2	1	3	13
		Juvenile Female	1	0	0	0	1	0	0	0	0	1
		Total	19	0	0	0	19	2	2	1	5	24
	Fayetteville PD	Adult Female	1	0	0	0	1	0	0	0	0	1
		Adult Male	0	0	0	0	0	0	1	1	2	2
		Total	1	0	0	0	1	0	1	1	2	3
	Montgomery PD	Adult Female	0	0	0	0	0	1	0	0	1	1
		Adult Male	0	0	0	0	0	0	0	1	1	1
		Total	0	0	0	0	0	1	0	1	2	2
	Oak Hill SP	Adult Female	0	0	0	0	0	0	0	1	1	1
		Adult Male	3	0	0	0	3	1	0	0	1	4
		Total	3	0	0	0	3	1	0	1	2	5
	WVU Tech-Security	Adult Female	1	0	0	0	1	0	0	0	0	1
	1 doi: Godaniy	Adult Male	1	0	0	0	1	0	1	0	1	2
		Juvenile Female	1	0	0	0	1	0	0	0	0	1
		Total	3	0	0	0	3	0	1	0	1	4
	Total		26	0	0	0	26	4	4	4	12	38
Gilmer	Gilmer Co SO	Adult Male	1	0	0	0	1	0	0	1	1	2

			Crimes Ag Persons	jainst				Crimes Ag Property	gainst			Total
			Assault Offenses	Forcible Sex Offenses	Murder	Other Crimes Against Persons	Total	Burglary/ B&E	Larceny	Other Crimes Against Property	Total	
Gilmer	Gilmer Co SO	Total	1	0	0	0	1	0	0	1	1	2
County	Glenville PD	Adult Female	1	0	0	0	1	0	0	0	0	1
		Adult Male	1	0	0	0	1	0	0	0	0	1
		Total	2	0	0	0	2	0	0	0	0	2
	Glenville SP	Adult Female	4	0	0	0	4	0	0	0	0	4
		Adult Male	2	0	0	0	2	1	0	0	1	3
		Total	6	0	0	0	6	1	0	0	1	7
	Glenville State College	Adult Male	0	0	0	0	0	2	2	0	4	4
	State College	Total	0	0	0	0	0	2	2	0	4	4
	Total		9	0	0	0	9	3	2	1	6	15
Grant	Grant Co SO	Adult Female	1	0	0	0	1	0	0	0	0	1
County		Adult Male	1	0	0	0	1	0	0	0	0	1
		Total	2	0	0	0	2	0	0	0	0	2
	Petersburg SP	Adult Female	4	0	0	0	4	0	0	0	0	4
	SF	Adult Male	2	0	0	0	2	0	0	2	2	4
		Total	6	0	0	0	6	0	0	2	2	8
	Total		8	0	0	0	8	0	0	2	2	10
Greenbrier (Greenbrier	Adult Female	1	0	0	0	1	0	0	0	0	1
County	Co SO	Adult Male	0	0	0	0	0	0	1	0	1	1

			Crimes Ag Persons	gainst				Crimes Ag Property	jainst			Total
			Assault Offenses	Forcible Sex Offenses	Murder	Other Crimes Against Persons	Total	Burglary/ B&E	Larceny	Other Crimes Against Property	Total	
Greenbrier	Greenbrier	Juvenile Male	1	0	0	0	1	0	0	0	0	1
County	Co SO	Total	2	0	0	0	2	0	1	0	1	3
	Lewisburg PD	Adult Female	1	0	0	0	1	0	0	0	0	1
		Total	1	0	0	0	1	0	0	0	0	1
	Lewisburg SP	Adult Female	1	0	0	0	1	0	0	0	0	1
		Adult Male	1	0	0	0	1	0	0	1	1	2
_		Total	2	0	0	0	2	0	0	1	1	3
	Rainelle SP	Adult Male	1	0	0	0	1	0	0	1	1	2
		Total	1	0	0	0	1	0	0	1	1	2
	Ronceverte PD	Adult Male	1	0	0	0	1	0	0	1	1	2
		Total	1	0	0	0	1	0	0	1	1	2
	Total		7	0	0	0	7	0	1	3	4	11
Hampshire County	Hampshire Co SO	Adult Female	3	0	0	0	3	0	0	0	0	3
County	0000	Adult Male	10	0	0	0	10	1	6	9	16	26
		Total	13	0	0	0	13	1	6	9	16	29
	Romney PD	Adult Male	2	0	0	0	2	0	0	0	0	2
		Total	2	0	0	0	2	0	0	0	0	2
R	Romney SP		0	0	0	0	0	0	1	0	1	1
		Adult Female	21	0	0	0	21	0	2	2	4	25

			Crimes Ag Persons	jainst				Crimes Ag Property	gainst			Total
			Assault Offenses	Forcible Sex Offenses	Murder	Other Crimes Against Persons	Total	Burglary/ B&E	Larceny	Other Crimes Against Property	Total	
Hampshire	Romney SP	Adult Male	25	0	0	0	25	3	1	5	9	34
County		Juvenile Female	1	1	0	0	2	1	0	0	1	3
		Juvenile Male	1	0	0	0	1	0	0	0	0	1
		Total	48	1	0	0	49	4	4	7	15	64
	Total	1	63	1	0	0	64	5	10	16	31	95
	Hancock Co	Adult Female	1	0	0	0	1	0	0	0	0	1
	SO	Adult Male	3	0	0	0	3	0	0	0	0	3
		Total	4	0	0	0	4	0	0	0	0	4
	New Cumberland	Juvenile Male	0	1	0	0	1	0	0	0	0	1
	SP	Total	0	1	0	0	1	0	0	0	0	1
	Weirton PD	Adult Male	7	0	0	0	7	1	0	6	7	14
		Juvenile Male	4	0	0	0	4	0	0	2	2	6
		Total	11	0	0	0	11	1	0	8	9	20
	Total		15	1	0	0	16	1	0	8	9	25
Hardy	Hardy Co SO	Adult Female	0	0	0	0	0	1	1	0	2	2
County		Adult Male	1	0	0	0	1	0	0	0	0	1
		Total	1	0	0	0	1	1	1	0	2	3
	Moorefield PD	Adult Female	1	0	0	0	1	0	1	2	3	4
	טיו	Adult Male	2	0	0	0	2	0	0	2	2	4

			Crimes Ag Persons	ainst				Crimes Ag Property	ainst			Total
			Assault Offenses	Forcible Sex Offenses	Murder	Other Crimes Against Persons	Total	Burglary/ B&E	Larceny	Other Crimes Against Property	Total	
Hardy	Moorefield	Juvenile Male	1	0	0	0	1	0	0	0	0	1
County	PD	Total	4	0	0	0	4	0	1	4	5	9
	Moorefield	Adult Female	6	0	0	0	6	0	0	0	0	6
	SP	Adult Male	10	0	1	0	11	0	2	4	6	17
		Juvenile Female	2	0	0	0	2	0	0	0	0	2
		Juvenile Male	1	0	0	0	1	0	0	1	1	2
		Total	19	0	1	0	20	0	2	5	7	27
	Total		24	0	1	0	25	1	4	9	14	39
Harrison County	Bridgeport PD	Adult Male	0	0	0	0	0	0	0	7	7	7
County		Juvenile Female	1	0	0	0	1	0	0	0	0	1
		Juvenile Male	10	0	0	0	10	0	0	0	0	10
		Total	11	0	0	0	11	0	0	7	7	18
	Bridgeport SP	Adult Female	5	0	0	0	5	0	1	0	1	6
		Adult Male	5	0	0	0	5	1	1	3	5	10
		Juvenile Male	1	0	0	0	1	0	0	0	0	1
		Total	11	0	0	0	11	1	2	3	6	17
	Clarksburg PD	Adult Female	12	0	0	0	12	0	0	4	4	16
		Adult Male	26	0	0	0	26	1	1	5	7	33
		Juvenile Female	3	0	0	0	3	0	0	0	0	3
		Juvenile Male	7	1	0	0	8	0	0	0	0	8

			Crimes Ag Persons	jainst				Crimes Ag Property	gainst			Total
			Assault Offenses	Forcible Sex Offenses	Murder	Other Crimes Against Persons	Total	Burglary/ B&E	Larceny	Other Crimes Against Property	Total	
Harrison	Clarksburg	Total	48	1	0	0	49	1	1	9	11	60
County	Harrison Co SO	Adult Female	19	0	0	0	19	0	4	4	8	27
	30	Adult Male	16	0	0	0	16	5	6	3	14	30
		Juvenile Female	1	0	0	0	1	0	0	0	0	1
		Juvenile Male	2	1	0	0	3	0	0	0	0	3
		Total	38	1	0	0	39	5	10	7	22	61
	Nutter Fort PD	Adult Female	0	0	0	0	0	0	0	1	1	1
		Adult Male	0	0	0	0	0	0	0	7	7	7
		Total	0	0	0	0	0	0	0	8	8	8
	Shinnston PD	Adult Female	1	0	0	0	1	0	1	0	1	2
		Adult Male	2	0	0	0	2	0	0	0	0	2
		Total	3	0	0	0	3	0	1	0	1	4
	Total		111	2	0	0	113	7	14	34	55	168
Jackson County	Jackson Co SO	Adult Male	1	0	0	0	1	0	0	0	0	1
County		Total	1	0	0	0	1	0	0	0	0	1
	Ravenswood PD	Adult Female	1	0	0	0	1	0	0	0	0	1
		Adult Male	1	0	0	0	1	0	0	0	0	1
		Total	2	0	0	0	2	0	0	0	0	2
	Ripley PD	Adult Female	3	0	0	0	3	0	0	0	0	3

			Crimes Ag Persons	gainst				Crimes Ag Property	jainst			Total
			Assault Offenses	Forcible Sex Offenses	Murder	Other Crimes Against Persons	Total	Burglary/ B&E	Larceny	Other Crimes Against Property	Total	
Jackson	Ripley PD	Adult Male	1	0	0	0	1	0	0	0	0	1
County		Total	4	0	0	0	4	0	0	0	0	4
	Ripley SP	Adult Female	1	0	0	0	1	0	0	1	1	2
		Adult Male	0	0	0	0	0	0	1	0	1	1
		Total	1	0	0	0	1	0	1	1	2	3
	Total		8	0	0	0	8	0	1	1	2	10
Jefferson	Charles Town PD	Adult Female	2	0	0	0	2	0	0	1	1	3
	FD	Adult Male	1	0	0	0	1	1	0	0	1	2
		Juvenile Male	4	0	0	0	4	0	0	0	0	4
		Total	7	0	0	0	7	1	0	1	2	9
	Harpers Ferry PD	Adult Male	2	0	0	0	2	0	0	0	0	2
		Total	2	0	0	0	2	0	0	0	0	2
	Jefferson Co SO	Adult Male	10	1	0	0	11	0	3	1	4	15
	30	Juvenile Female	2	0	0	0	2	0	0	0	0	2
		Juvenile Male	0	1	0	0	1	0	0	0	0	1
		Total	12	2	0	0	14	0	3	1	4	18
	Kearneysville SP		0	0	0	0	0	0	0	1	1	1
\$		Adult Female	1	0	0	0	1	0	0	0	0	1
		Adult Male	8	1	0	0	9	0	3	2	5	14

			Crimes Ag Persons	gainst				Crimes Ag Property	gainst			Total
			Assault Offenses	Forcible Sex Offenses	Murder	Other Crimes Against Persons	Total	Burglary/ B&E	Larceny	Other Crimes Against Property	Total	
Jefferson	Kearneysville	Juvenile Female	1	0	0	0	1	0	0	0	0	1
County	SP	Juvenile Male	1	0	0	0	1	0	0	0	0	1
		Total	11	1	0	0	12	0	3	3	6	18
	Ranson PD	Adult Female	1	0	0	1	2	0	0	2	2	4
		Adult Male	5	0	0	0	5	0	0	0	0	5
		Total	6	0	0	1	7	0	0	2	2	9
	Shepherd University	Adult Male	1	0	0	0	1	0	0	0	0	1
	Offiversity	Total	1	0	0	0	1	0	0	0	0	1
	Shepherdsto wn PD	Adult Male	1	0	0	0	1	1	0	0	1	2
	WILLE	Total	1	0	0	0	1	1	0	0	1	2
	Total		40	3	0	1	44	2	6	7	15	59
Kanawha County	Charleston PD		1	0	0	0	1	0	0	0	0	1
County		Adult Female	152	2	0	0	154	0	12	13	25	179
		Adult Male	202	9	1	2	214	4	14	27	45	259
		Juvenile Female	29	0	0	0	29	0	0	1	1	30
		Juvenile Male	25	2	0	0	27	1	0	1	2	29
		Total	409	13	1	2	425	5	26	42	73	498
	Dunbar PD	Adult Female	5	0	0	0	5	0	1	1	2	7
		Adult Male	8	1	0	0	9	1	1	1	3	12

			Crimes Ag Persons	ainst				Crimes Ag Property	jainst			Total
			Assault Offenses	Forcible Sex Offenses	Murder	Other Crimes Against Persons	Total	Burglary/ B&E	Larceny	Other Crimes Against Property	Total	
Kanawha County	Dunbar PD	Juvenile Male	2	0	0	0	2	0	0	0	0	2
		Total	15	1	0	0	16	1	2	2	5	21
	Kanawha Co SO	Adult Female	116	1	0	1	118	2	4	12	18	136
		Adult Male	178	1	0	2	181	7	2	23	32	213
		Juvenile Female	7	0	0	0	7	1	0	0	1	8
		Juvenile Male	13	0	0	0	13	0	0	1	1	14
		Total	314	2	0	3	319	10	6	36	52	371
	Nitro PD	Adult Female	2	0	0	0	2	0	0	1	1	3
		Adult Male	5	0	0	0	5	0	0	1	1	6
		Juvenile Male	1	0	0	0	1	0	0	0	0	1
		Total	8	0	0	0	8	0	0	2	2	10
	Quincy SP	Adult Female	5	0	0	0	5	0	0	2	2	7
		Adult Male	4	0	0	0	4	0	0	2	2	6
		Juvenile Female	1	0	0	0	1	0	0	0	0	1
		Total	10	0	0	0	10	0	0	4	4	14
	So Charleston	Adult Female	7	0	0	0	7	0	3	1	4	11
	SP	Adult Male	15	0	0	0	15	1	2	1	4	19
		Juvenile Male	25	1	0	0	26	0	0	0	0	26
		Total	47	1	0	0	48	1	5	2	8	56
	South	Adult Female	4	0	0	0	4	0	2	5	7	11

			Crimes Ag Persons	jainst				Crimes Ag Property	gainst			Total
			Assault Offenses	Forcible Sex Offenses	Murder	Other Crimes Against Persons	Total	Burglary/ B&E	Larceny	Other Crimes Against Property	Total	
Kanawha	South	Adult Male	18	0	0	0	18	1	2	7	10	28
County	Charleston PD	Juvenile Female	1	0	0	0	1	0	0	0	0	1
		Juvenile Male	6	0	0	0	6	0	0	4	4	10
		Total	29	0	0	0	29	1	4	16	21	50
	St Albans PD	Adult Female	4	0	1	0	5	0	0	1	1	6
	_	Adult Male	20	0	1	0	21	1	1	8	10	31
		Juvenile Female	1	0	0	0	1	0	0	0	0	1
		Juvenile Male	1	0	0	0	1	0	0	0	0	1
		Total	26	0	2	0	28	1	1	9	11	39
	WV STATE UNIVERSITY	Adult Male	2	0	0	0	2	0	1	1	2	4
	ONVERSITI	Total	2	0	0	0	2	0	1	1	2	4
	Total		860	17	3	5	885	19	45	114	178	1,063
Lewis	Lewis Co SO	Adult Male	1	0	0	0	1	0	0	0	0	1
County		Total	1	0	0	0	1	0	0	0	0	1
	Weston PD	Adult Male	2	0	0	0	2	0	0	0	0	2
		Juvenile Male	1	0	0	0	1	0	0	0	0	1
		Total	3	0	0	0	3	0	0	0	0	3
	Weston SP	Adult Female	3	0	0	0	3	0	0	0	0	3
		Adult Male	1	0	0	0	1	0	2	3	5	6

			Crimes Ag Persons	gainst				Crimes Ag Property	gainst			Total
			Assault Offenses	Forcible Sex Offenses	Murder	Other Crimes Against Persons	Total	Burglary/ B&E	Larceny	Other Crimes Against Property	Total	
Lewis	Weston SP	Juvenile Male	1	0	0	0	1	0	0	0	0	1
County		Total	5	0	0	0	5	0	2	3	5	10
	Total		9	0	0	0	9	0	2	3	5	14
Lincoln	Hamlin SP	Adult Female	1	0	0	0	1	0	0	0	0	1
County		Adult Male	12	0	0	0	12	1	1	0	2	14
		Juvenile Male	3	0	0	0	3	0	0	0	0	3
		Total	16	0	0	0	16	1	1	0	2	18
	Total		16	0	0	0	16	1	1	0	2	18
Logan	Chapmanville PD	Adult Female	1	0	0	0	1	0	0	1	1	2
County	PD	Adult Male	0	0	0	0	0	0	0	1	1	1
		Total	1	0	0	0	1	0	0	2	2	3
	Logan Co SO	Adult Female	1	0	0	0	1	0	0	2	2	3
		Adult Male	3	0	0	0	3	0	1	0	1	4
		Total	4	0	0	0	4	0	1	2	3	7
	Logan PD	Adult Female	3	0	0	0	3	0	0	1	1	4
	Logan PD	Adult Male	5	0	0	0	5	0	0	1	1	6
		Juvenile Male	2	1	0	0	3	0	0	0	0	3
		Total	10	1	0	0	11	0	0	2	2	13
	Logan SP	Adult Female	45	0	0	0	45	0	1	2	3	48

			Crimes Ag Persons	gainst				Crimes Aç Property	gainst			Total
			Assault Offenses	Forcible Sex Offenses	Murder	Other Crimes Against Persons	Total	Burglary/ B&E	Larceny	Other Crimes Against Property	Total	
Logan	Logan SP	Adult Male	51	0	0	0	51	3	3	4	10	61
County		Juvenile Female	1	0	0	0	1	0	0	0	0	1
		Juvenile Male	1	0	0	0	1	0	0	0	0	1
		Total	98	0	0	0	98	3	4	6	13	111
	Total		113	1	0	0	114	3	5	12	20	134
County	Fairmont Campus	Adult Female	2	0	0	0	2	0	1	0	1	3
	Police	Adult Male	4	0	0	0	4	0	0	1	1	5
		Total	6	0	0	0	6	0	1	1	2	8
	Fairmont PD		0	0	0	0	0	1	1	1	3	3
		Adult Female	1	0	0	0	1	0	0	1	1	2
		Adult Male	17	0	0	0	17	0	2	6	8	25
		Juvenile Male	6	0	0	0	6	0	0	0	0	6
		Total	24	0	0	0	24	1	3	8	12	36
	Fairmont SP	Adult Female	2	0	0	0	2	0	0	0	0	2
		Adult Male	2	0	0	0	2	0	0	1	1	3
		Total	4	0	0	0	4	0	0	1	1	5
	Marion Co SO	Adult Female	1	0	0	0	1	0	0	0	0	1
	30	Adult Male	6	0	0	0	6	0	1	3	4	10
		Juvenile Male	0	0	0	1	1	0	0	0	0	1

			Crimes Ag Persons	jainst				Crimes Ag Property	gainst			Total
			Assault Offenses	Forcible Sex Offenses	Murder	Other Crimes Against Persons	Total	Burglary/ B&E	Larceny	Other Crimes Against Property	Total	
Marion	Marion Co	Total	7	0	0	1	8	0	1	3	4	12
County	Total		41	0	0	1	42	1	5	13	19	61
Marshall	Benwood PD	Adult Female	1	0	0	0	1	0	0	0	0	1
County		Adult Male	4	0	0	0	4	0	0	0	0	4
		Total	5	0	0	0	5	0	0	0	0	5
	Glen Dale PD	Adult Male	4	0	0	0	4	1	0	1	2	6
		Total	4	0	0	0	4	1	0	1	2	6
	Marshall Co SO	Adult Female	12	0	0	0	12	0	0	1	1	13
		Adult Male	14	0	0	0	14	1	2	2	5	19
		Juvenile Female	6	0	0	0	6	0	0	0	0	6
		Juvenile Male	7	1	0	0	8	0	0	0	0	8
		Total	39	1	0	0	40	1	2	3	6	46
	Moundsville PD	Adult Female	3	0	0	0	3	0	0	0	0	3
		Adult Male	8	0	0	0	8	0	0	0	0	8
		Juvenile Male	1	0	0	0	1	0	0	0	0	1
		Total	12	0	0	0	12	0	0	0	0	12
	Moundsville SP	Adult Female	2	0	0	0	2	0	0	1	1	3
		Adult Male	3	0	0	0	3	0	1	0	1	4
		Total	5	0	0	0	5	0	1	1	2	7

			Crimes Ag Persons	gainst				Crimes Ag Property	gainst			Total
			Assault Offenses	Forcible Sex Offenses	Murder	Other Crimes Against Persons	Total	Burglary/ B&E	Larceny	Other Crimes Against Property	Total	
Marshall	Total		65	1	0	0	66	2	3	5	10	76
Mason	Mason Co	Adult Female	2	0	0	0	2	0	0	0	0	2
County	SO	Adult Male	7	1	0	0	8	0	1	2	3	11
		Juvenile Female	1	0	0	0	1	0	2	0	2	3
		Juvenile Male	3	0	0	0	3	0	1	0	1	4
F		Total	13	1	0	0	14	0	4	2	6	20
	New Haven PD	Adult Male	0	0	0	0	0	1	0	0	1	1
	FD	Total	0	0	0	0	0	1	0	0	1	1
	Point Pleasant PD	Adult Female	6	0	0	0	6	0	0	0	0	6
	i leasailt i D	Adult Male	3	0	0	0	3	0	0	2	2	5
		Juvenile Female	4	0	0	0	4	0	0	0	0	4
		Juvenile Male	1	0	0	0	1	0	0	0	0	1
		Total	14	0	0	0	14	0	0	2	2	16
	Point Pleasant SP	Adult Female	2	0	0	0	2	0	0	0	0	2
	i leasailt Si	Adult Male	5	0	0	0	5	0	1	1	2	7
		Total	7	0	0	0	7	0	1	1	2	9
	Total		34	1	0	0	35	1	5	5	11	46
McDowell	Mc Dowell Co SO	Adult Female	1	0	0	0	1	0	0	0	0	1
		Adult Male	1	0	0	0	1	0	0	0	0	1

			Crimes Ag Persons	gainst				Crimes Ag Property	gainst			Total
			Assault Offenses	Forcible Sex Offenses	Murder	Other Crimes Against Persons	Total	Burglary/ B&E	Larceny	Other Crimes Against Property	Total	
McDowell	Mc Dowell Co	Juvenile Male	1	0	0	0	1	0	0	0	0	1
County	SO	Total	3	0	0	0	3	0	0	0	0	3
	Welch PD	Adult Female	1	0	0	0	1	0	0	0	0	1
		Adult Male	3	0	0	0	3	0	2	0	2	5
		Juvenile Female	1	0	0	0	1	0	0	0	0	1
V		Total	5	0	0	0	5	0	2	0	2	7
	Welch SP	Adult Male	2	0	0	0	2	0	0	0	0	2
		Total	2	0	0	0	2	0	0	0	0	2
	Total		10	0	0	0	10	0	2	0	2	12
Mercer County	BCI - Bluefield	Adult Male	1	0	0	0	1	0	0	0	0	1
County	Didentia	Total	1	0	0	0	1	0	0	0	0	1
	Bluefield PD	Adult Female	18	0	0	0	18	0	2	6	8	26
		Adult Male	14	1	0	0	15	0	1	3	4	19
		Juvenile Female	3	0	0	0	3	0	0	0	0	3
		Juvenile Male	3	0	0	0	3	0	0	0	0	3
		Total	38	1	0	0	39	0	3	9	12	51
	Concord College	Adult Male	0	0	0	0	0	0	0	1	1	1
	Security	Total	0	0	0	0	0	0	0	1	1	1
	Mercer Co	Adult Female	28	0	0	0	28	0	1	4	5	33

			Crimes Ag Persons	jainst				Crimes Ag Property	gainst			Total
			Assault Offenses	Forcible Sex Offenses	Murder	Other Crimes Against Persons	Total	Burglary/ B&E	Larceny	Other Crimes Against Property	Total	
Mercer	Mercer Co	Adult Male	49	0	0	0	49	5	3	8	16	65
County	SO	Juvenile Male	2	0	0	0	2	0	0	0	0	2
		Total	79	0	0	0	79	5	4	12	21	100
	Princeton PD		1	0	0	0	1	0	0	0	0	1
		Adult Female	5	0	0	0	5	0	1	2	3	8
		Adult Male	11	0	0	0	11	0	3	4	7	18
		Juvenile Female	3	0	0	0	3	0	0	0	0	3
		Juvenile Male	4	0	0	0	4	0	0	0	0	4
		Total	24	0	0	0	24	0	4	6	10	34
	Princeton SP	Adult Female	3	0	0	0	3	0	0	0	0	3
		Adult Male	9	0	0	0	9	0	1	1	2	11
		Juvenile Male	1	1	0	0	2	0	0	0	0	2
		Total	13	1	0	0	14	0	1	1	2	16
	Turnpike -	Adult Male	0	0	0	0	0	0	0	1	1	1
	Mercer	Total	0	0	0	0	0	0	0	1	1	1
			155	2	0	0	157	5	12	30	47	204
Mineral County	Keyser PD	Adult Female	1	0	0	0	1	0	1	0	1	2
County		Adult Male	4	0	0	0	4	1	2	1	4	8
		Total	5	0	0	0	5	1	3	1	5	10

			Crimes Ag Persons	gainst				Crimes Ag Property	gainst			Total
			Assault Offenses	Forcible Sex Offenses	Murder	Other Crimes Against Persons	Total	Burglary/ B&E	Larceny	Other Crimes Against Property	Total	
Mineral	Keyser SP	Adult Female	14	0	0	0	14	1	0	1	2	16
County		Adult Male	23	0	0	0	23	0	2	0	2	25
		Juvenile Male	3	0	0	0	3	0	0	0	0	3
		Total	40	0	0	0	40	1	2	1	4	44
	Mineral Co SO	Adult Female	4	0	0	0	4	0	0	2	2	6
	50	Adult Male	17	0	0	0	17	0	0	6	6	23
		Juvenile Female	1	0	0	0	1	0	0	0	0	1
		Juvenile Male	1	0	0	0	1	0	0	0	0	1
		Total	23	0	0	0	23	0	0	8	8	31
	Potomac State College	Adult Female	2	0	0	0	2	0	0	0	0	2
	State College Police	Total	2	0	0	0	2	0	0	0	0	2
	Total		70	0	0	0	70	2	5	10	17	87
Mingo	Gilbert SP	Adult Male	0	0	0	0	0	0	1	1	2	2
County		Total	0	0	0	0	0	0	1	1	2	2
	Mingo Co SO	Adult Male	3	0	0	0	3	0	0	0	0	3
		Total	3	0	0	0	3	0	0	0	0	3
	Williamson	Adult Female	2	0	0	0	2	0	0	0	0	2
	PD	Adult Male	4	0	0	0	4	0	1	0	1	5
		Total	6	0	0	0	6	0	1	0	1	7

			Crimes Ag Persons	gainst				Crimes Ag Property	ainst			Total
			Assault Offenses	Forcible Sex Offenses	Murder	Other Crimes Against Persons	Total	Burglary/ B&E	Larceny	Other Crimes Against Property	Total	
Mingo	Williamson	Adult Female	3	0	0	0	3	0	0	0	0	3
County	SP	Adult Male	8	0	0	0	8	2	0	4	6	14
		Juvenile Female	1	0	0	0	1	1	0	0	1	2
		Total	12	0	0	0	12	3	0	4	7	19
	Total		21	0	0	0	21	3	2	5	10	31
	FIRE	Adult Male	0	0	0	0	0	0	0	1	1	1
County N	MARSHAL - Monongalia	Total	0	0	0	0	0	0	0	1	1	1
	Monongalia Co SO	Adult Female	16	0	0	0	16	0	0	2	2	18
	00 50	Adult Male	28	2	0	0	30	2	3	6	11	41
		Juvenile Female	3	0	0	0	3	0	0	0	0	3
		Juvenile Male	1	0	0	0	1	0	0	0	0	1
		Total	48	2	0	0	50	2	3	8	13	63
	Morgantown PD	Adult Female	23	0	0	0	23	0	1	5	6	29
		Adult Male	39	1	0	0	40	2	4	14	20	60
		Juvenile Female	6	0	0	0	6	0	0	0	0	6
		Juvenile Male	13	0	0	0	13	0	0	1	1	14
		Total	81	1	0	0	82	2	5	20	27	109
	Morgantown SP	Adult Female	6	0	0	0	6	0	0	2	2	8
		Adult Male	10	1	0	0	11	0	3	5	8	19
		Juvenile Female	1	0	0	0	1	0	0	0	0	1

			Crimes Ag Persons	ainst				Crimes Ag Property	gainst			Total
			Assault Offenses	Forcible Sex Offenses	Murder	Other Crimes Against Persons	Total	Burglary/ B&E	Larceny	Other Crimes Against Property	Total	
	Morgantown	Total	17	1	0	0	18	0	3	7	10	28
Monongalia County	Star City PD	Adult Male	1	0	0	0	1	0	1	0	1	2
		Total	1	0	0	0	1	0	1	0	1	2
	Westover PD	Adult Male	0	0	0	0	0	0	1	2	3	3
		Total	0	0	0	0	0	0	1	2	3	3
	WV UNIVERSITY	Adult Female	3	0	0	0	3	0	4	1	5	8
	- POLICE	Adult Male	17	0	0	0	17	0	8	3	11	28
		Total	20	0	0	0	20	0	12	4	16	36
	Total		167	4	0	0	171	4	25	42	71	242
Monroe County	Monroe Co SO	Adult Female	2	0	0	0	2	0	0	0	0	2
County		Adult Male	1	0	0	0	1	0	0	0	0	1
		Juvenile Male	2	0	0	0	2	0	0	0	0	2
		Total	5	0	0	0	5	0	0	0	0	5
	Peterstown PD	Adult Male	0	0	0	0	0	0	0	1	1	1
		Total	0	0	0	0	0	0	0	1	1	1
	Union SP	Adult Male	2	0	1	0	3	1	1	0	2	5
		Total	2	0	1	0	3	1	1	0	2	5
	Total		7	0	1	0	8	1	1	1	3	11
Morgan	Berkeley	Adult Female	2	0	0	0	2	0	0	0	0	2

			Crimes Ag Persons	gainst				Crimes Ag Property	gainst			Total
			Assault Offenses	Forcible Sex Offenses	Murder	Other Crimes Against Persons	Total	Burglary/ B&E	Larceny	Other Crimes Against Property	Total	
Morgan	Berkeley	Total	2	0	0	0	2	0	0	0	0	2
County	Morgan Co	Adult Male	1	0	0	1	2	0	0	0	0	2
	so	Juvenile Female	2	0	0	0	2	0	0	0	0	2
		Total	3	0	0	1	4	0	0	0	0	4
	Total		5	0	0	1	6	0	0	0	0	6
	Nicholas Co	Adult Female	9	0	0	0	9	0	2	0	2	11
	SO	Adult Male	19	0	0	0	19	0	0	4	4	23
		Juvenile Female	7	0	0	0	7	0	0	0	0	7
		Juvenile Male	6	0	0	0	6	0	1	0	1	7
		Total	41	0	0	0	41	0	3	4	7	48
	Richwood SP	Adult Female	1	0	0	0	1	0	0	0	0	1
		Adult Male	6	0	0	0	6	0	0	2	2	8
		Total	7	0	0	0	7	0	0	2	2	9
	Summersville	Adult Female	2	0	0	0	2	0	0	0	0	2
	PD	Adult Male	4	0	0	0	4	0	2	0	2	6
		Juvenile Female	1	0	0	0	1	0	0	0	0	1
		Juvenile Male	1	0	0	0	1	0	1	0	1	2
		Total	8	0	0	0	8	0	3	0	3	11
	Summersville	Adult Female	2	0	0	0	2	0	0	1	1	3

			Crimes Ag Persons	gainst				Crimes Ag Property	gainst			Total
			Assault Offenses	Forcible Sex Offenses	Murder	Other Crimes Against Persons	Total	Burglary/ B&E	Larceny	Other Crimes Against Property	Total	
Nicholas	Summersville	Adult Male	9	0	0	0	9	0	1	1	2	11
County	SP	Total	11	0	0	0	11	0	1	2	3	14
	Total		67	0	0	0	67	0	7	8	15	82
Ohio County	Ohio Co SO	Adult Female	6	0	0	0	6	0	0	0	0	6
County		Adult Male	4	0	0	0	4	0	0	1	1	5
		Juvenile Male	3	1	0	0	4	0	0	0	0	4
		Total	13	1	0	0	14	0	0	1	1	15
,	Wheeling PD		1	0	0	0	1	0	0	0	0	1
		Adult Female	61	0	0	0	61	0	2	6	8	69
		Adult Male	130	0	0	1	131	3	6	18	27	158
		Juvenile Female	11	0	0	0	11	0	0	0	0	11
		Juvenile Male	9	0	0	0	9	0	0	0	0	9
		Total	212	0	0	1	213	3	8	24	35	248
	Wheeling SP	Adult Female	1	0	0	0	1	0	0	1	1	2
		Adult Male	5	1	1	0	7	1	0	2	3	10
		Total	6	1	1	0	8	1	0	3	4	12
	Total		231	2	1	1	235	4	8	28	40	275
	Franklin SP	Adult Female	1	0	0	0	1	0	0	0	0	1
Journey		Adult Male	2	1	0	0	3	0	0	0	0	3

			Crimes Ag Persons	gainst				Crimes Ag Property	jainst			Total
			Assault Offenses	Forcible Sex Offenses	Murder	Other Crimes Against Persons	Total	Burglary/ B&E	Larceny	Other Crimes Against Property	Total	
Pendleton	Franklin SP	Total	3	1	0	0	4	0	0	0	0	4
County	Pendleton Co	Juvenile Male	2	0	0	0	2	0	0	0	0	2
	SO	Total	2	0	0	0	2	0	0	0	0	2
	Total	l	5	1	0	0	6	0	0	0	0	6
Pleasants	Pleasants Co SO	Adult Male	1	0	0	0	1	0	0	0	0	1
County		Total	1	0	0	0	1	0	0	0	0	1
	_	Adult Male	3	0	0	0	3	0	0	0	0	3
		Juvenile Female	1	0	0	0	1	0	0	0	0	1
		Juvenile Male	1	0	0	0	1	0	0	0	0	1
		Total	5	0	0	0	5	0	0	0	0	5
	St Marys SP	Adult Male	2	0	0	0	2	0	0	0	0	2
		Total	2	0	0	0	2	0	0	0	0	2
	Total		8	0	0	0	8	0	0	0	0	8
Pocahontas	Marlinton SP	Adult Female	2	0	0	0	2	0	0	0	0	2
County		Adult Male	7	0	0	0	7	0	0	2	2	9
		Total	9	0	0	0	9	0	0	2	2	11
	Total		9	0	0	0	9	0	0	2	2	11
Preston	Kingwood SP	Adult Female	0	0	0	0	0	0	1	1	2	2
County		Adult Male	8	0	0	0	8	0	0	0	0	8

			Crimes Ag Persons	gainst				Crimes Ag Property	gainst			Total
			Assault Offenses	Forcible Sex Offenses	Murder	Other Crimes Against Persons	Total	Burglary/ B&E	Larceny	Other Crimes Against Property	Total	
Preston	Kingwood SP	Juvenile Male	2	0	0	0	2	0	0	0	0	2
County		Total	10	0	0	0	10	0	1	1	2	12
	Preston Co SO	Adult Male	1	0	0	0	1	0	0	0	0	1
	50	Total	1	0	0	0	1	0	0	0	0	1
	Total		11	0	0	0	11	0	1	1	2	13
Putnam County	Hurricane PD	Adult Female	2	0	0	0	2	0	0	0	0	2
	-	Adult Male	4	0	0	0	4	0	0	2	2	6
		Juvenile Female	1	0	0	0	1	0	0	0	0	1
		Juvenile Male	1	0	0	0	1	0	0	0	0	1
		Total	8	0	0	0	8	0	0	2	2	10
	Putnam Co SO		2	0	0	0	2	0	0	0	0	2
	30	Adult Female	9	0	0	0	9	0	4	3	7	16
		Adult Male	25	0	0	0	25	1	7	5	13	38
		Juvenile Female	1	0	0	0	1	0	0	0	0	1
		Juvenile Male	1	0	0	0	1	0	0	0	0	1
		Total	38	0	0	0	38	1	11	8	20	58
	Winfield PD	Juvenile Male	2	1	0	0	3	0	0	0	0	3
		Total	2	1	0	0	3	0	0	0	0	3
	Winfield SP	Adult Female	4	0	0	0	4	0	0	2	2	6

			Crimes Against Persons					Crimes Ag Property		Total		
			Assault Offenses	Forcible Sex Offenses	Murder	Other Crimes Against Persons	Total	Burglary/ B&E	Larceny	Other Crimes Against Property	Total	
Putnam	Winfield SP	Adult Male	11	0	0	0	11	1	1	4	6	17
County		Juvenile Male	1	0	0	0	1	0	0	0	0	1
		Total	16	0	0	0	16	1	1	6	8	24
	Total	1	64	1	0	0	65	2	12	16	30	95
Raleigh	Beckley PD	Adult Female	84	0	0	0	84	0	2	16	18	102
County		Adult Male	104	1	0	0	105	4	6	11	21	126
		Juvenile Female	13	0	0	0	13	0	0	3	3	16
		Juvenile Male	52	0	0	1	53	0	1	3	4	57
		Total	253	1	0	1	255	4	9	33	46	301
	Beckley SP		0	0	0	0	0	1	0	1	2	2
		Adult Female	6	0	0	0	6	3	1	3	7	13
		Adult Male	15	0	0	0	15	6	0	5	11	26
		Total	21	0	0	0	21	10	1	9	20	41
	FIRE MARSHAL -	Adult Female	0	0	0	0	0	0	0	1	1	1
	Raleigh	Total	0	0	0	0	0	0	0	1	1	1
	Raleigh Co SO		0	0	0	0	0	0	0	2	2	2
		Adult Female	29	0	0	0	29	0	0	0	0	29
		Adult Male	65	0	0	0	65	4	5	14	23	88
		Juvenile Female	4	0	0	0	4	0	0	0	0	4
		Juvenile Male	12	0	0	0	12	0	0	0	0	12

			Crimes Ag Persons	jainst				Crimes Ag Property	gainst			Total
			Assault Offenses	Forcible Sex Offenses	Murder	Other Crimes Against Persons	Total	Burglary/ B&E	Larceny	Other Crimes Against Property	Total	
Raleigh	Raleigh Co	Total	110	0	0	0	110	4	5	16	25	135
County	Turnpike -	Adult Male	0	0	0	0	0	0	0	1	1	1
	Raleigh	Total	0	0	0	0	0	0	0	1	1	1
	Total		384	1	0	1	386	18	15	60	93	479
Randolph	Elkins PD	Adult Male	3	0	0	0	3	0	0	0	0	3
County		Juvenile Female	1	0	0	0	1	0	0	0	0	1
		Juvenile Male	1	0	0	0	1	0	8	0	8	9
		Total	5	0	0	0	5	0	8	0	8	13
	Elkins SP	Adult Female	0	0	0	0	0	0	0	3	3	3
		Adult Male	8	0	0	0	8	0	2	2	4	12
		Juvenile Female	1	0	0	0	1	0	0	0	0	1
		Juvenile Male	1	0	0	0	1	0	0	0	0	1
		Total	10	0	0	0	10	0	2	5	7	17
	Total		15	0	0	0	15	0	10	5	15	30
Ritchie	Harrisville PD	Adult Male	1	0	0	0	1	0	0	0	0	1
County		Juvenile Female	1	0	0	0	1	0	0	0	0	1
		Total	2	0	0	0	2	0	0	0	0	2
	Harrisville SP		0	0	0	0	0	0	1	0	1	1
		Adult Male	1	0	1	0	2	0	0	0	0	2

			Crimes Ag Persons	gainst				Crimes Ag Property	gainst			Total
			Assault Offenses	Forcible Sex Offenses	Murder	Other Crimes Against Persons	Total	Burglary/ B&E	Larceny	Other Crimes Against Property	Total	
Ritchie	Harrisville SP	Total	1	0	1	0	2	0	1	0	1	3
County	Ritchie Co	Adult Male	1	0	0	0	1	0	0	0	0	1
	SO	Total	1	0	0	0	1	0	0	0	0	1
	Total		4	0	1	0	5	0	1	0	1	6
Roane	Roane Co SO	Adult Female	1	0	0	0	1	0	0	0	0	1
County		Adult Male	1	0	0	0	1	0	1	0	1	2
		Juvenile Male	1	0	0	0	1	0	0	1	1	2
		Total	3	0	0	0	3	0	1	1	2	5
	Spencer PD	Adult Female	1	0	0	0	1	0	0	0	0	1
		Adult Male	4	0	0	0	4	0	0	0	0	4
		Total	5	0	0	0	5	0	0	0	0	5
	Spencer SP	Adult Male	0	0	0	0	0	1	0	0	1	1
		Juvenile Male	1	0	0	0	1	0	0	0	0	1
		Total	1	0	0	0	1	1	0	0	1	2
	Total		9	0	0	0	9	1	1	1	3	12
Summers County	Hinton PD	Adult Female	2	0	0	0	2	0	0	0	0	2
County		Adult Male	2	0	0	0	2	0	0	0	0	2
		Juvenile Female	1	0	0	0	1	0	0	0	0	1
		Juvenile Male	1	0	0	0	1	0	0	0	0	1

			Crimes Ag Persons	gainst				Crimes Ag Property	gainst			Total
			Assault Offenses	Forcible Sex Offenses	Murder	Other Crimes Against Persons	Total	Burglary/ B&E	Larceny	Other Crimes Against Property	Total	
Summers	Hinton PD	Total	6	0	0	0	6	0	0	0	0	6
County	Hinton SP	Adult Female	2	0	0	0	2	0	2	0	2	4
		Adult Male	2	0	0	0	2	0	0	0	0	2
		Juvenile Female	1	0	0	0	1	0	0	0	0	1
		Total	5	0	0	0	5	0	2	0	2	7
	Summers Co SO	Adult Male	0	0	0	0	0	1	0	0	1	1
		Total	0	0	0	0	0	1	0	0	1	1
	Total		11	0	0	0	11	1	2	0	3	14
Taylor	Grafton PD	Adult Male	1	0	0	0	1	0	0	0	0	1
County		Total	1	0	0	0	1	0	0	0	0	1
	Grafton SP	Adult Female	2	0	0	0	2	0	0	1	1	3
		Adult Male	2	0	0	0	2	0	0	0	0	2
		Total	4	0	0	0	4	0	0	1	1	5
	Total		5	0	0	0	5	0	0	1	1	6
Tucker	Parsons SP	Adult Female	1	0	0	0	1	0	1	0	1	2
County		Adult Male	1	0	0	0	1	0	0	0	0	1
		Juvenile Female	1	0	0	0	1	0	0	0	0	1
		Juvenile Male	1	0	0	0	1	0	0	0	0	1
		Total	4	0	0	0	4	0	1	0	1	5

			Crimes Ag Persons	jainst				Crimes Ag Property	gainst			Total
			Assault Offenses	Forcible Sex Offenses	Murder	Other Crimes Against Persons	Total	Burglary/ B&E	Larceny	Other Crimes Against Property	Total	
Tucker	Tucker Co	Juvenile Male	0	0	0	1	1	0	0	0	0	1
County	SO	Total	0	0	0	1	1	0	0	0	0	1
	Total		4	0	0	1	5	0	1	0	1	6
Upshur County	Buckhannon PD	Adult Female	4	0	0	0	4	0	0	0	0	4
County	PU	Adult Male	2	0	0	0	2	0	0	1	1	3
		Juvenile Female	1	0	0	0	1	0	0	0	0	1
		Total	7	0	0	0	7	0	0	1	1	8
	Buckhannon SP	Adult Female	7	0	0	0	7	0	0	0	0	7
		Adult Male	10	0	0	0	10	0	0	1	1	11
		Juvenile Female	2	0	0	0	2	0	0	0	0	2
		Juvenile Male	3	0	0	0	3	0	0	0	0	3
		Total	22	0	0	0	22	0	0	1	1	23
	Upshur Co SO	Adult Female	0	0	0	0	0	0	0	2	2	2
		Adult Male	4	0	0	0	4	0	0	0	0	4
		Juvenile Male	1	0	0	0	1	0	0	0	0	1
		Total	5	0	0	0	5	0	0	2	2	7
	Total		34	0	0	0	34	0	0	4	4	38
	Ceredo PD	Adult Male	1	0	0	0	1	0	0	0	0	1
		Total	1	0	0	0	1	0	0	0	0	1

			Crimes Ag Persons	gainst				Crimes Ag Property	gainst			Total
			Assault Offenses	Forcible Sex Offenses	Murder	Other Crimes Against Persons	Total	Burglary/ B&E	Larceny	Other Crimes Against Property	Total	
Wayne	Kenova PD	Adult Female	1	0	0	0	1	0	0	0	0	1
County		Adult Male	1	0	0	0	1	0	0	1	1	2
		Total	2	0	0	0	2	0	0	1	1	3
	Wayne Co SO	Adult Male	4	0	0	0	4	2	1	0	3	7
	30	Total	4	0	0	0	4	2	1	0	3	7
	Wayne SP	Adult Female	0	0	0	0	0	0	0	1	1	1
		Adult Male	12	0	0	0	12	0	0	3	3	15
		Juvenile Male	2	0	0	0	2	0	0	0	0	2
		Total	14	0	0	0	14	0	0	4	4	18
	Total		21	0	0	0	21	2	1	5	8	29
Webster County	Upperglade SP	Adult Female	2	0	0	0	2	0	0	0	0	2
County	- SF	Adult Male	2	0	0	0	2	0	0	0	0	2
		Juvenile Female	1	0	0	0	1	0	0	0	0	1
		Juvenile Male	1	0	0	0	1	0	0	0	0	1
		Total	6	0	0	0	6	0	0	0	0	6
То	Total		6	0	0	0	6	0	0	0	0	6
Wetzel	Hundred SP	Adult Male	2	0	0	0	2	0	0	0	0	2
County		Total	2	0	0	0	2	0	0	0	0	2
	Paden City	Adult Female	0	0	0	0	0	0	1	0	1	1

			Crimes Ag Persons	gainst				Crimes Ag Property	gainst			Total
			Assault Offenses	Forcible Sex Offenses	Murder	Other Crimes Against Persons	Total	Burglary/ B&E	Larceny	Other Crimes Against Property	Total	
Wetzel	Paden City	Adult Male	2	0	0	0	2	0	1	1	2	4
County	SP	Juvenile Male	1	0	0	0	1	0	0	0	0	1
		Total	3	0	0	0	3	0	2	1	3	6
	Total		5	0	0	0	5	0	2	1	3	8
Wirt	Elizabeth SP	Adult Female	1	0	0	0	1	0	0	1	1	2
County		Adult Male	5	0	0	0	5	0	0	1	1	6
		Total	6	0	0	0	6	0	0	2	2	8
	Wirt Co SO	Adult Male	3	0	0	0	3	1	0	0	1	4
		Total	3	0	0	0	3	1	0	0	1	4
	Total	•	9	0	0	0	9	1	0	2	3	12
Wood County	Parkersburg PD	Adult Female	5	0	0	0	5	2	1	3	6	11
County	FD	Adult Male	41	0	0	0	41	3	6	8	17	58
		Juvenile Female	9	0	0	0	9	0	0	0	0	9
		Juvenile Male	6	0	0	0	6	2	0	1	3	9
		Total	61	0	0	0	61	7	7	12	26	87
	Parkersburg SP	Adult Male	2	0	0	0	2	0	1	1	2	4
	Ji	Juvenile Female	1	0	0	0	1	0	0	0	0	1
		Total	3	0	0	0	3	0	1	1	2	5
	Vienna PD	Adult Female	3	0	0	0	3	0	0	0	0	3

			Crimes Ag Persons	gainst				Crimes Ag Property	ainst			Total
			Assault Offenses	Forcible Sex Offenses	Murder	Other Crimes Against Persons	Total	Burglary/ B&E	Larceny	Other Crimes Against Property	Total	
Wood	Vienna PD	Adult Male	7	0	0	0	7	0	0	1	1	8
County		Juvenile Female	1	0	0	0	1	0	0	0	0	1
		Juvenile Male	3	0	0	0	3	0	0	1	1	4
		Total	14	0	0	0	14	0	0	2	2	16
	Williamstown PD	Adult Female	0	0	0	0	0	0	1	0	1	1
	PD	Adult Male	2	0	0	0	2	0	0	0	0	2
		Juvenile Female	0	0	0	0	0	0	1	0	1	1
		Total	2	0	0	0	2	0	2	0	2	4
	Wood Co SO	Adult Female	9	0	0	0	9	0	0	0	0	9
		Adult Male	27	0	0	0	27	2	4	3	9	36
		Total	36	0	0	0	36	2	4	3	9	45
	Total		116	0	0	0	116	9	14	18	41	157
Wyoming County	Jesse SP	Adult Female	3	0	0	0	3	0	0	0	0	3
County		Adult Male	4	0	0	0	4	0	0	1	1	5
		Total	7	0	0	0	7	0	0	1	1	8
	Oceana PD	Adult Female	0	0	0	0	0	0	0	1	1	1
		Adult Male	4	0	0	0	4	0	0	0	0	4
		Total	4	0	0	0	4	0	0	1	1	5
	Wyoming Co	Adult Male	1	0	0	0	1	0	0	0	0	1

			Crimes Ag Persons	gainst				Crimes Ag Property	jainst			Total
			Assault Offenses	Forcible Sex Offenses	Murder	Other Crimes Against Persons	Total	Burglary/ B&E	Larceny	Other Crimes Against Property	Total	
Wyoming	Wyoming Co	Total	1	0	0	0	1	0	0	0	0	1
County	Total	1	12	0	0	0	12	0	0	2	2	14
Total		3,431	52	7	17	3,507	134	264	548	946	4,453	

Offenses (Group "A") by Agency

2007

COUNTY	
AGENCY	
OFF	ENSE CATEGORY
	OFFENSE

OF OFFENSES

bour	County	TOTAL		687
Barbour Co SO			TOTAL	34
	SEX OFFENSES, FO		RCIBLE	1
		Forcible Rape		1
	ASSA	ULT OFFENSE	S	3
		Simple Assault		3
	BURGLARY/BREA		NG & ENTERING	5
	Burglary/Breaking & Entering			5
	LARC	LARCENY/THEFT OFFENSES		12
		All Other Larcen	ny	8
		Theft From Build	ding	1
		Theft From Moto	or Vehicle	1
		Theft of Motor V	ehicle Parts/Accessories	2
	МОТО	OR VEHICLE TH	IEFT	1
		Motor Vehicle T	heft	1
	COUN	NTERFEITING/F	ORGERY	1
		Counterfeiting/F	orgery	1
	DEST	RUCTION/DAM	AGE/VANDALISM OF PROPERTY	9
		Destruction/Dan	nage/Vandalism of Property	9
	FRAU	ID OFFENSES		1
		False Pretenses	/Swindle/Confidence Game	1
	DRUG	S/NARCOTIC O	FFENSES	1
		Drug/Narcotic V	iolations	1

2007

~	$\overline{}$	П	N	T	V
U	v	u	IN		I

AGENCY

OFFENSE CATEGORY

OFFENSE

Belington PD	TOTAL	54
SEX OFFENSES, F	FORCIBLE	1
Forcible Sodo	omy	1
ASSAULT OFFENS	SES	19
Aggravated A	ssault	1
Intimidation		2
Simple Assau	lt	16
BURGLARY/BREA	KING & ENTERING	3
Burglary/Brea	iking & Entering	3
LARCENY/THEFT	OFFENSES	10
All Other Lard	eny	5
Shoplifting		3
Theft From Bo	uilding	2
MOTOR VEHICLE	THEFT	1
Motor Vehicle	Theft	1
DESTRUCTION/DA	MAGE/VANDALISM OF PROPERTY	15
Destruction/D	amage/Vandalism of Property	15
DRUG/NARCOTIC	OFFENSES	5
Drug Equipme	ent Violations	2
Drug/Narcotic	: Violations	3

2007

\sim	I IN	ITV
UU	יוטי	1 I I

AGENCY

OFFENSE CATEGORY

OFFENSE

Philippi PD	TOTAL	135
SEX OFFENSE	S, FORCIBLE	2
Forcible F	ondling	2
ASSAULT OFF	ENSES	41
Aggravate	ed Assault	3
Intimidati	on	8
Simple As	ssault	30
KIDNAPING/AE	BDUCTION	1
Kidnaping	g/Abduction	1
BURGLARY/BR	REAKING & ENTERING	12
Burglary/	Breaking & Entering	12
LARCENY/THE	FT OFFENSES	38
All Other	Larceny	7
Shopliftin	g	4
Theft From	m Building	16
Theft From	m Coin Operated Machine or Device	1
Theft From	m Motor Vehicle	10
MOTOR VEHIC	LE THEFT	4
Motor Vel	hicle Theft	4
COUNTERFEIT	ING/FORGERY	3
Counterfe	eiting/Forgery	3
DESTRUCTION	N/DAMAGE/VANDALISM OF PROPERTY	19
Destruction	on/Damage/Vandalism of Property	19
FRAUD OFFEN	ISES	4
False Pre	tenses/Swindle/Confidence Game	4
DRUG/NARCO	TIC OFFENSES	11
Drug/Naro	cotic Violations	11

2007

	- V
COUNT	l T

AGENCY

OFFENSE CATEGORY

OFFENSE

Philippi SP	TOTAL	464
SEX OFFE	NSES, FORCIBLE	12
Forc	ible Fondling	6
Forc	ible Rape	2
Ford	ible Sodomy	3
Sexu	ual Assault With An Object	2
SEX OFFE	NSES, NONFORCIBLE	1
Ince	st	1
ASSAULT	OFFENSES	128
Aggı	ravated Assault	41
Intim	nidation	27
Sim	ole Assault	60
KIDNAPIN	G/ABDUCTION	1
Kidn	aping/Abduction	1
BURGLAR	Y/BREAKING & ENTERING	56
Burg	glary/Breaking & Entering	56
LARCENY	/THEFT OFFENSES	98
All C	Other Larceny	34
Pocl	ket-picking	2
Shop	plifting	3
Thef	t From Building	25
Thef	t From Coin Operated Machine or Device	1
Thef	t From Motor Vehicle	19
Thef	t of Motor Vehicle Parts/Accessories	14
MOTOR V	EHICLE THEFT	20
Moto	or Vehicle Theft	20
ARSON		2
Arso	on	2
COUNTER	FEITING/FORGERY	8
Cou	nterfeiting/Forgery	8
DESTRUC	TION/DAMAGE/VANDALISM OF PROPERTY	98
Dest	ruction/Damage/Vandalism of Property	98
EXTORTIO	ON/BLACKMAIL	1
Exto	rtion/Blackmail	1
FRAUD OF	FFENSES	10
False	e Pretenses/Swindle/Confidence Game	6

2007

COUNTY **AGENCY** OFFENSE CATEGORY OFFENSE # OF OFFENSES Impersonation 5 **STOLEN PROPERTY OFFENSES** 4 **Stolen Property Offenses** 4 **DRUG/NARCOTIC OFFENSES** 18 **Drug/Narcotic Violations** 18 **WEAPON LAW VIOLATIONS** 5 **Weapon Law Violations** 5 Berkeley 12640 **County TOTAL**

2007

	- V
COUNT	l T

AGENCY

OFFENSE CATEGORY

OFFENSE

Berkeley Co SO TOTAL	4,522
HOMICIDE OFFENSES	5
Murder and Nonnegligent Manslaughter	4
Negligent Manslaughter	1
SEX OFFENSES, FORCIBLE	55
Forcible Fondling	6
Forcible Rape	1
Sexual Assault With An Object	48
SEX OFFENSES, NONFORCIBLE	3
Incest	2
Statutory Rape	1
ASSAULT OFFENSES	1,218
Aggravated Assault	86
Intimidation	253
Simple Assault	919
KIDNAPING/ABDUCTION	3
Kidnaping/Abduction	3
ROBBERY	39
Robbery	39
BURGLARY/BREAKING & ENTERING	603
Burglary/Breaking & Entering	603
LARCENY/THEFT OFFENSES	1,679
All Other Larceny	1,531
Shoplifting	87
Theft From Building	2
Theft From Motor Vehicle	59
MOTOR VEHICLE THEFT	113
Motor Vehicle Theft	113
ARSON	27
Arson	27
COUNTERFEITING/FORGERY	67
Counterfeiting/Forgery	67
DESTRUCTION/DAMAGE/VANDALISM OF PROPERTY	306
Destruction/Damage/Vandalism of Property	306
EMBEZZLEMENT	4
Embezzlement	4
FRAUD OFFENSES	135

2007

^^	INITY
CO	UNIT

AGENCY

OFFENSE CATEGORY

		# OF OFFENSES	
Credit Card/Autom	natic Teller Fraud	62	
False Pretenses/S	windle/Confidence Game	70	
Impersonation		3	
STOLEN PROPERTY C	FFENSES	32	
Stolen Property Of	ffenses	32	
DRUG/NARCOTIC OFF	ENSES	156	
Drug Equipment V	iolations	3	
Drug/Narcotic Viol	ations	155	
PORNOGRAPHY/OBSO	CENE MATERIAL	3	
Pornography/Obso	cene Material	3	
PROSTITUTION OFFEI	NSES	2	
Assisting or Prome	oting Prostitution	1	
Prostitution		1	
WEAPON LAW VIOLAT	TIONS	30	
Weapon Law Viola	tions	30	
DNR - 2 - Berkeley	TOTAL	4	
WEAPON LAW VIOLAT	TIONS	4	
Weapon Law Viola	tions	4	

2007

	- V
COUNT	l T

AGENCY

OFFENSE CATEGORY

OFFENSE

rtinsburg PD	TOTAL	4,194
HOMICIDE OFFENSE	ES	1
Murder and Non	negligent Manslaughter	1
SEX OFFENSES, FO	RCIBLE	27
Forcible Fondlin	ng	
Forcible Rape		10
Forcible Sodom	у	\$
Sexual Assault \	With An Object	9
ASSAULT OFFENSE	S	702
Aggravated Ass	ault	109
Intimidation		53
Simple Assault		560
KIDNAPING/ABDUC	TION	5
Kidnaping/Abdu	ection	ŧ
ROBBERY		63
Robbery		63
BURGLARY/BREAK	NG & ENTERING	216
Burglary/Breaki	ng & Entering	216
LARCENY/THEFT OF	FFENSES	1,790
All Other Larcer	ny	674
Purse-snatching	9	1
Shoplifting		769
Theft From Moto	or Vehicle	302
Theft of Motor V	ehicle Parts/Accessories	60
MOTOR VEHICLE TH	IEFT	84
Motor Vehicle T	heft	84
ARSON		12
Arson		12
COUNTERFEITING/F	ORGERY	76
Counterfeiting/F		76
	AGE/VANDALISM OF PROPERTY	209
	nage/Vandalism of Property	209
EMBEZZLEMENT		38
Embezzlement		38
FRAUD OFFENSES	amatia Tallan Frand	103
	omatic Teller Fraud	45
False Pretenses	/Swindle/Confidence Game	54

2007

COUN	ΤY	
,	AG	ENCY

OFFENSE CATEGORY

	# OF OFFENSES	
Impersonation	3	
STOLEN PROPERTY OFFENSES	63	
Stolen Property Offenses	63	
DRUG/NARCOTIC OFFENSES	703	
Drug/Narcotic Violations	703	
PORNOGRAPHY/OBSCENE MATERIAL	1	
Pornography/Obscene Material	1	
PROSTITUTION OFFENSES	11	
Assisting or Promoting Prostitution	6	
Prostitution	5	
WEAPON LAW VIOLATIONS	48	
Weapon Law Violations	48	

2007

	- V
COUNT	l T

AGENCY

OFFENSE CATEGORY

OFFENSE

artinsburg SP	TOTAL	3,458
HOMICIDE OFFENSES		3
Murder and Nonne	gligent Manslaughter	3
SEX OFFENSES, FOR	CIBLE	47
Forcible Fondling		16
Forcible Rape		20
Forcible Sodomy		7
Sexual Assault Wit	h An Object	4
SEX OFFENSES, NONF	FORCIBLE	3
Statutory Rape		3
ASSAULT OFFENSES		771
Aggravated Assaul	lt	133
Intimidation		166
Simple Assault		491
KIDNAPING/ABDUCTIO	ON	6
Kidnaping/Abducti	on	6
ROBBERY		22
Robbery		22
BURGLARY/BREAKING	8 & ENTERING	337
Burglary/Breaking	& Entering	337
LARCENY/THEFT OFFI	ENSES	843
All Other Larceny		285
Shoplifting		54
Theft From Buildin	g	86
Theft From Motor \	/ehicle	176
Theft of Motor Veh	icle Parts/Accessories	262
MOTOR VEHICLE THE	FT	104
Motor Vehicle Thef	t	104
ARSON		12
Arson		12
COUNTERFEITING/FOR	RGERY	104
Counterfeiting/For	gery	104
DESTRUCTION/DAMAG	GE/VANDALISM OF PROPERTY	427
Destruction/Damag	ge/Vandalism of Property	427
EMBEZZLEMENT		10
Embezzlement		10
FRAUD OFFENSES		90

2007

		м	_	~
	u	N		T.

AGENCY

OFFENSE CATEGORY

	# OF OFFENSES	
Credit Card/Automatic Teller Fraud	6	
False Pretenses/Swindle/Confidence Game	65	
Impersonation	18	
Wire Fraud	1	
STOLEN PROPERTY OFFENSES	44	
Stolen Property Offenses	44	
DRUG/NARCOTIC OFFENSES	559	
Drug Equipment Violations	2	
Drug/Narcotic Violations	558	
PORNOGRAPHY/OBSCENE MATERIAL	1	
Pornography/Obscene Material	1	
WEAPON LAW VIOLATIONS	35	
Weapon Law Violations	35	
tf Eastern Panhandle Drug & Vio TOTAL	462	
DRUG/NARCOTIC OFFENSES	457	
Drug/Narcotic Violations	457	
WEAPON LAW VIOLATIONS	5	
Weapon Law Violations	5	
Boone County TOTAL	2137	

2007

	- V
COUNT	l T

AGENCY

OFFENSE CATEGORY

OFFENSE

Boone Co SO	TOTAL	403
SEX OFFENSES, FORC	IBLE	16
Forcible Fondling		5
Forcible Rape		2
Forcible Sodomy		2
Sexual Assault With	h An Object	7
SEX OFFENSES, NONF	ORCIBLE	1
Statutory Rape		1
ASSAULT OFFENSES		144
Aggravated Assaul	t	35
Intimidation		44
Simple Assault		65
KIDNAPING/ABDUCTIO	N	1
Kidnaping/Abduction	on	1
ROBBERY		3
Robbery		3
BURGLARY/BREAKING	& ENTERING	49
Burglary/Breaking	& Entering	49
LARCENY/THEFT OFFE	NSES	85
All Other Larceny		59
Pocket-picking		1
Shoplifting		2
Theft From Building	9	5
Theft From Coin Op	perated Machine or Device	1
Theft From Motor V	'ehicle	12
Theft of Motor Vehi	cle Parts/Accessories	5
MOTOR VEHICLE THEF	न	38
Motor Vehicle Thef	t	38
ARSON		2
Arson		2
DESTRUCTION/DAMAG	E/VANDALISM OF PROPERTY	57
Destruction/Damag	e/Vandalism of Property	57
FRAUD OFFENSES		6
Credit Card/Automa	atic Teller Fraud	1
False Pretenses/Sw	vindle/Confidence Game	5
DRUG/NARCOTIC OFFI	ENSES	1

2007

COUNTY

AGENCY

OFFENSE CATEGORY

	# (OF OFFENSES
Drug/Narcotic Vi	olations	1
Danville PD	TOTAL	42
ASSAULT OFFENSES	<u> </u>	5
Simple Assault		5
BURGLARY/BREAKI	NG & ENTERING	4
Burglary/Breakin	g & Entering	4
LARCENY/THEFT OF	FENSES	17
All Other Larceny	<i>(</i>	4
Shoplifting		12
Theft From Build	ing	1
MOTOR VEHICLE TH	EFT	2
Motor Vehicle Th	eft	2
COUNTERFEITING/F	ORGERY	1
Counterfeiting/Fo	orgery	1
DESTRUCTION/DAM/	AGE/VANDALISM OF PROPERT	Υ 4
Destruction/Dam	age/Vandalism of Property	4
FRAUD OFFENSES		3
False Pretenses/	Swindle/Confidence Game	2
Impersonation		1
DRUG/NARCOTIC OF	FENSES	6
Drug/Narcotic Vi	olations	6

2007

	- V
COUNT	l T

AGENCY

OFFENSE CATEGORY

OFFENSE

Danville SP	TOTAL	1,177
SEX	OFFENSES, FORCIBLE	6
	Forcible Fondling	3
	Forcible Rape	1
	Forcible Sodomy	1
	Sexual Assault With An Object	1
ASS	AULT OFFENSES	291
	Aggravated Assault	45
	Intimidation	45
	Simple Assault	202
ROB	BERY	3
	Robbery	3
BUR	GLARY/BREAKING & ENTERING	108
	Burglary/Breaking & Entering	108
LAR	CENY/THEFT OFFENSES	362
	All Other Larceny	224
	Pocket-picking	2
	Purse-snatching	1
	Shoplifting	34
	Theft From Building	17
	Theft From Coin Operated Machine or Device	1
	Theft From Motor Vehicle	6
	Theft of Motor Vehicle Parts/Accessories	77
МОТ	OR VEHICLE THEFT	44
	Motor Vehicle Theft	44
ARS	ON	5
	Arson	5
COU	NTERFEITING/FORGERY	32
	Counterfeiting/Forgery	32
DES	TRUCTION/DAMAGE/VANDALISM OF PROPERTY	164
	Destruction/Damage/Vandalism of Property	164
EMB	EZZLEMENT	1
	Embezzlement	1
FRA	UD OFFENSES	54
	Credit Card/Automatic Teller Fraud	7
	Eales Protonoss/Swindle/Confidence Come	0.5

2007

~	$\overline{}$	П	N	T	V
U	v	u	IN		I

AGENCY

OFFENSE CATEGORY

		# OF OFFENSI	ES
Impersonation			13
Welfare Fraud			1
STOLEN PROPERTY OF	FFENSES		8
Stolen Property Offe	enses		8
DRUG/NARCOTIC OFFE	NSES		89
Drug Equipment Vic	olations		4
Drug/Narcotic Viola	tions		85
PORNOGRAPHY/OBSC	ENE MATERIAL		1
Pornography/Obsce	ene Material		1
WEAPON LAW VIOLATI	ONS		6
Weapon Law Violati	ons		6
DNR - 5 - Boone	TOTAL	13	
DESTRUCTION/DAMAG	E/VANDALISM OF PI	ROPERTY	1
Destruction/Damage	e/Vandalism of Property	у	1
STOLEN PROPERTY OF	FFENSES		1
Stolen Property Offe	enses		1
DRUG/NARCOTIC OFFE	NSES		10
Drug/Narcotic Viola	tions		10
WEAPON LAW VIOLATI			1
Weapon Law Violati	ons		1
FIRE MARSHAL - Boone	TOTAL	1	
ARSON			1
Arson			1

2007

COUNTY

AGENCY

OFFENSE CATEGORY

OFFENSE

Madison PD	TOTAL	162
ASSAULT OFFENS	SES	58
Aggravated A	ssault	8
Intimidation		12
Simple Assau	lt	39
KIDNAPING/ABDU	CTION	1
Kidnaping/Ab	duction	1
ROBBERY		1
Robbery		1
BURGLARY/BREA	KING & ENTERING	14
Burglary/Brea	king & Entering	14
LARCENY/THEFT	OFFENSES	40
All Other Larg	eny	16
Shoplifting		13
Theft From Bu	uilding	4
Theft From M	otor Vehicle	6
Theft of Motor	r Vehicle Parts/Accessories	1
MOTOR VEHICLE	THEFT	7
Motor Vehicle	Theft	7
ARSON		1
Arson		1
COUNTERFEITING	S/FORGERY	2
Counterfeiting	g/Forgery	2
DESTRUCTION/DA	MAGE/VANDALISM OF PROPERTY	19
Destruction/D	amage/Vandalism of Property	19
FRAUD OFFENSES	S	2
Credit Card/A	utomatic Teller Fraud	1
False Pretens	es/Swindle/Confidence Game	1
STOLEN PROPER	TY OFFENSES	1
Stolen Proper	ty Offenses	1
DRUG/NARCOTIC	OFFENSES	13
Drug Equipme	ent Violations	3
Drug/Narcotic	Violations	10
WEAPON LAW VIO	DLATIONS	2
Weapon Law	Violations	•

2007

$\overline{}$	$\overline{}$	П	N	_	<u></u>
U	U	u	IN		T

AGENCY

OFFENSE CATEGORY

OFFENSE

hitesville SP	TOTAL	339
SEX OFFENSES, FORCIB	LE	1
Forcible Rape		1
ASSAULT OFFENSES		56
Aggravated Assault		12
Intimidation		16
Simple Assault		29
ROBBERY		1
Robbery		1
BURGLARY/BREAKING &	ENTERING	40
Burglary/Breaking & B	Entering	40
LARCENY/THEFT OFFEN	SES	99
All Other Larceny		80
Shoplifting		2
Theft From Building		1
Theft From Motor Veh	iicle	10
Theft of Motor Vehicle	Parts/Accessories	6
MOTOR VEHICLE THEFT		5
Motor Vehicle Theft		5
ARSON		2
Arson		2
COUNTERFEITING/FORG	ERY	7
Counterfeiting/Forger	у	7
DESTRUCTION/DAMAGE/	VANDALISM OF PROPERTY	49
Destruction/Damage/	Vandalism of Property	49
EMBEZZLEMENT		1
Embezzlement		1
FRAUD OFFENSES		19
Credit Card/Automation		1
False Pretenses/Swin	dle/Confidence Game	4
Impersonation		3
Wire Fraud		12
STOLEN PROPERTY OFF	ENSES	4
Stolen Property Offen	ses	4
DRUG/NARCOTIC OFFEN	ISES	43
Drug Equipment Viola	ations	4
Drug/Narcotic Violation	ons	42

COUNTY					
AGE	NCY				
	OFFENS	E CATEGORY			
		OFFENSE	\neg		
		OTTENSE		" OF OFFEN	1050
				# OF OFFEN	ISES
	WEA	PON LAW VIOLATION	IS		7
		Weapon Law Violations	5		7
Braxton	County	TOTAL			899
Br	axton Co S	n	TOTAL	225	
<u> </u>		OFFENSES, FORCIBL			1
		Forcible Fondling	-		1
	ASSA	ULT OFFENSES			48
		Aggravated Assault			22
		Intimidation			17
		Simple Assault			13
	BURG	GLARY/BREAKING &	ENTERING		23
		Burglary/Breaking & E	ntering		23
	LARC	ENY/THEFT OFFENS	ES		43
		All Other Larceny			37
		Shoplifting			2
		Theft From Building			2
		Theft of Motor Vehicle	Parts/Accessories		2
	MOTO	OR VEHICLE THEFT			5
		Motor Vehicle Theft			5
	ARSO	ON			1
		Arson			1
	COU	NTERFEITING/FORGE			1
		Counterfeiting/Forgery			1
	DEST		/ANDALISM OF PROPE	RTY	29
		Destruction/Damage/Va	andalism of Property		29
	FRAU	JD OFFENSES False Pretenses/Swind	la/Canfidanaa Cama		13
	DDU				13
	DRUC	G/NARCOTIC OFFENS Drug/Narcotic Violation	_		53
	\ \ /⊏ ∧ I	PON LAW VIOLATION			53 4
	WEA	Weapon Law Violation			4
		Japon Law Floration	-		4

2007

	- V
COUNT	l T

AGENCY

OFFENSE CATEGORY

OFFENSE

utton SP	TOTAL	674
HOMICIDE OFFI	ENSES	1
Murder and	l Nonnegligent Manslaughter	1
SEX OFFENSES	, FORCIBLE	11
Forcible Fo	ondling	2
Forcible Ra	ape	5
Forcible So	odomy	2
Sexual Ass	ault With An Object	2
SEX OFFENSES	, NONFORCIBLE	2
Incest		2
ASSAULT OFFE	NSES	127
Aggravated	l Assault	34
Intimidation	n	18
Simple Ass	ault	75
KIDNAPING/ABI	DUCTION	2
Kidnaping/	Abduction	2
ROBBERY		1
Robbery		1
BURGLARY/BRI	EAKING & ENTERING	35
Burglary/B	reaking & Entering	35
LARCENY/THEF	T OFFENSES	134
All Other L	arceny	40
Purse-snat	ching	2
Shoplifting		7
Theft From	Building	29
Theft From	Coin Operated Machine or Device	2
Theft From	Motor Vehicle	32
Theft of Mo	etor Vehicle Parts/Accessories	22
MOTOR VEHICL	E THEFT	22
Motor Vehi	cle Theft	22
ARSON		3
Arson		3
COUNTERFEITI	NG/FORGERY	12
Counterfeit	ing/Forgery	12
DESTRUCTION/	DAMAGE/VANDALISM OF PROPERTY	114
Dostruction	/Damage/Vandalism of Property	444

COUNTY				
AGI	ENCY			
	OFFENS	E CATEGORY		
	0112110			
		OFFENSE		
			# OF OFFEN	ISES
	EMBI	EZZLEMENT		1
		Embezzlement		1
	FRAU	JD OFFENSES		26
		False Pretenses/Swindle/Confidence Game		23
		Impersonation		4
	STOL	EN PROPERTY OFFENSES		7
		Stolen Property Offenses		7
	DRU	G/NARCOTIC OFFENSES		167
		Drug/Narcotic Violations		167
	WEA	PON LAW VIOLATIONS		8
		Weapon Law Violations		8
Brooke	County	TOTAL		912
В	ethany PD	TOTAL	11	
	ASSA	AULT OFFENSES		5
		Aggravated Assault		1
		Intimidation		2
		Simple Assault		2
	BURG	GLARY/BREAKING & ENTERING		1
		Burglary/Breaking & Entering		1
	COU	NTERFEITING/FORGERY		1
		Counterfeiting/Forgery		1
	DES1	RUCTION/DAMAGE/VANDALISM OF PROP	ERTY	2
		Destruction/Damage/Vandalism of Property		2
	DRU	G/NARCOTIC OFFENSES		2
		Drug/Narcotic Violations		2

2007

	- V
COUNT	l T

AGENCY

OFFENSE CATEGORY

OFFENSE

Brooke Co SO	TOTAL	522
HOMICIDE OFFENSES		1
Murder and Nonnegl	igent Manslaughter	1
SEX OFFENSES, FORCI	BLE	4
Forcible Fondling		3
Forcible Rape		1
SEX OFFENSES, NONFO	RCIBLE	3
Statutory Rape		3
ASSAULT OFFENSES		153
Aggravated Assault		25
Intimidation		27
Simple Assault		101
KIDNAPING/ABDUCTION	I	1
Kidnaping/Abduction	1	1
ROBBERY		1
Robbery		1
BURGLARY/BREAKING	& ENTERING	65
Burglary/Breaking &	Entering	65
LARCENY/THEFT OFFEN	ISES	121
All Other Larceny		79
Pocket-picking		1
Purse-snatching		1
Shoplifting		1
Theft From Building		11
Theft From Coin Ope	erated Machine or Device	2
Theft From Motor Ve	hicle	24
Theft of Motor Vehic	le Parts/Accessories	3
MOTOR VEHICLE THEFT	•	16
Motor Vehicle Theft		16
ARSON		4
Arson		4
COUNTERFEITING/FORG	BERY	8
Counterfeiting/Forge		8
	VANDALISM OF PROPERTY	84
	/Vandalism of Property	84
EMBEZZLEMENT		2
Embezzlement		2

2007

OF OFFENSES

COUNTY	
AG	ENCY
	OFFENSE CATEGORY

FRAUD OFFENSES	25	
Credit Card/Automatic Teller Fraud	6	
False Pretenses/Swindle/Confidence Game	15	
Impersonation	4	
STOLEN PROPERTY OFFENSES	1	
Stolen Property Offenses	1	
DRUG/NARCOTIC OFFENSES	30	
Drug Equipment Violations	1	
Drug/Narcotic Violations	29	
WEAPON LAW VIOLATIONS	2	
Weapon Law Violations	2	

2007

	- V
COUNT	l T

AGENCY

OFFENSE CATEGORY

OFFENSE

ollansbee PD	TOTAL	169
SEX OFFENSES, FOR	CIBLE	1
Forcible Fondling	9	1
ASSAULT OFFENSES	6	42
Aggravated Assa	ult	6
Intimidation		8
Simple Assault		28
KIDNAPING/ABDUCT	ION	1
Kidnaping/Abduc	etion	1
ROBBERY		2
Robbery		2
BURGLARY/BREAKIN	NG & ENTERING	23
Burglary/Breakin	g & Entering	23
LARCENY/THEFT OF	FENSES	44
All Other Larceny	1	7
Pocket-picking		3
Purse-snatching		1
Shoplifting		1
Theft From Build	ing	13
Theft From Motor	r Vehicle	19
MOTOR VEHICLE THI	EFT	7
Motor Vehicle The	eft	7
ARSON		2
Arson		2
COUNTERFEITING/FO	DRGERY	2
Counterfeiting/Fo	orgery	2
	AGE/VANDALISM OF PROPERTY	29
Destruction/Dama	age/Vandalism of Property	29
FRAUD OFFENSES		4
False Pretenses/S	Swindle/Confidence Game	3
Impersonation		1
STOLEN PROPERTY		2
Stolen Property C	Offenses	2
DRUG/NARCOTIC OF		10
Drug/Narcotic Vic	olations	10

2007

	- V
COUNT	l T

AGENCY

OFFENSE CATEGORY

OFFENSE

ellsburg PD	TOTAL	105
SEX OFFENSES, F	ORCIBLE	1
Forcible Fond	ling	1
SEX OFFENSES, N	ONFORCIBLE	1
Statutory Rape	e	1
ASSAULT OFFENS	ES	14
Aggravated As	ssault	1
Intimidation		2
Simple Assaul	t	11
ROBBERY		1
Robbery		1
BURGLARY/BREA	KING & ENTERING	16
Burglary/Break	king & Entering	16
LARCENY/THEFT (OFFENSES	32
All Other Larce	eny	22
Shoplifting		1
Theft From Mo	otor Vehicle	9
MOTOR VEHICLE	THEFT	4
Motor Vehicle	Theft	4
ARSON		1
Arson		1
COUNTERFEITING	/FORGERY	3
Counterfeiting	/Forgery	3
DESTRUCTION/DA	MAGE/VANDALISM OF PROPERTY	17
Destruction/Da	amage/Vandalism of Property	17
FRAUD OFFENSES	6	11
False Pretense	es/Swindle/Confidence Game	9
Impersonation	1	2
DRUG/NARCOTIC	OFFENSES	3
Drug/Narcotic	Violations	3
WEAPON LAW VIO	LATIONS	1
Weapon Law \	/iolations	1

2007


	- V
COUNT	l T

AGENCY

OFFENSE CATEGORY

OFFENSE

Wellsburg SP	TOTAL	105	
SEX OFFENSES, FORCIBLE		5	
Forcible Fondling		1	
Forcible Rape		2	
Sexual Assault With An C	Object	2	
SEX OFFENSES, NONFORC	BLE	2	
Incest		2	
ASSAULT OFFENSES		15	
Aggravated Assault		5	
Intimidation		4	
Simple Assault		6	
KIDNAPING/ABDUCTION		1	
Kidnaping/Abduction		1	
BURGLARY/BREAKING & EN	NTERING	8	
Burglary/Breaking & Ente	ering	8	
LARCENY/THEFT OFFENSE	S	15	
All Other Larceny		9	
Theft From Motor Vehicle	•	1	
Theft of Motor Vehicle Pa	rts/Accessories	5	
MOTOR VEHICLE THEFT		3	
Motor Vehicle Theft		3	
COUNTERFEITING/FORGER	Υ	4	
Counterfeiting/Forgery		4	
DESTRUCTION/DAMAGE/VA	NDALISM OF PROPERTY	11	
Destruction/Damage/Van	dalism of Property	11	
EMBEZZLEMENT		1	
Embezzlement		1	
FRAUD OFFENSES		10	
Credit Card/Automatic Te	eller Fraud	5	
False Pretenses/Swindle/	Confidence Game	4	
Impersonation		1	
DRUG/NARCOTIC OFFENSE	S	27	
Drug/Narcotic Violations		27	
PORNOGRAPHY/OBSCENE	MATERIAL	2	
Pornography/Obscene M	aterial	2	
WEAPON LAW VIOLATIONS		1	
Weapon Law Violations			



2007

\sim	I IN	ITV
UU	יוטי	1 I I

AGENCY

OFFENSE CATEGORY

OFFENSE

arboursville PD	TOTAL	1,203
SEX OFFENSES, FO	RCIBLE	3
Forcible Fondlin	ng	3
SEX OFFENSES, NO	ONFORCIBLE	1
Statutory Rape		1
ASSAULT OFFENSE	S	126
Aggravated Ass	sault	15
Intimidation		12
Simple Assault		99
ROBBERY		8
Robbery		8
BURGLARY/BREAK	ING & ENTERING	61
Burglary/Breaki	ng & Entering	61
LARCENY/THEFT O	FFENSES	700
All Other Larcer	ny	78
Shoplifting		536
Theft From Buil	ding	18
Theft From Coir	n Operated Machine or Device	1
Theft From Mot	or Vehicle	38
Theft of Motor \	/ehicle Parts/Accessories	30
MOTOR VEHICLE T	HEFT	7
Motor Vehicle T	heft	7
ARSON		3
Arson		3
COUNTERFEITING/F	FORGERY	20
Counterfeiting/F	- Forgery	20
DESTRUCTION/DAN	AGE/VANDALISM OF PROPERTY	121
Destruction/Dar	nage/Vandalism of Property	121
EMBEZZLEMENT		24
Embezzlement		24
FRAUD OFFENSES		42
Credit Card/Aut	omatic Teller Fraud	15
False Pretenses	s/Swindle/Confidence Game	26
Impersonation		1
STOLEN PROPERTY	Y OFFENSES	8
Stolen Property	Offenses	8
DRUG/NARCOTIC O	EEENGEG	69

AGENCY OFFENSE CATEGORY OFFENSE	
	# OF OFFENSES
Drug Equipment Violations	4
Drug/Narcotic Violations	67
WEAPON LAW VIOLATIONS	7
Weepen Law Violations	_

2007

\sim	I IN	ITV
UU	יוטי	1 I I

AGENCY

OFFENSE CATEGORY

OFFENSE

abell CO SO	TOTAL	3,869
HOMICIDE OFFENS	SES	1
Murder and No	onnegligent Manslaughter	1
SEX OFFENSES, F	ORCIBLE	38
Forcible Fond	ling	18
Forcible Rape		15
Forcible Sodo	my	5
Sexual Assaul	t With An Object	1
SEX OFFENSES, N	ONFORCIBLE	4
Statutory Rape	•	4
ASSAULT OFFENS	ES	799
Aggravated As	ssault	43
Intimidation		10
Simple Assaul	t	746
KIDNAPING/ABDU	CTION	7
Kidnaping/Abo	duction	7
ROBBERY		37
Robbery		37
BURGLARY/BREAI	KING & ENTERING	431
Burglary/Breal	king & Entering	431
LARCENY/THEFT (OFFENSES	1,093
All Other Larce	eny	615
Purse-snatchi	ng	2
Shoplifting		134
Theft From Co	in Operated Machine or Device	1
Theft From Mo	otor Vehicle	248
Theft of Motor	Vehicle Parts/Accessories	96
MOTOR VEHICLE 1	THEFT	154
Motor Vehicle	Theft	154
ARSON		12
Arson		12
COUNTERFEITING	/FORGERY	73
Counterfeiting	/Forgery	73
DESTRUCTION/DA	MAGE/VANDALISM OF PROPERTY	763
Destruction/Da	amage/Vandalism of Property	763
EMBEZZLEMENT		42
Fmhezzlement	•	40

2007

~	$\overline{}$	П	N	T	V
U	v	u	IN		I

AGENCY

OFFENSE CATEGORY

		# OF OFFENSE	S
FRAUD OFFENSES		1	21
Credit Card/Automat	tic Teller Fraud		51
False Pretenses/Swi	indle/Confidence Game		56
Impersonation			14
STOLEN PROPERTY OF	FENSES		22
Stolen Property Offe	enses		22
DRUG/NARCOTIC OFFE	NSES	2	247
Drug Equipment Vio	lations		1
Drug/Narcotic Violat	ions	:	247
WEAPON LAW VIOLATION	ONS		20
Weapon Law Violation	ons		20
DNR - 5 - Cabell	TOTAL	1	
DRUG/NARCOTIC OFFE	NSES		1
Drug/Narcotic Violat	ions		1
FIRE MARSHAL - Cabell	TOTAL	5	
ARSON		5	
Arson			5

2007

$\overline{}$	$\overline{}$	П	N	_	<u></u>
U	U	u	IN		T

AGENCY

OFFENSE CATEGORY

OFFENSE

Huntington PD	TOTAL	10,195
HOMICIDE OFFENSES		9
Murder and Nonne	gligent Manslaughter	9
SEX OFFENSES, FORC	IBLE	130
Forcible Fondling		36
Forcible Rape		74
Forcible Sodomy		2
Sexual Assault With	h An Object	18
SEX OFFENSES, NONF	ORCIBLE	2
Statutory Rape		2
ASSAULT OFFENSES		1,568
Aggravated Assaul	t	174
Intimidation		1
Simple Assault		1,393
KIDNAPING/ABDUCTIO	N	12
Kidnaping/Abduction	on	12
ROBBERY		288
Robbery		288
BURGLARY/BREAKING	& ENTERING	1,802
Burglary/Breaking	& Entering	1,802
LARCENY/THEFT OFFE	ENSES	3,281
All Other Larceny		2,203
Purse-snatching		5
Shoplifting		90
Theft From Building	g	29
Theft From Motor V	ehicle	953
Theft of Motor Vehi	cle Parts/Accessories	1
MOTOR VEHICLE THEF		479
Motor Vehicle Thef		479
ARSON		39
Arson		39
COUNTERFEITING/FOR	RGERY	187
Counterfeiting/Forg		187
	SE/VANDALISM OF PROPERTY	1,654
	e/Vandalism of Property	1,654
EMBEZZLEMENT		41
Embezzlement		41

2007

CO	LINTY
UU	OITI

AGENCY

OFFENSE CATEGORY

OFFENSE

OF OFFENSES **FRAUD OFFENSES** 211 **Credit Card/Automatic Teller Fraud** 7 False Pretenses/Swindle/Confidence Game 200 Impersonation 1 **Welfare Fraud** 3 **STOLEN PROPERTY OFFENSES** 2 **Stolen Property Offenses** 2 **DRUG/NARCOTIC OFFENSES** 382 **Drug/Narcotic Violations** 382 **PROSTITUTION OFFENSES** 91 **Assisting or Promoting Prostitution** 1 Prostitution 90 **WEAPON LAW VIOLATIONS 17 Weapon Law Violations** 17

2007

$\overline{}$	$\overline{}$	П	N	_	<u></u>
U	U	u	IN		T

AGENCY

OFFENSE CATEGORY

OFFENSE

luntington SP	TOTAL	2,677
HOMICIDE OFFENSES		1
Murder and Nonneg	gligent Manslaughter	1
SEX OFFENSES, FORC	IBLE	29
Forcible Fondling		21
Forcible Rape		6
Forcible Sodomy		1
Sexual Assault With	h An Object	1
SEX OFFENSES, NONF	ORCIBLE	3
Statutory Rape		3
ASSAULT OFFENSES		442
Aggravated Assaul	t	25
Intimidation		58
Simple Assault		360
KIDNAPING/ABDUCTIO	N	2
Kidnaping/Abduction	on	2
ROBBERY		6
Robbery		6
BURGLARY/BREAKING	& ENTERING	228
Burglary/Breaking	& Entering	228
LARCENY/THEFT OFFE	ENSES	1,162
All Other Larceny		426
Purse-snatching		13
Shoplifting		401
Theft From Building	g	5
Theft From Coin Op	perated Machine or Device	1
Theft From Motor V	'ehicle	90
Theft of Motor Vehi	cle Parts/Accessories	228
MOTOR VEHICLE THEF	न	80
Motor Vehicle Thef	t	80
ARSON		1
Arson		1
COUNTERFEITING/FOR	RGERY	54
Counterfeiting/Forg	gery	54
DESTRUCTION/DAMAG	EE/VANDALISM OF PROPERTY	318
Destruction/Damag	e/Vandalism of Property	318

2007

		м	_	~
	u	N		T.

AGENCY

OFFENSE CATEGORY

	# OF OFFENSES	•
EMBEZZLEMENT	25	
Embezzlement	25	
EXTORTION/BLACKMAIL	1	
Extortion/Blackmail	1	
FRAUD OFFENSES	114	
Credit Card/Automatic Teller Fraud	51	
False Pretenses/Swindle/Confidence Game	48	
Impersonation	15	
STOLEN PROPERTY OFFENSES	5	
Stolen Property Offenses	5	
DRUG/NARCOTIC OFFENSES	189	
Drug Equipment Violations	1	
Drug/Narcotic Violations	188	
PROSTITUTION OFFENSES	2	
Assisting or Promoting Prostitution	2	
WEAPON LAW VIOLATIONS	12	
Weapon Law Violations	12	

2007

_					
C			NI	T	v
U	U	u	IV		•

AGENCY

OFFENSE CATEGORY

OFFENSE

Marshall Univ Police	TOTAL	528
ASSAULT OFFENSES		58
Aggravated Assault		4
Intimidation		24
Simple Assault		30
KIDNAPING/ABDUCTIO	N	1
Kidnaping/Abduction	on	1
ROBBERY		2
Robbery		2
BURGLARY/BREAKING	& ENTERING	19
Burglary/Breaking &	& Entering	19
LARCENY/THEFT OFFE	NSES	233
All Other Larceny		25
Pocket-picking		2
Theft From Building	I	149
Theft From Coin Op	erated Machine or Device	5
Theft From Motor V	ehicle	41
Theft of Motor Vehic	cle Parts/Accessories	11
MOTOR VEHICLE THEF	т	4
Motor Vehicle Theft		4
ARSON		2
Arson		2
COUNTERFEITING/FOR	GERY	5
Counterfeiting/Forg	ery	5
DESTRUCTION/DAMAG	E/VANDALISM OF PROPERTY	107
Destruction/Damage	e/Vandalism of Property	107
FRAUD OFFENSES		14
Credit Card/Automa	tic Teller Fraud	3
False Pretenses/Sw	indle/Confidence Game	11
STOLEN PROPERTY OF	FFENSES	21
Stolen Property Offe	enses	21
DRUG/NARCOTIC OFFE	ENSES	53
Drug Equipment Vic	plations	1
Drug/Narcotic Viola	tions	52
WEAPON LAW VIOLATI	ONS	9
Weapon Law Violati	ions	9

2007

_	\sim			~
	m	ш		v
v	•	_	4 I	

AGENCY

OFFENSE CATEGORY

OFFENSE

Milton PD	TOTAL	156
SEX OFFENSES	S, FORCIBLE	1
Forcible Fo	ondling	1
SEX OFFENSES	S, NONFORCIBLE	1
Statutory F	Rape	1
ASSAULT OFFE		39
Aggravate	d Assault	6
Intimidatio	n	3
Simple Ass	sault	30
ROBBERY		1
Robbery		1
BURGLARY/BR	EAKING & ENTERING	27
Burglary/B	reaking & Entering	27
LARCENY/THE		54
All Other L	arceny	22
Shoplifting	1	3
Theft From	n Building	11
Theft From	Coin Operated Machine or Device	1
Theft From	n Motor Vehicle	17
MOTOR VEHICL	E THEFT	4
Motor Vehi	icle Theft	4
COUNTERFEITI	NG/FORGERY	1
Counterfei	ting/Forgery	1
DESTRUCTION	/DAMAGE/VANDALISM OF PROPER	RTY 3
Destructio	n/Damage/Vandalism of Property	3
DRUG/NARCOT	IC OFFENSES	23
Drug Equi _l	oment Violations	5
Drug/Narce	otic Violations	18
WEAPON LAW	VIOLATIONS	2
Weapon La	aw Violations	2

2007

COUNTY	
AGENCY	
OFFENSE CATEGORY OFFENSE	
	# OF OFFENSES
tf Huntington Drug & Vio Crime TOTAL	28
COUNTERFEITING/FORGERY	1
Counterfeiting/Forgery	1
STOLEN PROPERTY OFFENSES	1
Stolen Property Offenses	1
DRUG/NARCOTIC OFFENSES	25
Drug/Narcotic Violations	25
WEAPON LAW VIOLATIONS	1
Weapon Law Violations	1
Calhoun County TOTAL	449
FIRE MARSHAL - Calhoun TOTAL	1
ARSON	1

Arson

2007

$\boldsymbol{\sim}$	$\hat{}$		NI	τ	•
U	U	u	IN		r

AGENCY

OFFENSE CATEGORY

OFFENSE

Grantsville SP	TOTAL	448
SEX OFFENSE	S, FORCIBLE	9
Forcible F	ondling	4
Forcible R	ape	1
Forcible S	odomy	2
Sexual As	sault With An Object	2
SEX OFFENSES	S, NONFORCIBLE	1
Incest		1
ASSAULT OFFI	ENSES	107
Aggravate	d Assault	19
Intimidation	on	19
Simple As	sault	70
KIDNAPING/AB	DUCTION	1
Kidnaping	/Abduction	1
BURGLARY/BR	EAKING & ENTERING	52
Burglary/E	Breaking & Entering	52
LARCENY/THE	FT OFFENSES	80
All Other I	arceny	45
Pocket-pic	cking	1
Purse-sna	tching	1
Shoplifting	g	2
Theft From	n Building	10
Theft Fron	n Coin Operated Machine or Device	1
Theft Fron	n Motor Vehicle	11
Theft of M	otor Vehicle Parts/Accessories	9
MOTOR VEHIC	LE THEFT	31
Motor Veh	icle Theft	31
ARSON		7
Arson		7
COUNTERFEIT	ING/FORGERY	6
Counterfe	iting/Forgery	6
DESTRUCTION	/DAMAGE/VANDALISM OF PROPERTY	100
Destruction	n/Damage/Vandalism of Property	100
EMBEZZLEMEN	NT	1
Embezzlei	ment	1
FRAUD OFFEN	SES	10

COUNTY	OFFENSE CATEGORY OFFENSE	
		# OF OFFENSES
	False Pretenses/Swindle/Confidence Game	6
	Impersonation	4
	STOLEN PROPERTY OFFENSES	1
	Stolen Property Offenses	1
	DRUG/NARCOTIC OFFENSES	38
	Drug Equipment Violations	1
	Drug/Narcotic Violations	38
	WEAPON LAW VIOLATIONS	2
	Weapon Law Violations	2
Clay	County TOTAL	422

2007

	- V
COUNT	l T

AGENCY

OFFENSE CATEGORY

OFFENSE

Clay SP	TO	TAL	431
	SEX OFFENSES, FORCIBLE		11
	Forcible Fondling		6
	Forcible Rape		4
	Sexual Assault With An Object		1
	ASSAULT OFFENSES		97
	Aggravated Assault		18
	Intimidation		12
	Simple Assault		67
	ROBBERY		1
	Robbery		1
	BURGLARY/BREAKING & ENTERI	NG	58
	Burglary/Breaking & Entering		58
	LARCENY/THEFT OFFENSES		81
	All Other Larceny		49
	Pocket-picking		1
	Shoplifting		3
	Theft From Building		1
	Theft From Motor Vehicle		8
	Theft of Motor Vehicle Parts/Ac	cessories	19
	MOTOR VEHICLE THEFT		25
	Motor Vehicle Theft		25
	ARSON		6
	Arson		6
	COUNTERFEITING/FORGERY		54
	Counterfeiting/Forgery		54
	DESTRUCTION/DAMAGE/VANDAL	ISM OF PROPERTY	46
	Destruction/Damage/Vandalism	of Property	46
	FRAUD OFFENSES		14
	Credit Card/Automatic Teller Fra	aud	5
	False Pretenses/Swindle/Confid	lence Game	7
	Impersonation		2
	DRUG/NARCOTIC OFFENSES		33
	Drug Equipment Violations		1
	Drug/Narcotic Violations		32
	PORNOGRAPHY/OBSCENE MATE	RIΔI	1

2007

COUNTY	<u></u>			
AGEN	CY			
	OFFENSE CATEGORY	7		
	OFFENSE	-		
	OTTENOL		" OF OFFENORO	
			# OF OFFENSES	
	Pornography/Ob	scene Material	1	
	WEAPON LAW VIOLA	ATIONS	4	
	Weapon Law Vio	lations	4	
FIRE	E MARSHAL - Clay	TOTAL	1	
	ARSON		1	
	Arson		1	
Doddridge	County TOTAL		218	
Dod	dridge Co SO	TOTAL	58	
	SEX OFFENSES, FOR	RCIBLE	4	
	Forcible Fondling	g	3	
	Sexual Assault V	Vith An Object	1	
	ASSAULT OFFENSES	3	29	
	Aggravated Assa	ult	1	
	Intimidation		3	
	Simple Assault		25	
	BURGLARY/BREAKIN	NG & ENTERING	1	
	Burglary/Breakin	g & Entering	1	
	LARCENY/THEFT OF	FENSES	10	
	All Other Larceny	У	9	
	Theft From Moto	r Vehicle	1	
	MOTOR VEHICLE TH	EFT	2	
	Motor Vehicle Th	eft	2	
	ARSON		1	
	Arson		1	
	DRUG/NARCOTIC OF		9	
	Drug Equipment		1	
	Drug/Narcotic Vi		8	
	WEAPON LAW VIOLA	ATIONS	2	

Weapon Law Violations

2007

$\overline{}$	IINITV
CO	OIN I I

AGENCY

OFFENSE CATEGORY

OFFENSE

West Union PD	TOTAL	28
ASSAULT OFFENSE	ES	8
Simple Assault		8
BURGLARY/BREAK	ING & ENTERING	4
Burglary/Break	ing & Entering	4
LARCENY/THEFT O	FFENSES	9
All Other Larce	ny	3
Purse-snatchin	g	1
Theft From Bui	lding	4
Theft From Mot	tor Vehicle	1
DESTRUCTION/DAM	MAGE/VANDALISM OF PROPERTY	5
Destruction/Da	mage/Vandalism of Property	5
DRUG/NARCOTIC C	OFFENSES	2
Drug/Narcotic \	Violations	2

2007

	- V
COUNT	l T

AGENCY

OFFENSE CATEGORY

OFFENSE

West Union		TOTAL	132
SE	X OFFENSES, FORCIE	BLE	
	Forcible Fondling		
	Forcible Sodomy		
	Sexual Assault With	An Object	;
AS	SAULT OFFENSES		36
	Aggravated Assault		
	Intimidation		1:
	Simple Assault		19
BU	RGLARY/BREAKING	& ENTERING	2
	Burglary/Breaking &	Entering	2
LA	RCENY/THEFT OFFEN	ISES	1
	All Other Larceny		1
	Theft From Building		;
	Theft From Coin Ope	rated Machine or Device	
	Theft From Motor Ve	hicle	
MC	TOR VEHICLE THEFT	•	
	Motor Vehicle Theft		
CC	UNTERFEITING/FORC	BERY	
	Counterfeiting/Forge	ry	:
DE	STRUCTION/DAMAGE	/VANDALISM OF PROPERTY	19
	Destruction/Damage	Vandalism of Property	1
EN	IBEZZLEMENT		•
	Embezzlement		
EX	TORTION/BLACKMAII	_	•
	Extortion/Blackmail		
FR	AUD OFFENSES		•
	Credit Card/Automat		
	False Pretenses/Swi	ndle/Confidence Game	
	Impersonation		
DR	UG/NARCOTIC OFFEI	NSES	10
	Drug Equipment Viol	ations	:
	Drug/Narcotic Violati	ons	1
WE	EAPON LAW VIOLATION		2
	Weapon Law Violation	ns	:
Count	y TOTAL		3087

2007

OF OFFENSES

2

20	HIN	Υ
CO	UN	HT

AGENCY

OFFENSE CATEGORY

OFFENSE

All Other Larceny Shoplifting

Theft of Motor Vehicle Parts/Accessories

DESTRUCTION/DAMAGE/VANDALISM OF PROPERTY

Destruction/Damage/Vandalism of Property

Ansted PD TOTAL 24 **SEX OFFENSES, FORCIBLE** 1 Forcible Fondling 1 **ASSAULT OFFENSES** 6 **Aggravated Assault** Simple Assault 5 **BURGLARY/BREAKING & ENTERING** 2 **Burglary/Breaking & Entering** LARCENY/THEFT OFFENSES 8

2007

$\overline{}$	$\overline{}$	П	N	_	<u></u>
U	U	u	IN		T

AGENCY

OFFENSE CATEGORY

OFFENSE

Fayette Co SO	TOTAL	1,727
HOMICIDE OFFENSES		3
Murder and Nonneg	ligent Manslaughter	3
SEX OFFENSES, FORC	IBLE	36
Forcible Fondling		14
Forcible Rape		16
Forcible Sodomy		4
Sexual Assault With	n An Object	2
ASSAULT OFFENSES		537
Aggravated Assault		91
Intimidation		91
Simple Assault		371
KIDNAPING/ABDUCTIO	N	2
Kidnaping/Abduction	on	2
ROBBERY		9
Robbery		9
BURGLARY/BREAKING	& ENTERING	285
Burglary/Breaking &	& Entering	285
LARCENY/THEFT OFFE	NSES	323
All Other Larceny		190
Purse-snatching		2
Shoplifting		5
Theft From Building	I	2
Theft From Coin Op	erated Machine or Device	3
Theft From Motor V	ehicle	67
Theft of Motor Vehic	cle Parts/Accessories	59
MOTOR VEHICLE THEF	т	78
Motor Vehicle Theft		78
ARSON		11
Arson		11
COUNTERFEITING/FOR	GERY	21
Counterfeiting/Forg	ery	21
DESTRUCTION/DAMAG	E/VANDALISM OF PROPERTY	292
Destruction/Damage	e/Vandalism of Property	292
EXTORTION/BLACKMA	IL	1
Extortion/Blackmail		1

2007

COUNTY

AGENCY

OFFENSE CATEGORY

OFFENSE

OF OFFENSES **FRAUD OFFENSES** 49 **Credit Card/Automatic Teller Fraud** 4 False Pretenses/Swindle/Confidence Game 45 **STOLEN PROPERTY OFFENSES** 6 **Stolen Property Offenses** 6 **DRUG/NARCOTIC OFFENSES** 29 **Drug/Narcotic Violations** 29 PORNOGRAPHY/OBSCENE MATERIAL 2 Pornography/Obscene Material 2 **PROSTITUTION OFFENSES** 1 **Assisting or Promoting Prostitution** 1 **WEAPON LAW VIOLATIONS** 21 **Weapon Law Violations** 21

2007

	- V
COUNT	l T

AGENCY

OFFENSE CATEGORY

OFFENSE

OF OFFENSES 127 **Fayetteville PD TOTAL SEX OFFENSES, FORCIBLE** 1 Forcible Fondling 1 **ASSAULT OFFENSES** Intimidation 7 Simple Assault **ROBBERY** Robbery **BURGLARY/BREAKING & ENTERING** 10 **Burglary/Breaking & Entering** 10 LARCENY/THEFT OFFENSES 71 **All Other Larceny** 16 **Shoplifting** 17 Theft From Building 26 **Theft From Motor Vehicle** 6 Theft of Motor Vehicle Parts/Accessories **MOTOR VEHICLE THEFT Motor Vehicle Theft COUNTERFEITING/FORGERY** 2 Counterfeiting/Forgery 2 **DESTRUCTION/DAMAGE/VANDALISM OF PROPERTY** 23 Destruction/Damage/Vandalism of Property 23 **FRAUD OFFENSES** 4 **Credit Card/Automatic Teller Fraud** 1 False Pretenses/Swindle/Confidence Game 2 Impersonation FIRE MARSHAL - Fayette **TOTAL** 2 **ARSON** 2 Arson

2007

OF OFFENSES

COUN	ΤY	l

AGENCY

OFFENSE CATEGORY

OFFENSE

Gauley Bridge PD TOTAL 21 **ASSAULT OFFENSES** 7 Simple Assault 7 **BURGLARY/BREAKING & ENTERING Burglary/Breaking & Entering** LARCENY/THEFT OFFENSES **All Other Larceny** 3 **Shoplifting Theft From Motor Vehicle COUNTERFEITING/FORGERY** Counterfeiting/Forgery **DESTRUCTION/DAMAGE/VANDALISM OF PROPERTY** Destruction/Damage/Vandalism of Property **FRAUD OFFENSES**

False Pretenses/Swindle/Confidence Game

2007

~	$\overline{}$	П	N	T	V
U	v	u	IN		I

AGENCY

OFFENSE CATEGORY

OFFENSE

Gauley Bridge SP	TOTAL	185
SEX OFFENSES, FOR	CIBLE	1
Forcible Fondling	1	1
ASSAULT OFFENSES	3	33
Aggravated Assa	ult	4
Intimidation		7
Simple Assault		22
BURGLARY/BREAKIN	IG & ENTERING	23
Burglary/Breakin	g & Entering	23
LARCENY/THEFT OF	FENSES	64
All Other Larceny	,	38
Theft From Build	ing	2
Theft From Motor	Vehicle	17
Theft of Motor Ve	hicle Parts/Accessories	7
MOTOR VEHICLE TH	EFT	7
Motor Vehicle Th	eft	7
COUNTERFEITING/FO	DRGERY	4
Counterfeiting/Fo	orgery	4
DESTRUCTION/DAMA	AGE/VANDALISM OF PROPERTY	35
Destruction/Dam	age/Vandalism of Property	35
FRAUD OFFENSES		3
Credit Card/Auto	matic Teller Fraud	1
False Pretenses/	Swindle/Confidence Game	2
STOLEN PROPERTY	OFFENSES	1
Stolen Property 0	Offenses	1
DRUG/NARCOTIC OF	FENSES	13
Drug Equipment	Violations	1
Drug/Narcotic Vic	olations	13

2007

~	$\overline{}$	П	N	T	V
U	v	u	IN		I

AGENCY

OFFENSE CATEGORY

OFFENSE

Montgomery PD	TOTAL	216
ASSAULT OFFENSES	<u> </u>	33
Aggravated Assa	ult	2
Intimidation		2
Simple Assault		29
ROBBERY		1
Robbery		1
BURGLARY/BREAKIN	IG & ENTERING	14
Burglary/Breaking	g & Entering	14
LARCENY/THEFT OF	FENSES	78
All Other Larceny	,	29
Shoplifting		15
Theft From Buildi	ng	13
Theft From Coin	Operated Machine or Device	1
Theft From Motor	Vehicle	18
Theft of Motor Ve	hicle Parts/Accessories	2
MOTOR VEHICLE THI	EFT	5
Motor Vehicle The	eft	5
ARSON		1
Arson		1
DESTRUCTION/DAMA	GE/VANDALISM OF PROPERTY	60
Destruction/Dama	age/Vandalism of Property	60
DRUG/NARCOTIC OF	FENSES	17
Drug Equipment '	Violations	15
Drug/Narcotic Vic	plations	2
WEAPON LAW VIOLA	TIONS	7
Weapon I aw Viol	ations	7

2007

	- V
COUNT	l T

AGENCY

OFFENSE CATEGORY

OFFENSE

Oak Hill SP	TOTAL	649
НО	MICIDE OFFENSES	1
	Murder and Nonnegligent Manslaughter	1
SEX	K OFFENSES, FORCIBLE	14
	Forcible Fondling	6
	Forcible Sodomy	3
	Sexual Assault With An Object	5
ASS	SAULT OFFENSES	125
	Aggravated Assault	16
	Intimidation	42
	Simple Assault	71
KID	NAPING/ABDUCTION	1
	Kidnaping/Abduction	1
RO	BBERY	1
	Robbery	1
BUI	RGLARY/BREAKING & ENTERING	70
	Burglary/Breaking & Entering	70
LAF	RCENY/THEFT OFFENSES	178
	All Other Larceny	80
	Theft From Building	17
	Theft From Motor Vehicle	74
	Theft of Motor Vehicle Parts/Accessories	8
MO	TOR VEHICLE THEFT	25
	Motor Vehicle Theft	25
AR	SON	1
	Arson	1
CO	UNTERFEITING/FORGERY	22
	Counterfeiting/Forgery	22
DES	STRUCTION/DAMAGE/VANDALISM OF PROPERTY	79
	Destruction/Damage/Vandalism of Property	79
EM	BEZZLEMENT	3
	Embezzlement	3
FR	AUD OFFENSES	16
	Credit Card/Automatic Teller Fraud	6
	False Pretenses/Swindle/Confidence Game	7
	Impersonation	3
STO	DLEN PROPERTY OFFENSES	2

COUNTY	
AGENO	CY
	OFFENSE CATEGORY
	OFFENSE

	# OI	- OFFENSES
Stolen Property Offenses		2
DRUG/NARCOTIC OFFENSES		99
Drug/Narcotic Vi	olations	99
WEAPON LAW VIOLATIONS		7
Weapon Law Vio	olations	7
Turnpike - Fayette	TOTAL	18
LARCENY/THEFT OFFENSES		3
All Other Larceny		3
COUNTERFEITING/FORGERY		1
Counterfeiting/Forgery		1
DESTRUCTION/DAMAGE/VANDALISM OF PROPERTY		1
Destruction/Damage/Vandalism of Property		1
DRUG/NARCOTIC OFFENSES		13
Drug/Narcotic Violations		13

2007

		м	_	~
	u	N		T.

AGENCY

OFFENSE CATEGORY

	OF	FENSE			
				# OF OFFEN	SES
	WVU Tech-Securit	y	TOTAL	118	
	SEX OFFE	NSES, FORCIBLE			1
	Sexu	al Assault With An O	bject		1
	ASSAULT	OFFENSES			27
	Aggr	avated Assault			1
	Intim	idation			13
	Simp	le Assault			13
	BURGLAR	Y/BREAKING & EN	TERING		21
	Burg	lary/Breaking & Enter	ring		21
	LARCENY	THEFT OFFENSES	3		36
	All O	ther Larceny			22
	Theft	From Building			10
	Theft	From Motor Vehicle			4
	MOTOR VE	HICLE THEFT			2
	Moto	r Vehicle Theft			2
	ARSON				2
	Arso	n			2
	DESTRUC	TION/DAMAGE/VAN	NDALISM OF PROPE	ERTY	25
	Dest	ruction/Damage/Vand	lalism of Property		25
	DRUG/NAF	RCOTIC OFFENSES	8		2
	Drug	/Narcotic Violations			2
	WEAPON I	AW VIOLATIONS			2
	Weap	oon Law Violations			2
Gilmer	County TOT	AL			408
	FIRE MARSHAL - 0	Gilmer	TOTAL	1	
	ARSON				1
	Arso	n			1

2007

OF OFFENSES

16

~	$\overline{}$	П	N	T	V
U	v	u	IN		I

AGENCY

OFFENSE CATEGORY

OFFENSE

Gilmer Co SO TOTAL 52 ASSAULT OFFENSES 10 **Aggravated Assault** 2 Intimidation 1 Simple Assault **BURGLARY/BREAKING & ENTERING** 5 **Burglary/Breaking & Entering** 5 LARCENY/THEFT OFFENSES **17 All Other Larceny** 7 **Shoplifting** 2 **Theft From Building** 3 **Theft From Motor Vehicle MOTOR VEHICLE THEFT** 3 **Motor Vehicle Theft COUNTERFEITING/FORGERY** Counterfeiting/Forgery **DESTRUCTION/DAMAGE/VANDALISM OF PROPERTY** 16

Destruction/Damage/Vandalism of Property

2007

	- V
COUNT	l T

AGENCY

OFFENSE CATEGORY

OFFENSE

Glenville PD	TC	TAL	71
ASSAL	ILT OFFENSES		23
	Aggravated Assault		1
I	ntimidation		1
;	Simple Assault		21
BURG	_ARY/BREAKING & ENTER	ING	6
1	Burglary/Breaking & Entering		6
LARCE	NY/THEFT OFFENSES		26
4	All Other Larceny		11
1	Pocket-picking		1
:	Shoplifting		8
-	Theft From Building		4
-	Theft From Motor Vehicle		2
MOTO	R VEHICLE THEFT		2
ı	Motor Vehicle Theft		2
DESTR	CUCTION/DAMAGE/VANDA	LISM OF PROPERTY	10
I	Destruction/Damage/Vandalisr	n of Property	10
FRAU	OFFENSES		1
I	mpersonation		1
DRUG	NARCOTIC OFFENSES		2
I	Orug/Narcotic Violations		2
WEAP	ON LAW VIOLATIONS		1
,	Neanon Law Violations		4

2007

	- V
COUNT	l T

AGENCY

OFFENSE CATEGORY

OFFENSE

Glenville SP	TOTAL	250	
SEX OFFENSES, FORCIBLE		5	
Forcible Fondling		2	
Forcible Rape		3	
Forcible Sodomy		1	
SEX OFFENSES, NONFORC	CIBLE	2	
Statutory Rape		2	
ASSAULT OFFENSES		73	
Aggravated Assault		17	
Intimidation		32	
Simple Assault		26	
BURGLARY/BREAKING & E	NTERING	21	
Burglary/Breaking & En	tering	21	
LARCENY/THEFT OFFENSE	S	44	
All Other Larceny		32	
Shoplifting		3	
Theft From Building		3	
Theft From Motor Vehic	e	4	
Theft of Motor Vehicle P	arts/Accessories	2	
MOTOR VEHICLE THEFT		8	
Motor Vehicle Theft		8	
ARSON		1	
Arson		1	
COUNTERFEITING/FORGER	RY	7	
Counterfeiting/Forgery		7	
DESTRUCTION/DAMAGE/V	ANDALISM OF PROPERT	ΓY 35	
Destruction/Damage/Val	ndalism of Property	35	
EMBEZZLEMENT		2	
Embezzlement		2	
FRAUD OFFENSES		6	
False Pretenses/Swindle	e/Confidence Game	5	
Impersonation		2	
STOLEN PROPERTY OFFEI	NSES	2	
Stolen Property Offense	s	2	
DRUG/NARCOTIC OFFENSI	ES	31	
Drug/Narcotic Violations	3	31	
PORNOGRAPHY/OBSCENE	MATERIAL	1	

2007

		м	_	~
	u	N		T.

AGENCY

OFFENSE CATEGORY

OFFENSE

			# OF OFFEN	NSES
	Pornography/Obscene I	Material		1
	WEAPON LAW VIOLATION	S		8
	Weapon Law Violations			8
	Glenville State College	TOTAL	34	
	ASSAULT OFFENSES			1
	Simple Assault			1
	BURGLARY/BREAKING & E	ENTERING		8
	Burglary/Breaking & En	tering		8
	LARCENY/THEFT OFFENSI	ES		17
	All Other Larceny			12
	Theft From Building			4
	Theft From Motor Vehic	le		1
	ARSON			1
	Arson			1
	DESTRUCTION/DAMAGE/V	ANDALISM OF PROPE	RTY	4
	Destruction/Damage/Va	ndalism of Property		4
	DRUG/NARCOTIC OFFENS	ES		2
	Drug/Narcotic Violation	s		2
	WEAPON LAW VIOLATION	S		1
	Weapon Law Violations			1
Grant	County TOTAL			376
	DNR - 2 - Grant	TOTAL	1	
	DRUG/NARCOTIC OFFENS	ES		1
	Drug/Narcotic Violation	s		1

2007

	- V
COUNT	l T

AGENCY

OFFENSE CATEGORY

OFFENSE

rant Co SO	TOTAL	94
SEX OFFENSES,	FORCIBLE	1
Forcible Rap	e	1
SEX OFFENSES,	NONFORCIBLE	1
Statutory Rap	oe e	1
ASSAULT OFFEN	SES	31
Aggravated A	Assault	6
Simple Assau	ult	25
KIDNAPING/ABDU	JCTION	1
Kidnaping/Al	oduction	1
ROBBERY		1
Robbery		1
BURGLARY/BREA	AKING & ENTERING	5
Burglary/Bre	aking & Entering	5
LARCENY/THEFT	OFFENSES	17
All Other Lar	ceny	10
Shoplifting		3
Theft From B	uilding	2
Theft From M	lotor Vehicle	1
Theft of Moto	or Vehicle Parts/Accessories	1
MOTOR VEHICLE	THEFT	2
Motor Vehicle	e Theft	2
COUNTERFEITING	G/FORGERY	1
Counterfeitin	g/Forgery	1
DESTRUCTION/DA	AMAGE/VANDALISM OF PROPERTY	21
Destruction/I	Damage/Vandalism of Property	21
FRAUD OFFENSE	S	2
False Pretens	ses/Swindle/Confidence Game	1
Impersonation	on .	1
DRUG/NARCOTIC	OFFENSES	11
Drug Equipm	ent Violations	1
Drug/Narcoti	c Violations	10

2007

OF OFFENSES

257

18

16

2

41

5

5

24

24 1620

24

AGENCY

Petersburg SP

OFFENSE CATEGORY

OFFENSE

Embezzlement FRAUD OFFENSES

Impersonation

DRUG/NARCOTIC OFFENSES
Drug/Narcotic Violations

WEAPON LAW VIOLATIONS

DRUG/NARCOTIC OFFENSES

tf Potomac Highland Drug & Vio

County TOTAL

Greenbrier

Weapon Law Violations

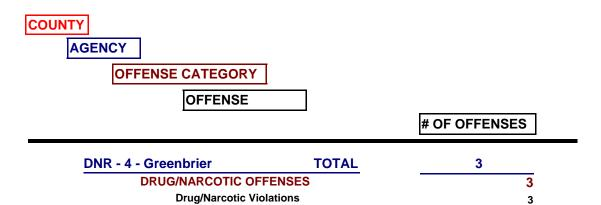
Drug/Narcotic Violations

False Pretenses/Swindle/Confidence Game

TOTAL

SEX OFFENSES, FORCIBLE Forcible Fondling Forcible Rape 3 **ASSAULT OFFENSES** 73 **Aggravated Assault** 8 Intimidation 15 Simple Assault 53 **BURGLARY/BREAKING & ENTERING** 18 **Burglary/Breaking & Entering** 18 LARCENY/THEFT OFFENSES 38 **All Other Larceny** 17 **Shoplifting** 3 Theft From Building Theft From Coin Operated Machine or Device **Theft From Motor Vehicle** 3 Theft of Motor Vehicle Parts/Accessories 12 **MOTOR VEHICLE THEFT** 8 **Motor Vehicle Theft** 8 **COUNTERFEITING/FORGERY** 8 Counterfeiting/Forgery **DESTRUCTION/DAMAGE/VANDALISM OF PROPERTY** 37 **Destruction/Damage/Vandalism of Property** 37 **EMBEZZLEMENT**

TOTAL



2007

$\overline{}$	$\overline{}$	П	N	_	<u></u>
U	U	u	IN		T

AGENCY

OFFENSE CATEGORY

OFFENSE

Greenbrier Co SO	TOTAL	554	
HOMICIDE OFFENSES		1	
Murder and Nonneg	ligent Manslaughter	1	
SEX OFFENSES, FORC	IBLE	6	
Forcible Fondling		3	
Forcible Rape		2	
Sexual Assault With	n An Object	1	
SEX OFFENSES, NONF	ORCIBLE	1	
Statutory Rape		1	
ASSAULT OFFENSES		103	
Aggravated Assault		15	
Intimidation		26	
Simple Assault		62	
KIDNAPING/ABDUCTIO	N	1	
Kidnaping/Abduction	on	1	
ROBBERY		1	
Robbery		1	
BURGLARY/BREAKING	& ENTERING	93	
Burglary/Breaking 8	& Entering	93	
LARCENY/THEFT OFFE	NSES	167	
All Other Larceny		27	
Shoplifting		20	
Theft From Building	J	65	
Theft From Coin Op	erated Machine or Device	1	
Theft From Motor V	ehicle	46	
Theft of Motor Vehic	cle Parts/Accessories	9	
MOTOR VEHICLE THEF	т	25	
Motor Vehicle Theft		25	
ARSON		2	
Arson		2	
COUNTERFEITING/FOR	GERY	13	
Counterfeiting/Forg	ery	13	
DESTRUCTION/DAMAG	E/VANDALISM OF PROPERTY	97	
Destruction/Damag	e/Vandalism of Property	97	
EMBEZZLEMENT		2	
Embezzlement		2	
FRAUD OFFENSES		10	

2007

CO	UNTY

AGENCY

OFFENSE CATEGORY

OFFENSE

	# OF OFFENSES	
Credit Card/Automatic Teller Fraud	1	
False Pretenses/Swindle/Confidence Game	3	
Impersonation	5	
Wire Fraud	1	
DRUG/NARCOTIC OFFENSES	22	
Drug Equipment Violations	1	
Drug/Narcotic Violations	21	
WEAPON LAW VIOLATIONS	9	
Weapon Law Violations	9	

2007

	- V
COUNT	l T

AGENCY

OFFENSE CATEGORY

OFFENSE

Lewisburg PD	TOTAL	109
SEX OFFENSES, FO	DRCIBLE	1
Forcible Sodon	ny	1
ASSAULT OFFENSI	ES	20
Aggravated Ass	sault	2
Simple Assault		18
BURGLARY/BREAK	ING & ENTERING	6
Burglary/Break	ing & Entering	6
LARCENY/THEFT O	FFENSES	47
All Other Larce	ny	5
Purse-snatchin	g	2
Shoplifting		19
Theft From Bui	lding	14
Theft From Mot	tor Vehicle	5
Theft of Motor	Vehicle Parts/Accessories	2
MOTOR VEHICLE T	HEFT	1
Motor Vehicle	Γheft	1
ARSON		1
Arson		1
COUNTERFEITING/	FORGERY	5
Counterfeiting/	Forgery	5
DESTRUCTION/DAM	MAGE/VANDALISM OF PROPERTY	1
Destruction/Da	mage/Vandalism of Property	1
EMBEZZLEMENT		1
Embezzlement		1
FRAUD OFFENSES		13
False Pretense	s/Swindle/Confidence Game	12
Impersonation		1
STOLEN PROPERT	Y OFFENSES	2
Stolen Property	y Offenses	2
DRUG/NARCOTIC C	OFFENSES	10
Drug/Narcotic \	/iolations	10
WEAPON LAW VIOI	LATIONS	1
Weanon Law V	iolations	

2007

$\overline{}$	$\overline{}$	П	N	_	<u></u>
U	U	u	IN		T

AGENCY

OFFENSE CATEGORY

OFFENSE

wisburg SP	TOTAL	515
SEX OFFENSES, F	FORCIBLE	19
Forcible Fond	lling	9
Forcible Rape	9	4
Sexual Assau	ılt With An Object	6
SEX OFFENSES, N	NONFORCIBLE	1
Statutory Rap	oe e	1
ASSAULT OFFENS	SES	100
Aggravated A	ssault	13
Intimidation		25
Simple Assau	ılt	62
BURGLARY/BREA	KING & ENTERING	45
Burglary/Brea	aking & Entering	45
LARCENY/THEFT	OFFENSES	139
All Other Lard	eeny	114
Purse-snatch	ing	1
Shoplifting		7
Theft From B	uilding	2
Theft From M	otor Vehicle	10
Theft of Moto	r Vehicle Parts/Accessories	5
MOTOR VEHICLE	THEFT	19
Motor Vehicle	e Theft	19
COUNTERFEITING	G/FORGERY	25
Counterfeiting	g/Forgery	25
DESTRUCTION/DA	AMAGE/VANDALISM OF PROPERTY	49
Destruction/D	Damage/Vandalism of Property	49
EMBEZZLEMENT		3
Embezzlemer	nt	3
FRAUD OFFENSE	S	32
Credit Card/A	utomatic Teller Fraud	6
False Pretens	ses/Swindle/Confidence Game	22
Impersonatio	n	4
STOLEN PROPER	TY OFFENSES	1
Stolen Proper	rty Offenses	1
DRUG/NARCOTIC	OFFENSES	79
Drug/Narcotic	Violations	70

AGENCY OFFENSE CATEGORY OFFENSE	# OF OFFENSES
PROSTITUTION OFFENSES	1
Assisting or Promoting Prostitution	1
WEAPON LAW VIOLATIONS	2
Weapon Law Violations	•

2007

	- V
COUNT	l T

AGENCY

OFFENSE CATEGORY

OFFENSE

Rainelle SP	TOTAL	273
SEX OFFENS	ES, FORCIBLE	3
Forcible	Fondling	2
Sexual A	Assault With An Object	1
ASSAULT OF	FENSES	28
Aggrava	ted Assault	4
Intimida	tion	5
Simple A	Assault	19
ROBBERY		1
Robbery	,	1
BURGLARY/B	REAKING & ENTERING	44
Burglary	/Breaking & Entering	44
LARCENY/TH	EFT OFFENSES	116
All Other	r Larceny	62
Pocket-p	picking	4
Purse-sr	natching	1
Shoplifti	ng	14
Theft Fro	om Building	10
Theft Fro	om Motor Vehicle	8
Theft of	Motor Vehicle Parts/Accessories	19
MOTOR VEHI	CLE THEFT	9
Motor Ve	ehicle Theft	9
ARSON		1
Arson		1
COUNTERFEI	TING/FORGERY	7
Counter	feiting/Forgery	7
DESTRUCTIO	N/DAMAGE/VANDALISM OF PROPERT	Y 47
Destruct	ion/Damage/Vandalism of Property	47
FRAUD OFFE	NSES	11
False Pro	etenses/Swindle/Confidence Game	9
Imperso	nation	2
DRUG/NARCO	OTIC OFFENSES	4
Drug/Na	rcotic Violations	4

2007

\sim	I IN	ITV
UU	יוטי	1 I I

AGENCY

OFFENSE CATEGORY

OFFENSE

OF OFFENSES 125 **TOTAL Ronceverte PD SEX OFFENSES, FORCIBLE** 1 Forcible Rape 1 **ASSAULT OFFENSES** 30 **Aggravated Assault** 5 Intimidation 3 Simple Assault 23 **BURGLARY/BREAKING & ENTERING** 17 **Burglary/Breaking & Entering** 17 LARCENY/THEFT OFFENSES 31 **All Other Larceny** 7 Theft From Building 22 **Theft From Motor Vehicle** 1 Theft of Motor Vehicle Parts/Accessories **MOTOR VEHICLE THEFT Motor Vehicle Theft COUNTERFEITING/FORGERY** 3 Counterfeiting/Forgery 3 **DESTRUCTION/DAMAGE/VANDALISM OF PROPERTY** 27 Destruction/Damage/Vandalism of Property 27 **EMBEZZLEMENT Embezzlement FRAUD OFFENSES** False Pretenses/Swindle/Confidence Game **STOLEN PROPERTY OFFENSES Stolen Property Offenses DRUG/NARCOTIC OFFENSES Drug/Narcotic Violations WEAPON LAW VIOLATIONS Weapon Law Violations** tf Greenbrier Co Drug **TOTAL** 23 **COUNTERFEITING/FORGERY** Counterfeiting/Forgery 1 **DRUG/NARCOTIC OFFENSES** 22

Drug/Narcotic Violations

2007

COUNTY					
AG	ENCY				
	OFFENSI	E CATEGORY			
		OFFENSE			
		OTTENOL		" OF OFF	NOTO
				# OF OFFE	NSES
,	White Sulphui	· Springs PD	TOTAL	18	
-		ULT OFFENSES			13
		Intimidation			1
		Simple Assault			12
	LARC	ENY/THEFT OFFEN	ISES		1
		Theft From Motor Ve	hicle		1
	DEST	RUCTION/DAMAGE	VANDALISM OF PROF	PERTY	3
		Destruction/Damage/	Vandalism of Property		3
	DRUG	NARCOTIC OFFER	NSES		1
		Drug/Narcotic Violati	ons		1
Hampshi	re County	TOTAL			1710
	Capon Bridge	PD	TOTAL	22	
•		ULT OFFENSES		-	4
		Aggravated Assault			1
		Simple Assault			3
	BURG	SLARY/BREAKING	& ENTERING		2
		Burglary/Breaking &	Entering		2
	LARC	ENY/THEFT OFFEN	ISES		5
		All Other Larceny			2
		Shoplifting			2
		Theft of Motor Vehicle	e Parts/Accessories		1
	DEST	RUCTION/DAMAGE	/VANDALISM OF PROF	PERTY	7
		Destruction/Damage/	Vandalism of Property		7
	FRAU	D OFFENSES			1
		False Pretenses/Swir	ndle/Confidence Game		1
	DRUG	NARCOTIC OFFER	NSES		2
		Drug/Narcotic Violati	ons		2
	WEAR	ON LAW VIOLATIC	ONS		1

Weapon Law Violations

2007

$\overline{}$	$\overline{}$	П	N	_	<u></u>
U	U	u	IN		T

AGENCY

OFFENSE CATEGORY

OFFENSE

Hampshire Co SO	TOTAL	717
SEX OFFENSES, FO	RCIBLE	6
Forcible Fondlin	g	2
Forcible Rape		2
Forcible Sodomy	<i>(</i>	1
Sexual Assault V	Vith An Object	1
ASSAULT OFFENSES	S	189
Aggravated Assa	ault	34
Intimidation		38
Simple Assault		122
ROBBERY		2
Robbery		2
BURGLARY/BREAKI	NG & ENTERING	109
Burglary/Breakir	ng & Entering	109
LARCENY/THEFT OF	FENSES	138
All Other Larcen	у	58
Pocket-picking		2
Shoplifting		4
Theft From Build	ling	37
Theft From Coin	Operated Machine or Device	3
Theft From Moto	r Vehicle	16
Theft of Motor Vo	ehicle Parts/Accessories	23
MOTOR VEHICLE TH	EFT	20
Motor Vehicle Th	neft	20
ARSON		6
Arson		6
COUNTERFEITING/F	ORGERY	13
Counterfeiting/F	orgery	13
	AGE/VANDALISM OF PROPERTY	86
Destruction/Dam	nage/Vandalism of Property	86
EMBEZZLEMENT		2
Embezzlement		2
FRAUD OFFENSES		16
	omatic Teller Fraud	4
False Pretenses/	Swindle/Confidence Game	5
Impersonation		7

2007

COUNT	I T

AGENCY

OFFENSE CATEGORY

OFFENSE

# OF	OFFENSES	
STOLEN PROPERTY OFFENSES	2	
Stolen Property Offenses	2	
DRUG/NARCOTIC OFFENSES	107	
Drug/Narcotic Violations	107	
PORNOGRAPHY/OBSCENE MATERIAL	1	
Pornography/Obscene Material	1	
PROSTITUTION OFFENSES	1	
Prostitution	1	
WEAPON LAW VIOLATIONS	9	
Weapon Law Violations	9	
Romney PD TOTAL	62	
SEX OFFENSES, FORCIBLE	2	
Forcible Fondling	2	
ASSAULT OFFENSES	20	
Aggravated Assault	4	
Simple Assault	16	
BURGLARY/BREAKING & ENTERING	6	
Burglary/Breaking & Entering	6	
LARCENY/THEFT OFFENSES	6	
All Other Larceny	1	
Shoplifting	4	
Theft From Building	1	
MOTOR VEHICLE THEFT	1	
Motor Vehicle Theft	1	
COUNTERFEITING/FORGERY	2	
Counterfeiting/Forgery	2	
DESTRUCTION/DAMAGE/VANDALISM OF PROPERTY	8	
Destruction/Damage/Vandalism of Property	8	
STOLEN PROPERTY OFFENSES	1	
Stolen Property Offenses	1	
DRUG/NARCOTIC OFFENSES	16	
Drug/Narcotic Violations	16	

2007

$\overline{}$	$\overline{}$	П	N	_	<u></u>
U	U	u	IN		T

AGENCY

OFFENSE CATEGORY

OFFENSE

omney SP	TOTA	L	909
SEX	OFFENSES, FORCIBLE		18
	Forcible Fondling		11
	Forcible Rape		5
	Sexual Assault With An Object		2
SEX	OFFENSES, NONFORCIBLE		1
	Statutory Rape		1
ASS	AULT OFFENSES		261
	Aggravated Assault		12
	Intimidation		99
	Simple Assault		157
KIDN	IAPING/ABDUCTION		1
	Kidnaping/Abduction		1
BUR	GLARY/BREAKING & ENTERING	3	92
	Burglary/Breaking & Entering		92
LAR	CENY/THEFT OFFENSES		176
	All Other Larceny		97
	Shoplifting		2
	Theft From Motor Vehicle		18
	Theft of Motor Vehicle Parts/Acces	ssories	59
MOT	OR VEHICLE THEFT		36
	Motor Vehicle Theft		36
ARS	ON		2
	Arson		2
COU	NTERFEITING/FORGERY		22
	Counterfeiting/Forgery		22
DES	TRUCTION/DAMAGE/VANDALIS		117
	Destruction/Damage/Vandalism of	Property	117
EMB	EZZLEMENT		1
	Embezzlement		1
EXT	DRTION/BLACKMAIL		1
	Extortion/Blackmail		1
FRA	JD OFFENSES		50
	Credit Card/Automatic Teller Frauc		10
	False Pretenses/Swindle/Confiden	ce Game	37
	Impersonation		4
STO	LEN PROPERTY OFFENSES		4

COUNTY			
AGE	NCY		
	OFFENS	E CATEGORY	
		OFFENSE	
		OTT ENOL	" OF OFFENORO
			# OF OFFENSES
		Stolen Property Offenses	4
	DRU	S/NARCOTIC OFFENSES	98
		Drug Equipment Violations	2
		Drug/Narcotic Violations	96
	PORI	NOGRAPHY/OBSCENE MATERIAL	. 2
		Pornography/Obscene Material	2
	PROS	STITUTION OFFENSES	1
		Assisting or Promoting Prostitution	1
		Prostitution	1
	WEA	PON LAW VIOLATIONS	17
		Weapon Law Violations	17
Hancock	County	TOTAL	1990
Chester PD		TOTAL	27
	ASSA	ULT OFFENSES	18
		Aggravated Assault	1
		Intimidation	2
		Simple Assault	15
	BUR	GLARY/BREAKING & ENTERING	1
		Burglary/Breaking & Entering	1
	MOT	OR VEHICLE THEFT	1
		Motor Vehicle Theft	1
	COU	NTERFEITING/FORGERY	1
		Counterfeiting/Forgery	1
	DEST	RUCTION/DAMAGE/VANDALISM	OF PROPERTY 2
		Destruction/Damage/Vandalism of Pr	operty 2
	FRAI	ID OFFENSES	2
		False Pretenses/Swindle/Confidence	Game 2
	STOL	EN PROPERTY OFFENSES	1
		Stolen Property Offenses	1
	DRU	S/NARCOTIC OFFENSES	1
		Drug/Narcotic Violations	1

2007

COUNT	I T

AGENCY

OFFENSE CATEGORY

OFFENSE

OF OFFENSES 182 **Hancock Co SO TOTAL ASSAULT OFFENSES** 91 **Aggravated Assault** 6 Intimidation 2 Simple Assault 84 **BURGLARY/BREAKING & ENTERING** 10 **Burglary/Breaking & Entering** 10 LARCENY/THEFT OFFENSES 25 **All Other Larceny** 13 **Purse-snatching** 2 Theft From Building 3 **Theft From Motor Vehicle MOTOR VEHICLE THEFT** 2 **Motor Vehicle Theft COUNTERFEITING/FORGERY** Counterfeiting/Forgery **DESTRUCTION/DAMAGE/VANDALISM OF PROPERTY** 21 **Destruction/Damage/Vandalism of Property** 21 **FRAUD OFFENSES** 3 **Credit Card/Automatic Teller Fraud** 1 False Pretenses/Swindle/Confidence Game 2 **STOLEN PROPERTY OFFENSES** 3 **Stolen Property Offenses** 3 **DRUG/NARCOTIC OFFENSES** 21 **Drug/Narcotic Violations** 21 **WEAPON LAW VIOLATIONS Weapon Law Violations** 1 **New Cumberland PD TOTAL** 2 **ASSAULT OFFENSES** 2 Simple Assault

2007

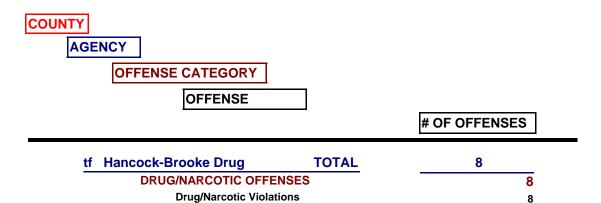
\sim	$\hat{}$		NI	τ	•
U	U	u	IN		r

AGENCY

OFFENSE CATEGORY

OFFENSE

w Cumberland SP	TOTAL	117
SEX OFFENSES, FOR	CIBLE	4
Forcible Rape		2
Sexual Assault Wi	th An Object	2
ASSAULT OFFENSES		10
Aggravated Assau	lt	3
Intimidation		2
Simple Assault		Ę
BURGLARY/BREAKING	G & ENTERING	7
Burglary/Breaking	& Entering	7
LARCENY/THEFT OFF	ENSES	36
All Other Larceny		8
Pocket-picking		1
Theft From Buildir	ng	3
Theft From Coin O	perated Machine or Device	1
Theft From Motor	Vehicle	
Theft of Motor Veh	nicle Parts/Accessories	22
MOTOR VEHICLE THE	FT	2
Motor Vehicle The	ft	-
BRIBERY		1
Bribery		1
COUNTERFEITING/FO	RGERY	3
Counterfeiting/For	gery	:
DESTRUCTION/DAMA	GE/VANDALISM OF PROPERTY	21
Destruction/Dama	ge/Vandalism of Property	21
EMBEZZLEMENT		1
Embezzlement		1
FRAUD OFFENSES		17
False Pretenses/S	windle/Confidence Game	16
Impersonation		1
DRUG/NARCOTIC OFF	ENSES	10
Drug/Narcotic Viol	ations	10
PORNOGRAPHY/OBSO	CENE MATERIAL	2
Pornography/Obso	cene Material	2
WEAPON LAW VIOLAT	TIONS	3
Weapon Law Viola	ations	;



2007

\sim	I IN	ITV
UU	יוטי	1 I I

AGENCY

OFFENSE CATEGORY

OFFENSE

eirton PD	TOTAL	1,654
SEX	OFFENSES, FORCIBLE	8
	Forcible Fondling	5
	Forcible Rape	1
	Forcible Sodomy	1
	Sexual Assault With An Object	1
SEX	OFFENSES, NONFORCIBLE	6
	Statutory Rape	6
ASSA	AULT OFFENSES	460
	Aggravated Assault	33
	Intimidation	32
	Simple Assault	397
ROB	BERY	14
	Robbery	14
BUR	GLARY/BREAKING & ENTERING	96
	Burglary/Breaking & Entering	96
LAR	CENY/THEFT OFFENSES	350
	All Other Larceny	129
	Pocket-picking	2
	Purse-snatching	3
	Shoplifting	124
	Theft From Building	26
	Theft From Coin Operated Machine or Device	1
	Theft From Motor Vehicle	59
	Theft of Motor Vehicle Parts/Accessories	6
МОТ	OR VEHICLE THEFT	30
	Motor Vehicle Theft	30
ARS	NC	2
	Arson	2
COU	NTERFEITING/FORGERY	24
	Counterfeiting/Forgery	24
DEST	TRUCTION/DAMAGE/VANDALISM OF PROPERT	ΓY 310
	Destruction/Damage/Vandalism of Property	310
EMB	EZZLEMENT	5
	Embezzlement	5
EDAI	ID OFFERICES	FO

COUNTY	
AGEN	CY
	OFFENSE CATEGORY
	OFFENSE

	<u> </u>		# OF OFFENSES
	Credit Ca	rd/Automatic Teller Fraud	36
	False Pre	tenses/Swindle/Confidence Game	16
	STOLEN PROF	PERTY OFFENSES	96
	Stolen Pro	operty Offenses	96
	DRUG/NARCO	TIC OFFENSES	172
	Drug Equ	ipment Violations	2
	Drug/Naro	cotic Violations	170
	PORNOGRAPH	IY/OBSCENE MATERIAL	1
	Pornogra	phy/Obscene Material	1
	PROSTITUTIO	N OFFENSES	3
	Assisting	or Promoting Prostitution	3
	WEAPON LAW	VIOLATIONS	23
	Weapon L	aw Violations	23
Hardy	County TOTAL		1091
D	NR - 2 - Hardy	TOTAL	2
	DRUG/NARCO	TIC OFFENSES	2
	Drug/Naro	cotic Violations	2

2007

COUNTY

AGENCY

OFFENSE CATEGORY

OFFENSE

Hardy Co SO	TOTAL	259
SEX OFFENSES	NONFORCIBLE	1
Statutory R	аре	1
ASSAULT OFFE	NSES	59
Aggravated	Assault	14
Intimidation	1	10
Simple Ass	ault	35
ROBBERY		1
Robbery		1
BURGLARY/BRE	AKING & ENTERING	41
Burglary/Br	eaking & Entering	41
LARCENY/THEF	T OFFENSES	61
All Other La	rceny	56
Shoplifting		1
Theft From	Building	1
Theft From	Motor Vehicle	12
MOTOR VEHICL	E THEFT	3
Motor Vehic	cle Theft	3
ARSON		1
Arson		1
COUNTERFEITIN	IG/FORGERY	13
Counterfeit	ing/Forgery	13
DESTRUCTION/I	DAMAGE/VANDALISM OF PROPERTY	63
Destruction	/Damage/Vandalism of Property	63
FRAUD OFFENS	ES	2
False Prete	nses/Swindle/Confidence Game	1
Impersonat	ion	1
DRUG/NARCOTI	C OFFENSES	2
Drug/Narco	tic Violations	2
WEAPON LAW V	VIOLATIONS	3
Weapon La	w Violations	2

2007


	- V
COUNT	l T

AGENCY

OFFENSE CATEGORY

OFFENSE

oorefield PD	TOTAL	364
SEX OFFENSES, F	ORCIBLE	1
Forcible Rape		1
ASSAULT OFFENS	ES	98
Aggravated As	sault	21
Intimidation		18
Simple Assaul	t	63
BURGLARY/BREAI	KING & ENTERING	25
Burglary/Breal	king & Entering	25
LARCENY/THEFT (OFFENSES	85
All Other Larce	eny	17
Pocket-picking	3	1
Purse-snatchi	ng	1
Shoplifting		6
Theft From Bu	ilding	42
Theft From Mo	otor Vehicle	13
Theft of Motor	Vehicle Parts/Accessories	7
MOTOR VEHICLE 1	THEFT	10
Motor Vehicle	Theft	10
ARSON		1
Arson		1
COUNTERFEITING	/FORGERY	10
Counterfeiting	/Forgery	10
DESTRUCTION/DA	MAGE/VANDALISM OF PROPERTY	85
Destruction/Da	amage/Vandalism of Property	85
EMBEZZLEMENT		3
Embezzlement	t	3
FRAUD OFFENSES	3	17
False Pretense	es/Swindle/Confidence Game	10
Impersonation	r	7
STOLEN PROPERT	Y OFFENSES	2
Stolen Propert	y Offenses	2
DRUG/NARCOTIC (OFFENSES	17
Drug Equipme	nt Violations	3
Drug/Narcotic	Violations	16
WEAPON LAW VIO	LATIONS	2
Weapon Law \	/iolations	2



2007

	- V
COUNT	l T

AGENCY

OFFENSE CATEGORY

OFFENSE

Moorefield SP	TOTAL	447	
HOMICIDE OFFENSES		3	
Murder and Nonnegli	gent Manslaughter	3	
SEX OFFENSES, FORCIB	LE	11	
Forcible Fondling		5	
Forcible Rape		3	
Sexual Assault With A	An Object	3	
ASSAULT OFFENSES		148	
Aggravated Assault		18	
Intimidation		27	
Simple Assault		105	
KIDNAPING/ABDUCTION		1	
Kidnaping/Abduction		1	
ROBBERY		2	
Robbery		2	
BURGLARY/BREAKING 8	k ENTERING	43	
Burglary/Breaking & I	Entering	43	
LARCENY/THEFT OFFEN	SES	73	
All Other Larceny		47	
Purse-snatching		1	
Shoplifting		4	
Theft From Building		3	
Theft From Motor Veh	nicle	5	
Theft of Motor Vehicle	e Parts/Accessories	13	
MOTOR VEHICLE THEFT		9	
Motor Vehicle Theft		9	
ARSON		3	
Arson		3	
COUNTERFEITING/FORG	ERY	7	
Counterfeiting/Forger	у	7	
DESTRUCTION/DAMAGE	WANDALISM OF PROPERTY	79	
Destruction/Damage/	Vandalism of Property	79	
EMBEZZLEMENT		2	
Embezzlement		2	
FRAUD OFFENSES		18	
False Pretenses/Swin	dle/Confidence Game	15	
Impersonation		4	

2007

	v
COUNT	1

AGENCY

OFFENSE CATEGORY

OFFENSE

# O	F OFFENSES
STOLEN PROPERTY OFFENSES	3
Stolen Property Offenses	3
DRUG/NARCOTIC OFFENSES	33
Drug/Narcotic Violations	33
PROSTITUTION OFFENSES	1
Assisting or Promoting Prostitution	1
WEAPON LAW VIOLATIONS	8
Weapon Law Violations	8
Wardensville PD TOTAL	19
ASSAULT OFFENSES	7
Aggravated Assault	1
Intimidation	2
Simple Assault	6
LARCENY/THEFT OFFENSES	3
All Other Larceny	2
Shoplifting	2
DESTRUCTION/DAMAGE/VANDALISM OF PROPERTY	5
Destruction/Damage/Vandalism of Property	5
DRUG/NARCOTIC OFFENSES	1
Drug/Narcotic Violations	1
Harrison County TOTAL	8372

2007

	- V
COUNT	l T

AGENCY

OFFENSE CATEGORY

OFFENSE

ridgeport PD	TOTAL	876
SEX OFFENSES, FOI	RCIBLE	7
Forcible Fondlin	g	5
Forcible Rape		1
Sexual Assault V	Vith An Object	1
ASSAULT OFFENSE	S	127
Aggravated Assa	ault	12
Intimidation		20
Simple Assault		95
KIDNAPING/ABDUCT	TION	3
Kidnaping/Abdu	ction	3
ROBBERY		4
Robbery		4
BURGLARY/BREAKI	NG & ENTERING	52
Burglary/Breakir	ng & Entering	52
LARCENY/THEFT OF	FENSES	374
All Other Larcen	у	128
Purse-snatching		10
Shoplifting		154
Theft From Build	ling	14
Theft From Coin	Operated Machine or Device	2
Theft From Moto	r Vehicle	46
Theft of Motor V	ehicle Parts/Accessories	21
MOTOR VEHICLE TH	EFT	12
Motor Vehicle Th	neft	12
ARSON		4
Arson		4
COUNTERFEITING/F	ORGERY	33
Counterfeiting/F	orgery	33
DESTRUCTION/DAM	AGE/VANDALISM OF PROPERTY	128
Destruction/Dam	nage/Vandalism of Property	128
EMBEZZLEMENT		9
Embezzlement		9
EXTORTION/BLACKI	MAIL	1
Extortion/Blackn	nail	1
FRAUD OFFENSES		66
Credit Card/Auto	matic Teller Fraud	37

2007

COUNTY	
AGENCY	
OFF	ENSE CATEGORY
	OFFENSE

OF OFFENSES False Pretenses/Swindle/Confidence Game 29 Impersonation 1 STOLEN PROPERTY OFFENSES **Stolen Property Offenses DRUG/NARCOTIC OFFENSES** 43 **Drug/Narcotic Violations** 43 PORNOGRAPHY/OBSCENE MATERIAL 2 Pornography/Obscene Material **PROSTITUTION OFFENSES** Prostitution **WEAPON LAW VIOLATIONS Weapon Law Violations**

2007

	- V
COUNT	l T

AGENCY

OFFENSE CATEGORY

OFFENSE

idgeport SP	TOTAL	987
HOMICIDE OFFENS	SES	2
Murder and No	onnegligent Manslaughter	2
SEX OFFENSES, F	ORCIBLE	25
Forcible Fond	ling	7
Forcible Rape		7
Sexual Assaul	t With An Object	11
SEX OFFENSES, N	ONFORCIBLE	2
Statutory Rape		2
ASSAULT OFFENS	ES	237
Aggravated As	sault	24
Intimidation		38
Simple Assaul	t	177
KIDNAPING/ABDU	CTION	1
Kidnaping/Abo	luction	1
ROBBERY		3
Robbery		3
BURGLARY/BREAI	KING & ENTERING	91
Burglary/Breal	king & Entering	91
LARCENY/THEFT (OFFENSES	266
All Other Larce	eny	151
Shoplifting		1
Theft From Bu	ilding	4
Theft From Mo	tor Vehicle	14
Theft of Motor	Vehicle Parts/Accessories	96
MOTOR VEHICLE 1	THEFT	44
Motor Vehicle	Theft	44
ARSON		4
Arson		4
COUNTERFEITING	/FORGERY	17
Counterfeiting	/Forgery	17
DESTRUCTION/DA	MAGE/VANDALISM OF PROPERTY	180
Destruction/Da	amage/Vandalism of Property	180
EMBEZZLEMENT		4
Embezzlement	t	4
FRAUD OFFENSES	;	28
Credit Card/Au	Itomatic Teller Fraud	e

COUNTY			
AGEN	CY		
	OFF	ENSE	CATEGORY
			OFFENSE

	# OF OFFENSES	
False Pretenses/Swindle/Confidence Game	18	
Impersonation	4	
STOLEN PROPERTY OFFENSES	3	
Stolen Property Offenses	3	
DRUG/NARCOTIC OFFENSES	73	
Drug/Narcotic Violations	73	
PORNOGRAPHY/OBSCENE MATERIAL	3	
Pornography/Obscene Material	3	
WEAPON LAW VIOLATIONS	2	
Weapon Law Violations	2	

2007

	- V
COUNT	l T

AGENCY

OFFENSE CATEGORY

OFFENSE

larksburg PD	TOTAL	3,701
HOMICIDE OFFENSI	ES	1
Murder and Non	negligent Manslaughter	1
SEX OFFENSES, FO	RCIBLE	53
Forcible Fondlir	ng	26
Forcible Rape		19
Forcible Sodom	у	2
Sexual Assault	With An Object	7
SEX OFFENSES, NO	NFORCIBLE	1
Statutory Rape		1
ASSAULT OFFENSE	S	865
Aggravated Ass	ault	110
Intimidation		57
Simple Assault		706
KIDNAPING/ABDUC	TION	4
Kidnaping/Abdu	iction	4
ROBBERY		19
Robbery		19
BURGLARY/BREAK	ING & ENTERING	333
Burglary/Breaki	ng & Entering	333
LARCENY/THEFT O	FFENSES	1,238
All Other Larcer	ny	897
Shoplifting		266
Theft From Moto	or Vehicle	77
MOTOR VEHICLE TH	lEFT	81
Motor Vehicle T	heft	81
ARSON		22
Arson		22
COUNTERFEITING/F		73
Counterfeiting/F	orgery	73
DESTRUCTION/DAM	IAGE/VANDALISM OF PROPERTY	727
Destruction/Dar	nage/Vandalism of Property	727
EMBEZZLEMENT		13
Embezzlement		13
FRAUD OFFENSES		160
Credit Card/Aut	omatic Teller Fraud	50
False Pretenses	/Swindle/Confidence Game	86

2007

CO	IINTY
\mathbf{c}	O1111

AGENCY

OFFENSE CATEGORY

OFFENSE

<u></u>	# OF OFFENSES
Impersonation	23
Wire Fraud	1
STOLEN PROPERTY OFFENSES	6
Stolen Property Offenses	6
DRUG/NARCOTIC OFFENSES	69
Drug/Narcotic Violations	69
PORNOGRAPHY/OBSCENE MATERIAL	3
Pornography/Obscene Material	3
PROSTITUTION OFFENSES	2
Assisting or Promoting Prostitution	1
Prostitution	1
WEAPON LAW VIOLATIONS	20
Weapon Law Violations	20
FIRE MARSHAL - Harrison TOTAL	3
ARSON	3
Arson	3

2007

$\overline{}$	$\overline{}$	П	N	_	<u></u>
U	U	u	IN		T

AGENCY

OFFENSE CATEGORY

OFFENSE

Harrison Co SO	TOTAL	2,136
HOMICIDE OFFENSES		2
Murder and Nonnegli	gent Manslaughter	2
SEX OFFENSES, FORCIE	LE	42
Forcible Fondling		19
Forcible Sodomy		4
Sexual Assault With	An Object	19
ASSAULT OFFENSES		427
Aggravated Assault		79
Intimidation		16
Simple Assault		336
ROBBERY		10
Robbery		10
BURGLARY/BREAKING &	ENTERING	261
Burglary/Breaking & I	Entering	261
LARCENY/THEFT OFFEN	SES	632
All Other Larceny		596
Shoplifting		4
Theft From Building		1
Theft From Motor Vel	nicle	43
Theft of Motor Vehicle	e Parts/Accessories	2
MOTOR VEHICLE THEFT		- 81
Motor Vehicle Theft		81
ARSON		9
Arson		9
COUNTERFEITING/FORG	ERY	65
Counterfeiting/Forger	ту	65
DESTRUCTION/DAMAGE	VANDALISM OF PROPERTY	346
Destruction/Damage/	Vandalism of Property	346
EMBEZZLEMENT		2
Embezzlement		2
EXTORTION/BLACKMAIL		1
Extortion/Blackmail		1
FRAUD OFFENSES		75
Credit Card/Automati	c Teller Fraud	16
False Pretenses/Swin	dle/Confidence Game	49
Impersonation		10

2007

		м	_	~
	u	N		T.

AGENCY

OFFENSE CATEGORY

OFFENSE

		# OF OFFENSE	S
STOLEN PROPERTY O	FFENSES		15
Stolen Property Off	fenses		15
DRUG/NARCOTIC OFF	ENSES	1	37
Drug/Narcotic Viola	ations		137
WEAPON LAW VIOLAT	IONS		13
Weapon Law Violat	tions		13
Lumberport PD	TOTAL	3	
ASSAULT OFFENSES			1
Simple Assault			1
BURGLARY/BREAKING	& ENTERING		1
Burglary/Breaking	& Entering		1
LARCENY/THEFT OFFE	ENSES		1
All Other Larceny			1

2007

$\overline{}$	$\overline{}$	П	N	_	<u></u>
U	U	u	IN		T

AGENCY

OFFENSE CATEGORY

OFFENSE

Nutter Fort PD	TOTAL	110
ASSAULT OFFENSI	ES	20
Aggravated As	sault	3
Intimidation		4
Simple Assault		14
ROBBERY		1
Robbery		1
BURGLARY/BREAK	KING & ENTERING	10
Burglary/Break	ing & Entering	10
LARCENY/THEFT O	FFENSES	49
All Other Larce	ny	15
Shoplifting		13
Theft From Bui	lding	2
Theft From Mo	tor Vehicle	19
MOTOR VEHICLE T	HEFT	6
Motor Vehicle	Γheft	6
ARSON		1
Arson		1
COUNTERFEITING/	FORGERY	1
Counterfeiting/	Forgery	1
DESTRUCTION/DAI	MAGE/VANDALISM OF PROPERTY	17
Destruction/Da	mage/Vandalism of Property	17
FRAUD OFFENSES		3
Credit Card/Au	tomatic Teller Fraud	1
False Pretense	s/Swindle/Confidence Game	1
Wire Fraud		1
DRUG/NARCOTIC C	OFFENSES	1
Drug/Narcotic V	Violations	1

2007

	- V
COUNT	l T

AGENCY

OFFENSE CATEGORY

OFFENSE

Shinnston PD	TOTAL	235
SEX OFFENSES, FO	RCIBLE	1
Sexual Assault	With An Object	1
ASSAULT OFFENSE	S	73
Aggravated Ass	sault	4
Intimidation		20
Simple Assault		49
KIDNAPING/ABDUC	TION	1
Kidnaping/Abd	uction	1
BURGLARY/BREAK	ING & ENTERING	12
Burglary/Break	ing & Entering	12
LARCENY/THEFT O	FFENSES	73
All Other Larce	ny	52
Pocket-picking		1
Purse-snatchin	g	1
Shoplifting		7
Theft From Bui	lding	2
Theft From Coi	n Operated Machine or Device	1
Theft From Mot	or Vehicle	2
Theft of Motor	/ehicle Parts/Accessories	7
DESTRUCTION/DAM	MAGE/VANDALISM OF PROPERTY	50
Destruction/Da	mage/Vandalism of Property	50
FRAUD OFFENSES		5
False Pretenses	s/Swindle/Confidence Game	5
DRUG/NARCOTIC C	FFENSES	20
Drug Equipmer	t Violations	1
Drug/Narcotic \	lialations	40

2007

u	-	, 14	

AGENCY

OFFENSE CATEGORY

OFFENSE

# OI	FOFFENSES
Stonewood PD TOTAL	37
ASSAULT OFFENSES	8
Aggravated Assault	1
Intimidation	2
Simple Assault	5
BURGLARY/BREAKING & ENTERING	6
Burglary/Breaking & Entering	6
LARCENY/THEFT OFFENSES	15
All Other Larceny	6
Purse-snatching	1
Shoplifting	2
Theft From Building	1
Theft From Motor Vehicle	5
DESTRUCTION/DAMAGE/VANDALISM OF PROPERTY	6
Destruction/Damage/Vandalism of Property	6
FRAUD OFFENSES	1
False Pretenses/Swindle/Confidence Game	1
DRUG/NARCOTIC OFFENSES	1
Drug/Narcotic Violations	1
tf Harrison Co Drug & Vio Crime TOTAL	284
HOMICIDE OFFENSES	1
Murder and Nonnegligent Manslaughter	1
FRAUD OFFENSES	22
False Pretenses/Swindle/Confidence Game	22
Welfare Fraud	1
DRUG/NARCOTIC OFFENSES	256
Drug Equipment Violations	1
Drug/Narcotic Violations	256
WEAPON LAW VIOLATIONS	3
Weapon Law Violations	3
Jackson County TOTAL	1099
FIRE MARSHAL - Jackson TOTAL	1
ARSON	1
Arson	1

2007

	- V
COUNT	l T

AGENCY

OFFENSE CATEGORY

OFFENSE

ickson Co SO	TOTAL	377
HOMICIDE OFFER	NSES	2
Murder and N	Nonnegligent Manslaughter	2
SEX OFFENSES,	FORCIBLE	3
Forcible Fon	dling	1
Forcible Rap	e	1
Sexual Assa	ult With An Object	1
SEX OFFENSES,	NONFORCIBLE	1
Statutory Ra	ре	1
ASSAULT OFFEN	SES	132
Aggravated A	Assault	16
Intimidation		7
Simple Assa	ult	111
KIDNAPING/ABDI	JCTION	3
Kidnaping/Al	oduction	:
ROBBERY		2
Robbery		2
BURGLARY/BRE/	AKING & ENTERING	50
Burglary/Bre	aking & Entering	50
LARCENY/THEFT	OFFENSES	114
All Other Lar	ceny	47
Pocket-picki	ng	1
Shoplifting		1
Theft From B	Building	57
Theft From M	lotor Vehicle	4
Theft of Moto	or Vehicle Parts/Accessories	4
MOTOR VEHICLE	THEFT	34
Motor Vehicl	e Theft	34
DESTRUCTION/D	AMAGE/VANDALISM OF PROPERTY	10
Destruction/l	Damage/Vandalism of Property	10
EMBEZZLEMENT		2
Embezzleme	nt	2
FRAUD OFFENSE	S	1
Impersonation	on	1
STOLEN PROPER		2
Stolen Prope	erty Offenses	2
DRUG/NARCOTIC	OFFENSES	19

2007

$\overline{}$	$\overline{}$	П	N	_	<u></u>
U	U	u	IN		T

AGENCY

OFFENSE CATEGORY

OFFENSE

# OF	OFFENSES	
Drug Equipment Violations	2	_
Drug/Narcotic Violations	16	
WEAPON LAW VIOLATIONS	1	
Weapon Law Violations	1	
Ravenswood PD TOTAL	95	
ASSAULT OFFENSES	38	
Aggravated Assault	2	
Intimidation	4	
Simple Assault	32	
BURGLARY/BREAKING & ENTERING	15	
Burglary/Breaking & Entering	15	
LARCENY/THEFT OFFENSES	31	
All Other Larceny	10	
Shoplifting	4	
Theft From Building	4	
Theft From Motor Vehicle	13	
DESTRUCTION/DAMAGE/VANDALISM OF PROPERTY	9	
Destruction/Damage/Vandalism of Property	9	
EMBEZZLEMENT	1	
Embezzlement	1	
DRUG/NARCOTIC OFFENSES	1	
Drug/Narcotic Violations	1	

2007

	- V
COUNT	l T

AGENCY

OFFENSE CATEGORY

OFFENSE

Ripley PD TOTAL	315
HOMICIDE OFFENSES	1
Murder and Nonnegligent Manslaughter	1
SEX OFFENSES, FORCIBLE	8
Forcible Fondling	3
Forcible Rape	4
Sexual Assault With An Object	1
ASSAULT OFFENSES	95
Aggravated Assault	11
Intimidation	21
Simple Assault	65
KIDNAPING/ABDUCTION	1
Kidnaping/Abduction	1
ROBBERY	1
Robbery	1
BURGLARY/BREAKING & ENTERING	13
Burglary/Breaking & Entering	13
LARCENY/THEFT OFFENSES	99
All Other Larceny	29
Purse-snatching	6
Shoplifting	11
Theft From Building	26
Theft From Motor Vehicle	24
Theft of Motor Vehicle Parts/Accessories	3
MOTOR VEHICLE THEFT	5
Motor Vehicle Theft	5
ARSON	1
Arson	1
COUNTERFEITING/FORGERY	15
Counterfeiting/Forgery	15
DESTRUCTION/DAMAGE/VANDALISM OF PROP	PERTY 40
Destruction/Damage/Vandalism of Property	40
EMBEZZLEMENT	3
Embezzlement	3
FRAUD OFFENSES	18
Credit Card/Automatic Teller Fraud	3
False Pretenses/Swindle/Confidence Game	7

2007

AGENCY	
OFFENSE CATEGORY	
OFFENSE	
	# OF OFFENSES
Impersonation	8
DRUG/NARCOTIC OFFENSES	12
Drug Equipment Violations	3
Drug/Narcotic Violations	9
WEAPON LAW VIOLATIONS	1

Weapon Law Violations

2007

	- V
COUNT	l T

AGENCY

OFFENSE CATEGORY

OFFENSE

Ripley SP	TOTAL	311
HOMICIDE OFFENSES	s <u> </u>	1
Justifiable Homic	ide	1
SEX OFFENSES, FOR		4
Forcible Fondling	I	1
Forcible Rape		3
SEX OFFENSES, NON	IFORCIBLE	2
Incest		2
ASSAULT OFFENSES		95
Aggravated Assa	ult	11
Intimidation		42
Simple Assault		45
ROBBERY		1
Robbery		1
BURGLARY/BREAKIN	IG & ENTERING	23
Burglary/Breaking	g & Entering	23
LARCENY/THEFT OF	FENSES	82
All Other Larceny	•	35
Purse-snatching		1
Shoplifting		3
Theft From Buildi	ing	3
Theft From Motor	Vehicle	18
Theft of Motor Ve	hicle Parts/Accessories	22
MOTOR VEHICLE THI	EFT	10
Motor Vehicle The	eft	10
COUNTERFEITING/FO	DRGERY	4
Counterfeiting/Fo	orgery	4
DESTRUCTION/DAMA	AGE/VANDALISM OF PROPERTY	51
Destruction/Dama	age/Vandalism of Property	51
EMBEZZLEMENT		1
Embezzlement		1
FRAUD OFFENSES		9
Credit Card/Autor	matic Teller Fraud	1
False Pretenses/S	Swindle/Confidence Game	5
Impersonation		1
Wire Fraud		2

COUNTY	OFFENSE CATEGORY OFFENSE	# OF OFFENSES
-	DRUG/NARCOTIC OFFENSES	22
	Drug Equipment Violations	1
	Drug/Narcotic Violations	21
	WEAPON LAW VIOLATIONS	3
	Weapon Law Violations	3
Jefferson	County TOTAL	4885

2007

$\overline{}$	$\overline{}$	П	N	_	<u></u>
U	U	u	IN		T

AGENCY

OFFENSE CATEGORY

OFFENSE

Charles Town PD	TOTAL	596
SEX OFFENSES, FOR	CIBLE	4
Forcible Fondling		2
Forcible Rape		2
ASSAULT OFFENSES		111
Aggravated Assau	ılt	15
Intimidation		11
Simple Assault		86
ROBBERY		3
Robbery		3
BURGLARY/BREAKIN	G & ENTERING	46
Burglary/Breaking	g & Entering	46
LARCENY/THEFT OFF		160
All Other Larceny		110
Pocket-picking		1
Purse-snatching		1
Shoplifting		5
Theft From Buildi	ng	6
Theft From Coin (Operated Machine or Device	1
Theft From Motor	Vehicle	24
Theft of Motor Ve	hicle Parts/Accessories	12
MOTOR VEHICLE THE	FT	10
Motor Vehicle The	eft	10
ARSON		1
Arson		1
COUNTERFEITING/FO	RGERY	15
Counterfeiting/Fo	rgery	15
DESTRUCTION/DAMA	GE/VANDALISM OF PROPERTY	88
Destruction/Dama	ge/Vandalism of Property	88
EMBEZZLEMENT		3
Embezzlement		3
FRAUD OFFENSES		6
False Pretenses/S	windle/Confidence Game	5
Impersonation		1
STOLEN PROPERTY	OFFENSES	2
Stolen Property O	ffenses	2

2007

~	$\overline{}$	П	N	T	V
U	v	u	IN		I

AGENCY

OFFENSE CATEGORY

OFFENSE

	OI I LIVOL		
		#	OF OFFENSES
DR	UG/NARCOTIC OFFENSES		138
	Drug/Narcotic Violations		138
WE	APON LAW VIOLATIONS		8
	Weapon Law Violations		8
DNR - 2 - Je		TOTAL	8
AS	SAULT OFFENSES		1
	Simple Assault		1
DR	UG/NARCOTIC OFFENSES		4
	Drug/Narcotic Violations		4
WE	APON LAW VIOLATIONS		3
	Weapon Law Violations		3
Harpers Fer		TOTAL	105
AS	SAULT OFFENSES		24
	Aggravated Assault		1
	Intimidation		11
	Simple Assault		12
RO	BBERY		1
	Robbery		1
BU	RGLARY/BREAKING & EN	ΓERING	2
	Burglary/Breaking & Enter	ing	2
LAI	RCENY/THEFT OFFENSES		22
	All Other Larceny		21
	Theft From Building		1
MO	TOR VEHICLE THEFT		1
	Motor Vehicle Theft		1
AR	SON		1
	Arson		1
CO	UNTERFEITING/FORGERY		2
	Counterfeiting/Forgery		2
DE	STRUCTION/DAMAGE/VAN		RTY 17
	Destruction/Damage/Vand	alism of Property	17
EX.	TORTION/BLACKMAIL		1
	Extortion/Blackmail		1
FR	AUD OFFENSES		2
_	False Pretenses/Swindle/C		2
DR	UG/NARCOTIC OFFENSES		32
	Drug/Narcotic Violations		32

2007

	- V
COUNT	l T

AGENCY

OFFENSE CATEGORY

OFFENSE

efferson Co SO	TOTAL	2,022
SEX OFFENSES, FOR	CIBLE	33
Forcible Fondling		10
Forcible Rape		10
Forcible Sodomy		1
Sexual Assault Wi	th An Object	12
SEX OFFENSES, NON	FORCIBLE	2
Incest		1
Statutory Rape		1
ASSAULT OFFENSES		461
Aggravated Assau	ılt	49
Intimidation		72
Simple Assault		340
ROBBERY		15
Robbery		15
BURGLARY/BREAKIN	G & ENTERING	225
Burglary/Breaking	& Entering	225
LARCENY/THEFT OFF	ENSES	595
All Other Larceny		250
Purse-snatching		1
Shoplifting		16
Theft From Buildin	ng	140
Theft From Coin C	perated Machine or Device	4
Theft From Motor	Vehicle	163
Theft of Motor Vel	nicle Parts/Accessories	23
MOTOR VEHICLE THE	FT	74
Motor Vehicle The	ft	74
ARSON		17
Arson		17
COUNTERFEITING/FO	RGERY	46
Counterfeiting/For	rgery	46
	GE/VANDALISM OF PROPERTY	393
Destruction/Dama	ge/Vandalism of Property	393
EMBEZZLEMENT		7
Embezzlement		7
EDALID OFFERIGES		0.0

COUNTY			
AGEN	ICY		
	OFF	ENSE	CATEGORY
			OFFENSE

	# OF OFFENSES	
False Pretenses/Swindle/Confidence Game	51	
Impersonation	30	
Wire Fraud	1	
STOLEN PROPERTY OFFENSES	20	
Stolen Property Offenses	20	
DRUG/NARCOTIC OFFENSES	40	
Drug/Narcotic Violations	40	
PORNOGRAPHY/OBSCENE MATERIAL	1	
Pornography/Obscene Material	1	
WEAPON LAW VIOLATIONS	9	
Weapon Law Violations	9	

2007

$\overline{}$	$\overline{}$	П	N	_	<u></u>
U	U	u	IN		T

AGENCY

OFFENSE CATEGORY

OFFENSE

Kearneysville SP	TOTAL	1,691
HOMICIDE OFFENSE	S	2
Murder and Nonr	negligent Manslaughter	2
SEX OFFENSES, FOR		17
Forcible Fondling	9	6
Forcible Rape		1
Forcible Sodomy		1
Sexual Assault W	/ith An Object	9
ASSAULT OFFENSES	6	354
Aggravated Assa	ult	50
Intimidation		83
Simple Assault		226
KIDNAPING/ABDUCT	ION	4
Kidnaping/Abdud	etion	4
ROBBERY		4
Robbery		4
BURGLARY/BREAKIN	NG & ENTERING	97
Burglary/Breakin	g & Entering	97
LARCENY/THEFT OF	FENSES	515
All Other Larceny	1	125
Purse-snatching		1
Shoplifting		94
Theft From Build	ing	117
Theft From Coin	Operated Machine or Device	1
Theft From Motor	· r Vehicle	86
Theft of Motor Ve	hicle Parts/Accessories	94
MOTOR VEHICLE TH		63
Motor Vehicle Th		63
ARSON		2
Arson		2
COUNTERFEITING/FO	DRGERY	30
Counterfeiting/Fo		30
•	AGE/VANDALISM OF PROPERTY	309
	age/Vandalism of Property	309
EMBEZZLEMENT	- · ·	7
Embozzioment		-

2007

\overline{C}	LINITY
CO	OIVI

AGENCY

OFFENSE CATEGORY

OFFENSE

	# OF OFFENSES	
EXTORTION/BLACKMAIL	1	
Extortion/Blackmail	1	
FRAUD OFFENSES	130	
Credit Card/Automatic Teller Fraud	36	
False Pretenses/Swindle/Confidence Game	83	
Impersonation	13	
STOLEN PROPERTY OFFENSES	10	
Stolen Property Offenses	10	
DRUG/NARCOTIC OFFENSES	118	
Drug/Narcotic Violations	118	
WEAPON LAW VIOLATIONS	18	
Weapon Law Violations	18	

2007

	- V
COUNT	l T

AGENCY

OFFENSE CATEGORY

OFFENSE

Ranson	PD	ΓΟΤΑL	327
	SEX OFFENSES, FORCIBLE		6
	Forcible Fondling		6
	ASSAULT OFFENSES		170
	Aggravated Assault		22
	Intimidation		12
	Simple Assault		136
	KIDNAPING/ABDUCTION		1
	Kidnaping/Abduction		1
	ROBBERY		8
	Robbery		8
	BURGLARY/BREAKING & ENTI	ERING	9
	Burglary/Breaking & Enterin	g	9
	LARCENY/THEFT OFFENSES		60
	All Other Larceny		42
	Shoplifting		18
	MOTOR VEHICLE THEFT		7
	Motor Vehicle Theft		7
	COUNTERFEITING/FORGERY		2
	Counterfeiting/Forgery		2
	DESTRUCTION/DAMAGE/VAND	ALISM OF PROPERTY	16
	Destruction/Damage/Vandal	ism of Property	16
	EMBEZZLEMENT		10
	Embezzlement		10
	FRAUD OFFENSES		12
	False Pretenses/Swindle/Co	nfidence Game	12
	STOLEN PROPERTY OFFENSE	S	1
	Stolen Property Offenses		1
	DRUG/NARCOTIC OFFENSES		22
	Drug/Narcotic Violations		22
	WEAPON LAW VIOLATIONS		3
	Weapon I aw Violations		2

2007

\sim	I IN	ITV
UU	יוטי	1 I I

AGENCY

OFFENSE CATEGORY

OFFENSE

Shepherd University	TOTAL	95
SEX OFFENSES, FOR	CIBLE	1
Forcible Rape		1
ASSAULT OFFENSES	•	9
Aggravated Assa	ult	2
Intimidation		3
Simple Assault		4
BURGLARY/BREAKIN	IG & ENTERING	1
Burglary/Breaking	g & Entering	1
LARCENY/THEFT OF	FENSES	35
All Other Larceny	,	28
Theft From Buildi	ng	7
Theft From Motor	Vehicle	1
ARSON		1
Arson		1
DESTRUCTION/DAMA	GE/VANDALISM OF PROPERTY	33
Destruction/Dama	age/Vandalism of Property	33
DRUG/NARCOTIC OF	FENSES	14
Drug/Narcotic Vic	plations	1.1

2007

COUNTY	FENSE CATE	CORY			
Oil	-		1		
	OFFI	ENSE			
				# OF OFFE	ENSES
Shenher	dstown PD		TOTAL	41	
<u></u>		ES, FORCIBLE	101712		1
		Assault With An O	bject		1
	ASSAULT OF	FENSES			9
	Aggrava	nted Assault			2
	Intimida	tion			1
	Simple A	Assault			6
	ROBBERY				1
	Robbery	/			1
	BURGLARY/E	BREAKING & EN	ITERING		4
	Burglar	y/Breaking & Ente	ring		4
	LARCENY/TH	EFT OFFENSES	3		8
	All Othe	r Larceny			8
	COUNTERFE	ITING/FORGER	Y		1
	Counter	feiting/Forgery			1
	DESTRUCTIO	N/DAMAGE/VAI	NDALISM OF PROP	ERTY	5
	Destruc	tion/Damage/Vand	dalism of Property		5
	DRUG/NARC	OTIC OFFENSES	S		11
	Drug/Na	rcotic Violations			11
	WEAPON LA	W VIOLATIONS			1
	Weapon	Law Violations			1
KANAWHA Co	unty TOTAI	_			34821
BCI - SC	Charleston		TOTAL	189)
	COUNTERFE	ITING/FORGER	Y		2
	Counter	feiting/Forgery			2
	EMBEZZLEM	ENT			1
	Embezz	lement			1
	FRAUD OFFE	NSES			19
	False Pr	etenses/Swindle/	Confidence Game		19
	DRUG/NARC	OTIC OFFENSES	S		167
	Drug/Na	rcotic Violations			167
Cedar G	rove PD		TOTAL	2	

LARCENY/THEFT OFFENSES
All Other Larceny

DESTRUCTION/DAMAGE/VANDALISM OF PROPERTY Destruction/Damage/Vandalism of Property

2007

COUNT	I T

AGENCY

OFFENSE CATEGORY

OFFENSE

Charleston PD TOTAL	14,129
HOMICIDE OFFENSES	7
Murder and Nonnegligent Manslaughter	7
SEX OFFENSES, FORCIBLE	129
Forcible Fondling	44
Forcible Rape	36
Forcible Sodomy	27
Sexual Assault With An Object	23
SEX OFFENSES, NONFORCIBLE	11
Statutory Rape	11
ASSAULT OFFENSES	3,218
Aggravated Assault	744
Intimidation	407
Simple Assault	2,175
KIDNAPING/ABDUCTION	29
Kidnaping/Abduction	29
ROBBERY	256
Robbery	256
BURGLARY/BREAKING & ENTERING	1,222
Burglary/Breaking & Entering	1,222
LARCENY/THEFT OFFENSES	4,455
All Other Larceny	1,934
Pocket-picking	1
Purse-snatching	6
Shoplifting	1,394
Theft From Building	5
Theft From Motor Vehicle	1,098
Theft of Motor Vehicle Parts/Accessories	38
MOTOR VEHICLE THEFT	435
Motor Vehicle Theft	435
ARSON	67
Arson	67
COUNTERFEITING/FORGERY	295
Counterfeiting/Forgery	295
DESTRUCTION/DAMAGE/VANDALISM OF PROPERTY	1,674
Destruction/Damage/Vandalism of Property	1,674

2007

$\overline{}$	$\overline{}$	П	N	_	<u></u>
U	U	u	IN		T

AGENCY

OFFENSE CATEGORY

	# OF OFFENSES	
EMBEZZLEMENT	91	
Embezzlement	91	
EXTORTION/BLACKMAIL	1	
Extortion/Blackmail	1	
FRAUD OFFENSES	465	
Credit Card/Automatic Teller Fraud	305	
False Pretenses/Swindle/Confidence Game	110	
Impersonation	58	
STOLEN PROPERTY OFFENSES	97	
Stolen Property Offenses	97	
DRUG/NARCOTIC OFFENSES	1,225	
Drug Equipment Violations	15	
Drug/Narcotic Violations	1,213	
PORNOGRAPHY/OBSCENE MATERIAL	3	
Pornography/Obscene Material	3	
PROSTITUTION OFFENSES	130	
Assisting or Promoting Prostitution	100	
Prostitution	39	
WEAPON LAW VIOLATIONS	169	
Weapon Law Violations	169	

2007

\sim	I IN	ITV
CU	יוטי	1 I I

AGENCY

OFFENSE CATEGORY

OFFENSE

OF OFFENSES **54** Chesapeake PD **TOTAL ASSAULT OFFENSES** 8 **Aggravated Assault** 2 Intimidation 1 Simple Assault 5 **BURGLARY/BREAKING & ENTERING** 12 **Burglary/Breaking & Entering** 12 LARCENY/THEFT OFFENSES 14 **All Other Larceny** Theft From Building **Theft From Motor Vehicle MOTOR VEHICLE THEFT Motor Vehicle Theft COUNTERFEITING/FORGERY** Counterfeiting/Forgery **DESTRUCTION/DAMAGE/VANDALISM OF PROPERTY** Destruction/Damage/Vandalism of Property **DRUG/NARCOTIC OFFENSES Drug Equipment Violations Drug/Narcotic Violations** 3 DNR - 5 - Kanawha **TOTAL DRUG/NARCOTIC OFFENSES** 2 **Drug/Narcotic Violations** 2 **WEAPON LAW VIOLATIONS** 1 **Weapon Law Violations**

2007

	- V
COUNT	l T

AGENCY

OFFENSE CATEGORY

OFFENSE

Dunbar	PD TO	OTAL	985
	SEX OFFENSES, FORCIBLE		18
	Forcible Fondling		3
	Forcible Rape		10
	Forcible Sodomy		2
	Sexual Assault With An Object	t	3
	SEX OFFENSES, NONFORCIBLE		1
	Statutory Rape		1
	ASSAULT OFFENSES		218
	Aggravated Assault		18
	Intimidation		4
	Simple Assault		197
	KIDNAPING/ABDUCTION		3
	Kidnaping/Abduction		3
	ROBBERY		12
	Robbery		12
	BURGLARY/BREAKING & ENTER	RING	94
	Burglary/Breaking & Entering		94
	LARCENY/THEFT OFFENSES		228
	All Other Larceny		117
	Pocket-picking		2
	Purse-snatching		2
	Shoplifting		13
	Theft From Building		10
	Theft From Coin Operated Ma	chine or Device	6
	Theft From Motor Vehicle		73
	Theft of Motor Vehicle Parts/A	accessories	5
	MOTOR VEHICLE THEFT		53
	Motor Vehicle Theft		53
	ARSON		4
	Arson		4
	COUNTERFEITING/FORGERY		32
	Counterfeiting/Forgery		32
	DESTRUCTION/DAMAGE/VANDA	ALISM OF PROPERTY	170
	Destruction/Damage/Vandalis	m of Property	170
	EMBEZZI EMENT		_

2007

~	$\overline{}$	П	N	T	V
U	v	u	IN		I

AGENCY

OFFENSE CATEGORY

		# OF OFFEN	SES
Embezzlement			
FRAUD OFFENSES			30
Credit Card/Automatic	Teller Fraud		3(14
False Pretenses/Swing			14
Impersonation			
STOLEN PROPERTY OFF	ENSES		8
Stolen Property Offens			8
DRUG/NARCOTIC OFFEN	SES		80
Drug Equipment Viola	tions		4
Drug/Narcotic Violatio	ns		78
WEAPON LAW VIOLATION	NS		26
Weapon Law Violation	s		20
East Bank PD	TOTAL	4	
ASSAULT OFFENSES			1
Simple Assault			
ARSON			•
Arson			
DESTRUCTION/DAMAGE/		RTY	1
Destruction/Damage/V	andalism of Property		•
DRUG/NARCOTIC OFFEN			•
Drug/Narcotic Violatio	ns		•
FIRE MARSHAL - Kanawha	TOTAL	2	
ARSON			2
Arson			:
Kanawha Co Parks	TOTAL	7	
ASSAULT OFFENSES			2
Simple Assault			:
LARCENY/THEFT OFFENS	SES		;
All Other Larceny			
Theft From Building			
Theft From Coin Opera	ated Machine or Device		1
DESTRUCTION/DAMAGE/	VANDALISM OF PROPE	RTY	2
Destruction/Damage/V	andalism of Property		2

2007

	- V
COUNT	l T

AGENCY

OFFENSE CATEGORY

OFFENSE

anawha Co SO	TOTAL	8,952
HOMICIDE OFFENSES		8
Murder and Nonneglig	gent Manslaughter	6
Negligent Manslaught	er	2
SEX OFFENSES, FORCIB	LE	101
Forcible Fondling		40
Forcible Rape		27
Forcible Sodomy		5
Sexual Assault With A	n Object	30
SEX OFFENSES, NONFO	RCIBLE	2
Statutory Rape		2
ASSAULT OFFENSES		2,997
Aggravated Assault		215
Intimidation		124
Simple Assault		2,692
KIDNAPING/ABDUCTION		21
Kidnaping/Abduction		21
ROBBERY		63
Robbery		63
BURGLARY/BREAKING &	ENTERING	887
Burglary/Breaking & E	Entering	887
LARCENY/THEFT OFFEN	SES	1,645
All Other Larceny		1,093
Purse-snatching		3
Shoplifting		119
Theft From Building		35
Theft From Coin Oper	ated Machine or Device	6
Theft From Motor Veh	icle	389
Theft of Motor Vehicle	Parts/Accessories	16
MOTOR VEHICLE THEFT		280
Motor Vehicle Theft		280
ARSON		46
Arson		46
COUNTERFEITING/FORG	ERY	140
Counterfeiting/Forger	у	140
DESTRUCTION/DAMAGE/	VANDALISM OF PROPERTY	1,252

2007

$\boldsymbol{\sim}$	$\hat{}$		NI	τ	•
U	U	u	IN		r

AGENCY

OFFENSE CATEGORY

	<u> </u>	
		# OF OFFENSES
	Destruction/Damage/Vandalism of Property	1,252
	EMBEZZLEMENT	20
	Embezzlement	20
	FRAUD OFFENSES	183
	Credit Card/Automatic Teller Fraud	90
	False Pretenses/Swindle/Confidence Game	79
	Impersonation	16
	Welfare Fraud	1
	STOLEN PROPERTY OFFENSES	126
	Stolen Property Offenses	126
	DRUG/NARCOTIC OFFENSES	854
	Drug Equipment Violations	136
	Drug/Narcotic Violations	778
	PORNOGRAPHY/OBSCENE MATERIAL	7
	Pornography/Obscene Material	7
	PROSTITUTION OFFENSES	51
	Assisting or Promoting Prostitution	1
	Prostitution	50
	WEAPON LAW VIOLATIONS	155
	Weapon Law Violations	155
Marmet	PD TOTAL	36
	ROBBERY	1
	Robbery	1
	BURGLARY/BREAKING & ENTERING	5
	Burglary/Breaking & Entering	5
	LARCENY/THEFT OFFENSES	26
	All Other Larceny	6
	Theft From Building	12
	Theft From Coin Operated Machine or Device	2
	Theft From Motor Vehicle	6
	MOTOR VEHICLE THEFT	4
	Motor Vehicle Theft	4

2007

	- V
COUNT	l T

AGENCY

OFFENSE CATEGORY

OFFENSE

itro PD		TOTAL	1,002
SEX OF	FENSES, FORCIBLE		5
F	orcible Fondling		2
F	orcible Rape		1
s	exual Assault With An Obj	ect	2
ASSAU	LT OFFENSES		156
A	ggravated Assault		9
lr	ntimidation		10
S	imple Assault		137
ROBBE	RY		7
R	obbery		7
BURGL	ARY/BREAKING & ENT	ERING	63
В	urglary/Breaking & Enterir	ng	63
LARCE	NY/THEFT OFFENSES		321
A	II Other Larceny		173
P	urse-snatching		3
S	hoplifting		96
т	heft From Building		3
т	heft From Coin Operated M	Machine or Device	3
т	heft From Motor Vehicle		43
т	heft of Motor Vehicle Parts	:/Accessories	4
МОТОБ	VEHICLE THEFT		29
N	lotor Vehicle Theft		29
ARSON			7
Α	rson		7
COUNT	ERFEITING/FORGERY		24
C	ounterfeiting/Forgery		24
DESTR	UCTION/DAMAGE/VANI	DALISM OF PROPERTY	152
D	estruction/Damage/Vanda	lism of Property	152
EMBEZ	ZLEMENT		17
E	mbezzlement		17
EXTOR	TION/BLACKMAIL		1
E	xtortion/Blackmail		1
	OFFENSES		24
C	redit Card/Automatic Telle	r Fraud	14
F	alse Pretenses/Swindle/Co	nfidence Game	10

2007

~	$\overline{}$	П	N	T	V
U	v	u	IN		I

AGENCY

OFFENSE CATEGORY

	# OF OFFENSES	
STOLEN PROPERTY OFFENSES	10	
Stolen Property Offenses	10	
DRUG/NARCOTIC OFFENSES	164	
Drug Equipment Violations	1	
Drug/Narcotic Violations	164	
WEAPON LAW VIOLATIONS	17	
Weapon Law Violations	17	
Protective Services-Capitol TOTAL	12	
ASSAULT OFFENSES	2	
Aggravated Assault	1	
Simple Assault	1	
LARCENY/THEFT OFFENSES	5	
All Other Larceny	4	
Theft From Motor Vehicle	1	
DESTRUCTION/DAMAGE/VANDALISM OF PROPE	ERTY 3	
Destruction/Damage/Vandalism of Property	3	
FRAUD OFFENSES	1	
False Pretenses/Swindle/Confidence Game	1	
WEAPON LAW VIOLATIONS	1	
Weapon Law Violations	1	

2007

	- V
COUNT	l T

AGENCY

OFFENSE CATEGORY

OFFENSE

Quincy SP	TOTAL	1,480
SEX OFFENSES	S, FORCIBLE	8
Forcible Fo	ondling	3
Forcible So	odomy	1
Sexual Ass	sault With An Object	4
ASSAULT OFFE	NSES	265
Aggravated	d Assault	32
Intimidatio	n	27
Simple Ass	sault	207
KIDNAPING/ABI	DUCTION	4
Kidnaping/	/Abduction	4
ROBBERY		4
Robbery		4
BURGLARY/BR	EAKING & ENTERING	88
Burglary/B	reaking & Entering	88
LARCENY/THEF	T OFFENSES	323
All Other L	arceny	141
Pocket-pic	king	1
Shoplifting	ı	24
Theft From	Building	52
Theft From	Coin Operated Machine or Device	1
Theft From	Motor Vehicle	44
Theft of Mo	otor Vehicle Parts/Accessories	62
MOTOR VEHICL	E THEFT	56
Motor Vehi	icle Theft	56
ARSON		12
Arson		12
COUNTERFEITI	NG/FORGERY	46
Counterfei	ting/Forgery	46
DESTRUCTION/	DAMAGE/VANDALISM OF PROPERTY	Y 171
Destruction	n/Damage/Vandalism of Property	171
EMBEZZLEMEN	ІТ	2
Embezzlen	nent	2
FRAUD OFFENS	SES	44
Credit Card	d/Automatic Teller Fraud	14
False Prete	anses/Swindle/Confidence Game	0.4

2007

		м	_	~
	u	N		T.

AGENCY

OFFENSE CATEGORY

# OF OFFENSES	
7	Impersonation
1	Wire Fraud
20	STOLEN PROPERTY OFFENSES
20	Stolen Property Offenses
396	DRUG/NARCOTIC OFFENSES
25	Drug Equipment Violations
380	Drug/Narcotic Violations
7	PROSTITUTION OFFENSES
5	Assisting or Promoting Prostitution
2	Prostitution
20	WEAPON LAW VIOLATIONS
20	Weapon Law Violations

2007

	- V
COUNT	l T

AGENCY

OFFENSE CATEGORY

OFFENSE

	•
3,165	
36	
20	
7	
3	
6	
1	
1	
501	
57	
138	
308	
3	
3	
4	
4	
206	
206	
1,110	
298	
1	
38	
2	
114	
668	
110	
110	
3	
3	
63	
63	
323	
323	
3	
3	
122	
12	
	36 20 7 3 6 1 1 501 57 138 308 3 3 4 4 206 206 1,110 298 1 38 2 114 668 110 110 3 3 63 63 63 63 323 323 323 3 3122

2007

^^	, Ti	N	_	.,
CU	U	IN		Y

AGENCY

OFFENSE CATEGORY

		# OF OFFENSES	
	False Pretenses/Swindle/Confidence Game	85	
	Impersonation	23	
	Welfare Fraud	1	
	Wire Fraud	2	
,	STOLEN PROPERTY OFFENSES	25	
	Stolen Property Offenses	25	
I	DRUG/NARCOTIC OFFENSES	595	
	Drug Equipment Violations	59	
	Drug/Narcotic Violations	555	
F	PORNOGRAPHY/OBSCENE MATERIAL	3	
	Pornography/Obscene Material	3	
I	PROSTITUTION OFFENSES	1	
	Assisting or Promoting Prostitution	1	
	Prostitution	1	
١	WEAPON LAW VIOLATIONS	22	
	Weapon Law Violations	22	

2007

\sim	I IN	ITV
UU	יוטי	1 I I

AGENCY

OFFENSE CATEGORY

OFFENSE

Charleston PD TOTAL	2,827
HOMICIDE OFFENSES	
Murder and Nonnegligent Manslaughter	
SEX OFFENSES, FORCIBLE	1
Forcible Fondling	
Forcible Rape	
Sexual Assault With An Object	1
SEX OFFENSES, NONFORCIBLE	
Statutory Rape	
ASSAULT OFFENSES	41
Aggravated Assault	5
Intimidation	7
Simple Assault	29
KIDNAPING/ABDUCTION	
Kidnaping/Abduction	
ROBBERY	3
Robbery	3
BURGLARY/BREAKING & ENTERING	19
Burglary/Breaking & Entering	19
LARCENY/THEFT OFFENSES	1,01
All Other Larceny	42
Pocket-picking	
Purse-snatching	
Shoplifting	35
Theft From Building	2
Theft From Coin Operated Machine or Device	1
Theft From Motor Vehicle	16
Theft of Motor Vehicle Parts/Accessories	2
MOTOR VEHICLE THEFT	8
Motor Vehicle Theft	8
ARSON	1
Arson	1
COUNTERFEITING/FORGERY	8
Counterfeiting/Forgery	8
DESTRUCTION/DAMAGE/VANDALISM OF PROPERTY	49
Destruction/Damage/Vandalism of Property	49

2007

		м	_	~
	u	N		T.

AGENCY

OFFENSE CATEGORY

OFFENSE

OF OFFENSES **EMBEZZLEMENT 17 Embezzlement** 17 **FRAUD OFFENSES** 95 **Credit Card/Automatic Teller Fraud** 52 False Pretenses/Swindle/Confidence Game 32 Impersonation 10 Wire Fraud 1 **STOLEN PROPERTY OFFENSES** 28 **Stolen Property Offenses** 28 **DRUG/NARCOTIC OFFENSES** 269 **Drug Equipment Violations** 29 **Drug/Narcotic Violations** 249 PORNOGRAPHY/OBSCENE MATERIAL 2 Pornography/Obscene Material 2 **PROSTITUTION OFFENSES** 2 **Assisting or Promoting Prostitution** 2 **WEAPON LAW VIOLATIONS** 47 **Weapon Law Violations** 47

2007

	- V
COUNT	l T

AGENCY

OFFENSE CATEGORY

OFFENSE

St Albans PD	TOTAL	1,408
HOMICIDE OFFENSI	ES	1
Murder and Nor	nnegligent Manslaughter	1
SEX OFFENSES, FO	RCIBLE	4
Forcible Fondlin	ng	2
Forcible Sodom	у	1
Sexual Assault	With An Object	1
ASSAULT OFFENSE	S	301
Aggravated Ass	ault	50
Intimidation		44
Simple Assault		217
KIDNAPING/ABDUC	TION	1
Kidnaping/Abdu	ıction	1
ROBBERY		17
Robbery		17
BURGLARY/BREAK	ING & ENTERING	189
Burglary/Breaki	ng & Entering	189
LARCENY/THEFT O	FFENSES	556
All Other Larcer	ny	177
Pocket-picking		2
Purse-snatching	9	17
Shoplifting		139
Theft From Buil	ding	101
Theft From Moto	or Vehicle	104
Theft of Motor V	/ehicle Parts/Accessories	19
MOTOR VEHICLE TH	HEFT	79
Motor Vehicle T	heft	79
ARSON		5
Arson		5
COUNTERFEITING/F	FORGERY	36
Counterfeiting/F	Forgery	36
DESTRUCTION/DAN	IAGE/VANDALISM OF PROPERTY	71
Destruction/Dar	nage/Vandalism of Property	71
EMBEZZLEMENT		6
Embezzlement		6
FRAUD OFFENSES		31
Credit Card/Aut	omatic Teller Fraud	17

2007

~	$\overline{}$	П	N	T	V
U	v	u	IN		I

AGENCY

OFFENSE CATEGORY

	# OF OFFENSES	
False Pretenses/Swindle/Confidence Game	11	
Impersonation	3	
STOLEN PROPERTY OFFENSES	12	
Stolen Property Offenses	12	
DRUG/NARCOTIC OFFENSES	75	
Drug Equipment Violations	2	
Drug/Narcotic Violations	73	
PROSTITUTION OFFENSES	1	
Assisting or Promoting Prostitution	1	
WEAPON LAW VIOLATIONS	10	
Weapon Law Violations	10	
tf Metro Drug Enforcement TOTAL	300	
COUNTERFEITING/FORGERY	1	
Counterfeiting/Forgery	1	
FRAUD OFFENSES	3	
False Pretenses/Swindle/Confidence Game	3	
STOLEN PROPERTY OFFENSES	2	
Stolen Property Offenses	2	
DRUG/NARCOTIC OFFENSES	284	
Drug Equipment Violations	22	
Drug/Narcotic Violations	268	
WEAPON LAW VIOLATIONS	4	
Weapon Law Violations	4	

2007

		м	_	~
	u	N		T.

AGENCY

OFFENSE CATEGORY

OFFENSE

Turnpike - Kanawha	TOTAL	94
ASSAULT OFFENSES		4
Aggravated Assau	lt	2
Simple Assault		2
LARCENY/THEFT OFF	ENSES	8
All Other Larceny		8
COUNTERFEITING/FO	RGERY	3
Counterfeiting/For	gery	3
DESTRUCTION/DAMA	GE/VANDALISM OF PROPERTY	3
Destruction/Dama	ge/Vandalism of Property	3
DRUG/NARCOTIC OFF	ENSES	72
Drug/Narcotic Viol	ations	72
WEAPON LAW VIOLAT	TIONS	4
Weapon Law Viola	tions	4

2007

$\overline{}$	$\overline{}$	П	N	_	<u></u>
U	U	u	IN		T

AGENCY

OFFENSE CATEGORY

OFFENSE

W	V STATE UNIVERSITY	TOTAL	170
	SEX OFFENSES, FORC	IBLE	2
	Forcible Fondling		1
	Forcible Rape		1
	ASSAULT OFFENSES		37
	Aggravated Assaul	t	5
	Intimidation		5
	Simple Assault		27
	ROBBERY		1
	Robbery		1
	BURGLARY/BREAKING	& ENTERING	12
	Burglary/Breaking	& Entering	12
	LARCENY/THEFT OFFE	NSES	54
	All Other Larceny		46
	Purse-snatching		1
	Theft From Coin Op	perated Machine or Device	1
	Theft From Motor V	'ehicle	6
	MOTOR VEHICLE THEF	T	3
	Motor Vehicle Thef	t	3
	ARSON		2
	Arson		2
	COUNTERFEITING/FOR	RGERY	1
	Counterfeiting/Forg	gery	1
	DESTRUCTION/DAMAG	E/VANDALISM OF PROPERTY	40
	Destruction/Damag	e/Vandalism of Property	40
	STOLEN PROPERTY O	FFENSES	1
	Stolen Property Off	enses	1
	DRUG/NARCOTIC OFFI	ENSES	15
	Drug/Narcotic Viola	itions	15
	PROSTITUTION OFFEN	ISES	1
	Prostitution		1
	WEAPON LAW VIOLAT	IONS	1
	Weapon Law Violat	ions	1
wis	County TOTAL		922

2007

	- V
COUNT	l T

AGENCY

OFFENSE CATEGORY

OFFENSE

Lewis Co SO	TOTAL	141
SEX OFFENSI	ES, NONFORCIBLE	1
Incest		1
ASSAULT OF	FENSES	63
Aggrava	ted Assault	9
Intimidat	tion	5
Simple A	Assault	49
ROBBERY		1
Robbery		1
BURGLARY/B	REAKING & ENTERING	9
Burglary	/Breaking & Entering	9
LARCENY/TH	EFT OFFENSES	33
All Other	Larceny	10
Shoplifti	ng	3
Theft Fro	om Building	8
Theft Fro	om Motor Vehicle	8
Theft of	Motor Vehicle Parts/Accessories	4
MOTOR VEHIC	CLE THEFT	5
Motor Ve	ehicle Theft	5
ARSON		1
Arson		1
COUNTERFEI	TING/FORGERY	2
Counterf	feiting/Forgery	2
DESTRUCTIO	N/DAMAGE/VANDALISM OF PROPER	TY 11
Destruct	ion/Damage/Vandalism of Property	11
EMBEZZLEME	ENT	1
Embezzi	ement	1
FRAUD OFFE	NSES	5
Credit Ca	ard/Automatic Teller Fraud	1
False Pro	etenses/Swindle/Confidence Game	2
Impersor	nation	2
STOLEN PRO	PERTY OFFENSES	2
Stolen P	roperty Offenses	2
DRUG/NARCO	OTIC OFFENSES	3
Drug/Na	rcotic Violations	3
WEAPON LAV	V VIOLATIONS	4
Waanon	Law Violations	4

2007

	- V
COUNT	l T

AGENCY

OFFENSE CATEGORY

OFFENSE

Weston PD	TOTAL	102
HOM	IICIDE OFFENSES	1
	Murder and Nonnegligent Manslaughter	1
ASS	AULT OFFENSES	41
	Aggravated Assault	2
	Intimidation	3
	Simple Assault	36
BUR	GLARY/BREAKING & ENTERING	1
	Burglary/Breaking & Entering	1
LAR	CENY/THEFT OFFENSES	32
	All Other Larceny	10
	Shoplifting	21
	Theft of Motor Vehicle Parts/Accessories	1
МОТ	OR VEHICLE THEFT	1
	Motor Vehicle Theft	1
ARS	ON	1
	Arson	1
DES	TRUCTION/DAMAGE/VANDALISM OF PROPERTY	6
	Destruction/Damage/Vandalism of Property	6
FRA	UD OFFENSES	1
	False Pretenses/Swindle/Confidence Game	1
STO	LEN PROPERTY OFFENSES	1
	Stolen Property Offenses	1
DRU	G/NARCOTIC OFFENSES	17
	Drug Equipment Violations	1
	Drug/Narcotic Violations	16

2007

$\overline{}$	$\overline{}$	П	N	_	<u></u>
U	U	u	IN		T

AGENCY

OFFENSE CATEGORY

OFFENSE

Weston SP	1	ΓΟΤΑL	679	
HOI	MICIDE OFFENSES			1
	Murder and Nonnegligent Ma	anslaughter		1
SEX	OFFENSES, FORCIBLE			9
	Forcible Fondling			6
	Forcible Rape			2
	Sexual Assault With An Obje	ect		1
ASS	AULT OFFENSES			131
	Aggravated Assault			15
	Intimidation			24
	Simple Assault			92
BUF	RGLARY/BREAKING & ENTE	ERING		46
	Burglary/Breaking & Enterin	g		46
LAR	CENY/THEFT OFFENSES			198
	All Other Larceny			150
	Shoplifting			12
	Theft From Building			2
	Theft From Motor Vehicle			37
	Theft of Motor Vehicle Parts	/Accessories		2
MO ⁻	TOR VEHICLE THEFT			24
	Motor Vehicle Theft			24
ARS	SON			2
	Arson			2
COL	JNTERFEITING/FORGERY			22
	Counterfeiting/Forgery			22
DES	TRUCTION/DAMAGE/VAND	ALISM OF PROPER	TY	105
	Destruction/Damage/Vandal	ism of Property		105
EME	BEZZLEMENT			3
	Embezzlement			3
FRA	UD OFFENSES			19
	Credit Card/Automatic Teller	· Fraud		2
	False Pretenses/Swindle/Co	nfidence Game		14
	Impersonation			5
STC	LEN PROPERTY OFFENSE	S		8
	Stolen Property Offenses			8
DRU	IG/NARCOTIC OFFENSES			95
	Drug Equipment Violations			1

COUNTY				
AGI	ENCY			
	OFFENS	E CATEGORY		
	OTT ENO	\	İ	
		OFFENSE		
			# OF	OFFENSES
		Drug/Narcotic Violations		94
	PORI	NOGRAPHY/OBSCENE N		1
		Pornography/Obscene Ma	terial	1
	WEA	PON LAW VIOLATIONS		8
		Weapon Law Violations		8
Lincoln	County	TOTAL		1628
н	amlin PD		TOTAL	32
	SEX (OFFENSES, FORCIBLE		2
		Forcible Fondling		1
		Forcible Rape		1
	ASSA	ULT OFFENSES		13
		Intimidation		2
		Simple Assault		11
	BURG	GLARY/BREAKING & EN	TERING	1
		Burglary/Breaking & Enter	ring	1
	LARC	ENY/THEFT OFFENSES	}	10
		All Other Larceny		1
		Shoplifting		4
		Theft From Building		2
		Theft From Motor Vehicle		3
	МОТО	OR VEHICLE THEFT		1
		Motor Vehicle Theft		1
	DEST	RUCTION/DAMAGE/VAN	NDALISM OF PROPERTY	3
		Destruction/Damage/Vand	lalism of Property	3
	DRUG	S/NARCOTIC OFFENSES	8	1
		Drug/Narcotic Violations		1
	WEA	PON LAW VIOLATIONS		1
		Weapon Law Violations		1

2007

$\overline{}$	$\overline{}$	П	N	_	<u></u>
U	U	u	IN		T

AGENCY

OFFENSE CATEGORY

OFFENSE

lamlin SP	TOTAL	1,596
HOMICIDE OFFE	NSES	3
Murder and	Nonnegligent Manslaughter	3
SEX OFFENSES	, FORCIBLE	33
Forcible For	ndling	13
Forcible Ra	ре	13
Sexual Assa	ault With An Object	7
SEX OFFENSES	, NONFORCIBLE	2
Incest		2
ASSAULT OFFEI	NSES	361
Aggravated	Assault	81
Intimidation	1	88
Simple Assa	ault	204
KIDNAPING/ABD	DUCTION	3
Kidnaping/	Abduction	3
ROBBERY		2
Robbery		2
BURGLARY/BRE	AKING & ENTERING	178
Burglary/Br	eaking & Entering	178
LARCENY/THEF	T OFFENSES	340
All Other La	rceny	208
Purse-snato	ching	1
Shoplifting		24
Theft From	Motor Vehicle	24
Theft of Mo	tor Vehicle Parts/Accessories	87
MOTOR VEHICL	E THEFT	73
Motor Vehic	cle Theft	73
ARSON		6
Arson		6
COUNTERFEITIN	NG/FORGERY	21
Counterfeiti	ing/Forgery	21
	DAMAGE/VANDALISM OF PROPERTY	206
	/Damage/Vandalism of Property	206
EMBEZZLEMEN [*]	-	3
Embezzlem		3
FRAUD OFFENS		26
Credit Card	/Automatic Teller Fraud	2

2007

COU	NTY

AGENCY

OFFENSE CATEGORY

		# OF OFFENSES
	False Pretenses/Swindle/Confidence Game	23
	Impersonation	1
	STOLEN PROPERTY OFFENSES	9
	Stolen Property Offenses	9
	DRUG/NARCOTIC OFFENSES	285
	Drug Equipment Violations	20
	Drug/Narcotic Violations	266
	PORNOGRAPHY/OBSCENE MATERIAL	2
	Pornography/Obscene Material	2
	PROSTITUTION OFFENSES	1
	Assisting or Promoting Prostitution	1
	WEAPON LAW VIOLATIONS	25
	Weapon Law Violations	25
Logan	County TOTAL	6124

2007

	- V
COUNT	l T

AGENCY

OFFENSE CATEGORY

OFFENSE

Chapmanville PD	TOTAL	216
ASSAULT OFFENSES		30
Aggravated Assau	ult	4
Intimidation		8
Simple Assault		19
ROBBERY		3
Robbery		3
BURGLARY/BREAKIN	IG & ENTERING	12
Burglary/Breaking	g & Entering	12
LARCENY/THEFT OFF	FENSES	73
All Other Larceny		26
Purse-snatching		1
Shoplifting		19
Theft From Buildi	ng	7
Theft From Motor	Vehicle	17
Theft of Motor Ve	hicle Parts/Accessories	3
MOTOR VEHICLE THE	FT	6
Motor Vehicle The	eft	6
COUNTERFEITING/FO	RGERY	4
Counterfeiting/Fo	rgery	4
DESTRUCTION/DAMA	GE/VANDALISM OF PROPERTY	29
Destruction/Dama	age/Vandalism of Property	29
EMBEZZLEMENT		1
Embezzlement		1
FRAUD OFFENSES		6
False Pretenses/S	Swindle/Confidence Game	4
Impersonation		2
DRUG/NARCOTIC OF	FENSES	48
Drug/Narcotic Vio	lations	48
WEAPON LAW VIOLA	TIONS	3
Weapon Law Viole	ations	•

2007

COUN.	ΤΥ
	AGENCY
	OFFENSE CATEGORY

		# OF OFFENS	SES
DNR - 5 - Logan	TOTAL	5	
LARCENY/THEFT OFFENSES			2
All Other Larceny			1
Purse-snatching			1
DRUG/NARCOTIC OFFENSES			3
Drug/Narcotic Violations			3
FIRE MARSHAL - Logan	TOTAL	3	
ARSON			3
Arson			3

2007

	- V
COUNT	l T

AGENCY

OFFENSE CATEGORY

OFFENSE

gan Co SO	TOTAL	415
SEX OFFENSES,	FORCIBLE	2
Forcible Fond	dling	1
Sexual Assau	ult With An Object	1
SEX OFFENSES,	NONFORCIBLE	1
Incest		1
ASSAULT OFFEN	SES	170
Aggravated A	Assault	17
Intimidation		25
Simple Assau	ult	128
KIDNAPING/ABDU	JCTION	2
Kidnaping/Al	oduction	2
ROBBERY		3
Robbery		3
	AKING & ENTERING	27
	aking & Entering	27
LARCENY/THEFT	****	80
All Other Lar	•	21
Pocket-pickir		1
Purse-snatch	ning	5
Shoplifting		9
Theft From B	•	28
Theft From N		10
Theft of Moto	or Vehicle Parts/Accessories	6
MOTOR VEHICLE		13
Motor Vehicle	e Theft	13
ARSON		3
Arson	0/F0D0FDV	3
COUNTERFEITING		7
Counterfeitin	AMAGE/VANDALISM OF PROPERTY	7
	Damage/Vandalism of Property	37 37
EMBEZZLEMENT	. ,	31
Embezzleme		3
FRAUD OFFENSE		11
	Automatic Teller Fraud	2
False Pretens	ses/Swindle/Confidence Game	-

COUNTY	
AG	BENCY
	OFFENSE CATEGORY
	OFFENSE

<u> </u>	# OF OFFENSES	
Impersonation	1	
STOLEN PROPERTY OFFENSES	9	
Stolen Property Offenses	9	
DRUG/NARCOTIC OFFENSES	43	
Drug/Narcotic Violations	43	
WEAPON LAW VIOLATIONS	3	
Weapon Law Violations	3	

2007

	- V
COUNT	l T

AGENCY

OFFENSE CATEGORY

OFFENSE

ogan PD	TOTAL	1,320
SEX OFF	ENSES, FORCIBLE	9
For	cible Fondling	7
For	rcible Rape	1
Sex	xual Assault With An Object	1
ASSAUL	T OFFENSES	254
Agg	gravated Assault	37
Inti	midation	21
Sim	nple Assault	202
KIDNAPII	NG/ABDUCTION	5
Kid	Inaping/Abduction	5
ROBBER	Υ	9
Rol	bbery	9
BURGLA	RY/BREAKING & ENTERING	77
Bui	rglary/Breaking & Entering	77
LARCEN'	Y/THEFT OFFENSES	516
All	Other Larceny	31
Pur	rse-snatching	2
Sho	oplifting	330
The	eft From Building	100
The	eft From Coin Operated Machine or Device	4
The	eft From Motor Vehicle	24
The	eft of Motor Vehicle Parts/Accessories	26
MOTOR \	VEHICLE THEFT	12
Mo	tor Vehicle Theft	12
ARSON		7
Ars	son	7
COUNTE	RFEITING/FORGERY	33
Cor	unterfeiting/Forgery	33
DESTRU	CTION/DAMAGE/VANDALISM OF PROPERTY	158
Des	struction/Damage/Vandalism of Property	158
EMBEZZ	LEMENT	13
Em	bezzlement	13
	OFFENSES	30
Fal	se Pretenses/Swindle/Confidence Game	28
Imr	personation	6

2007

COUN	ΤY	

AGENCY

OFFENSE CATEGORY

	# OF OFFENSES	
Wire Fraud	1	
STOLEN PROPERTY OFFENSES	16	
Stolen Property Offenses	16	
DRUG/NARCOTIC OFFENSES	143	
Drug Equipment Violations	4	
Drug/Narcotic Violations	142	
PROSTITUTION OFFENSES	2	
Assisting or Promoting Prostitution	1	
Prostitution	1	
WEAPON LAW VIOLATIONS	21	
Weapon Law Violations	21	

2007

$\overline{}$	$\overline{}$	П	N	_	<u></u>
U	U	u	IN		T

AGENCY

OFFENSE CATEGORY

OFFENSE

.ogan SP	TOTA	AL	4,113
HOMICID	E OFFENSES		1
Mur	der and Nonnegligent Mansla	ughter	1
SEX OFFI	ENSES, FORCIBLE		35
Fore	cible Fondling		7
Fore	cible Rape		19
Fore	cible Sodomy		1
Sex	ual Assault With An Object		8
SEX OFFI	ENSES, NONFORCIBLE		1
Ince	est		1
ASSAULT	OFFENSES		925
Agg	ravated Assault		128
Intir	midation		133
Sim	ple Assault		670
KIDNAPIN	IG/ABDUCTION		1
Kid	naping/Abduction		1
ROBBER'	Y		30
Rob	bery		30
BURGLA	RY/BREAKING & ENTERING	G	405
Bur	glary/Breaking & Entering		405
LARCEN)	//THEFT OFFENSES		1,014
All	Other Larceny		432
Sho	plifting		20
The	ft From Building		138
The	ft From Coin Operated Machin	e or Device	1
The	ft From Motor Vehicle		114
The	ft of Motor Vehicle Parts/Acce	ssories	311
MOTOR V	EHICLE THEFT		158
Mot	or Vehicle Theft		158
ARSON			23
Ars	on		23
COUNTER	RFEITING/FORGERY		62
Cou	interfeiting/Forgery		62
DESTRUC	CTION/DAMAGE/VANDALIS	M OF PROPERTY	506
Des	truction/Damage/Vandalism o	f Property	506
EMBEZZL	EMENT		8
Eml	pezzlement		ş

2007

	- V
COUNT	l T

AGENCY

OFFENSE CATEGORY

# OF	FOFFENSES
EXTORTION/BLACKMAIL	1
Extortion/Blackmail	1
FRAUD OFFENSES	125
Credit Card/Automatic Teller Fraud	7
False Pretenses/Swindle/Confidence Game	76
Impersonation	25
Wire Fraud	17
STOLEN PROPERTY OFFENSES	17
Stolen Property Offenses	17
DRUG/NARCOTIC OFFENSES	738
Drug Equipment Violations	7
Drug/Narcotic Violations	736
PORNOGRAPHY/OBSCENE MATERIAL	1
Pornography/Obscene Material	1
PROSTITUTION OFFENSES	3
Assisting or Promoting Prostitution	3
WEAPON LAW VIOLATIONS	46
Weapon Law Violations	46
Man PD TOTAL	4
ASSAULT OFFENSES	1
Simple Assault	1
LARCENY/THEFT OFFENSES	3
Theft From Building	1
Theft From Motor Vehicle	2
tf US 119 Task Force TOTAL	47
FRAUD OFFENSES	1
False Pretenses/Swindle/Confidence Game	1
DRUG/NARCOTIC OFFENSES	45
Drug/Narcotic Violations	45
PROSTITUTION OFFENSES	1
Prostitution	1
West Logan PD TOTAL	1
DESTRUCTION/DAMAGE/VANDALISM OF PROPERTY	1
Destruction/Damage/Vandalism of Property	1
ARION County TOTAL	4133

2007

CO	IIIN	ITV
\sim		

AGENCY

OFFENSE CATEGORY

	# (OF OFFENSES
BCI - Fairmont	TOTAL	92
DRUG/NARCOTIC OFFEN	ISES	77
Drug/Narcotic Violation	ons	77
GAMBLING OFFENSES		15
Betting/Wagering		3
Gambling Equipment	Violations	9
Operating/Promoting	Assisting Gambling	3
Fairmont Campus Police	TOTAL	133
SEX OFFENSES, FORCIE	LE	1
Forcible Rape		1
ASSAULT OFFENSES		16
Aggravated Assault		1
Intimidation		5
Simple Assault		10
BURGLARY/BREAKING 8	ENTERING	19
Burglary/Breaking &	Entering	19
LARCENY/THEFT OFFEN	SES	36
All Other Larceny		4
Theft From Building		26
Theft From Motor Vel	icle	3
Theft of Motor Vehicle	Parts/Accessories	3
DESTRUCTION/DAMAGE	VANDALISM OF PROPERT	Y 52
Destruction/Damage/	Vandalism of Property	52
FRAUD OFFENSES		2
False Pretenses/Swin	dle/Confidence Game	2
STOLEN PROPERTY OFF	ENSES	1
Stolen Property Offer	ses	1
DRUG/NARCOTIC OFFEN	ISES	5
Drug Equipment Viola	ations	4
Drug/Narcotic Violation	ons	2

2007

COUNT	I T

AGENCY

OFFENSE CATEGORY

OFFENSE

airmont PD	TOTAL	1,922
HOMICIDE OFFE	ENSES	1
Murder and	l Nonnegligent Manslaughter	1
SEX OFFENSES	, FORCIBLE	9
Forcible Fo	ondling	8
Forcible So	odomy	1
SEX OFFENSES	, NONFORCIBLE	6
Statutory R	ape	6
ASSAULT OFFE	NSES	460
Aggravated	l Assault	62
Intimidation	n	22
Simple Ass	ault	379
KIDNAPING/ABI	DUCTION	3
Kidnaping/	Abduction	3
ROBBERY		17
Robbery		17
BURGLARY/BRE	EAKING & ENTERING	225
Burglary/Br	reaking & Entering	225
LARCENY/THEF	T OFFENSES	516
All Other La	arceny	287
Purse-snate	ching	1
Shoplifting		58
Theft From	Building	58
Theft From	Coin Operated Machine or Device	4
Theft From	Motor Vehicle	100
Theft of Mo	otor Vehicle Parts/Accessories	11
MOTOR VEHICL	E THEFT	49
Motor Vehic	cle Theft	49
ARSON		19
Arson		19
COUNTERFEITI	NG/FORGERY	37
Counterfeit	ing/Forgery	37
DESTRUCTION/	DAMAGE/VANDALISM OF PROPERTY	427
Destruction	n/Damage/Vandalism of Property	427
EMBEZZLEMEN	т	16
Embezzlem	nent	16
EVTORTION/DI	AOIZMAII	4

2007

COUNTY	
AGENCY	
OFFENSE CATEGOR	1

	# OF OFFENSES	
Extortion/Blackmail	1	
FRAUD OFFENSES	74	
Credit Card/Automatic Teller Fraud	41	
False Pretenses/Swindle/Confidence Game	32	
Welfare Fraud	1	
STOLEN PROPERTY OFFENSES	6	
Stolen Property Offenses	6	
DRUG/NARCOTIC OFFENSES	31	
Drug/Narcotic Violations	31	
WEAPON LAW VIOLATIONS	19	
Weapon Law Violations	10	

2007

$\overline{}$	$\overline{}$	П	N	_	<u></u>
U	U	u	IN		T

AGENCY

OFFENSE CATEGORY

OFFENSE

airmont SP	TOTAL	713
SEX OF	FENSES, FORCIBLE	13
F	orcible Fondling	7
F	orcible Rape	3
F	orcible Sodomy	1
s	exual Assault With An Object	2
SEX OF	FENSES, NONFORCIBLE	1
In	ncest	1
ASSAU	LT OFFENSES	103
Α	ggravated Assault	16
In	timidation	20
s	imple Assault	68
KIDNAF	PING/ABDUCTION	1
K	idnaping/Abduction	1
BURGL	ARY/BREAKING & ENTERING	65
В	urglary/Breaking & Entering	65
LARCE	NY/THEFT OFFENSES	253
Α	ll Other Larceny	110
s	hoplifting	31
T	heft From Building	3
T	heft From Motor Vehicle	26
Т	heft of Motor Vehicle Parts/Accessories	84
MOTOR	VEHICLE THEFT	26
M	lotor Vehicle Theft	26
ARSON		1
Α	rson	1
COUNT	ERFEITING/FORGERY	8
С	ounterfeiting/Forgery	8
DESTR	UCTION/DAMAGE/VANDALISM OF PROPER	RTY 147
D	estruction/Damage/Vandalism of Property	147
EMBEZ	ZLEMENT	6
E	mbezzlement	6
FRAUD	OFFENSES	37
С	redit Card/Automatic Teller Fraud	9
F	alse Pretenses/Swindle/Confidence Game	23
In	nnersonation	5

2007

COUNTY

AGENCY

OFFENSE CATEGORY

STOLEN PROPERTY OFFENSES Stolen Property Offenses DRUG/NARCOTIC OFFENSES DRUG/NARCOTIC OFF			# OF OFFENSES
DRUG/NARCOTIC OFFENSES Drug/Narcotic Violations Drug/Narcotic Violations PORNOGRAPHY/OBSCENE MATERIAL Pornography/Obscene Material WEAPON LAW VIOLATIONS Weapon Law Violations Fairview PD TOTAL ASSAULT OFFENSES Intimidation LARCENY/THEFT OFFENSES All Other Larceny Shoplifting DESTRUCTION/DAMAGE/VANDALISM OF PROPERTY Destruction/Damage/Vandalism of Property Mannington PD TOTAL ASSAULT OFFENSES 17 Aggravated Assault Intimidation Simple Assault BURGLARY/BREAKING & ENTERING Burglary/Breaking & Entering LARCENY/THEFT OFFENSES Shoplifting Theft From Building COUNTERFEITING/FORGERY Counterfeiting/Forgery 11		STOLEN PROPERTY OFFENSES	3
Drug/Narcotic Violations PORNOGRAPHY/OBSCENE MATERIAL Pornography/Obscene Material WEAPON LAW VIOLATIONS Weapon Law Violations Fairview PD TOTAL ASSAULT OFFENSES Intimidation LARCENY/THEFT OFFENSES All Other Larceny Shoplifting DESTRUCTION/DAMAGE/VANDALISM OF PROPERTY Destruction/Damage/Vandalism of Property 1 Mannington PD TOTAL 29 ASSAULT OFFENSES Aggravated Assault Intimidation Simple Assault BURGLARY/BREAKING & ENTERING Burglary/Breaking & Entering LARCENY/THEFT OFFENSES Shoplifting Theft From Building COUNTERFEITING/FORGERY Counterfeiting/Forgery 1 1 1 1 2 4 4 ASSAULT OFFENSES 1 Aggravated Assault 3 Aggravated Assault 9 BURGLARY/BREAKING & ENTERING Burglary/Breaking & Entering 1 COUNTERFEITING/FORGERY Counterfeiting/Forgery 1 COUNTERFEITING/FORGERY COUNTERFEITING/FORGERY COUNTERFEITING/FORGERY COUNTERFEITING/FORGERY COUNTERFEITING/FORGERY COUNTERFEITING/FORGERY		Stolen Property Offenses	3
PORNOGRAPHY/OBSCENE MATERIAL 2 Pornography/Obscene Material 2 2 WEAPON LAW VIOLATIONS 4 Weapon Law Violations 4 Pairview PD		DRUG/NARCOTIC OFFENSES	41
Pornography/Obscene Material WEAPON LAW VIOLATIONS Weapon Law Violations Fairview PD TOTAL ASSAULT OFFENSES Intimidation 1 LARCENY/THEFT OFFENSES 2 All Other Larceny 1 Shoplifting 1 DESTRUCTION/DAMAGE/VANDALISM OF PROPERTY 1 Destruction/Damage/Vandalism of Property 1 Mannington PD TOTAL 29 ASSAULT OFFENSES 17 Aggravated Assault 3 Intimidation 5 Simple Assault 9 BURGLARY/BREAKING & ENTERING 6 Burglary/Breaking & Entering 6 LARCENY/THEFT OFFENSES 2 Shoplifting 1 Theft From Building 1 COUNTERFEITING/FORGERY 1 COUNTERFEITING/FORGERY 1		Drug/Narcotic Violations	41
WEAPON LAW VIOLATIONS Weapon Law Violations Fairview PD TOTAL ASSAULT OFFENSES Intimidation 1 LARCENY/THEFT OFFENSES 2 All Other Larceny 1 Shoplifting 1 DESTRUCTION/DAMAGE/VANDALISM OF PROPERTY 1 Destruction/Damage/Vandalism of Property 1 Mannington PD TOTAL 29 ASSAULT OFFENSES 17 Aggravated Assault 3 Intimidation 5 Simple Assault 9 BURGLARY/BREAKING & ENTERING 6 Burglary/Breaking & Entering 6 LARCENY/THEFT OFFENSES 2 Shoplifting 1 Theft From Building 1 COUNTERFEITING/FORGERY 1 COUNTERFEITING/FORGERY 1		PORNOGRAPHY/OBSCENE MATERIAL	2
Weapon Law Violations Fairview PD TOTAL ASSAULT OFFENSES Intimidation 1 LARCENY/THEFT OFFENSES 2 All Other Larceny 1 Shoplifting 1 DESTRUCTION/DAMAGE/VANDALISM OF PROPERTY 1 Destruction/Damage/Vandalism of Property 1 Mannington PD TOTAL 29 ASSAULT OFFENSES 17 Aggravated Assault 3 Intimidation 5 Simple Assault 9 BURGLARY/BREAKING & ENTERING 6 Burglary/Breaking & Entering 6 LARCENY/THEFT OFFENSES 2 Shoplifting 1 Theft From Building 1 COUNTERFEITING/FORGERY 1 Counterfeiting/Forgery 1		Pornography/Obscene Material	2
Fairview PD TOTAL 4 ASSAULT OFFENSES 1 Intimidation 1 LARCENY/THEFT OFFENSES 2 All Other Larceny 1 Shoplifting 1 DESTRUCTION/DAMAGE/VANDALISM OF PROPERTY 1 Destruction/Damage/Vandalism of Property 1 Mannington PD TOTAL 29 ASSAULT OFFENSES 17 Aggravated Assault 3 Intimidation 5 Simple Assault 9 BURGLARY/BREAKING & ENTERING 6 Burglary/Breaking & Entering 6 LARCENY/THEFT OFFENSES 2 Shoplifting 1 Theft From Building 1 COUNTERFEITING/FORGERY 1 COUNTERFEITING/FORGERY 1		WEAPON LAW VIOLATIONS	4
ASSAULT OFFENSES Intimidation LARCENY/THEFT OFFENSES All Other Larceny Shoplifting DESTRUCTION/DAMAGE/VANDALISM OF PROPERTY Destruction/Damage/Vandalism of Property Mannington PD TOTAL ASSAULT OFFENSES Aggravated Assault Intimidation Simple Assault 9 BURGLARY/BREAKING & ENTERING Burglary/Breaking & Entering LARCENY/THEFT OFFENSES Shoplifting Theft From Building COUNTERFEITING/FORGERY Counterfeiting/Forgery 1		Weapon Law Violations	4
Intimidation 1 LARCENY/THEFT OFFENSES 2 All Other Larceny 1 Shoplifting 1 DESTRUCTION/DAMAGE/VANDALISM OF PROPERTY 1 Destruction/Damage/Vandalism of Property 1 Mannington PD TOTAL 29 ASSAULT OFFENSES 17 Aggravated Assault 3 Intimidation 5 Simple Assault 9 BURGLARY/BREAKING & ENTERING 6 Burglary/Breaking & Entering 6 LARCENY/THEFT OFFENSES 2 Shoplifting 1 Theft From Building 1 COUNTERFEITING/FORGERY 1 Counterfeiting/Forgery 1	Fairview	PD TOTAL	4
LARCENY/THEFT OFFENSES All Other Larceny Shoplifting DESTRUCTION/DAMAGE/VANDALISM OF PROPERTY Destruction/Damage/Vandalism of Property 1 Mannington PD TOTAL 29 ASSAULT OFFENSES Aggravated Assault Intimidation Simple Assault 9 BURGLARY/BREAKING & ENTERING Burglary/Breaking & Entering 6 LARCENY/THEFT OFFENSES Shoplifting Theft From Building COUNTERFEITING/FORGERY Counterfeiting/Forgery 1		ASSAULT OFFENSES	1
All Other Larceny Shoplifting DESTRUCTION/DAMAGE/VANDALISM OF PROPERTY Destruction/Damage/Vandalism of Property 1 Mannington PD TOTAL 29 ASSAULT OFFENSES Aggravated Assault Intimidation Simple Assault 9 BURGLARY/BREAKING & ENTERING Burglary/Breaking & Entering LARCENY/THEFT OFFENSES Shoplifting Theft From Building COUNTERFEITING/FORGERY Counterfeiting/Forgery 1		Intimidation	1
Shoplifting 1 DESTRUCTION/DAMAGE/VANDALISM OF PROPERTY 1 Destruction/Damage/Vandalism of Property 1 Mannington PD TOTAL 29 ASSAULT OFFENSES 17 Aggravated Assault 3 Intimidation 5 Simple Assault 9 BURGLARY/BREAKING & ENTERING 6 Burglary/Breaking & Entering 6 LARCENY/THEFT OFFENSES 2 Shoplifting 1 Theft From Building 1 COUNTERFEITING/FORGERY 1		LARCENY/THEFT OFFENSES	2
DESTRUCTION/DAMAGE/VANDALISM OF PROPERTY Destruction/Damage/Vandalism of Property 1 Mannington PD TOTAL 29 ASSAULT OFFENSES 17 Aggravated Assault 3 Intimidation 5 Simple Assault 9 BURGLARY/BREAKING & ENTERING 6 Burglary/Breaking & Entering 6 LARCENY/THEFT OFFENSES 2 Shoplifting 1 Theft From Building 1 COUNTERFEITING/FORGERY 1 Counterfeiting/Forgery 1		All Other Larceny	1
Destruction/Damage/Vandalism of Property Mannington PD TOTAL 29 ASSAULT OFFENSES 17 Aggravated Assault 3 Intimidation 5 Simple Assault 9 BURGLARY/BREAKING & ENTERING 6 Burglary/Breaking & Entering 6 LARCENY/THEFT OFFENSES 2 Shoplifting 1 Theft From Building 1 COUNTERFEITING/FORGERY 1 Counterfeiting/Forgery 1		Shoplifting	1
Mannington PDTOTAL29ASSAULT OFFENSES17Aggravated Assault3Intimidation5Simple Assault9BURGLARY/BREAKING & ENTERING6Burglary/Breaking & Entering6LARCENY/THEFT OFFENSES2Shoplifting1Theft From Building1COUNTERFEITING/FORGERY1Counterfeiting/Forgery1		DESTRUCTION/DAMAGE/VANDALISM OF PROP	ERTY 1
ASSAULT OFFENSES Aggravated Assault Intimidation Simple Assault 9 BURGLARY/BREAKING & ENTERING Burglary/Breaking & Entering 6 LARCENY/THEFT OFFENSES Shoplifting 1 Theft From Building 1 COUNTERFEITING/FORGERY Counterfeiting/Forgery 1		Destruction/Damage/Vandalism of Property	1
Aggravated Assault Intimidation Simple Assault 9 BURGLARY/BREAKING & ENTERING Burglary/Breaking & Entering 6 LARCENY/THEFT OFFENSES Shoplifting 1 Theft From Building 1 COUNTERFEITING/FORGERY Counterfeiting/Forgery 1	Manning	ton PD TOTAL	29
Intimidation 5 Simple Assault 9 BURGLARY/BREAKING & ENTERING Burglary/Breaking & Entering 6 LARCENY/THEFT OFFENSES 2 Shoplifting 1 Theft From Building 1 COUNTERFEITING/FORGERY 1 Counterfeiting/Forgery 1		ASSAULT OFFENSES	17
Simple Assault BURGLARY/BREAKING & ENTERING Burglary/Breaking & Entering 6 LARCENY/THEFT OFFENSES Shoplifting Theft From Building COUNTERFEITING/FORGERY Counterfeiting/Forgery 1		Aggravated Assault	3
BURGLARY/BREAKING & ENTERING Burglary/Breaking & Entering 6 LARCENY/THEFT OFFENSES 2 Shoplifting 1 Theft From Building 1 COUNTERFEITING/FORGERY Counterfeiting/Forgery 1		Intimidation	5
Burglary/Breaking & Entering 6 LARCENY/THEFT OFFENSES 2 Shoplifting 1 Theft From Building 1 COUNTERFEITING/FORGERY 1 Counterfeiting/Forgery 1		Simple Assault	9
LARCENY/THEFT OFFENSES 2 Shoplifting 1 Theft From Building 1 COUNTERFEITING/FORGERY 1 Counterfeiting/Forgery 1		BURGLARY/BREAKING & ENTERING	6
Shoplifting 1 Theft From Building 1 COUNTERFEITING/FORGERY 1 Counterfeiting/Forgery 1		Burglary/Breaking & Entering	6
Theft From Building 1 COUNTERFEITING/FORGERY 1 Counterfeiting/Forgery 1		LARCENY/THEFT OFFENSES	2
COUNTERFEITING/FORGERY 1 Counterfeiting/Forgery 1		Shoplifting	1
Counterfeiting/Forgery 1		Theft From Building	1
		COUNTERFEITING/FORGERY	1
DECEDIATION/DAMAGE/VANDALIGM OF DECEDENTY		Counterfeiting/Forgery	1
DESTRUCTION/DAMAGE/VANDALISM OF PROPERTY 1		DESTRUCTION/DAMAGE/VANDALISM OF PROP	ERTY 1
Destruction/Damage/Vandalism of Property 1		Destruction/Damage/Vandalism of Property	1
DRUG/NARCOTIC OFFENSES 2		DRUG/NARCOTIC OFFENSES	2
Drug/Narcotic Violations 2		Drug/Narcotic Violations	2

2007

$\overline{}$	$\overline{}$	П	N	_	<u></u>
U	U	u	IN		T

AGENCY

OFFENSE CATEGORY

OFFENSE

arion Co SO	TOTAL	1,160
SEX OFFENSES, I	FORCIBLE	6
Forcible Fond	dling	3
Forcible Rape	e	1
Forcible Sode	omy	2
SEX OFFENSES, I	NONFORCIBLE	8
Statutory Rap	pe	8
ASSAULT OFFEN	SES	320
Aggravated A	Assault	33
Intimidation		42
Simple Assau	ult	245
ROBBERY		3
Robbery		3
BURGLARY/BREA	AKING & ENTERING	90
Burglary/Bre	aking & Entering	90
LARCENY/THEFT	OFFENSES	351
All Other Lar	ceny	235
Purse-snatch	ning	6
Shoplifting		56
Theft From B	uilding	21
Theft From C	oin Operated Machine or Device	1
Theft From M	lotor Vehicle	26
Theft of Moto	or Vehicle Parts/Accessories	6
MOTOR VEHICLE	THEFT	33
Motor Vehicle	e Theft	33
ARSON		5
Arson		5
COUNTERFEITING	G/FORGERY	16
Counterfeitin	g/Forgery	16
DESTRUCTION/DA	AMAGE/VANDALISM OF PROPERTY	210
Destruction/I	Damage/Vandalism of Property	210
EMBEZZLEMENT		1
Embezzleme	nt	1
FRAUD OFFENSE	•	47
Credit Card/A	Automatic Teller Fraud	13
False Pretens	ses/Swindle/Confidence Game	28

2007

$\overline{}$	$\overline{}$	П	N	_	<u></u>
U	U	u	IN		T

AGENCY

OFFENSE CATEGORY

# (OF OFFENSES	
Impersonation	6	
DRUG/NARCOTIC OFFENSES	57	
Drug/Narcotic Violations	57	
PORNOGRAPHY/OBSCENE MATERIAL	1	
Pornography/Obscene Material	1	
WEAPON LAW VIOLATIONS	12	
Weapon Law Violations	12	
Monongah PD TOTAL	3	
SEX OFFENSES, FORCIBLE	1	
Forcible Sodomy	1	
BURGLARY/BREAKING & ENTERING	1	
Burglary/Breaking & Entering	1	
LARCENY/THEFT OFFENSES	1	
Theft From Motor Vehicle	1	
Rivesville PD TOTAL	21	
ASSAULT OFFENSES	4	
Intimidation	1	
Simple Assault	3	
BURGLARY/BREAKING & ENTERING	1	
Burglary/Breaking & Entering	1	
LARCENY/THEFT OFFENSES	4	
All Other Larceny	3	
Shoplifting	1	
DESTRUCTION/DAMAGE/VANDALISM OF PROPERT	Υ 4	
Destruction/Damage/Vandalism of Property	4	
DRUG/NARCOTIC OFFENSES	8	
Drug/Narcotic Violations	8	

COUNTY	
AGENCY	
OFFE	NSE CATEGORY
	OFFENSE

		# OF OFFENSES
TF3 RIVERS	TOTAL	56
LARCENY/THEF	T OFFENSES	1
All Other La	arceny	1
FRAUD OFFENS	ES	1
False Prete	nses/Swindle/Confidence Game	1
DRUG/NARCOTI	C OFFENSES	51
Drug/Narco	tic Violations	51
GAMBLING OFF	ENSES	2
Operating/F	Promoting/Assisting Gambling	2
PROSTITUTION	OFFENSES	1
Prostitution	ı	1
Marshall County TOTAL		3452

2007

\sim	I IN	ITV
UU	יוטי	1 I I

AGENCY

OFFENSE CATEGORY

	# 0	OF OFFENSES
Benwood PD	TOTAL	48
SEX OFFENSES, FOR	CIBLE	1
Forcible Fondling		1
ASSAULT OFFENSES		20
Intimidation		2
Simple Assault		18
BURGLARY/BREAKIN	G & ENTERING	3
Burglary/Breaking	g & Entering	3
LARCENY/THEFT OFF	ENSES	•
Purse-snatching		•
Shoplifting		;
Theft From Buildi	ng	2
COUNTERFEITING/FO	RGERY	3
Counterfeiting/Fo	rgery	;
DESTRUCTION/DAMA	GE/VANDALISM OF PROPERT	Υ
Destruction/Dama	ge/Vandalism of Property	;
FRAUD OFFENSES		2
	Swindle/Confidence Game	:
STOLEN PROPERTY		3
Stolen Property O		;
DRUG/NARCOTIC OF		
Drug Equipment \		•
Drug/Narcotic Vio		;
WEAPON LAW VIOLA		1
Weapon Law Viol	ations	•
Cameron PD	TOTAL	6
ASSAULT OFFENSES		(
Aggravated Assau	ult	!
Simple Assault		•
FIRE MARSHAL - MARSHAL	L TOTAL	1
ARSON		1
Arson		1

2007

	- V
COUNT	l T

AGENCY

OFFENSE CATEGORY

OFFENSE

Glen Dale PD	TOTAL	180
SEX OFFENSES, NON	IFORCIBLE	1
Statutory Rape		1
ASSAULT OFFENSES	;	30
Intimidation		11
Simple Assault		19
BURGLARY/BREAKIN	IG & ENTERING	24
Burglary/Breaking	g & Entering	24
LARCENY/THEFT OF	FENSES	52
All Other Larceny	,	15
Shoplifting		2
Theft From Buildi	ng	11
Theft From Motor	Vehicle	21
Theft of Motor Ve	hicle Parts/Accessories	3
MOTOR VEHICLE THI	EFT	3
Motor Vehicle The	eft	3
ARSON		2
Arson		2
COUNTERFEITING/FO	DRGERY	9
Counterfeiting/Fo	rgery	9
DESTRUCTION/DAMA	GE/VANDALISM OF PROPERTY	30
Destruction/Dama	age/Vandalism of Property	30
FRAUD OFFENSES		9
Credit Card/Autor	matic Teller Fraud	1
False Pretenses/S	Swindle/Confidence Game	5
Impersonation		2
Wire Fraud		1
STOLEN PROPERTY	OFFENSES	1
Stolen Property C	Offenses	1
DRUG/NARCOTIC OF	FENSES	15
Drug Equipment '	Violations	3
Drug/Narcotic Vic	plations	14
WEAPON LAW VIOLA	TIONS	2
Weapon I aw Viol	ations	-

2007

$\boldsymbol{\sim}$	$\hat{}$		NI	τ	•
U	U	u	IN		r

AGENCY

OFFENSE CATEGORY

OFFENSE

Marshall Co SO	TOTAL	1,517
SEX OFFENSES,	FORCIBLE	9
Forcible Fon	dling	4
Forcible Rap	e	5
SEX OFFENSES,	NONFORCIBLE	5
Statutory Rap	ре	5
ASSAULT OFFEN	SES	493
Aggravated A	Assault	25
Intimidation		194
Simple Assa	ult	274
KIDNAPING/ABDU	JCTION	2
Kidnaping/Al	bduction	2
ROBBERY		1
Robbery		1
BURGLARY/BREA	AKING & ENTERING	124
Burglary/Bre	aking & Entering	124
LARCENY/THEFT	OFFENSES	315
All Other Lar	ceny	213
Purse-snatch	ning	2
Shoplifting		5
Theft From B	Building	20
Theft From M	Notor Vehicle	58
Theft of Moto	or Vehicle Parts/Accessories	20
MOTOR VEHICLE	THEFT	46
Motor Vehicle	e Theft	46
ARSON		4
Arson		4
COUNTERFEITING	G/FORGERY	19
Counterfeitin	ng/Forgery	19
DESTRUCTION/D	AMAGE/VANDALISM OF PROPERTY	374
Destruction/I	Damage/Vandalism of Property	374
EMBEZZLEMENT		1
Embezzleme	nt	1
FRAUD OFFENSE		49
Credit Card/A	Automatic Teller Fraud	15
False Pretens	ses/Swindle/Confidence Game	31
Impersonation	on	2

2007

	- V
COUNT	l T

AGENCY

OFFENSE CATEGORY

	# OF OFFENSES
Wire Fraud	1
STOLEN PROPERTY OFFENSES	5
Stolen Property Offenses	5
DRUG/NARCOTIC OFFENSES	50
Drug Equipment Violations	2
Drug/Narcotic Violations	50
WEAPON LAW VIOLATIONS	15
Weapon Law Violations	15
Mc Mechen PD TOTAL	27
ASSAULT OFFENSES	6
Aggravated Assault	1
Simple Assault	5
BURGLARY/BREAKING & ENTERING	2
Burglary/Breaking & Entering	2
LARCENY/THEFT OFFENSES	11
All Other Larceny	5
Theft From Building	1
Theft From Motor Vehicle	4
Theft of Motor Vehicle Parts/Accessories	1
MOTOR VEHICLE THEFT	2
Motor Vehicle Theft	2
DESTRUCTION/DAMAGE/VANDALISM OF PROP	ERTY 4
Destruction/Damage/Vandalism of Property	4
FRAUD OFFENSES	1
Impersonation	1
DRUG/NARCOTIC OFFENSES	1
Drug/Narcotic Violations	1

2007

\sim	I IN	ITV
UU	יוטי	1 I I

AGENCY

OFFENSE CATEGORY

OFFENSE

oundsville PD	TOTAL	1,268
SEX OFFENSES, FOI	RCIBLE	13
Forcible Fondlin	g	7
Forcible Rape		4
Forcible Sodomy	<i>'</i>	2
SEX OFFENSES, NO	NFORCIBLE	1
Statutory Rape		1
ASSAULT OFFENSES	S	244
Aggravated Assa	ault	30
Intimidation		13
Simple Assault		202
KIDNAPING/ABDUCT	TON	1
Kidnaping/Abdu	ction	1
ROBBERY		7
Robbery		7
BURGLARY/BREAKI		126
Burglary/Breakir	ng & Entering	126
LARCENY/THEFT OF		426
All Other Larcen	у	197
Shoplifting		57
Theft From Build	ling	22
Theft From Coin	Operated Machine or Device	1
Theft From Moto	r Vehicle	135
Theft of Motor Vo	ehicle Parts/Accessories	15
MOTOR VEHICLE TH	EFT	34
Motor Vehicle Th	neft	34
ARSON		15
Arson		15
COUNTERFEITING/F	ORGERY	27
Counterfeiting/F	orgery	27
	AGE/VANDALISM OF PROPERTY	234
Destruction/Dam	age/Vandalism of Property	234
EMBEZZLEMENT		12
Embezzlement		12
FRAUD OFFENSES		36
	matic Teller Fraud	7
False Pretenses	Swindle/Confidence Game	20

COUNTY	
AGI	ENCY
	OFFENSE CATEGORY
	OFFENSE

	# OF OFFENSES	
Welfare Fraud	1	
STOLEN PROPERTY OFFENSES	2	
Stolen Property Offenses	2	
DRUG/NARCOTIC OFFENSES	66	
Drug/Narcotic Violations	66	
PORNOGRAPHY/OBSCENE MATERIAL	1	
Pornography/Obscene Material	1	
WEAPON LAW VIOLATIONS	21	
Weapon Law Violations	21	

2007

\sim	ITV
	1 T T
$\overline{}$	

AGENCY

OFFENSE CATEGORY

OFFENSE

oundsville SP	TOTAL	405
HOMICIDE OFFENS	ES	1
Murder and No	nnegligent Manslaughter	1
SEX OFFENSES, FO	DRCIBLE	28
Forcible Fondli	ing	16
Forcible Rape		5
Forcible Sodon	ny	4
Sexual Assault	With An Object	3
SEX OFFENSES, NO	ONFORCIBLE	1
Statutory Rape		1
ASSAULT OFFENSI	ES	108
Aggravated As	sault	15
Intimidation		29
Simple Assault		66
ROBBERY		1
Robbery		1
BURGLARY/BREAK	(ING & ENTERING	12
Burglary/Break	ing & Entering	12
LARCENY/THEFT O	FFENSES	47
All Other Larce	ny	7
Pocket-picking		2
Theft From Bui	lding	22
Theft From Mot	tor Vehicle	Ę
Theft of Motor	Vehicle Parts/Accessories	11
MOTOR VEHICLE T	HEFT	5
Motor Vehicle	Γheft	Ę
COUNTERFEITING/	FORGERY	4
Counterfeiting/	Forgery	4
DESTRUCTION/DAM	MAGE/VANDALISM OF PROPERTY	20
Destruction/Da	mage/Vandalism of Property	20
EMBEZZLEMENT		1
Embezzlement		1
FRAUD OFFENSES		13
False Pretense	s/Swindle/Confidence Game	11
Impersonation		2
DRUG/NARCOTIC C	OFFENSES	158
Drug/Narcotic \	Violations	450

COUNTY	OFFENSE CATEGORY		
	OFFENSE		# OF OFFENSES
	PORNOGRAPHY/OBSO	CENE MATERIAL	2
	Pornography/Obso	ene Material	2
	WEAPON LAW VIOLAT	TIONS	2
	Weapon Law Viola	tions	2
Mason	County TOTAL		2347
F	IRE MARSHAL - Mason	TOTAL	1
	ARSON		<u></u> 1
	Arson		<u>,</u>

2007

	- V
COUNT	l T

AGENCY

OFFENSE CATEGORY

OFFENSE

Mason Co SO	TOTAL	767
SEX OFFENSES, FORCI	BLE	11
Forcible Fondling		7
Forcible Rape		2
Sexual Assault With	An Object	2
ASSAULT OFFENSES		168
Aggravated Assault		17
Intimidation		39
Simple Assault		112
KIDNAPING/ABDUCTION	N .	2
Kidnaping/Abduction	n	2
BURGLARY/BREAKING	& ENTERING	6
Burglary/Breaking &	Entering	6
LARCENY/THEFT OFFE	NSES	320
All Other Larceny		63
Theft From Building		217
Theft From Coin Ope	erated Machine or Device	1
Theft From Motor Ve	ehicle	36
Theft of Motor Vehic	le Parts/Accessories	3
MOTOR VEHICLE THEF	г	47
Motor Vehicle Theft		47
ARSON		2
Arson		2
COUNTERFEITING/FOR	GERY	12
Counterfeiting/Forge	ery	12
DESTRUCTION/DAMAGI	E/VANDALISM OF PROPERTY	148
Destruction/Damage	/Vandalism of Property	148
FRAUD OFFENSES		20
Credit Card/Automa	ic Teller Fraud	5
False Pretenses/Swi	ndle/Confidence Game	10
Impersonation		5
DRUG/NARCOTIC OFFE	NSES	29
Drug/Narcotic Violat	ions	29
WEAPON LAW VIOLATION	ONS	2
Weapon Law Violation	ons	2

2007

$\overline{}$	$\overline{}$	П	N	_	<u></u>
U	U	u	IN		T

AGENCY

OFFENSE CATEGORY

OFFENSE

Mason PD	TOTAL	47
ASSAULT OFFEI	NSES	12
Aggravated	Assault	2
Intimidation	1	1
Simple Ass	ault	9
BURGLARY/BRE	EAKING & ENTERING	8
Burglary/Br	eaking & Entering	8
LARCENY/THEF	T OFFENSES	10
All Other La	arceny	4
Purse-snato	ching	1
Shoplifting		1
Theft From	Motor Vehicle	3
Theft of Mo	tor Vehicle Parts/Accessories	1
MOTOR VEHICL	E THEFT	1
Motor Vehic	cle Theft	1
COUNTERFEITIN	NG/FORGERY	2
Counterfeit	ing/Forgery	2
DESTRUCTION/I	DAMAGE/VANDALISM OF PROPERTY	4
Destruction	/Damage/Vandalism of Property	4
EMBEZZLEMEN [*]	т	1
Embezzlem	ent	1
FRAUD OFFENS	ES	1
False Preter	nses/Swindle/Confidence Game	1
STOLEN PROPE	RTY OFFENSES	2
Stolen Prop	perty Offenses	2
DRUG/NARCOTI	C OFFENSES	4
Drug/Narco	tic Violations	4
WEAPON LAW V	VIOLATIONS	2
Weapon La	w Violations	2

2007

~	$\overline{}$	П	N	T	V
U	v	u	IN		I

AGENCY

OFFENSE CATEGORY

OFFENSE

New Haven PD	TOTAL	70
ASSAULT OFFENSES		14
Intimidation		2
Simple Assault		12
ROBBERY		1
Robbery		1
BURGLARY/BREAKIN	G & ENTERING	8
Burglary/Breaking	& Entering	8
LARCENY/THEFT OFF	ENSES	22
All Other Larceny		9
Purse-snatching		1
Shoplifting		2
Theft From Buildi	ng	4
Theft From Motor	Vehicle	5
Theft of Motor Vel	nicle Parts/Accessories	1
MOTOR VEHICLE THE	FT	3
Motor Vehicle The	eft	3
DESTRUCTION/DAMA	GE/VANDALISM OF PROPERTY	12
Destruction/Dama	ge/Vandalism of Property	12
FRAUD OFFENSES		2
Impersonation		2
DRUG/NARCOTIC OF	FENSES	8
Drug/Narcotic Vio	lations	

2007

	- V
COUNT	l T

AGENCY

OFFENSE CATEGORY

OFFENSE

oint Pleasant PD	TOTAL	929
SEX OFFENSES, FOR	CIBLE	5
Forcible Fondling		3
Sexual Assault W	ith An Object	2
ASSAULT OFFENSES		156
Aggravated Assau	ult	12
Intimidation		28
Simple Assault		118
KIDNAPING/ABDUCTI	ON	1
Kidnaping/Abduc	tion	1
ROBBERY		8
Robbery		8
BURGLARY/BREAKIN	G & ENTERING	85
Burglary/Breaking	g & Entering	85
LARCENY/THEFT OFF	ENSES	315
All Other Larceny		190
Pocket-picking		1
Purse-snatching		4
Shoplifting		18
Theft From Buildi	ng	33
Theft From Motor	Vehicle	58
Theft of Motor Vel	hicle Parts/Accessories	14
MOTOR VEHICLE THE	FT	28
Motor Vehicle The	eft	28
ARSON		2
Arson		2
COUNTERFEITING/FO	RGERY	19
Counterfeiting/Fo	rgery	19
DESTRUCTION/DAMA	GE/VANDALISM OF PROPERTY	189
Destruction/Dama	nge/Vandalism of Property	189
EMBEZZLEMENT		1
Embezzlement		1
FRAUD OFFENSES		35
Credit Card/Auton	natic Teller Fraud	3
False Pretenses/S	Swindle/Confidence Game	31
Impersonation		4

2007

7 7

66

66

7

AGENCY OFFENSE CATEGORY OFFENSE	
	# OF OFFENSES
STOLEN PROPERTY OFFENSES Stolen Property Offenses	

DRUG/NARCOTIC OFFENSES

WEAPON LAW VIOLATIONS

Drug/Narcotic Violations

Weapon Law Violations

2007

	- V
COUNT	l T

AGENCY

OFFENSE CATEGORY

OFFENSE

Point Pleasant SP	TOTAL	533
HOMICIDE OFFENSES		1
Murder and Nonnegl	igent Manslaughter	1
SEX OFFENSES, FORCI	BLE	10
Forcible Fondling		4
Forcible Rape		5
Sexual Assault With	An Object	1
ASSAULT OFFENSES		61
Aggravated Assault		8
Intimidation		10
Simple Assault		43
BURGLARY/BREAKING	& ENTERING	85
Burglary/Breaking &	Entering	85
LARCENY/THEFT OFFEI	NSES	119
All Other Larceny		84
Theft From Building		2
Theft From Motor Ve	hicle	12
Theft of Motor Vehic	le Parts/Accessories	21
MOTOR VEHICLE THEFT	г	25
Motor Vehicle Theft		25
ARSON		3
Arson		3
COUNTERFEITING/FOR	GERY	4
Counterfeiting/Forge	ery	4
DESTRUCTION/DAMAGE	E/VANDALISM OF PROPERTY	57
Destruction/Damage	/Vandalism of Property	57
FRAUD OFFENSES		25
False Pretenses/Swi	ndle/Confidence Game	20
Impersonation		5
STOLEN PROPERTY OF	FENSES	1
Stolen Property Offe	nses	1
DRUG/NARCOTIC OFFE	NSES	130
Drug Equipment Vio	lations	10
Drug/Narcotic Violat	ions	130
WEAPON LAW VIOLATION	ONS	2
Waanan Law Violatie	ano.	

2007

COUNTY **AGENCY** OFFENSE CATEGORY OFFENSE # OF OFFENSES McDowell **County TOTAL** 910 **DNR - 4 - McDowell TOTAL** 8 **DRUG/NARCOTIC OFFENSES** 8 **Drug/Narcotic Violations** 8 FIRE MARSHAL - McDOWELL **TOTAL** 1 **ARSON** Arson

2007

	- V
COUNT	l T

AGENCY

OFFENSE CATEGORY

OFFENSE

Ic Dowell Co SO	TOTAL	434
HOMICIDE OFFENSE	S	1
Murder and Non	negligent Manslaughter	1
SEX OFFENSES, FO	RCIBLE	1
Forcible Rape		1
ASSAULT OFFENSE	S	166
Aggravated Assa	ault	24
Intimidation		46
Simple Assault		96
KIDNAPING/ABDUCT	TION	1
Kidnaping/Abdu	ction	1
ROBBERY		4
Robbery		4
BURGLARY/BREAKI	NG & ENTERING	49
Burglary/Breakir	ng & Entering	49
LARCENY/THEFT OF	FENSES	88
All Other Larcen	у	25
Pocket-picking		1
Purse-snatching	l	1
Theft From Build	ding	51
Theft From Moto	or Vehicle	3
Theft of Motor V	ehicle Parts/Accessories	7
MOTOR VEHICLE TH	IEFT	22
Motor Vehicle TI	neft	22
ARSON		1
Arson		1
COUNTERFEITING/F	ORGERY	3
Counterfeiting/F	orgery	3
DESTRUCTION/DAM	AGE/VANDALISM OF PROPERTY	42
Destruction/Dan	nage/Vandalism of Property	42
FRAUD OFFENSES		5
	/Swindle/Confidence Game	4
Impersonation		1
STOLEN PROPERTY	• • • • • • • • • • • • • • • • • • • •	4
Stolen Property		4
DRUG/NARCOTIC OI		44
Drug/Narcotic Vi	iolations	44

2007

$\overline{}$	$\overline{}$	П	N	_	<u></u>
U	U	u	IN		T

AGENCY

OFFENSE CATEGORY

	# OF OFFENSES
WEAPON LAW VIOLATIONS	3
Weapon Law Violations	3
Welch PD TOTAL	249
ASSAULT OFFENSES	96
Aggravated Assault	3
Intimidation	6
Simple Assault	87
ROBBERY	4
Robbery	4
BURGLARY/BREAKING & ENTERING	15
Burglary/Breaking & Entering	15
LARCENY/THEFT OFFENSES	52
All Other Larceny	2
Purse-snatching	2
Shoplifting	10
Theft From Building	37
Theft From Motor Vehicle	1
MOTOR VEHICLE THEFT	1
Motor Vehicle Theft	1
COUNTERFEITING/FORGERY	1
Counterfeiting/Forgery	1
DESTRUCTION/DAMAGE/VANDALISM O	F PROPERTY 28
Destruction/Damage/Vandalism of Pro	perty 28
DRUG/NARCOTIC OFFENSES	49
Drug Equipment Violations	1
Drug/Narcotic Violations	48
WEAPON LAW VIOLATIONS	3
Weapon Law Violations	3

2007

	- V
COUNT	l T

AGENCY

OFFENSE CATEGORY

OFFENSE

We	Ich SP	TOTAL	218
	HOMICIDE OFFEN	SES	1
	Murder and N	onnegligent Manslaughter	1
	SEX OFFENSES, F	FORCIBLE	į
	Forcible Fond	lling	•
	Forcible Rape	•	2
	Sexual Assau	lt With An Object	:
	SEX OFFENSES, N	IONFORCIBLE	
	Incest		
	Statutory Rap	e	
	ASSAULT OFFENS	SES	10 ⁻
	Aggravated A	ssault	2
	Intimidation		2
	Simple Assau	lt	5
	BURGLARY/BREA	KING & ENTERING	19
	Burglary/Brea	iking & Entering	1:
	LARCENY/THEFT	OFFENSES	53
	All Other Larc	eeny	3
	Shoplifting		
	Theft From Bu	uilding	;
	Theft From Mo	otor Vehicle	
	Theft of Motor	r Vehicle Parts/Accessories	
	MOTOR VEHICLE	THEFT	
	Motor Vehicle	• Theft	
	COUNTERFEITING	G/FORGERY	•
	Counterfeiting	g/Forgery	
	DESTRUCTION/DA	AMAGE/VANDALISM OF PROPERTY	2
	Destruction/D	amage/Vandalism of Property	2
	FRAUD OFFENSES	S	
	False Pretens	es/Swindle/Confidence Game	
	DRUG/NARCOTIC	OFFENSES	!
	Drug/Narcotic	Violations	!
	WEAPON LAW VIO	DLATIONS	2
	Weapon Law	Violations	:
cer	County TOTAL		8944

2007

~	$\overline{}$	П	N	T	V
U	v	u	IN		I

AGENCY

OFFENSE CATEGORY

OFFENSE

BCI - Bluefield	TOTAL	440
HOMICIDE OFFENS	SES	1
Murder and No	onnegligent Manslaughter	1
ASSAULT OFFENS	ES	3
Aggravated As	sault	1
Intimidation		2
ARSON		1
Arson		1
COUNTERFEITING	/FORGERY	1
Counterfeiting	/Forgery	1
FRAUD OFFENSES	•	10
False Pretense	es/Swindle/Confidence Game	10
STOLEN PROPERT	Y OFFENSES	1
Stolen Proper	y Offenses	1
DRUG/NARCOTIC	OFFENSES	423
Drug/Narcotic	Violations	423

2007

	- V
COUNT	l T

AGENCY

OFFENSE CATEGORY

OFFENSE

Bluefield PD	TOTAL	1,630
HOMICIDE OFFE	ENSES	1
Murder and	l Nonnegligent Manslaughter	1
SEX OFFENSES	, FORCIBLE	21
Forcible Fo	ondling	8
Forcible Ra	pe	11
Forcible So	odomy	1
Sexual Ass	ault With An Object	1
ASSAULT OFFE	NSES	367
Aggravated	l Assault	43
Intimidation	n	32
Simple Ass	ault	305
KIDNAPING/ABI	DUCTION	2
Kidnaping/	Abduction	2
ROBBERY		24
Robbery		24
BURGLARY/BRI	EAKING & ENTERING	164
Burglary/B	reaking & Entering	164
LARCENY/THEF	T OFFENSES	328
All Other La	arceny	149
Purse-snat	ching	2
Shoplifting		43
Theft From	Building	22
Theft From	Coin Operated Machine or Device	2
Theft From	Motor Vehicle	66
Theft of Mo	otor Vehicle Parts/Accessories	49
MOTOR VEHICL	E THEFT	43
Motor Vehi	cle Theft	43
ARSON		10
Arson		10
COUNTERFEITII	NG/FORGERY	27
Counterfeit	ing/Forgery	27
DESTRUCTION/	DAMAGE/VANDALISM OF PROPERTY	356
Destruction	n/Damage/Vandalism of Property	356
EMBEZZLEMEN	т	10
Embezzlem	nent	10

2007

~	$\overline{}$	П	N	T	V
U	v	u	IN		I

AGENCY

OFFENSE CATEGORY

	# OF OFFENSES	
FRAUD OFFENSES	26	
Credit Card/Automatic Teller Fraud	10	
False Pretenses/Swindle/Confidence Game	15	
Impersonation	1	
STOLEN PROPERTY OFFENSES	9	
Stolen Property Offenses	9	
DRUG/NARCOTIC OFFENSES	183	
Drug Equipment Violations	9	
Drug/Narcotic Violations	177	
PORNOGRAPHY/OBSCENE MATERIAL	2	
Pornography/Obscene Material	2	
PROSTITUTION OFFENSES	2	
Assisting or Promoting Prostitution	1	
Prostitution	1	
WEAPON LAW VIOLATIONS	34	
Weapon Law Violations	34	

2007

	- V
COUNT	l T

AGENCY

OFFENSE CATEGORY

		# OF O	FFENS	SES
Concord College Security	TOTAL		56	
SEX OFFENSES, FORCIB	BLE			1
Forcible Sodomy				1
ASSAULT OFFENSES				10
Aggravated Assault				2
Intimidation				1
Simple Assault				7
BURGLARY/BREAKING 8	ENTERING			8
Burglary/Breaking & B	Entering			8
LARCENY/THEFT OFFEN	SES			15
All Other Larceny				4
Theft From Building				11
COUNTERFEITING/FORG	ERY			1
Counterfeiting/Forger	ту			1
DESTRUCTION/DAMAGE		_		7
Destruction/Damage/	Vandalism of Propert	у		7
FRAUD OFFENSES				1
False Pretenses/Swin	dle/Confidence Game	9		1
STOLEN PROPERTY OFF				1
Stolen Property Offen				1
DRUG/NARCOTIC OFFEN				12
Drug/Narcotic Violation	ons			12
DNR - 4 - Mercer	TOTAL		1	
DRUG/NARCOTIC OFFEN	ISES			1
Drug/Narcotic Violation	ons			1
FIRE MARSHAL - MERCER	TOTAL		3	
ARSON				3
Arson				3
Matoaka PD	TOTAL		2	
ASSAULT OFFENSES				1
Aggravated Assault				1
DESTRUCTION/DAMAGE	/VANDALISM OF P	ROPERTY		1
Destruction/Damage/	Vandalism of Propert	у		1

2007

$\boldsymbol{\sim}$	$\hat{}$		NI	τ	•
U	U	u	IN		r

AGENCY

OFFENSE CATEGORY

OFFENSE

Mercer Co SO	TOTAL	2,969
HOMICIDE OFFENS	SES	6
Murder and No	nnegligent Manslaughter	6
SEX OFFENSES, FO	ORCIBLE	26
Forcible Fondli	ing	11
Forcible Rape		7
Forcible Sodor	my	7
Sexual Assault	: With An Object	2
ASSAULT OFFENS	ES	772
Aggravated As	sault	169
Intimidation		112
Simple Assault	t	504
KIDNAPING/ABDUC	CTION	13
Kidnaping/Abd	uction	13
ROBBERY		17
Robbery		17
BURGLARY/BREAK	(ING & ENTERING	450
Burglary/Break	ing & Entering	450
LARCENY/THEFT C	OFFENSES	541
All Other Larce	eny	127
Shoplifting		54
Theft From Bui	ilding	146
Theft From Coi	in Operated Machine or Device	4
Theft From Mo	tor Vehicle	143
Theft of Motor	Vehicle Parts/Accessories	72
MOTOR VEHICLE T	HEFT	99
Motor Vehicle	Theft	99
ARSON		8
Arson		8
BRIBERY		1
Bribery		1
COUNTERFEITING/	FORGERY	71
Counterfeiting/	/Forgery	71
DESTRUCTION/DAI	MAGE/VANDALISM OF PROPERTY	549
Destruction/Da	mage/Vandalism of Property	549
EMBEZZLEMENT		14
Embezzlement		4.4

2007

\sim	NI II	NIT	\
u	JUJI	NI	T

AGENCY

OFFENSE CATEGORY

OFFENSE

OF OFFENSES **FRAUD OFFENSES** 80 **Credit Card/Automatic Teller Fraud** 2 False Pretenses/Swindle/Confidence Game 61 Impersonation 17 **STOLEN PROPERTY OFFENSES** 30 **Stolen Property Offenses** 30 **DRUG/NARCOTIC OFFENSES** 239 **Drug Equipment Violations** 7 **Drug/Narcotic Violations** 238 **WEAPON LAW VIOLATIONS** 28 **Weapon Law Violations** 28

2007

$\overline{}$	$\overline{}$	П	N	_	<u></u>
U	U	u	IN		T

AGENCY

OFFENSE CATEGORY

OFFENSE

rinceton PD	TOTAL	2,274
HOMICIDE OFFEN	SES	3
Murder and N	onnegligent Manslaughter	3
SEX OFFENSES, F	FORCIBLE	11
Forcible Fond	lling	6
Forcible Rape	•	5
ASSAULT OFFENS	SES	437
Aggravated A	ssault	71
Intimidation		82
Simple Assau	lt	286
KIDNAPING/ABDU	CTION	1
Kidnaping/Ab	duction	1
ROBBERY		19
Robbery		19
BURGLARY/BREA	KING & ENTERING	159
Burglary/Brea	king & Entering	159
LARCENY/THEFT	OFFENSES	822
All Other Lard	eny	411
Purse-snatch	ing	27
Shoplifting		168
Theft From Bu	uilding	29
Theft From Co	oin Operated Machine or Device	2
Theft From M	otor Vehicle	140
Theft of Moto	r Vehicle Parts/Accessories	45
MOTOR VEHICLE	THEFT	47
Motor Vehicle	Theft	47
ARSON		5
Arson		5
COUNTERFEITING	G/FORGERY	102
Counterfeiting	g/Forgery	102
DESTRUCTION/DA	AMAGE/VANDALISM OF PROPERTY	462
Destruction/D	amage/Vandalism of Property	462
EMBEZZLEMENT		5
Embezziemer	nt	5
FRAUD OFFENSE	-	42
Credit Card/A	utomatic Teller Fraud	11
False Pretens	es/Swindle/Confidence Game	25

2007

C	วน	ΙNΊ	Υ
•	_		•

AGENCY

OFFENSE CATEGORY

	# OF OFFENSES	
Impersonation	5	
Wire Fraud	1	
STOLEN PROPERTY OFFENSES	4	
Stolen Property Offenses	4	
DRUG/NARCOTIC OFFENSES	112	
Drug Equipment Violations	11	
Drug/Narcotic Violations	109	
PROSTITUTION OFFENSES	18	
Assisting or Promoting Prostitution	10	
Prostitution	8	
WEAPON LAW VIOLATIONS	15	
Weapon Law Violations	15	

2007

	- V
COUNT	l T

AGENCY

OFFENSE CATEGORY

OFFENSE

rinceton SP	TOTAL	1,541
HOMICIDE OFFEN	SES	1
Murder and N	onnegligent Manslaughter	1
SEX OFFENSES, F	FORCIBLE	18
Forcible Fond	lling	5
Forcible Rape	•	2
Forcible Sodo	omy	1
Sexual Assau	lt With An Object	10
SEX OFFENSES, N	NONFORCIBLE	1
Incest		1
ASSAULT OFFENS	SES	357
Aggravated A	ssault	38
Intimidation		96
Simple Assau	ılt	231
KIDNAPING/ABDU	ICTION	2
Kidnaping/Ab	duction	2
ROBBERY		3
Robbery		3
BURGLARY/BREA	KING & ENTERING	205
Burglary/Brea	aking & Entering	205
LARCENY/THEFT	OFFENSES	497
All Other Lard	eny	306
Shoplifting		65
Theft From B	uilding	1
Theft From M	otor Vehicle	116
Theft of Moto	r Vehicle Parts/Accessories	g
MOTOR VEHICLE	THEFT	76
Motor Vehicle	e Theft	76
ARSON		1
Arson		1
COUNTERFEITING	S/FORGERY	41
Counterfeitin	g/Forgery	41
DESTRUCTION/DA	AMAGE/VANDALISM OF PROPERTY	195
Destruction/D	amage/Vandalism of Property	195
EMBEZZLEMENT		15
Embezzlemer	nt	15
EXTORTION/BLAC	CKMAIL	1

2007

$\overline{}$	$\overline{}$	П	N	_	<u></u>
U	U	u	IN		T

AGENCY

OFFENSE CATEGORY

	# OI	FOFFENSES
	Extortion/Blackmail	1
FR	RAUD OFFENSES	69
	Credit Card/Automatic Teller Fraud	5
	False Pretenses/Swindle/Confidence Game	44
	Impersonation	20
ST	OLEN PROPERTY OFFENSES	15
	Stolen Property Offenses	15
DF	RUG/NARCOTIC OFFENSES	27
	Drug Equipment Violations	1
	Drug/Narcotic Violations	26
PC	DRNOGRAPHY/OBSCENE MATERIAL	1
	Pornography/Obscene Material	1
PR	ROSTITUTION OFFENSES	1
	Assisting or Promoting Prostitution	1
WI	EAPON LAW VIOLATIONS	7
	Weapon Law Violations	7
tf So Regio	onal Drug & Vio Crime TOTAL	1
DF	RUG/NARCOTIC OFFENSES	1
	Drug/Narcotic Violations	1
Turnpike -	Mercer TOTAL	27
	SSAULT OFFENSES	3
	Aggravated Assault	2
	Intimidation	1
	Simple Assault	1
LA	ARCENY/THEFT OFFENSES	2
	All Other Larceny	2
DE	STRUCTION/DAMAGE/VANDALISM OF PROPERTY	2
	Destruction/Damage/Vandalism of Property	2
DF	RUG/NARCOTIC OFFENSES	19
	Drug/Narcotic Violations	19
lineral Coun	ty TOTAL	2458

2007

4

OFFENSE CATEGORY OFFENSE # OF OFFENSES # OF OFFENSES DNR - 2 - Mineral TOTAL 3 LARCENY/THEFT OFFENSES 1 All Other Larceny 1 DRUG/NARCOTIC OFFENSES 1 Drug/Narcotic Violations 1 WEAPON LAW VIOLATIONS 1 Weapon Law Violations 1

TOTAL

FIRE MARSHAL - MINERAL

Arson

ARSON

2007

	- V
COUNT	l T

AGENCY

OFFENSE CATEGORY

OFFENSE

yser PD	TOTAL	630
SEX OFFENSES	, FORCIBLE	11
Forcible Fo	ndling	1
Forcible Ra	pe	6
Forcible So	domy	2
Sexual Ass	ault With An Object	2
ASSAULT OFFE	NSES	106
Aggravated	l Assault	10
Intimidation	า	4
Simple Ass	ault	93
KIDNAPING/ABI	DUCTION	2
Kidnaping/	Abduction	2
ROBBERY		6
Robbery		6
BURGLARY/BRE	EAKING & ENTERING	63
Burglary/Br	reaking & Entering	63
LARCENY/THEF	T OFFENSES	230
All Other La	arceny	36
Pocket-pick	king	3
Purse-snate	ching	1
Shoplifting		35
Theft From	Building	103
Theft From	Motor Vehicle	48
Theft of Mo	tor Vehicle Parts/Accessories	4
MOTOR VEHICL	E THEFT	10
Motor Vehic	cle Theft	10
ARSON		3
Arson		3
COUNTERFEITI	NG/FORGERY	2
Counterfeit	ing/Forgery	2
	DAMAGE/VANDALISM OF PROPERTY	109
Destruction	n/Damage/Vandalism of Property	109
FRAUD OFFENS		16
	l/Automatic Teller Fraud	4
False Prete	nses/Swindle/Confidence Game	12
DRUG/NARCOTI	C OFFENSES	70

AGENCY OFFENSE CATEGORY OFFENSE	# OF OFFENSES
Drug Equipment Violations	3
Drug/Narcotic Violations	67
WEAPON LAW VIOLATIONS	1
Wagner Law Violations	

2007

COUNT	I T

AGENCY

OFFENSE CATEGORY

OFFENSE

(eyser SP	TOTAL	1,219
SEX OFFEN	ISES, FORCIBLE	14
Forcib	ole Fondling	5
Forcib	ole Rape	4
Forcib	ole Sodomy	2
Sexua	l Assault With An Object	3
SEX OFFEN	ISES, NONFORCIBLE	1
Incest		1
ASSAULT O	OFFENSES	323
Aggra	vated Assault	66
Intimic	dation	75
Simple	e Assault	189
ROBBERY		7
Robbe	ery	7
BURGLARY	/BREAKING & ENTERING	148
Burgla	ary/Breaking & Entering	148
LARCENY/T	THEFT OFFENSES	260
All Oth	ner Larceny	133
Shopli	ifting	14
Theft i	From Coin Operated Machine or Device	1
Theft I	From Motor Vehicle	44
Theft o	of Motor Vehicle Parts/Accessories	77
MOTOR VEI	HICLE THEFT	40
Motor	Vehicle Theft	40
ARSON		6
Arson		6
COUNTERF	EITING/FORGERY	20
Count	erfeiting/Forgery	20
DESTRUCT	ION/DAMAGE/VANDALISM OF PROPERT	ΓY 259
Destru	uction/Damage/Vandalism of Property	259
EMBEZZLEI	MENT	2
Embez	zzlement	2
FRAUD OFF		65
Credit	Card/Automatic Teller Fraud	4
False	Pretenses/Swindle/Confidence Game	50
Impers	sonation	12

COUNTY	
AGENCY	
OFFENSE CATEGORY	
OFFENSE	

	# OF OFFENSES	
Welfare Fraud	1	
STOLEN PROPERTY OFFENSES	4	
Stolen Property Offenses	4	
DRUG/NARCOTIC OFFENSES	45	
Drug/Narcotic Violations	45	
PORNOGRAPHY/OBSCENE MATERIAL	1	
Pornography/Obscene Material	1	
WEAPON LAW VIOLATIONS	6	
Weapon Law Violations	6	

2007

	- V
COUNT	l T

AGENCY

OFFENSE CATEGORY

OFFENSE

Mineral Co SO	TOTAL	511	
HOMICIDE OFFENSES		2	
Murder and Nonne	gligent Manslaughter	2	
SEX OFFENSES, FOR	CIBLE	3	
Forcible Fondling		1	
Forcible Rape		1	
Forcible Sodomy		1	
SEX OFFENSES, NONE	FORCIBLE	2	
Incest		1	
Statutory Rape		1	
ASSAULT OFFENSES		216	
Aggravated Assaul	lt	140	
Intimidation		34	
Simple Assault		45	
ROBBERY		2	
Robbery		2	
BURGLARY/BREAKING	8 & ENTERING	25	
Burglary/Breaking	& Entering	25	
LARCENY/THEFT OFFI	ENSES	72	
All Other Larceny		34	
Pocket-picking		1	
Purse-snatching		1	
Shoplifting		11	
Theft From Buildin	g	14	
Theft From Motor \	/ehicle	5	
Theft of Motor Veh	icle Parts/Accessories	6	
MOTOR VEHICLE THE	FT	9	
Motor Vehicle Thef	it	9	
ARSON		2	
Arson		2	
COUNTERFEITING/FOI	RGERY	10	
Counterfeiting/For	gery	10	
DESTRUCTION/DAMAG	SE/VANDALISM OF PROPERTY	43	
Destruction/Damag	ge/Vandalism of Property	43	
EMBEZZLEMENT		1	
Embezzlement		1	

2007

~	$\overline{}$	П	N	T	V
U	v	u	IN		I

AGENCY

OFFENSE CATEGORY

OFFENSE

	# OF OFFENSES	
FRAUD OFFENSES	37	
Credit Card/Automatic Teller Fraud	4	
False Pretenses/Swindle/Confidence Game	32	
Impersonation	1	
STOLEN PROPERTY OFFENSES	9	
Stolen Property Offenses	9	
DRUG/NARCOTIC OFFENSES	65	
Drug Equipment Violations	5	
Drug/Narcotic Violations	62	
WEAPON LAW VIOLATIONS	8	
Weapon Law Violations	8	
Piedmont PD TOTAL	4	
ASSAULT OFFENSES	1	
Aggravated Assault	1	
BURGLARY/BREAKING & ENTERING	1	
Burglary/Breaking & Entering	1	
LARCENY/THEFT OFFENSES	1	
Theft From Motor Vehicle	1	
DRUG/NARCOTIC OFFENSES	1	
Drug/Narcotic Violations	1	

2007

_		
\sim		ITV
	,,,,,,,,,,,,,,,,,,,,,,,,,,,,,,,,,,,,,,,	1 I Y
\sim	•	

AGENCY

OFFENSE CATEGORY

OFFENSE			
		# OF OFFEN	SES
Potomac State College Police	TOTAL	87	
SEX OFFENSES, FORC	IBLE		3
Forcible Rape			1
Forcible Sodomy			2
ASSAULT OFFENSES			11
Intimidation			2
Simple Assault			9
BURGLARY/BREAKING	& ENTERING		4
Burglary/Breaking &	& Entering		4
LARCENY/THEFT OFFE	NSES		15
All Other Larceny			1
Theft From Building	3		13
Theft From Motor V	ehicle		1
DESTRUCTION/DAMAG	E/VANDALISM OF PROPE	RTY	9
Destruction/Damage	e/Vandalism of Property		9
STOLEN PROPERTY OF	FFENSES		1
Stolen Property Offe	enses		1
DRUG/NARCOTIC OFFE	ENSES		42
Drug/Narcotic Viola	tions		42
WEAPON LAW VIOLATI			2
Weapon Law Violati	ions		2
Mingo County TOTAL		2	2184
DNR - 5 - Mingo	TOTAL	3	
LARCENY/THEFT OFFE	INSES		1
All Other Larceny			1
STOLEN PROPERTY OF			2
Stolen Property Offe	enses		2
FIRE MARSHAL - MINGO	TOTAL	1	
ARSON			1
Arson			1

2007

\sim	\sim		
		INI	·
v		, ,	

AGENCY

OFFENSE CATEGORY

OFFENSE

Gilbert SP	TOTAL	476
SEX OFFENSES	, FORCIBLE	6
Forcible Fo	ndling	3
Forcible Ra	ре	3
ASSAULT OFFE	NSES	95
Aggravated	Assault	28
Intimidation	ı	21
Simple Ass	ault	49
KIDNAPING/ABD	DUCTION	1
Kidnaping/	Abduction	1
ROBBERY		2
Robbery		2
BURGLARY/BRE	EAKING & ENTERING	40
Burglary/Br	eaking & Entering	40
LARCENY/THEF	T OFFENSES	164
All Other La	arceny	122
Pocket-pick	king	4
Purse-snato	ching	2
Shoplifting		3
Theft From	Building	4
Theft From	Motor Vehicle	4
Theft of Mo	tor Vehicle Parts/Accessories	27
MOTOR VEHICL	E THEFT	15
Motor Vehic	cle Theft	15
ARSON		1
Arson		1
COUNTERFEITIN	NG/FORGERY	5
Counterfeit	ing/Forgery	5
DESTRUCTION/I	DAMAGE/VANDALISM OF PROPERTY	49
Destruction	/Damage/Vandalism of Property	49
EMBEZZLEMEN [*]		2
Embezzlem	ent	2
EXTORTION/BLA		1
Extortion/B	lackmail	1
FRAUD OFFENS		11
Credit Card	/Automatic Teller Fraud	2
False Prete	nses/Swindle/Confidence Game	6

2007

~	$\overline{}$	П	N	T	V
U	v	u	IN		I

AGENCY

OFFENSE CATEGORY

OFFENSE

		# OF OFFENSES
Impersonation		3
STOLEN PROPERT	Y OFFENSES	4
Stolen Propert	y Offenses	4
DRUG/NARCOTIC (OFFENSES	61
Drug Equipme	nt Violations	4
Drug/Narcotic	Violations	58
PORNOGRAPHY/O	BSCENE MATERIAL	1
Pornography/0	Obscene Material	1
WEAPON LAW VIO	LATIONS	12
Weapon Law \	/iolations	12
Mingo Co SO	TOTAL	98
ASSAULT OFFENS	ES	86
Aggravated As	sault	3
Intimidation		12
Simple Assaul	t	75
MOTOR VEHICLE 1	THEFT	1
Motor Vehicle	Theft	1
DESTRUCTION/DAMAGE/VANDALISM OF PROPERTY		ERTY 5
Destruction/Da	amage/Vandalism of Property	5
STOLEN PROPERT		1
Stolen Propert	•	1
DRUG/NARCOTIC (1
Drug/Narcotic	Violations	1

2007

	- V
COUNT	l T

AGENCY

OFFENSE CATEGORY

OFFENSE

Williamson PD	TOTAL	365
SEX OFFENSES, FO	ORCIBLE	3
Forcible Rape		2
Forcible Sodor	my	1
ASSAULT OFFENS	ES	88
Aggravated As	sault	13
Intimidation		13
Simple Assault	t .	63
ROBBERY		1
Robbery		1
BURGLARY/BREAK	(ING & ENTERING	24
Burglary/Break	king & Entering	24
LARCENY/THEFT C	FFENSES	85
All Other Larce	eny	64
Purse-snatchir	ng	3
Theft From Bui	ilding	7
Theft From Mo	tor Vehicle	7
Theft of Motor	Vehicle Parts/Accessories	6
MOTOR VEHICLE T	HEFT	9
Motor Vehicle	Theft	9
COUNTERFEITING/	FORGERY	10
Counterfeiting	/Forgery	10
DESTRUCTION/DAI	MAGE/VANDALISM OF PROPERTY	81
Destruction/Da	mage/Vandalism of Property	81
FRAUD OFFENSES		8
False Pretense	s/Swindle/Confidence Game	7
Impersonation		1
STOLEN PROPERT	Y OFFENSES	2
Stolen Propert	y Offenses	2
DRUG/NARCOTIC (OFFENSES	48
Drug/Narcotic	Violations	48
WEAPON LAW VIO	LATIONS	3
Weapon Law V	iolations	3

2007


	- V
COUNT	l T

AGENCY

OFFENSE CATEGORY

OFFENSE

Williamson SP	TOTAL	1,241
SEX OFFENSES, FOR	CIBLE	8
Forcible Fondling		3
Forcible Rape		5
ASSAULT OFFENSES		270
Aggravated Assau	It	79
Intimidation		67
Simple Assault		134
ROBBERY		4
Robbery		4
BURGLARY/BREAKING	G & ENTERING	95
Burglary/Breaking	& Entering	95
LARCENY/THEFT OFF	ENSES	271
All Other Larceny		145
Shoplifting		6
Theft From Buildin	ng	9
Theft From Motor	Vehicle	26
Theft of Motor Veh	icle Parts/Accessories	85
MOTOR VEHICLE THE	FT	74
Motor Vehicle The	ft	74
ARSON		4
Arson		4
COUNTERFEITING/FO	RGERY	23
Counterfeiting/For	gery	23
DESTRUCTION/DAMA	GE/VANDALISM OF PROPERTY	148
Destruction/Dama	ge/Vandalism of Property	148
FRAUD OFFENSES		26
False Pretenses/St	windle/Confidence Game	15
Impersonation		11
STOLEN PROPERTY O	FFENSES	3
Stolen Property Of	ffenses	3
DRUG/NARCOTIC OFF	ENSES	285
Drug/Narcotic Viol	ations	285
PORNOGRAPHY/OBSO	CENE MATERIAL	2
Pornography/Obso	cene Material	2
WEAPON LAW VIOLAT	TIONS	18
Weapon Law Viola	tions	18



2007

	- V
COUNT	l T

AGENCY

OFFENSE CATEGORY

OFFENSE

Granville PD	TOTAL	159
SEX OFFE	NSES, FORCIBLE	1
Sexu	ıal Assault With An Object	1
ASSAULT	OFFENSES	21
Aggr	ravated Assault	3
Intim	nidation	3
Simp	ole Assault	15
ROBBERY	•	1
Robb	bery	1
BURGLAR	Y/BREAKING & ENTERING	6
Burg	lary/Breaking & Entering	6
LARCENY	THEFT OFFENSES	57
All O	ther Larceny	8
Shop	olifting	41
Thef	t From Building	3
Thef	t From Coin Operated Machine or Device	1
Thef	t From Motor Vehicle	4
MOTOR VE	EHICLE THEFT	2
Moto	or Vehicle Theft	2
COUNTER	FEITING/FORGERY	1
Cour	nterfeiting/Forgery	1
DESTRUC	TION/DAMAGE/VANDALISM OF PROPERTY	6
Dest	ruction/Damage/Vandalism of Property	6
EMBEZZLI	EMENT	7
Emb	ezzlement	7
FRAUD OF	FFENSES	10
False	e Pretenses/Swindle/Confidence Game	10
STOLEN P	PROPERTY OFFENSES	1
Stole	en Property Offenses	1
DRUG/NAF	RCOTIC OFFENSES	41
Drug	/Narcotic Violations	41
WEAPON I	LAW VIOLATIONS	5
Wear	pon Law Violations	5

2007

\sim	HIN	ITV
UU	יוטי	1 I I

AGENCY

OFFENSE CATEGORY

OFFENSE

Monongalia Co SO	TOTAL	1,860
HOMICIDE OFFENS	SES	1
Murder and No	nnegligent Manslaughter	1
SEX OFFENSES, F	ORCIBLE	18
Forcible Fondl	ing	10
Forcible Rape		7
Sexual Assaul	t With An Object	1
SEX OFFENSES, N	ONFORCIBLE	1
Incest		1
ASSAULT OFFENS	ES	318
Aggravated As	sault	46
Intimidation		71
Simple Assaul	t	208
ROBBERY		11
Robbery		11
BURGLARY/BREAK	KING & ENTERING	126
Burglary/Break	king & Entering	126
LARCENY/THEFT O	OFFENSES	715
All Other Larce	eny	318
Pocket-picking	J	1
Shoplifting		46
Theft From Bu	ilding	70
Theft From Co	in Operated Machine or Device	2
Theft From Mo	tor Vehicle	279
Theft of Motor	Vehicle Parts/Accessories	4
MOTOR VEHICLE T	HEFT	33
Motor Vehicle	Theft	33
ARSON		5
Arson		5
COUNTERFEITING	FORGERY	26
Counterfeiting	/Forgery	26
DESTRUCTION/DA	MAGE/VANDALISM OF PROPERTY	351
Destruction/Da	mage/Vandalism of Property	351
EMBEZZLEMENT		7
Embezzlement		7
FRAUD OFFENSES	•	94
Credit Card/Au	tomatic Teller Fraud	54

2007

COUNTY	

AGENCY

OFFENSE CATEGORY

OFFENSE

	# OF OFFENSES	
False Pretenses/Swindle/Confidence Game	33	
Impersonation	7	
STOLEN PROPERTY OFFENSES	11	
Stolen Property Offenses	11	
DRUG/NARCOTIC OFFENSES	113	
Drug Equipment Violations	4	
Drug/Narcotic Violations	111	
WEAPON LAW VIOLATIONS	16	
Weapon Law Violations	16	

2007

$\overline{}$	$\overline{}$	П	N	_	<u></u>
U	U	u	IN		T

AGENCY

OFFENSE CATEGORY

OFFENSE

Morgantown PD	TOTAL	3,396
HOMICIDE OFFENSES		1
Murder and Nonne	gligent Manslaughter	1
SEX OFFENSES, FOR	CIBLE	51
Forcible Fondling		11
Forcible Rape		32
Forcible Sodomy		6
Sexual Assault Wi	th An Object	3
ASSAULT OFFENSES		435
Aggravated Assau	lt	49
Intimidation		37
Simple Assault		357
KIDNAPING/ABDUCTION	ON	4
Kidnaping/Abduct	ion	4
ROBBERY		42
Robbery		42
BURGLARY/BREAKING	G & ENTERING	408
Burglary/Breaking	& Entering	408
LARCENY/THEFT OFF	ENSES	965
All Other Larceny		333
Pocket-picking		4
Purse-snatching		2
Shoplifting		83
Theft From Buildir	g	175
Theft From Motor	Vehicle	311
Theft of Motor Veh	icle Parts/Accessories	60
MOTOR VEHICLE THE	FT	47
Motor Vehicle The	ft	47
ARSON		4
Arson		4
COUNTERFEITING/FO	RGERY	80
Counterfeiting/For	gery	80
DESTRUCTION/DAMA	GE/VANDALISM OF PROPERTY	995
Destruction/Dama	ge/Vandalism of Property	995
EMBEZZLEMENT		21
Embezzlement		21

2007

		м	_	~
	u	N		T.

AGENCY

OFFENSE CATEGORY

OFFENSE

OF OFFENSES **EXTORTION/BLACKMAIL** 1 Extortion/Blackmail 1 **FRAUD OFFENSES** 134 **Credit Card/Automatic Teller Fraud** 67 False Pretenses/Swindle/Confidence Game 66 Impersonation 1 Wire Fraud 2 **STOLEN PROPERTY OFFENSES** 16 **Stolen Property Offenses** 16 **DRUG/NARCOTIC OFFENSES** 144 **Drug Equipment Violations** 14 **Drug/Narcotic Violations** 141 **WEAPON LAW VIOLATIONS** 23 **Weapon Law Violations** 23

2007

	- V
COUNT	l T

AGENCY

OFFENSE CATEGORY

OFFENSE

Morgantown SP	TOTAL	2,245
SEX OFFENSES, FORC	IBLE	34
Forcible Fondling		10
Forcible Rape		9
Forcible Sodomy		4
Sexual Assault With	n An Object	11
SEX OFFENSES, NONF	ORCIBLE	3
Statutory Rape		3
ASSAULT OFFENSES		336
Aggravated Assault	t .	36
Intimidation		60
Simple Assault		246
KIDNAPING/ABDUCTIO	N	2
Kidnaping/Abduction	on	2
ROBBERY		13
Robbery		13
BURGLARY/BREAKING	& ENTERING	258
Burglary/Breaking 8	& Entering	258
LARCENY/THEFT OFFE	NSES	813
All Other Larceny		228
Pocket-picking		2
Purse-snatching		5
Shoplifting		214
Theft From Building	3	107
Theft From Coin Op	perated Machine or Device	5
Theft From Motor V	ehicle	206
Theft of Motor Vehi	cle Parts/Accessories	48
MOTOR VEHICLE THEF	T	69
Motor Vehicle Theft	:	69
ARSON		5
Arson		5
COUNTERFEITING/FOR	GERY	59
Counterfeiting/Forg	ery	59
DESTRUCTION/DAMAG	E/VANDALISM OF PROPERTY	388
Destruction/Damag	e/Vandalism of Property	388
EMBEZZLEMENT		23

2007

\sim	NI II	NIT	\
u	JUJI	NI	T

AGENCY

OFFENSE CATEGORY

OFFENSE

OF OFFENSES **Embezzlement** 23 **FRAUD OFFENSES** 128 Credit Card/Automatic Teller Fraud 26 False Pretenses/Swindle/Confidence Game 86 Impersonation 16 **STOLEN PROPERTY OFFENSES** 11 **Stolen Property Offenses** 11 **DRUG/NARCOTIC OFFENSES** 87 **Drug Equipment Violations** 1 **Drug/Narcotic Violations** 86 PORNOGRAPHY/OBSCENE MATERIAL 2 Pornography/Obscene Material 2 **WEAPON LAW VIOLATIONS** 6 **Weapon Law Violations** 6

2007

\sim	HIN	ITV
UU	יוטי	1 I I

AGENCY

OFFENSE CATEGORY

OFFENSE

#	OF OFFENSES
Star City PD TOTAL	94
SEX OFFENSES, FORCIBLE	1
Sexual Assault With An Object	1
ASSAULT OFFENSES	17
Aggravated Assault	1
Intimidation	3
Simple Assault	13
BURGLARY/BREAKING & ENTERING	5
Burglary/Breaking & Entering	5
LARCENY/THEFT OFFENSES	28
All Other Larceny	12
Theft From Building	5
Theft From Motor Vehicle	11
MOTOR VEHICLE THEFT	1
Motor Vehicle Theft	1
COUNTERFEITING/FORGERY	1
Counterfeiting/Forgery	1
DESTRUCTION/DAMAGE/VANDALISM OF PROPER	RTY 15
Destruction/Damage/Vandalism of Property	15
FRAUD OFFENSES	1
Impersonation	1
STOLEN PROPERTY OFFENSES	1
Stolen Property Offenses	1
DRUG/NARCOTIC OFFENSES	20
Drug Equipment Violations	2
Drug/Narcotic Violations	18
WEAPON LAW VIOLATIONS	4
Weapon Law Violations	4
tf Monongalia Valley Drug TOTAL	28
FRAUD OFFENSES	2
False Pretenses/Swindle/Confidence Game	2
DRUG/NARCOTIC OFFENSES	26
Drug/Narcotic Violations	26

2007

	- V
COUNT	l T

AGENCY

OFFENSE CATEGORY

OFFENSE

Westover PD	TOTAL	94
ASSAULT OFFENSES	<u></u>	10
Aggravated Assa	ult	3
Intimidation		1
Simple Assault		6
ROBBERY		2
Robbery		2
BURGLARY/BREAKI	NG & ENTERING	5
Burglary/Breakin	g & Entering	5
LARCENY/THEFT OF	FENSES	40
All Other Larceny	y	17
Shoplifting		8
Theft From Moto	r Vehicle	5
Theft of Motor Ve	ehicle Parts/Accessories	10
MOTOR VEHICLE TH	EFT	2
Motor Vehicle Th	eft	2
COUNTERFEITING/F	ORGERY	1
Counterfeiting/Fo	orgery	1
DESTRUCTION/DAM/	AGE/VANDALISM OF PROPERTY	22
Destruction/Dam	age/Vandalism of Property	22
EMBEZZLEMENT		1
Embezzlement		1
FRAUD OFFENSES		1
Credit Card/Auto	matic Teller Fraud	1
DRUG/NARCOTIC OF	FENSES	10
Drug/Narcotic Vi	olations	10

2007

$\overline{}$	$\overline{}$	П	N	_	<u></u>
U	U	u	IN		T

AGENCY

OFFENSE CATEGORY

OFFENSE

VERSITY - POLICE	TOTAL	1,030
SEX OFFENSES, FORCIE	BLE	5
Forcible Fondling		2
Forcible Rape		1
Sexual Assault With	An Object	2
ASSAULT OFFENSES		154
Aggravated Assault		
Intimidation		22
Simple Assault		127
ROBBERY		3
Robbery		;
BURGLARY/BREAKING	& ENTERING	25
Burglary/Breaking &	Entering	2
LARCENY/THEFT OFFEN	ISES	406
All Other Larceny		53
Purse-snatching		į
Shoplifting		;
Theft From Building		287
Theft From Motor Ve	hicle	39
Theft of Motor Vehicl	le Parts/Accessories	19
MOTOR VEHICLE THEFT	-	11
Motor Vehicle Theft		11
ARSON		2
Arson		:
COUNTERFEITING/FORG	GERY	8
Counterfeiting/Forge	ry	
DESTRUCTION/DAMAGE	VANDALISM OF PROPERTY	245
Destruction/Damage/	/Vandalism of Property	24
EMBEZZLEMENT		:
Embezzlement		;
FRAUD OFFENSES		30
Credit Card/Automati	ic Teller Fraud	•
False Pretenses/Swir	ndle/Confidence Game	29
STOLEN PROPERTY OF	FENSES	3
Stolen Property Offer	nses	\$
DRUG/NARCOTIC OFFER	NSES	134
Drug/Narcotic Violati	ons	134

COUNTY					
AGE	NCY				
	OFFFNC	E CATECORY	ī		
	OFFENS	E CATEGORY			
		OFFENSE			
				# OF OFFEN	1SES
			L		
	PROS	STITUTION OFFE	NSES		1
		Assisting or Prom	noting Prostitution		1
Monroe	County	TOTAL			818
M	onroe Co So	0	TOTAL	180	
	ASSA	AULT OFFENSES			66
		Aggravated Assau	ult		11
		Intimidation			8
		Simple Assault			48
	BURG	GLARY/BREAKIN	G & ENTERING		28
		Burglary/Breaking	g & Entering		28
LARCENY/THEFT OFFENSES					30
		All Other Larceny			12
		Theft From Buildi	ng		12
		Theft From Motor	Vehicle		5
		Theft of Motor Vel	hicle Parts/Accessories		1
	MOTO	OR VEHICLE THE	FT		6
		Motor Vehicle The	eft		6
	COU	NTERFEITING/FO	RGERY		4
		Counterfeiting/Fo	rgery		4
	DEST	RUCTION/DAMA	GE/VANDALISM OF PROPE	RTY	35
		Destruction/Dama	ge/Vandalism of Property		35
	FRAU	JD OFFENSES			2
		Credit Card/Auton	natic Teller Fraud		1
		False Pretenses/S	Swindle/Confidence Game		1
	STOL	EN PROPERTY (OFFENSES		1
		Stolen Property O	ffenses		1
	DRU	G/NARCOTIC OF			6
		Drug/Narcotic Vio			6
	WEA	PON LAW VIOLA			1
		Weapon Law Viol	ations		1

2007

~	$\overline{}$	П	N	T	V
U	v	u	IN		I

AGENCY

OFFENSE CATEGORY

OFFENSE

Peterstown PD	TOTAL	56
ASSAULT OFFENSES		1
Aggravated Assault		1
BURGLARY/BREAKING	& ENTERING	15
Burglary/Breaking &	Entering	15
LARCENY/THEFT OFFE	NSES	14
All Other Larceny		11
Theft From Motor Ve	ehicle	2
Theft of Motor Vehic	ele Parts/Accessories	1
MOTOR VEHICLE THEF	т	4
Motor Vehicle Theft		4
DESTRUCTION/DAMAG	E/VANDALISM OF PROPERTY	15
Destruction/Damage	e/Vandalism of Property	15
EMBEZZLEMENT		1
Embezzlement		1
FRAUD OFFENSES		1
False Pretenses/Swi	indle/Confidence Game	1
STOLEN PROPERTY OF	FENSES	4
Stolen Property Offe	enses	4
WEAPON LAW VIOLATION	ONS	1
Woonen Law Violati	one	

2007

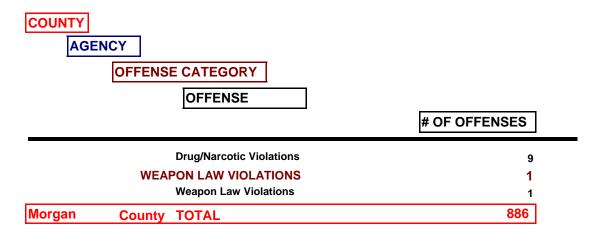
$\overline{}$	$\overline{}$	П	N	_	<u></u>
U	U	u	IN		T

AGENCY

OFFENSE CATEGORY

OFFENSE

TOTAL	582
OFFENSES	4
and Nonnegligent Manslaughter	4
SES, FORCIBLE	5
e Fondling	3
Assault With An Object	2
SES, NONFORCIBLE	3
	2
ory Rape	1
FFENSES	152
rated Assault	20
ation	63
Assault	70
BREAKING & ENTERING	67
ry/Breaking & Entering	67
HEFT OFFENSES	110
er Larceny	35
rom Building	35
rom Motor Vehicle	19
f Motor Vehicle Parts/Accessories	21
IICLE THEFT	20
Vehicle Theft	20
	1
	1
	67
	67
	110
, ,	110
·· ·····	2
	2
	26
	3
	21
	2
	4
	4 9
	DFFENSES r and Nonnegligent Manslaughter SES, FORCIBLE le Fondling Assault With An Object SES, NONFORCIBLE Ory Rape FFENSES Vated Assault lation Assault //BREAKING & ENTERING ry/Breaking & Entering HEFT OFFENSES ler Larceny From Building From Motor Vehicle of Motor Vehicle Parts/Accessories HICLE THEFT Vehicle Theft EITING/FORGERY Perfeiting/Forgery ON/DAMAGE/VANDALISM OF PROPERTY ction/Damage/Vandalism of Property MENT Izlement ENSES Card/Automatic Teller Fraud Pretenses/Swindle/Confidence Game sonation OPERTY OFFENSES Property Offenses COTIC OFFENSES



2007

	- V
COUNT	l T

AGENCY

OFFENSE CATEGORY

OFFENSE

Berkeley Springs SP	TOTAL	507
SEX OFFENSES, FOR	CIBLE	3
Forcible Fondling		1
Forcible Rape		1
Sexual Assault Wit	h An Object	1
ASSAULT OFFENSES		80
Aggravated Assaul	lt	11
Intimidation		13
Simple Assault		56
ROBBERY		1
Robbery		1
BURGLARY/BREAKING	3 & ENTERING	81
Burglary/Breaking	& Entering	81
LARCENY/THEFT OFF	ENSES	124
All Other Larceny		56
Shoplifting		2
Theft From Buildin	g	26
Theft From Coin O	perated Machine or Device	1
Theft From Motor \	/ehicle	21
Theft of Motor Veh	icle Parts/Accessories	18
MOTOR VEHICLE THE	FT	29
Motor Vehicle The	t	29
ARSON		1
Arson		1
COUNTERFEITING/FO	RGERY	12
Counterfeiting/For	gery	12
DESTRUCTION/DAMAG	GE/VANDALISM OF PROPERTY	126
Destruction/Damag	ge/Vandalism of Property	126
EMBEZZLEMENT		3
Embezzlement		3
FRAUD OFFENSES		20
Credit Card/Autom	atic Teller Fraud	1
False Pretenses/Sy	windle/Confidence Game	9
Impersonation		2
Wire Fraud		8
STOLEN PROPERTY O	FFENSES	4

2007

1

1

2

AGENCY OFFENSE CATEGORY OFFENSE	
	# OF OFFENSES
Stolen Property Offenses	
DRUG/NARCOTIC OFFENSES	22
Drug/Narcotic Violations	2
WEAPON LAW VIOLATIONS	•

Weapon Law Violations

EMBEZZLEMENT

FRAUD OFFENSES

Embezzlement

TOTAL

False Pretenses/Swindle/Confidence Game

DNR - 2 - Morgan

2007

\sim	\sim		
		INI	·
v		, ,	

AGENCY

OFFENSE CATEGORY

OFFENSE

Morgan Co SO	TOTAL	368
SEX OFFENSES, FORCIE	BLE	2
Forcible Fondling		1
Forcible Rape		1
ASSAULT OFFENSES		103
Aggravated Assault		15
Intimidation		20
Simple Assault		68
KIDNAPING/ABDUCTION		4
Kidnaping/Abduction		4
ROBBERY		4
Robbery		4
BURGLARY/BREAKING 8	& ENTERING	40
Burglary/Breaking & l	Entering	40
LARCENY/THEFT OFFEN	SES	69
All Other Larceny		48
Pocket-picking		1
Shoplifting		5
Theft From Building		3
Theft From Motor Veh	nicle	9
Theft of Motor Vehicle	e Parts/Accessories	3
MOTOR VEHICLE THEFT		10
Motor Vehicle Theft		10
ARSON		1
Arson		1
COUNTERFEITING/FORG	ERY	4
Counterfeiting/Forger	ry	4
DESTRUCTION/DAMAGE	/VANDALISM OF PROPERTY	78
Destruction/Damage/	Vandalism of Property	78
FRAUD OFFENSES		17
Credit Card/Automati		2
False Pretenses/Swin	dle/Confidence Game	13
Impersonation		2
STOLEN PROPERTY OFF	ENSES	3
Stolen Property Offer	ises	3
DRUG/NARCOTIC OFFEN	ISES	27
Drug/Narcotic Violation	ons	27

2007

AGENCY OFFENSE CATEGORY OFFENSE # OF	OFFENSES	
PORNOGRAPHY/OBSCENE MATERIAL	1	
Pornography/Obscene Material	1	
WEAPON LAW VIOLATIONS	5	
Weapon Law Violations	5	
Paw Paw PD TOTAL	9	
ASSAULT OFFENSES	3	
Aggravated Assault		
Simple Assault		
BURGLARY/BREAKING & ENTERING		
Burglary/Breaking & Entering		
LARCENY/THEFT OFFENSES		
All Other Larceny		
DESTRUCTION/DAMAGE/VANDALISM OF PROPERTY		
Destruction/Damage/Vandalism of Property		
DRUG/NARCOTIC OFFENSES		
Drug/Narcotic Violations		
NICHOLAS County TOTAL	3084	

TOTAL

FIRE MARSHAL - NICHOLAS

Arson

ARSON

2007

$\overline{}$	$\overline{}$	П	N	_	<u></u>
U	U	u	IN		T

AGENCY

OFFENSE CATEGORY

OFFENSE

icholas Co SO	TOTAL	2,094
SEX OFFENSES, FO	RCIBLE	20
Forcible Fondlin	ng	3
Forcible Rape		13
Sexual Assault	With An Object	4
SEX OFFENSES, NO	NFORCIBLE	2
Incest		2
ASSAULT OFFENSE	S	668
Aggravated Ass	ault	44
Intimidation		342
Simple Assault		287
KIDNAPING/ABDUC	TION	9
Kidnaping/Abdu	ıction	9
ROBBERY		3
Robbery		3
BURGLARY/BREAK	ING & ENTERING	150
Burglary/Breaki	ng & Entering	150
LARCENY/THEFT O		641
All Other Larcer	ny	284
Pocket-picking		2
Purse-snatching	9	1
Shoplifting		53
Theft From Build	ding	144
Theft From Coir	Operated Machine or Device	5
Theft From Moto	or Vehicle	64
Theft of Motor V	/ehicle Parts/Accessories	98
MOTOR VEHICLE TH	HEFT	60
Motor Vehicle T	heft	60
ARSON		5
Arson		5
COUNTERFEITING/F	FORGERY	33
Counterfeiting/F	Forgery	33
DESTRUCTION/DAM	IAGE/VANDALISM OF PROPERTY	322
Destruction/Dar	nage/Vandalism of Property	322
EMBEZZLEMENT		3
Embozzioment		_

2007

20	HIN	Υ
CO	UN	HT

AGENCY

OFFENSE CATEGORY

OFFENSE

OF OFFENSES **FRAUD OFFENSES** 83 **Credit Card/Automatic Teller Fraud** 16 False Pretenses/Swindle/Confidence Game 64 Impersonation 3 **STOLEN PROPERTY OFFENSES** 13 **Stolen Property Offenses** 13 **DRUG/NARCOTIC OFFENSES** 39 **Drug Equipment Violations** 6 **Drug/Narcotic Violations** 39 PORNOGRAPHY/OBSCENE MATERIAL 1 Pornography/Obscene Material 1 **WEAPON LAW VIOLATIONS** 21 **Weapon Law Violations** 21

2007


COUNT	I T

AGENCY

OFFENSE CATEGORY

OFFENSE

Richwood SP	TOTAL	220
HOMICIDE OFFENSES		1
Murder and Nonnegli	gent Manslaughter	1
SEX OFFENSES, FORCIB	LE	4
Forcible Fondling		3
Sexual Assault With A	n Object	1
SEX OFFENSES, NONFO	RCIBLE	2
Statutory Rape		2
ASSAULT OFFENSES		47
Aggravated Assault		12
Intimidation		9
Simple Assault		27
BURGLARY/BREAKING 8	ENTERING	20
Burglary/Breaking & E	Entering	20
LARCENY/THEFT OFFEN	SES	57
All Other Larceny		23
Shoplifting		6
Theft From Building		11
Theft From Motor Veh	icle	5
Theft of Motor Vehicle	Parts/Accessories	12
MOTOR VEHICLE THEFT		4
Motor Vehicle Theft		4
COUNTERFEITING/FORG	ERY	4
Counterfeiting/Forger	у	4
DESTRUCTION/DAMAGE/	VANDALISM OF PROPERTY	21
Destruction/Damage/	/andalism of Property	21
EXTORTION/BLACKMAIL		1
Extortion/Blackmail		1
FRAUD OFFENSES		10
Credit Card/Automatic	Teller Fraud	3
False Pretenses/Swin	dle/Confidence Game	6
Impersonation		1
DRUG/NARCOTIC OFFEN	SES	37
Drug Equipment Viola	itions	1
Drug/Narcotic Violation	ons	37
WEAPON LAW VIOLATIO	NS	10
Weapon Law Violation	าร	10



2007

COUNT	I T

AGENCY

OFFENSE CATEGORY

OFFENSE

Summersville PD	TOTAL	388
SEX OFFENSES, FO	RCIBLE	1
Forcible Rape		1
SEX OFFENSES, NO	NFORCIBLE	2
Statutory Rape		2
ASSAULT OFFENSE	S	93
Aggravated Ass	ault	8
Intimidation		22
Simple Assault		66
ROBBERY		2
Robbery		2
BURGLARY/BREAKI	ING & ENTERING	21
Burglary/Breaki	ng & Entering	21
LARCENY/THEFT OF	FFENSES	135
All Other Larcer	ny	60
Purse-snatching	9	3
Shoplifting		31
Theft From Build	ding	7
Theft From Coin	Operated Machine or Device	2
Theft From Moto	or Vehicle	31
Theft of Motor V	/ehicle Parts/Accessories	1
MOTOR VEHICLE TH	HEFT	9
Motor Vehicle T	heft	9
COUNTERFEITING/F	FORGERY	11
Counterfeiting/F	Forgery	11
DESTRUCTION/DAM	IAGE/VANDALISM OF PROPERTY	45
Destruction/Dan	nage/Vandalism of Property	45
EMBEZZLEMENT		2
Embezzlement		2
FRAUD OFFENSES		11
Credit Card/Auto	omatic Teller Fraud	3
False Pretenses	s/Swindle/Confidence Game	8
STOLEN PROPERTY	OFFENSES	1
Stolen Property	Offenses	1
DRUG/NARCOTIC O	FFENSES	50
Drug Equipmen	t Violations	2
Drug/Narcotic V	iolations	48

2007

AGENCY OFFENSE CATEGORY OFFENSE # OF OFFENSES WEAPON LAW VIOLATIONS Weapon Law Violations 2

2007

COUNTY

AGENCY

OFFENSE CATEGORY

OFFENSE

ummersville SP	TOTAL	295
SEX OFFENSES, FOR	CIBLE	4
Forcible Fondling	J	2
Forcible Rape		2
ASSAULT OFFENSES	;	59
Aggravated Assa	ult	4
Intimidation		22
Simple Assault		34
KIDNAPING/ABDUCT	ION	1
Kidnaping/Abduc	tion	1
BURGLARY/BREAKIN	IG & ENTERING	23
Burglary/Breaking	g & Entering	23
LARCENY/THEFT OF	FENSES	105
All Other Larceny	,	49
Shoplifting		4
Theft From Buildi	ing	21
Theft From Motor	· Vehicle	6
Theft of Motor Ve	hicle Parts/Accessories	25
MOTOR VEHICLE THI	EFT	13
Motor Vehicle The	eft	13
ARSON		3
Arson		3
COUNTERFEITING/FO	DRGERY	9
Counterfeiting/Fo	orgery	9
DESTRUCTION/DAMA	AGE/VANDALISM OF PROPERTY	36
Destruction/Dama	age/Vandalism of Property	36
FRAUD OFFENSES		17
Credit Card/Autor	matic Teller Fraud	7
False Pretenses/S	Swindle/Confidence Game	10
Impersonation		1
STOLEN PROPERTY	OFFENSES	1
Stolen Property C	Offenses	1
DRUG/NARCOTIC OF	FENSES	17
Drug Equipment	Violations	1
Drug/Narcotic Vic	plations	17
WEAPON LAW VIOLA	TIONS	4
Weapon Law Viol	ations	4

2007

COUN	TY		
	AGENCY		
•	OFFENSE CATEGORY	7	
		<u></u>	
	OFFENSE		
			# OF OFFENSES
	tf Central WV Drug	TOTAL	85
	ROBBERY		1
	Robbery		1
	FRAUD OFFENSES		5
	False Pretenses/	Swindle/Confidence Game	5
	DRUG/NARCOTIC OF	FENSES	79
	Drug Equipment	Violations	14
	Drug/Narcotic Vid	olations	65
Ohio	County TOTAL		5950
	Bethlehem PD	TOTAL	43
	BURGLARY/BREAKIN	NG & ENTERING	2
	Burglary/Breakin	g & Entering	2
	LARCENY/THEFT OF	FENSES	16
	All Other Larceny	y	6
	Theft From Build	ing	1

DESTRUCTION/DAMAGE/VANDALISM OF PROPERTY

Destruction/Damage/Vandalism of Property

False Pretenses/Swindle/Confidence Game

Credit Card/Automatic Teller Fraud

Theft From Motor Vehicle

DRUG/NARCOTIC OFFENSES

Drug/Narcotic Violations

FRAUD OFFENSES

20

20

4

2

1

2007

COUNT	I T

AGENCY

OFFENSE CATEGORY

OFFENSE

Ohio Co SO	тот	AL	303
SEX	OFFENSES, FORCIBLE		9
	Forcible Fondling		6
	Forcible Rape		2
	Sexual Assault With An Object		1
ASS	AULT OFFENSES		108
	Aggravated Assault		19
	Intimidation		21
	Simple Assault		69
ROB	BERY		2
	Robbery		2
BUR	GLARY/BREAKING & ENTERI	NG	22
	Burglary/Breaking & Entering		22
LAR	CENY/THEFT OFFENSES		49
	All Other Larceny		12
	Shoplifting		26
	Theft From Building		4
	Theft From Motor Vehicle		4
	Theft of Motor Vehicle Parts/Acc	essories	3
МОТ	OR VEHICLE THEFT		3
	Motor Vehicle Theft		3
COU	NTERFEITING/FORGERY		2
	Counterfeiting/Forgery		2
DES	TRUCTION/DAMAGE/VANDALI	SM OF PROPERTY	54
	Destruction/Damage/Vandalism	of Property	54
EMB	EZZLEMENT		1
	Embezzlement		1
FRA	UD OFFENSES		7
	Credit Card/Automatic Teller Fra	ud	5
	False Pretenses/Swindle/Confidence	ence Game	2
STO	LEN PROPERTY OFFENSES		1
	Stolen Property Offenses		1
DRU	G/NARCOTIC OFFENSES		33
	Drug Equipment Violations		1
	Drug/Narcotic Violations		32
PRO	STITUTION OFFENSES		1
	Assisting or Promoting Prostitut	ion	1

2007

~	$\overline{}$	П	N	T	V
U	v	u	IN		I

AGENCY

OFFENSE CATEGORY

	# OF OFFENSES	
WEAPON LAW VIOLATIONS	10	
Weapon Law Violations	10	
tf Ohio Valley Drug & Vio Crime TOTAL	128	
FRAUD OFFENSES	1	
False Pretenses/Swindle/Confidence Game	1	
DRUG/NARCOTIC OFFENSES	126	
Drug Equipment Violations	1	
Drug/Narcotic Violations	125	
WEAPON LAW VIOLATIONS	1	
Weapon Law Violations	1	
West Liberty College TOTAL	16	
ASSAULT OFFENSES	2	
Aggravated Assault	1	
Simple Assault	1	
BURGLARY/BREAKING & ENTERING	1	
Burglary/Breaking & Entering	1	
LARCENY/THEFT OFFENSES	10	
All Other Larceny	4	
Purse-snatching	1	
Theft From Building	5	
DESTRUCTION/DAMAGE/VANDALISM OF PROPE	RTY 2	
Destruction/Damage/Vandalism of Property	2	
DRUG/NARCOTIC OFFENSES	1	
Drug/Narcotic Violations	1	

2007

	- V
COUNT	l T

AGENCY

OFFENSE CATEGORY

OFFENSE

heeling PD	TOTAL	5,144
HOMICIDE OFFENS	SES	2
Murder and No	onnegligent Manslaughter	2
SEX OFFENSES, F	ORCIBLE	68
Forcible Fond	ling	37
Forcible Rape		31
SEX OFFENSES, N	ONFORCIBLE	1
Incest		1
ASSAULT OFFENS	ES	1,480
Aggravated As	ssault	137
Intimidation		439
Simple Assaul	t	929
KIDNAPING/ABDU	CTION	11
Kidnaping/Abo	duction	11
ROBBERY		71
Robbery		71
BURGLARY/BREAI	KING & ENTERING	390
Burglary/Breal	king & Entering	390
LARCENY/THEFT (OFFENSES	1,298
All Other Larce	eny	863
Shoplifting		132
Theft From Bu	ilding	67
Theft From Mo	otor Vehicle	182
Theft of Motor	Vehicle Parts/Accessories	60
MOTOR VEHICLE 1	THEFT	130
Motor Vehicle	Theft	130
ARSON		7
Arson		7
COUNTERFEITING	/FORGERY	123
Counterfeiting	/Forgery	123
	MAGE/VANDALISM OF PROPERTY	1,020
	amage/Vandalism of Property	1,020
EMBEZZLEMENT		13
Embezzlement		13
FRAUD OFFENSES		180
0.00.00	utomatic Teller Fraud	34
False Pretense	es/Swindle/Confidence Game	126

2007

		м	_	~
	u	N		T.

AGENCY

OFFENSE CATEGORY

<u></u>	# OF OFFENSES	
Impersonation	19	
Welfare Fraud	1	
STOLEN PROPERTY OFFENSES	20	
Stolen Property Offenses	20	
DRUG/NARCOTIC OFFENSES	236	
Drug Equipment Violations	15	
Drug/Narcotic Violations	226	
PROSTITUTION OFFENSES	16	
Assisting or Promoting Prostitution	2	
Prostitution	16	
WEAPON LAW VIOLATIONS	40	
Weapon Law Violations	40	

2007

	- V
COUNT	l T

AGENCY

OFFENSE CATEGORY

OFFENSE

heeling SP	TO	OTAL	316
НОМІС	CIDE OFFENSES		2
	Murder and Nonnegligent Man	slaughter	2
SEX O	FFENSES, FORCIBLE		9
	Forcible Fondling		1
	Forcible Rape		5
	Sexual Assault With An Object	t	3
ASSAL	JLT OFFENSES		56
	Aggravated Assault		5
	ntimidation		14
	Simple Assault		37
ROBB	ERY		2
	Robbery		2
BURG	LARY/BREAKING & ENTER	RING	23
	Burglary/Breaking & Entering		23
LARCI	ENY/THEFT OFFENSES		81
	All Other Larceny		43
	Shoplifting		19
	Theft From Building		2
	Theft From Motor Vehicle		1
	Theft of Motor Vehicle Parts/A	ccessories	16
МОТО	R VEHICLE THEFT		4
	Motor Vehicle Theft		4
ARSO	N		1
	Arson		1
COUN	TERFEITING/FORGERY		9
	Counterfeiting/Forgery		9
_	RUCTION/DAMAGE/VANDA		28
	Destruction/Damage/Vandalisi	m of Property	28
	OFFENSES		31
	Credit Card/Automatic Teller F		1
	False Pretenses/Swindle/Conf	idence Game	27
	mpersonation		3
	N PROPERTY OFFENSES		1
	Stolen Property Offenses		1
	NARCOTIC OFFENSES		62
	Drug/Narcotic Violations		62

COUNTY		
AGENCY		
OFFENSE CATI	EGORY	
OFF	ENSE	
	_	# OF OFFENSES
GAMBLING (OFFENSES	1
Operati	1	
PORNOGRAPHY/OBSCENE MATERIAL		2
Pornog	raphy/Obscene Material	2
WEAPON LA	W VIOLATIONS	4
Weapo	n Law Violations	4
Pendleton County TOTA	L	190
DNR - 2 - Pendleton	TOTAL	3
DRUG/NARC	OTIC OFFENSES	2
Drug/N	arcotic Violations	2
WEAPON LA	W VIOLATIONS	1
Weapo	n Law Violations	1

2007

~	$\overline{}$	П	N	T	V
U	v	u	IN		I

AGENCY

OFFENSE CATEGORY

OFFENSE

ranklin SP	TOT	<u>AL</u>	178
SEX	OFFENSES, FORCIBLE		10
	Forcible Fondling		3
	Forcible Rape		7
SEX	OFFENSES, NONFORCIBLE		1
	Incest		1
ASS	AULT OFFENSES		61
	Aggravated Assault		7
	Intimidation		13
	Simple Assault		48
BUR	GLARY/BREAKING & ENTERIN	G	20
	Burglary/Breaking & Entering		20
LAR	CENY/THEFT OFFENSES		30
	All Other Larceny		16
	Shoplifting		1
	Theft From Building		6
	Theft From Motor Vehicle		4
	Theft of Motor Vehicle Parts/Acce	essories	3
MOT	OR VEHICLE THEFT		4
	Motor Vehicle Theft		4
ARS	ON		1
	Arson		1
DES	TRUCTION/DAMAGE/VANDALIS	SM OF PROPERTY	20
	Destruction/Damage/Vandalism of	of Property	20
EMB	EZZLEMENT		1
	Embezzlement		1
FRA	JD OFFENSES		6
	Credit Card/Automatic Teller Frau	ıd	1
	False Pretenses/Swindle/Confide	nce Game	5
STO	LEN PROPERTY OFFENSES		2
	Stolen Property Offenses		2
DRU	G/NARCOTIC OFFENSES		10
	Drug/Narcotic Violations		10
WEA	PON LAW VIOLATIONS		5
	Weapon Law Violations		_

2007

		-\/
CO	UN	ΙY

AGENCY

OFFENSE CATEGORY

	OFFENSE			
		1	# OF OFFEN	ISES
Pendle	eton Co SO	TOTAL	9	
	ASSAULT OFFENSES			3
	Simple Assault			3
	DESTRUCTION/DAMAGE/V	ANDALISM OF PROPE	RTY	1
	Destruction/Damage/Va	ndalism of Property		1
	DRUG/NARCOTIC OFFENS	_		4
	Drug/Narcotic Violation			4
	WEAPON LAW VIOLATION			1
	Weapon Law Violations			1
Pleasants (County TOTAL			183
DNR -	6 - Pleasants	TOTAL	2	
	DRUG/NARCOTIC OFFENS			2
	Drug/Narcotic Violation	s		2
FIRE N	IARSHAL - PLEASANTS	TOTAL	1	
	ARSON	_		1
	Arson			1
Pleasa	nts Co SO	TOTAL	39	
	ASSAULT OFFENSES			21
	Aggravated Assault			1
	Simple Assault			20
	BURGLARY/BREAKING & E	ENTERING		9
	Burglary/Breaking & En	tering		9
	LARCENY/THEFT OFFENSI	ES		5
	All Other Larceny			3
	Theft From Building			1
	Theft From Motor Vehic	le		1
	DESTRUCTION/DAMAGE/V	ANDALISM OF PROPE	RTY	1
	Destruction/Damage/Va	ndalism of Property		1
	DRUG/NARCOTIC OFFENS	ES		2
	Drug/Narcotic Violation	s		2
	WEAPON LAW VIOLATION	S		1
	Weapon Law Violations			1

2007

00	<u> </u>	NIT	ΓV
CU	טי	I	IT

AGENCY

OFFENSE CATEGORY

OFFENSE

St Marys PD	TOTA	AL	46
ASSAU	ILT OFFENSES		17
	Aggravated Assault		4
I	ntimidation		2
	Simple Assault		11
BURGI	ARY/BREAKING & ENTERING	G	1
E	Burglary/Breaking & Entering		1
LARCE	NY/THEFT OFFENSES		11
	All Other Larceny		11
MOTO	R VEHICLE THEFT		1
ľ	Notor Vehicle Theft		1
DESTR	UCTION/DAMAGE/VANDALIS	M OF PROPERTY	8
[Destruction/Damage/Vandalism o	f Property	8
FRAUC	OFFENSES		2
F	False Pretenses/Swindle/Confide	nce Game	2
DRUG/	NARCOTIC OFFENSES		5
I	Orug/Narcotic Violations		5
PORNO	OGRAPHY/OBSCENE MATER	IAL	1
	Pornography/Obscene Material		4

2007

00	LINITA	,
CO	ו אט	

AGENCY

OFFENSE CATEGORY

			# OF OFFENSES	
St M	arys SP	TOTAL	95	
		OFFENSES, FORCIBLE	3	
		Sexual Assault With An Object	3	
	ASSA	AULT OFFENSES	23	
		Aggravated Assault	2	
		Intimidation	6	
		Simple Assault	15	
	BUR	GLARY/BREAKING & ENTERING	3	
		Burglary/Breaking & Entering	3	
	LAR	CENY/THEFT OFFENSES	29	
		All Other Larceny	28	
		Theft From Building	1	
	MOT	OR VEHICLE THEFT	4	
		Motor Vehicle Theft	4	
	ARSO	ON	1	
		Arson	1	
	COU	NTERFEITING/FORGERY	6	
		Counterfeiting/Forgery	6	
	DEST	TRUCTION/DAMAGE/VANDALISM OF PROPE	RTY 15	
		Destruction/Damage/Vandalism of Property	15	
	FRAU	JD OFFENSES	5	
		Credit Card/Automatic Teller Fraud	1	
		False Pretenses/Swindle/Confidence Game	4	
	DRU	G/NARCOTIC OFFENSES	6	
		Drug Equipment Violations	1	
		Drug/Narcotic Violations	5	
Pocahontas	County	TOTAL	719	

2007

	- V
COUNT	l T

AGENCY

OFFENSE CATEGORY

OFFENSE

arlinton SP	TOTAL	637
HOMICIDE OFFEN	SES	1
Murder and N	onnegligent Manslaughter	1
SEX OFFENSES, F	ORCIBLE	3
Forcible Fond	lling	3
ASSAULT OFFENS	SES	133
Aggravated A	ssault	31
Intimidation		28
Simple Assau	lt	75
KIDNAPING/ABDU	CTION	1
Kidnaping/Ab	duction	1
BURGLARY/BREA	KING & ENTERING	57
Burglary/Brea	king & Entering	57
LARCENY/THEFT	OFFENSES	143
All Other Larc	eny	104
Shoplifting		8
Theft From Bu	uilding	11
Theft From Me	otor Vehicle	20
MOTOR VEHICLE	THEFT	3
Motor Vehicle	Theft	3
ARSON		4
Arson		4
COUNTERFEITING	G/FORGERY	12
Counterfeiting	g/Forgery	12
DESTRUCTION/DA	MAGE/VANDALISM OF PROPERTY	121
Destruction/D	amage/Vandalism of Property	121
EMBEZZLEMENT		2
Embezzlemen	t	2
FRAUD OFFENSES	S	14
Credit Card/A	utomatic Teller Fraud	1
False Pretens	es/Swindle/Confidence Game	9
Impersonation	n	4
STOLEN PROPER	TY OFFENSES	2
Stolen Proper	ty Offenses	2
DRUG/NARCOTIC	OFFENSES	134
Drug/Narcotic	Violations	134
WEAPON LAW VIO	DLATIONS	e

2007

COUNTY	
AG	ENCY

OFFENSE CATEGORY

		#	FOF OFFENSES
	Weapon Law Vi	iolations	6
Pod	cahontas Co SO	TOTAL	82
	SEX OFFENSES, FO	RCIBLE	2
	Forcible Fondlin	ng	2
	ASSAULT OFFENSE	ES	34
	Aggravated Ass	sault	5
	Intimidation		6
	Simple Assault		23
	BURGLARY/BREAK	ING & ENTERING	9
	Burglary/Breaki	ing & Entering	9
	LARCENY/THEFT O	FFENSES	16
	All Other Larcer	ny	5
	Shoplifting		1
	Theft From Buil	lding	9
	Theft From Mot	or Vehicle	1
	MOTOR VEHICLE TI	HEFT	1
	Motor Vehicle T	Γheft	1
	COUNTERFEITING/F	FORGERY	1
	Counterfeiting/F	Forgery	1
	DESTRUCTION/DAM	MAGE/VANDALISM OF PROPER	RTY 18
	Destruction/Dar	mage/Vandalism of Property	18
	WEAPON LAW VIOL	_ATIONS	1
	Weapon Law Vi	iolations	1
PRESTON	County TOTAL		814
FIR	E MARSHAL - PRESTOI	N TOTAL	1
	ARSON		1
	Arson		1

2007

	- V
COUNT	l T

AGENCY

OFFENSE CATEGORY

OFFENSE

ngwood SP	TOTAL	750
HOMICIDE OFFE	NSES	1
Murder and	Nonnegligent Manslaughter	1
SEX OFFENSES,	FORCIBLE	32
Forcible For	ndling	25
Forcible Rap	pe	4
Sexual Assa	ault With An Object	3
SEX OFFENSES,	NONFORCIBLE	1
Statutory Ra	аре	1
ASSAULT OFFEN	NSES	133
Aggravated	Assault	26
Intimidation		15
Simple Assa	ault	93
ROBBERY		1
Robbery		1
BURGLARY/BRE	AKING & ENTERING	93
Burglary/Br	eaking & Entering	93
LARCENY/THEF	T OFFENSES	140
All Other La	rceny	109
Pocket-pick	ing	1
Shoplifting		7
Theft From I	Building	1
Theft From	Motor Vehicle	20
Theft of Mot	or Vehicle Parts/Accessories	3
MOTOR VEHICLE	THEFT	22
Motor Vehic	le Theft	22
ARSON		2
Arson		2
COUNTERFEITIN	IG/FORGERY	19
Counterfeiti	ng/Forgery	19
DESTRUCTION/D	DAMAGE/VANDALISM OF PROPERTY	141
Destruction	/Damage/Vandalism of Property	141
EMBEZZLEMEN1		5
Embezzleme		
FRAUD OFFENS		46
	Automatic Teller Fraud	1
False Preter	ses/Swindle/Confidence Game	2-

2007

	- V
COUNT	l T

AGENCY

OFFENSE CATEGORY

<u> </u>	# OF OFFENSES	
Impersonation	8	
STOLEN PROPERTY OFFENSES	2	
Stolen Property Offenses	2	
DRUG/NARCOTIC OFFENSES	101	
Drug/Narcotic Violations	101	
PORNOGRAPHY/OBSCENE MATERIAL	2	
Pornography/Obscene Material	2	
WEAPON LAW VIOLATIONS	7	
Weapon Law Violations	7	
Masontown PD TOTAL	2	
ASSAULT OFFENSES	1	
Simple Assault	1	
DRUG/NARCOTIC OFFENSES	1	
Drug/Narcotic Violations	1	
Preston Co SO TOTAL	29	
ASSAULT OFFENSES	9	
Aggravated Assault	1	
Simple Assault	8	
BURGLARY/BREAKING & ENTERING	5	
Burglary/Breaking & Entering	5	
LARCENY/THEFT OFFENSES	2	
Theft From Motor Vehicle	2	
MOTOR VEHICLE THEFT	4	
Motor Vehicle Theft	4	
DESTRUCTION/DAMAGE/VANDALISM OF PROP		
Destruction/Damage/Vandalism of Property	6	
FRAUD OFFENSES Credit Card/Automatic Teller Fraud	1	
	1	
DRUG/NARCOTIC OFFENSES Drug/Narcotic Violations	1	
-	1	
WEAPON LAW VIOLATIONS Weapon Law Violations	1	
Weapon Law Violations	1	

2007

u	 , 14	

AGENCY

OFFENSE CATEGORY

# OF C	OFFENSES
Reedsville PD TOTAL	23
ASSAULT OFFENSES	6
Intimidation	1
Simple Assault	5
BURGLARY/BREAKING & ENTERING	5
Burglary/Breaking & Entering	5
LARCENY/THEFT OFFENSES	8
All Other Larceny	5
Theft From Building	1
Theft From Motor Vehicle	2
MOTOR VEHICLE THEFT	1
Motor Vehicle Theft	1
COUNTERFEITING/FORGERY	1
Counterfeiting/Forgery	1
DESTRUCTION/DAMAGE/VANDALISM OF PROPERTY	2
Destruction/Damage/Vandalism of Property	2
Terra Alta PD TOTAL	9
ASSAULT OFFENSES	3
Simple Assault	3
BURGLARY/BREAKING & ENTERING	1
Burglary/Breaking & Entering	1
LARCENY/THEFT OFFENSES	2
All Other Larceny	1
Theft From Building	1
DESTRUCTION/DAMAGE/VANDALISM OF PROPERTY	3
Destruction/Damage/Vandalism of Property	3
Putnam County TOTAL	6169
DNR - 5 - Putnam TOTAL	2
DRUG/NARCOTIC OFFENSES	1
Drug/Narcotic Violations	1
WEAPON LAW VIOLATIONS	1
Weapon Law Violations	1
Eleanor PD TOTAL	1
ASSAULT OFFENSES	1
Aggravated Assault	1

2007

	- V
COUNT	l T

AGENCY

OFFENSE CATEGORY

OFFENSE

urricane PD	TOTAL	959
SEX OFFENSES, F	ORCIBLE	11
Forcible Fond	lling	6
Forcible Rape		4
Sexual Assau	lt With An Object	1
SEX OFFENSES, N	IONFORCIBLE	3
Statutory Rap	e	3
ASSAULT OFFENS	SES	186
Aggravated A	ssault	14
Intimidation		66
Simple Assau	lt	106
ROBBERY		1
Robbery		1
BURGLARY/BREA	KING & ENTERING	42
Burglary/Brea	king & Entering	42
LARCENY/THEFT	OFFENSES	339
All Other Lard	eny	127
Shoplifting		46
Theft From Bu	uilding	63
Theft From Co	oin Operated Machine or Device	3
Theft From Me	otor Vehicle	92
Theft of Motor	r Vehicle Parts/Accessories	10
MOTOR VEHICLE	THEFT	33
Motor Vehicle	Theft	33
ARSON		2
Arson		2
COUNTERFEITING	S/FORGERY	8
Counterfeiting	g/Forgery	8
DESTRUCTION/DA	MAGE/VANDALISM OF PROPERTY	197
Destruction/D	amage/Vandalism of Property	197
EMBEZZLEMENT		3
Embezzlemen	t	3
FRAUD OFFENSES	S	45
Credit Card/A	utomatic Teller Fraud	34
False Pretens	es/Swindle/Confidence Game	7
Impersonation	n	4

2007

	11117/
(:()	IINIY
\mathbf{v}	O1411

AGENCY

OFFENSE CATEGORY

	# OF OFFENSES
Wire Fraud	1
STOLEN PROPERTY OFFENSES	4
Stolen Property Offenses	4
DRUG/NARCOTIC OFFENSES	77
Drug/Narcotic Violations	77
WEAPON LAW VIOLATIONS	5
Weapon Law Violations	5
Poca PD TOTAL	7
ASSAULT OFFENSES	3
Simple Assault	3
BURGLARY/BREAKING & ENTERING	1
Burglary/Breaking & Entering	1
LARCENY/THEFT OFFENSES	1
Shoplifting	1
MOTOR VEHICLE THEFT	1
Motor Vehicle Theft	1
DESTRUCTION/DAMAGE/VANDALISM OF PRO	PERTY 1
Destruction/Damage/Vandalism of Property	1

2007

	- V
COUNT	l T

AGENCY

OFFENSE CATEGORY

OFFENSE

Putnam Co SO	TOTAL	4,116
SEX OFFENSES, FORCIB	LE	42
Forcible Fondling		16
Forcible Rape		20
Sexual Assault With A	An Object	6
SEX OFFENSES, NONFO	RCIBLE	3
Incest		2
Statutory Rape		1
ASSAULT OFFENSES		936
Aggravated Assault		73
Intimidation		259
Simple Assault		606
KIDNAPING/ABDUCTION		4
Kidnaping/Abduction		4
ROBBERY		13
Robbery		13
BURGLARY/BREAKING 8	ENTERING	324
Burglary/Breaking & l	Entering	324
LARCENY/THEFT OFFEN	SES	1,387
All Other Larceny		876
Pocket-picking		1
Shoplifting		111
Theft From Building		30
Theft From Motor Veh	nicle	361
Theft of Motor Vehicle	e Parts/Accessories	19
MOTOR VEHICLE THEFT		152
Motor Vehicle Theft		152
ARSON		16
Arson		16
COUNTERFEITING/FORG	ERY	66
Counterfeiting/Forger	ту	66
DESTRUCTION/DAMAGE	VANDALISM OF PROPERTY	827
Destruction/Damage/	Vandalism of Property	827
EMBEZZLEMENT		29
Embezzlement		29
FRAUD OFFENSES		122
Credit Card/Automatic	c Teller Fraud	30

2007

	- V
COUNT	l T

AGENCY

OFFENSE CATEGORY

	# OF OFFENSES	
False Pretenses/Swindle/Confidence Game	67	
Impersonation	23	
Wire Fraud	2	
STOLEN PROPERTY OFFENSES	6	
Stolen Property Offenses	6	
DRUG/NARCOTIC OFFENSES	137	
Drug Equipment Violations	10	
Drug/Narcotic Violations	129	
GAMBLING OFFENSES	6	
Betting/Wagering	6	
WEAPON LAW VIOLATIONS	31	
Weapon Law Violations	31	
Winfield PD TOTAL	40	
SEX OFFENSES, FORCIBLE	2	
Forcible Fondling	1	
Sexual Assault With An Object	1	
ASSAULT OFFENSES	10	
Aggravated Assault	3	
Intimidation	3	
Simple Assault	4	
BURGLARY/BREAKING & ENTERING	1	
Burglary/Breaking & Entering	1	
LARCENY/THEFT OFFENSES	18	
All Other Larceny	8	
Pocket-picking	1	
Purse-snatching	1	
Theft From Building	2	
Theft From Motor Vehicle	6	
DESTRUCTION/DAMAGE/VANDALISM OF PROPI	ERTY 7	
Destruction/Damage/Vandalism of Property	7	
EMBEZZLEMENT	1	
Embezzlement	1	
DRUG/NARCOTIC OFFENSES	1	
Drug/Narcotic Violations	1	

2007

$\overline{}$	$\overline{}$	П	N	_	<u></u>
U	U	u	IN		T

AGENCY

OFFENSE CATEGORY

OFFENSE

/infield SP	TOTA	NL	1,044
SEX OF	FENSES, FORCIBLE		20
F	orcible Fondling		8
F	orcible Rape		8
F	orcible Sodomy		1
S	exual Assault With An Object		3
ASSAU	LT OFFENSES		224
Α	ggravated Assault		39
lr	ntimidation		79
s	imple Assault		108
KIDNA	PING/ABDUCTION		2
K	idnaping/Abduction		2
BURGL	ARY/BREAKING & ENTERING	3	63
В	urglary/Breaking & Entering		63
LARCE	NY/THEFT OFFENSES		304
Α	II Other Larceny		118
S	hoplifting		34
Т	heft From Building		10
Т	heft From Motor Vehicle		58
Т	heft of Motor Vehicle Parts/Acce	ssories	84
MOTOR	VEHICLE THEFT		37
N	lotor Vehicle Theft		37
ARSON			2
A	rson		2
COUNT	ERFEITING/FORGERY		50
C	ounterfeiting/Forgery		50
DESTR	UCTION/DAMAGE/VANDALIS	M OF PROPERTY	160
	estruction/Damage/Vandalism o	f Property	160
	ZLEMENT		8
	mbezzlement		8
	OFFENSES		51
	alse Pretenses/Swindle/Confider	ice Game	38
	npersonation		12
	/ire Fraud		2
	N PROPERTY OFFENSES		3
•	talan Property Offences		•

COUNTY			
AGEN	ICY		
<u> </u>	OFFENSE CATEGOR	DV	
	OFFENS	E	
			# OF OFFENSES
	DRUG/NARCOTIC	OFFENSES	81
	Drug Equipm	ent Violations	35
	Drug/Narcotic	c Violations	77
	WEAPON LAW VIO	OLATIONS	5
	Weapon Law	Violations	5
RALEIGH	County TOTAL		12748
ВС	I - Beckley	TOTAL	163
	ASSAULT OFFEN	SES	1
	Simple Assau	ult	1
	LARCENY/THEFT	OFFENSES	2
	Theft From M	lotor Vehicle	1
	Theft of Moto	or Vehicle Parts/Accessories	1
	COUNTERFEITING	G/FORGERY	1
	Counterfeitin	g/Forgery	1
	DRUG/NARCOTIC	OFFENSES	155
	Drug/Narcotic	c Violations	155
	PROSTITUTION O	FFENSES	2
	Prostitution		2
	WEAPON LAW VIO	OLATIONS	2
	Weenen Law	Violetions	•

2007

$\overline{}$	$\overline{}$	П	N	_	<u></u>
U	U	u	IN		T

AGENCY

OFFENSE CATEGORY

OFFENSE

Beckley PD	TOTAL	5,496
HOMICIDE OFFE	NSES	1
Murder and	Nonnegligent Manslaughter	1
SEX OFFENSES,	FORCIBLE	28
Forcible For	ndling	20
Forcible Soc	lomy	7
Sexual Assa	ult With An Object	2
SEX OFFENSES,	NONFORCIBLE	6
Statutory Ra	pe	6
ASSAULT OFFEN	ISES	1,591
Aggravated .	Assault	175
Intimidation		421
Simple Assa	ult	1,029
KIDNAPING/ABD	UCTION	4
Kidnaping/A	bduction	4
ROBBERY		49
Robbery		49
BURGLARY/BRE	AKING & ENTERING	301
Burglary/Bre	eaking & Entering	301
LARCENY/THEFT	OFFENSES	1,783
All Other La	rceny	706
Purse-snatc	hing	3
Shoplifting		512
Theft From E	Building	210
Theft From (Coin Operated Machine or Device	3
Theft From I	Motor Vehicle	274
Theft of Mot	or Vehicle Parts/Accessories	79
MOTOR VEHICLE	THEFT	130
Motor Vehic	le Theft	130
ARSON		15
Arson		15
COUNTERFEITIN	G/FORGERY	111
Counterfeiti	ng/Forgery	111
DESTRUCTION/D	AMAGE/VANDALISM OF PROPERTY	1,029
Destruction/	Damage/Vandalism of Property	1,029
EMBEZZLEMENT	•	63
Embezzleme	ent	63

2007

		м	_	~
	u	N		T.

AGENCY

OFFENSE CATEGORY

OFFENSE

OF OFFENSES **FRAUD OFFENSES** 223 **Credit Card/Automatic Teller Fraud** 6 False Pretenses/Swindle/Confidence Game 205 Impersonation 15 **STOLEN PROPERTY OFFENSES** 10 **Stolen Property Offenses** 10 **DRUG/NARCOTIC OFFENSES** 38 **Drug Equipment Violations** 2 **Drug/Narcotic Violations** 36 PORNOGRAPHY/OBSCENE MATERIAL 2 Pornography/Obscene Material 2 **PROSTITUTION OFFENSES** 11 **Assisting or Promoting Prostitution** Prostitution 7 **WEAPON LAW VIOLATIONS 59 Weapon Law Violations** 59

2007

$\overline{}$	$\overline{}$	П	N	_	<u></u>
U	U	u	IN		T

AGENCY

OFFENSE CATEGORY

OFFENSE

eckley SP	T	OTAL	1,474
SEX	OFFENSES, FORCIBLE		32
	Forcible Fondling		14
	Forcible Rape		8
	Sexual Assault With An Object	pt .	10
SEX	OFFENSES, NONFORCIBLE	.	1
	Incest		1
ASSA	AULT OFFENSES		232
	Aggravated Assault		47
	Intimidation		30
	Simple Assault		159
KIDN	APING/ABDUCTION		1
	Kidnaping/Abduction		1
ROB	BERY		1
	Robbery		1
BUR	GLARY/BREAKING & ENTE	RING	127
	Burglary/Breaking & Entering		127
LAR	CENY/THEFT OFFENSES		509
	All Other Larceny		273
	Purse-snatching		\$
	Shoplifting		20
	Theft From Building		1
	Theft From Motor Vehicle		46
	Theft of Motor Vehicle Parts/	Accessories	170
MOT	OR VEHICLE THEFT		68
	Motor Vehicle Theft		68
ARSO	ON		1
	Arson		1
COU	NTERFEITING/FORGERY		83
	Counterfeiting/Forgery		83
DEST	RUCTION/DAMAGE/VAND	ALISM OF PROPERTY	238
	Destruction/Damage/Vandalis	sm of Property	238
EMB	EZZLEMENT		6
	Embezzlement		•
FRAU	JD OFFENSES		72
	Credit Card/Automatic Teller	Fraud	2
	False Pretenses/Swindle/Con	fidence Game	54

2007

\sim	I IN	ITV
UU	יוטי	1 I I

AGENCY

OFFENSE CATEGORY

		# OF OFFEN	SES
Impersonation			17
STOLEN PROPERTY OF	FENSES		21
Stolen Property Offe	nses		21
DRUG/NARCOTIC OFFE	NSES		60
Drug Equipment Vio	lations		2
Drug/Narcotic Violat	ions		60
PORNOGRAPHY/OBSCE	NE MATERIAL		1
Pornography/Obsce	ne Material		1
WEAPON LAW VIOLATION	ONS		10
Weapon Law Violation	ons		10
DNR - 4 - Raleigh	TOTAL	1	
DRUG/NARCOTIC OFFE	NSES		1
Drug/Narcotic Violat	ions		1
FIRE MARSHAL - Raleigh	TOTAL	3	
ARSON			3
Arson			3
Mabscott PD	TOTAL	1	
DRUG/NARCOTIC OFFE	NSES		1
Drug/Narcotic Violat	ions		1

2007

$\overline{}$	$\overline{}$	П	N	_	<u></u>
U	U	u	IN		T

AGENCY

OFFENSE CATEGORY

OFFENSE

aleigh Co SO	TOTAL	5,368
HOMICIDE OFFENSE	S	3
Murder and Non	negligent Manslaughter	2
Negligent Mansl	aughter	
SEX OFFENSES, FO	RCIBLE	44
Forcible Fondlin	g	23
Forcible Rape		
Forcible Sodom	y	;
Sexual Assault \	Nith An Object	1
SEX OFFENSES, NO	NFORCIBLE	12
Incest		
Statutory Rape		1
ASSAULT OFFENSE	S	1,63
Aggravated Ass	ault	128
Intimidation		64
Simple Assault		898
KIDNAPING/ABDUCT	TION	
Kidnaping/Abdu	ction	
ROBBERY		34
Robbery		34
BURGLARY/BREAKI	NG & ENTERING	600
Burglary/Breaki	ng & Entering	600
LARCENY/THEFT OF	FENSES	1,584
All Other Larcen	у	1,08
Purse-snatching	I	2:
Shoplifting		15
Theft From Build	ding	42
Theft From Coin	Operated Machine or Device	
Theft From Moto	or Vehicle	200
Theft of Motor V	ehicle Parts/Accessories	79
MOTOR VEHICLE TH	IEFT	160
Motor Vehicle Ti	neft	16
ARSON		20
Arson		20
COUNTERFEITING/F	ORGERY	68
Counterfeiting/F	orgery	68

2007

		м	_	~
	u	N		T.

AGENCY

OFFENSE CATEGORY

OFFENSE

DESTRUCTION/DAMAGE/VANDALISM OF PROPERTY	908
Destruction/Damage/Vandalism of Property	908
EMBEZZLEMENT	15
Embezzlement	15
EXTORTION/BLACKMAIL	1
Extortion/Blackmail	1
FRAUD OFFENSES	124
Credit Card/Automatic Teller Fraud	21
False Pretenses/Swindle/Confidence Game	92
Impersonation	14
STOLEN PROPERTY OFFENSES	21
Stolen Property Offenses	21
DRUG/NARCOTIC OFFENSES	33
Drug/Narcotic Violations	33
PORNOGRAPHY/OBSCENE MATERIAL	2
Pornography/Obscene Material	2
WEAPON LAW VIOLATIONS	47
Weapon Law Violations	47

2007

	- V
COUNT	l T

AGENCY

OFFENSE CATEGORY

OFFENSE

OF OFFENSES Sophia PD **TOTAL 72 ASSAULT OFFENSES** 14 **Aggravated Assault** Intimidation 2 Simple Assault **ROBBERY** Robbery **BURGLARY/BREAKING & ENTERING Burglary/Breaking & Entering** 6 LARCENY/THEFT OFFENSES 23 **All Other Larceny** 3 **Shoplifting** Theft From Building Theft From Coin Operated Machine or Device **Theft From Motor Vehicle** Theft of Motor Vehicle Parts/Accessories **MOTOR VEHICLE THEFT Motor Vehicle Theft** 3 **COUNTERFEITING/FORGERY** 2 Counterfeiting/Forgery 2 **DESTRUCTION/DAMAGE/VANDALISM OF PROPERTY** 21 **Destruction/Damage/Vandalism of Property** 21 **FRAUD OFFENSES** Impersonation **DRUG/NARCOTIC OFFENSES Drug Equipment Violations** tf Tri-Lateral Drug Network Team **TOTAL** 92 **FRAUD OFFENSES** 3 False Pretenses/Swindle/Confidence Game 3 **DRUG/NARCOTIC OFFENSES** 89 **Drug/Narcotic Violations** 89

2007

OF OFFENSES

1

1

2396

	- V
COUNT	l T

Randolph

AGENCY

OFFENSE CATEGORY

OFFENSE

WEAPON LAW VIOLATIONS

County TOTAL

Weapon Law Violations

Turnpike - Raleigh **TOTAL 78 SEX OFFENSES, FORCIBLE** 1 Sexual Assault With An Object **ASSAULT OFFENSES** 5 Simple Assault 5 **ROBBERY** Robbery 1 LARCENY/THEFT OFFENSES **All Other Larceny** 7 **Purse-snatching Shoplifting** 2 Theft From Building **Theft From Motor Vehicle** Theft of Motor Vehicle Parts/Accessories **COUNTERFEITING/FORGERY** Counterfeiting/Forgery 2 **DESTRUCTION/DAMAGE/VANDALISM OF PROPERTY** 21 **Destruction/Damage/Vandalism of Property** 21 **EMBEZZLEMENT** 1 **Embezzlement** 1 **DRUG/NARCOTIC OFFENSES** 29 **Drug/Narcotic Violations** 29

2007

	- V
COUNT	l T

AGENCY

OFFENSE CATEGORY

OFFENSE

Elkins PD	TOTAL	1,023
HOM	CIDE OFFENSES	1
	Murder and Nonnegligent Manslaughte	r 1
SEX	OFFENSES, FORCIBLE	7
	Forcible Fondling	3
	Forcible Rape	2
	Forcible Sodomy	2
	Sexual Assault With An Object	1
SEX	OFFENSES, NONFORCIBLE	1
	Statutory Rape	1
ASSA	ULT OFFENSES	206
	Aggravated Assault	36
	Intimidation	21
	Simple Assault	149
KIDN	APING/ABDUCTION	1
	Kidnaping/Abduction	1
ROBI	BERY	5
	Robbery	5
BURG	SLARY/BREAKING & ENTERING	78
	Burglary/Breaking & Entering	78
LARC	ENY/THEFT OFFENSES	344
	All Other Larceny	84
	Shoplifting	45
	Theft From Building	105
	Theft From Coin Operated Machine or I	Device 4
	Theft From Motor Vehicle	80
	Theft of Motor Vehicle Parts/Accessorie	es 33
МОТО	OR VEHICLE THEFT	7
	Motor Vehicle Theft	7
ARSO	ON	7
	Arson	7
COU	NTERFEITING/FORGERY	14
	Counterfeiting/Forgery	14
DEST	RUCTION/DAMAGE/VANDALISM OF	PROPERTY 241
	Destruction/Damage/Vandalism of Prop	perty 241
EMBI	EZZLEMENT	1
	Embezzlement	4

2007

COUNTY	
	-

AGENCY

OFFENSE CATEGORY

	# OF OFFENSES	
FRAUD OFFENSES	17	
Credit Card/Automatic Teller Fraud	2	
False Pretenses/Swindle/Confidence Game	15	
Impersonation	2	
Wire Fraud	1	
STOLEN PROPERTY OFFENSES	6	
Stolen Property Offenses	6	
DRUG/NARCOTIC OFFENSES	71	
Drug Equipment Violations	1	
Drug/Narcotic Violations	70	
WEAPON LAW VIOLATIONS	5	
Weapon Law Violations	5	

2007

	- V
COUNT	l T

AGENCY

OFFENSE CATEGORY

OFFENSE

Elkins SP	TOTAL	1,156
SEX OFFENSE	S, FORCIBLE	26
Forcible F	Fondling	11
Forcible F	Rape	3
Forcible S	Sodomy	2
Sexual As	ssault With An Object	10
SEX OFFENSE	S, NONFORCIBLE	2
Incest		1
Statutory	Rape	1
ASSAULT OFF	ENSES	263
Aggravate	ed Assault	44
Intimidati	on	39
Simple As	ssault	180
KIDNAPING/AE	BDUCTION	4
Kidnaping	g/Abduction	4
ROBBERY		8
Robbery		8
BURGLARY/BF	REAKING & ENTERING	114
Burglary/	Breaking & Entering	114
LARCENY/THE	FT OFFENSES	314
All Other	Larceny	213
Shopliftin	g	83
Theft From	m Building	2
Theft From	m Motor Vehicle	16
MOTOR VEHIC	LE THEFT	22
Motor Vel	hicle Theft	22
ARSON		7
Arson		7
COUNTERFEIT	ING/FORGERY	31
Counterfe	eiting/Forgery	31
DESTRUCTION	V/DAMAGE/VANDALISM OF PROPERTY	Y 185
Destruction	on/Damage/Vandalism of Property	185
EMBEZZLEME	NT	5
Embezzle	ement	5
FRAUD OFFEN	ISES	51
Credit Ca	rd/Automatic Teller Fraud	8
False Pre	tenses/Swindle/Confidence Game	27

2007

		м	_	~
	u	N		T.

AGENCY

OFFENSE CATEGORY

	# OF OFFENSES
Impersonation	12
Wire Fraud	6
STOLEN PROPERTY OFFENSES	6
Stolen Property Offenses	6
DRUG/NARCOTIC OFFENSES	101
Drug Equipment Violations	1
Drug/Narcotic Violations	100
WEAPON LAW VIOLATIONS	15
Weapon Law Violations	15
FIRE MARSHAL - RANDOLPH TOTAL	2
ARSON	2
Arson	2

2007

$\overline{}$	$\overline{}$	П	N	_	<u></u>
U	U	u	IN		T

AGENCY

OFFENSE CATEGORY

OFFENSE

OF OFFENSES Randolph Co SO **TOTAL** 215 **SEX OFFENSES, FORCIBLE** 2 Forcible Fondling 1 Forcible Rape 1 **ASSAULT OFFENSES** 62 **Aggravated Assault** 15 Intimidation 2 Simple Assault 45 **ROBBERY** Robbery 1 **BURGLARY/BREAKING & ENTERING** 28 **Burglary/Breaking & Entering** 28 LARCENY/THEFT OFFENSES 55 **All Other Larceny** 15 Shoplifting 6 Theft From Building 15 **Theft From Motor Vehicle** 19 **MOTOR VEHICLE THEFT** 5 **Motor Vehicle Theft BRIBERY Bribery COUNTERFEITING/FORGERY** Counterfeiting/Forgery 3 **DESTRUCTION/DAMAGE/VANDALISM OF PROPERTY** 37 Destruction/Damage/Vandalism of Property 37 **FRAUD OFFENSES** Credit Card/Automatic Teller Fraud False Pretenses/Swindle/Confidence Game Impersonation 1 **DRUG/NARCOTIC OFFENSES** 15 **Drug Equipment Violations** 1 **Drug/Narcotic Violations** 14 **WEAPON LAW VIOLATIONS** 2 **Weapon Law Violations** 2 **Ritchie** 794 **County TOTAL**

2007

	11117/
(:()	IINIY
\mathbf{v}	O1411

AGENCY

OFFENSE CATEGORY

	# (OF OFFENSES
DNR - 6 - Ritchie	TOTAL	1
WEAPON LAW VIOLATIONS		1
Weapon Law Violations		1
Harrisville PD	TOTAL	31
ASSAULT OFFENSES		8
Intimidation		1
Simple Assault		7
BURGLARY/BREAKING & ENTERING		5
Burglary/Breaking & Ente	ering	5
LARCENY/THEFT OFFENSES		9
All Other Larceny		5
Shoplifting		1
Theft From Building		2
Theft From Motor Vehicle		1
MOTOR VEHICLE THEFT		1
Motor Vehicle Theft		1
DESTRUCTION/DAMAGE/VANDALISM OF PROPERTY		Υ 3
Destruction/Damage/Van	dalism of Property	3
FRAUD OFFENSES		3
False Pretenses/Swindle/	Confidence Game	3
DRUG/NARCOTIC OFFENSE	S	2
Drug/Narcotic Violations		2

2007

COUNT	I T

AGENCY

OFFENSE CATEGORY

OFFENSE

arrisville SP	TOTAL	548
HOMICIDE OFFE	NSES	1
Murder and	Nonnegligent Manslaughter	1
SEX OFFENSES,	FORCIBLE	5
Forcible For	ndling	2
Forcible Rap	De .	1
Forcible Soc	domy	1
Sexual Assa	ult With An Object	1
SEX OFFENSES,	NONFORCIBLE	2
Statutory Ra	pe	2
ASSAULT OFFEN	ISES	93
Aggravated	Assault	21
Intimidation		25
Simple Assa	ult	47
KIDNAPING/ABD	UCTION	2
Kidnaping/A	bduction	2
ROBBERY		1
Robbery		1
BURGLARY/BRE	AKING & ENTERING	45
Burglary/Bre	eaking & Entering	45
LARCENY/THEFT	OFFENSES	101
All Other La	rceny	53
Pocket-picki	ing	1
Shoplifting		3
Theft From I	Building	18
Theft From I	Motor Vehicle	21
Theft of Mot	or Vehicle Parts/Accessories	5
MOTOR VEHICLE	THEFT	8
Motor Vehic	le Theft	8
ARSON		4
Arson		4
COUNTERFEITIN	G/FORGERY	4
Counterfeiti	ng/Forgery	4
DESTRUCTION/D	AMAGE/VANDALISM OF PROPERTY	90
Destruction/	Damage/Vandalism of Property	90
FRAUD OFFENSI	ES	21
Credit Card/	Automatic Teller Fraud	1

2007

\sim	I IN	ITV
UU	יוטי	1 I I

AGENCY

OFFENSE CATEGORY

	# OF OFFENSES	
False Pretenses/Swindle/Confidence Game	18	
Impersonation	1	
Wire Fraud	1	
STOLEN PROPERTY OFFENSES	1	
Stolen Property Offenses	1	
DRUG/NARCOTIC OFFENSES	165	
Drug Equipment Violations	5	
Drug/Narcotic Violations	160	
PORNOGRAPHY/OBSCENE MATERIAL	1	
Pornography/Obscene Material	1	
WEAPON LAW VIOLATIONS	4	
Weapon Law Violations	4	
Pennsboro PD TOTAL	10	
ASSAULT OFFENSES	2	
Simple Assault	2	
LARCENY/THEFT OFFENSES	4	
Theft From Building	3	
Theft From Motor Vehicle	1	
DESTRUCTION/DAMAGE/VANDALISM OF PROP	PERTY 2	
Destruction/Damage/Vandalism of Property	2	
STOLEN PROPERTY OFFENSES	1	
Stolen Property Offenses	1	
DRUG/NARCOTIC OFFENSES	1	
Drug/Narcotic Violations	1	

2007

	- V
COUNT	l T

AGENCY

OFFENSE CATEGORY

OFFENSE

itchie Co SO	TOTAL	204
HOMICIDE OFFENS	SES	2
Murder and No	onnegligent Manslaughter	1
Negligent Man	slaughter	1
SEX OFFENSES, F	ORCIBLE	5
Forcible Fond	ling	2
Forcible Rape		3
SEX OFFENSES, N	ONFORCIBLE	1
Statutory Rape	9	1
ASSAULT OFFENS	ES	40
Aggravated As	ssault	7
Intimidation		6
Simple Assaul	t	27
KIDNAPING/ABDU	CTION	1
Kidnaping/Abo	duction	1
BURGLARY/BREA	KING & ENTERING	33
Burglary/Breal	king & Entering	33
LARCENY/THEFT (OFFENSES	41
All Other Larce	eny	24
Theft From Bu	ilding	9
Theft From Mo	otor Vehicle	8
MOTOR VEHICLE	THEFT	12
Motor Vehicle	Theft	12
COUNTERFEITING	/FORGERY	1
Counterfeiting	/Forgery	1
	MAGE/VANDALISM OF PROPERTY	53
Destruction/Da	amage/Vandalism of Property	53
FRAUD OFFENSES		3
	utomatic Teller Fraud	1
False Pretense	es/Swindle/Confidence Game	2
STOLEN PROPERT	TY OFFENSES	1
Stolen Propert	•	1
DRUG/NARCOTIC		8
Drug/Narcotic		8
	BSCENE MATERIAL	1
	Obscene Material	1
WEAPON LAW VIO	LATIONS	2

2007

AGENCY OFFENSE CATEGORY OFFENSE		
	# OF	OFFENSES
Weapon Law Violatio	ons	2
Roane County TOTAL		1016
Roane Co SO	TOTAL	372
SEX OFFENSES, FORCI		4
Forcible Fondling		2
Forcible Rape		1
Sexual Assault With	An Object	1
ASSAULT OFFENSES	•	110
Aggravated Assault		11
Intimidation		20
Simple Assault		80
BURGLARY/BREAKING	& ENTERING	12
Burglary/Breaking &	Entering	12
LARCENY/THEFT OFFEI	NSES	96
All Other Larceny		82
Shoplifting		1
Theft From Building		9
Theft From Motor Ve	hicle	4
MOTOR VEHICLE THEFT	г	12
Motor Vehicle Theft		12
ARSON		5
Arson		5
COUNTERFEITING/FOR	GERY	3
Counterfeiting/Forge	ery	3
	E/VANDALISM OF PROPERTY	66
_	/Vandalism of Property	66
FRAUD OFFENSES	to Talley Found	12
Credit Card/Automat		1
	ndle/Confidence Game	6
Impersonation		5
STOLEN PROPERTY OF		2
Stolen Property Offe		2
DRUG/NARCOTIC OFFE Drug/Narcotic Violat		43
WEAPON LAW VIOLATION		43
WEAPON LAW VIOLATION	ONIC	6

Weapon Law Violations

2007

	- V
COUNT	l T

AGENCY

OFFENSE CATEGORY

OFFENSE

Spencer PD	TOTAL	310
SEX OFFENSE	S, FORCIBLE	4
Forcible F	Fondling	2
Forcible F	Rape	2
ASSAULT OFF	ENSES	67
Aggravate	ed Assault	9
Intimidation	on	10
Simple As	ssault	50
ROBBERY		1
Robbery		1
BURGLARY/BF	REAKING & ENTERING	12
Burglary/l	Breaking & Entering	12
LARCENY/THE	FT OFFENSES	102
All Other	Larceny	14
Pocket-pi	cking	1
Shopliftin	g	32
Theft From	m Building	34
Theft From	m Motor Vehicle	17
Theft of M	lotor Vehicle Parts/Accessories	5
MOTOR VEHIC	LE THEFT	5
Motor Veh	nicle Theft	5
COUNTERFEIT	ING/FORGERY	7
Counterfe	eiting/Forgery	7
DESTRUCTION	I/DAMAGE/VANDALISM OF PROPERTY	73
Destruction	on/Damage/Vandalism of Property	73
FRAUD OFFEN		8
	rd/Automatic Teller Fraud	1
False Pre	tenses/Swindle/Confidence Game	7
Imperson	ation	1
STOLEN PROP	PERTY OFFENSES	1
	operty Offenses	1
	TIC OFFENSES	23
•	cotic Violations	23
WEAPON LAW		3
Weapon L	aw Violations	3

2007

_					
C			NI	T	v
U	U	u	IV		•

Summers

County TOTAL

AGENCY

OFFENSE CATEGORY

OFFENSE

OF OFFENSES **Spencer SP TOTAL** 334 **SEX OFFENSES, FORCIBLE** 12 Forcible Fondling 9 Forcible Rape 2 **Forcible Sodomy** 1 **ASSAULT OFFENSES 75 Aggravated Assault** 14 Intimidation 16 Simple Assault 45 **BURGLARY/BREAKING & ENTERING** 22 **Burglary/Breaking & Entering** 22 LARCENY/THEFT OFFENSES 26 **All Other Larceny** 17 Theft From Building **Theft From Motor Vehicle** Theft of Motor Vehicle Parts/Accessories **MOTOR VEHICLE THEFT Motor Vehicle Theft ARSON** Arson 5 **COUNTERFEITING/FORGERY** 3 Counterfeiting/Forgery 3 **DESTRUCTION/DAMAGE/VANDALISM OF PROPERTY** 31 **Destruction/Damage/Vandalism of Property** 31 **FRAUD OFFENSES** 8 False Pretenses/Swindle/Confidence Game 7 Impersonation **STOLEN PROPERTY OFFENSES Stolen Property Offenses DRUG/NARCOTIC OFFENSES** 137 **Drug Equipment Violations** 6 **Drug/Narcotic Violations** 133 **WEAPON LAW VIOLATIONS** 8 **Weapon Law Violations** 8

2007

COUNTY **AGENCY** OFFENSE CATEGORY OFFENSE # OF OFFENSES **DNR - 4 - Summers TOTAL** 4 **DRUG/NARCOTIC OFFENSES** 4 **Drug/Narcotic Violations FIRE MARSHAL - SUMMERS TOTAL** 2 **ARSON** Arson 2

2007

	- V
COUNT	l T

AGENCY

OFFENSE CATEGORY

OFFENSE

linton PD	TOTA	L	343
SEX	OFFENSES, NONFORCIBLE		1
	Statutory Rape		1
ASS	AULT OFFENSES		123
	Aggravated Assault		19
	Intimidation		17
	Simple Assault		90
ROE	BBERY		3
	Robbery		3
BUF	RGLARY/BREAKING & ENTERING	3	23
	Burglary/Breaking & Entering		23
LAR	CENY/THEFT OFFENSES		80
	All Other Larceny		11
	Pocket-picking		2
	Purse-snatching		2
	Shoplifting		35
	Theft From Building		17
	Theft From Motor Vehicle		11
	Theft of Motor Vehicle Parts/Acces	ssories	2
MO	TOR VEHICLE THEFT		3
	Motor Vehicle Theft		3
COL	JNTERFEITING/FORGERY		9
	Counterfeiting/Forgery		9
DES	TRUCTION/DAMAGE/VANDALIS	M OF PROPERTY	45
	Destruction/Damage/Vandalism of	Property	45
EME	BEZZLEMENT		1
	Embezzlement		1
FRA	UD OFFENSES		7
	False Pretenses/Swindle/Confiden	ice Game	6
	Impersonation		1
STC	LEN PROPERTY OFFENSES		2
	Stolen Property Offenses		2
DRU	JG/NARCOTIC OFFENSES		34
	Drug Equipment Violations		1
	Drug/Narcotic Violations		33
WE	APON LAW VIOLATIONS		9
	Weapon Law Violations		q



2007

$\overline{}$	$\overline{}$	П	N	_	<u></u>
U	U	u	IN		T

AGENCY

OFFENSE CATEGORY

OFFENSE

inton SP	TOTAL	233
HOMIC	CIDE OFFENSES	1
r	Murder and Nonnegligent Manslaughter	1
SEX O	FFENSES, FORCIBLE	2
F	Forcible Fondling	1
ı	Forcible Rape	1
ASSAL	JLT OFFENSES	46
,	Aggravated Assault	11
ı	ntimidation	8
5	Simple Assault	27
ROBBI	ERY	1
F	Robbery	1
BURGI	LARY/BREAKING & ENTERING	45
E	Burglary/Breaking & Entering	45
LARCE	ENY/THEFT OFFENSES	66
,	All Other Larceny	36
7	Theft From Building	2
٦	Theft From Motor Vehicle	25
7	Theft of Motor Vehicle Parts/Accessories	3
МОТОІ	R VEHICLE THEFT	9
r	Motor Vehicle Theft	9
ARSON	N	2
,	Arson	2
COUNT	TERFEITING/FORGERY	5
(Counterfeiting/Forgery	5
DESTR	RUCTION/DAMAGE/VANDALISM OF PROPERTY	36
Ι	Destruction/Damage/Vandalism of Property	36
EMBEZ	ZZLEMENT	1
E	Embezzlement	1
	OFFENSES	8
(Credit Card/Automatic Teller Fraud	1
F	False Pretenses/Swindle/Confidence Game	6
I	mpersonation	1
STOLE	N PROPERTY OFFENSES	1
\$	Stolen Property Offenses	1
DRUG/	NARCOTIC OFFENSES	9
1	Drug Equipment Violations	1

2007

$\overline{}$	$\overline{}$	П	N	_	<u></u>
U	U	u	IN		T

AGENCY

OFFENSE CATEGORY

OI I LITOL	
#	OF OFFENSES
Drug/Narcotic Violations	8
WEAPON LAW VIOLATIONS	1
Weapon Law Violations	1
Summers Co SO TOTAL	139
SEX OFFENSES, FORCIBLE	3
Forcible Fondling	3
ASSAULT OFFENSES	36
Aggravated Assault	12
Intimidation	2
Simple Assault	22
ROBBERY	1
Robbery	1
BURGLARY/BREAKING & ENTERING	20
Burglary/Breaking & Entering	20
LARCENY/THEFT OFFENSES	29
All Other Larceny	13
Pocket-picking	2
Shoplifting	1
Theft From Building	6
Theft From Motor Vehicle	3
Theft of Motor Vehicle Parts/Accessories	4
MOTOR VEHICLE THEFT	6
Motor Vehicle Theft	6
ARSON	3
Arson	3
DESTRUCTION/DAMAGE/VANDALISM OF PROPER	TY 25
Destruction/Damage/Vandalism of Property	25
FRAUD OFFENSES	1
Credit Card/Automatic Teller Fraud	1
STOLEN PROPERTY OFFENSES	1
Stolen Property Offenses	1
DRUG/NARCOTIC OFFENSES	14
Drug Equipment Violations	1
Drug/Narcotic Violations	13
or County TOTAL	248

2007

AGENCY

OFFENSE CATEGORY

<u></u>	#	OF OFFENSES
FIRE MARSHAL - Taylor	TOTAL	1
ARSON		1
Arson		1
Grafton PD	TOTAL	105
ASSAULT OFFENSI	ES	31
Aggravated Ass	sault	2
Intimidation		3
Simple Assault	t	26
BURGLARY/BREAK	(ING & ENTERING	12
Burglary/Break	king & Entering	12
LARCENY/THEFT O	OFFENSES	36
All Other Larce	eny	9
Shoplifting		11
Theft From Bui	ilding	6
Theft From Coi	in Operated Machine or Device	1
Theft From Mot	tor Vehicle	9
MOTOR VEHICLE T	HEFT	3
Motor Vehicle	Theft	3
COUNTERFEITING/	FORGERY	3
Counterfeiting/	/Forgery	3
DESTRUCTION/DAM	MAGE/VANDALISM OF PROPER	TY 1
Destruction/Da	mage/Vandalism of Property	1
FRAUD OFFENSES		1
False Pretense	s/Swindle/Confidence Game	1
DRUG/NARCOTIC C	OFFENSES	12
Drug/Narcotic \		12
	BSCENE MATERIAL	2
	Obscene Material	2
WEAPON LAW VIOI		4
Weapon Law V	iolations	4

2007

~	$\overline{}$	П	N	T	V
U	v	u	IN		I

AGENCY

OFFENSE CATEGORY

OFFENSE

Grafton SP	TOTAL	109
SEX OFFENSES	S, FORCIBLE	1
Forcible F	ondling	1
ASSAULT OFFI	ENSES	34
Aggravate	d Assault	1
Intimidation	on	8
Simple As	sault	25
BURGLARY/BR	EAKING & ENTERING	12
Burglary/E	Breaking & Entering	12
LARCENY/THE	FT OFFENSES	18
All Other L	arceny	10
Theft Fron	n Building	3
Theft Fron	n Motor Vehicle	4
Theft of M	otor Vehicle Parts/Accessories	1
MOTOR VEHIC	LE THEFT	3
Motor Veh	icle Theft	3
COUNTERFEIT	ING/FORGERY	3
Counterfe	iting/Forgery	3
DESTRUCTION	/DAMAGE/VANDALISM OF PROPERTY	24
Destruction	on/Damage/Vandalism of Property	24
EMBEZZLEMEN	NT	1
Embezzler	ment	1
FRAUD OFFEN	SES	4
Credit Car	d/Automatic Teller Fraud	3
False Pret	enses/Swindle/Confidence Game	1
DRUG/NARCOT	TIC OFFENSES	9
Drug/Narc	otic Violations	٥

2007

		м	_	~
	u	N		T.

AGENCY

OFFENSE CATEGORY

			# OF OFFENSES
Tay	lor Co SO	TOTAL	33
		SES, FORCIBLE	2
	Forcib	le Fondling	2
	ASSAULT O	FFENSES	4
	Intimid	lation	1
	Simple	Assault	3
	BURGLARY	BREAKING & ENTERING	6
	Burgla	ry/Breaking & Entering	6
	LARCENY/T	HEFT OFFENSES	11
	All Oth	er Larceny	7
	Theft F	rom Building	3
	Theft F	rom Motor Vehicle	1
	MOTOR VEH	IICLE THEFT	5
	Motor	Vehicle Theft	5
	DESTRUCTI	ON/DAMAGE/VANDALISM OF PROPE	RTY 1
	Destru	ction/Damage/Vandalism of Property	1
	FRAUD OFF	ENSES	1
	Credit	Card/Automatic Teller Fraud	1
	DRUG/NAR(COTIC OFFENSES	2
	Drug/N	larcotic Violations	2
	PORNOGRA	PHY/OBSCENE MATERIAL	1
	Pornog	graphy/Obscene Material	1
Tucker	County TOTA	NL	335

2007

	- V
COUNT	l T

AGENCY

OFFENSE CATEGORY

OFFENSE

Parsons SP	TOTAL	282
SEX OFFENSES, FORCIBLE		6
Forcible Fondling		6
SEX OFFENSES, NONFORCI	BLE	2
Statutory Rape		2
ASSAULT OFFENSES		63
Aggravated Assault		10
Intimidation		17
Simple Assault		36
BURGLARY/BREAKING & EN	ITERING	40
Burglary/Breaking & Ente	ring	40
LARCENY/THEFT OFFENSES	3	60
All Other Larceny		49
Purse-snatching		1
Shoplifting		5
Theft From Building		3
Theft From Motor Vehicle		3
MOTOR VEHICLE THEFT		7
Motor Vehicle Theft		7
ARSON		1
Arson		1
COUNTERFEITING/FORGER	Υ	5
Counterfeiting/Forgery		5
DESTRUCTION/DAMAGE/VA	NDALISM OF PROPERTY	53
Destruction/Damage/Vand	dalism of Property	53
EMBEZZLEMENT		2
Embezzlement		2
EXTORTION/BLACKMAIL		1
Extortion/Blackmail		1
FRAUD OFFENSES		12
Credit Card/Automatic Te	ller Fraud	1
False Pretenses/Swindle/	Confidence Game	8
Impersonation		3
STOLEN PROPERTY OFFEN	SES	2
Stolen Property Offenses		2
DRUG/NARCOTIC OFFENSE	S	21
Drug Equipment Violation	ne.	

2007

$\overline{}$	$\overline{}$	П	N	_	<u></u>
U	U	u	IN		T

AGENCY

OFFENSE CATEGORY

		01121102		
			#	OF OFFENSES
	[Orug/Narcotic Violations		20
	PORNO	OGRAPHY/OBSCENE MA	TERIAL	1
	F	Pornography/Obscene Mater	rial	1
	WEAP	ON LAW VIOLATIONS		5
	V	Veapon Law Violations		5
T	ucker Co SO	1	TOTAL	53
	SEX O	FFENSES, FORCIBLE		3
	F	Forcible Fondling		3
	ASSAU	ILT OFFENSES		16
	A	Aggravated Assault		2
	I	ntimidation		3
	\$	Simple Assault		11
	KIDNA	PING/ABDUCTION		1
	ŀ	(idnaping/Abduction		1
	BURGI	ARY/BREAKING & ENTE	RING	2
	E	Burglary/Breaking & Entering	g	2
	LARCE	NY/THEFT OFFENSES		17
	A	All Other Larceny		16
	5	Shoplifting		1
	МОТО	R VEHICLE THEFT		1
	P	Motor Vehicle Theft		1
	DESTR	UCTION/DAMAGE/VAND	ALISM OF PROPER	RTY 13
		Destruction/Damage/Vandali	sm of Property	13
vler	County	ΓΩΤΔΙ		81

2007

\sim	I IN	ITV
UU	יוטי	1 I I

AGENCY

OFFENSE CATEGORY

OFFENSE

Paden City PD	TOTAL	26	
ASSAULT OFFENSES			11
Aggravated Assault			7
Intimidation			1
Simple Assault			3
BURGLARY/BREAKING	& ENTERING		3
Burglary/Breaking 8	& Entering		3
LARCENY/THEFT OFFE	NSES		2
Shoplifting			2
DESTRUCTION/DAMAG	E/VANDALISM OF PROPERTY		3
Destruction/Damage	e/Vandalism of Property		3
DRUG/NARCOTIC OFFE	NSES		7
Drug/Narcotic Viola	tions		7
Sistersville PD	TOTAL	29	
SEX OFFENSES, FORCI	BLE		2
Forcible Fondling			2
ASSAULT OFFENSES			11
Intimidation			1
Simple Assault			10
BURGLARY/BREAKING	& ENTERING		1
Burglary/Breaking 8	& Entering		1
LARCENY/THEFT OFFE	NSES		10
All Other Larceny			4
Shoplifting			1
Theft From Building	ı		3
Theft From Motor Vo	ehicle		2
DESTRUCTION/DAMAG	E/VANDALISM OF PROPERTY		3
Destruction/Damage	e/Vandalism of Property		3
DRUG/NARCOTIC OFFE	NSES		2
Drug/Narcotic Viola	tions		2

COUNTY	
AGENCY	
OF	FENSE CATEGORY
	OFFENSE

Tyler Co SO TOTAL	26
SEX OFFENSES, FORCIBLE	1
Forcible Rape	1
ASSAULT OFFENSES	9
Aggravated Assault	1
Intimidation	1
Simple Assault	7
BURGLARY/BREAKING & ENTERING	1
Burglary/Breaking & Entering	1
LARCENY/THEFT OFFENSES	5
All Other Larceny	3
Theft From Building	2
DESTRUCTION/DAMAGE/VANDALISM OF P	PROPERTY 1
Destruction/Damage/Vandalism of Proper	ty 1
DRUG/NARCOTIC OFFENSES	7
Drug Equipment Violations	1
Drug/Narcotic Violations	6
WEAPON LAW VIOLATIONS	2
Weapon Law Violations	2
UPSHUR County TOTAL	1532
BCI - Buckhannon TOTAL	138
FRAUD OFFENSES	1
Impersonation	1
DRUG/NARCOTIC OFFENSES	137
Drug/Narcotic Violations	137

2007

	- V
COUNT	l T

AGENCY

OFFENSE CATEGORY

OFFENSE

uckhannon PD	TOTAL	371
SEX OFFENSES, FOR	CIBLE	6
Forcible Fondling		1
Forcible Rape		5
ASSAULT OFFENSES		124
Aggravated Assau	ılt	20
Intimidation		10
Simple Assault		94
ROBBERY		2
Robbery		2
BURGLARY/BREAKIN	G & ENTERING	15
Burglary/Breaking	g & Entering	15
LARCENY/THEFT OFF	ENSES	113
All Other Larceny		29
Shoplifting		38
Theft From Buildi	ng	24
Theft From Motor	Vehicle	23
Theft of Motor Vel	hicle Parts/Accessories	1
MOTOR VEHICLE THE	FT	10
Motor Vehicle The	eft	10
ARSON		1
Arson		1
COUNTERFEITING/FO	RGERY	6
Counterfeiting/Fo	rgery	6
DESTRUCTION/DAMA	GE/VANDALISM OF PROPERTY	51
Destruction/Dama	ge/Vandalism of Property	51
FRAUD OFFENSES		13
Credit Card/Auton	natic Teller Fraud	4
False Pretenses/S	swindle/Confidence Game	8
Impersonation		1
DRUG/NARCOTIC OF	FENSES	25
Drug Equipment \	/iolations	1
Drug/Narcotic Vio	lations	24
PORNOGRAPHY/OBS	CENE MATERIAL	1
Pornography/Obs	cene Material	1
WEAPON LAW VIOLA	TIONS	2
Weapon Law Viola	ations	2



2007

$\overline{}$	$\overline{}$	П	N	_	<u></u>
U	U	u	IN		T

AGENCY

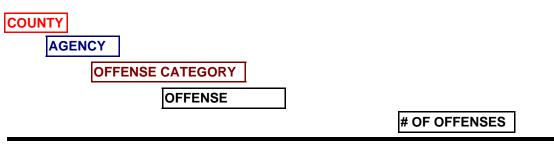
OFFENSE CATEGORY

OFFENSE

uckhannon SP	TOTAL	593
SEX OFFENSES, FO	RCIBLE	13
Forcible Fondlin	ng	8
Forcible Rape		3
Sexual Assault	With An Object	2
ASSAULT OFFENSE	ES .	145
Aggravated Ass	sault	6
Intimidation		35
Simple Assault		106
BURGLARY/BREAK	ING & ENTERING	30
Burglary/Breaki	ing & Entering	30
LARCENY/THEFT O	FFENSES	165
All Other Larce	ny	85
Shoplifting		1
Theft From Buil	ding	3
Theft From Coi	n Operated Machine or Device	1
Theft From Mot	or Vehicle	28
Theft of Motor \	/ehicle Parts/Accessories	47
MOTOR VEHICLE TI	HEFT	23
Motor Vehicle T	heft	23
ARSON		2
Arson		2
COUNTERFEITING/I	FORGERY	20
Counterfeiting/l	Forgery	20
	MAGE/VANDALISM OF PROPERTY	149
Destruction/Dar	mage/Vandalism of Property	149
FRAUD OFFENSES		18
Credit Card/Aut	omatic Teller Fraud	6
False Pretenses	s/Swindle/Confidence Game	5
Impersonation		6
Wire Fraud		1
STOLEN PROPERTY	Y OFFENSES	1
Stolen Property	Offenses	1
DRUG/NARCOTIC O	FFENSES	24
Drug/Narcotic V	/iolations	24
WEADON LAW VIOL	ATIONS	4

2007

1



2007

	- V
COUNT	l T

AGENCY

OFFENSE CATEGORY

OFFENSE

Jpshur Co SO	TOTAL	430
SEX OFFENSES, FO	ORCIBLE	2
Forcible Fondl	ing	2
SEX OFFENSES, N	ONFORCIBLE	2
Statutory Rape	•	2
ASSAULT OFFENS	ES	108
Aggravated As	sault	•
Intimidation		18
Simple Assault	t	84
KIDNAPING/ABDUC	CTION	2
Kidnaping/Abd	luction	2
ROBBERY		1
Robbery		1
BURGLARY/BREAK	KING & ENTERING	40
Burglary/Break	king & Entering	40
LARCENY/THEFT C	OFFENSES	100
All Other Larce	eny	68
Shoplifting		\$
Theft From Bui	ilding	7
Theft From Mo	tor Vehicle	15
Theft of Motor	Vehicle Parts/Accessories	7
MOTOR VEHICLE T	HEFT	15
Motor Vehicle	Theft	15
ARSON		3
Arson		3
COUNTERFEITING/	FORGERY	12
Counterfeiting/	/Forgery	12
	MAGE/VANDALISM OF PROPERTY	88
	mage/Vandalism of Property	88
EMBEZZLEMENT		3
Embezzlement		3
FRAUD OFFENSES		27
	tomatic Teller Fraud	1
False Pretense	s/Swindle/Confidence Game	25
Impersonation		1
DRUG/NARCOTIC (27
Drug Equipme	nt Violations	

2007

OF OFFENSES
22
3058
OTAL 195
24
4
6
17
2
2
RING 17
17
63
1
37
chine or Device 1
18
ccessories 6
8
8
3
3
LISM OF PROPERTY 29
m of Property 29
1
1
4
idence Game 4
2
2
36
36
3
3
<u>2</u>

Arson

2

2007

COUN	ΤY	
	AG	ENCY

OFFENSE CATEGORY

OFFENSE

Fort Gay PD	TOTAL	26
ASSAULT OFFEN	SES	20
Aggravated A	Assault	3
Intimidation		1
Simple Assa	ult	16
BURGLARY/BRE/	AKING & ENTERING	1
Burglary/Bre	aking & Entering	1
DESTRUCTION/D	AMAGE/VANDALISM OF PROPERTY	3
Destruction/l	Damage/Vandalism of Property	3
DRUG/NARCOTIC	OFFENSES	2
Drug/Narcoti	c Violations	2

2007

	- V
COUNT	l T

AGENCY

OFFENSE CATEGORY

OFFENSE

enova PD	TOTAL	716
HOMIC	CIDE OFFENSES	1
I	Murder and Nonnegligent Manslaughter	1
SEX O	FFENSES, FORCIBLE	5
I	Forcible Fondling	3
ı	Forcible Rape	2
ASSAU	JLT OFFENSES	134
	Aggravated Assault	15
ı	Intimidation	32
:	Simple Assault	87
KIDNA	PING/ABDUCTION	1
1	Kidnaping/Abduction	1
ROBBI	ERY	12
I	Robbery	12
BURG	LARY/BREAKING & ENTERING	62
ı	Burglary/Breaking & Entering	62
LARCE	ENY/THEFT OFFENSES	270
4	All Other Larceny	157
I	Pocket-picking	9
I	Purse-snatching	3
;	Shoplifting	23
-	Theft From Building	4
-	Theft From Motor Vehicle	68
-	Theft of Motor Vehicle Parts/Accessories	6
MOTO	R VEHICLE THEFT	29
ı	Motor Vehicle Theft	29
ARSO	N	1
	Arson	1
COUN.	TERFEITING/FORGERY	15
•	Counterfeiting/Forgery	15
DESTR	RUCTION/DAMAGE/VANDALISM OF PROPERT	Y 105
I	Destruction/Damage/Vandalism of Property	105
FRAU	OFFENSES	10
•	Credit Card/Automatic Teller Fraud	2
I	False Pretenses/Swindle/Confidence Game	5
	mnoreonation	_

2007

\sim	I IN	ITV
UU	יוטי	1 I I

AGENCY

OFFENSE CATEGORY

[011 2.1102	# OF OFFENSES
STOLEN PROPERTY OFFENSES	4
Stolen Property Offenses	4
DRUG/NARCOTIC OFFENSES	67
Drug Equipment Violations	11
Drug/Narcotic Violations	56
Wayne Co SO TOTAL	437
ASSAULT OFFENSES	137
Aggravated Assault	5
Intimidation	7
Simple Assault	125
ROBBERY	1
Robbery	1
BURGLARY/BREAKING & ENTERING	113
Burglary/Breaking & Entering	113
LARCENY/THEFT OFFENSES	146
All Other Larceny	57
Theft From Building	14
Theft From Coin Operated Machine or Device	1
Theft From Motor Vehicle	61
Theft of Motor Vehicle Parts/Accessories	13
MOTOR VEHICLE THEFT	29
Motor Vehicle Theft	29
DESTRUCTION/DAMAGE/VANDALISM OF PROPE	RTY 1
Destruction/Damage/Vandalism of Property	1
DRUG/NARCOTIC OFFENSES	10
Drug/Narcotic Violations	10

2007

$\overline{}$	$\overline{}$	П	N	_	<u></u>
U	U	u	IN		T

AGENCY

OFFENSE CATEGORY

OFFENSE

Vayne SP	TOTAL	1,682
HOMICIDE O	FFENSES	2
Murder	and Nonnegligent Manslaughter	2
SEX OFFENS	SES, FORCIBLE	11
Forcible	e Fondling	4
Forcible	e Rape	2
Forcible	Sodomy	1
Sexual A	Assault With An Object	4
ASSAULT OF	FENSES	375
Aggrava	ated Assault	54
Intimida	ation	97
Simple A	Assault	224
ROBBERY		8
Robbery	y	8
BURGLARY/E	BREAKING & ENTERING	212
Burglar	y/Breaking & Entering	212
LARCENY/TH	IEFT OFFENSES	473
All Othe	er Larceny	230
Pocket-	picking	1
Shoplift	ing	7
Theft Fr	om Building	27
Theft Fr	om Coin Operated Machine or Device	3
Theft Fr	om Motor Vehicle	184
Theft of	Motor Vehicle Parts/Accessories	23
MOTOR VEHI	ICLE THEFT	73
Motor V	ehicle Theft	73
ARSON		7
Arson		7
COUNTERFE	ITING/FORGERY	15
Counter	feiting/Forgery	15
DESTRUCTIO	ON/DAMAGE/VANDALISM OF PROPERT	Y 308
Destruc	tion/Damage/Vandalism of Property	308
EMBEZZLEM	ENT	4
Embezz	lement	4
FRAUD OFFE		44
Credit C	Card/Automatic Teller Fraud	16

2007

COUNT	Υ	
A	٩G	ENCY

OFFENSE CATEGORY

				# OF OFFENS	SES
		False Pretenses/Swi	ndle/Confidence Game		18
		Impersonation			11
	STO	EN PROPERTY OF	FENSES		6
		Stolen Property Offe	nses		6
	DRU	G/NARCOTIC OFFE	NSES		132
		Drug Equipment Viol	ations		1
		Drug/Narcotic Violati	ions		131
	PORI	NOGRAPHY/OBSCE	NE MATERIAL		2
		Pornography/Obscer	ne Material		2
	WEA	PON LAW VIOLATION	ONS		7
		Weapon Law Violation	ons		7
Webster	County	TOTAL			480
DN	IR - 3 - Web	oster	TOTAL	2	
	STO	EN PROPERTY OF	FENSES		1
		Stolen Property Offe	nses		1
	WEA	PON LAW VIOLATION	ONS		1
		Weapon Law Violation	ons		1
FIF	RE MARSH	AL - WEBSTER	TOTAL	1	
	ARSO	NC			1
		Arson			1

2007

	- V
COUNT	l T

AGENCY

OFFENSE CATEGORY

OFFENSE

pperglade SP	TOTAL	477
SEX OFFENSES, FOI	RCIBLE	4
Forcible Fondlin	g	3
Sexual Assault V	Vith An Object	1
SEX OFFENSES, NO	NFORCIBLE	1
Statutory Rape		1
ASSAULT OFFENSES	S	122
Aggravated Assa	ault	70
Intimidation		25
Simple Assault		34
KIDNAPING/ABDUCT	ΓΙΟΝ	2
Kidnaping/Abdu	ction	2
ROBBERY		2
Robbery		2
BURGLARY/BREAKI		47
Burglary/Breakir	-	47
LARCENY/THEFT OF		91
All Other Larcen	у	49
Shoplifting		1
Theft From Build	ling	15
Theft From Moto	or Vehicle	5
Theft of Motor V	ehicle Parts/Accessories	21
MOTOR VEHICLE TH	IEFT	11
Motor Vehicle Th	neft	11
ARSON		1
Arson		1
COUNTERFEITING/F		10
Counterfeiting/F		10
	AGE/VANDALISM OF PROPERTY	65
	nage/Vandalism of Property	65
FRAUD OFFENSES	omatic Teller Fraud	10
		2
	/Swindle/Confidence Game	6
Impersonation		2
STOLEN PROPERTY		3
Stolen Property DRUG/NARCOTIC OF		95

COUNTY	ENCY	
	OFFENSE CATEGORY	
	OFFENSE	
		# OF OFFENSES
	Drug/Narcotic Violations	95
	PORNOGRAPHY/OBSCENE MATERIAL	2
	Pornography/Obscene Material	2
	WEAPON LAW VIOLATIONS	4
	Weapon Law Violations	4
Wetzel	County TOTAL	395

2007

	- V
COUNT	l T

AGENCY

OFFENSE CATEGORY

OFFENSE

Hundred SP	TOTAL	174
SEX OFFENSES	s, FORCIBLE	6
Forcible Fo	ondling	1
Forcible Ra	аре	1
Sexual Ass	ault With An Object	4
ASSAULT OFFE	NSES	47
Aggravated	d Assault	10
Intimidation	n	10
Simple Ass	sault	27
BURGLARY/BRI	EAKING & ENTERING	12
Burglary/B	reaking & Entering	12
LARCENY/THEF	T OFFENSES	29
All Other L	arceny	16
Shoplifting		1
Theft From	Building	3
Theft From	Motor Vehicle	6
Theft of Mo	otor Vehicle Parts/Accessories	3
MOTOR VEHICL	E THEFT	g
Motor Vehi	cle Theft	g
ARSON		2
Arson		2
COUNTERFEITI	NG/FORGERY	2
Counterfeit	ting/Forgery	2
DESTRUCTION/	DAMAGE/VANDALISM OF PROPERTY	39
Destruction	n/Damage/Vandalism of Property	39
EMBEZZLEMEN	Т	1
Embezzlen	nent	1
FRAUD OFFENS		4
	enses/Swindle/Confidence Game	4
DRUG/NARCOT		20
•	otic Violations	20
WEAPON LAW V		3
Waanon la	w Violations	_

2007

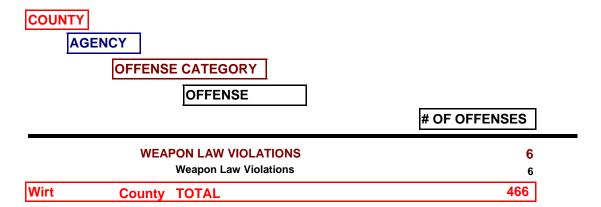
COUNT	I T

AGENCY

OFFENSE CATEGORY

OFFENSE

aden City SP	TOTAL	221
HOMICIDE OFFENS	SES	2
Murder and No	onnegligent Manslaughter	1
Negligent Man	nslaughter	1
SEX OFFENSES, F	ORCIBLE	6
Forcible Fond	ling	4
Forcible Rape		2
ASSAULT OFFENS	SES	54
Aggravated As	ssault	11
Intimidation		15
Simple Assaul	lt	29
BURGLARY/BREA	KING & ENTERING	11
Burglary/Brea	king & Entering	11
LARCENY/THEFT	OFFENSES	47
All Other Larc	eny	26
Pocket-picking	g	2
Purse-snatchi	ng	2
Shoplifting		2
Theft From Bu	ıilding	4
Theft From Mo	otor Vehicle	11
MOTOR VEHICLE	THEFT	7
Motor Vehicle	Theft	7
ARSON		1
Arson		1
COUNTERFEITING	/FORGERY	7
Counterfeiting	g/Forgery	7
DESTRUCTION/DA	MAGE/VANDALISM OF PROPERTY	36
Destruction/Da	amage/Vandalism of Property	36
EMBEZZLEMENT		1
Embezzlemen	t	1
FRAUD OFFENSES		12
Credit Card/A	utomatic Teller Fraud	1
False Pretense	es/Swindle/Confidence Game	7
Impersonation	ı	4
DRUG/NARCOTIC	OFFENSES	30
Drug/Narcotic	Violations	30



2007

COUNT	I T

AGENCY

OFFENSE CATEGORY

OFFENSE

Elizabeth SP	TC	OTAL	368
HOMIC	DE OFFENSES		1
N	lurder and Nonnegligent Mar	nslaughter	1
SEX OF	FENSES, FORCIBLE		8
F	orcible Fondling		4
F	orcible Rape		2
S	exual Assault With An Objec	t	2
ASSAU	LT OFFENSES		92
A	ggravated Assault		19
lr	ntimidation		16
S	imple Assault		59
BURGL	ARY/BREAKING & ENTER	RING	52
В	urglary/Breaking & Entering		52
LARCE	NY/THEFT OFFENSES		79
A	II Other Larceny		65
S	hoplifting		4
Т	heft From Building		3
Т	heft From Motor Vehicle		4
Т	heft of Motor Vehicle Parts/A	ccessories	3
MOTOR	VEHICLE THEFT		16
N	lotor Vehicle Theft		16
ARSON			2
A	rson		2
COUNT	ERFEITING/FORGERY		6
C	ounterfeiting/Forgery		6
DESTR	UCTION/DAMAGE/VANDA	LISM OF PROPERTY	79
D	estruction/Damage/Vandalis	m of Property	79
FRAUD	OFFENSES		10
C	redit Card/Automatic Teller I	raud	2
F	alse Pretenses/Swindle/Conf	idence Game	5
lr	npersonation		3
STOLE	N PROPERTY OFFENSES		2
S	tolen Property Offenses		2
DRUG/I	NARCOTIC OFFENSES		16
D	rug/Narcotic Violations		16
WEAPO	N LAW VIOLATIONS		3
٧	leapon Law Violations		3

2007

CO	HIN	TV
UU	UIT	

AGENCY

OFFENSE CATEGORY

	<u></u>		
			# OF OFFENSES
V	/irt Co SO	TOTAL	98
		ES, FORCIBLE	3
		Fondling	2
	Sexual A	Assault With An Object	1
	SEX OFFENS	ES, NONFORCIBLE	1
	Statutor		1
	ASSAULT OF	FENSES	16
	Aggrava	ated Assault	1
	Intimida	tion	4
	Simple /	Assault	12
	BURGLARY/E	BREAKING & ENTERING	15
	Burglary	y/Breaking & Entering	15
	LARCENY/TH	IEFT OFFENSES	23
	All Othe	r Larceny	10
	Theft Fr	om Building	4
	Theft Fr	om Motor Vehicle	7
	Theft of	Motor Vehicle Parts/Accessories	2
	MOTOR VEHI	CLE THEFT	3
	Motor V	ehicle Theft	3
	ARSON		1
	Arson		1
	COUNTERFE	ITING/FORGERY	8
	Counter	feiting/Forgery	8
	DESTRUCTIO	N/DAMAGE/VANDALISM OF PROPE	ERTY 20
	Destruc	tion/Damage/Vandalism of Property	20
	FRAUD OFFE	NSES	7
	False Pr	retenses/Swindle/Confidence Game	7
ood	County TOTAL		10924
D	NR - 6 - Wood	TOTAL	5
	DRUG/NARCO	OTIC OFFENSES	1
	Drug/Na	rcotic Violations	1
	WEAPON LAN	W VIOLATIONS	4
	Weapon	Law Violations	4

2007

$\overline{}$	$\overline{}$	П	N	_	<u></u>
U	U	u	IN		T

AGENCY

OFFENSE CATEGORY

OFFENSE

kersburg PD	TOTAL	5,984
HOMICIDE OFFENSES		2
Murder and Nonne	gligent Manslaughter	2
SEX OFFENSES, FOR	CIBLE	70
Forcible Fondling		26
Forcible Rape		29
Forcible Sodomy		10
Sexual Assault Wi	th An Object	
SEX OFFENSES, NONI	FORCIBLE	34
Incest		
Statutory Rape		33
ASSAULT OFFENSES		1,174
Aggravated Assau	lt	74
Intimidation		119
Simple Assault		986
KIDNAPING/ABDUCTION	ON	8
Kidnaping/Abducti	ion	8
ROBBERY		34
Robbery		34
BURGLARY/BREAKING	G & ENTERING	516
Burglary/Breaking	& Entering	510
LARCENY/THEFT OFF	ENSES	2,023
All Other Larceny		1,056
Pocket-picking		:
Shoplifting		378
Theft From Buildin	g	15
Theft From Motor	Vehicle	56
Theft of Motor Veh	icle Parts/Accessories	
MOTOR VEHICLE THE	FT	156
Motor Vehicle The	ft	150
ARSON		3
Arson		3
COUNTERFEITING/FO	RGERY	132
Counterfeiting/For	gery	132
DESTRUCTION/DAMA	GE/VANDALISM OF PROPERTY	984
Destruction/Damag	ge/Vandalism of Property	984

2007

		м	_	~
	u	N		T.

AGENCY

OFFENSE CATEGORY

	# OF OFFENSES	
EMBEZZLEMENT	47	
Embezzlement	47	
FRAUD OFFENSES	222	
Credit Card/Automatic Teller Fraud	4	
False Pretenses/Swindle/Confidence Game	218	
STOLEN PROPERTY OFFENSES	4	
Stolen Property Offenses	4	
DRUG/NARCOTIC OFFENSES	508	
Drug Equipment Violations	1	
Drug/Narcotic Violations	507	
PORNOGRAPHY/OBSCENE MATERIAL	5	
Pornography/Obscene Material	5	
WEAPON LAW VIOLATIONS	29	
Weapon Law Violations	29	

2007

$\overline{}$	$\overline{}$	П	N	_	<u></u>
U	U	u	IN		T

AGENCY

OFFENSE CATEGORY

OFFENSE

OF OFFENSES

Parkersburg SP	TOTAL	1,140
SEX OFFENSES, FORCIBLE		12
Forcible Fondling		3
Forcible Rape		3
Sexual Assault With An G	Object	7
ASSAULT OFFENSES		122
Aggravated Assault		20
Intimidation		20
Simple Assault		83
BURGLARY/BREAKING & E	NTERING	100
Burglary/Breaking & Ent	ering	100
LARCENY/THEFT OFFENSE	S	371
All Other Larceny		276
Shoplifting		16
Theft From Building		13
Theft From Motor Vehicle	e	61
Theft of Motor Vehicle Pa	arts/Accessories	6
MOTOR VEHICLE THEFT		41
Motor Vehicle Theft		41
ARSON		3
Arson		3
COUNTERFEITING/FORGER	Y	15
Counterfeiting/Forgery		15
DESTRUCTION/DAMAGE/VA	ANDALISM OF PROPERTY	158
Destruction/Damage/Var	dalism of Property	158
FRAUD OFFENSES		65
Credit Card/Automatic To	eller Fraud	11
False Pretenses/Swindle	/Confidence Game	49
Impersonation		5
STOLEN PROPERTY OFFEN	ISES	8
Stolen Property Offenses	S	8
DRUG/NARCOTIC OFFENSE	:S	233
Drug/Narcotic Violations		233
PORNOGRAPHY/OBSCENE	MATERIAL	1
Pornography/Obscene M	laterial	1
WEAPON LAW VIOLATIONS	•	8
Weapon Law Violations		8

2007

OF OFFENSES

AGENCY OFFENSE CATEGORY OFFENSE

tf Parkersburg Vio Crime Narc TOTAL	49
KIDNAPING/ABDUCTION	1
Kidnaping/Abduction	1
EXTORTION/BLACKMAIL	1
Extortion/Blackmail	1
DRUG/NARCOTIC OFFENSES	46
Drug/Narcotic Violations	46
WEAPON LAW VIOLATIONS	1
Weapon Law Violations	4

2007

	- V
COUNT	l T

AGENCY

OFFENSE CATEGORY

OFFENSE

OF OFFENSES

Vienna PD	TOTAL	1,150
HOMIC	CIDE OFFENSES	1
1	Murder and Nonnegligent Manslaughter	1
SEX O	FFENSES, FORCIBLE	7
1	Forcible Fondling	3
I	Forcible Rape	3
;	Sexual Assault With An Object	1
SEX O	FFENSES, NONFORCIBLE	1
;	Statutory Rape	1
ASSAU	JLT OFFENSES	189
	Aggravated Assault	18
1	Intimidation	38
;	Simple Assault	134
ROBB	ERY	3
1	Robbery	3
BURG	LARY/BREAKING & ENTERING	58
1	Burglary/Breaking & Entering	58
LARCE	ENY/THEFT OFFENSES	590
	All Other Larceny	131
1	Purse-snatching	6
:	Shoplifting	351
	Theft From Building	3
	Theft From Coin Operated Machine or Device	2
	Theft From Motor Vehicle	101
мото	R VEHICLE THEFT	11
	Motor Vehicle Theft	11
ARSOI	N	1
	Arson	1
COUN	TERFEITING/FORGERY	27
(Counterfeiting/Forgery	27
DESTR	RUCTION/DAMAGE/VANDALISM OF PROPI	ERTY 120
I	Destruction/Damage/Vandalism of Property	120
EMBE	ZZLEMENT	25
1	Embezzlement	25
FRAU	OFFENSES	41
	Credit Card/Automatic Teller Fraud	27
1	False Pretenses/Swindle/Confidence Game	0

COUNTY	
AG	ENCY
	OFFENSE CATEGORY
	OFFENSE

	# OF OFFENSES
Impersonation	5
Wire Fraud	1
STOLEN PROPERTY OFFENSES	4
Stolen Property Offenses	4
DRUG/NARCOTIC OFFENSES	62
Drug Equipment Violations	1
Drug/Narcotic Violations	61
WEAPON LAW VIOLATIONS	4
Weapon Law Violations	4

2007

COUNTY

AGENCY

OFFENSE CATEGORY

OFFENSE

OF OFFENSES

Williamstown PD	TOTAL	155
SEX OFFENSES, FOR	CIBLE	3
Forcible Rape		2
Sexual Assault W	/ith An Object	1
ASSAULT OFFENSES	5	39
Aggravated Assa	ult	1
Intimidation		4
Simple Assault		34
BURGLARY/BREAKIN	IG & ENTERING	7
Burglary/Breakin	g & Entering	7
LARCENY/THEFT OF	FENSES	61
All Other Larceny	,	17
Purse-snatching		1
Shoplifting		4
Theft From Build	ing	26
Theft From Motor	· Vehicle	13
MOTOR VEHICLE TH	EFT	2
Motor Vehicle Th	eft	2
COUNTERFEITING/FO	DRGERY	1
Counterfeiting/Fo	orgery	1
DESTRUCTION/DAMA	AGE/VANDALISM OF PROPERTY	32
Destruction/Dam	age/Vandalism of Property	32
FRAUD OFFENSES		7
Credit Card/Auto	matic Teller Fraud	2
False Pretenses/	Swindle/Confidence Game	5
STOLEN PROPERTY	OFFENSES	1
Stolen Property (Offenses	1
DRUG/NARCOTIC OF	FENSES	1
Drug/Narcotic Vi	plations	1
WEAPON LAW VIOLA	TIONS	1
Weapon Law Vio	ations	4

2007

$\overline{}$	$\overline{}$	П	N	_	<u></u>
U	U	u	IN		T

AGENCY

OFFENSE CATEGORY

OFFENSE

OF OFFENSES

ood Co SO		TOTAL	2,441
HOMICII	DE OFFENSES		3
Mı	urder and Nonnegligen	t Manslaughter	3
SEX OF	FENSES, FORCIBLE		30
Fo	rcible Fondling		15
Fo	rcible Rape		4
Se	xual Assault With An C	Object	11
SEX OF	FENSES, NONFORC	BLE	2
St	atutory Rape		2
ASSAUL	T OFFENSES		625
Αg	gravated Assault		78
Int	imidation		254
Si	mple Assault		300
ROBBE	RY		7
Ro	bbery		7
BURGLA	ARY/BREAKING & EN	NTERING	248
Вι	irglary/Breaking & Ente	ering	248
LARCEN	IY/THEFT OFFENSE	S	662
Al	Other Larceny		355
Sh	oplifting		54
Th	eft From Coin Operate	d Machine or Device	1
Th	eft From Motor Vehicle	•	244
Th	eft of Motor Vehicle Pa	rts/Accessories	13
MOTOR	VEHICLE THEFT		53
Me	otor Vehicle Theft		53
ARSON			14
Ar	son		14
COUNTE	RFEITING/FORGER	Υ	36
	ounterfeiting/Forgery		36
		NDALISM OF PROPERTY	519
	estruction/Damage/Van	dalism of Property	519
	LEMENT		6
	nbezzlement		6
	OFFENSES		33
_	edit Card/Automatic Te		16
	lse Pretenses/Swindle		17
STOLEN	PROPERTY OFFEN	SES	12

2007

COUNTY			
AGE	NCY		
	OFFENSE CATEGORY	7	
	OFFENSE		
			# OF OFFENSES
	Stolen Property	Offenses	12
DRUG/NARCOTIC OFFENSES			148
Drug/Narcotic Violations			148
	PORNOGRAPHY/OB	SCENE MATERIAL	4
	Pornography/Ob	scene Material	4
	WEAPON LAW VIOL	ATIONS	27
	Weapon Law Vio	olations	27
Wyoming	County TOTAL		1340
DN	R - 4 - Wyoming	TOTAL	7
	DRUG/NARCOTIC O	FFENSES	7
	Drug/Narcotic V	iolations	7
FIR	RE MARSHAL - Wyoming	TOTAL	1

ARSON

Arson

2007

$\overline{}$	$\overline{}$	П	N	_	<u></u>
U	U	u	IN		T

AGENCY

OFFENSE CATEGORY

OFFENSE

OF OFFENSES

esse SP	TOTAL	304
SEX OFFE	NSES, FORCIBLE	8
Forci	ible Fondling	3
Forci	ible Rape	3
Forci	ible Sodomy	2
ASSAULT	OFFENSES	50
Aggr	ravated Assault	15
Intim	nidation	10
Simp	ole Assault	25
KIDNAPIN	G/ABDUCTION	1
Kidn	aping/Abduction	1
ROBBERY	,	1
Robb	bery	1
BURGLAR	Y/BREAKING & ENTERING	44
Burg	lary/Breaking & Entering	44
LARCENY	/THEFT OFFENSES	121
All O	ther Larceny	84
Shop	plifting	3
Theft	t From Building	5
Theft	t From Motor Vehicle	24
Theft	t of Motor Vehicle Parts/Accessories	5
MOTOR VE	EHICLE THEFT	14
Moto	or Vehicle Theft	14
ARSON		1
Arso	n	1
COUNTER	FEITING/FORGERY	10
Cour	nterfeiting/Forgery	10
	TION/DAMAGE/VANDALISM OF PROPERT	Y 35
Dest	ruction/Damage/Vandalism of Property	35
EMBEZZLE		1
	ezzlement	1
FRAUD OF		8
	lit Card/Automatic Teller Fraud	1
False	e Pretenses/Swindle/Confidence Game	6
Impe	ersonation	1
	RCOTIC OFFENSES	9
Drug	/Narcotic Violations	q

2007

~	$\overline{}$	П	N	T	V
U	v	u	IN		I

AGENCY

OFFENSE CATEGORY

OFFENSE

#	OF OFFENSES
WEAPON LAW VIOLATIONS	1
Weapon Law Violations	1
Oceana PD TOTAL	499
HOMICIDE OFFENSES	1
Murder and Nonnegligent Manslaughter	1
SEX OFFENSES, FORCIBLE	2
Forcible Fondling	2
ASSAULT OFFENSES	94
Aggravated Assault	13
Intimidation	3
Simple Assault	78
BURGLARY/BREAKING & ENTERING	18
Burglary/Breaking & Entering	18
LARCENY/THEFT OFFENSES	172
All Other Larceny	27
Purse-snatching	1
Shoplifting	65
Theft From Building	38
Theft From Coin Operated Machine or Device	1
Theft From Motor Vehicle	40
MOTOR VEHICLE THEFT	6
Motor Vehicle Theft	6
COUNTERFEITING/FORGERY	28
Counterfeiting/Forgery	28
DESTRUCTION/DAMAGE/VANDALISM OF PROPER	TY 45
Destruction/Damage/Vandalism of Property	45
FRAUD OFFENSES	32
Credit Card/Automatic Teller Fraud	1
False Pretenses/Swindle/Confidence Game	30
Impersonation	1
STOLEN PROPERTY OFFENSES	7
Stolen Property Offenses	7
DRUG/NARCOTIC OFFENSES	92
Drug/Narcotic Violations	92
WEAPON LAW VIOLATIONS	2
Weapon Law Violations	2

2007

COUNTY

AGENCY

OFFENSE CATEGORY

OFFENSE

OF OFFENSES

Wyoming Co SO	TOTAL	529
SEX OFFENSES, FO	RCIBLE	2
Sexual Assault \	With An Object	2
ASSAULT OFFENSE	S	36
Aggravated Ass	ault	4
Simple Assault		32
ROBBERY		6
Robbery		6
BURGLARY/BREAKI	NG & ENTERING	320
Burglary/Breakii	ng & Entering	320
LARCENY/THEFT OF	FFENSES	116
All Other Larcen	у	13
Purse-snatching	1	2
Shoplifting		1
Theft From Build	ding	9
Theft From Moto	or Vehicle	80
Theft of Motor V	ehicle Parts/Accessories	11
MOTOR VEHICLE TH	IEFT	12
Motor Vehicle Ti	heft	12
DESTRUCTION/DAM	AGE/VANDALISM OF PROPERTY	35
Destruction/Dan	nage/Vandalism of Property	35
FRAUD OFFENSES		1
Credit Card/Auto	omatic Teller Fraud	1
DRUG/NARCOTIC O	FFENSES	1
Drug/Narcotic V	iolations	1
WEST VIRGINIA TOTAL	 -	169,692

		# of ARRESTS	Adult Arrests	Juvenile Arrests
Barbour Coun	ty			
Barbour Co SO				
Simple Assault		6	5	0
Destruction/Damage/Van	dalism of Property	1	1	0
Drug/Narcotic Violations		1	1	0
Bad Checks		2	2	0
Driving Under The Influer	nce	1	1	0
All Other Offenses		1	1	0
Barbour Co SO	TOTAL	12	11	0
Belington PD				
Driving Under The Influer	nce	2	2	0
Belington PD	TOTAL	2	2	0
DNR - 1 - Barbour				
Drunkenness		1	1	0
Liquor Law Violations		17	17	0
All Other Offenses		47	43	4
DNR - 1 - Barbour	TOTAL	65	61	4
Philippi PD				
Simple Assault		20	14	6
Burglary/Breaking & Ente	ring	6	5	1
Counterfeiting/Forgery		2	2	0
Destruction/Damage/Van	dalism of Property	2	2	0
False Pretenses/Swindle/	Confidence Game	3	3	0
Shoplifting		5	2	3
Theft From Building		10	10	0
Theft From Motor Vehicle	•	1	0	1
Motor Vehicle Theft		1	1	0
Drug/Narcotic Violations		9	7	2
Disorderly Conduct		3	0	3
Driving Under The Influer	ice	12	12	0
Drunkenness		2	2	0
Liquor Law Violations		25	16	9
All Other Offenses		8	8	0
Others		5	5	0
Philippi PD	TOTAL	114	89	25

2007

			# of ARRESTS	Adult Arrests	Juvenile Arrests
Philippi S	SP				
Forcible R	ape		1	1	0
Forcible S	odomy		1	1	0
Aggravate	ed Assault		18	18	0
Simple As	sault		21	20	1
Intimidatio	on		2	2	0
Kidnaping	/Abduction		1	1	0
Burglary/E	Breaking & Enteri	ng	2	2	0
Counterfe	iting/Forgery		1	1	0
		alism of Property	8	7	1
Shoplifting			1	1	0
	perty Offenses		1	1	0
	cotic Violations		6	6	0
-	nder The Influenc	e	22	22	0
Drunkenn			3	3	0
Liquor Lav	w Violations		18	8	10
Runaway			2	0	2
All Other Offenses		23	23	0	
Others			3	3	0
hilippi SP		TOTAL	134	120	14
Barbour	County	TOTAL	327	283	43

Berkeley County

		# of ARRESTS	Adult Arrests	Juvenile Arrests
Berkeley Co SO				
Negligent Manslaughter		1	0	1
Sexual Assault With An		5	5	0
Forcible Fondling	•	2	2	0
Aggravated Assault		38	33	5
Simple Assault		345	321	24
Intimidation		122	117	5
Kidnaping/Abduction		3	3	0
Robbery		12	11	1
Burglary/Breaking & En	tering	28	23	5
Counterfeiting/Forgery		13	13	0
Destruction/Damage/Va	indalism of Property	17	14	3
False Pretenses/Swindle	e/Confidence Game	6	6	0
Credit Card/Automatic T	Credit Card/Automatic Teller Fraud		2	0
Shoplifting	Shoplifting		13	1
Motor Vehicle Theft	Motor Vehicle Theft		2	2
Stolen Property Offense	es .	21	20	1
Drug/Narcotic Violations	3	79	70	9
Prostitution		1	1	0
Assisting or Promoting I	Prostitution	1	1	0
Pornography/Obscene I	Material	1	1	0
Weapon Law Violations		7	7	0
Bad Checks		3	3	0
Disorderly Conduct		7	6	1
Driving Under The Influe	ence	145	145	0
Drunkenness		1	1	0
All Other Offenses		389	384	5
Others		47	45	2
Berkeley Co SO	TOTAL	1,314	1,249	65
DNR - 2 - Berkeley				
Trespass of Real Prope	rty	2	2	0
All Other Offenses		108	107	1
DNR - 2 - Berkeley	TOTAL	110	109	1

		# of ARRESTS	Adult Arrests	Juvenile Arrests
Martinsburg PD				
Murder and Nonneglig	ent Manslaughter	1	1	0
Forcible Rape		1	1	0
Sexual Assault With A	n Object	2	2	0
Aggravated Assault	•	33	30	3
Simple Assault		212	182	30
Intimidation		10	10	0
Kidnaping/Abduction		2	2	0
Robbery		17	15	2
Burglary/Breaking & E	ntering	9	9	0
Counterfeiting/Forgery		14	14	0
Destruction/Damage/V		46	38	8
False Pretenses/Swind	dle/Confidence Game	13	13	0
Credit Card/Automatic	Teller Fraud	4	3	1
Shoplifting		324	270	54
Theft From Motor Veh	icle	2	1	1
Motor Vehicle Theft		5	3	2
Stolen Property Offens	ses	25	24	1
Drug/Narcotic Violation		326	304	22
Prostitution		1	1	0
Weapon Law Violation	IS	11	7	4
Bad Checks		3	3	0
Curfew/Loitering/Vagra	ancy Violations	19	5	14
Disorderly Conduct	·	227	214	13
Driving Under The Infl	uence	146	145	1
Drunkenness		583	582	1
Family Offenses (Nonv	violent)	2	2	0
Liquor Law Violations	·	192	186	6
Runaway		10	0	10
Trespass of Real Prop	perty	61	58	3
All Other Offenses	•	713	682	31
Others		59	56	3
Martinsburg PD	TOTAL	3,073	2,863	210

	# of ARRESTS	Adult Arrests	Juvenile Arrests
Martinsburg SP			
Murder and Nonnegligent Manslaughter	3	3	0
Forcible Rape	4	4	0
Forcible Sodomy	2	2	0
Forcible Fondling	3	3	0
Incest	1	1	0
Statutory Rape	4	4	0
Aggravated Assault	46	43	3
Simple Assault	199	183	14
Intimidation	65	62	3
Kidnaping/Abduction	4	4	0
Robbery	1	1	0
Arson	3	2	1
Burglary/Breaking & Entering	26	19	7
Counterfeiting/Forgery	48	48	0
Destruction/Damage/Vandalism of Property	16	15	1
False Pretenses/Swindle/Confidence Game	13	13	0
Credit Card/Automatic Teller Fraud	1	1	0
Impersonation	3	2	1
Shoplifting	8	7	1
Theft From Building	3	2	1
Theft From Motor Vehicle	2	1	1
Theft of Motor Vehicle Parts/Accessories	5	5	0
Motor Vehicle Theft	10	6	4
Stolen Property Offenses	13	13	0
Drug/Narcotic Violations	258	248	10
Drug Equipment Violations	1	1	0
Weapon Law Violations	9	9	0
Bad Checks	3	2	0
Disorderly Conduct	12	12	0
Driving Under The Influence	364	360	4
Drunkenness	31	30	1
Family Offenses (Nonviolent)	1	1	0
Liquor Law Violations	32	19	13
Trespass of Real Property	2	2	0
All Other Offenses	139	132	6
Others	35	33	1
fartinsburg SP TOTAL	1,370	1,293	72
tf Eastern Panhandle Dru			
Drug/Narcotic Violations	134	134	0
Weapon Law Violations	1	1	0
Eastern Panhandle Drug & VTOTAL	135	135	0
BERKELEY County TOTAL	6,002	5,649	348

		# of ARRESTS	Adult Arrests	Juvenile Arrests
Boone Co	unty			
Boone Co SO				
Aggravated Assault		6	6	0
Simple Assault		3	3	0
Intimidation		1	1	0
Burglary/Breaking & I	Entering	2	2	0
Motor Vehicle Theft		3	3	0
Driving Under The Inf	fluence	4	4	0
Liquor Law Violations	3	2	2	0
All Other Offenses		1	1	0
Others		1	1	0
Boone Co SO	TOTAL	23	23	0
Danville PD				
Driving Under The Int	fluence	1	1	0
Others		2	2	0
Danville PD	TOTAL	3	3	0
Danville SP				
Aggravated Assault		12	11	1
Simple Assault		53	50	3
Intimidation		5	3	2
Burglary/Breaking & I	Entering	8	7	1
Counterfeiting/Forger		4	4	0
	Vandalism of Property	6	4	2
	ndle/Confidence Game	3	3	0
Impersonation		3	3	0
Shoplifting		14	14	0
Theft From Motor Vel	hicle	3	3	0
Motor Vehicle Theft		3	2	1
Stolen Property Offer	nses	2	2	0
Drug/Narcotic Violation		36	35	1
Weapon Law Violatio		1	1	0
Disorderly Conduct		1	1	0
Driving Under The Inf	fluence	26	26	0
Drunkenness	indonioo	4	4	0
Family Offenses (Nor	nviolent)	1	1	0
Liquor Law Violations		6	5	1
Trespass of Real Pro		1	1	0
All Other Offenses	.F~J	21	20	1
Others		5	3	1
Danville SP	TOTAL	218	203	14
	. 3			• •

			# of ARRESTS	Adult Arrests	Juvenile Arrests
DNR - 5 - Bo	oone		<u> </u>		
Stolen Proper			1	1	0
Drug/Narcotic			3	3	0
Weapon Law			1	1	0
All Other Offer			44	41	1
DNR - 5 - Boone	e	TOTAL	49	46	1
Madison PD)				
Aggravated As	ssault		3	3	0
Simple Assau	lt		19	18	1
Intimidation			5	5	0
Kidnaping/Abo	duction		1	1	0
Burglary/Breal	king & Entering		1	1	0
Counterfeiting	ı/Forgery		1	1	0
Shoplifting			8	8	0
Theft From Bu	•		1	1	0
Motor Vehicle			1	1	0
Drug/Narcotic			8	8	0
Drug Equipme			2	2	0
Disorderly Co			3	3	0
	The Influence		3	3	0
Drunkenness			3	3	0
Liquor Law Vi			1	1	0
Trespass of R			1	1	0
All Other Offer	nses		10	8	2
Others			2	2	0
Madison PD		TOTAL	73	70	3
Whitesville					
Simple Assau	lt		4	4	0
Intimidation	-		1	1	0
Counterfeiting			2	2	0
Motor Vehicle			1 1	1	0
Stolen Proper			10	1	0
Drug/Narcotic			10	10 1	0
Drug Equipme Weapon Law			2	2	0
Disorderly Co			1	1	0
	The Influence		8	8	_
Driving Onder Drunkenness	The initiaence		2	2	0
Liquor Law Vi	olations		1	1	0
All Other Offer			12	11	1
Others	11303		7	7	0
Whitesville SP		TOTAL	53	52	1
	•				1
Boone	County	TOTAL	419	397	19

		# of ARRESTS	Adult Arrests	Juvenile Arrests
Braxton Co	ounty			
Braxton Co SO				
Aggravated Assault		8	8	0
Simple Assault		8	8	0
Intimidation		6	6	0
Burglary/Breaking &	Entering	6	6	0
Counterfeiting/Forge	ery	1	1	0
Destruction/Damage	e/Vandalism of Property	5	5	0
False Pretenses/Sw	rindle/Confidence Game	3	3	0
Shoplifting		1	1	0
Theft From Building		1	1	0
Drug/Narcotic Violat	tions	17	17	0
Weapon Law Violati	ons	2	2	0
Driving Under The I	nfluence	22	22	0
Drunkenness		8	8	0
Liquor Law Violation	ns	1	1	0
Trespass of Real Pr	operty	2	2	0
All Other Offenses		11	10	1
Others		9	9	0
Braxton Co SO	TOTAL	111	110	1
DNR - 3 - Braxto	n			
All Other Offenses		79	74	5
DNR - 3 - Braxton	TOTAL	79	74	5

			# of ARRESTS	Adult Arrests	Juvenile Arrests
Sutton S	Р		-		
Forcible F	Rape		1	1	0
Forcible S	Sodomy		1	1	0
Forcible F	ondling		1	1	0
Aggravate	ed Assault		17	16	1
Simple As	ssault		27	27	0
Intimidation	on		4	4	0
Kidnaping	/Abduction		2	2	0
Burglary/E	Breaking & Enteri	ng	3	3	0
Counterfe	iting/Forgery		1	1	0
Destruction	on/Damage/Vand	alism of Property	7	7	0
False Pre	tenses/Swindle/C	onfidence Game	4	4	0
Shoplifting	g		2	2	0
Theft From	m Building		2	1	1
Motor Vel	nicle Theft		3	3	0
Drug/Nard	cotic Violations		58	57	1
Weapon L	_aw Violations		2	2	0
Disorderly	/ Conduct		7	7	0
Driving U	nder The Influenc	e	58	58	0
Drunkenn	ess		4	4	0
Liquor La	w Violations		6	6	0
Trespass	of Real Property		2	2	0
All Other	Offenses		27	27	0
Others			4	4	0
Sutton SP		TOTAL	243	240	3
Braxton	County	TOTAL	433	424	9
Brooke	Count	у			
Bethany	PD				
Drug/Naro	cotic Violations		1	1	0
Bethany PD		TOTAL	1	1	0

		# of ARRESTS	Adult Arrests	Juvenile Arrests
Brooke Co SO				
Forcible Rape		1	1	0
Forcible Fondling		2	2	0
Statutory Rape		1	1	0
Aggravated Assault		13	12	1
Simple Assault		36	36	0
Intimidation		7	7	0
Burglary/Breaking & Er	ntering	1	1	0
Counterfeiting/Forgery		3	3	0
Destruction/Damage/V	andalism of Property	3	3	0
False Pretenses/Swind	lle/Confidence Game	1	1	0
Purse-snatching		1	1	0
Shoplifting		1	1	0
Theft From Building		1	1	0
Theft of Motor Vehicle	Parts/Accessories	1	1	0
Drug/Narcotic Violation	ns	15	15	0
Drug Equipment Violat	ions	1	1	0
Weapon Law Violations	S	1	1	0
Bad Checks		1	1	0
Disorderly Conduct		3	3	0
Driving Under The Influ	uence	34	34	0
Drunkenness		1	1	0
Liquor Law Violations		4	2	2
Trespass of Real Prop	erty	1	1	0
All Other Offenses		37	37	0
Others		7	7	0
Brooke Co SO	TOTAL	177	174	3
DNR - 1 - Brooke				
All Other Offenses		61	53	5
DNR - 1 - Brooke	TOTAL	61	53	5
Follansbee PD				
Simple Assault		11	11	0
Intimidation		3	3	0
Arson		1	1	0
Burglary/Breaking & Er	ntering	1	1	0
Counterfeiting/Forgery		2	2	0
Destruction/Damage/V	andalism of Property	3	3	0
False Pretenses/Swind	lle/Confidence Game	1	1	0
Stolen Property Offens	es	1	1	0
Drug/Narcotic Violation	ns	1	1	0
Disorderly Conduct		2	2	0
Driving Under The Influ	uence	13	13	0
Others		2	2	0
Follansbee PD	TOTAL	41	41	0

			# of ARRESTS	Adult Arrests	Juvenile Arrests
Wellsburg	ı SP				
Forcible Rape			1	1	0
	ault With An Ob	piect	3	3	0
Aggravated		.,	3	2	1
Simple Ass			2	2	0
· · · · · · · · · · · · · · · · · · ·	eaking & Enteri	ng	11	3	8
Counterfeit			3	3	0
False Prete	enses/Swindle/C	Confidence Game	1	1	0
Drug/Narco	tic Violations		12	12	0
Pornograph	ny/Obscene Ma	terial	1	1	0
Disorderly (Conduct		1	1	0
Driving Und	der The Influenc	ce	6	6	0
-	enses (Nonviole	nt)	2	2	0
All Other O	ffenses		6	6	0
Others			3	3	0
Wellsburg SF		TOTAL	55	46	9
Brooke	County	TOTAL	335	315	17
Cabell	Count	:y			
Barbours	ville PD				
Forcible Fo	ndling		1	1	0
Aggravated	l Assault		3	2	1
Simple Ass	ault		13	10	3
Intimidation	1		1	1	0
Robbery			1	1	0
Burglary/Br	eaking & Enteri	ng	2	1	1
Counterfeit	ing/Forgery		4	4	0
	-	alism of Property	1	1	0
	I/Automatic Tell	er Fraud	1	1	0
Impersonat	ion		1	1	0
Shoplifting			327	271	56
Theft From			2	2	0
	Motor Vehicle		4	4	0
	perty Offenses		6	6	0
	Drug/Narcotic Violations		19	19	0
Drug Equipment Violations		1	1	0	
=	Weapon Law Violations		3	3	0
Disorderly (2	1	1
	der The Influenc	е	33	33	0
Drunkenne			7	7	0
All Other O	nenses		47 2	47 2	0
Others Barboursville	PD	TOTAL	481	419	0 62

		# of ARRESTS	Adult Arrests	Juvenile Arrests
Cabell CO SO			-	
Aggravated Assault		6	5	1
Simple Assault		103	84	19
Intimidation		1	1	0
Robbery		2	2	0
Burglary/Breaking & Enterin	g	7	6	1
Counterfeiting/Forgery		3	3	0
Destruction/Damage/Vanda	lism of Property	8	6	2
False Pretenses/Swindle/Co	onfidence Game	1	1	0
Credit Card/Automatic Telle	r Fraud	1	1	0
Shoplifting		33	33	0
Theft From Motor Vehicle		1	1	0
Motor Vehicle Theft		2	2	0
Stolen Property Offenses		13	13	0
Drug/Narcotic Violations		122	101	21
Weapon Law Violations		7	6	1
Disorderly Conduct		14	11	3
Driving Under The Influence		42	41	1
Drunkenness		72	70	2
Liquor Law Violations		15	15	0
Runaway		3	0	3
Trespass of Real Property		6	6	0
All Other Offenses		1,134	1,093	41
Others		10	10	0
Cabell CO SO	TOTAL	1,606	1,511	95
DNR - 5 - Cabell				
All Other Offenses		35	32	1
DNR - 5 - Cabell	TOTAL	35	32	1
FIRE MARSHAL - Cab	ell			
Arson		2	2	0
FIRE MARSHAL - Cabell	TOTAL	2	2	0

		# of ARRESTS	Adult Arrests	Juvenile Arrests
Huntington PD				
Murder and Nonneglige	nt Manslaughter	6	6	0
Forcible Rape	· ·	5	5	0
Forcible Fondling		1	1	0
Aggravated Assault		29	25	4
Simple Assault		199	177	22
Robbery		33	32	1
Arson		3	3	0
Burglary/Breaking & En	tering	83	76	7
Counterfeiting/Forgery		11	11	0
Destruction/Damage/Va	indalism of Property	9	6	3
False Pretenses/Swindl		6	6	0
Shoplifting		22	11	11
Motor Vehicle Theft		38	32	6
Stolen Property Offense	es	10	8	2
Drug/Narcotic Violations	5	196	176	20
Drug Equipment Violation	ons	1	1	0
Prostitution		50	50	0
Weapon Law Violations		19	17	2
Bad Checks		15	15	0
Disorderly Conduct		263	259	4
Driving Under The Influe	ence	261	260	0
Drunkenness		131	127	3
Liquor Law Violations		175	172	2
Trespass of Real Prope	rty	67	64	3
All Other Offenses		576	549	26
Others		40	32	8
untington PD	TOTAL	2,249	2,121	124

	# of ARRESTS	Adult Arrests	Juvenile Arrests
Huntington SP	<u> </u>		L
Murder and Nonnegligent Manslaughter	2	2	0
Forcible Fondling	3	3	0
Statutory Rape	1	1	0
Aggravated Assault	6	5	1
Simple Assault	81	68	13
Intimidation	7	7	0
Burglary/Breaking & Entering	7	7	0
Counterfeiting/Forgery	3	3	0
Destruction/Damage/Vandalism of Property	11	7	4
False Pretenses/Swindle/Confidence Game	1	1	0
Shoplifting	250	223	27
Theft From Motor Vehicle	1	1	0
Theft of Motor Vehicle Parts/Accessories	1	1	0
Motor Vehicle Theft	3	3	0
Stolen Property Offenses	3	3	0
Drug/Narcotic Violations	97	94	3
Assisting or Promoting Prostitution	1	1	0
Weapon Law Violations	5	3	2
Disorderly Conduct	10	10	0
Driving Under The Influence	67	67	0
Drunkenness	14	14	0
Liquor Law Violations	54	47	7
Runaway	1	0	1
Trespass of Real Property	8	8	0
All Other Offenses	94	88	6
Others	12	12	0
luntington SP TOTAL	743	679	64

	# of ARRESTS	Adult Arrests	Juvenile Arrests
Marshall Univ Police			
Aggravated Assault	1	1	0
Simple Assault	9	9	0
Arson	1	1	0
Burglary/Breaking & Entering	6	6	0
Counterfeiting/Forgery	2	2	0
False Pretenses/Swindle/Confidence Game	3	3	0
Theft From Building	7	6	1
Theft From Motor Vehicle	1	0	1
Stolen Property Offenses	13	12	1
Drug/Narcotic Violations	37	37	0
Weapon Law Violations	6	6	0
Disorderly Conduct	9	9	0
Driving Under The Influence	10	10	0
Drunkenness	12	12	0
Liquor Law Violations	127	126	1
All Other Offenses	6	6	0
Others	1	1	0
Marshall Univ Police TOTAL	251	247	4
Milton PD			
Aggravated Assault	1	1	0
Simple Assault	7	7	0
Burglary/Breaking & Entering	1	1	0
Counterfeiting/Forgery	1	1	0
Shoplifting	1	1	0
Motor Vehicle Theft	1	1	0
Drug/Narcotic Violations	14	14	0
Drug Equipment Violations	4	4	0
Weapon Law Violations	1	1	0
Driving Under The Influence	17	17	0
All Other Offenses	1	1	0
Milton PD TOTAL	49	49	0
tf Huntington Drug & Vio			
Counterfeiting/Forgery	2	2	0
Drug/Narcotic Violations	- 19	19	0
Weapon Law Violations	1	1	0
All Other Offenses	6	6	0
tf Huntington Drug & Vio CrimTOTAL	28	28	0
CABELL County TOTAL	5,444	5,088	350
•	*	•	
Calhoun County			

		# of ARRESTS	Adult Arrests	Juvenile Arrests
DNR - 6 - Calhoun		_	_	
All Other Offenses		11	11	0
DNR - 6 - Calhoun	TOTAL	11	11	0
Grantsville SP				
Forcible Sodomy		1	1	0
Aggravated Assault		2	2	0
Simple Assault		14	11	3
Arson		1	0	1
Burglary/Breaking & Entering		1	1	0
Destruction/Damage/Vandalis	m of Property	2	2	0
Motor Vehicle Theft		1	0	1
Drug/Narcotic Violations		10	10	0
Weapon Law Violations		1	1	0
Disorderly Conduct		2	2	0
Driving Under The Influence		9	9	0
All Other Offenses		7	6	1
Others		1	1	0
Grantsville SP	TOTAL	52	46	6
Calhoun County	TOTAL	63	57	6
Clay County				
Clay SP				
Forcible Rape		1	1	0
Aggravated Assault		2	1	1
Simple Assault		20	19	0
Intimidation		3	3	0
Burglary/Breaking & Entering		2	0	2
Counterfeiting/Forgery		1	1	0
Motor Vehicle Theft		3	3	0
Drug/Narcotic Violations		20	20	0
Drug Equipment Violations		2	2	0
Weapon Law Violations		2	2	0
Driving Under The Influence		16	16	0
Drunkenness		2	2	0
Trespass of Real Property		2	2	0
All Other Offenses		8	7	1
Clay SP	TOTAL	84	79	4
DNR - 3 - Clay				
All Other Offenses		60	58	2
DNR - 3 - Clay	TOTAL	60	58	2
Clay County	TOTAL	144	137	6

		# of ARRESTS	Adult Arrests	Juvenile Arrests
Doddridge Count	У			
DNR - 6 - Doddridge				
All Other Offenses		14	13	1
DNR - 6 - Doddridge	TOTAL	14	13	1
West Union PD				
Simple Assault		4	4	0
Destruction/Damage/Vand	alism of Property	1	1	0
Theft From Building		1	1	0
Drug/Narcotic Violations		1	1	0
Others		1	1	0
West Union PD	TOTAL	8	8	0
West Union SP				
Sexual Assault With An Ob	oject	1	1	0
Aggravated Assault		5	5	0
Simple Assault		8	8	0
Intimidation		2	1	1
Destruction/Damage/Vand	alism of Property	2	2	0
False Pretenses/Swindle/C	Confidence Game	1	1	0
Theft From Building		1	1	0
Drug/Narcotic Violations		4	4	0
Weapon Law Violations		1	0	1
Driving Under The Influence	e	8	8	0
Drunkenness		2	2	0
Trespass of Real Property		2	2	0
All Other Offenses		8	7	1
West Union SP	TOTAL	45	42	3
Doddridge County	TOTAL	67	63	4
Fayette Count	y			
Ansted PD				
Forcible Fondling		1	1	0
Ansted PD	TOTAL	1	1	0
DNR - 4 - Fayette				
All Other Offenses		103	96	4
DNR - 4 - Fayette	TOTAL	103	96	4

		# of ARRESTS	Adult Arrests	Juvenile Arrests
Fayette Co SO				L
Murder and Nonnegligen	Manslaughter	1	1	0
Forcible Rape		2	2	0
Aggravated Assault		24	24	0
Simple Assault		67	67	0
Intimidation		20	20	0
Burglary/Breaking & Ente	ring	2	2	0
Counterfeiting/Forgery		1	1	0
Destruction/Damage/Van	dalism of Property	2	2	0
False Pretenses/Swindle		1	1	0
Motor Vehicle Theft		1	1	0
Stolen Property Offenses		4	4	0
Drug/Narcotic Violations		8	8	0
Assisting or Promoting Promoting	rostitution	1	1	0
Weapon Law Violations		2	2	0
Disorderly Conduct		1	1	0
Driving Under The Influer	nce	5	5	0
Trespass of Real Propert	у	1	1	0
All Other Offenses		4	4	0
Others		1	1	0
Fayette Co SO	TOTAL	148	148	0
Fayetteville PD				
Simple Assault		1	1	0
Robbery		1	1	0
False Pretenses/Swindle	Confidence Game	1	1	0
Shoplifting		9	9	0
Theft From Building		3	3	0
Disorderly Conduct		1	1	0
Driving Under The Influer	nce	1	1	0
Drunkenness		1	1	0
All Other Offenses		2	2	0
Fayetteville PD	TOTAL	20	20	0
Gauley Bridge PD				
Simple Assault		1	1	0
Gauley Bridge PD	TOTAL	1	1	0

		# of ARRESTS	Adult Arrests	Juvenile Arrests
Gauley Bridge SP				
Simple Assault		5	5	0
Intimidation		1	1	0
Burglary/Breaking & En	tering	1	1	0
Counterfeiting/Forgery		2	2	0
Destruction/Damage/Va	indalism of Property	2	2	0
Drug/Narcotic Violations	3	4	4	0
Driving Under The Influence	ence	5	5	0
Drunkenness		3	3	0
Liquor Law Violations		10	10	0
All Other Offenses		4	4	0
Others		2	2	0
Gauley Bridge SP	TOTAL	39	39	0
Montgomery PD				
Aggravated Assault		1	1	0
Simple Assault		13	12	1
Intimidation		1	1	0
Arson		2	2	0
Destruction/Damage/Va	andalism of Property	2	2	0
Shoplifting		9	9	0
Drug/Narcotic Violations	3	1	1	0
Drug Equipment Violation	ons	6	6	0
Weapon Law Violations		5	5	0
Curfew/Loitering/Vagrar	ncy Violations	3	3	0
Disorderly Conduct		58	58	0
Driving Under The Influence	ence	9	9	0
Drunkenness		20	20	0
Liquor Law Violations		9	9	0
Trespass of Real Prope	rty	3	3	0
All Other Offenses		5	5	0
Others		3	3	0
Montgomery PD	TOTAL	150	149	1

			# of ARRESTS	Adult Arrests	Juvenile Arrests
Oak Hill S	SP		_		
Forcible Fo	ondling		1	1	0
Aggravate	-		2	2	0
Simple As	sault		16	16	0
Intimidation			5	5	0
Burglary/B	reaking & Enteri	ng	3	3	0
	ting/Forgery		1	1	0
Destruction	n/Damage/Vanda	alism of Property	2	2	0
False Pret	enses/Swindle/C	onfidence Game	5	5	0
Credit Car	d/Automatic Telle	er Fraud	1	1	0
Motor Veh	icle Theft		1	1	0
Drug/Narc	otic Violations		3	3	0
Disorderly	Conduct		2	2	0
Driving Un	der The Influenc	е	18	18	0
All Other C	Offenses		18	18	0
Others			4	3	0
ak Hill SP		TOTAL	82	81	0
Turnpike	- Fayette				
	otic Violations		7	7	0
-	der The Influenc	e	3	3	0
urnpike - F	ayette	TOTAL	10	10	0
WVU Tec	h-Security				
Destruction	n/Damage/Vanda	alism of Property	1	1	0
Theft From			2	2	0
Motor Veh	-		1	1	0
Drug/Narc	otic Violations		2	2	0
	aw Violations		1	1	0
Disorderly	Conduct		1	1	0
Driving Un	der The Influenc	e	1	1	0
VVU Tech-S		TOTAL	9	9	0
ayette	County	TOTAL	563	554	5
Silmer	Count	у			
DNR - 6 -	Gilmer				
All Other C			15	13	2
DNR - 6 - Gilmer		TOTAL	15	13	2

			# of ARRESTS	Adult Arrests	Juvenile Arrests
Gilmer	Co SO				
Simple			1	1	0
=	Under The Influenc	e	8	8	0
	aw Violations		1	1	0
•	r Offenses		14	14	0
Gilmer Co	so	TOTAL	24	24	0
Glenvill	e PD				
Simple	Assault		12	12	0
Intimida			1	1	0
Burglary	//Breaking & Enteri	ng	1	1	0
	tion/Damage/Vanda		1	1	0
Shoplifti	ng		7	7	0
Theft Fr	om Building		1	1	0
Drug/Na	arcotic Violations		1	1	0
Disorde	rly Conduct		1	1	0
Driving	Under The Influenc	е	19	19	0
Drunker	nness		2	2	0
Liquor L	aw Violations		3	3	0
All Othe	r Offenses		3	1	2
Glenville F	סי	TOTAL	52	50	2
Glenvill	e SP				
Forcible	Fondling		1	1	0
Aggrava	ated Assault		3	3	0
Simple /	Assault		5	5	0
Intimida	tion		5	5	0
Burglary	//Breaking & Enteri	ng	1	1	0
	feiting/Forgery		2	2	0
Destruc	tion/Damage/Vanda	alism of Property	7	7	0
Credit C	ard/Automatic Telle	er Fraud	1	1	0
Shoplifti			3	3	0
	ehicle Theft		1	1	0
	Property Offenses		1	1	0
-	arcotic Violations		15	15	0
' - '	Law Violations		1	0	1
	Under The Influenc	е	12	12	0
	aw Violations		11	11	0
Runaway			1	0	1
Trespass of Real Property			2	2	0
	r Offenses		8	8	0
Others			3	3	0
Glenville S	SP	TOTAL	83	81	2
Gilmer	County	TOTAL	174	168	6

		# of ARRESTS	Adult Arrests	Juvenile Arrests
Grant Co	unty			
DNR - 2 - Grant	arrey			
		41	40	•
All Other Offenses			40	1
DNR - 2 - Grant	TOTAL	41	40	1
Grant Co SO				
Forcible Rape		1	1	0
Forcible Fondling		1	1	0
Statutory Rape		1	1	0
Aggravated Assault		6	6	0
Simple Assault		23	22	1
Intimidation		1	1	0
Kidnaping/Abduction		1	1	0
Robbery		2	2	0
Counterfeiting/Forgery		1	1	0
Destruction/Damage/Vandalism of Property		4	4	0
False Pretenses/Swin	dle/Confidence Game	3	3	0
Impersonation		2	2	0
Shoplifting		4	4	0
Theft From Building		1	0	1
Motor Vehicle Theft		1	1	0
Drug/Narcotic Violatio	ons	10	9	1
Drug Equipment Viola	ations	1	1	0
Driving Under The Influence		25	24	1
Liquor Law Violations		1	1	0
Trespass of Real Property		1	1	0
All Other Offenses		11	11	0
Others		1	1	0
Grant Co SO	TOTAL	102	98	4

			# of ARRESTS	Adult Arrests	Juvenile Arrests
Petersb	urg SP				
	ted Assault		3	3	0
Simple Assault			12	12	0
Intimidat			7	7	0
Burglary	/Breaking & Enteri	ng	2	2	0
	feiting/Forgery		3	3	0
False Pr	etenses/Swindle/C	onfidence Game	1	1	0
Motor Ve	ehicle Theft		1	1	0
Drug/Narcotic Violations			22	22	0
Weapon	Law Violations		2	1	1
Driving U	Jnder The Influenc	е	8	8	0
	Offenses (Nonvioler	nt)	4	4	0
-	s of Real Property		1	1	0
	r Offenses		10	10	0
Others			6	6	0
Petersburg	j SP	TOTAL	82	81	1
Grant	County	TOTAL	225	219	6
Greenb	rier Count	v			
	- Greenbrier				
	rcotic Violations		3	3	0
_	r Offenses		71	64	5
DNR - 4 - G		TOTAL	74	67	5
Greenbr	rier Co SO				
	ted Assault		3	3	0
Simple A			20	20	0
Intimidat			2	2	0
Arson			1	1	0
	/Breaking & Entering	าต	1	1	0
	feiting/Forgery	.9	1	1	0
	ion/Damage/Vanda	alism of Property	1	1	0
Shopliftir		anom or reporty	4	4	0
	om Motor Vehicle		2	2	0
	ehicle Theft		_ 1	_ 1	0
Drug/Narcotic Violations		11	10	1	
Weapon Law Violations		2	2	0	
=			1	1	0
Disorderly Conduct Driving Under The Influence		28	28	0	
Drunkenness		1	1	0	
Trespass of Real Property		1	1	0	
	r Offenses		2	2	0
Others	2/10/1000		_ 1	_ 1	0
Greenbrier	Co SO	TOTAL	83	82	1

		# of ARRESTS	Adult Arrests	Juvenile Arrests
Lewisburg PD				
Simple Assault		2	2	0
Burglary/Breaking & E	nterina	_ 1	1	0
Shoplifting	ntoning	1	1	0
Disorderly Conduct		2	2	0
Driving Under The Influ	uence	36	36	0
All Other Offenses		2	2	0
Lewisburg PD	TOTAL	44	44	0
Lewisburg SP				
Forcible Fondling		2	2	0
Aggravated Assault		5	5	0
Simple Assault		10	10	0
Intimidation		4	4	0
Burglary/Breaking & Er	ntering	5	4	1
Destruction/Damage/V	andalism of Property	3	3	0
False Pretenses/Swind	dle/Confidence Game	1	1	0
Shoplifting		2	2	0
Theft From Motor Vehi	icle	2	2	0
Motor Vehicle Theft		2	2	0
Stolen Property Offens		1	1	0
Drug/Narcotic Violation		21	20	1
Weapon Law Violations		2	2	0
Driving Under The Influence		27 3	27	0
	Drunkenness		3	0
Liquor Law Violations		3 1	3	0
Runaway	ort.	1	0 1	1
Trespass of Real Prop All Other Offenses	епу	11	10	0
Others		4	4	1 0
	TOTAL	•	-	-
Lewisburg SP	TOTAL	110	106	4
Rainelle SP		_		
Aggravated Assault		1	1	0
Simple Assault		2	2	0
Burglary/Breaking & E		4 2	2	2
Counterfeiting/Forgery		1	2 1	0
False Pretenses/Swindle/Confidence Game		3	3	0
Shoplifting That From Ruilding		1	1	0
Theft From Building Motor Vehicle Theft		2	0	2
Driving Under The Influence		5	5	0
Liquor Law Violations		4	4	0
All Other Offenses		1	1	0
Others		2	2	0
Rainelle SP	TOTAL	28	<u>-</u> 24	4

		# of ARRESTS	Adult Arrests	Juvenile Arrests
Ronceverte PD		_		
Aggravated Assault		1	1	0
Simple Assault		11	11	0
Intimidation		2	2	0
Burglary/Breaking & Entering	9	6	6	0
Destruction/Damage/Vandali	ism of Property	3	3	0
Theft From Building		2	2	0
Drug/Narcotic Violations		3	3	0
Driving Under The Influence		21	21	0
All Other Offenses		6	6	0
Others		2	2	0
Ronceverte PD	TOTAL	57	57	0
tf Greenbrier Co Drug	1			
Drug/Narcotic Violations	<u> </u>	31	31	0
tf Greenbrier Co Drug	TOTAL	31	31	0
White Sulphur Springs	s PI			
Simple Assault		6	6	0
Intimidation		1	1	0
Theft From Motor Vehicle		1	1	0
Drug/Narcotic Violations		1	1	0
Disorderly Conduct		2	2	0
Driving Under The Influence		41	41	0
All Other Offenses		3	3	0
White Sulphur Springs PD	TOTAL	55	55	0
Greenbrier County	TOTAL	482	466	14
Hampshire County	,			
Capon Bridge PD				
Simple Assault		1	1	0
Shoplifting		1	1	0
Driving Under The Influence		1	1	0
All Other Offenses		1	1	0
Capon Bridge PD TOTAL		4	4	0
DNR - 2 - Hampshire				
All Other Offenses		92	89	2
DNR - 2 - Hampshire	TOTAL	92	89	2

		# of ARRESTS	Adult Arrests	Juvenile Arrests
Hampshire Co SO				
Aggravated Assault		10	10	0
Simple Assault		53	52	1
Intimidation		15	15	0
Arson		4	3	1
Burglary/Breaking & Ente	ering	16	16	0
Counterfeiting/Forgery		6	6	0
Destruction/Damage/Var	ndalism of Property	6	5	1
False Pretenses/Swindle	/Confidence Game	5	5	0
Impersonation		1	1	0
Shoplifting		3	3	0
Theft From Building		4	4	0
Theft of Motor Vehicle Pa	arts/Accessories	13	13	0
Stolen Property Offenses	3	3	3	0
Drug/Narcotic Violations		71	70	1
Pornography/Obscene M	laterial	1	1	0
Weapon Law Violations		2	2	0
Driving Under The Influer	nce	55	55	0
Drunkenness		2	2	0
Liquor Law Violations		4	4	0
All Other Offenses		27	27	0
Others		2	2	0
Hampshire Co SO	TOTAL	303	299	4
Romney PD				
Aggravated Assault		4	4	0
Simple Assault		10	10	0
Burglary/Breaking & Ente	ering	3	3	0
Counterfeiting/Forgery		2	2	0
Destruction/Damage/Var	ndalism of Property	3	2	1
Shoplifting		2	2	0
Theft From Building		1	1	0
Drug/Narcotic Violations		11	11	0
Disorderly Conduct		1	1	0
Driving Under The Influence		2	2	0
Drunkenness		6	6	0
Liquor Law Violations		3	2	1
All Other Offenses		1	1	0
Others		2	2	0
Romney PD	TOTAL	51	49	2

		# of ARRESTS	Adult Arrests	Juvenile Arrests
Romney SP				
Sexual Assault With An O	 biect	2	2	0
Forcible Fondling	-,	4	3	0
Aggravated Assault		5	5	0
Simple Assault		60	60	0
Intimidation		28	26	2
Burglary/Breaking & Enter	ing	5	4	1
Counterfeiting/Forgery	· ·	6	6	0
Destruction/Damage/Vand	dalism of Property	11	10	0
False Pretenses/Swindle/0		8	8	0
Theft From Motor Vehicle		3	3	0
Motor Vehicle Theft		3	3	0
Stolen Property Offenses		5	5	0
Drug/Narcotic Violations		59	56	2
Drug Equipment Violations	3	2	1	1
Weapon Law Violations		5	5	0
Driving Under The Influen	ce	35	35	0
Drunkenness		8	8	0
Family Offenses (Nonviole	ent)	3	3	0
Liquor Law Violations	·	12	9	3
Trespass of Real Property	1	1	1	0
All Other Offenses		39	38	1
Others		10	10	0
Romney SP	TOTAL	314	301	10
Hampshire County	TOTAL	764	742	18
Hancock Coun	ty			
Chester PD				
Aggravated Assault		1	1	0
Simple Assault		7	7	0
Destruction/Damage/Vand	dalism of Property	1	1	0
Stolen Property Offenses		1	1	0
Disorderly Conduct		1	1	0
Driving Under The Influen	ce	21	21	0
Drunkenness		2	2	0
All Other Offenses		8	8	0
Chester PD	TOTAL	42	42	0
DNR - 1 - Hancock				
All Other Offenses		20	20	0
DNR - 1 - Hancock	TOTAL	20	20	0

		# of ARRESTS	Adult Arrests	Juvenile Arrests
Hancock Co SO		<u> </u>		
Aggravated Assault		2	2	0
Simple Assault		19	18	1
Purse-snatching		1	1	0
Drug/Narcotic Violations		5	5	0
Disorderly Conduct		5	5	0
Driving Under The Influence		65	65	0
Drunkenness		3	3	0
Liquor Law Violations		7	7	0
Trespass of Real Property		2	2	0
All Other Offenses		6	6	0
Others		1	1	0
Hancock Co SO	TOTAL	116	115	1
New Cumberland PD				
Simple Assault		1	1	0
Driving Under The Influence		6	6	0
New Cumberland PD	TOTAL	7	7	0
New Cumberland SP				
Aggravated Assault		1	1	0
Counterfeiting/Forgery		1	1	0
Destruction/Damage/Vandali	sm of Property	2	2	0
Drug/Narcotic Violations		1	1	0
Weapon Law Violations		1	1	0
Driving Under The Influence		97	96	1
Family Offenses (Nonviolent))	3	3	0
All Other Offenses		14	14	0
Others		1	1	0
New Cumberland SP	TOTAL	121	120	1
tf Hancock-Brooke D	rug			
Drug/Narcotic Violations		12	12	0
tf Hancock-Brooke Drug	TOTAL	12	12	0

	# of ARRESTS	Adult Arrests	Juvenile Arrests
Weirton PD			L
Forcible Rape	1	1	0
Statutory Rape	2	1	1
Aggravated Assault	9	7	2
Simple Assault	71	65	5
Intimidation	5	5	0
Robbery	2	2	0
Burglary/Breaking & Entering	5	4	1
Counterfeiting/Forgery	9	9	0
Destruction/Damage/Vandalism of Property	10	9	1
Credit Card/Automatic Teller Fraud	5	5	0
Shoplifting	27	13	12
Theft From Building	5	5	0
Theft From Motor Vehicle	3	3	0
Motor Vehicle Theft	1	1	0
Stolen Property Offenses	9	7	2
Drug/Narcotic Violations	81	77	4
Weapon Law Violations	8	7	1
Bad Checks	9	9	0
Disorderly Conduct	70	68	2
Driving Under The Influence	54	54	0
Drunkenness	55	54	1
Family Offenses (Nonviolent)	3	1	2
Liquor Law Violations	31	20	11
Runaway	3	0	3
Trespass of Real Property	9	7	2
All Other Offenses	70	67	3
Others	10	10	0
Weirton PD TOTAL	567	511	53
Hancock County TOTAL	885	827	55
Hardy County			
DNR - 2 - Hardy			
Drug/Narcotic Violations	1	1	0
All Other Offenses	45	43	2
DNR - 2 - Hardy TOTAL	46	44	2

	# of ARRESTS	Adult Arrests	Juvenile Arrests
Hardy Co SO			
Statutory Rape	4	3	1
Aggravated Assault	7	6	1
Simple Assault	21	21	0
Intimidation	4	4	0
Burglary/Breaking & Entering	2	2	0
Destruction/Damage/Vandalism of Property	4	4	0
Theft From Motor Vehicle	33	33	0
Drug/Narcotic Violations	2	2	0
Weapon Law Violations	1	1	0
Driving Under The Influence	17	17	0
Family Offenses (Nonviolent)	2	2	0
Liquor Law Violations	1	1	0
Trespass of Real Property	1	1	0
All Other Offenses	6	6	0
Others	8	8	0
ardy Co SO TOTAL	113	111	2
Moorefield PD			
Aggravated Assault	10	9	1
Simple Assault	16	16	0
Intimidation	6	6	0
Burglary/Breaking & Entering	4	4	0
Counterfeiting/Forgery	3	3	0
Destruction/Damage/Vandalism of Property	2	1	1
False Pretenses/Swindle/Confidence Game	1	1	0
Impersonation	3	3	0
Shoplifting	1	1	0
Theft From Building	6	6	0
Theft From Motor Vehicle	1	1	0
Motor Vehicle Theft	1	1	0
Stolen Property Offenses	4	4	0
Drug/Narcotic Violations	4	4	0
Driving Under The Influence	41	41	0
Drunkenness	1	1	0
All Other Offenses	4	4	0
Others	4	4	0
loorefield PD TOTAL	112	110	2

	# of ARRESTS	Adult Arrests	Juvenile Arrests
Moorefield SP			
Forcible Fondling	2	2	0
Aggravated Assault	2	2	0
Simple Assault	24	23	1
Intimidation	2	2	0
Burglary/Breaking & Entering	2	2	0
Counterfeiting/Forgery	1	1	0
Destruction/Damage/Vandalism of Property	y 1	1	0
False Pretenses/Swindle/Confidence Game	e 1	1	0
Shoplifting	1	1	0
Motor Vehicle Theft	1	1	0
Drug/Narcotic Violations	12	11	1
Weapon Law Violations	2	2	0
Driving Under The Influence	15	15	0
Drunkenness	2	2	0
Family Offenses (Nonviolent)	4	4	0
Liquor Law Violations	1	1	0
All Other Offenses	22	21	1
Others	1	1	0
loorefield SP TOTAL	96	93	3
Wardensville PD			
Simple Assault	2	2	0
Intimidation	1	1	0
Shoplifting	1	1	0
Driving Under The Influence	2	2	0
/ardensville PD TOTAL	6	6	0
lardy County TOTAL	373	364	9

		# of ARRESTS	Adult Arrests	Juvenile Arrests
Bridgeport PD				
Forcible Fondling		1	0	1
Statutory Rape		1	1	0
Aggravated Assault		5	3	2
Simple Assault		43	27	16
Intimidation		2	2	0
Arson		2	1	1
Burglary/Breaking & E	ntering	8	3	5
Counterfeiting/Forgery	1	3	3	0
Destruction/Damage/\	andalism of Property	18	7	11
Extortion/Blackmail		1	1	0
False Pretenses/Swind	dle/Confidence Game	5	5	0
Credit Card/Automatic	Teller Fraud	2	2	0
Shoplifting		84	58	26
Theft From Building		2	2	0
Theft From Motor Veh	icle	4	1	3
Theft of Motor Vehicle	Parts/Accessories	2	0	2
Motor Vehicle Theft		2	2	0
Stolen Property Offens	ses	1	1	0
Drug/Narcotic Violation	ns	28	27	1
Disorderly Conduct		5	5	0
Driving Under The Infl	uence	36	36	0
Drunkenness		2	2	0
Liquor Law Violations		6	5	1
All Other Offenses		106	105	1
Others		19	16	3
ridgeport PD	TOTAL	388	315	73

	# of ARRESTS	Adult Arrests	Juvenile Arrests
Bridgeport SP	_		
Murder and Nonnegligent Manslaughter	1	1	0
Forcible Rape	2	2	0
Sexual Assault With An Object	3	3	0
Forcible Fondling	1	1	0
Aggravated Assault	12	12	0
Simple Assault	52	46	6
Intimidation	7	7	0
Burglary/Breaking & Entering	5	4	1
Counterfeiting/Forgery	2	2	0
Destruction/Damage/Vandalism of Property	18	16	2
False Pretenses/Swindle/Confidence Game	1	1	0
Motor Vehicle Theft	3	0	3
Stolen Property Offenses	1	1	0
Drug/Narcotic Violations	33	32	1
Weapon Law Violations	4	4	0
Driving Under The Influence	46	45	1
Drunkenness	1	1	0
Family Offenses (Nonviolent)	9	9	0
Liquor Law Violations	1	0	1
Runaway	4	0	4
Trespass of Real Property	4	2	2
All Other Offenses	33	32	1
Others	3	3	0
idgeport SP TOTAL	246	224	22

		# of ARRESTS	Adult Arrests	Juvenile Arrests
Clarksburg PD		-	-	L
Forcible Rape		1	1	0
Sexual Assault With An O	biect	1	1	0
Forcible Fondling	,	1	1	0
Aggravated Assault		25	25	0
Simple Assault		171	168	3
Intimidation		3	3	0
Robbery		2	2	0
Burglary/Breaking & Enter	ing	19	17	2
Counterfeiting/Forgery	·	1	1	0
Destruction/Damage/Vand	lalism of Property	14	13	1
False Pretenses/Swindle/0		5	5	0
Shoplifting		64	60	4
Theft From Motor Vehicle		2	2	0
Stolen Property Offenses		2	2	0
Drug/Narcotic Violations		12	11	1
Prostitution		1	1	0
Pornography/Obscene Ma	terial	1	1	0
Weapon Law Violations		1	1	0
Disorderly Conduct		24	24	0
Driving Under The Influen	ce	68	67	1
Drunkenness		14	12	2
Family Offenses (Nonviole	ent)	1	1	0
Liquor Law Violations		1	1	0
Trespass of Real Property	,	1	1	0
All Other Offenses		232	232	0
Others		27	27	0
arksburg PD	TOTAL	694	680	14
ONR - 1 - Harrison				
Trespass of Real Property	,	3	3	0
All Other Offenses		85	82	1
NR - 1 - Harrison	TOTAL	88	85	1

		# of ARRESTS	Adult Arrests	Juvenile Arrests
Harrison Co SO				
Murder and Nonneglige	nt Manslaughter	6	6	0
Sexual Assault With An		2	2	0
Forcible Fondling	•	1	1	0
Aggravated Assault		22	21	1
Simple Assault		98	94	4
Intimidation		4	2	2
Burglary/Breaking & En	tering	24	18	6
Counterfeiting/Forgery		4	4	0
Destruction/Damage/Va	andalism of Property	16	15	1
False Pretenses/Swindl		54	54	0
Theft From Motor Vehic	ele	4	4	0
Motor Vehicle Theft		5	5	0
Stolen Property Offense	es	5	5	0
Drug/Narcotic Violations	5	84	84	0
Weapon Law Violations		3	3	0
Bad Checks		80	80	0
Disorderly Conduct		9	9	0
Driving Under The Influence	ence	111	111	0
Drunkenness		10	10	0
Family Offenses (Nonvi	olent)	3	3	0
Trespass of Real Prope	erty	3	2	1
All Other Offenses		360	356	4
Others		32	30	2
Harrison Co SO	TOTAL	940	919	21
Nutter Fort PD				
Simple Assault		2	2	0
Burglary/Breaking & En	tering	2	2	0
Shoplifting		2	2	0
Theft From Building		2	2	0
Motor Vehicle Theft		1	0	1
Driving Under The Influence	ence	2	2	0
All Other Offenses		4	4	0
Nutter Fort PD	TOTAL	15	14	1

		# of ARRESTS	Adult Arrests	Juvenile Arrests
Shinnston PD		_		
Sexual Assault With An Obje	ct	1	1	0
Aggravated Assault		1	0	1
Simple Assault		25	23	2
Kidnaping/Abduction		3	3	0
Destruction/Damage/Vandalis	sm of Property	4	4	0
False Pretenses/Swindle/Cor	fidence Game	3	3	0
Pocket-picking		1	1	0
Shoplifting		5	4	1
Drug/Narcotic Violations		5	5	0
Curfew/Loitering/Vagrancy Vi	olations	3	0	3
Driving Under The Influence		8	8	0
Drunkenness		13	13	0
Liquor Law Violations		5	2	3
All Other Offenses		9	9	0
Others		4	2	2
Shinnston PD	TOTAL	90	78	12
tf Harrison Co Drug &	Vio			
Murder and Nonnegligent Ma	nslaughter	1	1	0
False Pretenses/Swindle/Cor	fidence Game	25	25	0
Drug/Narcotic Violations		86	86	0
All Other Offenses		14	14	0
f Harrison Co Drug & Vio C	rinTOTAL	126	126	0
HARRISON County	TOTAL	2,587	2,441	144
Jackson County				
DNR - 6 - Jackson				
Driving Under The Influence	<u> </u>	1	1	0
All Other Offenses		67	65	2
ONR - 6 - Jackson	TOTAL	68	66	2
FIRE MARSHAL - Jack	SOI			
Arson		1	0	1
FIRE MARSHAL - Jackson	TOTAL	1	0	1

		# of ARRESTS	Adult Arrests	Juvenile Arrests
Jackson Co SO				
Murder and Nonneglige	ent Manslaughter	2	2	0
Sexual Assault With A		1	1	0
Aggravated Assault	,	4	4	0
Simple Assault		15	14	1
Kidnaping/Abduction		1	1	0
Robbery		2	2	0
Burglary/Breaking & Er	ntering	1	1	0
Drug/Narcotic Violation		3	3	0
Driving Under The Influ	uence	39	39	0
All Other Offenses		13	12	1
Jackson Co SO	TOTAL	81	79	2
Ravenswood PD				
Aggravated Assault		1	1	0
Simple Assault		17	15	2
Intimidation		1	1	0
Burglary/Breaking & Er	ntering	4	4	0
Destruction/Damage/V	andalism of Property	3	1	2
Shoplifting		1	1	0
Drug/Narcotic Violation	ns	1	0	1
Disorderly Conduct		6	6	0
Driving Under The Influ	uence	26	26	0
Liquor Law Violations		1	1	0
All Other Offenses		3	3	0
Ravenswood PD	TOTAL	64	59	5
Ripley PD				
Murder and Nonneglige	ent Manslaughter	1	1	0
Forcible Rape		1	1	0
Forcible Fondling		1	1	0
Aggravated Assault		3	2	1
Simple Assault		13	12	1
Intimidation		3	3	0
Burglary/Breaking & Er	ntering	1	1	0
Counterfeiting/Forgery		5	5	0
False Pretenses/Swind	dle/Confidence Game	4	4	0
Purse-snatching		1	1	0
Shoplifting		2	2	0
Theft From Building		3	3	0
Drug/Narcotic Violation	ns	4	4	0
Drug Equipment Violat	ions	1	1	0
Driving Under The Influ	uence	43	43	0
All Other Offenses		2	2	0
Others		3	3	0
Ripley PD	TOTAL	91	89	2

		# of ARRESTS	Adult Arrests	Juvenile Arrests
Ripley SP				
Aggravated Assault		4	4	0
Simple Assault		10	10	0
Intimidation		9	7	2
Burglary/Breaking & Enter	ring	1	1	0
Shoplifting		3	3	0
Motor Vehicle Theft		1	1	0
Drug/Narcotic Violations		14	13	1
Weapon Law Violations		1	1	0
Driving Under The Influen	ce	11	11	0
Liquor Law Violations		7	6	1
All Other Offenses		30	28	2
Others		3	3	0
Ripley SP	TOTAL	94	88	6
Jackson County	TOTAL	399	381	18
Jefferson Coun	ty			
Charles Town PD			_	
Aggravated Assault		2	2	0
Simple Assault		26	21	5
Intimidation		3	3	0
Burglary/Breaking & Enter	ring	3	1	2
Counterfeiting/Forgery		2	2	0
Destruction/Damage/Vand	dalism of Property	1	1	0
Theft From Building		1	1	0
Motor Vehicle Theft		1	1	0
Stolen Property Offenses		2	2	0
Drug/Narcotic Violations		66	61	5
Weapon Law Violations		5	4	1
Bad Checks		1 8	1	0
Disorderly Conduct		_	6	2
Driving Under The Influen	ce	120 9	120	0
Drunkenness			9	0
Liquor Law Violations		8	5	3
Trespass of Real Property	/	1	0 107	1
All Other Offenses		108 3	107	1
Others		3	3	0

Charles Town PD

TOTAL

	# of ARRESTS	Adult Arrests	Juvenile Arrests
DNR - 2 - Jefferson			
Simple Assault	1	1	0
Drug/Narcotic Violations	2	2	0
Bad Checks	1	1	0
All Other Offenses	162	160	0
DNR - 2 - Jefferson TOTAL	166	164	0
Harpers Ferry PD			
Aggravated Assault	1	1	0
Simple Assault	5	3	2
Robbery	1	1	0
Burglary/Breaking & Entering	1	1	0
Counterfeiting/Forgery	2	2	0
Destruction/Damage/Vandalism of Property	1	1	0
Drug/Narcotic Violations	29	29	0
Driving Under The Influence	9	9	0
Drunkenness	4	4	0
Liquor Law Violations	3	2	1
All Other Offenses	20	20	0
Others	3	3	0
Harpers Ferry PD TOTAL	79	76	3

	# of ARRESTS	Adult Arrests	Juvenile Arrests
Jefferson Co SO			
Sexual Assault With An Object	2	1	1
Forcible Fondling	1	1	0
Statutory Rape	1	1	0
Aggravated Assault	13	12	1
Simple Assault	81	75	6
Intimidation	10	9	1
Arson	1	1	0
Burglary/Breaking & Entering	4	4	0
Counterfeiting/Forgery	2	2	0
Destruction/Damage/Vandalism of Property	4	4	0
False Pretenses/Swindle/Confidence Game	2	2	0
Shoplifting	5	5	0
Theft From Building	6	6	0
Theft From Motor Vehicle	1	1	0
Motor Vehicle Theft	1	1	0
Stolen Property Offenses	4	4	0
Drug/Narcotic Violations	18	17	1
Weapon Law Violations	4	4	0
Curfew/Loitering/Vagrancy Violations	1	0	1
Disorderly Conduct	4	4	0
Driving Under The Influence	79	79	0
Drunkenness	4	4	0
Liquor Law Violations	1	1	0
All Other Offenses	61	60	1
Others	4	4	0
efferson Co SO TOTAL	314	302	12

	# of ARRESTS	Adult Arrests	Juvenile Arrests
Kearneysville SP	<u> </u>		
Forcible Fondling	2	2	0
Aggravated Assault	24	20	4
Simple Assault	58	54	4
Intimidation	18	17	1
Kidnaping/Abduction	2	2	0
Arson	1	1	0
Burglary/Breaking & Entering	5	4	1
Counterfeiting/Forgery	19	19	0
Destruction/Damage/Vandalism of Property	10	9	1
False Pretenses/Swindle/Confidence Game	6	6	0
Credit Card/Automatic Teller Fraud	3	3	0
Shoplifting	23	19	4
Theft From Building	3	3	0
Theft From Motor Vehicle	3	3	0
Motor Vehicle Theft	7	4	3
Stolen Property Offenses	4	3	1
Drug/Narcotic Violations	56	52	4
Pornography/Obscene Material	1	1	0
Weapon Law Violations	6	6	0
Disorderly Conduct	3	3	0
Driving Under The Influence	205	205	0
Drunkenness	8	7	1
Liquor Law Violations	7	5	2
Runaway	1	0	1
Trespass of Real Property	11	10	1
All Other Offenses	57	57	0
Others	19	16	2
Cearneysville SP TOTAL	562	531	30

		# of ARRESTS	Adult Arrests	Juvenile Arrests
Ranson PD				
Forcible Fondling		1	1	0
Aggravated Assault		3	3	0
Simple Assault		36	36	0
Robbery		3	3	0
Burglary/Breaking & Ente	ering	1	1	0
Counterfeiting/Forgery		1	1	0
Destruction/Damage/Var	ndalism of Property	1	1	0
False Pretenses/Swindle	e/Confidence Game	2	2	0
Shoplifting		5	5	0
Drug/Narcotic Violations		9	9	0
Weapon Law Violations		2	2	0
Disorderly Conduct		17	17	0
Driving Under The Influe	nce	35	35	0
Drunkenness		10	10	0
Trespass of Real Proper	ty	2	2	0
All Other Offenses		35	35	0
Others		15	15	0
anson PD	TOTAL	178	178	0
Shepherd Universit	ty			
Sexual Assault With An	Object	1	1	0
Simple Assault	•	1	1	0
Destruction/Damage/Var	ndalism of Property	2	2	0
Drug/Narcotic Violations		2	2	0
Liquor Law Violations		7	7	0
All Other Offenses		1	1	0
hepherd University	TOTAL	14	14	0
Shepherdstown PI)			
Aggravated Assault		1	1	0
Simple Assault		2	2	0
Drug/Narcotic Violations		1	1	0
Weapon Law Violations		1	1	0
Disorderly Conduct		2	2	0
Driving Under The Influe	nce	12	12	0
Driving Oridor The Irinac		5	5	0
Drunkenness				_
		1	1	0
Drunkenness		1 2	1 2	0
Drunkenness Liquor Law Violations	TOTAL	-		_

		# of ARRESTS	Adult Arrests	Juvenile Arrests
BCI - SO Charleston	1			
Drug/Narcotic Violations		23	23	0
All Other Offenses		5	5	0
BCI - SO Charleston	TOTAL	28	28	0
Charleston PD				
Murder and Nonnegligent	Manslaughter	4	3	1
Forcible Rape	-	1	1	0
Sexual Assault With An C	Object	1	1	0
Forcible Fondling		4	4	0
Statutory Rape		1	1	0
Aggravated Assault		142	137	5
Simple Assault		459	443	16
Intimidation		54	52	2
Kidnaping/Abduction		2	2	0
Robbery		20	19	1
Arson		2	2	0
Burglary/Breaking & Ente	ring	31	27	4
Counterfeiting/Forgery		36	36	0
Destruction/Damage/Van	dalism of Property	36	36	0
False Pretenses/Swindle/		11	11	0
Credit Card/Automatic Teller Fraud		9	8	1
Purse-snatching		1	1	0
Shoplifting		566	546	20
Theft From Motor Vehicle		20	19	1
Theft of Motor Vehicle Pa	rts/Accessories	3	3	0
Motor Vehicle Theft		11	9	2
Stolen Property Offenses		36	34	2
Drug/Narcotic Violations		574	556	18
Drug Equipment Violation	s	10	10	0
Prostitution		20	20	0
Assisting or Promoting Pr	rostitution	97	97	0
Weapon Law Violations		37	35	2
Bad Checks		9	9	0
Disorderly Conduct		39	39	0
Driving Under The Influen	nce	432	430	2
Drunkenness		1,712	1,712	0
Liquor Law Violations		38	37	1
Trespass of Real Property	y	41	41	0
All Other Offenses		2,403	2,361	42
Others		29	28	1
Charleston PD	TOTAL	6,891	6,770	121
Chesapeake PD				
Simple Assault		1	1	0
Chesapeake PD	TOTAL	1	1	0

		# of ARRESTS	Adult Arrests	Juvenile Arrests
DNR - 5 - Kanawha				
Driving Under The Influer	nce	1	1	0
All Other Offenses		163	149	9
DNR - 5 - Kanawha	TOTAL	164	150	9
Dunbar PD				
Forcible Rape		1	1	0
Sexual Assault With An C	Object	1	1	0
Forcible Fondling		1	1	0
Aggravated Assault		4	4	0
Simple Assault		54	50	4
Intimidation		1	1	0
Robbery		1	1	0
Burglary/Breaking & Ente	ring	10	10	0
Counterfeiting/Forgery		2	2	0
Destruction/Damage/Van	Destruction/Damage/Vandalism of Property		5	0
Shoplifting		1	0	1
Motor Vehicle Theft		2	2	0
Stolen Property Offenses	i	3	3	0
Drug/Narcotic Violations		24	22	2
Drug Equipment Violation	ns	4	4	0
Weapon Law Violations		6	4	2
Disorderly Conduct		5	5	0
Driving Under The Influer	nce	8	8	0
Drunkenness		6	6	0
Liquor Law Violations		1	1	0
Trespass of Real Propert	у	2	2	0
All Other Offenses		30	30	0
Others		7	7	0
Dunbar PD	TOTAL	179	170	9

		# of ARRESTS	Adult Arrests	Juvenile Arrests
Kanawha Co SO		· <u>-</u>		
Murder and Nonneglige	ent Manslaughter	1	1	0
Forcible Rape	-	4	4	0
Forcible Sodomy		1	1	0
Sexual Assault With An	Object	5	5	0
Forcible Fondling	·	7	7	0
Aggravated Assault		37	33	4
Simple Assault		583	547	36
Intimidation		8	8	0
Kidnaping/Abduction		6	6	0
Robbery		6	5	1
Arson		2	2	0
Burglary/Breaking & En	tering	36	32	4
Counterfeiting/Forgery		23	23	0
Destruction/Damage/Va	andalism of Property	58	55	3
False Pretenses/Swind	le/Confidence Game	9	9	0
Credit Card/Automatic	Teller Fraud	2	2	0
Shoplifting		31	28	3
Theft From Motor Vehicle		5	5	0
Theft of Motor Vehicle I	Theft of Motor Vehicle Parts/Accessories		1	0
Motor Vehicle Theft		14	14	0
Stolen Property Offense	es	47	45	2
Drug/Narcotic Violation		420	402	18
Drug Equipment Violati	ons	19	18	1
Prostitution		42	42	0
Assisting or Promoting	Prostitution	3	3	0
Pornography/Obscene	Material	2	2	0
Weapon Law Violations	3	19	19	0
Bad Checks		9	9	0
Curfew/Loitering/Vagra	ncy Violations	1	1	0
Disorderly Conduct		18	14	4
Driving Under The Influ	ence	175	174	1
Drunkenness		404	404	0
Liquor Law Violations		52	46	6
Trespass of Real Property		17	16	1
All Other Offenses		1,375	1,348	27
Others		61	61	0
Kanawha Co SO	TOTAL	3,503	3,392	111
Marmet PD				
All Other Offenses		2	2	0
Marmet PD	TOTAL	2	2	0

	# of ARRESTS	Adult Arrests	Juvenile Arrests
Nitro PD			
Aggravated Assault	4	4	0
Simple Assault	47	47	0
Intimidation	1	1	0
Robbery	2	2	0
Burglary/Breaking & Entering	1	1	0
Counterfeiting/Forgery	2	2	0
Destruction/Damage/Vandalism of Property	4	4	0
False Pretenses/Swindle/Confidence Game	2	2	0
Purse-snatching	1	1	0
Shoplifting	45	45	0
Theft From Motor Vehicle	1	1	0
Motor Vehicle Theft	1	1	0
Stolen Property Offenses	6	6	0
Drug/Narcotic Violations	75	75	0
Weapon Law Violations	2	2	0
Disorderly Conduct	6	6	0
Driving Under The Influence	32	32	0
Drunkenness	50	50	0
Liquor Law Violations	1	1	0
Trespass of Real Property	1	1	0
All Other Offenses	34	34	0
Others	8	8	0
Nitro PD TOTAL	326	326	0
Protective Services-Capit			
Aggravated Assault	1	1	0
Simple Assault	1	1	0
All Other Offenses	13	13	0
Others	2	2	0
Protective Services-Capitol TOTAL	17	17	0

		# of ARRESTS	Adult Arrests	Juvenile Arrests
Quincy SP				
Forcible Sodomy		1	1	0
Sexual Assault With An Object		2	2	0
Aggravated Assault		10	10	0
Simple Assault		76	76	0
Intimidation		6	5	1
Kidnaping/Abduction		2	2	0
Robbery		1	1	0
Burglary/Breaking & Entering		12	11	1
Counterfeiting/Forgery		9	9	0
Destruction/Damage/Vandalism of	Property	13	11	2
False Pretenses/Swindle/Confider	nce Game	4	4	0
Credit Card/Automatic Teller Frau	d	4	4	0
Impersonation		1	1	0
Purse-snatching		2	2	0
Shoplifting		15	15	0
Theft From Building		6	6	0
Theft From Motor Vehicle		2	1	1
Theft of Motor Vehicle Parts/Acces	ssories	1	1	0
Motor Vehicle Theft		2	2	0
Stolen Property Offenses		9	9	0
Drug/Narcotic Violations		264	262	2
Drug Equipment Violations		16	16	0
Weapon Law Violations		8	8	0
Bad Checks		1	1	0
Disorderly Conduct		7	7	0
Driving Under The Influence		76	74	2
Drunkenness		42	41	1
Liquor Law Violations		30	20	10
Trespass of Real Property		3	3	0
All Other Offenses		70	69	1
Others		16	15	1
incy SP To	OTAL	711	689	22

	# of ARRESTS	Adult Arrests	Juvenile Arrests
So Charleston SP	<u> </u>		
Forcible Sodomy	1	1	0
Forcible Fondling	4	4	0
Aggravated Assault	11	11	0
Simple Assault	74	72	2
Intimidation	19	19	0
Robbery	1	1	0
Burglary/Breaking & Entering	16	8	8
Counterfeiting/Forgery	11	11	0
Destruction/Damage/Vandalism of Property	12	12	0
False Pretenses/Swindle/Confidence Game	7	7	0
Credit Card/Automatic Teller Fraud	1	0	1
Shoplifting	13	13	0
Theft From Building	2	1	1
Motor Vehicle Theft	6	6	0
Stolen Property Offenses	7	5	2
Drug/Narcotic Violations	258	255	3
Drug Equipment Violations	28	27	1
Prostitution	1	1	0
Assisting or Promoting Prostitution	1	1	0
Weapon Law Violations	4	4	0
Disorderly Conduct	4	4	0
Driving Under The Influence	121	119	2
Drunkenness	72	72	0
Family Offenses (Nonviolent)	5	5	0
Liquor Law Violations	74	54	20
Trespass of Real Property	4	4	0
All Other Offenses	98	92	6
Others	11	10	1
So Charleston SP TOTAL	866	819	47

	# of ARRESTS	Adult Arrests	Juvenile Arrests
South Charleston PD	-		
Sexual Assault With An Object	2	2	0
Aggravated Assault	13	12	1
Simple Assault	58	55	3
Intimidation	10	9	1
Kidnaping/Abduction	1	1	0
Robbery	2	2	0
Burglary/Breaking & Entering	1	1	0
Counterfeiting/Forgery	13	13	0
Destruction/Damage/Vandalism of Property	22	15	7
False Pretenses/Swindle/Confidence Game	3	1	2
Shoplifting	211	207	4
Theft From Motor Vehicle	6	3	3
Motor Vehicle Theft	1	1	0
Stolen Property Offenses	11	10	1
Drug/Narcotic Violations	131	127	4
Drug Equipment Violations	10	9	1
Assisting or Promoting Prostitution	3	3	0
Weapon Law Violations	6	6	0
Curfew/Loitering/Vagrancy Violations	21	2	19
Disorderly Conduct	11	10	1
Driving Under The Influence	37	37	0
Drunkenness	68	67	1
Family Offenses (Nonviolent)	1	1	0
Liquor Law Violations	20	17	3
Trespass of Real Property	8	6	2
All Other Offenses	86	83	3
Others	24	22	2
outh Charleston PD TOTAL	780	722	58

	# of ARRESTS	Adult Arrests	Juvenile Arrests
St Albans PD			
Forcible Fondling	2	2	0
Aggravated Assault	8	8	0
Simple Assault	37	34	3
Intimidation	11	11	0
Robbery	5	5	0
Arson	1	1	0
Burglary/Breaking & Entering	7	5	2
Counterfeiting/Forgery	10	10	0
Destruction/Damage/Vandalism of Property	1	1	0
Credit Card/Automatic Teller Fraud	1	1	0
Purse-snatching	1	1	0
Shoplifting	15	11	4
Theft From Building	3	3	0
Theft From Motor Vehicle	1	1	0
Motor Vehicle Theft	2	2	0
Stolen Property Offenses	3	2	1
Drug/Narcotic Violations	24	24	0
Drug Equipment Violations	2	2	0
Weapon Law Violations	5	5	0
Disorderly Conduct	1	1	0
Driving Under The Influence	34	34	0
Drunkenness	1	1	0
Liquor Law Violations	2	2	0
All Other Offenses	10	10	0
Others	4	4	0
St Albans PD TOTAL	191	181	10
tf Metro Drug Enforceme			
Counterfeiting/Forgery	1	1	0
False Pretenses/Swindle/Confidence Game	1	1	0
Stolen Property Offenses	2	2	0
Drug/Narcotic Violations	198	195	3
Drug Equipment Violations	14	14	0
All Other Offenses	1	1	0
tf Metro Drug Enforcement TOTAL	217	214	3

			# of ARRESTS	Adult Arrests	Juvenile Arrests
Turnpike -	Kanawha				
Simple Ass	ault		1	1	0
Drug/Narco	tic Violations		48	48	0
Weapon La	w Violations		2	2	0
Driving Und	ler The Influence	е	28	28	0
Liquor Law	Violations		2	1	1
Runaway			1	0	1
Trespass of	Real Property		1	1	0
All Other Of	ffenses		3	3	0
Turnpike - Ka	nawha	TOTAL	86	84	2
WV STATI	E UNIVERS	ITY			
Forcible Fo	ndling		1	0	1
Aggravated	Assault		2	2	0
Simple Ass	ault		10	10	0
Robbery			1	1	0
Stolen Prop	erty Offenses		1	1	0
Drug/Narco	tic Violations		4	4	0
Disorderly (Conduct		1	1	0
Driving Und	ler The Influence	е	3	3	0
Drunkennes	SS		1	1	0
All Other Of	ffenses		4	4	0
Others			2	2	0
WV STATE U	NIVERSITY	TOTAL	30	29	1
Kanawha	County	TOTAL	13,992	13,594	393
Lewis	Count	У			
DNR - 3 - I	_ewis				
All Other Of	ffenses		90	78	12
DNR - 3 - Lew	vis .	TOTAL	90	78	12

Aggravated Assault 13 13 13 0 Intimidation 3 3 3 0 Burglary/Breaking & Entering 1 1 1 0 Credit Card/Automatic Teller Fraud 1 1 1 0 Theft From Building 4 4 4 0 Drug/Narcotic Violations 1 1 1 0 Drug/Narcotic Violations 2 2 2 0 Disorderly Conduct 2 2 2 0 Disorderly Conduct 2 2 2 0 Driving Under The Influence 32 32 32 0 Liquor Law Violations 2 1 1 1 0 Drug/Service Scott 1 1 1 0 Drug/Scott Scott 1 1 1 0 Drug/Scott Scott Scott 1 1 1 0 Drug/Narcotic Violations 8 5 5 3 Disorderly Conduct 4 4 4 0 Driving Under The Influence 177 16 1 1 Drunkenness 3 3 3 0 Disorderly Conduct 4 4 4 0 Driving Under The Influence 177 16 1 Drunkenness 3 3 3 0 Disorderly Conduct 4 4 4 0 Driving Under The Influence 177 16 1 Drunkenness 1 1 1 1 1 Drunkenness 1 1 1 1 1 1 1 1 1 1 1 1 1 1 1 1 1 1			# of ARRESTS	Adult Arrests	Juvenile Arrests	
Simple Assault	Lewis Co SO					
Intimidation 3	Aggravated Assault		2	2	0	
Burglary/Breaking & Entering	Simple Assault		13	13	0	
Credit Card/Automatic Teller Fraud 1 1 0 Theft From Building 4 4 0 Drug/Narcotic Violations 1 1 0 Weapon Law Violations 2 2 0 Disorderly Conduct 2 2 0 Driving Under The Influence 32 32 32 Liquor Law Violations 2 1 1 All Other Offenses 7 7 0 Others 1 1 1 0 ewis Co SO TOTAL 71 70 1 Weston PD Aggravated Assault 1 1 1 0 Simple Assault 1 1 1 3 Intimidation 2 2 2 0 Burglary/Breaking & Entering 1 0 1 Destruction/Damage/Vandalism of Property 4 4 0 False Pretenses/Swindle/Confidence Game 1 1 0 Shoplift	Intimidation		3	3	0	
Theft From Building Drug/Narcotic Violations Drug/Narcotic Violations 1 1 1 0 Weapon Law Violations 2 2 2 Disorderly Conduct Driving Under The Influence 32 32 32 0 Liquor Law Violations 2 1 1 1 All Other Offenses 7 7 7 0 Others 1 1 1 0 Weston PD Aggravated Assault Simple Assault Simple Assault 1 1 1 0 Servis Coso Total Simple Assault 1 1 1 0 Servis Coso Surious 1 1 1 1 1 1 1 1 1 1 1 1 1 1 1 1 1 1 1	Burglary/Breaking & E	Intering	1	1	0	
Drug/Narcotic Violations 1 1 0 Weapon Law Violations 2 2 0 Disorderly Conduct 2 2 0 Driving Under The Influence 32 32 32 Liquor Law Violations 2 1 1 All Other Offenses 7 7 0 Others 1 1 1 0 ewis Co SO TOTAL 71 70 1 Weston PD Aggravated Assault 1 1 1 0 Simple Assault 14 11 3 1 1 0 Simple Assault 14 11 3 1 1 0 1 0 1 0 1 0 1 0 1 0 1 0 1 0 1 0 1 0 1 0 0 1 0 0 1 0 0 1 0 0 1 <td>Credit Card/Automatic</td> <td>Teller Fraud</td> <td>1</td> <td>1</td> <td>0</td>	Credit Card/Automatic	Teller Fraud	1	1	0	
Weapon Law Violations 2 2 0 Disorderly Conduct 2 2 2 Driving Under The Influence 32 32 0 Liquor Law Violations 2 1 1 All Other Offenses 7 7 0 Others 1 1 1 0 ewis Co SO TOTAL 71 70 1 Weston PD Aggravated Assault 1 1 1 0 Simple Assault 1 1 1 3 Intimidation 2 2 2 0 Burglary/Breaking & Entering 1 0 1 Destruction/Damage/Vandalism of Property 4 4 0 False Pretenses/Swindle/Confidence Game 1 1 0 Shoplifting 14 8 6 Theft of Motor Vehicle Parts/Accessories 1 1 0 Motor Vehicle Theft 1 1 0 Stolen Property	Theft From Building		4	4	0	
Disorderly Conduct 2 2 0 Driving Under The Influence 32 32 0 Liquor Law Violations 2 1 1 All Other Offenses 7 7 0 Others 1 1 1 0 ewis Co SO TOTAL 71 70 1 Weston PD Aggravated Assault 1 1 1 0 Simple Assault 14 11 3 1 1 0 1 Simple Assault 14 11 3 1 1 0 0 1 0 0	Drug/Narcotic Violatio	ns	1	1	0	
Driving Under The Influence 32 32 0 Liquor Law Violations 2 1 1 All Other Offenses 7 7 0 Others 1 1 0 ewis Co SO TOTAL 71 70 1 Weston PD Aggravated Assault 1 1 0 0 Simple Assault 14 11 3 1 3 1 3 1 3 1 3 1 3 1 1 3 1 1 3 1 1 1 0 0 1 2 2 2 2 0 0 1 3 1 1 3 1 1 3 1 1 3 1 1 3 1 1 1 0 0 1 2 2 2 2 0 0 1 0 1 0 1 1 1 0 <td>Weapon Law Violation</td> <td>าร</td> <td>2</td> <td>2</td> <td>0</td>	Weapon Law Violation	าร	2	2	0	
Liquor Law Violations 2 1 1 All Other Offenses 7 7 0 Others 1 1 0 ewis Co SO TOTAL 71 70 1 Weston PD Aggravated Assault 1 1 1 0 Aggravated Assault 14 11 1 3 Intimidation 2 2 2 0 Burglary/Breaking & Entering 1 0 1 Destruction/Damage/Vandalism of Property 4 4 4 0 False Pretenses/Swindle/Confidence Game 1 1 0 1 Shoplifting 14 8 6 6 Their of Motor Vehicle Parts/Accessories 1 1 0 Motor Vehicle Theft 1 1 1 0 Stolen Property Offenses 1 1 1 0 Drug/Narcotic Violations 8 5 3 3 0 <td c<="" td=""><td>Disorderly Conduct</td><td></td><td>2</td><td>2</td><td>0</td></td>	<td>Disorderly Conduct</td> <td></td> <td>2</td> <td>2</td> <td>0</td>	Disorderly Conduct		2	2	0
All Other Offenses 7 7 7 0 Others 1 1 1 1 0 Others Co SO TOTAL 71 70 1 1 1 1 0 Others Co SO TOTAL 71 70 1 1 1 1 1 1 1 1 1 1 1 1 1 1 1 1 1	Driving Under The Infl	luence	32	32	0	
Others 1 1 0 ewis Co SO TOTAL 71 70 1 Weston PD Weston PD Aggravated Assault 1 1 1 0 Simple Assault 14 11 1 3 Intimidation 2 2 2 0 Burglary/Breaking & Entering 1 0 1 Destruction/Damage/Vandalism of Property 4 4 0 False Pretenses/Swindle/Confidence Game 1 1 0 Shoplifting 14 8 6 Theft of Motor Vehicle Parts/Accessories 1 1 0 Motor Vehicle Theft 1 1 0 Stolen Property Offenses 1 1 1 Drug/Narcotic Violations 8 5 3 Disorderly Conduct 4 4 4 0 Driving Under The Influence 17 16 1 Drunkenness	Liquor Law Violations		2	1	1	
Weston PD Aggravated Assault 1 1 0 Simple Assault 14 11 3 Intimidation 2 2 0 Burglary/Breaking & Entering 1 0 1 Destruction/Damage/Vandalism of Property 4 4 0 False Pretenses/Swindle/Confidence Game 1 1 0 Shoplifting 14 8 6 Theft of Motor Vehicle Parts/Accessories 1 1 0 Motor Vehicle Theft 1 1 0 Stolen Property Offenses 1 1 0 Drug/Narcotic Violations 8 5 3 Disorderly Conduct 4 4 4 0 Driving Under The Influence 17 16 1 Drunkenness 3 3 3 0 Liquor Law Violations 7 5 2 Trespass of Real Property 2 2 2 All Other Offenses 6	All Other Offenses		7	7	0	
Weston PD Aggravated Assault 1 1 0 Simple Assault 14 11 3 Intimidation 2 2 0 Burglary/Breaking & Entering 1 0 1 Destruction/Damage/Vandalism of Property 4 4 0 False Pretenses/Swindle/Confidence Game 1 1 0 Shoplifting 14 8 6 Theft of Motor Vehicle Parts/Accessories 1 1 0 Motor Vehicle Theft 1 1 0 Stolen Property Offenses 1 1 0 Drug/Narcotic Violations 8 5 3 Disorderly Conduct 4 4 4 0 Driving Under The Influence 17 16 1 Drunkenness 3 3 3 0 Liquor Law Violations 7 5 2 Trespass of Real Property 2 2 0 All Other Offenses 5 4 1 Others 6 6 0 </td <td>Others</td> <td></td> <td>1</td> <td>1</td> <td>0</td>	Others		1	1	0	
Aggravated Assault 1 1 0 Simple Assault 14 11 3 Intimidation 2 2 0 Burglary/Breaking & Entering 1 0 1 Destruction/Damage/Vandalism of Property 4 4 0 False Pretenses/Swindle/Confidence Game 1 1 0 Shoplifting 14 8 6 Theft of Motor Vehicle Parts/Accessories 1 1 0 Motor Vehicle Theft 1 1 0 Stolen Property Offenses 1 1 0 Drug/Narcotic Violations 8 5 3 Disorderly Conduct 4 4 4 0 Driving Under The Influence 17 16 1 Drunkenness 3 3 3 0 Liquor Law Violations 7 5 2 Trespass of Real Property 2 2 2 All Other Offenses 5 4 1 Others 6 6 0	ewis Co SO	TOTAL	71	70	1	
Simple Assault 14 11 3 Intimidation 2 2 0 Burglary/Breaking & Entering 1 0 1 Destruction/Damage/Vandalism of Property 4 4 0 False Pretenses/Swindle/Confidence Game 1 1 0 Shoplifting 14 8 6 Theft of Motor Vehicle Parts/Accessories 1 1 0 Motor Vehicle Theft 1 1 0 Stolen Property Offenses 1 1 0 Drug/Narcotic Violations 8 5 3 Disorderly Conduct 4 4 4 0 Driving Under The Influence 17 16 1 Drunkenness 3 3 3 0 Liquor Law Violations 7 5 2 Trespass of Real Property 2 2 0 All Other Offenses 5 4 1 Others 6 6 0	Weston PD					
Intimidation 2 2 0 Burglary/Breaking & Entering 1 0 1 Destruction/Damage/Vandalism of Property 4 4 0 False Pretenses/Swindle/Confidence Game 1 1 0 Shoplifting 14 8 6 Theft of Motor Vehicle Parts/Accessories 1 1 0 Motor Vehicle Theft 1 1 0 Stolen Property Offenses 1 1 0 Drug/Narcotic Violations 8 5 3 Disorderly Conduct 4 4 4 0 Driving Under The Influence 17 16 1 Drunkenness 3 3 3 0 Liquor Law Violations 7 5 2 Trespass of Real Property 2 2 0 All Other Offenses 5 4 1 Others 6 6 0	Aggravated Assault		1	1	0	
Burglary/Breaking & Entering 1 0 1 Destruction/Damage/Vandalism of Property 4 4 0 False Pretenses/Swindle/Confidence Game 1 1 0 Shoplifting 14 8 6 Theft of Motor Vehicle Parts/Accessories 1 1 0 Motor Vehicle Theft 1 1 0 Stolen Property Offenses 1 1 0 Drug/Narcotic Violations 8 5 3 Disorderly Conduct 4 4 4 0 Driving Under The Influence 17 16 1 Drunkenness 3 3 0 Liquor Law Violations 7 5 2 Trespass of Real Property 2 2 0 All Other Offenses 5 4 1 Others 6 6 0	Simple Assault		14	11	3	
Destruction/Damage/Vandalism of Property 4 4 0 False Pretenses/Swindle/Confidence Game 1 1 0 Shoplifting 14 8 6 Theft of Motor Vehicle Parts/Accessories 1 1 0 Motor Vehicle Theft 1 1 0 Stolen Property Offenses 1 1 0 Drug/Narcotic Violations 8 5 3 Disorderly Conduct 4 4 4 0 Driving Under The Influence 17 16 1 Drunkenness 3 3 3 0 Liquor Law Violations 7 5 2 Trespass of Real Property 2 2 2 All Other Offenses 5 4 1 Others 6 6 0	Intimidation		2	2	0	
False Pretenses/Swindle/Confidence Game 1 1 0 Shoplifting 14 8 6 Theft of Motor Vehicle Parts/Accessories 1 1 0 Motor Vehicle Theft 1 1 0 Stolen Property Offenses 1 1 0 Drug/Narcotic Violations 8 5 3 Disorderly Conduct 4 4 4 0 Driving Under The Influence 17 16 1 Drunkenness 3 3 3 Liquor Law Violations 7 5 2 Trespass of Real Property 2 2 2 All Other Offenses 5 4 1 Others 6 6 0	Burglary/Breaking & E	Entering	1	0	1	
Shoplifting 14 8 6 Theft of Motor Vehicle Parts/Accessories 1 1 0 Motor Vehicle Theft 1 1 0 Stolen Property Offenses 1 1 0 Drug/Narcotic Violations 8 5 3 Disorderly Conduct 4 4 0 Driving Under The Influence 17 16 1 Drunkenness 3 3 0 Liquor Law Violations 7 5 2 Trespass of Real Property 2 2 0 All Other Offenses 5 4 1 Others 6 6 0	Destruction/Damage/\	/andalism of Property	4	4	0	
Theft of Motor Vehicle Parts/Accessories 1 1 0 Motor Vehicle Theft 1 1 0 Stolen Property Offenses 1 1 0 Drug/Narcotic Violations 8 5 3 Disorderly Conduct 4 4 0 Driving Under The Influence 17 16 1 Drunkenness 3 3 0 Liquor Law Violations 7 5 2 Trespass of Real Property 2 2 0 All Other Offenses 5 4 1 Others 6 6 0	False Pretenses/Swin	dle/Confidence Game	1	1	0	
Motor Vehicle Theft 1 1 0 Stolen Property Offenses 1 1 0 Drug/Narcotic Violations 8 5 3 Disorderly Conduct 4 4 0 Driving Under The Influence 17 16 1 Drunkenness 3 3 0 Liquor Law Violations 7 5 2 Trespass of Real Property 2 2 0 All Other Offenses 5 4 1 Others 6 6 0	Shoplifting		14	8	6	
Stolen Property Offenses 1 1 0 Drug/Narcotic Violations 8 5 3 Disorderly Conduct 4 4 0 Driving Under The Influence 17 16 1 Drunkenness 3 3 0 Liquor Law Violations 7 5 2 Trespass of Real Property 2 2 0 All Other Offenses 5 4 1 Others 6 6 0	Theft of Motor Vehicle	Parts/Accessories	1	1	0	
Drug/Narcotic Violations 8 5 3 Disorderly Conduct 4 4 0 Driving Under The Influence 17 16 1 Drunkenness 3 3 0 Liquor Law Violations 7 5 2 Trespass of Real Property 2 2 0 All Other Offenses 5 4 1 Others 6 6 0	Motor Vehicle Theft		1	1	0	
Disorderly Conduct 4 4 0 Driving Under The Influence 17 16 1 Drunkenness 3 3 0 Liquor Law Violations 7 5 2 Trespass of Real Property 2 2 0 All Other Offenses 5 4 1 Others 6 6 0	Stolen Property Offens	ses	1	1	0	
Driving Under The Influence 17 16 1 Drunkenness 3 3 0 Liquor Law Violations 7 5 2 Trespass of Real Property 2 2 0 All Other Offenses 5 4 1 Others 6 6 0	Drug/Narcotic Violatio	ns	8	5	3	
Drunkenness 3 3 0 Liquor Law Violations 7 5 2 Trespass of Real Property 2 2 0 All Other Offenses 5 4 1 Others 6 6 0	Disorderly Conduct		4	4	0	
Liquor Law Violations 7 5 2 Trespass of Real Property 2 2 0 All Other Offenses 5 4 1 Others 6 6 0	Driving Under The Infl	luence	17	16	1	
Trespass of Real Property 2 2 0 All Other Offenses 5 4 1 Others 6 6 0	Drunkenness			3	0	
All Other Offenses 5 4 1 Others 6 6 0	Liquor Law Violations		7	5	2	
Others 6 6 0	Trespass of Real Prop	perty	2	2	0	
	All Other Offenses		5	4	1	
Veston PD TOTAL 92 75 17	Others		6	6	0	
	Veston PD	TOTAL	92	75	17	

		# of ARRESTS	Adult Arrests	Juvenile Arrests
Weston SP				
Murder and Nonneg	gligent Manslaughter	1	1	0
Aggravated Assault		1	1	0
Simple Assault		21	21	0
Intimidation		6	6	0
Counterfeiting/Forge	ery	5	5	0
Destruction/Damage	e/Vandalism of Property	4	4	0
Credit Card/Automa	tic Teller Fraud	1	1	0
Shoplifting		6	6	0
Motor Vehicle Theft		1	1	0
Drug/Narcotic Viola		36	32	4
Weapon Law Violations Bad Checks		2 1	2 1 3	0 0 0
Driving Under The Influence		26		
Drunkenness		3 1	3	0 0
Family Offenses (No	onviolent)		1	
Liquor Law Violation	าร	14	11	3
Trespass of Real P	roperty	3	3	0
All Other Offenses		30	30	0
Others		14	14	0
Weston SP	TOTAL	179	172	7
Lewis Cour	nty TOTAL	432	395	37
Lincoln C	ounty			
DNR - 5 - Lincol	n			
Peeping Tom		1	1	0
All Other Offenses		57	45	8
DNR - 5 - Lincoln	TOTAL	58	46	8

2007

	# of ARRESTS	Adult Arrests	Juvenile Arrests
Hamlin SP	-		
Forcible Rape	6	6	0
Sexual Assault With An Object	1	1	0
Forcible Fondling	2	2	0
Incest	2	2	0
Aggravated Assault	48	48	0
Simple Assault	74	72	2
Intimidation	36	34	2
Kidnaping/Abduction	1	1	0
Burglary/Breaking & Entering	16	15	1
Counterfeiting/Forgery	5	5	0
Destruction/Damage/Vandalism of Property	12	10	2
False Pretenses/Swindle/Confidence Game	1	1	0
Shoplifting	7	7	0
Theft From Motor Vehicle	3	3	0
Theft of Motor Vehicle Parts/Accessories	1	1	0
Motor Vehicle Theft	3	2	1
Stolen Property Offenses	4	4	0
Drug/Narcotic Violations	112	104	8
Drug Equipment Violations	15	14	1
Pornography/Obscene Material	1	1	0
Weapon Law Violations	7	7	0
Disorderly Conduct	3	3	0
Driving Under The Influence	40	40	0
Drunkenness	42	42	0
Family Offenses (Nonviolent)	1	1	0
Liquor Law Violations	19	13	6
Trespass of Real Property	5	5	0
All Other Offenses	40	35	5
Others	24	24	0
Hamlin SP TOTAL	531	503	28
Lincoln County TOTAL	589	549	36

Logan County

		# of ARRESTS	Adult Arrests	Juvenile Arrests
Chapmanville PD		<u>_</u>		
Aggravated Assault		2	2	0
Simple Assault		8	8	0
Burglary/Breaking & Enter	ina	1	1	0
Counterfeiting/Forgery	9	2	2	0
Destruction/Damage/Vand	lalism of Property	1	1	0
False Pretenses/Swindle/0		1	1	0
Shoplifting		1	1	0
Drug/Narcotic Violations		11	11	0
Disorderly Conduct		1	1	0
Driving Under The Influence	ce	6	6	0
Drunkenness		2	2	0
All Other Offenses		2	2	0
Others		2	2	0
Chapmanville PD	TOTAL	40	40	0
DNR - 5 - Logan				
Drug/Narcotic Violations		3	3	0
All Other Offenses		139	126	13
DNR - 5 - Logan	TOTAL	142	129	13
Logan Co SO				
Forcible Fondling		1	1	0
Aggravated Assault		6	6	0
Simple Assault		46	46	0
Intimidation		4	4	0
Robbery		1	1	0
Arson		3	3	0
Burglary/Breaking & Enter	ing	5	3	2
Destruction/Damage/Vand	lalism of Property	2	2	0
False Pretenses/Swindle/0	Confidence Game	3	3	0
Shoplifting		2	2	0
Theft From Building		5	5	0
Motor Vehicle Theft		1	1	0
Stolen Property Offenses		1	1	0
Drug/Narcotic Violations		25	25	0
Weapon Law Violations		1	1	0
Disorderly Conduct		10	10	0
Driving Under The Influence	ce	39	39	0
Drunkenness		12	12	0
Liquor Law Violations		1	1	0
All Other Offenses		23	23	0
Others		6	6	0
Logan Co SO	TOTAL	197	195	2

		# of ARRESTS	Adult Arrests	Juvenile Arrests
Logan PD				
Sexual Assault With	An Object	1	1	0
Aggravated Assault		20	20	0
Simple Assault		66	65	1
Intimidation		5	5	0
Kidnaping/Abduction	1	2	2	0
Robbery		3	3	0
Arson		8	4	4
Burglary/Breaking &	Entering	5	5	0
Counterfeiting/Forge	ery	5	5	0
Destruction/Damage	/Vandalism of Property	9	9	0
False Pretenses/Swi	indle/Confidence Game	5	5	0
Impersonation		1	1	0
Shoplifting		141	130	11
Theft From Building		8	7	1
Theft From Motor Ve	ehicle	2	2	0
Motor Vehicle Theft		2	2	0
Stolen Property Offe	enses	3	3	0
Drug/Narcotic Violati	ions	49	45	4
Drug Equipment Vio	lations	1	1	0
Weapon Law Violation	ons	5	4	1
Disorderly Conduct		16	16	0
Driving Under The Ir	nfluence	17	17	0
Drunkenness		22	22	0
Liquor Law Violation	S	1	1	0
Trespass of Real Pro	operty	2	0	2
All Other Offenses		12	11	1
Others		8	8	0
Logan PD	TOTAL	419	394	25

	# of ARRESTS	Adult Arrests	Juvenile Arrests
.ogan SP	<u></u>		_
Forcible Rape	5	5	0
Forcible Sodomy	2	1	1
Sexual Assault With An Object	1	1	0
Forcible Fondling	1	1	0
Aggravated Assault	45	42	2
Simple Assault	212	202	10
Intimidation	35	34	1
Kidnaping/Abduction	1	1	0
Robbery	9	8	0
Arson	1	1	0
Burglary/Breaking & Entering	49	43	6
Counterfeiting/Forgery	14	14	0
Destruction/Damage/Vandalism of Pro	pperty 25	25	0
False Pretenses/Swindle/Confidence		17	0
Impersonation	1	1	0
Shoplifting	6	5	1
Theft From Building	15	15	0
Theft From Motor Vehicle	12	10	2
Theft of Motor Vehicle Parts/Accessor	ies 5	3	2
Motor Vehicle Theft	17	11	6
Stolen Property Offenses	6	6	0
Drug/Narcotic Violations	378	365	13
Drug Equipment Violations	1	1	0
Assisting or Promoting Prostitution	3	3	0
Weapon Law Violations	15	15	0
Disorderly Conduct	16	16	0
Driving Under The Influence	63	63	0
Drunkenness	62	62	0
Family Offenses (Nonviolent)	1	1	0
Liquor Law Violations	12	12	0
Trespass of Real Property	8	8	0
All Other Offenses	111	110	1
Others	56	56	0
gan SP TOTA	AL 1,205	1,158	45
lan PD			
Simple Assault	1	1	0
Theft From Building	1	1	0
Theft From Motor Vehicle	2	2	0
Driving Under The Influence	7	7	0
All Other Offenses	6	6	0
	AL 17		

		# of ARRESTS	Adult Arrests	Juvenile Arrests
tf US 119 Task Force	Э	_		
False Pretenses/Swindle/Co	nfidence Game	2	2	0
Drug/Narcotic Violations		34	34	0
tf US 119 Task Force	TOTAL	36	36	0
LOGAN County	TOTAL	2,056	1,969	85
MARION County	,			
BCI - Fairmont				
Drug/Narcotic Violations		44	44	0
BCI - Fairmont	TOTAL	44	44	0
DNR - 1 - Marion				
Driving Under The Influence		1	1	0
Liquor Law Violations		1	1	0
Trespass of Real Property		5	4	1
All Other Offenses		109	95	12
DNR - 1 - Marion	TOTAL	116	101	13
Fairmont Campus Pol	ice			
Aggravated Assault		1	1	0
Simple Assault		2	2	0
Destruction/Damage/Vandal	ism of Property	1	1	0
Drug/Narcotic Violations		1	1	0
Others		1	1	0
Fairmont Campus Police	TOTAL	6	6	0

	# of ARRESTS	Adult Arrests	Juvenile Arrests
airmont PD			
Murder and Nonnegligent Manslaughter	1	1	0
Aggravated Assault	14	14	0
Simple Assault	95	93	2
Intimidation	10	8	2
Kidnaping/Abduction	1	1	0
Arson	3	3	0
Burglary/Breaking & Entering	4	4	0
Counterfeiting/Forgery	2	2	0
Destruction/Damage/Vandalism of Property	16	15	1
Welfare Fraud	1	1	0
Shoplifting	12	11	1
Theft From Building	2	2	0
Theft From Motor Vehicle	1	1	0
Motor Vehicle Theft	4	3	1
Drug/Narcotic Violations	15	14	1
Weapon Law Violations	2	2	0
Bad Checks	2	2	0
Disorderly Conduct	49	46	3
Driving Under The Influence	191	190	1
Liquor Law Violations	32	28	4
Peeping Tom	1	1	0
Runaway	3	0	3
Trespass of Real Property	9	9	0
All Other Offenses	255	248	7
Others	14	14	0
irmont PD TOTAL	739	713	26

		# of ARRESTS	Adult Arrests	Juvenile Arrests
Fairmont SP		<u> </u>		
Sexual Assault With An Obje	 ct	1	0	1
Forcible Fondling		5	5	0
Incest		1	1	0
Aggravated Assault		5	5	0
Simple Assault		17	16	1
Intimidation		7	7	0
Burglary/Breaking & Entering		4	4	0
Counterfeiting/Forgery		2	2	0
Destruction/Damage/Vandalis	sm of Property	5	5	0
False Pretenses/Swindle/Cor		3	3	0
Credit Card/Automatic Teller		3	3	0
Shoplifting		17	17	0
Theft From Motor Vehicle		1	1	0
Motor Vehicle Theft		1	1	0
Drug/Narcotic Violations		13	11	2
Driving Under The Influence		14	14	0
Liquor Law Violations		4	3	1
Runaway		2	0	2
Trespass of Real Property		2	2	0
All Other Offenses		35	34	1
Others		3	3	0
Fairmont SP	TOTAL	145	137	8
Fairview PD				
Drunkenness		1	1	0
Fairview PD	TOTAL	1	1	0
Mannington PD				
Aggravated Assault		2	2	0
Simple Assault		3	3	0
Intimidation		3	0	3
Burglary/Breaking & Entering		4	2	2
Shoplifting		1	1	0
Drug/Narcotic Violations		2	2	0
Disorderly Conduct		1	1	0
Driving Under The Influence		3	3	0
All Other Offenses		1	1	0
Mannington PD	TOTAL	20	15	5

		# of ARRESTS	Adult Arrests	Juvenile Arrests
Marion Co SO		_		
Forcible Sodomy		1	1	0
Statutory Rape		3	1	2
Aggravated Assault		13	13	0
Simple Assault		96	81	15
Intimidation		8	7	1
Burglary/Breaking & Entering		7	4	3
Counterfeiting/Forgery		4	4	0
Destruction/Damage/Vandalism of I	Property	11	10	1
False Pretenses/Swindle/Confidence		3	3	0
Credit Card/Automatic Teller Fraud		5	5	0
Impersonation		1	1	0
Shoplifting		9	9	0
Motor Vehicle Theft		10	5	5
Drug/Narcotic Violations		24	20	4
Pornography/Obscene Material		1	1	0
Weapon Law Violations		2	2	0
Bad Checks		2	2	0
Disorderly Conduct		4	4	0
Driving Under The Influence		92	92	0
Drunkenness		1	1	0
Liquor Law Violations		7	6	1
Runaway		4	0	4
Trespass of Real Property		3	2	1
All Other Offenses		58	54	4
Others		20	18	2
Marion Co SO TO	TAL	389	346	43
Monongah PD				
Forcible Sodomy		1	1	0
False Pretenses/Swindle/Confidence	e Game	1	1	0
Monongah PD TO	TAL	2	2	0
TF3 RIVERS				
Drug/Narcotic Violations		33	33	0
Operating/Promoting/Assisting Gam	nblina	2	2	0
Prostitution	J	1	1	0
All Other Offenses		4	4	0
Others		1	1	0
	TAL	41	41	0
MARION County TO	TAL	1,503	1,406	95
Marshall County				

		# of ARRESTS	Adult Arrests	Juvenile Arrests
Benwood PD				
Simple Assault		14	14	0
Burglary/Breaking & Entering		2	2	0
Destruction/Damage/Vandalis	m of Property	1	1	0
False Pretenses/Swindle/Con		2	2	0
Purse-snatching		1	1	0
Shoplifting		2	2	0
Stolen Property Offenses		2	2	0
Drug/Narcotic Violations		4	4	0
Driving Under The Influence		10	10	0
Drunkenness		2	2	0
All Other Offenses		1	1	0
Benwood PD	TOTAL	41	41	0
Cameron PD				
Aggravated Assault		2	2	0
Simple Assault		1	1	0
Driving Under The Influence		1	1	0
Liquor Law Violations		1	1	0
Cameron PD	TOTAL	5	5	0
DNR - 1 - Marshall				
Trespass of Real Property		2	0	2
All Other Offenses		45	41	1
DNR - 1 - Marshall	TOTAL	47	41	3
Glen Dale PD				
Simple Assault		4	4	0
Robbery		1	1	0
Burglary/Breaking & Entering		3	3	0
Counterfeiting/Forgery		1	1	0
Theft From Building		1	1	0
Theft From Motor Vehicle		1	1	0
Motor Vehicle Theft		1	0	1
Drug/Narcotic Violations		7	7	0
Weapon Law Violations		1	0	1
Disorderly Conduct		1	1	0
Driving Under The Influence		12	12	0
Drunkenness		15	15	0
Liquor Law Violations		15	6	9
All Other Offenses		7	7	0
Glen Dale PD	TOTAL	70	59	11

		# of ARRESTS	Adult Arrests	Juvenile Arrests
Marshall Co SO				
Statutory Rape		1	1	0
Aggravated Assault		6	6	0
Simple Assault		65	46	19
Intimidation		3	2	1
Burglary/Breaking & En	tering	5	4	1
Counterfeiting/Forgery		1	1	0
Destruction/Damage/Va	andalism of Property	5	4	1
False Pretenses/Swindl	e/Confidence Game	1	1	0
Shoplifting		2	0	2
Theft From Building		1	1	0
Theft From Coin Operate	ted Machine or Device	1	1	0
Motor Vehicle Theft		1	1	0
Stolen Property Offense	es	1	1	0
Drug/Narcotic Violations	3	15	13	2
Weapon Law Violations		6	3	3
Bad Checks		4	4	0
Disorderly Conduct		1	1	0
Driving Under The Influ	ence	50	49	1
Drunkenness		6	5	1
Liquor Law Violations		2	2	0
Runaway		8	0	8
Trespass of Real Prope	erty	2	2	0
All Other Offenses		204	186	18
Others		12	6	6
Marshall Co SO	TOTAL	403	340	63
Mc Mechen PD				
Aggravated Assault		1	1	0
Simple Assault		2	2	0
Drug/Narcotic Violations	3	1	0	1
Driving Under The Influ	ence	1	1	0
All Other Offenses		1	1	0
Mc Mechen PD	TOTAL	6	5	1

		# of ARRESTS	Adult Arrests	Juvenile Arrests
Moundsville PD				
Forcible Rape		2	2	0
Forcible Fondling		2	2	0
Aggravated Assault		7	7	0
Simple Assault		58	52	6
Arson		2	2	0
Burglary/Breaking & Ent	ering	3	3	0
Counterfeiting/Forgery		4	4	0
Destruction/Damage/Va	ndalism of Property	1	0	1
False Pretenses/Swindle		3	3	0
Credit Card/Automatic T	eller Fraud	1	1	0
Shoplifting		13	12	1
Theft From Building		3	3	0
Theft From Motor Vehic	le	1	0	1
Motor Vehicle Theft		6	6	0
Drug/Narcotic Violations	;	33	32	1
Weapon Law Violations		2	2	0
Bad Checks		3	3	0
Disorderly Conduct		72	72	0
Driving Under The Influe	ence	40	40	0
Drunkenness		11	11	0
Liquor Law Violations		11	9	2
Runaway		1	0	1
All Other Offenses		61	59	2
Others		9	9	0
Moundsville PD	TOTAL	349	334	15

		# of ARRESTS	Adult Arrests	Juvenile Arrests
Moundsville SP				
Forcible Rape		1	1	0
Forcible Sodomy		2	2	0
Sexual Assault With A	n Object	1	1	0
Forcible Fondling	,	5	5	0
Statutory Rape		1	1	0
Aggravated Assault		5	5	0
Simple Assault		15	15	0
Intimidation		8	8	0
Burglary/Breaking & E	ntering	5	4	1
Destruction/Damage/\	andalism of Property	2	2	0
Theft From Building		7	5	2
Motor Vehicle Theft		1	1	0
Drug/Narcotic Violation	ns	92	88	4
Driving Under The Infl	uence	24	24	0
Drunkenness		4	4	0
Liquor Law Violations		10	10	0
All Other Offenses		12	12	0
Others		1	1	0
Moundsville SP	TOTAL	196	189	7
Marshall County	/ TOTAL	1,117	1,014	100
Mason Cou	unty			
DNR - 5 - Mason				
All Other Offenses		70	64	5
DNR - 5 - Mason	TOTAL	70	64	5
Mason Co SO				
Aggravated Assault		1	1	0
Simple Assault		12	12	0
Intimidation		4	4	0
Burglary/Breaking & E	ntering	6	6	0
Destruction/Damage/\	andalism of Property	4	4	0
Theft From Building		1	1	0
Drug/Narcotic Violation	ns	9	9	0
Disorderly Conduct		1	1	0
Driving Under The Infl	uence	1	1	0
Drunkenness		1	1	0
Trespass of Real Prop	erty	2	2	0
All Other Offenses		4	4	0
Mason Co SO	TOTAL	46	46	0

			<u> </u>	
		# of ARRESTS	Adult Arrests	Juvenile Arrests
Mason PD				
Aggravated Assault		1	1	0
Simple Assault		3	3	0
Intimidation		1	1	0
Destruction/Damage/Van	dalism of Property	2	2	0
Purse-snatching		1	1	0
Shoplifting		1	1	0
Theft of Motor Vehicle Pa	rts/Accessories	1	1	0
Drug/Narcotic Violations		3	3	0
Disorderly Conduct		1	1	0
Driving Under The Influen	nce	7	7	0
Drunkenness		1	0	1
Liquor Law Violations		1	1	0
Mason PD	TOTAL	23	22	1
New Haven PD				
Simple Assault		1	1	0
Intimidation		1	1	0
Burglary/Breaking & Ente	ring	5	5	0
Destruction/Damage/Van	dalism of Property	1	1	0
Theft From Building		1	1	0
Theft From Motor Vehicle	;	1	1	0
Theft of Motor Vehicle Parts/Accessories		1	1	0
Motor Vehicle Theft		2	2	0
Driving Under The Influence		2	2	0
New Haven PD	TOTAL	15	15	0

	# of ARRESTS	Adult Arrests	Juvenile Arrests
Point Pleasant PD			
Sexual Assault With An Object	1	1	0
Forcible Fondling	1	1	0
Aggravated Assault	2	2	0
Simple Assault	43	43	0
Intimidation	5	5	0
Burglary/Breaking & Entering	1	1	0
Counterfeiting/Forgery	2	2	0
Destruction/Damage/Vandalism of Property	7	7	0
Shoplifting	4	4	0
Theft From Building	1	1	0
Theft From Motor Vehicle	3	3	0
Motor Vehicle Theft	2	2	0
Stolen Property Offenses	4	4	0
Drug/Narcotic Violations	35	35	0
Weapon Law Violations	4	4	0
Bad Checks	1	1	0
Disorderly Conduct	8	8	0
Driving Under The Influence	10	10	0
Drunkenness	5	5	0
Family Offenses (Nonviolent)	1	1	0
Liquor Law Violations	4	3	1
Trespass of Real Property	1	1	0
All Other Offenses	10	9	1
Others	7	7	0
Point Pleasant PD TOTAL	162	160	2

			# of ARRESTS	Adult Arrests	Juvenile Arrests
Point Ple	easant SP				
Forcible I	Rape		1	1	0
Forcible S	Sodomy		1	1	0
Forcible I	Fondling		2	2	0
Statutory	Rape		1	1	0
Aggravat	ed Assault		4	4	0
Simple A	ssault		19	18	1
Intimidati	on		2	2	0
Burglary/	Breaking & Enteri	ng	5	4	1
Counterfe	eiting/Forgery		1	1	0
Destructi	on/Damage/Vand	alism of Property	7	6	1 0 1
False Pre	etenses/Swindle/C	Confidence Game	5	5 0	
Theft Fro	m Building		1		
Motor Vehicle Theft			1	0	1
Drug/Narcotic Violations Gambling Equipment Violations Driving Under The Influence			67	66	1
		tions	2	2	0
		e	11	11	0
Drunkenr	ness		10	7	3
Family O	ffenses (Nonviole	nt)	2	2	0
Liquor La	w Violations		10	7	3
All Other	Offenses		20	20	0
Others			10	9	1
Point Pleas	ant SP	TOTAL	182	169	13
Mason	County	TOTAL	498	476	21
McDowe	ell Count	У			
DNR - 4	- McDowell				
Drug/Nar	cotic Violations		8	7	0
All Other	Offenses		94	88	5
DNR - 4 - M	cDowell	TOTAL	102	95	5

		# of ARRESTS	Adult Arrests	Juvenile Arrests
Mc Dowell Co SO		<u> </u>	•	
Aggravated Assault		11	11	0
Simple Assault		30	30	0
Intimidation		17	17	0
Robbery		3	3	0
-		8	8	0
Burglary/Breaking & Entering Counterfeiting/Forgery		1	1	_
Destruction/Damage/Vandalis	m of Droporty	9	9	0
_	m of Property	15	_	0
Theft From Building		2	15	0
Motor Vehicle Theft		4	2	0
Stolen Property Offenses			4	0
Drug/Narcotic Violations		23	23	0
Weapon Law Violations		3	3	0
Bad Checks		10	10	0
Driving Under The Influence		38	38	0
Drunkenness		2	2	0
Family Offenses (Nonviolent)		3	3	0
Liquor Law Violations		3	3	0
Trespass of Real Property		1	1	0
All Other Offenses		50	49	1
Others		2	2	0
Mc Dowell Co SO	TOTAL	235	234	1
Welch PD				
Aggravated Assault		3	3	0
Simple Assault		37	37	0
Intimidation		1	1	0
Robbery		4	4	0
Burglary/Breaking & Entering		1	1	0
Shoplifting		10	10	0
Theft From Building		10	10	0
Drug/Narcotic Violations		38	37	1
Drug Equipment Violations		1	1	0
Weapon Law Violations		2	2	0
Bad Checks		1	1	0
Disorderly Conduct		1	1	0
Driving Under The Influence		37	37	0
Drunkenness		25	25	0
Family Offenses (Nonviolent)		1	1	0
Liquor Law Violations		2	2	0
All Other Offenses		13	13	0
Others		2	2	0
Welch PD	TOTAL	189	188	1

				_	
			# of ARRESTS	Adult Arrests	Juvenile Arrests
Welch SP)				
Aggravate	d Assault		4	4	0
Simple Ass	sault		9	9	0
Intimidatio	n		2	2	0
Destruction	n/Damage/Vand	alism of Property	1	1	0
	otic Violations		2	2	0
Driving Un	der The Influenc	e	4	4	0
Drunkenne	ess		1	1	0
Trespass of	of Real Property		4	4	0
All Other C	Offenses		10	10	0
Others			1	1	0
Welch SP		TOTAL	38	38	0
McDowell	County	TOTAL	564	555	7
Mercer	Count	У			
BCI - Blue	efield				
Murder and	d Nonnegligent I	Manslaughter	1	1	0
Aggravate		-	2	2	0
		onfidence Game	1	1	0
Drug/Narc	otic Violations		30	23	4
All Other C			2	2	0
BCI - Bluefie	ld	TOTAL	36	29	4

		# of ARRESTS	Adult Arrests	Juvenile Arrests
Bluefield PD		<u> </u>		
Forcible Rape	<u> </u>	1	1	0
Aggravated Assault		10	10	0
Simple Assault		124	119	5
Intimidation		5	5	0
Robbery		1	1	0
Burglary/Breaking & Entering		8	8	0
Counterfeiting/Forgery		2	2	0
Destruction/Damage/Vandalis	sm of Property	22	20	2
False Pretenses/Swindle/Con	· · · · ·	3	3	0
Purse-snatching		1	0	1
Shoplifting		20	19	1
Theft From Motor Vehicle		1	1	0
Theft of Motor Vehicle Parts/A	Accessories	4	4	0
Motor Vehicle Theft		1	1	0
Stolen Property Offenses		3	3	0
Drug/Narcotic Violations		102	99	3
Drug Equipment Violations		5	5	0
Weapon Law Violations		11	11	0
Curfew/Loitering/Vagrancy Vid	olations	4	1	3
Disorderly Conduct		36	36	0
Driving Under The Influence		49	49	0
Drunkenness		47	47	0
Liquor Law Violations		11	9	2
Runaway		1	0	1
Trespass of Real Property		2	2	0
All Other Offenses		86	86	0
Others		14	14	0
Bluefield PD	TOTAL	574	556	18
Concord College Secu	rity			
Destruction/Damage/Vandalis	m of Property	1	1	0
Others		2	2	0
Concord College Security	TOTAL	3	3	0
DNR - 4 - Mercer				
All Other Offenses		51	50	1
DNR - 4 - Mercer	TOTAL	51	50	1
FIRE MARSHAL - MER	CE			
Arson		2	2	0
FIRE MARSHAL - MERCER	TOTAL	2	2	0

		# of ARRESTS	Adult Arrests	Juvenile Arrests
Matoaka PD				
Aggravated Assault		1	1	0
Destruction/Damage/Va	andalism of Property	1	1	0
Driving Under The Influe		1	1	0
Drunkenness		2	2	0
All Other Offenses		1	1	0
Matoaka PD	TOTAL	6	6	0
Mercer Co SO				
Murder and Nonneglige	nt Manslaughter	1	1	0
Forcible Sodomy		1	1	0
Forcible Fondling		1	1	0
Aggravated Assault		44	43	1
Simple Assault		186	185	1
Intimidation		15	14	1
Kidnaping/Abduction		2	2	0
Robbery		1	1	0
Burglary/Breaking & En	tering	46	46	0
Counterfeiting/Forgery		16	16	0
Destruction/Damage/Va	andalism of Property	26	25	1
False Pretenses/Swindle	e/Confidence Game	23	23	0
Impersonation		2	2	0
Purse-snatching		1	1	0
Shoplifting		19	16	3
Theft From Building		12	12	0
Theft From Motor Vehic	le	5	5	0
Theft of Motor Vehicle F	Parts/Accessories	4	4	0
Motor Vehicle Theft		13	13	0
Stolen Property Offense	es	5	5	0
Drug/Narcotic Violations	3	155	151	4
Drug Equipment Violation	ons	1	1	0
Pornography/Obscene I	Material	1	1	0
Weapon Law Violations		6	6	0
Bad Checks		225	224	1
Disorderly Conduct		39	39	0
Driving Under The Influe	ence	78	78	0
Drunkenness		25	25	0
Family Offenses (Nonvi	olent)	8	8	0
Liquor Law Violations		20	19	1
Trespass of Real Prope	rty	12	10	2
All Other Offenses		260	253	7
Others		20	20	0
Mercer Co SO	TOTAL	1,273	1,251	22

		# of ARRESTS	Adult Arrests	Juvenile Arrests
Princeton PD		<u> </u>		
Murder and Nonnegligent Ma	anslaughter	1	1	0
Forcible Fondling	3	2	2	0
Aggravated Assault		13	13	0
Simple Assault		53	53	0
Intimidation		10	10	0
Kidnaping/Abduction		2	2	0
Robbery		1	1	0
Burglary/Breaking & Entering	1	5	5	0
Counterfeiting/Forgery	•	14	14	0
Destruction/Damage/Vandali	sm of Property	13	13	0
Purse-snatching		1	1	0
Shoplifting		82	78	4
Theft From Motor Vehicle		1	1	0
Theft of Motor Vehicle Parts/	Accessories	1	0	1
Motor Vehicle Theft		4	4	0
Stolen Property Offenses		1	1	0
Drug/Narcotic Violations		22	20	2
Weapon Law Violations		4	4	0
Disorderly Conduct		57	57	0
Driving Under The Influence		36	36	0
Drunkenness		4	4	0
Family Offenses (Nonviolent))	3	3	0
Liquor Law Violations		5	5	0
Trespass of Real Property		3	3	0
All Other Offenses		119	116	3
Others		23	23	0
Princeton PD	TOTAL	480	470	10

		# of ARRESTS	Adult Arrests	Juvenile Arrests
Princeton SP		_		
Forcible Rape		1	1	0
Sexual Assault With An Obje	ct	2	2	0
Aggravated Assault		17	16	0
Simple Assault		112	109	3
Intimidation		40	40	0
Kidnaping/Abduction		2	1	1
Robbery		2	2	0
Burglary/Breaking & Entering	I	20	20	0
Counterfeiting/Forgery		9	9	0
Destruction/Damage/Vandali	sm of Property	6	6	0
False Pretenses/Swindle/Con		10	10	0
Credit Card/Automatic Teller	Fraud	1	1	0
Impersonation		1	1	0
Shoplifting		24	24	0
Theft From Motor Vehicle		1	1	0
Motor Vehicle Theft		5	5	0
Stolen Property Offenses		7	7	0
Drug/Narcotic Violations		11	11	0
Weapon Law Violations	-		2	0
Curfew/Loitering/Vagrancy V	Curfew/Loitering/Vagrancy Violations		3	0
Disorderly Conduct		2	2	0
Driving Under The Influence		76	76	0
Drunkenness		1	1	0
Family Offenses (Nonviolent)	1	1	1	0
Liquor Law Violations		1	1	0
Trespass of Real Property		1	1	0
All Other Offenses		70	70	0
Others		21	21	0
Princeton SP	TOTAL	449	444	4
tf So Regional Drug 8	. Vic			
Drug/Narcotic Violations		1	1	0
tf So Regional Drug & Vio C	rirTOTAL	1	1	0
Turnpike - Mercer				
Drug/Narcotic Violations		6	6	0
Driving Under The Influence		15	15	0
Drunkenness		1	1	0
All Other Offenses		1	1	0
Turnpike - Mercer	TOTAL	23	23	0
Mercer County	TOTAL	2,898	2,835	59
more occurry	IOIAL	2,000	2,000	33
Mineral County				

		# of ARRESTS	Adult Arrests	Juvenile Arrests
		# OF ARRESTS	Addit Arrests	Juvenile Arrests
DNR - 2 - Mineral				
Weapon Law Violations		1	1	0
All Other Offenses		20	20	0
DNR - 2 - Mineral	TOTAL	21	21	0
Keyser PD				
Forcible Rape		2	2	0
Aggravated Assault		3	3	0
Simple Assault		12	11	1
Intimidation		1	1	0
Kidnaping/Abduction		1	1	0
Robbery		1	1	0
Burglary/Breaking & Entering		6	6	0
Destruction/Damage/Van	dalism of Property	3	1	2
Shoplifting		16	14	2
Theft From Building		1	1	0
Theft From Motor Vehicle	9	3	3	0
Drug/Narcotic Violations		48	46	2
Drug Equipment Violatior	ns	2	2	0
Disorderly Conduct		16	16	0
Driving Under The Influence		47	46	1
Drunkenness		63	63	0
Liquor Law Violations		71	57	14
All Other Offenses		7	7	0
Keyser PD	TOTAL	303	281	22

	# of ARRESTS	Adult Arrests	Juvenile Arrests
Keyser SP			
Forcible Rape	2	2	0
Forcible Sodomy	1	1	0
Sexual Assault With An Object	1	1	0
Aggravated Assault	17	16	1
Simple Assault	56	56	0
Intimidation	14	14	0
Arson	1	1	0
Burglary/Breaking & Entering	7	7	0
Counterfeiting/Forgery	1	1	0
Destruction/Damage/Vandalism of Property	9	9	0
False Pretenses/Swindle/Confidence Game	4	4	0
Shoplifting	11	8	3
Theft From Motor Vehicle	2	2	0
Motor Vehicle Theft	3	3	0
Stolen Property Offenses	2	2	0
Drug/Narcotic Violations	10	10	0
Weapon Law Violations	2	2	0
Bad Checks	4	4	0
Disorderly Conduct	1	1	0
Driving Under The Influence	43	43	0
Drunkenness	2	2	0
Family Offenses (Nonviolent)	1	1	0
Liquor Law Violations	1	1	0
Trespass of Real Property	1	1	0
All Other Offenses	37	37	0
Others	6	6	0
Keyser SP TOTAL	239	235	4

		# of ARRESTS	Adult Arrests	Juvenile Arrests
Mineral Co SO		<u> </u>		
Murder and Nonneglig	ent Manslaughter	1	1	0
Aggravated Assault	·	45	45	0
Simple Assault		23	22	1
Intimidation		10	9	1
Robbery		1	1	0
Burglary/Breaking & E	ntering	2	2	0
Counterfeiting/Forgery		3	3	0
Destruction/Damage/V	andalism of Property	8	8	0
False Pretenses/Swind	lle/Confidence Game	6	6	0
Purse-snatching		1	1	0
Shoplifting		7	6	1
Motor Vehicle Theft		4	4	0
Stolen Property Offens	es	4	4	0
Drug/Narcotic Violation	ns	32	25	7
Drug Equipment Violat	ions	2	2	0
Weapon Law Violation	S	3	3	0
Bad Checks		3	3	0
Curfew/Loitering/Vagra	ancy Violations	1	1	0
Driving Under The Influ	uence	41	41	0
Drunkenness		9	8	1
Family Offenses (Nonv	riolent)	2	2	0
Liquor Law Violations		16	13	3
Runaway		1	0	1
Trespass of Real Prop	erty	14	9	5
All Other Offenses		22	20	2
Others		2	2	0
Mineral Co SO	TOTAL	263	241	22
Piedmont PD				
Aggravated Assault	<u></u>	1	1	0
Burglary/Breaking & E	ntering	1	1	0
Piedmont PD	TOTAL	2	2	0

			# of ARRESTS	Adult Arrests	Juvenile Arrests
Potomac	State College	ge Pc			
Simple As			5	4	1
Intimidatio			3	3	0
	Breaking & Enterir	ng	1	1	0
• •	n/Damage/Vanda	•	3	2	1
	perty Offenses	, ,	2	2	0
	otic Violations		31	31	0
	aw Violations		1	0	1
Disorderly			7	7	0
Driving Ur	nder The Influence	е	3	3	0
Drunkenne			17	16	1
Liquor Lav	w Violations		58	57	1
Trespass	of Real Property		3	2	1
All Other (4	4	0
Potomac Sta	ate College Pol	ice TOTAL	138	132	6
Mineral	County	TOTAL	966	912	54
Mingo	Count	У			
DNR - 5 -	Mingo				
Bad Chec	ks		1	1	0
All Other (Offenses		81	69	9
DNR - 5 - Mi	ngo	TOTAL	82	70	9
Gilbert S	P				
Sexual As	sault With An Ob	ject	1	1	0
Aggravate	d Assault		7	7	0
Simple As	sault		7	7	0
Intimidatio	n		1	1	0
Burglary/E	Breaking & Enterir	ng	3	3	0
Counterfe	iting/Forgery		2	2	0
Destructio	n/Damage/Vanda	alism of Property	3	3	0
Drug/Narc	otic Violations		7	7	0
Drug Equi	pment Violations		3	3	0
Pornograp	hy/Obscene Mate	erial	1	1	0
Weapon L	aw Violations		3	3	0
Driving Ur	nder The Influence	Э	2	2	0
Drunkenne	ess		2	2	0
Liquor Lav	w Violations		6	5	1
· · · · · · · · · · · · · · · · · · ·	of Real Property		2	2	0
All Other (3	3	0
Others			5	5	0
Gilbert SP		TOTAL	58	57	1

		# of ARRESTS	Adult Arrests	Juvenile Arrests
Mingo Co SO				
Aggravated Assault		2	2	0
Simple Assault		35	35	0
Intimidation		3	3	0
Driving Under The Influ	uence	24	24	0
Mingo Co SO	TOTAL	64	64	0
Williamson PD				
Aggravated Assault		3	3	0
Simple Assault		25	25	0
Burglary/Breaking & E	ntering	4	4	0
Counterfeiting/Forgery		17	17	0
Destruction/Damage/V		8	8	0
False Pretenses/Swind		1	1	0
Motor Vehicle Theft		1	1	0
Stolen Property Offens	ses	1	1	0
Drug/Narcotic Violation		5	5	0
Weapon Law Violation		1	1	0
Disorderly Conduct		4	4	0
Driving Under The Influ	uence	9	9	0
Drunkenness		3	3	0
All Other Offenses		11	11	0
Others		5	5	0
Williamson PD	TOTAL	98	98	0
Williamson SP				
Forcible Fondling		2	2	0
Aggravated Assault		23	23	0
Simple Assault		28	26	2
Intimidation		16	16	0
Burglary/Breaking & Er	ntering	2	2	0
Counterfeiting/Forgery		1	1	0
Destruction/Damage/V	andalism of Property	3	3	0
False Pretenses/Swind	dle/Confidence Game	1	1	0
Motor Vehicle Theft		6	6	0
Stolen Property Offens	ses	3	3	0
Drug/Narcotic Violation	าร	122	121	1
Weapon Law Violation	S	4	4	0
Disorderly Conduct		11	11	0
Driving Under The Influ	uence	10	9	1
Drunkenness		23	23	0
Liquor Law Violations		7	7	0
All Other Offenses		48	44	4
Others		3	3	0
Williamson SP	TOTAL	313	305	8

			# of ARRESTS	Adult Arrests	Juvenile Arrests
Mingo	County	TOTAL	615	594	18
Monong	galia Count	У			
DNR - 1	- Monongalia	1			
All Other	r Offenses		120	111	7
DNR - 1 - N	lonongalia	TOTAL	120	111	7
	ARSHAL - Mo	nonç			
Arson		<u>-</u>	2	2	0
FIRE MARS	SHAL - Monong	alia TOTAL	2	2	0
Granvill	e PD				
Others			2	2	0
Granville P	סי	TOTAL	2	2	0
Monong	jalia Co SO				
Murder a	and Nonnegligent N	Manslaughter	2	2	0
Aggrava	ted Assault		20	19	1
Simple A	Assault		63	61	2
Intimidat	tion		7	7	0
Robbery	,		2	2	0
Burglary	/Breaking & Enteri	ng	10	10	0
Counterf	feiting/Forgery		5	5	0
Destruct	ion/Damage/Vanda	alism of Property	12	11	1
False Pr	etenses/Swindle/C	onfidence Game	9	9	0
Shopliftir			12	8	4
	om Building		4	4	0
Theft Fro	om Motor Vehicle		2	1	1
	Motor Vehicle Part	s/Accessories	1	1	0
	ehicle Theft		4	3	1
	roperty Offenses		8	8	0
_	rcotic Violations		58	55	3
	Law Violations		7	7	0
Bad Che			2	2	0
	ly Conduct		5	5	0
_	Jnder The Influenc	е	222	221	1
Drunken			5	5	0
-	aw Violations		13	12	1
Runawa	=		1	0	1
	s of Real Property		1	1	0
	r Offenses		75	73	2
Others	0.00		21	18	3
Monongali	a Co SO	TOTAL	571	550	21

		# of ARRESTS	Adult Arrests	Juvenile Arrests
Morgantown PD				
Murder and Nonnegligent Ma	anslaughter	1	1	0
Aggravated Assault		17	15	2
Simple Assault		128	101	27
Intimidation		4	2	2
Kidnaping/Abduction		1	1	0
Robbery		7	5	2
Burglary/Breaking & Entering	9	24	16	8
Counterfeiting/Forgery		15	15	0
Destruction/Damage/Vandal	ism of Property	35	27	8
False Pretenses/Swindle/Co	nfidence Game	9	9	0
Credit Card/Automatic Teller	· Fraud	3	3	0
Welfare Fraud		1	1	0
Shoplifting		30	24	6
Theft From Building		9	8	1
Theft From Motor Vehicle		3	1	2
Motor Vehicle Theft		5	2	3
Stolen Property Offenses		6	5	1
Drug/Narcotic Violations		81	63	18
Drug Equipment Violations		1	1	0
Weapon Law Violations		6	5	1
Bad Checks		1	1	0
Curfew/Loitering/Vagrancy V	iolations	3	0	3
Disorderly Conduct		88	82	6
Driving Under The Influence		135	135	0
Drunkenness		88	81	7
Family Offenses (Nonviolent)	1	1	0
Liquor Law Violations		27	23	4
Runaway		6	0	6
Trespass of Real Property		19	12	7
All Other Offenses		130	115	15
Others		21	19	2
Morgantown PD	TOTAL	905	774	131

	# of ARRESTS	Adult Arrests	Juvenile Arrests
Morgantown SP			
Incest	2	2	0
Aggravated Assault	9	8	1
Simple Assault	49	45	4
Intimidation	15	15	0
Arson	2	2	0
Burglary/Breaking & Entering	3	3	0
Counterfeiting/Forgery	14	14	0
Destruction/Damage/Vandalism of Property	9	5	4
False Pretenses/Swindle/Confidence Game	5	5	0
Credit Card/Automatic Teller Fraud	1	1	0
Shoplifting	135	100	34
Theft From Building	3	3	0
Theft From Motor Vehicle	2	0	2
Motor Vehicle Theft	2	2	0
Stolen Property Offenses	4	4	0
Drug/Narcotic Violations	45	43	2
Weapon Law Violations	1	0	1
Disorderly Conduct	1	1	0
Driving Under The Influence	69	69	0
Drunkenness	5	3	2
Family Offenses (Nonviolent)	2	2	0
Runaway	5	0	5
Trespass of Real Property	12	9	3
All Other Offenses	30	29	1
Others	10	10	0
lorgantown SP TOTAL	435	375	59

		# of ARRESTS	Adult Arrests	Juvenile Arrests
Star City PD				
Aggravated Assault		2	2	0
Simple Assault		8	8	0
Intimidation		2	1	1
Destruction/Damage/Va	andalism of Property	3	0	3
Stolen Property Offens		1	1	0
Drug/Narcotic Violation		19	19	0
Drug Equipment Violati	ons	2	2	0
Weapon Law Violations	5	3	3	0
Bad Checks		1	1	0
Disorderly Conduct		5	5	0
Driving Under The Influ	ience	64	63	1
Drunkenness		15	15	0
Liquor Law Violations		1	1	0
Trespass of Real Prope	erty	1	0	1
All Other Offenses		5	5	0
Others		3	3	0
Star City PD	TOTAL	135	129	6
tf Monongalia Val	lev Dru			
False Pretenses/Swind		2	2	0
Drug/Narcotic Violation		44	44	0
tf Monongalia Valley D		46	46	0
Westover PD				
Aggravated Assault		3	3	0
Simple Assault		6	6	0
Intimidation		1	1	0
Robbery		3	3	0
Counterfeiting/Forgery		3	3	0
Destruction/Damage/Va	andalism of Property	5	3	2
Shoplifting		9	4	5
Drug/Narcotic Violation	S	9	9	0
Disorderly Conduct		7	7	0
Driving Under The Influ	ience	23	23	0
Drunkenness		10	10	0
Liquor Law Violations		3	3	0
Trespass of Real Prope	erty	1	1	0
All Other Offenses		5	4	1
Others		2	2	0
Westover PD	TOTAL	90	82	8

		# of ARRESTS	Adult Arrests	Juvenile Arrests
WV UNIVERSITY - PO	LICI	_		
Forcible Fondling		1	1	0
Simple Assault		14	13	1
Intimidation		1	1	0
Destruction/Damage/Vanda	lism of Property	7	7	0
False Pretenses/Swindle/Co	onfidence Game	2	2	0
Shoplifting		3	3	0
Theft From Building		7	7	0
Theft From Motor Vehicle		3	3	0
Motor Vehicle Theft		1	1	0
Stolen Property Offenses		3	3	0
Drug/Narcotic Violations		91	88	3
Disorderly Conduct		18	18	0
Driving Under The Influence)	21	21	0
Drunkenness		97	96	1
Liquor Law Violations		290	284	6
All Other Offenses		12	12	0
Others		4	4	0
WV UNIVERSITY - POLICE	TOTAL	575	564	11
MONONGALI County	TOTAL	2,881	2,635	243
Monroe County	/			
DNR - 4 - Monroe				
All Other Offenses		35	25	10
DNR - 4 - Monroe	TOTAL	35	25	10
Monroe Co SO				
Aggravated Assault		2	2	0
Simple Assault		8	8	0
Intimidation		2	2	0
Burglary/Breaking & Enterin	g	3	3	0
Counterfeiting/Forgery		2	2	0
Destruction/Damage/Vanda	lism of Property	5	5	0
Theft From Building		1	1	0
Disorderly Conduct		1	1	0
Driving Under The Influence)	3	3	0
Drunkenness		1	1	0
All Other Offenses		9	9	0
Monroe Co SO	TOTAL	37	37	0
Peterstown PD				
Driving Under The Influence)	1	1	0
Peterstown PD	TOTAL	1	1	0

		# of ARRESTS	Adult Arrests	Juvenile Arrests
Union SP				
Murder and Nonnegli	gent Manslaughter	1	1	0
Aggravated Assault	· ·	6	6	0
Simple Assault		17	17	0
Intimidation		8	7	1
Burglary/Breaking & E	Entering	5	1	4
Counterfeiting/Forger	у	4	4	0
Destruction/Damage/	Vandalism of Property	3	3	0
False Pretenses/Swir	ndle/Confidence Game	1	1	0
Theft From Building		5	5	0
Motor Vehicle Theft		11	11	0
Drug/Narcotic Violation	ons	1	1	0
Bad Checks		1	1	0
Disorderly Conduct		2	1	1
Driving Under The Inf	luence	8	8	0
Trespass of Real Pro	perty	2	2	0
All Other Offenses		10	10	0
Others		4	4	0
Union SP	TOTAL	89	83	6
Monroe Count	y TOTAL	162	146	16
Morgan Co	unty			
Berkeley Springs				
Forcible Rape		1	1	0
Aggravated Assault		5	5	0
Simple Assault		3	3	0
Intimidation		2	2	0
Burglary/Breaking & E	Entering	1	1	0
Counterfeiting/Forger		1	1	0
	ndle/Confidence Game	1	1	0
Theft From Building		2	2	0
Stolen Property Offer	nses	1	1	0
Drug/Narcotic Violation	ons	6	6	0
Disorderly Conduct		1	1	0
Driving Under The Inf	fluence	12	12	0
Trespass of Real Pro		1	1	0
All Other Offenses	. ,	8	8	0
Others		4	4	0
Berkeley Springs SP	TOTAL	49	49	0
DNR - 2 - Morgan	ı			
False Pretenses/Swir	ndle/Confidence Game	1	1	0
All Other Offenses		43	42	1
DNR - 2 - Morgan	TOTAL	44	43	1

		# of ARRESTS	Adult Arrests	Juvenile Arrests
Morgan Co SO		-	·	
Murder and Nonnegliger	t Manslaughter	1	1	0
Forcible Sodomy		1	1	0
Aggravated Assault		5	5	0
Simple Assault		10	10	0
Kidnaping/Abduction		4	4	0
Burglary/Breaking & Ente	ering	3	3	0
False Pretenses/Swindle	/Confidence Game	1	1	0
Shoplifting		1	1	0
Drug/Narcotic Violations		14	14	0
Weapon Law Violations		2	2	0
Disorderly Conduct		4	0	4
Driving Under The Influe	nce	20	20	0
Drunkenness		4	4	0
Trespass of Real Proper	ty	4	0	4
All Other Offenses		2	2	0
Others		1	1	0
Morgan Co SO	TOTAL	77	69	8
Paw Paw PD				
Aggravated Assault		1	1	0
Simple Assault		1	1	0
Drug/Narcotic Violations		1	1	0
Drunkenness		1	1	0
Paw Paw PD	TOTAL	4	4	0
Morgan County	TOTAL	174	165	9
Nicholas Cour	nty			
DNR - 3 - Nicholas				
All Other Offenses		122	113	9
DNR - 3 - Nicholas	TOTAL	122	113	9

	# of ARRESTS	Adult Arrests	Juvenile Arrests
Nicholas Co SO			
Forcible Rape	5	5	0
Forcible Fondling	1	1	0
Aggravated Assault	18	18	0
Simple Assault	87	86	1
Intimidation	33	33	0
Robbery	2	2	0
Arson	1	1	0
Burglary/Breaking & Entering	30	30	0
Counterfeiting/Forgery	2	2	0
Destruction/Damage/Vandalism of Property	11	10	1
False Pretenses/Swindle/Confidence Game	19	19	0
Credit Card/Automatic Teller Fraud	9	9	0
Shoplifting	19	18	1
Theft From Building	9	9	0
Theft From Motor Vehicle	1	1	0
Theft of Motor Vehicle Parts/Accessories	4	4	0
Motor Vehicle Theft	6	6	0
Stolen Property Offenses	1	1	0
Drug/Narcotic Violations	13	11	2
Pornography/Obscene Material	2	2	0
Weapon Law Violations	4	4	0
Bad Checks	56	56	0
Disorderly Conduct	1	1	0
Driving Under The Influence	47	46	1
Drunkenness	6	6	0
Family Offenses (Nonviolent)	2	2	0
Liquor Law Violations	6	3	3
Runaway	2	0	2
Trespass of Real Property	6	6	0
All Other Offenses	163	160	3
Others	17	17	0
cholas Co SO TOTAL	583	569	14

		# of ARRESTS	Adult Arrests	Juvenile Arrests
Richwood SP		<u> </u>		
Sexual Assault With An C	 Obiect	1	1	0
Forcible Fondling	,	1	0	1
Statutory Rape		1	1	0
Aggravated Assault		11	11	0
Simple Assault		9	9	0
Intimidation		1	1	0
Burglary/Breaking & Ente	erina	2	1	1
Counterfeiting/Forgery	0	1	1	0
Destruction/Damage/Van	dalism of Property	2	2	0
False Pretenses/Swindle		1	1	0
Shoplifting		2	2	0
Motor Vehicle Theft		1	1	0
Drug/Narcotic Violations		15	13	2
Weapon Law Violations		1	1	0
Driving Under The Influer	nce	11	11	0
Drunkenness		9	9	0
Liquor Law Violations		1	1	0
All Other Offenses		6	6	0
Richwood SP	TOTAL	76	72	4
Summersville PD				
Aggravated Assault		2	2	0
Simple Assault		21	18	3
Intimidation		6	6	0
Burglary/Breaking & Ente	erina	4	4	0
Counterfeiting/Forgery	0	7	7	0
Destruction/Damage/Van	dalism of Property	7	5	2
False Pretenses/Swindle		6	6	0
Credit Card/Automatic Te	eller Fraud	3	3	0
Shoplifting		22	20	2
Theft From Motor Vehicle	9	2	2	0
Motor Vehicle Theft		4	2	2
Drug/Narcotic Violations		27	27	0
Weapon Law Violations		1	1	0
Disorderly Conduct		2	2	0
Driving Under The Influer	nce	13	13	0
Drunkenness		18	18	0
Liquor Law Violations		22	20	2
Runaway		1	0	1
All Other Offenses		8	8	0
Others		12	12	0
Summersville PD	TOTAL	188	176	12

			# of ARRESTS	Adult Arrests	Juvenile Arrests
Summersvil	le SP				
Aggravated As	sault		3	3	0
Simple Assaul			11	11	0
Intimidation			1	1	0
Counterfeiting/	Forgery		3	3	0
Destruction/Da	mage/Vanda	alism of Property	2	2	0
False Pretense	es/Swindle/C	onfidence Game	1	1	0
Shoplifting			1	1	0
Motor Vehicle	Theft		2	2	0
Drug/Narcotic	Violations		13	13	0
Weapon Law \	/iolations		3	3	0
Driving Under	The Influence	е	4	4	0
Drunkenness			10	9	1
Family Offense	es (Nonvioler	nt)	1	1	0
Liquor Law Vic	olations		2	2	0
All Other Offer	nses		7	7	0
Others			2	2	0
Summersville S	P	TOTAL	66	65	1
tf Central W	V Drug				
Drug/Narcotic	Violations		9	8	1
Drug Equipme	nt Violations		4	4	0
All Other Offer	nses		1	1	0
tf Central WV Di	rug	TOTAL	14	13	1
NICHOLAS C	County	TOTAL	1,049	1,008	41
Ohio	Count	У			
Bethlehem F	PD				
Driving Under	The Influence	<u>——</u> е	1	1	0
All Other Offer	nses		3	3	0
Bethlehem PD		TOTAL	4	4	0
DNR - 1 - Oh	io				
Drunkenness			1	1	0
All Other Offer	nses		20	20	0
DNR - 1 - Ohio		TOTAL	21	21	0

		# of ARRESTS	Adult Arrests	Juvenile Arrests
Ohio Co SO		•	<u>-</u> u	
Sexual Assault With A	n Object	1	1	0
Forcible Fondling		1	1	0
Aggravated Assault		10	10	0
Simple Assault		21	20	1
Intimidation		2	2	0
Burglary/Breaking & E	ntering	3	3	0
Shoplifting		17	13	4
Motor Vehicle Theft		1	1	0
Stolen Property Offens	ses	1	1	0
Drug/Narcotic Violatio	ns	23	23	0
Assisting or Promoting	Prostitution	2	2	0
Weapon Law Violation	ns .	2	2	0
Disorderly Conduct		2	2	0
Driving Under The Infl	uence	69	69	0
Drunkenness		6	6	0
Liquor Law Violations		2	2	0
Trespass of Real Prop	perty	1	1	0
All Other Offenses		76	76	0
Others		1	1	0
Ohio Co SO	TOTAL	241	236	5
tf Ohio Valley Dru	ıg & Vio			
Drug/Narcotic Violatio	ns	7	7	0
Drug Equipment Violations		1	1	0
All Other Offenses		1	1	0
tf Ohio Valley Drug & Vio CrimTOTAL		9	9	0
Triadelphia PD				
Driving Under The Infl	uence	1	1	0
Triadelphia PD	TOTAL	1	1	0

	# of ARRESTS	Adult Arrests	Juvenile Arrests
/heeling PD			
Aggravated Assault	41	40	0
Simple Assault	186	180	6
Intimidation	40	39	1
Kidnaping/Abduction	1	1	0
Robbery	8	8	0
Arson	1	1	0
Burglary/Breaking & Entering	23	20	3
Counterfeiting/Forgery	9	9	0
Destruction/Damage/Vandalism of Property	y 14	14	0
False Pretenses/Swindle/Confidence Game	e 7	7	0
Credit Card/Automatic Teller Fraud	4	4	0
Impersonation	1	1	0
Shoplifting	30	22	8
Theft From Building	2	2	0
Theft From Motor Vehicle	6	4	2
Theft of Motor Vehicle Parts/Accessories	1	1	0
Motor Vehicle Theft	5	4	1
Stolen Property Offenses	7	5	2
Drug/Narcotic Violations	103	92	10
Drug Equipment Violations	1	1	0
Prostitution	4	4	0
Assisting or Promoting Prostitution	8	8	0
Pornography/Obscene Material	1	1	0
Weapon Law Violations	10	10	0
Bad Checks	4	4	0
Curfew/Loitering/Vagrancy Violations	9	0	9
Disorderly Conduct	26	24	2
Driving Under The Influence	77	77	0
Drunkenness	68	65	1
Family Offenses (Nonviolent)	1	1	0
Liquor Law Violations	42	33	9
Trespass of Real Property	11	10	0
All Other Offenses	276	268	7
Others	24	21	2
eeling PD TOTAL	1,051	981	63

			# of ARRESTS	Adult Arrests	Juvenile Arrests
Wheeling	g SP				
Forcible F	Rape		1	1	0
Forcible Fondling			2	2	0
Statutory	Rape		1	1	0
Aggravate	ed Assault		2	2	0
Simple As	ssault		11	11	0
Intimidation	on		3	3	0
Robbery			2	2	0
Burglary/l	Breaking & Enteri	ng	1	1	0
Destruction	on/Damage/Vanda	alism of Property	3	3	0
False Pre	etenses/Swindle/C	onfidence Game	2	2	0
Shopliftin	g		8	6	2
Drug/Nar	cotic Violations		45	45	0
Weapon I	Law Violations		2	2	0
Disorderly	y Conduct		1	1	0
Driving U	nder The Influenc	е	33	33	0
Drunkenn	ness		5	5	0
Liquor La	w Violations		20	13	7
Trespass	of Real Property		2	2	0
All Other	Offenses		32	31	1
Others			1	1	0
Wheeling S	P	TOTAL	177	167	10
Ohio	County	TOTAL	1,504	1,419	78
	on Count	у			
DNR - 2 -	- Pendleton				
Weapon I	Law Violations		1	1	0
All Other	Offenses		36	34	2
DNR - 2 - Pe	endleton	TOTAL	37	35	2
Franklin	SP				
Forcible F	Rape		1	1	0
Forcible F			1	1	0
Aggravate	ed Assault		1	1	0
Simple As			18	18	0
	on/Damage/Vanda	alism of Property	1	0	1
	cotic Violations		2	1	1
Weapon Law Violations			3	3	0
Driving Under The Influence			12	12	0
	w Violations		12	7	5
	of Real Property		1	1	0
All Other			18	6	12
Franklin SP)	TOTAL	70	51	19

		# of ARRESTS	Adult Arrests	Juvenile Arrests
Pendleton Co SO		· · · · · · · · · · · · · · · · · · ·		
Simple Assault		3	1	2
Drug/Narcotic Violations		4	2	2
Weapon Law Violations		1	1	0
Driving Under The Influence	e	3	3	0
Trespass of Real Property		1	1	0
All Other Offenses		1	1	0
Pendleton Co SO	TOTAL	13	9	4
Pendleton County	TOTAL	120	95	25
Pleasants Count	у			
DNR - 6 - Pleasants				
Drug/Narcotic Violations		2	1	1
All Other Offenses		30	30	0
DNR - 6 - Pleasants	TOTAL	32	31	1
FIRE MARSHAL - PL	EAS/			
Arson		1	0	1
FIRE MARSHAL - PLEASA	NTSTOTAL	1	0	1
Pleasants Co SO				
Aggravated Assault		1	0	1
Simple Assault		13	13	0
Burglary/Breaking & Enteri		3	1	2
Destruction/Damage/Vanda	alism of Property	1	1	0
Drug/Narcotic Violations		3 1	3	0
Weapon Law Violations		1 12	1 12	0 0
Driving Under The Influence All Other Offenses	e	2	2	0
Pleasants Co SO	TOTAL	36	33	3
St Marys PD	TOTAL	30	33	3
		4	4	0
Aggravated Assault Simple Assault		9	8	0 1
False Pretenses/Swindle/C	Confidence Game	2	2	0
Drug/Narcotic Violations	James James	4	4	0
Pornography/Obscene Mat	erial	1	1	0
Disorderly Conduct		1	1	0
Driving Under The Influence	e	7	7	0
Drunkenness		1	1	0
Family Offenses (Nonviole	nt)	1	1	0
Liquor Law Violations		2	0	2
Others		1	1	0
St Marys PD	TOTAL	33	30	3

		# of ARRESTS	Adult Arrests	Juvenile Arrests
St Marys SP				
Sexual Assault With An Ol	 piect	1	1	0
Simple Assault	•	4	4	0
Burglary/Breaking & Enter	ing	1	1	0
Drug/Narcotic Violations		2	2	0
Drug Equipment Violations	3	1	1	0
Driving Under The Influence		1	1	0
Family Offenses (Nonviole	ent)	1	1	0
All Other Offenses		6	6	0
St Marys SP	TOTAL	17	17	0
Pleasants County	TOTAL	119	111	8
Pocahontas Count	ty			
DNR - 3 - Pocahonta	<u>s</u>			
All Other Offenses		46	44	2
DNR - 3 - Pocahontas	TOTAL	46	44	2
Marlinton SP				
Forcible Rape		1	1	0
Forcible Fondling		1	1	0
Aggravated Assault		14	13	1
Simple Assault		30	29	1
Intimidation		4	4	0
Burglary/Breaking & Enter	ing	6	6	0
Counterfeiting/Forgery		2	2	0
Destruction/Damage/Vand	lalism of Property	7	7	0
False Pretenses/Swindle/0	Confidence Game	1	1	0
Credit Card/Automatic Tell	ler Fraud	1	1	0
Shoplifting		3	3	0
Theft From Building		2	2	0
Motor Vehicle Theft		1	1	0
Drug/Narcotic Violations		78	77	1
Weapon Law Violations		2	2	0
Bad Checks		1	1	0
Driving Under The Influence	ce	39	39	0
Drunkenness		1	1	0
Liquor Law Violations		12	10	2
Trespass of Real Property		3	3	0
All Other Offenses		15	15	0
Others		8	8	0
Marlinton SP	TOTAL	232	227	5

		# of ARRESTS	Adult Arrests	Juvenile Arrests
Pocahontas Co SO				L
Simple Assault		10	10	0
Destruction/Damage/Vanda	alism of Property	1	1	0
Theft From Building	. ,	1	1	0
Driving Under The Influence	e	6	6	0
Others		1	1	0
Pocahontas Co SO	TOTAL	19	19	0
Pocahontas County	TOTAL	297	290	7
Preston Count	у			
DNR - 1 - Preston				
Driving Under The Influence	<u>—</u> e	2	2	0
Drunkenness		1	1	0
Trespass of Real Property		4	3	1
All Other Offenses		117	105	6
DNR - 1 - Preston	TOTAL	124	111	7
Kingwood SP				
Murder and Nonnegligent N	Manslaughter	1	1	0
Forcible Rape		1	1	0
Sexual Assault With An Ob	ject	1	1	0
Forcible Fondling		1	1	0
Statutory Rape		1	1	0
Aggravated Assault		7	7	0
Simple Assault		21	21	0
Burglary/Breaking & Enterion	ng	6	6	0
Counterfeiting/Forgery		1	1	0
Destruction/Damage/Vanda	alism of Property	4	4	0
False Pretenses/Swindle/C	onfidence Game	1	1	0
Theft From Motor Vehicle		1	1	0
Motor Vehicle Theft		1	1	0
Stolen Property Offenses		1	1	0
Drug/Narcotic Violations		12	12	0
Bad Checks		5	5	0
Driving Under The Influence	e	25	25	0
Runaway		1	0	1
Trespass of Real Property		1	1	0
All Other Offenses		9	9	0
Others		9	9	0
Kingwood SP	TOTAL	110	109	1
Masontown PD				
Driving Under The Influence	<u>e</u>	1	1	0
Masontown PD	TOTAL	1	1	0

		# of ARRESTS	Adult Arrests	Juvenile Arrests
Preston Co SO				
Aggravated Assault		1	1	0
Simple Assault		6	6	0
Burglary/Breaking & Entering		1	1	0
False Pretenses/Swindle/Con	fidence Game	1	1	0
Motor Vehicle Theft		2	2	0
Bad Checks		5	5	0
Driving Under The Influence		12	12	0
All Other Offenses		10	10	0
Preston Co SO	TOTAL	38	38	0
Reedsville PD				
Driving Under The Influence		1	1	0
Reedsville PD	TOTAL	1	1	0
Terra Alta PD				
Simple Assault	<u> </u>	1	1	0
Terra Alta PD	TOTAL	1	1	0
Preston County	TOTAL	275	261	8
Putnam County				
DNR - 5 - Putnam				
Weapon Law Violations		1	1	0
Trespass of Real Property		1	1	0
All Other Offenses		52	51	1
DNR - 5 - Putnam	TOTAL	54	53	1
Eleanor PD				
Driving Under The Influence		1	1	0
Eleanor PD	TOTAL	1	1	0

		# of ARRESTS	Adult Arrests	Juvenile Arrests
Hurricane PD				
Simple Assault		7	7	0
Intimidation		6	6	0
Burglary/Breaking & En	ntering	1	1	0
Counterfeiting/Forgery		1	1	0
Theft From Building		2	2	0
Theft From Motor Vehic	cle	1	1	0
Stolen Property Offense	es	3	3	0
Drug/Narcotic Violation	S	8	8	0
Weapon Law Violations	3	2	2	0
Disorderly Conduct		3	3	0
Driving Under The Influ	ence	23	23	0
Trespass of Real Prope	erty	1	1	0
All Other Offenses		19	19	0
Others		1	1	0
Hurricane PD	TOTAL	78	78	0

		# of ARRESTS	Adult Arrests	Juvenile Arrests
Putnam Co SO				
Forcible Fondling		2	2	0
Aggravated Assault		20	20	0
Simple Assault		138	137	1
Intimidation		20	20	0
Robbery		3	3	0
Arson		1	1	0
Burglary/Breaking & Ente	ring	10	10	0
Counterfeiting/Forgery		4	4	0
Destruction/Damage/Van	dalism of Property	20	20	0
False Pretenses/Swindle/	Confidence Game	8	8	0
Credit Card/Automatic Te	ller Fraud	1	1	0
Shoplifting		13	13	0
Theft From Building		1	1	0
Theft From Motor Vehicle		17	15	2
Motor Vehicle Theft		4	4	0
Stolen Property Offenses		3	3	0
Drug/Narcotic Violations		43	43	0
Drug Equipment Violation	S	4	4	0
Weapon Law Violations		6	6	0
Bad Checks		49	49	0
Driving Under The Influer	nce	66	65	1
Drunkenness		1	1	0
Family Offenses (Nonviol	ent)	3	3	0
Liquor Law Violations	·	1	1	0
Trespass of Real Propert	у	5	5	0
All Other Offenses		38	38	0
Others		19	19	0
ıtnam Co SO	TOTAL	500	496	4
Winfield PD				
Aggravated Assault		2	2	0
Simple Assault		1	1	0
Driving Under The Influer	nce	3	3	0
Liquor Law Violations		2	2	0
Others		1	1	0
infield PD	TOTAL	9	9	0
	IOIAL	•	•	•

			# of ARRESTS	Adult Arrests	Juvenile Arrests
Winfield SP					
Forcible Fondlin	ıa		1	0	1
Aggravated Ass	-		7	6	1
Simple Assault			33	28	5
Intimidation			12	12	0
Kidnaping/Abdu	ction		1	1	0
Burglary/Breakir	ng & Enteri	ng	2	2	0
Counterfeiting/F			5	5	0
Destruction/Dan	nage/Vand	alism of Property	6	6	0
False Pretenses	s/Swindle/C	onfidence Game	7	7	0
Shoplifting			7	6	1
Theft From Build	ding		1	1	0
Theft From Moto	or Vehicle		3	3	0
Motor Vehicle T	heft		3	3	0
Drug/Narcotic V	iolations		22	22	0
Drug Equipment	t Violations		7	7	0
Weapon Law Vi	olations		1	1	0
Disorderly Cond	luct		3	2	1
Driving Under T	he Influenc	e	29	29	0
Drunkenness			1	1	0
Liquor Law Viola	ations		12	12	0
All Other Offens	ses		28	24	4
Others			12	12	0
Winfield SP		TOTAL	203	190	13
Putnam Co	ounty	TOTAL	845	827	18
RALEIGH	Count	У			
BCI - Beckley	<i>'</i>				
Drug/Narcotic V	iolations		33	30	3
Weapon Law Vi	olations		2	2	0
BCI - Beckley TOTAL		35	32	3	

		# of ARRESTS	Adult Arrests	Juvenile Arrests
eckley PD		-		
Murder and Nonnegligent Mansl	– aughter	2	2	0
Forcible Sodomy		2	1	1
Forcible Fondling		2	2	0
Statutory Rape		2	1	1
Aggravated Assault		70	67	3
Simple Assault		307	264	43
Intimidation		34	29	5
Robbery		13	10	3
Arson		4	3	1
Burglary/Breaking & Entering		22	18	4
Counterfeiting/Forgery		20	20	0
Destruction/Damage/Vandalism	of Property	65	55	10
False Pretenses/Swindle/Confide	ence Game	44	42	2
Credit Card/Automatic Teller Fra	ud	1	1	0
Impersonation		2	2	0
Shoplifting		251	196	55
Theft From Building		27	24	3
Theft From Coin Operated Mach	ine or Device	1	1	0
Theft From Motor Vehicle		11	9	2
Theft of Motor Vehicle Parts/Acc	essories	1	1	0
Motor Vehicle Theft		19	16	3
Stolen Property Offenses		2	2	0
Drug/Narcotic Violations		9	9	0
Prostitution		1	1	0
Assisting or Promoting Prostitution	on	1	1	0
Pornography/Obscene Material		1	1	0
Weapon Law Violations		10	5	5
Curfew/Loitering/Vagrancy Viola	tions	7	0	7
Disorderly Conduct		45	42	3
Driving Under The Influence		110	109	1
Drunkenness		803	803	0
Liquor Law Violations		89	75	14
Runaway		12	0	12
Trespass of Real Property		43	32	11
All Other Offenses		359	329	30
Others		64	63	1
ckley PD	TOTAL	2,456	2,236	220

		# of ARRESTS	Adult Arrests	Juvenile Arrests
Beckley SP				
Sexual Assault With An	Object	1	0	1
Forcible Fondling	•	4	4	0
Aggravated Assault		19	19	0
Simple Assault		61	60	1
Intimidation		8	8	0
Kidnaping/Abduction		1	1	0
Burglary/Breaking & Ent	ering	13	9	4
Counterfeiting/Forgery		9	9	0
Destruction/Damage/Va	ndalism of Property	13	13	0
False Pretenses/Swindle	e/Confidence Game	6	6	0
Impersonation		1	1	0
Purse-snatching		2	2	0
Shoplifting		11	9	2
Theft From Motor Vehicle	е	1	1	0
Theft of Motor Vehicle P	arts/Accessories	1	1	0
Motor Vehicle Theft		2	2	0
Stolen Property Offense	S	7	7	0
Drug/Narcotic Violations		36	33	3
Pornography/Obscene N	/laterial	1	1	0
Weapon Law Violations		3	3	0
Bad Checks		1	1	0
Disorderly Conduct		1	1	0
Driving Under The Influe	ence	56	56	0
Drunkenness		7	7	0
Liquor Law Violations		2	2	0
All Other Offenses		50	50	0
Others		24	24	0
eckley SP	TOTAL	341	330	11
DNR - 4 - Raleigh				
All Other Offenses		53	48	4
NR - 4 - Raleigh	TOTAL	53	48	4

# of ARRESTS	Adult Arrests	Juvenile Arrests
1	1	0
1	1	0
38	38	0
156	155	1
41	41	0
1	1	0
8	8	0
4	4	0
9		0
5		0
28	_	0
_	_	0
	_	0
_ 1		0
41	39	2
		0
	_	0
3		0
		0
2	_	0
1		0
_		0
		0
		0
		0
	_	0
		0
	_	2
		0
		2
		0
		7
1,100	1,102	,
1	1	0
		0
		0
		0
		0
_		0
		-
14	14	0
	1 1 38 156 41 1 8 4 9 5 28 18 2 1 41 5 4 3 8	1 1 1 1 1 38 38 38 156 155 41 41 41 1 1 8 8 8 4 4 9 9 9 5 5 5 28 28 18 18 18 2 2 2 1 1 1 41 39 5 5 5 4 4 4 3 3 3 8 8 8 2 2 2 1 1 1 1 2 2 2 189 189 189 13 78 78 53 53 16 16 38 36 11 11 303 301 59 59 1,139 1,132

		# of ARRESTS	Adult Arrests	Juvenile Arrests
tf Tri Latoral Drug Ne	04W0F	L		3 3 3 3 3 3 3 3 3 3
tf Tri-Lateral Drug No	ELWOI	40	4.0	_
Drug/Narcotic Violations		46	46	0
Weapon Law Violations		1	1	0
All Other Offenses		4	4	0
tf Tri-Lateral Drug Networ	k TeaTOTAL	51	51	0
Turnpike - Raleigh				
Simple Assault		2	2	0
Destruction/Damage/Vand	lalism of Property	3	3	0
Shoplifting		2	2	0
Drug/Narcotic Violations		16	16	0
Weapon Law Violations		1	1	0
Driving Under The Influence	ce	26	26	0
Drunkenness		1	1	0
Liquor Law Violations		1	1	0
All Other Offenses		5	5	0
Others		1	1	0
Turnpike - Raleigh	TOTAL	58	58	0
Raleigh County	TOTAL	4,147	3,901	245
Randolph Count	t y			
DNR - 3 - Randolph				
All Other Offenses		82	78	3
DNR - 3 - Randolph	TOTAL	82	78	3

	# of ARRESTS	Adult Arrests	Juvenile Arrests
kins PD			
Murder and Nonnegligent Manslaughter	1	1	0
Forcible Rape	1	1	0
Forcible Sodomy	1	1	0
Statutory Rape	1	1	0
Aggravated Assault	11	11	0
Simple Assault	53	52	1
Intimidation	5	5	0
Robbery	3	3	0
Burglary/Breaking & Entering	10	10	0
Counterfeiting/Forgery	8	8	0
Destruction/Damage/Vandalism of Property	24	21	3
False Pretenses/Swindle/Confidence Game	7	7	0
Shoplifting	31	26	5
Theft From Building	20	20	0
Theft From Coin Operated Machine or Device	1	1	0
Theft From Motor Vehicle	3	3	0
Motor Vehicle Theft	2	2	0
Stolen Property Offenses	4	4	0
Drug/Narcotic Violations	47	45	2
Drug Equipment Violations	1	1	0
Weapon Law Violations	2	2	0
Curfew/Loitering/Vagrancy Violations	19	0	19
Disorderly Conduct	34	32	2
Driving Under The Influence	37	37	0
Drunkenness	61	60	1
Liquor Law Violations	32	21	11
Runaway	10	0	10
Trespass of Real Property	8	8	0
All Other Offenses	39	38	1
Others	4	4	0
ns PD TOTAL	480	425	55

Forcible Rape			# of ARRESTS	Adult Arrests	Juvenile Arrests
Forcible Sodomy	Ikins SP	•		_	
Forcible Sodomy	Forcible Rape		1	1	0
Sexual Assault With An Object 2 1 1 Statutory Rape 1 1 0 Aggravated Assault 8 8 0 Simple Assault 53 53 0 Intimidation 20 20 0 Kidnaping/Abduction 1 1 1 0 Robbery 6 6 6 0 0 Burglary/Breaking & Entering 7 7 7 0 0 Counterfeiting/Forgery 3 3 0 </td <td></td> <td></td> <td>1</td> <td>1</td> <td>0</td>			1	1	0
Statutory Rape 1 1 0 Aggravated Assault 8 8 0 Simple Assault 53 53 0 Intimidation 20 20 0 Kidnaping/Abduction 1 1 0 Robbery 6 6 0 Burglary/Breaking & Entering 7 7 0 Counterfeiting/Forgery 3 3 0 Destruction/Damage/Vandalism of Property 7 7 0 False Pretenses/Swindle/Confidence Game 6 6 0 Credit Card/Automatic Teller Fraud 2 2 0 Impersonation 1 1 0 Shoplifting 58 51 7 Their From Motor Vehicle 1 1 1 Motor Vehicle Theft 3 3 3 0 Stolen Property Offenses 2 2 2 0 Drug/Narcotic Violations 4 4 4 0	_		2	1	1
Aggravated Assault 8 8 0 Simple Assault 53 53 0 Intimidation 20 20 0 Kidnaping/Abduction 1 1 0 Robbery 6 6 0 Burglary/Breaking & Entering 7 7 0 Counterfeiting/Forgery 3 3 0 Destruction/Damage/Vandalism of Property 7 7 0 False Pretenses/Swindle/Confidence Game 6 6 0 Credit Card/Automatic Teller Fraud 2 2 0 Impersonation 1 1 0 Shoplifting 58 51 7 Theft From Motor Vehicle 1 1 0 Motor Vehicle Theft 3 3 3 0 Stolen Property Offenses 2 2 0 Drug/Narcotic Violations 46 41 5 Weapon Law Violations 4 4 0 Bad Checks 8			1	1	0
Simple Assault 53 53 0 Intimidation 20 20 0 Kidnaping/Abduction 1 1 0 Robbery 6 6 0 Burglary/Breaking & Entering 7 7 0 Counterfeiting/Forgery 3 3 0 Destruction/Damage/Vandalism of Property 7 7 0 False Pretenses/Swindle/Confidence Game 6 6 0 Credit Card/Automatic Teller Fraud 2 2 2 Credit Card/Automatic Teller Fraud 2 2 2 Impersonation 1 1 0 Shoplifting 58 51 7 Theft From Motor Vehicle 1 1 0 Motor Vehicle Theft 3 3 3 0 Stolen Property Offenses 2 2 2 0 Drug/Narcotic Violations 4 4 4 0 Bad Checks 8 8 8 0			8	8	0
Kidnaping/Abduction 1 1 0 Robbery 6 6 0 Burglary/Breaking & Entering 7 7 7 Counterfeiting/Forgery 3 3 0 Destruction/Damage/Vandalism of Property 7 7 0 False Pretenses/Swindle/Confidence Game 6 6 0 Credit Card/Automatic Teller Fraud 2 2 0 Impersonation 1 1 0 Shoplifting 58 51 7 Theft From Motor Vehicle 1 1 0 Motor Vehicle Theft 3 3 0 Stolen Property Offenses 2 2 2 Orug/Narcotic Violations 46 41 5 Weapon Law Violations 4 4 0 Bad Checks 8 8 0 Driving Under The Influence 74 73 1 Drunkenness 4 4 0 Family Offenses (Nonviolent) 1 1 1 Liquor Law Violations 14 11 <td></td> <td></td> <td>53</td> <td>53</td> <td>0</td>			53	53	0
Robbery 6 6 0 Burglary/Breaking & Entering 7 7 0 Counterfeiting/Forgery 3 3 0 Destruction/Damage/Vandalism of Property 7 7 0 False Pretenses/Swindle/Confidence Game 6 6 0 Credit Card/Automatic Teller Fraud 2 2 0 Impersonation 1 1 0 Shoplifting 58 51 7 Theft From Motor Vehicle 1 1 0 Motor Vehicle Theft 3 3 0 Stolen Property Offenses 2 2 2 Drug/Narcotic Violations 46 41 5 Weapon Law Violations 4 4 0 Bad Checks 8 8 8 Driving Under The Influence 74 73 1 Drunkenness 4 4 0 Family Offenses (Nonviolent) 1 1 0 Liquor Law Violations <t< td=""><td>Intimidation</td><td></td><td>20</td><td>20</td><td>0</td></t<>	Intimidation		20	20	0
Burglary/Breaking & Entering 7 7 0 Counterfeiting/Forgery 3 3 0 Destruction/Damage/Vandalism of Property 7 7 0 False Pretenses/Swindle/Confidence Game 6 6 0 Credit Card/Automatic Teller Fraud 2 2 0 Impersonation 1 1 0 Shoplifting 58 51 7 Theft From Motor Vehicle 1 1 0 Motor Vehicle Theft 3 3 0 Stolen Property Offenses 2 2 2 Drug/Narcotic Violations 46 41 5 Weapon Law Violations 4 4 0 Bad Checks 8 8 8 Driving Under The Influence 74 73 1 Drunkenness 4 4 0 Family Offenses (Nonviolent) 1 1 0 Liquor Law Violations 14 11 3 Trespass of Real Prop	Kidnaping/Abduction		1	1	0
Counterfeiting/Forgery 3 3 0 Destruction/Damage/Vandalism of Property 7 7 0 False Pretenses/Swindle/Confidence Game 6 6 0 Credit Card/Automatic Teller Fraud 2 2 2 0 Impersonation 1 1 1 0 Shoplifting 58 51 7 Theft From Motor Vehicle 1 1 1 0 Motor Vehicle Theft 3 3 3 0 Stolen Property Offenses 2 2 2 0 Drug/Narcotic Violations 46 41 5 Weapon Law Violations 4 4 0 Bad Checks 8 8 0 Driving Under The Influence 74 73 1 Drunkenness 4 4 0 Family Offenses (Nonviolent) 1 1 0 Liquor Law Violations 14 11 3 Trespass of Real Property 2 <td>Robbery</td> <td></td> <td>6</td> <td>6</td> <td>0</td>	Robbery		6	6	0
Destruction/Damage/Vandalism of Property 7 7 0 False Pretenses/Swindle/Confidence Game 6 6 0 Credit Card/Automatic Teller Fraud 2 2 0 Impersonation 1 1 0 Shoplifting 58 51 7 Theft From Motor Vehicle 1 1 0 Motor Vehicle Theft 3 3 0 Stolen Property Offenses 2 2 0 Drug/Narcotic Violations 46 41 5 Weapon Law Violations 4 4 0 Bad Checks 8 8 8 Driving Under The Influence 74 73 1 Drunkenness 4 4 0 Family Offenses (Nonviolent) 1 1 0 Liquor Law Violations 14 11 3 Trespass of Real Property 2 2 2 All Other Offenses 26 25 1 Others 14	Burglary/Breaking & Entering		7	7	0
False Pretenses/Swindle/Confidence Game 6 6 0 Credit Card/Automatic Teller Fraud 2 2 0 Impersonation 1 1 0 Shoplifting 58 51 7 Theft From Motor Vehicle 1 1 0 Motor Vehicle Theft 3 3 0 Stolen Property Offenses 2 2 0 Drug/Narcotic Violations 46 41 5 Weapon Law Violations 4 4 0 Bad Checks 8 8 0 Driving Under The Influence 74 73 1 Drunkenness 4 4 0 Family Offenses (Nonviolent) 1 1 0 Liquor Law Violations 14 11 3 Trespass of Real Property 2 2 0 All Other Offenses 26 25 1 Others 14 14 14 0	Counterfeiting/Forgery		3	3	0
Credit Card/Automatic Teller Fraud 2 2 0 Impersonation 1 1 0 Shoplifting 58 51 7 Theft From Motor Vehicle 1 1 0 Motor Vehicle Theft 3 3 0 Stolen Property Offenses 2 2 2 Drug/Narcotic Violations 46 41 5 Weapon Law Violations 4 4 0 Bad Checks 8 8 0 Driving Under The Influence 74 73 1 Drunkenness 4 4 0 Family Offenses (Nonviolent) 1 1 0 Liquor Law Violations 14 11 3 Trespass of Real Property 2 2 0 All Other Offenses 26 25 1 Others 14 14 14 0	Destruction/Damage/Vandalism of F	Property	7	7	0
Impersonation 1 1 0 Shoplifting 58 51 7 Theft From Motor Vehicle 1 1 0 Motor Vehicle Theft 3 3 0 Stolen Property Offenses 2 2 2 Drug/Narcotic Violations 46 41 5 Weapon Law Violations 4 4 0 Bad Checks 8 8 0 Driving Under The Influence 74 73 1 Drunkenness 4 4 0 Family Offenses (Nonviolent) 1 1 1 Liquor Law Violations 14 11 3 Trespass of Real Property 2 2 2 All Other Offenses 26 25 1 Others 14 14 0	False Pretenses/Swindle/Confidence	e Game	6	6	0
Shoplifting 58 51 7 Theft From Motor Vehicle 1 1 0 Motor Vehicle Theft 3 3 0 Stolen Property Offenses 2 2 0 Drug/Narcotic Violations 46 41 5 Weapon Law Violations 4 4 0 Bad Checks 8 8 0 Driving Under The Influence 74 73 1 Drunkenness 4 4 0 Family Offenses (Nonviolent) 1 1 0 Liquor Law Violations 14 11 3 Trespass of Real Property 2 2 0 All Other Offenses 26 25 1 Others 14 14 0	Credit Card/Automatic Teller Fraud		2	2	0
Theft From Motor Vehicle 1 1 0 Motor Vehicle Theft 3 3 0 Stolen Property Offenses 2 2 0 Drug/Narcotic Violations 46 41 5 Weapon Law Violations 4 4 0 Bad Checks 8 8 0 Driving Under The Influence 74 73 1 Drunkenness 4 4 0 Family Offenses (Nonviolent) 1 1 0 Liquor Law Violations 14 11 3 Trespass of Real Property 2 2 0 All Other Offenses 26 25 1 Others 14 14 0	Impersonation		1	1	0
Motor Vehicle Theft 3 3 0 Stolen Property Offenses 2 2 0 Drug/Narcotic Violations 46 41 5 Weapon Law Violations 4 4 0 Bad Checks 8 8 0 Driving Under The Influence 74 73 1 Drunkenness 4 4 0 Family Offenses (Nonviolent) 1 1 0 Liquor Law Violations 14 11 3 Trespass of Real Property 2 2 0 All Other Offenses 26 25 1 Others 14 14 0	Shoplifting		58	51	7
Stolen Property Offenses 2 2 0 Drug/Narcotic Violations 46 41 5 Weapon Law Violations 4 4 0 Bad Checks 8 8 0 Driving Under The Influence 74 73 1 Drunkenness 4 4 0 Family Offenses (Nonviolent) 1 1 0 Liquor Law Violations 14 11 3 Trespass of Real Property 2 2 0 All Other Offenses 26 25 1 Others 14 14 0	Theft From Motor Vehicle		1	1	0
Drug/Narcotic Violations 46 41 5 Weapon Law Violations 4 4 0 Bad Checks 8 8 0 Driving Under The Influence 74 73 1 Drunkenness 4 4 0 Family Offenses (Nonviolent) 1 1 0 Liquor Law Violations 14 11 3 Trespass of Real Property 2 2 0 All Other Offenses 26 25 1 Others 14 14 0	Motor Vehicle Theft		3	3	0
Weapon Law Violations 4 4 0 Bad Checks 8 8 0 Driving Under The Influence 74 73 1 Drunkenness 4 4 0 Family Offenses (Nonviolent) 1 1 0 Liquor Law Violations 14 11 3 Trespass of Real Property 2 2 0 All Other Offenses 26 25 1 Others 14 14 0	Stolen Property Offenses		2	2	0
Bad Checks 8 8 0 Driving Under The Influence 74 73 1 Drunkenness 4 4 0 Family Offenses (Nonviolent) 1 1 0 Liquor Law Violations 14 11 3 Trespass of Real Property 2 2 0 All Other Offenses 26 25 1 Others 14 14 14 0	Drug/Narcotic Violations		46	41	5
Driving Under The Influence 74 73 1 Drunkenness 4 4 0 Family Offenses (Nonviolent) 1 1 0 Liquor Law Violations 14 11 3 Trespass of Real Property 2 2 0 All Other Offenses 26 25 1 Others 14 14 0	Weapon Law Violations		4	4	0
Drunkenness 4 4 0 Family Offenses (Nonviolent) 1 1 0 Liquor Law Violations 14 11 3 Trespass of Real Property 2 2 0 All Other Offenses 26 25 1 Others 14 14 0	Bad Checks		8	8	0
Family Offenses (Nonviolent) 1 1 0 Liquor Law Violations 14 11 3 Trespass of Real Property 2 2 0 All Other Offenses 26 25 1 Others 14 14 0	Driving Under The Influence		74	73	1
Liquor Law Violations 14 11 3 Trespass of Real Property 2 2 0 All Other Offenses 26 25 1 Others 14 14 0	Drunkenness		4	4	0
Trespass of Real Property 2 2 0 All Other Offenses 26 25 1 Others 14 14 0	Family Offenses (Nonviolent)		1	1	0
All Other Offenses 26 25 1 Others 14 14 0	Liquor Law Violations		14	11	3
Others 14 14 0	Trespass of Real Property		2	2	0
	All Other Offenses		26	25	1
kins SP TOTAL 376 358 18	Others		14	14	0
	kins SP TO	TAL	376	358	18

			# of ARRESTS	Adult Arrests	Juvenile Arrests
Randolph	Co SO			-	
Forcible Fo	Forcible Fondling			1	0
Aggravate	d Assault		2	2	0
Simple As	sault		14	14	0
Robbery			1	1	0
Burglary/B	reaking & Enteri	ng	1	1	0
Destruction	n/Damage/Vand	alism of Property	1	1	0
Shoplifting			1	1	0
Drug/Narcotic Violations			2	2	0
Disorderly	Conduct		1	1	0
Driving Un	der The Influenc	е	21	21	0
Drunkenness			1	1	0
Liquor Lav	/ Violations		3	1	2
Trespass	of Real Property		1	1	0
All Other C	Offenses		13	13	0
Randolph Co	SO SO	TOTAL	63	61	2
Randolph	County	TOTAL	1,001	922	78
Ritchie	Count	у			
DNR - 6 -	Ritchie				
All Other C	Offenses		62	58	4
DNR - 6 - Ritchie TOTAL		62	58	4	

		# of ARRESTS	Adult Arrests	Juvenile Arrests
Harrisville SP				
Murder and Nonneglige	ent Manslaughter	1	1	0
Forcible Fondling	3	1	1	0
Aggravated Assault		7	7	0
Simple Assault		15	14	1
Intimidation		4	4	0
Kidnaping/Abduction		1	1	0
Arson		2	2	0
Burglary/Breaking & En	tering	16	13	3
Destruction/Damage/Va		18	16	2
Shoplifting	, ,	1	1	0
Theft From Building		4	4	0
Motor Vehicle Theft		1	1	0
Stolen Property Offense	es	1	0	0
Drug/Narcotic Violation		102	99	2
Drug Equipment Violati		5	5	0
Weapon Law Violations		1	1	0
Disorderly Conduct		1	1	0
Driving Under The Influ	ence	26	26	0
Drunkenness		11	11	0
Family Offenses (Nonv	iolent)	5	5	0
Liquor Law Violations	,	7	6	1
Trespass of Real Prope	erty	8	8	0
All Other Offenses		15	13	2
Others		11	11	0
Harrisville SP	TOTAL	264	251	11
Ritchie Co SO				
Forcible Rape		1	1	0
Simple Assault		1	1	0
Intimidation		2	2	0
Drug/Narcotic Violation	S	1	1	0
Weapon Law Violations	3	1	1	0
Bad Checks		5	5	0
Driving Under The Influence		2	2	0
Drunkenness		1	1	0
Family Offenses (Nonviolent)		1	1	0
All Other Offenses		2	2	0
Ritchie Co SO	TOTAL	17	17	0
Ritchie County	TOTAL	343	326	15
Roane Cou	nty			

		# of ARRESTS	Adult Arrests	Juvenile Arrests
DNR - 6 - Roane		<u> </u>		<u> </u>
All Other Offenses		43	43	0
DNR - 6 - Roane	TOTAL	43	43	0
Roane Co SO				
Forcible Fondling		2	2	0
Aggravated Assault		4	3	1
Simple Assault		31	31	0
Intimidation		4	4	0
Kidnaping/Abduction		1	1	0
Burglary/Breaking & Entering		1	1	0
Stolen Property Offenses		1	1	0
Drug/Narcotic Violations		21	20	1
Weapon Law Violations		5	5	0
Bad Checks		23	23	0
Disorderly Conduct		2	2	0
Driving Under The Influence		9	9	0
Drunkenness		19	19	0
Liquor Law Violations		9	8	1
Trespass of Real Property		5	5	0
All Other Offenses		61	61	0
Others		5	5	0
Roane Co SO	TOTAL	203	200	3
Spencer PD				
		2	•	
Forcible Rape		2	2	0
Aggravated Assault		2	2	0
Simple Assault		18	18	0
Intimidation		2	2	0
Robbery		1	1	0
Burglary/Breaking & Entering		6	6	0
Counterfeiting/Forgery		3	3	0
Destruction/Damage/Vandalis	sm of Property	1	1	0
Shoplifting		16	13	3
Theft From Building		6	6	0
Theft From Motor Vehicle		5	5	0
Motor Vehicle Theft		1	1	0
Drug/Narcotic Violations		5	4	1
Weapon Law Violations		2	2	0
Driving Under The Influence		4	4	0
Drunkenness		22	22	0
Liquor Law Violations		9	3	6
Trespass of Real Property		6	2	4
All Other Offenses		18	6	12
Others		6	6	0
Spencer PD	TOTAL	135	109	26

			# of ARRESTS	Adult Arrests	Juvenile Arrests
Spencer SF	•				
Forcible Sod	omy		2	2	0
Statutory Rap	ре		1	1	0
Aggravated A	Assault		7	5	2
Simple Assa	ult		12	10	2
Intimidation			7	4	3
Arson			1	1	0
Burglary/Brea	aking & Enteri	ng	1	1	0
Destruction/E	Damage/Vand	alism of Property	4	4	0
Motor Vehicle	e Theft		1	1	0
Stolen Property Offenses			1	1	0
Drug/Narcotic Violations			72	68	4
Drug Equipment Violations			3	3	0
Weapon Law	/ Violations		6	5	1
Disorderly Conduct			1	1	0
Driving Unde	r The Influenc	e	23	23	0
Drunkenness	3		21	21	0
Liquor Law V	iolations/		17	13	4
All Other Offe	enses		47	18	29
Others			1	1	0
Spencer SP		TOTAL	228	183	45
Roane	County	TOTAL	609	535	74
Summers	Count	у			
DNR - 4 - S	ummers				
All Other Offe	enses	_	94	91	2
DNR - 4 - Sumi	mers	TOTAL	94	91	2

		# of ARRESTS	Adult Arrests	Juvenile Arrests
Hinton PD				
Aggravated Assault		7	7	0
Simple Assault		50	49	1
Intimidation		2	2	0
Robbery		1	1	0
Burglary/Breaking & E	intering	2	2	0
Counterfeiting/Forgery	1	1	1	0
Destruction/Damage/\	/andalism of Property	1	1	0
False Pretenses/Swin	dle/Confidence Game	1	1	0
Theft From Building		2	2	0
Theft From Motor Veh	icle	1	1	0
Motor Vehicle Theft		2	2	0
Drug/Narcotic Violation	ns	2	2	0
Weapon Law Violation	ns	1	1	0
Disorderly Conduct		5	5	0
Driving Under The Infl	uence	26	26	0
All Other Offenses		3	3	0
Hinton PD	TOTAL	107	106	1
Hinton SP				
Aggravated Assault		4	4	0
Simple Assault		7	7	0
Burglary/Breaking & E	intering	2	2	0
Destruction/Damage/\	/andalism of Property	1	1	0
False Pretenses/Swin	dle/Confidence Game	1	1	0
Theft From Building		1	1	0
Theft From Motor Vehicle		2	2	0
Drug/Narcotic Violations		2	2	0
Drug Equipment Violations		1	1	0
Driving Under The Infl		8	8	0
All Other Offenses		4	4	0
Others		4	4	0
Hinton SP	TOTAL	37	37	0

		# of ARRESTS	Adult Arrests	Juvenile Arrests
Summers Co SO		<u>u</u>		
Forcible Fondling		1	1	0
Aggravated Assault		4	4	0
Simple Assault		14	14	0
Intimidation		1	1	0
Burglary/Breaking & Entering		1	1	0
Destruction/Damage/Vandalis	m of Property	2	2	0
Motor Vehicle Theft		3	3	0
Stolen Property Offenses		1	1	0
Drug/Narcotic Violations		11	11	0
Disorderly Conduct		1	1	0
Driving Under The Influence		44	44	0
Drunkenness		3	3	0
All Other Offenses		4	4	0
Others		1	1	0
Summers Co SO	TOTAL	91	91	0
Summers County	TOTAL	329	325	3
Taylor County				
DNR - 1 - Taylor				
Drunkenness		1	0	1
Liquor Law Violations		5	5	0
Trespass of Real Property		4	0	4
All Other Offenses		47	42	2
DNR - 1 - Taylor	TOTAL	57	47	7
FIRE MARSHAL - Taylo	or			
Arson		1	1	0
FIRE MARSHAL - Taylor	TOTAL	1	1	0
Grafton PD				
Simple Assault		3	3	0
Intimidation		1	1	0
Burglary/Breaking & Entering		1	1	0
Counterfeiting/Forgery		1	1	0
Shoplifting		2	2	0
Drug/Narcotic Violations		1	1	0
Driving Under The Influence		20	20	0
Drunkenness		1	1	0
All Other Offenses		2	2	0
Others		1	1	0
Grafton PD	TOTAL	33	33	0

			# of ARRESTS	Adult Arrests	Juvenile Arrests
Grafton S	SP .				
Forcible Fo	ondling		1	1	0
Aggravate			1	1	0
Simple Ass	sault		4	4	0
Burglary/B	reaking & Enteri	ng	2	2	0
-	otic Violations		5	4	1
	der The Influenc	е	8	8	0
	of Real Property		1	1	0
All Other C	Offenses		6	6	0
Grafton SP		TOTAL	28	27	1
Taylor Co	SO				
Forcible Fo	ondling		1	1	0
Simple Ass	sault		2	2	0
Taylor Co So)	TOTAL	3	3	0
Taylor	County	TOTAL	122	111	8
Tucker	Count	у			
DNR - 1 -	Tucker				
Trespass	of Real Property		6	6	0
All Other C	Offenses		54	51	2
DNR - 1 - Tu	cker	TOTAL	60	57	2
Parsons S	SP				
Aggravate	d Assault		4	4	0
Simple Ass	sault		9	9	0
Intimidation	n		2	2	0
	reaking & Enteri		3	3	0
	n/Damage/Vanda	• •	1	1	0
	enses/Swindle/C	onfidence Game	2	2	0
Shoplifting			3	1	2
Motor Veh			1	1	0
	perty Offenses		1	1	0
	otic Violations		6 3	5	1
Weapon Law Violations		3 11	3 11	0	
Driving Under The Influence Drunkenness		2	2	0	
			7	4	3
Liquor Law Violations All Other Offenses		12	9	3	
Others	25.1000		2	2	0
Parsons SP		TOTAL	- 69	60	9

			# of ARRESTS	Adult Arrests	Juvenile Arrests
Tucker (Co SO				
Forcible	Fondling		2	2	0
	ted Assault		2	2	0
Simple A	ssault		9	8	1
Intimidati	ion		2	2	0
Kidnapin	g/Abduction		1	0	1
	on/Damage/Vanda		1	1	0
	Inder The Influenc	е	7	7	0
Drunkeni			1	1	0
	aw Violations		1	1	0
	of Real Property		2	2	0
	Offenses		7	3	4
Others			2	2	0
Tucker Co	SO	TOTAL	37	31	6
Tucker	County	TOTAL	166	148	17
Tyler	Count	У			
DNR - 6					
All Other	Offenses		22	19	3
DNR - 6 - T	yler	TOTAL	22	19	3
Paden C	ity PD				
Aggravat	ted Assault		2	2	0
Simple A			1	1	0
Burglary/	Breaking & Enteri	ng	3	2	1
Destructi	ion/Damage/Vanda	alism of Property	3	0	3
Drug/Nar	rcotic Violations		6	5	1
-	Inder The Influenc	е	7	7	0
Drunkeni			1	1	0
=	aw Violations		1	1	0
	of Real Property		1	1	0
	Offenses		1	1	0
Paden City		TOTAL	26	21	5
Tyler Co	SO				
	om Building		1	1	0
	rcotic Violations		1	1	0
Weapon Law Violations		1	1	0	
	Inder The Influenc	е	14	14	0
Drunkeni			2	2	0
	Offenses		3	3	0
Tyler Co SC	0	TOTAL	22	22	0
Tyler	County	TOTAL	70	62	8

	# of ARRESTS	Adult Arrests	Juvenile Arrests
UPSHUR County			
BCI - Buckhannon			
Drug/Narcotic Violations	16	16	0
All Other Offenses	1	1	0
BCI - Buckhannon TOTAL	17	17	0
Buckhannon PD			
Aggravated Assault	11	9	2
Simple Assault	35	33	2
Intimidation	4	4	0
Burglary/Breaking & Entering	4	4	0
Counterfeiting/Forgery	6	6	0
Destruction/Damage/Vandalism of Property	15	12	3
False Pretenses/Swindle/Confidence Game	4	4	0
Credit Card/Automatic Teller Fraud	2	2	0
Shoplifting	25	18	7
Theft From Building	6	5	1
Theft From Motor Vehicle	5	2	3
Theft of Motor Vehicle Parts/Accessories	1	1	0
Motor Vehicle Theft	2	1	1
Drug/Narcotic Violations	11	11	0
Weapon Law Violations	2	1	1
Disorderly Conduct	5	5	0
Driving Under The Influence	28	27	1
Drunkenness	19	19	0
Liquor Law Violations	47	44	3
Trespass of Real Property	2	2	0
All Other Offenses	17	15	2
Others	7	5	2
Buckhannon PD TOTAL	258	230	28

	# of ARRESTS	Adult Arrests	Juvenile Arrests
Buckhannon SP			
Forcible Fondling	1	1	0
Simple Assault	30	25	5
Intimidation	8	8	0
Burglary/Breaking & Entering	5	5	0
Counterfeiting/Forgery	1	1	0
Destruction/Damage/Vandalism of Property	6	2	4
False Pretenses/Swindle/Confidence Game	2	2	0
Credit Card/Automatic Teller Fraud	1	1	0
Theft From Motor Vehicle	4	0	4
Motor Vehicle Theft	4	0	4
Drug/Narcotic Violations	12	8	4
Curfew/Loitering/Vagrancy Violations	1	0	1
Disorderly Conduct	2	1	1
Driving Under The Influence	8	8	0
Drunkenness	6	5	1
Liquor Law Violations	4	2	2
Runaway	3	0	3
Trespass of Real Property	1	0	1
All Other Offenses	19	17	2
Others	3	2	1
uckhannon SP TOTAL	121	88	33
DNR - 3 - Upshur Co			
All Other Offenses	68	62	6
NR - 3 - Upshur Co TOTAL	68	62	6

	# of ARRESTS	Adult Arrests	Juvenile Arrests
Upshur Co SO			
Statutory Rape	2	2	0
Aggravated Assault	4	4	0
Simple Assault	42	39	3
Intimidation	5	5	0
Robbery	1	1	0
Arson	1	1	0
Burglary/Breaking & Entering	7	7	0
Counterfeiting/Forgery	4	3	1
Destruction/Damage/Vandalism of Property	8	7	1
False Pretenses/Swindle/Confidence Game	4	4	0
Theft From Building	3	3	0
Theft From Motor Vehicle	2	2	0
Theft of Motor Vehicle Parts/Accessories	1	1	0
Motor Vehicle Theft	2	1	1
Stolen Property Offenses	2	2	0
Drug/Narcotic Violations	13	13	0
Drug Equipment Violations	3	3	0
Bad Checks	1	1	0
Driving Under The Influence	20	20	0
Family Offenses (Nonviolent)	1	1	0
Liquor Law Violations	1	1	0
Trespass of Real Property	2	2	0
All Other Offenses	6	4	2
Others	3	3	0
Upshur Co SO TOTAL	138	130	8
Upshur County TOTAL	602	527	75
Wayne County			
Ceredo PD			
Aggravated Assault	2	2	0
Simple Assault	6	6	0
Intimidation	2	2	0
Destruction/Damage/Vandalism of Property	6	3	3
Theft From Motor Vehicle	1	1	0
Theft of Motor Vehicle Parts/Accessories	2	2	0
Stolen Property Offenses	4	4	0
Drug/Narcotic Violations	11	11	0
Driving Under The Influence	17	17	0
Drunkenness	1	1	0
All Other Offenses	8	8	0
Ceredo PD TOTAL	60	57	3

		# of ARRESTS	Adult Arrests	Juvenile Arrests
DNR - 5 - Wayne				
All Other Offenses		71	68	2
DNR - 5 - Wayne	TOTAL	71	68	2
Fort Gay PD				
Aggravated Assault		1	0	1
Simple Assault		5	5	0
Drug/Narcotic Violation	ns	2	2	0
Disorderly Conduct		4	4	0
Driving Under The Influ	uence	7	7	0
Trespass of Real Prop	erty	1	1	0
All Other Offenses		3	3	0
Fort Gay PD	TOTAL	23	22	1
Kenova PD				
Simple Assault		14	14	0
Intimidation		1	1	0
Robbery		2	2	0
Burglary/Breaking & Er	ntering	2	2	0
Counterfeiting/Forgery		2	2	0
Shoplifting		7	6	1
Stolen Property Offens	es	4	2	2
Drug/Narcotic Violation	ns	32	28	4
Drug Equipment Violat	ions	6	6	0
Curfew/Loitering/Vagra	ancy Violations	1	0	1
Disorderly Conduct		9	9	0
Driving Under The Influ	uence	49	48	1
Drunkenness		6	6	0
Liquor Law Violations		3	0	3
All Other Offenses		36	36	0
Others		1	1	0
Kenova PD	TOTAL	175	163	12
Wayne Co SO				
Aggravated Assault		3	3	0
Simple Assault		51	51	0
Burglary/Breaking & Er	ntering	2	2	0
Destruction/Damage/V	_	1	1	0
Motor Vehicle Theft		3	3	0
Drug/Narcotic Violations		2	2	0
Driving Under The Influence		28	28	0
Drunkenness		4	4	0
All Other Offenses		26	26	0
Others		2	2	0
Wayne Co SO	TOTAL	122	122	0

		# of ARRESTS	Adult Arrests	Juvenile Arrests
Wayne SP				
Murder and Nonneglige	ent Manslaughter	2	2	0
Aggravated Assault		21	19	1
Simple Assault		57	48	9
Intimidation		9	9	0
Robbery		1	1	0
Arson		2	1	0
Burglary/Breaking & En	tering	17	11	6
Counterfeiting/Forgery		6	6	0
Destruction/Damage/Va	andalism of Property	14	12	2
False Pretenses/Swind	e/Confidence Game	4	4	0
Credit Card/Automatic	Teller Fraud	1	1	0
Impersonation		1	1	0
Shoplifting		2	1	1
Theft From Motor Vehicle Motor Vehicle Theft Stolen Property Offenses		2 4 5	2	0 0 0
			4	
			5	
Drug/Narcotic Violation	-	78	71 3	7
Weapon Law Violations		3		0
Driving Under The Influ	ence	19	19	0
Drunkenness		6	6	0
Liquor Law Violations		12	7	5
Trespass of Real Prope	erty	4	4	0
All Other Offenses		23	21	2
Others		22	21	1
Vayne SP	TOTAL	315	279	34
Vayne County	TOTAL	766	711	52
Webster Cou	nty			
DNR - 3 - Webster				
All Other Offenses		68	67	1
NR - 3 - Webster	TOTAL	68	67	1

		# of ARRESTS	Adult Arrests	Juvenile Arrests
Upperglade SP				
Forcible Fondling		1	1	0
Aggravated Assault		24	24	0
Simple Assault		11	11	0
Intimidation		6	6	0
Robbery		1	1	0
Burglary/Breaking & Ente	ering	2	2	0
Counterfeiting/Forgery		5	5	0
Destruction/Damage/Var	ndalism of Property	1	1	0
False Pretenses/Swindle	/Confidence Game	1	1	0
Credit Card/Automatic T	eller Fraud	1	1	0
Theft From Building		2	2	0
Stolen Property Offenses	3	2	2	0
Drug/Narcotic Violations		48	47	1
Bad Checks		2	2	0
Disorderly Conduct		1	1 17	0
Driving Under The Influe	nce	17		0
Drunkenness		1	1	0
Family Offenses (Nonvio	lent)	2	2	0
Liquor Law Violations	,	2	2	0
All Other Offenses		17	16	1
Others		3	3	0
Upperglade SP	TOTAL	150	148	2
Webster County	TOTAL	218	215	3
Wetzel Cour	nty			
DNR - 1 - Wetzel				
All Other Offenses		57	47	8
DNR - 1 - Wetzel	TOTAL	57	47	8

		# of ARRESTS	Adult Arrests	Juvenile Arrests
Hundred SP				
Forcible Rape		1	1	0
Aggravated Assault		2	2	0
Simple Assault		7	6	1
Intimidation		3	3	0
Arson		3	3	0
Burglary/Breaking & Enteri	ng	4	1	3
Destruction/Damage/Vanda		5	3	2
Shoplifting		1	1	0
Motor Vehicle Theft		1	1	0
Drug/Narcotic Violations		8	7	1
Weapon Law Violations		1	0	1
Driving Under The Influence	e	9	9	0
Runaway		2	0	2
Trespass of Real Property		3	3	0
All Other Offenses		7	6	1
Others		3	3	0
undred SP	TOTAL	60	49	11
Paden City SP				
Murder and Nonnegligent Manslaughter		1	1	0
Forcible Fondling		1	1	0
Aggravated Assault		8	8	0
Simple Assault		4	4	0
Intimidation		5	5	0
Burglary/Breaking & Enteri	ng	2	2	0
Counterfeiting/Forgery	·	1	1	0
Destruction/Damage/Vanda	alism of Property	2	1	1
Motor Vehicle Theft		4	2	2
Drug/Narcotic Violations		11	10	1
Weapon Law Violations		1	1	0
Bad Checks		1	1	0
Disorderly Conduct		1	1	0
Driving Under The Influence	e	8	8	0
Trespass of Real Property		1	1	0
All Other Offenses		7	7	0
Others		4	3	1
aden City SP	TOTAL	62	57	5
Vetzel County	TOTAL	179	153	24
Virt Count	v			
DNR - 6 - Wirt	,			
All Other Offenses		35	35	0
NR - 6 - Wirt	TOTAL	35	35	0

		# of ARRESTS	Adult Arrests	Juvenile Arrests
Elizabeth SP		<u></u>		
Forcible Fondling		1	1	0
Aggravated Assault		5	5	0
Simple Assault		18	17	0
Intimidation		3	3	0
Burglary/Breaking & Ente	ering	2	2	0
Destruction/Damage/Var		4	4	0
False Pretenses/Swindle		1	1	0
Shoplifting		1	1	0
Stolen Property Offenses	S	2	2	0
Drug/Narcotic Violations		4	4	0
Weapon Law Violations		1	1	0
Driving Under The Influe	nce	17	17	0
Drunkenness		1	1	0
Liquor Law Violations		13	8	5
Trespass of Real Proper	ty	1	1	0
All Other Offenses		6	5	1
Others		3	3	0
lizabeth SP	TOTAL	83	76	6
Wirt Co SO				
Aggravated Assault		1	1	0
Simple Assault		6	6	0
Burglary/Breaking & Ente	ering	3	3	0
Theft From Building	-	1	1	0
Bad Checks		12	12	0
Driving Under The Influe	nce	1	1	0
Drunkenness		1	1	0
Liquor Law Violations		1	1	0
All Other Offenses		3	3	0
Wirt Co SO	TOTAL	29	29	0
Wirt County	TOTAL	147	140	6
Wood Cour	nty			
DNR - 6 - Wood				
Drug/Narcotic Violations		1	1	0
All Other Offenses		174	164	9
ONR - 6 - Wood	TOTAL	175	165	9

		# of ARRESTS	Adult Arrests	Juvenile Arrests
Parkersburg PD				
Forcible Fondling		3	0	3
Incest		1	0	1
Statutory Rape		1	0	1
Aggravated Assault		13	10	3
Simple Assault		107	40	67
Intimidation		11	5	6
Robbery		2	0	2
Arson		3	0	3
Burglary/Breaking & Er	ntering	30	16	14
Counterfeiting/Forgery		3	1	2
Destruction/Damage/V	andalism of Property	33	10	23
False Pretenses/Swind	le/Confidence Game	3	2	1
Pocket-picking		1	0	1
Shoplifting		43	0	43
Theft From Building		14	2	12
Theft From Coin Opera	ated Machine or Device	5	0	5
Theft From Motor Vehi	cle	7	4	3
Motor Vehicle Theft		7	3	4
Stolen Property Offens	es	2	0	2
Drug/Narcotic Violation		81	63	18
Weapon Law Violations	5	7	6	1
Bad Checks		10	10	0
Curfew/Loitering/Vagra	ncy Violations	2	2	0
Disorderly Conduct	·	73	73	0
Driving Under The Influ	ience	204	204	0
Drunkenness		497	497	0
Family Offenses (Nonv	iolent)	3	3	0
Liquor Law Violations	•	84	84	0
Trespass of Real Prop	erty	17	17	0
All Other Offenses	•	291	290	1
Others		7	3	4
Parkersburg PD	TOTAL	1,565	1,345	220

		# of ARRESTS	Adult Arrests	Juvenile Arrests
Parkersburg SP				
Forcible Rape		1	1	0
Sexual Assault With An	Object	1	1	0
Forcible Fondling		1	1	0
Aggravated Assault		9	9	0
Simple Assault		22	22	0
Intimidation		3	3	0
Burglary/Breaking & En	tering	11	10	1
Counterfeiting/Forgery		3	3	0
Destruction/Damage/Va	andalism of Property	9	8	1
False Pretenses/Swind	le/Confidence Game	4	4	0
Credit Card/Automatic	Teller Fraud	1	1	0
Shoplifting		7	4	3
Theft From Motor Vehic	cle	1	1	0
Theft of Motor Vehicle I	Parts/Accessories	1	1	0
Motor Vehicle Theft		3	2	1
Stolen Property Offense	es	4	4	0
Drug/Narcotic Violation	S	120	115	5
Weapon Law Violations	3	5	4	1
Disorderly Conduct		2	2	0
Driving Under The Influ	ence	106	106	0
Drunkenness		9	8	0
Family Offenses (Nonvi	iolent)	1	1	0
Liquor Law Violations		24	19	5
Trespass of Real Prope	erty	2	2	0
All Other Offenses		36	34	1
Others		9	7	1
Parkersburg SP	TOTAL	395	373	19
tf Parkersburg Vio	Crime			
Drug/Narcotic Violation	 S	12	12	0
All Other Offenses		2	2	0
tf Parkersburg Vio Crim	ne Narc TOTAL	14	14	0

		# of ARRESTS	Adult Arrests	Juvenile Arrests
Vienna PD				L
Aggravated Assault		3	3	0
Simple Assault		23	23	0
Intimidation		6	6	0
Robbery		1	1	0
Burglary/Breaking & Entering		7	7	0
Counterfeiting/Forgery		4	4	0
Destruction/Damage/Vandalis	m of Property	3	3	0
Credit Card/Automatic Teller F	raud	2	2	0
Wire Fraud		1	1	0
Shoplifting		99	99	0
Theft From Motor Vehicle		4	4	0
Motor Vehicle Theft		1	1	0
Drug/Narcotic Violations		10	10	0
Weapon Law Violations		1	1	0
Bad Checks		1	1	0
Disorderly Conduct		4	4	0
Driving Under The Influence		45	45	0
Drunkenness		1	1	0
Liquor Law Violations		1	1	0
All Other Offenses		9	9	0
Others		19	19	0
/ienna PD	TOTAL	245	245	0
Williamstown PD				
Aggravated Assault		1	1	0
Simple Assault		3	3	0
Destruction/Damage/Vandalis	m of Property	1	1	0
False Pretenses/Swindle/Conf		2	2	0
Theft From Building		1	1	0
Motor Vehicle Theft		1	1	0
Stolen Property Offenses		1	1	0
Driving Under The Influence		9	9	0
All Other Offenses		4	4	0
Williamstown PD	TOTAL	23	23	0

			# of ARRESTS	Adult Arrests	Juvenile Arrests
Nood Co	o SO		<u>. </u>		
Murder a	nd Nonnegligent N	Manslaughter	5	5	0
Forcible F		J	2	2	0
Incest	J		1	1	0
Aggravate	ed Assault		29	29	0
Simple As			87	85	2
Intimidation			6	6	0
Arson			4	4	0
Burglary/l	Breaking & Enteri	ng	13	13	0
	eiting/Forgery		8	8	0
	on/Damage/Vanda	alism of Property	13	13	0
False Pre	etenses/Swindle/C	onfidence Game	5	5	0
Credit Ca	rd/Automatic Telle	er Fraud	2	2	0
Shoplifting	g		31	25	6
Theft Fro	m Motor Vehicle		2	2	0
Motor Ve	hicle Theft		3	2	1
Stolen Pr	operty Offenses		7	7	0
Drug/Nar	cotic Violations		78	74	4
Pornogra	phy/Obscene Mat	erial	1	1	0
Weapon I	Law Violations		15	15	0
Bad Ched	cks		3	3	0
Disorderly	y Conduct		34	34	0
Driving U	nder The Influenc	е	228	223	5
Drunkenn	ness		44	44	0
Family Of	ffenses (Nonvioler	nt)	4	4	0
Liquor La	w Violations		67	51	16
Trespass	of Real Property		16	8	8
All Other	Offenses		136	127	9
Others			29	29	0
ood Co S	0	TOTAL	873	822	51
ood	County	TOTAL	3,290	2,987	299
/yomin	g Count	у			
ONR - 4	- Wyoming				
Drug/Nar	cotic Violations		4	4	0
All Other	Offenses		58	52	6
NR - 4 - W		TOTAL	62	56	6

2007

		# of ARRESTS	Adult Arrests	Juvenile Arrests
Jesse SP		<u> </u>		52.12
Forcible Fondling		1	1	0
Aggravated Assault		4	4	0
Simple Assault		16	16	0
Intimidation		3	3	0
Robbery		1	1	0
Burglary/Breaking & Enter	ing	5	5	0
False Pretenses/Swindle/0		1	1	0
Credit Card/Automatic Tel	ler Fraud	1	1	0
Impersonation		1	1	0
Shoplifting		1	1	0
Motor Vehicle Theft		2	2	0
Drug/Narcotic Violations		2	2	0
Driving Under The Influence	ce	2	2	0
Trespass of Real Property	1	1	1	0
All Other Offenses		18	16	1
Others		10	10	0
Jesse SP	TOTAL	69	67	1
Oceana PD				
Simple Assault		17	17	0
Intimidation		1	1	0
Burglary/Breaking & Enter	ing	1	1	0
Counterfeiting/Forgery		1	1	0
Destruction/Damage/Vand	dalism of Property	2	2	0
Theft From Building		2	2	0
Motor Vehicle Theft		1	1	0
Drug/Narcotic Violations		3	3	0
Weapon Law Violations		1	1	0
Driving Under The Influen	ce	5	5	0
All Other Offenses		5	5	0
Oceana PD	TOTAL	39	39	0
Wyoming County	TOTAL	170	162	7
WEST VIRGINIA	TOTAL	66,211	62,698	3,414

NOTE

Some arrests did not report an age, so they could not be counted in either the juvenile or adult category. This explains why sometimes the two columns do NOT add to the total in the # ofArrests column.

This report only counts the one arrest listed in the incident for the person arrested. It does not include additional offenses in the incident that were cleared by the arrest.

Section III Special Topics

Seized Drug Report Summary

"Crack" Cocaine			
		Drug Type Measure	Quantity
Cassina			
Cocaine		Drug Type Measure	Quantity
Marijuana			
		Drug Type Measure	Quantity
Morphine			
ino pinio		Drug Type Measure	Quantity
Other Drugs (Antidepressants, Tranquilizers	<u>,</u> etc.)	Drug Type Measure	Quantity
		Drug Type Measure	Quantity
Other Narcotics (Codeine, Demerol, Dilaudic	l, Methado	ne, etc.)	
		Drug Type Measure	Quantity
	4		
Other Stimulants (Adipex, Fastine, Benzadri	ne, etc.)	Drug Type Measure	Quantity
		2. ag Type meacane	
Unknown Type Drug			
		Drug Type Measure	Quantity
"Crack" Cocaine			
Clack Cocalile		Drug Type Measure	Quantity
	Dose Units/Iten		224.10
	Gallon Gram		3.00 4,078.34
	Not Reported Ounce		19.00 58.00
Amphetamines/Methamphetamines			
Amphetamines/methamphetamines			Overstitus
		Drug Type Measure	Quantity
	Dose Units/Iten	Drug Type Measure	Quantity 207.00
	Fluid Ounce		207.00 75.00
			207.00 75.00 1.30 1,748.36
	Fluid Ounce Gallon Gram Kilogram		207.00 75.00 1.30 1,748.36 16.00
	Fluid Ounce Gallon Gram		207.00 75.00 1.30 1,748.36
	Fluid Ounce Gallon Gram Kilogram Milliliter		207.00 75.00 1.30 1,748.36 16.00 80.00

Seized Drug Report Summary

Barbituates		
	Drug Type Measure	Quantity
	Dose Units/Items Gram	583.50 15.50
Cocaine		
	Drug Type Measure	Quantity
	Dose Units/Items Fluid Ounce Gram Kilogram Not Reported	140.50 2.00 7,103.98 37.00 14.00
	Ounce	118.80
Heroin		
	Drug Type Measure	Quantity
	Dose Units/Items	427.00
	Gram Kilogram	299.59 1.00
	Not Reported	8.00
	Ounce	8.00
LSD		
	Drug Type Measure	Quantity
	Dose Units/Items	6.00
Marijuana		
	Drug Type Measure	Quantity
	Dose Units/Items	773.50
	Fluid Ounce Gallon	2.00 42.50
	Gram	65,654.16
	Kilogram	7.00
	Liter	0.50
	Milliliter	2.00
	Not Reported Number of Plants	70.00 3,806.00
	Ounce	415.50
	Pound	293.39
Morphine		
-	Drug Type Measure	Quantity
	Dose Units/Items	659.50
	Fluid Ounce Gram	1.00 67.51
	Milliliter	
	Ounce	3.00
Opium		
	Drug Type Measure	Quantity
	Dose Units/Items Gram	67.00 43.00

Seized Drug Report Summary

2007

Other Depressants (Glutethimide, Quaaludes, etc	.)
---	----

Drug Type Measure	Quantity
Dose Units/Items	2,360.75
Gram	9.50
Milliliter	1,502.50
Not Reported	2.00

Other Drugs (Antidepressants, Tranquilizers, etc.)

Drug Type Measure	Quantity
Dose Units/Items	5,299.00
Gram	158.21
Milliliter	10.00
Not Reported	11.00
Pound	20.00

Other Hallucinogens (BMDA, DMT, Mescaline, Peyote, etc.)

Drug Type Measure	Quantity
Dose Units/Items	37.06
Gram	95.96
Kilogram	17.00
Not Reported	3.00
Number of Plants	15.00
Ounce	0.25

Other Narcotics (Codeine, Demerol, Dilaudid, Methadone, etc.)

Drug Type Measure	Quantity
Dose Units/Items	35,844.55
Fluid Ounce	7.10
Gram	1,268.76
Milliliter	400.00
Not Reported	2.00
Ounce	78.00

Other Stimulants (Adipex, Fastine, Benzadrine, etc.)

Drug Type Measure	Quantity
Dose Units/Items	1,119.50
Fluid Ounce	1.00
Gallon	0.01
Gram	81.60
Milliliter	6.00

Unknown Type Drug

Drug Type Measure	Quantity
Dose Units/Items	7,068.00
Fluid Ounce	3.00
Gram	632.50
Not Reported	13.00
Ounce	5.00

DOMESTIC VIOLENCE

2007

Domestic violence is a phenomenon that erodes the infrastructure of our families; our social makeup and our culture as well threaten the integrity of our future. Because the West Virginia legislature has recognized the importance of addressing this issue, the WV code (§ 48-27-101) expresses that:

"Every person has a right to be safe and secure in his or her home and family and to be free from domestic violence.

Children are often physically assaulted or witness violence against one of their parents or other family or household members, violence which too often untimely results in death. These children may suffer deep and lasting emotional harm from victimization and exposure from domestic violence.

Domestic violence is a major health and law enforcement problem with enormous costs to the state in both dollars and human lives. It affects people of all racial and ethnic backgrounds and all socioeconomic classes; and

Domestic violence can be deterred, prevented or reduced by legal intervention that treats this problem with the seriousness that it deserves."

"Domestic violence "or "abuse" in West Virginia is defined by §48-27-202 as the occurrence of one or more of the following acts between family or household members:

"Attempting to cause or intentionally knowingly or recklessly causing physical harm to another with or without dangerous or deadly weapons;

Placing another in reasonable apprehension of physical harm; Creating fear of physical harm by harassment, psychological abuse or threatening acts;

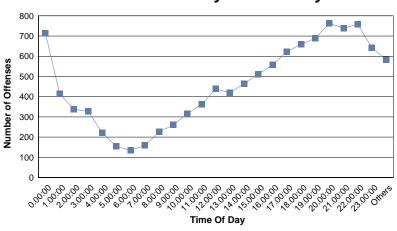
Committing either sexual assault or sexual abuse...;
Holding, confining detaining or abducting another person against that person's will."

The following reports summarize the information on Domestic Violence in West Virginia as reported to law enforcement during 2007.

Domestic Violence

2007 Offenses and Time of Day

Offenses by Time of Day



	0.00:00	1.00:00	2.00:00	3.00:00	4.00:00	5.00:00	6.00:00	7.00:00	8.00:00	9.00:00	10.00:00	11.00:00	12.00:00	13.00:00	14.00:00	15.00:00	16.00:00	17.00:00	18.00:00	19.00:00	20.00:00	21.00:00	22.00:00	23.00:00	Others	Total
Aggravated Assault	63	43	32	33	23	19	14	14	20	25	26	21	29	28	39	43	51	66	64	54	73	61	50	59	20	970
Forcible Fondling	34	2	1	0	0	0	1	1	15	11	9	4	6	5	8	12	8	5	5	8	5	6	3	6	17	172
Forcible Rape	7	3	5	0	0	4	1	1	2	6	4	1	5	4	0	2	4	2	2	1	3	5	3	5	7	77
Forcible Sodomy	5	0	0	0	0	0	1	0	0	1	2	1	2	1	1	0	1	0	0	1	1	1	0	1	0	19
Incest	3	1	3	0	0	0	0	0	2	0	0	0	0	0	0	1	0	0	0	0	0	0	0	0	1	11
Intimidation	105	40	32	31	17	12	15	27	35	34	57	53	74	66	60	85	74	93	84	93	111	81	108	97	67	1,551
Kidnaping/Abduction	1	1	1	3	1	0	1	4	1	4	1	2	3	8	1	3	0	5	4	0	5	3	3	2	2	59
Murder and Nonnegligent	4	2	1	1	0	0	1	0	0	0	0	2	0	3	0	0	2	2	0	0	1	0	2	3	1	25
Sexual Assault With An Object	9	0	3	1	0	0	0	2	2	1	1	2	4	3	2	2	1	3	1	3	3	4	1	3	13	64
Simple Assault	483	323	260	258	181	119	100	110	149	178	214	276	315	300	353	364	415	443	498	528	560	578	587	465	454	8,511
Statutory Rape	0	0	0	0	0	0	0	0	0	0	2	0	0	1	1	0	1	3	2	1	0	0	1	0	1	13
Total	714	415	338	327	222	154	134	159	226	260	316	362	438	419	465	512	557	622	660	689	762	739	758	641	583	11,472

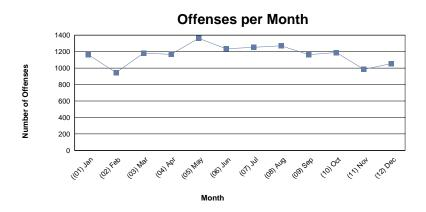
NOTE

An INCIDENT (or investigation) may involve more than one offense. This explains why domestic violence totals vary in different reports.

Times are listed in military time. Offenses that did not have a time reported were not included in this report.

Offenses and Incident Month

2007 Domestic Violence



	((01) Jan	(02) Feb	(03) Mar	(04) Apr	(05) May	(06) Jun	(07) Jul	(08) Aug	(09) Sep	(10) Oct	(11) Nov	(12) Dec	Total
Aggravated Assault	126	103	131	119	119	106	134	124	102	127	98	125	1,414
Forcible Fondling	38	17	27	23	21	19	23	21	8	26	16	25	264
Forcible Rape	12	7	10	7	6	17	8	11	5	10	8	10	111
Forcible Sodomy	4	0	3	0	6	1	2	4	0	4	0	1	25
Incest	3	1	2	1	2	1	2	3	1	1	1	2	20
Intimidation	157	140	186	168	175	148	163	125	146	162	123	122	1,815
Kidnaping/Abduction	5	8	6	5	16	5	10	8	10	7	8	2	90
Murder and Nonnegligent Manslaughter	6	5	1	2	2	2	1	5	1	4	2	5	36
Sexual Assault With An Object	8	3	8	7	4	7	8	7	8	7	8	5	80
Simple Assault	800	658	807	833	1,009	924	901	962	881	841	720	756	10,092
Statutory Rape	3	3	0	2	2	5	0	1	1	0	1	1	19
Total	1,162	945	1,181	1,167	1,362	1,235	1,252	1,271	1,163	1,189	985	1,054	13,966

NOTE

An INCIDENT (or investigation) may involve more than one offense. This explains the difference in domestic violence totals in different reports.

Offenses and Victim to Offender Relationships

Domestic Violence

	Child of Intimate Partner	Estrange d Spouse	Homose xual Relations hip	Intimate Partner	Other Househo Id Member	Victim was Boyfrien d/Girlfrie nd	Victim was Child	Victim was Common -Law Spouse	Victim was Ex-Spou se	Victim was Grandchi Id	Victim was Grandpa rent	Victim was Inlaw	Victim was Other Family Member	Victim was Parent	Victim was Sibling (Brother or Sister)	Victim was Spouse	Victim was Stepchild	Victim was Steppare nt	Victim was Stepsibli ng (Stepbrot her or Stepsiste	Total
Aggravated Assault	10	26	14	185	36	92	329	92	14	10	11	30	78	71	71	213	31	13	3	1,329
Forcible Fondling	12	0	0	6	13	7	76	0	0	24	0	1	47	2	12	0	29	2	7	238
Forcible Rape	2	3	0	17	5	20	11	5	1	3	0	1	14	1	1	10	5	0	4	103
Forcible Sodomy	0	0	0	0	2	1	5	1	1	2	0	0	4	0	1	1	3	0	2	23
Incest	0	0	0	0	0	0	9	0	0	2	0	0	3	0	4	0	0	0	0	18
Intimidation	4	90	6	321	19	173	71	116	75	3	24	48	77	148	85	415	17	15	2	1,709
Kidnaping/ Abduction	1	5	0	14	1	8	22	6	9	1	1	0	4	4	0	7	0	0	1	84
Murder and Nonneglige nt Manslaugh	2	1	0	2	1	3	6	0	0	1	0	0	1	5	0	7	3	0	0	32

	Child of Intimate Partner	Estrange d Spouse	Homose xual Relations hip	Intimate Partner	Other Househo Id Member	Victim was Boyfrien d/Girlfrie nd	Victim was Child	Victim was Common -Law Spouse	Victim was Ex-Spou se	Victim was Grandchi Id	Victim was Grandpa rent	Victim was Inlaw	Victim was Other Family Member	Victim was Parent	Victim was Sibling (Brother or Sister)	Victim was Spouse	Victim was Stepchild	Victim was Steppare nt	Victim was Stepsibli ng (Stepbrot her or Stepsiste	Total
Sexual Assault With An Object	5	1	0	7	8	4	12	3	1	2	0	2	13	1	7	3	5	0	1	75
Simple Assault	38	192	71	2,203	332	1,020	536	793	187	23	70	200	466	816	581	2,190	126	97	18	9,959
Statutory Rape	0	0	0	3	0	3	3	0	0	1	0	1	4	0	1	0	0	0	3	19
Total	74	318	91	2,758	417	1,331	1,080	1,016	288	72	106	283	711	1,048	763	2,846	219	127	41	13,589

NOTE

This report lists offenses. An INCIDENT may contain more than one offense. This explains differences in domestic violence totals in various reports.

Victim/Offender Relationship and Weapon Used During Offense

	Asphyxiati on (by Drowning, Strangula	Blunt Object (Club, Hammer,	Drugs/Na rcotics/SI eeping Pills	Fire/Incen diary Device	Firearm (Type Not Stated)	Handgun	Handgun - Automatic	Knife/Cutt ing Instrumen t (Icepick,	Motor Vehicle (When Used as	None	Other	Other Firearm	Other Firearm - Automatic	Personal Weapons (Hands, Feet,	Poison	Rifle	Rifle - Automatic	Shotgun	Unknown	Total
Child of Intimate Partner	0	3	0	0	0	0	0	1	1	6	10	1	0	48	0	0	0	0	4	74
Estranged Spouse	0	1	0	0	0	4	0	5	1	45	15	0	0	155	0	0	0	3	4	233
Homosexual Relationship	0	0	0	0	0	0	0	7	0	8	9	0	0	61	0	0	0	0	1	86
Intimate Partner	0	24	0	1	2	16	5	59	3	355	152	1	0	1,807	0	3	0	5	82	2,515
Other Household Member	0	2	0	0	1	4	0	6	0	30	20	0	0	319	0	1	0	6	16	405
Victim was Boyfriend/Girl friend	0	6	0	1	6	1	0	26	4	136	68	2	0	893	0	4	0	1	32	1,180
Victim was Child	1	18	7	4	2	5	1	16	14	148	119	0	1	610	0	6	0	3	77	1,032
Victim was Common-La w Spouse	1	1	0	0	1	5	1	29	1	112	61	0	0	693	0	3	0	3	13	924

	Asphyxiati on (by Drowning, Strangula	Blunt Object (Club, Hammer,	Drugs/Na rcotics/SI eeping Pills	Fire/Incen diary Device	Firearm (Type Not Stated)	Handgun	Handgun - Automatic	Knife/Cutt ing Instrumen t (Icepick,	Motor Vehicle (When Used as	None	Other	Other Firearm	Other Firearm - Automatic	Personal Weapons (Hands, Feet,	Poison	Rifle	Rifle - Automatic	Shotgun	Unknown	Total
Victim was Ex-Spouse	0	1	0	0	1	0	0	5	0	48	19	0	0	135	1	1	0	0	4	215
Victim was Grandchild	0	0	0	0	0	1	0	0	0	10	7	0	0	46	0	0	0	0	4	68
Victim was Grandparent	0	1	0	2	0	0	0	2	0	16	9	0	0	55	0	0	0	0	1	86
Victim was Inlaw	0	3	0	0	0	5	0	7	0	28	18	0	0	168	0	0	0	2	6	237
Victim was Other Family Member	0	3	1	1	4	9	3	15	0	85	58	0	0	442	0	5	0	3	24	653
Victim was Parent	0	10	0	0	1	1	3	23	1	139	69	0	0	666	0	4	0	3	10	930
Victim was Sibling (Brother or Sister)	0	10	0	0	1	4	0	27	2	62	33	1	0	522	0	2	0	4	22	690
Victim was Spouse	0	17	0	0	9	21	2	37	9	351	161	1	0	1,797	1	8	1	6	48	2,469
Victim was Stepchild	0	2	0	0	1	1	0	2	0	24	14	0	0	153	0	2	3	0	6	208
Victim was Stepparent	0	2	0	0	0	0	0	2	0	12	7	0	0	89	0	1	0	0	1	114
Victim was Stepsibling (Stepbrother or Stepsister)	0	0	0	0	0	0	0	0	1	8	0	0	0	26	0	0	0	0	2	37
Total	2	104	8	9	29	77	15	269	37	1623	849	6	1	8685	2	40	4	39	357	12,156

			Victim Se	x	_	,	Victim Race	•		v	ictim Ethnic	city	Vict	tim Resident Sta	itus
Offense	Age Group	Male	Female	Unk	White	Black	Asian	Indian	Unk	Hispanic	NonHisp.	Unk	Resident	NonResident	Unk
Aggravated Assault															
33	'00' - Unknown	19	30	6	42	1	0	0	12	0	36	19	41	7	6
	10 and Under	166	108	3	238	26	0	0	13	1	225	51	240	35	1
	11 - 12	11	18	0	27	2	0	0	0	0	23	6	25	4	0
	13 - 14	10	17	0	26	1	0	0	0	0	21	6	26	0	1
	15	6	5	0	11	0	0	0	0	0	9	2	10	0	0
	16	10	18	0	28	0	0	0	0	0	24	4	27	0	1
	17	8	5	0	9	3	0	0	1	0	13	0	10	2	0
	18	5	17	0	16	5	0	0	1	0	20	2	21	1	0
	19	7	21	0	22	5	1	0	0	0	27	1	22	5	0
	20	5	17	0	17	5	0	0	0	0	21	1	19	3	0
	21	8	22	0	27	3	0	0	0	0	28	2	27	1	0
	22	8	27	0	32	1	1	0	1	2	28	5	27	7	0
	23	3	16	0	19	0	0	0	0	0	18	1	14	4	0
	24	12	31	0	35	7	0	0	1	0	39	4	35	3	2
	25 - 29	51	97	0	131	14	1	0	2	0	133	15	131	11	1
	30 - 34	37	105	0	128	13	0	0	1	0	133	9	128	12	0
	35 - 39	43	76	0	106	11	0	1	1	0	112	7	105	11	1
	40 - 44	34	56	0	83	7	0	0	0	0	83	7	84	4	1
	45 - 49	31	49	0	69	10	0	0	1	0	73	7	73	5	0
	50 - 54	26	29	0	48	6	0	0	1	0	49	6	49	4	0
	55 - 59	18	17	0	34	1	0	0	0	0	33	2	28	4	2
	60 - 64	8	10	0	16	2	0	0	0	0	16	2	17	0	0
	65 and Over	12	9	0	19	2	0	0	0	0	15	6	19	1	0
Forcible Fondling															
	'00' - Unknown	1	1	1	2	0	0	0	1	0	2	1	2	0	1
	10 and Under	39	124	0	155	4	1	0	3	1	139	23	142	16	0
	11 - 12	8	23	0	29	1	1	0	0	1	26	4	28	1	0
	13 - 14	5	27	0	31	0	0	0	1	0	28	4	28	3	0
	15	0	11	0	10	1	0	0	0	0	10	1	9	1	0
	16	0	8	0	7	1	0	0	0	0	6	2	7	0	0
	17	0	2	0	2	0	0	0	0	0	2	0	2	0	0
	18	0	1	0	1	0	0	0	0	0	1	0	1	0	0
	19	0	1	0	1	0	0	0	0	0	0	1	1	0	0
	20	0	1	0	1	0	0	0	0	0	1	0	1	0	0
	21	0	2	0	2	0	0	0	0	0	2	0	2	0	0
	25 - 29	0	3	0	3	0	0	0	0	0	2	1	3	0	0

			Victim Se	x	_	,	Victim Race)		v	ictim Ethnic	city	Vict	im Resident Sta	itus
Offense	Age Group	Male	Female	Unk	White	Black	Asian	Indian	Unk	Hispanic	NonHisp.	Unk	Resident	NonResident	Unk
	30 - 34	0	1	0	1	0	0	0	0	0	1	0			
	35 - 39	0	1	0	1	0	0	0	0	0	1	0			
	65 and Over	1	0	0	1	0	0	0	0	0	1	0	1	0	0
Forcible Rape															
·	10 and Under	1	11	0	11	0	0	0	1	0	11	1	10	2	0
	11 - 12	0	8	0	8	0	0	0	0	0	7	1	8	0	0
	13 - 14	0	18	0	16	2	0	0	0	0	16	2	16	0	0
	15	0	13	0	12	1	0	0	0	0	11	2	11	2	0
	16	0	5	0	5	0	0	0	0	0	5	0	4	1	0
	17	0	3	0	3	0	0	0	0	0	3	0	2	0	0
	18	0	3	0	3	0	0	0	0	0	3	0	2	0	0
	19	0	2	0	1	1	0	0	0	0	2	0	0	1	0
	20	0	3	0	3	0	0	0	0	0	3	0	2	0	0
	21	0	2	0	1	1	0	0	0	0	2	0	0	1	0
	22	0	1	0	1	0	0	0	0	0	1	0	0	1	0
	23	0	3	0	2	1	0	0	0	0	3	0	3	0	0
	25 - 29	0	5	0	4	1	0	0	0	0	5	0	3	1	0
	30 - 34	0	4	0	4	0	0	0	0	0	3	1	3	0	0
	35 - 39	0	9	0	9	0	0	0	0	0	9	0	9	0	0
	40 - 44	0	8	0	6	2	0	0	0	0	8	0	5	0	0
	45 - 49	0	5	0	5	0	0	0	0	0	4	1	3	0	0
	50 - 54	0	1	0	1	0	0	0	0	0	1	0	1	0	0
	55 - 59	0	1	0	1	0	0	0	0	0	1	0	1	0	0
Forcible Sodomy															
	10 and Under	10	7	0	16	1	0	0	0	0	16	1	16	1	0
	11 - 12	0	1	0	1	0	0	0	0	0	0	1	1	0	0
	13 - 14	1	0	0	1	0	0	0	0	0	1	0	1	0	0
	15	0	1	0	1	0	0	0	0	0	1	0	1	0	0
	25 - 29	0	1	0	1	0	0	0	0	0	1	0	1	0	0
	30 - 34	1	1	0	2	0	0	0	0	0	2	0	2	0	0
	50 - 54	0	1	0	1	0	0	0	0	0	1	0	1	0	0
Incest															
	10 and Under	1	5	0	6	0	0	0	0	0	6	0	5	0	1
	11 - 12	1	3	0	4	0	0	0	0	0	2	2	4	0	0
	13 - 14	0	1	0	1	0	0	0	0	0	1	0	1	0	0
	15	0	1	0	1	0	0	0	0	0	1	0	1	0	0
	16	0	1	0	1	0	0	0	0	0	1	0	0	0	1

			Victim Se	x	_	,	Victim Race	•		v	ictim Ethnic	city	Vict	im Resident Sta	itus
Offense	Age Group	Male	Female	Unk	White	Black	Asian	Indian	Unk	Hispanic	NonHisp.	Unk	Resident	NonResident	Unk
	17	0	3	0	3	0	0	0	0	0	3	0	3	0	0
	19	0	2	0	2	0	0	0	0	0	2	0	2	0	0
	23	0	1	0	1	0	0	0	0	0	1	0	1	0	0
Intimidation															
	'00' - Unknown	11	33	1	37	2	0	0	6	1	32	12	37	5	1
	10 and Under	7	4	0	9	2	0	0	0	0	8	3	9	1	1
	11 - 12	1	2	0	3	0	0	0	0	0	2	1	3	0	0
	13 - 14	6	5	0	9	2	0	0	0	0	8	3	11	0	0
	15	8	6	0	12	1	0	0	1	0	8	6	12	0	1
	16	5	17	0	22	0	0	0	0	0	20	2	21	0	0
	17	3	23	0	25	0	0	0	1	0	25	1	25	1	0
	18	4	34	0	35	2	0	0	1	0	35	3	35	2	0
	19	6	34	0	37	2	1	0	0	0	38	2	37	3	0
	20	7	44	1	46	3	0	0	3	0	44	8	44	7	1
	21	10	48	0	54	3	0	0	1	0	55	3	57	1	0
	22	3	34	0	37	0	0	0	0	0	34	3	34	3	0
	23	8	49	0	56	0	0	0	1	0	53	4	49	7	0
	24	7	43	1	49	2	0	0	0	0	47	4	43	7	1
	25 - 29	50	221	0	248	20	1	0	2	0	249	22	246	17	0
	30 - 34	43	199	0	228	11	0	0	3	1	223	18	214	25	0
	35 - 39	39	179	0	208	7	1	0	2	0	204	14	192	21	2
	40 - 44	45	144	0	183	2	0	0	4	0	171	18	170	17	0
	45 - 49	42	85	0	116	8	1	0	2	0	115	12	114	9	0
	50 - 54	26	46	0	64	6	0	0	2	1	65	6	62	8	0
	55 - 59	14	36	0	47	3	0	0	0	0	47	3	43	6	0
	60 - 64	10	23	0	32	1	0	0	0	0	30	3	32	1	0
	65 and Over	16	36	0	50	1	0	0	1	0	47	5	49	2	1
Kidnaping/Abduction															
	'00' - Unknown	1	2	0	1	0	0	0	2	0	1	2	1	2	0
	10 and Under	13	6	0	16	1	0	2	0	0	13	6	16	3	0
	11 - 12	2	4	0	6	0	0	0	0	0	6	0	4	2	0
	13 - 14	1	2	0	3	0	0	0	0	0	3	0	3	0	0
	15	0	1	0	1	0	0	0	0	0	1	0		_	_
	17	0	2	0	2	0	0	0	0	0	2	0	1	1	0
	18	0	1	0	1	0	0	0	0	0	1	0		_	_
	20	0	1	0	1	0	0	0	0	0	1	0	1	0	0
	21	0	2	0	2	0	0	0	0	0	0	2	2	0	0

			Victim Se	x	_	,	Victim Race	•		Vi	ictim Ethnic	city	Vict	im Resident Sta	atus
Offense	Age Group	Male	Female	Unk	White	Black	Asian	Indian	Unk	Hispanic	NonHisp.	Unk	Resident	NonResident	Unk
	22	0	1	0	1	0	0	0	0	0	1	0	1	0	0
	23	1	0	0	1	0	0	0	0	0	1	0	1	0	0
	24	1	2	0	3	0	0	0	0	0	3	0	3	0	0
	25 - 29	1	11	0	12	0	0	0	0	0	11	1	10	2	0
	30 - 34	4	5	0	9	0	0	0	0	0	9	0	7	2	0
	35 - 39	1	5	0	5	0	0	1	0	0	6	0	5	1	0
	40 - 44	2	5	0	6	1	0	0	0	0	7	0	6	1	0
	45 - 49	1	2	0	3	0	0	0	0	0	3	0	2	0	0
	55 - 59	0	1	0	1	0	0	0	0	0	1	0	1	0	0
	60 - 64	1	1	0	2	0	0	0	0	0	2	0	1	1	0
	65 and Over	1	2	0	3	0	0	0	0	0	3	0	1	2	0
Murder and Nonneglige	nt Manslaughter														
	'00' - Unknown	1	0	0	1	0	0	0	0	0	1	0	1	0	0
	10 and Under	4	6	0	10	0	0	0	0	0	10	0	10	0	0
	13 - 14	1	0	0	1	0	0	0	0	0	1	0	1	0	0
	17	0	1	0	1	0	0	0	0	0	1	0	1	0	0
	25 - 29	0	2	0	2	0	0	0	0	0	1	1	2	0	0
	30 - 34	0	1	0	1	0	0	0	0	0	1	0	0	1	0
	35 - 39	0	1	0	0	1	0	0	0	0	1	0	0	1	0
	40 - 44	0	9	0	9	0	0	0	0	0	8	1	4	5	0
	45 - 49	2	0	0	2	0	0	0	0	0	2	0	2	0	0
	50 - 54	0	1	0	1	0	0	0	0	0	1	0	1	0	0
	55 - 59	2	0	0	2	0	0	0	0	0	2	0	0	2	0
	65 and Over	1	0	0	1	0	0	0	0	0	1	0	1	0	0
Sexual Assault With An	Object														
	'00' - Unknown	0	2	0	2	0	0	0	0	0	2	0	2	0	0
	10 and Under	5	28	0	30	3	0	0	0	0	25	8	28	2	0
	11 - 12	1	2	0	3	0	0	0	0	0	2	1	3	0	0
	13 - 14	1	9	0	10	0	0	0	0	0	8	2	9	1	0
	15	1	5	0	6	0	0	0	0	0	4	2	5	1	0
	16	0	1	0	1	0	0	0	0	0	0	1	0	1	0
	17	0	1	0	1	0	0	0	0	0	1	0	1	0	0
	18	0	1	0	1	0	0	0	0	0	0	1	1	0	0
	20	0	2	0	2	0	0	0	0	0	2	0	1	1	0
	22	0	1	0	1	0	0	0	0	0	1	0	1	0	0
	23	0	2	0	2	0	0	0	0	0	2	0	2	0	0
	25 - 29	0	3	0	3	0	0	0	0	0	3	0	3	0	0

30 35 40 45 Simple Assault '00 10 11 13 15 16 17 18 19 20 21 22 23 24 25 30 35 40 45	6 7 3 9	0 0 0 0 0 0 32 87 41 54 30 53 51 53	6 3 2 1 99 78 32 71 62 102	0 0 0 0 0 0 0	White 6 2 2 1 115 142 67 110	0 1 0 0 5 14 5	0 0 0 0 0	0 0 0 0 0	0 0 0 0 0	0 0 0 0	6 1 2 1	0 2 0 0	5 3 2 1	NonResident 1 0 0 0	0 0 0 0
35 40 45 Simple Assault '00 10 11 11 13 15 16 17 18 19 20 21 22 23 24 25 30 35 40 45 50 55	5 - 39 0 - 44 5 - 49 00' - Unknown 0 and Under 1 - 12 3 - 14 5 6 7	0 0 0 32 87 41 54 30 53 51	3 2 1 99 78 32 71 62 102	0 0 0 3 0 0 0	2 2 1 115 142 67	1 0 0 5 14	0 0 0	0 0 0	0 0 0	0 0 0	1 2 1	2 0 0	3 2 1	0	0 0
40 45 Simple Assault 100 110 111 13 15 16 16 17 18 19 20 21 22 23 24 25 30 35 40 45 50 55	0 - 44 5 - 49 00' - Unknown 0 and Under 1 - 12 3 - 14 5 6 7	0 0 32 87 41 54 30 53 51	2 1 99 78 32 71 62 102	0 0 3 0 0 0	2 1 115 142 67	0 5 14	0 0	0	0	0	2	0 0	2	0	0
Simple Assault '00 10 11 11 13 15 16 17 18 19 20 21 22 23 24 25 30 35 40 45 50	5 - 49 00' - Unknown 0 and Under 1 - 12 3 - 14 5 6 7	32 87 41 54 30 53 51	1 99 78 32 71 62 102	0 3 0 0 0	1 115 142 67	0 5 14	0	0	0	0	1	0	1	0	
Simple Assault '00 10 11 13 15 16 17 18 19 20 21 22 23 24 25 30 35 40 45 50 55	00' - Unknown D and Under I - 12 3 - 14 5 6 7	32 87 41 54 30 53 51	99 78 32 71 62 102	3 0 0 0	115 142 67	5 14	0	-	-		•	-	·	-	0
100 100 111 133 155 166 177 188 199 200 211 222 233 244 255 300 355 40 455 50	O and Under 1 - 12 3 - 14 5 6 7 8	87 41 54 30 53 51	78 32 71 62 102	0 0 0 1	142 67	14		1	13	0	00	45	440		
100 100 111 133 155 166 177 188 199 200 211 222 233 244 255 300 355 40 455 50	O and Under 1 - 12 3 - 14 5 6 7 8	87 41 54 30 53 51	78 32 71 62 102	0 0 0 1	142 67	14		1	13	^	00	45	440		
10 11 13 15 16 17 18 19 20 21 22 23 24 25 30 35 40 45	O and Under 1 - 12 3 - 14 5 6 7 8	87 41 54 30 53 51	78 32 71 62 102	0 0 0 1	142 67	14				0	89	45	113	10	4
11 13 15 16 17 18 19 20 21 22 23 24 25 30 35 40 45	1 - 12 3 - 14 5 6 7 8	41 54 30 53 51	32 71 62 102	0	-			0	7	1	147	17	137	13	1
13 15 16 17 18 19 20 21 22 23 24 25 30 35 40 45	3 - 14 5 6 7 3	54 30 53 51	71 62 102	1	-		0	0	1	1	59	13	67	1	0
15 16 17 18 19 20 21 22 23 24 25 30 35 40 45	5 6 7 3	30 53 51	62 102	1	110	13	0	0	2	0	104	21	106	8	0
16 17 18 19 20 21 22 23 24 25 30 35 40 45 50	6 7 3 9	53 51	102		81	12	Ō	0	0	Ö	81	12	83	3	Ö
17 18 19 20 21 22 23 24 25 30 35 40 45 50	7 3 9	51		0	139	10	Ō	0	6	1	128	26	135	14	1
18 19 20 21 22 23 24 25 30 35 40 45 50	3 9		124	0	151	19	1	0	4	2	153	20	148	13	1
19 20 21 22 23 24 25 30 35 40 45 50	9		230	Ö	258	20	0	0	5	1	247	35	232	18	1
20 21 22 23 24 25 30 35 40 45 50		44	265	1	277	29	1	0	3	1	244	65	250	28	0
21 22 23 24 25 30 35 40 45 50	,	54	248	0	264	34	0	0	4	2	261	39	254	24	2
22 23 24 25 30 35 40 45 50		59	284	1	310	27	0	0	7	0	291	53	276	39	2
23 24 25 30 35 40 45 50		63	292	1	312	33	Ō	0	11	2	308	46	299	25	0
24 25 30 35 40 45 50		58	241	4	271	24	0	0	8	0	255	48	252	31	2
25 30 35 40 45 50		66	266	0	302	24	1	0	5	1	290	41	267	30	2
30 35 40 45 50 55	5 - 29	309	1,281	1	1,444	120	6	0	21	16	1,352	223	1,335	130	3
35 40 45 50 55	0 - 34	294	969	0	1,174	70	1	0	18	7	1,088	168	1,090	79	9
40 45 50 55	5 - 39	277	951	1	1,127	85	2	0	15	7	1,051	171	1,070	73	5
45 50 55) - 44	265	717	1	920	46	2	0	15	3	837	143	849	59	4
50 55	5 - 49	239	528	0	696	62	1	0	8	0	652	115	675	35	5
55	0 - 54	164	273	0	414	19	1	0	3	2	364	71	375	28	2
	5 - 59	122	154	0	258	16	0	0	2	2	240	34	240	11	1
	0 - 64	46	77	1	115	8	0	0	1	0	113	11	106	8	1
65	5 and Over	67	117	0	181	2	0	0	1	0	162	22	163	9	0
Statutory Rape															
	and Under	0	9	0	8	1	0	0	0	0	9	0	9	0	0
	1 - 12	0	1	0	1	0	0	Ö	0	1	Ö	0	1	0	Ö
	3 - 14	Ö	5	Ö	2	2	0	Ö	1	0	4	1	5	Ō	Ö
15		0	3	0	3	0	0	0	0	Ö	3	0	1	1	0
16	ī	0	1	0	1	0	0	0	0	Ö	1	0	1	0	0
			10,111	28	12,501	927	27	5	234	58	11,796	1,840	11,762	1,021	73

2007 Domestic Violence

		Victim Sex	Victim Race	Victim Ethnicity	Victim Resident Status
Offense	Age Group	Male Female Unk	White Black Asian Indian Unk	Hispanic NonHisp. Unk	Resident NonResident Unk

NOTE

This report lists offenses. An INCIDENT may contain more than one offense. This explains difference in domestic violence totals in various reports.

Domestic Violence

						Exten Abus			Ac	tion Taken			
	Total Investi- gations	Is the Complainant the Victim?	Repeat Complainants	How many previous calls?	Simple Assaults	Aggra- vated Assaults	Homicides	Other	Arrest	Refferal	Other	Average Response Time in minutes	Total Time Involved in hours
Barbour County													
Barbour Co SO	1	0	0	0	1	0	0	0	1	0	0	15	200
Belington PD	3	3	0	3	3	0	0	0	0	3	0	2	6
Philippi PD	18	19	14	57	23	1	0	3	12	7	8	5	69
Philippi SP	38	46	12	25	28	12	0	14	21	12	21	22	81
TOTAL for Barbour County	60	68	26	85	55	13	o	17	34	22	29	16	356
Berkeley County	ì												
Berkeley Co SO	336	569	107	202	537	15	2	71	406	123	150	13	410
Martinsburg PD	169	174	83	244	173	14	1	31	161	0	58	4	268
Martinsburg SP	253	308	125	253	252	35	0	62	214	84	63	16	603
TOTAL for Berkeley County	758	1,051	315	699	962	64	3	164	781	207	271	12	1,281
Boone County	ì												
Boone Co SO	58	52	3	9	24	7	0	27	6	46	6	15	91

						Exter Abus			Ac	ction Taken			
	Total Investi- gations	Is the Complainant the Victim?	Repeat Complainants	How many previous calls?	Simple Assaults	Aggra- vated Assaults	Homicides	Other	Arrest	Refferal	Other	Average Response Time in minutes	Total Time Involved in hours
Madison PD	31	44	0	0	37	2	0	5	20	1	23	21	1,694
Danville PD	1	1	0	0	1	0	0	0	0	0	1	5	1
Danville SP	87	95	30	143	79	18	0	18	64	26	25	15	188
Whitesville SP	17	28	20	30	18	3	0	11	16	6	10	28	170
TOTAL for Boone County	194	220	53	182	159	30	o	61	106	79	65	17	2,144
Braxton County]												
Braxton Co SO	11	20	0	0	5	8	0	9	22	0	0	23	33
Sutton SP	27	29	12	38	23	11	0	8	29	1	12	21	155
TOTAL for Braxton County	38	49	12	38	28	19	0	17	51	1	12	21	188
Brooke County	j												
Brooke Co SO	54	50	19	38	35	13	1	12	41	4	16	13	1,912
Follansbee PD	10	8	3	4	10	0	0	2	9	2	1	3	21
Wellsburg SP	6	5	0	4	2	2	0	2	4	1	1	21	13
TOTAL for Brooke County	70	63	22	46	47	15	1	16	54	7	18	12	1,946
CABELL County													
Cabell CO SO	175	243	10	14	227	12	0	49	103	1	184	29	886
Barboursville PD	18	22	4	5	17	1	0	4	9	20	7	7	31
Huntington PD	393	424	14	41	394	13	0	22	139	29	263	12	662

						Exten Abus			Ac	tion Taken			
	Total Investi- gations	Is the Complainant the Victim?	Repeat Complainants	How many previous calls?	Simple Assaults	Aggra- vated Assaults	Homicides	Other	Arrest	Refferal	Other	Average Response Time in minutes	Total Time Involved in hours
Milton PD	6	6	0	6	5	0	0	1	0	6	0	2	22
Marshall Univ Police	5	11	4	9	4	4	0	3	8	0	3	5	1,048
Huntington SP	156	130	50	167	131	5	0	33	69	56	44	9	175
TOTAL for Cabell County	752	836	82	242	778	35	0	112	328	112	501	15	2,824
Calhoun County													
Grantsville SP	40	45	23	94	31	11	0	13	13	34	18	35	140
TOTAL for Calhoun County	40	45	23	94	31	11	0	13	13	34	18	35	140
Clay County													
Clay SP	34	31	11	14	25	3	0	10	17	10	11	24	74
TOTAL for Clay County	34	31	11	14	25	3	0	10	17	10	11	24	74
Doddridge County													
Doddridge Co SO	10	10	0	10	7	0	0	3	0	10	0	4	14
West Union PD	4	4	0	0	4	0	0	0	2	1	1	23	540
West Union SP	6	5	2	4	2	1	0	3	3	3	0	5	17
TOTAL for Doddridge County	20	19	2	14	13	1	0	6	5	14	1	8	571
Fayette County													
Fayette Co SO	134	125	19	24	118	26	0	16	68	10	82	15	235
Ansted PD	2	2	0	0	2	0	0	0	0	0	2	5	2
Fayetteville PD	4	5	0	0	3	0	0	2	0	4	1	2	3

						Exter Abus			A	ction Taken			
	Total Investi- gations	Is the Complainan the Victim?	t Repeat Complainants	How many previous calls?	Simple Assaults	Aggra- vated Assaults	Homicides	Other	Arrest	Refferal	Other	Average Response Time in minutes	Total Time Involved in hours
Montgomery PD	5	4	0	0	5	0	0	0	4	1	0	4	121
WVU Tech-Security	1	1	0	1	0	0	0	1	0	0	1	3	0
Gauley Bridge PD	1	1	0	0	1	0	0	0	1	0	0	4	4
Gauley Bridge SP	11	10	3	4	8	0	0	4	5	4	3	9	31
Oak Hill SP	33	27	11	29	23	2	0	10	11	10	14	15	149
TOTAL for Fayette County	191	175	33	58	160	28	0	33	89	29	103	14	545
Gilmer County]												
Gilmer Co SO	3	3	1	6	3	0	0	0	1	0	2	11	13
Glenville PD	5	3	0	0	6	0	0	0	5	0	1	4	103
Glenville SP	19	13	6	9	6	4	0	10	6	7	7	55	40
TOTAL for Gilmer County	27	19	7	15	15	4	o	10	12	7	10	40	156
Grant County	1												
Grant Co SO	23	19	15	42	17	4	0	2	20	0	3	9	255
Petersburg SP	28	29	7	17	24	1	0	9	15	5	14	21	55
TOTAL for Grant County	51	48	22	59	41	5	0	11	35	5	17	16	310
Greenbrier County													
Greenbrier Co SO	22	13	2	3	12	1	0	9	9	3	10	14	2,396
Lewisburg PD	1	1	0	0	1	0	0	0	1	0	0	2	3

						Exter Abus			Ad	ction Taken			
	Total Investi- gations	Is the Complainant the Victim?	Repeat Complainants	How many previous calls?	Simple Assaults	Aggra- vated Assaults	Homicides	Other	Arrest	Refferal	Other	Average Response Time in minutes	Total Time Involved in hours
Ronceverte PD	6	4	5	26	6	2	0	1	7	2	0	6	25
White Sulphur Springs PD	4	4	1	4	3	0	0	1	4	0	0	3	10
Lewisburg SP	31	25	6	13	21	4	0	7	11	7	14	11	209
Rainelle SP	7	5	2	11	6	0	0	1	1	1	7	20	50
TOTAL for Greenbrier County	71	52	16	57	49	7	o	19	33	13	31	12	2,693
Hampshire County													
Hampshire Co SO	53	68	24	54	63	9	0	15	62	6	23	26	3,533
Romney PD	13	10	0	0	9	4	0	0	12	1	0	10	14
Romney SP	78	129	39	61	88	9	0	47	65	49	30	32	335
TOTAL for Hampshire County	143	207	63	115	160	22	o	62	139	56	53	28	3,882
Hancock County]												
Hancock Co SO	40	48	10	18	46	2	0	0	21	6	21	20	59
Chester PD	12	10	8	16	12	0	0	0	6	2	4	3	69
Weirton PD	114	124	41	67	99	6	0	19	47	37	46	39	78
New Cumberland PD	1	1	0	0	1	0	0	0	1	0	0	3	50
New Cumberland SP	4	1	0	0	0	0	0	4	0	0	4	36	14
TOTAL for Hancock County	171	184	59	101	158	8	0	23	75	45	75	32	270
Hardy County	ī												
-													

						Exter Abus			Ad	ction Taken			
	Total Investi- gations	Is the Complainant the Victim?	Repeat Complainants	How many previous calls?	Simple Assaults	Aggra- vated Assaults	Homicides	Other	Arrest	Refferal	Other	Average Response Time in minutes	Total Time Involved in hours
Hardy Co SO	20	14	0	0	14	4	0	3	18	1	2	5	36
Moorefield PD	23	26	6	15	13	8	0	10	16	4	11	48	67
Wardensville PD	2	5	5	10	3	2	0	3	8	0	0	32	66
Moorefield SP	60	62	17	34	79	7	1	24	30	17	64	19	273
TOTAL for Hardy County	102	107	28	59	109	21	1	40	72	22	77	23	442
Harrison County]												
Harrison Co SO	128	112	62	109	134	30	1	26	86	69	36	19	404
Bridgeport PD	26	26	9	13	21	4	0	3	15	1	12	16	3
Clarksburg PD	215	188	87	226	207	93	0	31	155	39	137	7	1,861
Shinnston PD	21	20	8	35	16	0	0	13	21	4	4	3	12,086
Stonewood PD	3	3	0	3	2	0	0	1	0	2	1	2	7
Nutter Fort PD	8	8	5	22	5	0	0	4	2	1	6	271	162
Bridgeport SP	60	63	32	91	68	7	0	8	22	26	35	25	293
TOTAL for Harrison County	461	420	203	499	453	134	1	86	301	142	231	18	14,816
Jackson County													
Jackson Co SO	19	12	2	4	14	2	1	3	17	2	3	13	86
Ravenswood PD	8	5	2	38	8	0	0	0	8	0	0	2	20
Ripley PD	19	21	1	2	18	0	0	5	12	8	3	1	2,244

						Exter Abus			Ad	ction Taken			
	Total Investi- gations	Is the Complainant the Victim?	Repeat Complainants	How many previous calls?	Simple Assaults	Aggra- vated Assaults	Homicides	Other	Arrest	Refferal	Other	Average Response Time in minutes	Total Time Involved in hours
Ripley SP	22	18	7	14	13	2	0	10	17	2	10	11	4,510
TOTAL for Jackson County	68	56	12	58	53	4	1	18	54	12	16	8	6,860
Jefferson County	j .												
Jefferson Co SO	147	128	0	0	126	18	0	34	89	2	87	31	9,425
Charles Town PD	37	28	34	69	32	3	0	3	23	2	17	1,535	6
Ranson PD	44	42	8	58	40	3	0	1	27	19	12	6	101
Harpers Ferry PD	4	5	1	5	3	0	0	2	1	0	4	9	65
Shepherd University	1	0	0	0	1	0	0	0	0	0	1	1	0
Kearneysville SP	120	111	55	142	90	14	1	36	67	19	65	11	466
TOTAL for Jefferson County	353	314	98	274	292	38	1	76	207	42	186	179	10,063
Kanawha County	j .												
Kanawha Co SO	1,125	875	473	846	1,354	102	4	176	366	280	1,008	17	5,160
Charleston PD	675	832	300	764	668	202	0	197	502	276	301	9	71,424
Dunbar PD	51	65	18	45	60	3	0	8	26	18	27	3	150
Nitro PD	55	57	10	35	56	6	0	6	29	28	11	4	95
St Albans PD	76	89	32	96	62	9	0	26	49	16	32	4	2,269
South Charleston PD	89	67	21	43	71	18	0	18	28	52	27	6	356
Chesapeake PD	1	1	0	0	1	0	0	0	1	0	0	10	30

						Exten Abus			Ac	tion Taken			
	Total Investi- gations	Is the Complainant the Victim?	Repeat Complainants	How many previous calls?	Simple Assaults	Aggra- vated Assaults	Homicides	Other	Arrest	Refferal	Other	Average Response Time in minutes	Total Time Involved in hours
WV STATE UNIVERSITY	5	5	3	3	4	1	0	1	3	3	0	3	10
Quincy SP	82	98	69	155	62	13	0	30	74	10	21	16	216
So Charleston SP	152	140	59	194	95	20	0	73	84	49	75	16	304
Turnpike - Kanawha	1	1	0	0	1	0	0	0	0	0	1	5	1
TOTAL for Kanawha County	2,312	2,230	985	2,181	2,434	374	4	535	1,162	732	1,503	13	80,015
Lewis County													
Lewis Co SO	21	9	4	22	18	2	0	2	19	1	2	9	159
Weston PD	11	0	3	9	9	1	0	1	7	2	2	2	44
Weston SP	27	27	8	30	20	2	1	11	16	1	17	13	111
TOTAL for Lewis County	59	36	15	61	47	5	1	14	42	4	21	9	314
Lincoln County	1												
Hamlin PD	5	5	0	5	4	0	0	1	0	5	0	3	6
Hamlin SP	111	109	52	270	75	34	1	24	85	19	34	18	374
TOTAL for Lincoln County	116	114	52	275	79	34	1	25	85	24	34	18	380
Logan County	ì i												
Logan Co SO	56	51	22	68	39	3	0	20	33	16	13	12	213
Logan PD	54	59	0	70	41	8	0	21	42	0	28	8	1,614
Chapmanville PD	5	5	0	6	3	1	0	2	5	0	1	5	292

						Exter Abus			Ac	tion Taken			
	Total Investi- gations	Is the Complainant the Victim?	Repeat Complainants	How many previous calls?	Simple Assaults	Aggra- vated Assaults	Homicides	Other	Arrest	Refferal	Other	Average Response Time in minutes	Total Time Involved in hours
Logan SP	302	412	112	332	321	29	0	100	242	65	159	21	643
TOTAL for Logan County	417	527	134	476	404	41	0	143	322	81	201	18	2,762
Marion County													
Marion Co SO	101	102	0	0	82	7	0	13	77	2	23	19	75
Fairmont PD	94	115	2	0	91	3	0	21	74	17	26	124	314
Monongah PD	1	1	0	0	0	0	0	1	1	0	0	696	19
Fairmont Campus Police	2	3	0	0	1	0	0	2	0	1	2	3	102
Fairmont SP	35	31	15	32	21	4	0	14	12	7	22	14	101
TOTAL for Marion County	229	252	17	32	195	14	0	51	164	27	73	64	611
Marshall County]												
Marshall Co SO	116	111	25	32	120	7	0	33	63	17	80	12	165
Benwood PD	6	23	1	23	23	0	0	0	23	0	0	4	47
Cameron PD	3	2	0	0	1	2	0	0	2	0	1	2	455
Glen Dale PD	6	5	1	1	4	0	0	3	2	0	5	1	5
Mc Mechen PD	2	2	1	1	2	0	0	0	2	0	0	4	75
Moundsville PD	65	74	27	44	70	1	0	9	49	22	9	2	75
Moundsville SP	28	28	10	101	15	3	0	19	16	5	16	9	190
TOTAL for Marshall County	226	245	65	202	235	13	0	64	157	44	111	8	1,012

						Exten Abus			Ac	ction Taken			
	Total Investi- gations	Is the Complainant the Victim?	Repeat Complainants	How many previous calls?	Simple Assaults	Aggra- vated Assaults	Homicides	Other	Arrest	Refferal	Other	Average Response Time in minutes	Total Time Involved in hours
Mason County													
Mason Co SO	44	36	12	19	29	3	0	12	15	1	28	11	44
Point Pleasant PD	50	73	10	9	61	2	0	10	35	10	28	4	73
New Haven PD	3	3	0	0	3	0	0	0	1	0	2	0	0
Mason PD	5	5	0	0	4	1	0	0	3	1	1	23	315
Point Pleasant SP	18	19	8	8	17	9	0	2	15	1	12	431	145
TOTAL for Mason County	120	136	30	36	114	15	o	24	69	13	71	72	577
McDowell County	ì .												
Mc Dowell Co SO	44	46	0	10	28	1	0	17	28	0	18	14	2,120
Welch PD	23	26	2	7	22	1	0	4	16	7	4	5	1,030
Welch SP	16	17	4	25	7	4	0	8	9	1	9	31	34
TOTAL for McDowell County	83	89	6	42	57	6	О	29	53	8	31	15	3,184
Mercer County	ì i												
Mercer Co SO	221	343	81	175	297	34	0	94	253	163	9	25	571
Bluefield PD	104	118	39	77	122	9	0	28	109	16	34	5	500
Princeton PD	93	74	20	101	74	11	4	33	50	34	48	4	9
Princeton SP	115	91	39	130	96	12	0	20	93	15	20	14	263
TOTAL for Mercer County	533	626	179	483	589	66	4	175	505	228	111	15	1,343

						Exter Abus			Ac	tion Taken			
	Total Investi- gations	Is the Complainan the Victim?	t Repeat Complainants	How many previous calls?	Simple Assaults	Aggra- vated Assaults	Homicides	Other	Arrest	Refferal	Other	Average Response Time in minutes	Total Time Involved in hours
Mineral County	1												
Mineral Co SO	65	112	3	163	60	53	0	51	136	9	19	39	4,361
Keyser PD	16	14	2	19	14	2	0	3	11	8	0	4	1,320
Keyser SP	92	98	35	98	71	34	0	22	73	42	56	26	263
TOTAL for Mineral County	173	224	40	280	145	89	o	76	220	59	75	29	5,944
Mingo County	ì .												
Mingo Co SO	26	25	16	71	22	1	0	3	26	0	0	28	95
Williamson PD	21	21	7	52	20	1	0	0	17	0	4	11	1,104
Williamson SP	62	69	18	38	52	11	0	18	28	3	50	26	125
Gilbert SP	23	24	14	63	14	10	0	11	12	3	20	22	45
TOTAL for Mingo County	132	139	55	224	108	23	0	32	83	6	74	23	1,369
Monongalia County	ì i												
Monongalia Co SO	103	91	50	117	89	36	0	53	88	9	81	21	1,332
Morgantown PD	76	102	15	34	99	4	1	16	60	5	57	10	188
Star City PD	6	3	2	4	7	0	0	0	2	0	5	2	48
Westover PD	7	6	7	33	6	1	0	2	8	0	1	5	156
WV UNIVERSITY - POLICE	7	4	3	4	4	0	0	3	0	0	7	391	123
Granville PD	1	0	1	3	0	0	0	1	0	0	1	0	0
Morgantown SP	97	88	53	129	94	9	0	27	53	15	62	15	255

						Exter Abus			Ac	tion Taken			
	Total Investi- gations	Is the Complainant the Victim?	Repeat Complainants	How many previous calls?	Simple Assaults	Aggra- vated Assaults	Homicides	Other	Arrest	Refferal	Other	Average Response Time in minutes	Total Time Involved in hours
TOTAL for Monongalia County	297	294	131	324	299	50	1	102	211	29	214	24	2,102
Monroe County	ì												
Monroe Co SO	15	12	2	3	11	3	0	1	3	0	12	16	37
Union SP	36	32	8	9	21	12	12	20	47	5	13	19	2,008
TOTAL for Monroe County	51	44	10	12	32	15	12	21	50	5	25	18	2,045
Morgan County													
Morgan Co SO	23	24	0	2	19	4	0	3	12	0	14	12	65
Paw Paw PD	1	1	0	0	0	1	0	0	0	0	1	15	1
Berkeley Springs SP	17	15	8	29	14	6	0	9	1	3	25	33	1,236
TOTAL for Morgan County	41	40	8	31	33	11	0	12	13	3	40	21	1,302
Nicholas County													
Nicholas Co SO	211	216	75	196	120	7	0	130	91	122	44	20	380
Summersville PD	23	21	2	2	21	3	0	6	18	1	11	5	68
Richwood SP	16	24	15	30	14	13	0	8	24	2	9	19	83
Summersville SP	29	29	13	18	25	1	0	14	16	10	14	23	77
TOTAL for Nicholas County	279	290	105	246	180	24	0	158	149	135	78	19	608

3,385

Ohio County

Ohio Co SO

						Exten Abus			Ac	ction Taken			
	Total Investi- gations	Is the Complainant the Victim?	Repeat Complainants	How many previous calls?	Simple Assaults	Aggra- vated Assaults	Homicides	Other	Arrest	Refferal	Other	Average Response Time in minutes	Total Time Involved in hours
Wheeling PD	323	365	51	142	457	51	0	161	378	63	232	577	3,141
Wheeling SP	15	9	7	12	11	1	1	3	10	1	5	14	38
TOTAL for Ohio County	382	408	70	188	507	64	1	168	415	75	254	489	6,564
Pendleton County	ì												
Franklin SP	20	31	6	10	27	1	0	15	21	0	22	33	107
TOTAL for Pendleton County	20	31	6	10	27	1	o	15	21	o	22	33	107
Pleasants County													
Pleasants Co SO	9	8	3	4	8	1	0	0	9	0	0	11	272
St Marys PD	13	7	2	6	8	3	0	3	11	1	2	11	25
St Marys SP	7	7	4	21	6	0	0	1	5	2	2	16	14
TOTAL for Pleasants County	29	22	9	31	22	4	0	4	25	3	4	12	311
Pocahontas County													
Pocahontas Co SO	12	12	3	5	10	1	0	1	11	3	2	27	47
Marlinton SP	43	35	9	14	36	23	1	10	29	3	40	18	160
TOTAL for Pocahontas County	55	47	12	19	46	24	1	11	40	6	42	20	207
Preston County													
Preston Co SO	7	5	3	11	6	1	0	0	5	0	2	13	134
Terra Alta PD	2	2	1	1	2	0	0	0	1	1	0	3	3
Reedsville PD	1	1	0	1	0	0	0	1	0	1	0	2	3

						Exter Abus			Ac	tion Taken			
	Total Investi- gations	Is the Complainant the Victim?	Repeat Complainants	How many previous calls?	Simple Assaults	Aggra- vated Assaults	Homicides	Other	Arrest	Refferal	Other	Average Response Time in minutes	Total Time Involved in hours
Kingwood SP	42	24	8	14	26	12	2	11	26	14	11	21	214
TOTAL for Preston County	52	32	12	27	34	13	2	12	32	16	13	18	354
Putnam County													
Putnam Co SO	271	281	113	653	228	22	0	59	97	103	109	4	269
Hurricane PD	48	44	10	66	30	3	0	20	13	25	15	6	2,040
Winfield PD	4	4	1	4	1	2	0	1	2	1	1	6	48
Poca PD	1	1	0	1	1	0	0	0	0	1	0	2	2
Winfield SP	69	61	28	82	52	16	0	29	38	22	37	11	172
TOTAL for Putnam County	393	391	152	806	312	43	О	109	150	152	162	6	2,531
Raleigh County	ì												
Raleigh Co SO	636	803	0	0	346	37	0	424	141	577	89	32	1,677
Beckley PD	378	570	49	83	413	38	0	119	114	306	150	14	755
Sophia PD	1	1	0	0	1	0	0	0	1	0	0	4	1
Beckley SP	70	71	11	25	56	18	0	27	60	12	29	15	184
TOTAL for Raleigh County	1,085	1,445	60	108	816	93	0	570	316	895	268	25	2,617
Randolph County													
Randolph Co SO	16	14	9	34	20	0	0	0	13	2	5	20	390
Elkins PD	25	25	14	61	22	4	0	5	9	21	1	3	46

						Exten Abus			Ac	ction Taken			
	Total Investi- gations	Is the Complainant the Victim?	Repeat Complainants	How many previous calls?	Simple Assaults	Aggra- vated Assaults	Homicides	Other	Arrest	Refferal	Other	Average Response Time in minutes	Total Time Involved in hours
Elkins SP	77	78	26	60	64	11	0	15	55	6	29	14	194
TOTAL for Randolph County	118	117	49	155	106	15	0	20	77	29	35	12	630
Ritchie County													
Ritchie Co SO	12	12	6	8	10	0	1	3	6	2	8	22	32
Harrisville PD	3	6	5	13	5	0	0	1	1	1	6	7	13
Pennsboro PD	1	0	0	0	1	0	0	0	0	0	1	4	2
Harrisville SP	28	26	13	15	22	5	1	9	9	19	11	21	104
TOTAL for Ritchie County	44	44	24	36	38	5	2	13	16	22	26	20	151
Roane County	1												
Roane Co SO	28	28	2	12	23	5	0	4	24	3	5	17	876
Spencer PD	11	9	2	13	5	2	0	4	6	0	5	7	1,260
Spencer SP	27	15	4	5	9	7	0	17	16	10	9	27	96
TOTAL for Roane County	66	52	8	30	37	14	О	25	46	13	19	19	2,232
Summers County	i I												
Summers Co SO	20	19	3	4	12	5	0	4	13	1	7	27	3,240
Hinton PD	26	16	5	14	21	3	0	3	23	1	3	2	89
Hinton SP	11	9	1	2	6	2	0	3	4	0	7	9	43
TOTAL for Summers County	57	44	9	20	39	10	0	10	40	2	17	12	3,372

					Extent of Abuse			Action Taken					
	Total Investi- gations	Is the Complainant the Victim?	t Repeat Complainants	How many previous calls?	Simple Assaults	Aggra- vated Assaults	Homicides	Other	Arrest	Refferal	Other	Average Response Time in minutes	Total Time Involved in hours
Taylor County													
Taylor Co SO	4	4	0	4	2	0	0	2	4	0	0	2	13
Grafton PD	14	17	0	17	12	5	0	0	2	15	0	4	40
Grafton SP	9	8	2	3	6	1	0	2	5	0	4	14	11
TOTAL for Taylor County	27	29	2	24	20	6	o	4	11	15	4	7	64
Tucker County	ì i												
Tucker Co SO	10	5	0	0	5	1	0	4	8	0	2	6	169
Parsons SP	11	7	4	6	9	1	0	2	4	1	7	25	25
TOTAL for Tucker County	21	12	4	6	14	2	o	6	12	1	9	16	194
Tyler County													
Paden City PD	1	1	0	0	1	0	0	0	1	0	0	0	1
Sistersville PD	2	2	0	2	2	0	0	0	0	2	0	2	6
TOTAL for Tyler County	3	3	0	2	3	0	o	0	1	2	0	1	7
Upshur County	ì i												
Upshur Co SO	40	38	3	46	32	2	0	7	31	2	8	10	95
Buckhannon PD	27	23	5	8	19	7	0	6	28	0	4	4	200
Buckhannon SP	46	67	28	73	114	2	0	19	33	9	93	35	207
TOTAL for Upshur County	113	128	36	127	165	11	o	32	92	11	105	19	502

					Extent of Abuse				Ac	ction Taken			
	Total Investi- gations	Is the Complainant the Victim?	Repeat Complainants	How many previous calls?	Simple Assaults	Aggra- vated Assaults	Homicides	Other	Arrest	Refferal	Other	Average Response Time in minutes	Total Time Involved in hours
Wayne County													
Wayne Co SO	93	93	28	264	85	3	0	5	52	40	1	21	5,016
Ceredo PD	9	3	3	19	6	2	0	7	14	1	0	4	281
Kenova PD	30	30	4	7	24	2	0	5	6	9	16	3	935
Fort Gay PD	5	5	2	5	4	0	0	1	2	2	1	3	475
Wayne SP	135	154	73	197	110	15	1	46	48	110	66	21	223
TOTAL for Wayne County	272	285	110	492	229	22	1	64	122	162	84	18	6,930
Webster County	ì												
Upperglade SP	40	44	13	32	17	30	0	12	39	0	20	21	116
TOTAL for Webster County	40	44	13	32	17	30	О	12	39	o	20	21	116
Wetzel County													
Paden City SP	16	11	1	1	4	6	0	9	8	3	8	6	43
Hundred SP	7	4	2	4	1	4	0	3	4	2	2	31	54
TOTAL for Wetzel County	23	15	3	5	5	10	o	12	12	5	10	13	97
Wirt County	ì												
Wirt Co SO	7	12	3	7	11	1	0	7	10	9	0	45	66
Elizabeth SP	36	35	10	17	34	7	0	6	22	7	32	27	143
TOTAL for Wirt County	43	47	13	24	45	8	o	13	32	16	32	30	209

						Exter Abus			Ad	tion Taken			
	Total Investi- gations	Is the Complainant the Victim?	Repeat Complainants	How many previous calls?	Simple Assaults	Aggra- vated Assaults	Homicides	Other	Arrest	Refferal	Other	Average Response Time in minutes	Total Time Involved in hours
Wood County													
Wood Co SO	240	187	65	104	119	46	11	136	104	195	13	11	345
Parkersburg PD	338	337	95	163	305	5	0	38	0	348	0	7	509
Vienna PD	57	46	20	40	54	3	0	16	15	49	9	3	82
Williamstown PD	12	6	1	2	19	0	0	0	3	15	1	5	1,276
Parkersburg SP	47	42	5	60	37	6	0	9	18	35	7	22	202
TOTAL for Wood County	694	618	186	369	534	60	11	199	140	642	30	9	2,414
Wyoming County	٦.												
Oceana PD	17	13	7	27	13	4	0	0	12	1	4	4	822
Jesse SP	19	33	14	32	27	3	0	5	30	2	5	36	622
TOTAL for Wyoming County	36	46	21	59	40	7	0	5	42	3	9	21	1,444
Total for West Virginia	12,140	13,110	3,718	10,184	11,595	1,684	49	3,559	7,372	4,327	5,552	37	184,182

NOTE

Total Investigations is the DISTINCT COUNT of incidents. Other categories count the number of Offenses, so the total may be larger than the number of investigations.

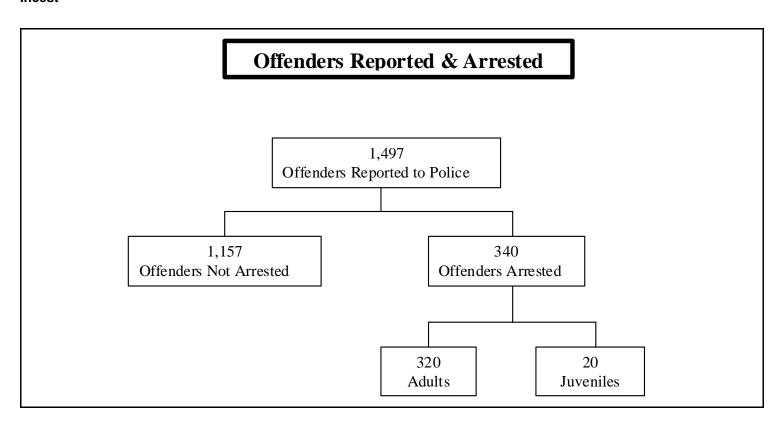
SEXUAL ASSAULTS

2007

Sexual offenses in Incident Based Reporting are Forcible (Forcible Rape, Forcible Sodomy, Sexual Assault with an Object and Forcible Fondling) and Nonforcible (Statutory Rape and Incest). These offenses are crimes, not acts of uncontrolled sexual lust. The victims may be of either sex and of any age. The offense of Forcible Rape requires that the victim and offender to be of opposite sexes, while the other offenses may have both the victim and offender of the same sex.

	<u>VICTIMS</u>	<u>OFFENDERS</u>
Gender	85.4% were female 14.3% were male	5.0% were female 94.9% were male
	0.3% were unknown	0.1% were unknown
Race	94% were white	86% were white
	4% were black	11% were black
	2% were other or unknown	3% were other or unknown
Age	Average age was 16.8	Average age was 31.9
	Most common age was 15	Most common age was 18
	71.6% were juveniles	37% were juveniles

OFFENSE	<u>ADULT</u> OFFENDERS	JUVENILE OFFENDERS
Forcible Rape	29 %	15 %
Forcible Sodomy	6 %	12 %
Sexual Assault With An Object	18 %	18 %
Forcible Fondling	39 %	44 %
Statutory Rape	7 %	9 %
Incest	1 %	2 %



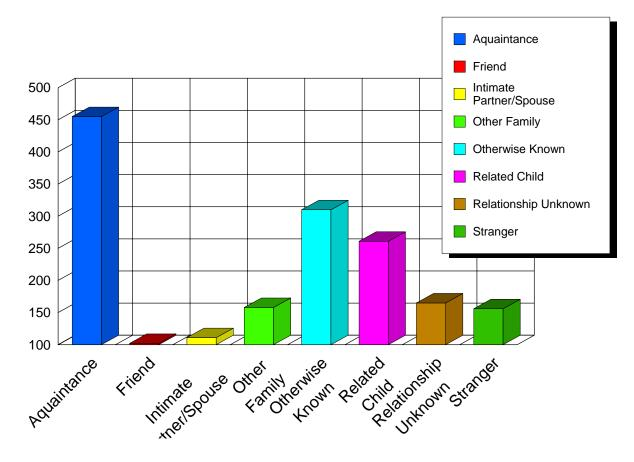
Sexual Assaults - Adult vs. Juvenile Victims

<u>OFFENSE</u>	ADULT VICTIMS	JUVENILE VICTIMS
Forcible Fondling	25 %	49 %
Forcible Rape	45 %	19 %
Forcible Sodomy	9 %	6 %
Incest	1 %	2 %
Sexual Assault With An Object	20 %	15 %
Statutory Rape	0 %	10 %

OFFENDER WAS	ADULT VICTIMS	JUVENILE VICTIMS
NOT RELATED to Victim	91%	68%
RELATED to Victim	9%	32%

Sexual Assault - Victim's Relationship to Offender

2007



NOTE

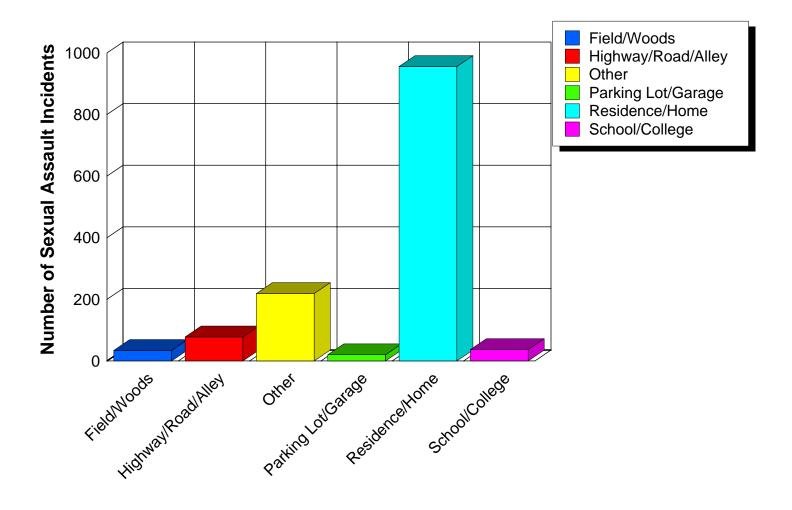
Number of Victims

Related Child includes child, grandchild, stepchild, child of boyfriend/girlfriend and child of intimate partner. Intimate Partner/Spouse includes spouse, ex-spouse, cohabitating partner, boyfriend/girlfriend, estranged spouse, intimate partner and homosexual partner.

Other Family includes parent, in-law, sibling, grandparent, stepparent, stepsibling and parent.

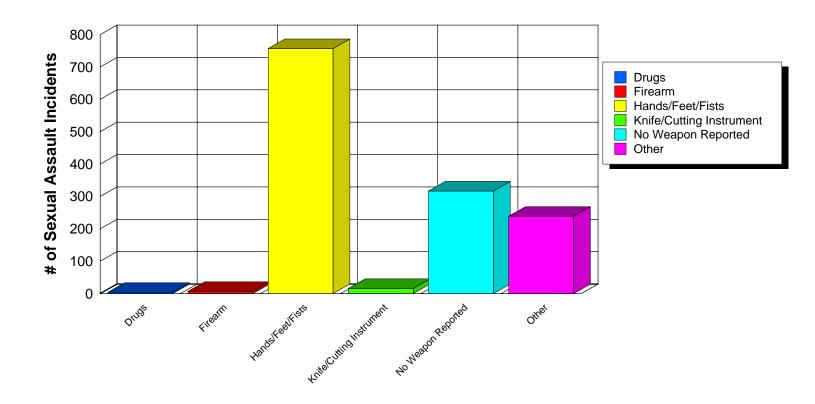
Otherwise Known includes employer, employee, babysittee, other household member, neighbor and otherwise known.

Sexual Asault - Location



Sexual Assault - Weapons Used





Hate/Bias Crimes

2007

Bias incidents having a racial, religious, ethnic, sexual or gender component as well as crimes against individuals with a handicap, manifest themselves in a wide spectrum of criminal activities. These bias incidents jeopardize the active and open pursuit of freedom and opportunity. They attack our citizens based on their race, religion, ethnic heritage sexual orientation, handicap, political affiliation or gender. Closely linked to such heritage are individual values, beliefs and identities which are constitutionally protected and are challenged by bias motivated crimes. Not only is the person who is personally touched by these offenses victimized, but the entire class of individual residing in the community is affected, as well as damaging the basic fabric of society.

In response to a growing concern about such crimes, the President, on April 23, 1990 signed into law the "Hate Crime Statistics Act of 1990", which required the Attorney General to establish guidelines and collect, as part of the UCR program, data "...about crimes that manifest evidence of prejudice based on race, religion, sexual orientation or ethnicity..." Disability was added to the act in 1997.

West Virginia also recognizes the right for its citizens to be "... free from any violence, or intimidation by threat of violence committed against their persons or property because of their race, color religion, ancestry, national origin, political affiliation or sex."§61-6-2 also states that "if any person does by force or threat of force, willfully injure, intimidate or interfere with or attempt to injure, intimidate or interfere with, or oppress or threaten any other person in the free exercise or enjoyment of any right or privilege secured to him or her... or ... if any person conspires with another person conspires with another person or persons to willfully injure, oppress threaten or intimidate or interfere with any citizen... and in willful furtherance thereof to assemble with one or more persons for the purpose of teaching any technique or means capable of causing property damage, bodily injury or death when such person or persons intend to employ such techniques or means to violate... they shall be guilty of a felony."

Hate crimes are not separate distinct crimes, but rather "traditional" offenses motivated by an offender's bias. For example, an offender may commit an assault because of his/her bias against the victim's race, religion, sexual orientation, ethnicity/national origin, disability, gender or political affiliation. So it's not necessary to list these offenses in a new crime category. Hate crime data is obtained by collecting additional information about crimes currently being reported to the UCR program, with the bias motivations being specifically addressed. Because of the difficulty in determining an offender's subjective motivation in the commission of a crime, bias is to be reported only after law enforcement investigation revealed sufficient evidence that offender's actions were motivated, in whole or in part, in bias.

These reports summarize the hate/bias incidents in West Virginia <u>as reported to law enforcement</u>.

Agencies Reporting Hate Crimes By Bias Motivation

	Ethnicity/N ational Origin Bias	Gender Bias	Political Affiliation Bias	Racial Bias	Religious Bias	Sexual Orientation Bias	Total
Beckley PD				1			1
Berkeley Co SO		1		2		3	6
Brooke Co SO				2			2
Charleston PD				3		1	4
Clarksburg PD	1			2			3
Fayette Co SO				1			1
Huntington PD			1	9		2	12
Kanawha Co SO			1			2	3
Keyser SP				1			1
Marshall Co SO				1			1
Marshall Univ Police		2					2
Monongalia Co SO						1	1
Morgantown PD				1	1		2
Moundsville PD				1			1
Nitro PD						1	1
Princeton PD				1			1
Romney SP					1		1
South Charleston		1	1	4			6
Spencer PD				1			1
tf Harrison Co Drug						1	1
Weirton PD				2			2
Wheeling PD				1			1
WV STATE				1			1
Total	1	4	752 3	34	2	11	55

Location of Hate Crime Incidents By Bias Motivation

	Ethnicity/ National	Gender Bias	Political Affiliation	Racial Bias	Religious Bias	Sexual Orientati	Total
Bank/Savings and Loan						1	1
Church/Synagogue/Temple					1		1
Commericial/Office Building						1	1
Construction Site						1	1
Convenience Store			1				1
Department/Discount Store	1			1			2
Field/Woods						1	1
Highway/Road/Alley				7			7
Jail/Prison				1			1
Other/Unknown			1				1

	Ethnicity/ National	Gender Bias	Political Affiliation	Racial Bias	Religious Bias	Sexual Orientati	Total
Parking Lot/Garage				4	1	1	6
Residence/Home		2	1	18		5	26
Restaurant						1	1
School/College		2		4			6
Specialty store (TV, Fur, Etc.)				1			1
Total	1	4	3	36	2	11	57

Number of Incidents by Bias Motivation and Type of Offense

		Crimes Agains Persor	st					Crimes Against Property								Crimes Agains Societ	Total	
		Aggravated Assault	Intimidation	Kidnaping/Abduction	Murder and Nonnegligent Manslaughter	Simple Assault	Total	All Other Larceny	Arson	Burglary/Breaking & Entering	Counterfeiting/Forgery	Destruction/Damage/Van dalism of Property	Robbery	Theft From Motor Vehicle	Total	Drug/Narcotic Violations	Total	
Ethnicity/N ational Origin Bias	Anti-Hispanic											1			1			1
	Total											1			1			1
Gender Bias	Sexual Bias	1	2			1	4											4
	Total	1	2			1	4											4
Political Affiliation Bias	Political Affiliation Bias			1		1	2	1							1			3
	Total			1		1	2	1							1			3

		Crimes Agains Persor	st					Crimes Against Property						Crimes Agains Societ	Total			
		Aggravated Assault	Intimidation	Kidnaping/Abduction	Murder and Nonnegligent Manslaughter	Simple Assault	Total	All Other Larceny	Arson	Burglary/Breaking & Entering	Counterfeiting/Forgery	Destruction/Damage/Van dalism of Property	Robbery	Theft From Motor Vehicle	Total	Drug/Narcotic Violations	Total	
Racial Bias	Anti-Asian/Pa cific Islander	1			1		2		1						1			3
	Anti-Black	1	5			3	9			4		6	1	2	13			22
	Anti-White	1	1			4	6	2			2				4	1	1	11
	Total	3	6		1	7	17	2	1	4	2	6	1	2	18	1	1	36
Religious Bias	Anti-Jewish											1			1			1
	Anti-Other Religion		1				1											1
	Total		1				1					1			1			2
Sexual Orientatio n Bias	Anti-Female Homosexual (Lesbian)					1	1			1					1			2
	Anti-Homose xual (Gays and Lesbians)	2					2				1		1		2			4

		Crimes Against Persons					Crimes Against Property									Crimes Against Society		
		Aggravated Assault	Intimidation	Kidnaping/Abduction	Murder and Nonnegligent Manslaughter	Simple Assault	Total	All Other Larceny	Arson	Burglary/Breaking & Entering	Counterfeiting/Forgery	Destruction/Damage/Van dalism of Property	Robbery	Theft From Motor Vehicle	Total	Drug/Narcotic Violations	Total	
Sexual Orientatio n Bias	Anti-Male Homosexual (Gay)		1		1		2	3							3			5
	Total	2	1		1	1	5	3		1	1		1		6			11
Total		6	10	1	2	10	29	6	1	5	3	8	2	2	27	1	1	57

Incidents, Offenses, Known Offenders and Victims by Bias Motivation

BIAS MOTIVA	ATION	INCIDENTS	OFFENSES	KNOWN OFFENDERS V	/ICTIMS
Ethnicity/Nat	ional Origin	1	1	0	1
	Anti-Hispanic	1	1	0	1
Gender		4	5	5	5
	Sexual Bias	4	5	5	5
Political Affili	ation	3	4	3	4
	Political Affiliation Bias	3	4	3	4
Race		34	116	99	116
	Anti-Asian/Pacific Islander	1	72	72	72
	Anti-Black	22	31	16	31
	Anti-White	11	13	11	13
Religion		2	2	2	2
	Anti-Jewish	1	1	1	1
	Anti-Other Religion	1	1	1	1
Sexual Orien	tation	10	18	14	18
	Anti-Female Homosexual (Lesbian)	2	2	1	2
	Anti-Homosexual (Gays and Lesbians)	3	10	10	10
	Anti-Male Homosexual (Gay)	5	6	3	6
TOTAL		54	140	6 123	146

APPENDIX Offense Definitions

The national UCR Program collects and reports crime incident data for the Nation, states, counties, and cities, through NIBRS and the state programs such as WVIBR. Essential to the maintenance of uniform and consistent data is the utilization of standard definitions of the offenses which are set forth and explained on the following pages.

The definitions, which were developed for NIBRS and WVIBR, are not meant to be used for charging persons with crimes. To the contrary, they are meant to be "receptacles" or "pigeonholes" for reporting crimes that are committed throughout the United States. The purpose for UCR, as developed by law enforcement, is to provide a "common denominator" language which transcends varying local and state laws. State statutes and local ordinances must be very specific in defining crimes so that persons facing prosecution will know the exact charges being placed against them. On the other hand, the definitions used in the NIBRS and WVIBR are generic in order not to exclude varying state and Federal statutes relating to the same type of crime.

Accordingly, the offense definitions in NIBRS are based on the common law definitions found in *Black's Law Dictionary*, as well as those used in the *Uniform Crime Reporting Handbook* and the NCIC Uniform Offense Classifications. Since most state statutes are also based on the common law definitions, even though they may vary as to specifics, most should fit into the corresponding NIBRS and WVIBR offense classifications.

State statute definitions may cross the NIBRS definitions and vice versa. In these cases, the non-conforming offenses should be reported according to their NIBRS offense classifications. For example, some states have "larceny" statutes which are so broadly worded they include the crime of embezzlement. If an embezzlement, as defined in NIBRS, is perpetuated within such a state, it should be reported to the FBI as Embezzlement, not Larceny/Theft, even though the offender is charged locally with larceny.

There are 22 Group "A" crime categories made up of 46 Group "A" offenses. The crime categories are listed below in alphabetical order. Immediately following the name of each category is an indication of whether it involves a "Crime Against Person", "Crime Against Property" or "Crime Against Society." For purposes of this report, violent crimes are murder and nonnegligent manslaughter, forcible sex offenses, assault offenses, kidnapping/abduction and robbery.

NIBRS/WVIBR GROUP A OFFENSE DEFINITIONS

1. Arson (Crime Against Property)

Definition: To unlawfully and intentionally damage, or attempt to damage, any real or

personal property by fire or incendiary device.

2. Assault Offense (Crime Against Person)

Definition: An unlawful attack by one person upon another.

[Note: By definition, there can be no "attempted" assaults, only "completed" assaults.]

(a) Aggravated Assault

Definition: An unlawful attack by one person upon another wherein the offender uses a

weapon or displays it in a threatening manner, or the victim suffers obvious severe or aggravated bodily injury involving apparent broken bones, loss of teeth, possible internal injury, severe laceration, or loss of consciousness.

[Note: For purposes of Aggravated Assault reporting, a "weapon" is a commonly known weapon (a gun, knife, club, etc.) or any other item which, although not usually thought of as a weapon,

becomes one when used in a manner that could cause the types of severe bodily injury described in the above definition.

A "severe laceration" is one which should receive medical attention.

A "loss of consciousness" must be the direct result of force inflicted on the victim by the offender.]

(b) Simple Assault

Definition: An unlawful physical attack by one person upon another where neither the

offender displays a weapon, nor the victim suffers obvious severe or aggravated bodily injury involving apparent broken bones, loss of teeth, possible internal

injury, severe laceration, or loss of consciousness.

(c) Intimidation

Definition: To unlawfully place another person in reasonable fear of bodily harm through

the use of threatening words and/or other conduct, but without displaying a

weapon or subjecting the victim to actual physical attack.

[Note: This offense includes stalking]

3. Bribery (Except "Sports Bribery") (Crime Against Property)

Definition: The offering, giving, receiving, or soliciting of anything of value (i.e., a bribe,

gratuity, or kickback) to sway the judgment or action of a person in a position of

trust or influence.

[Note: If the bribery involves changing the outcome of a sporting contest or event, it is reported under Gambling Offenses as Sports Tampering, not Bribery.]

4. Burglary/Breaking and Entering (Crime Against Property)

Definition: The unlawful entry into a building or other structure with intent to commit a

felony or theft.

[Note: An unlawful entry can be made with or without force. Forced entry is where force of any degree or a mechanical contrivance of any kind (e.g., passkey or skeleton key is used to unlawfully enter a building or other structure. An unforced entry is one where the unlawful entry is achieved through an unlocked door or window.]

5. Counterfeiting/Forgery (Crime Against Property)

Definition: The altering, copying, or imitation of something without authority or right, with

the intent to deceive or defraud by passing the copy or thing altered or imitated as that which is original or genuine: or the selling, buying, or possession of an altered, copied, or imitated thing with the intent to deceive or defraud.

6. Destruction/Damage/Vandalism of Property (Except "Arson") (Crime Against Property)

Definition: To willfully or maliciously destroy, damage, deface, or otherwise injure real or

personal property without the consent of the owner or the person having

custody or control of it.

[Note: This offense is reported only if the reporting agency deems that substantial injury to property has occurred. This offense includes a broad range of injury to property, i.e., from deliberate, extensive destruction at one extreme to mischievous, less extensive damage to the other extreme. It does not include destruction or damage to property caused by the crime of Arson. Incidental damage (e.g., a forced door, broken window, dynamited safe, etc. resulting from another offense (e.g., Burglary, Assault, Homicide, Larceny, Robbery, etc.) is also reported

760

in this offense category if the reporting agency deems the amount of damage to be <u>substantial</u>. However, for the crime of Arson, incidental damage resulting from fighting the fire is included as part of the loss caused by burning.]

7. Drug/Narcotic Offenses (Except "Driving Under the Influence") (Crimes Against Society)

Definition: The violation of the laws prohibiting the production, distribution, and/or use of

certain controlled substances and the equipment or devices utilized in their

preparation and/or use.

(a) Drug/Narcotic Violation

Definition: The unlawful cultivation, manufacture, distribution, sale, purchase, use,

possession, transportation, or importation of any controlled drug or narcotic

substance.

(b) Drug Equipment Violation

Definition: The unlawful manufacture, sale, purchase, possession, or transportation of

equipment or devices utilized in preparing and/or using drugs or narcotics.

8. Embezzlement (Crime Against Property)

Definition: The unlawful misappropriation by an offender to his/her own use or purpose, of

money, property, or some other thing of value entrusted to his/her care, custody,

or control.

Extortion/Blackmail (Crime Against Property)

Definition: To unlawfully obtain money, property, or any other thing of value, either tangible

or intangible, through the use or threat of force, misuse of authority, threat of criminal prosecution, threat of destruction of reputation or social standing, or

through other coercive means.

10. Fraud Offenses (Except "Counterfeiting/Forgery" and "Bad Checks") (Crimes Against Property)

Definition: The intentional perversion of the truth for the purpose of inducing another

person or other entity in reliance upon it to part with some thing of value or to

surrender a legal right.

(a) False Pretenses/Swindle/Confidence Game

Definition: The intentional misrepresentation of existing fact or condition, or the use of

some other deceptive scheme or device, to obtain money, goods, or other

things of value.

(b) Credit Card/Automatic Teller Machine Fraud

Definition: The unlawful use of a credit (or debit) card or automatic teller machine for

fraudulent purposes.

(c) Impersonation

Definition: Falsely representing one's identity or position and acting in the character or

position thus unlawfully assumed, to deceive others and thereby gain profit or

advantage, enjoy some right or privilege, or subject another person or entity to an expense, charge, or liability which would not have otherwise been incurred.

(d) Welfare Fraud

Definition: The use of deceitful statements, practices, or devices to unlawfully obtain

welfare benefits.

(e) Wire Fraud

Definition: The use of an electric or electronic communications facility to intentionally

transmit a false and/or deceptive message in furtherance of a fraudulent activity.

11. Gambling Offenses (Crimes Against Society)

Definition: To unlawfully bet or wager money or something else of value; assist, promote,

or operate a game of chance for money or some other stake; possess or transmit wagering information; manufacture, sell, purchase, possess, or

transport gambling equipment, devices, or goods; or tamper with the outcome of

a sporting event or contest to win a gambling advantage.

(a) Betting/Wagering

Definition: To unlawfully stake money or something else of value on the happening of an

uncertain event or on the ascertainment of a fact in dispute.

(b) Operating/Promoting/Assisting Gambling

Definition: To unlawfully operate, promote, or assist in the operation of a game of chance,

lottery, or other gambling activity.

[Note: This offense includes bookmaking, numbers running, transmitting wagering information,

etc.]

(c) Gambling Equipment Violations

Definition: To unlawfully manufacture, sell, buy, possess, or transport equipment, devices,

and/or goods, used for gambling purposes.

(d) Sports Tampering

Definition: To unlawfully alter, meddle in, or otherwise interfere with a sporting contest or

event for the purpose of gaining a gambling advantage.

[Note: This offense includes engaging in bribery for gambling purposes. For example, if a jockey was bribed to lose a horse race, it would be reported as Sports Tampering, not Bribery.]

Homicide Offenses (Crimes Against Persons)

Definition: The killing of one human being by another.

(a) Murder and Nonnegligent Manslaughter

Definition: The willful (nonnegligent) killing of one human being by another.

[Note: "Assault to Murder" and "Attempted Murder" are reported as Aggravated Assault.]

(b) Negligent Manslaughter

Definition: The killing of another person through negligence.

(c) Justifiable Homicide (not a crime)

Definition: The killing of a perpetrator of a serious criminal offense by a peace officer in the

line of duty; or the killing, during the commission of a serious criminal offense, of

the perpetrator by a private individual.

[Note: A "serious criminal offense" is a felony or high misdemeanor. The crime that was being committed when the justifiable homicide took place must be reported as a separate incident, therefore, justifiable homicide cases involve two incidents rather than one.]

13. Kidnaping/Abduction (Crime Against Person)

Definition: The unlawful seizure, transport, and/or detention of a person against his/her will,

or of a minor without the consent of his/her custodial parent(s) or legal guardian.

[Note: Kidnaping/Abduction includes hostage-taking.]

14. Larceny/Theft (Crime Against Property)

Definition: The unlawful taking, carrying, leading, or riding away of property from the

possession, or constructive possession, of another person.

(a) Pocket-picking

Definition: The theft of articles from another person's physical possession by stealth where

the victim usually does not become immediately aware of the theft.

(b) Purse-snatching

Definition: The grabbing or snatching of a purse, handbag, etc., from the physical

possession of another person.

[Note: If more force is used than is actually necessary to snatch the purse form the grasp of the person, or if the victim resists the theft in any way, then a strong-arm Robbery occurred, rather than Purse-snatching.]

(c) Shoplifting

Definition: The theft, by someone other than an employee of the victim, of goods or

merchandise exposed for sale.

(d) Theft From Building

Definition: A theft from within a building which is either open to the general public or where

the offender has legal access.

(e) Theft From Coin-Operated Machine or Device

Definition: A theft from a machine or device which is operated or activated by the use of

coins.

(f) Theft From Motor Vehicle

Definition: The theft of articles from a motor vehicle, whether locked or unlocked.

(g) Theft of Motor Vehicle Part or Accessories

Definition: The theft of any part or accessory affixed to the interior or exterior of a motor

vehicle in a manner in which would make the item an attachment of the vehicle

or necessary for its operation.

(h) All Other Larceny

Definition: All thefts which do not fit in any of the definition of the specific subcategories of

Larceny/Theft listed above.

[Note: This subcategory includes thefts from fenced enclosures, boats and airplanes. Thefts of animals, lawn mowers, lawn furniture, hand tools and farm and construction equipment are also included where no break-in of a structure was involved.]

15. Motor Vehicle Theft (Crime Against Property)

Definition: The theft of a motor vehicle.

[Note: A "motor vehicle" is defined for UCR purposes as a self-propelled vehicle that runs on land surface and not on rails and which fits in one of the following property descriptions: One offense is counted for each vehicle stolen.]

- **Automobiles**-Sedans, coupes, station wagons, convertibles, taxicabs, or other similar motor vehicles which serve the primary purpose of transporting people.
- **Buses**-Motor vehicles which are specifically designed (but not necessarily used) to transport groups of people on a commercial basis.
- Recreational Vehicles-Motor vehicles which are specifically designed (but not necessarily used) to transport people and also provide them temporary lodging for recreational purposes.
- Trucks-Motor vehicles which are specifically designed (but not necessarily used) to transport cargo on a commercial basis.
- Other Motor Vehicles-Any other motor vehicles (e.g., motorcycles, motor scooters, trail bikes, ATV's, mopeds, snowmobiles, golf carts) whose primary purpose is to transport people.

16. Pornography/Obscene Material (Crime Against Society)

Definition: The violation of laws or ordinances prohibiting the manufacture, publishing,

sale, purchase, or possession of sexually explicit material, e.g., literature,

photographs, etc.

17. Prostitution Offenses (Crimes Against Society)

Definition: To unlawfully engage in or promote sexual activities for profit.

(a) Prostitution

Definition: To unlawfully engage in sexual relations for profit.

[Note: This offense includes prostitution by both males and females.]

(b) Assisting or Promoting Prostitution

Definition: To solicit customers or transport persons for prostitution purposes; to own,

manufacture, or operate a dwelling or other establishment for the purpose of providing a place where prostitution is performed; or to otherwise assist or

promote prostitution.

18. Robbery (Crime Against Property)

Definition:

The taking or attempting to take, anything of value under confrontational circumstances from the control, custody, or care of another person by force or threat of force or violence and/or by putting the victim in fear of immediate harm.

[Note: Because some type of assault is an element of the crime of Robbery, an assault is not reported as a separate crime as long as it was performed in furtherance of the robbery. However, if the injury results in death, a Homicide Offense is reported. The "victims" of a robbery include not only the persons or other entities (businesses, financial institutions, etc.) from whom the property was taken (or attempted to be taken), but also those persons toward whom the robber(s) directed force or threat of force in perpetrating the offense. Therefore, although the primary victim in a bank robbery would be the "Financial Institution", the teller toward whom the robber pointed a gun and made a demand is also reported as a victim.

19. Sex Offenses, Forcible (Crimes Against Persons)

Definition:

Any sexual act directed against another person, either male or female, forcibly and/or against that person's will; or not forcibly or against that person's will where the victim is incapable of giving consent.

(a) Forcible Rape (Except "Statutory Rape")

Definition:

The carnal knowledge of a person forcibly, either male or female and/or against that person's will; or not forcibly or against that person's will where the victim is incapable of giving consent because of his/her temporary or permanent mental or physical incapacity.

[Note: If force was used or threatened, the crime is classified as Forcible Rape regardless of the age of the victim or the relationship to the offender. If force was used or threatened and the victim was under the statutory age of consent or related to the offender within the degrees where marriage is prohibited, the crime is classified as Statutory Rape or Incest, respectively. Temporary mental or physical incapacity includes drug facilitated sexual assaults.]

(b) Forcible Sodomy

Definition:

Oral or anal sexual intercourse with another person, either male or female, forcibly and/or against that person's will; or not forcibly and/or against that person's will where the victim is incapable of giving his/her consent because of his/her youth or because of his/her temporary or permanent mental or physical incapacity.

(c) Sexual Assault With An Object

Definition:

To use an object or instrument to unlawfully, penetrate, however slightly, the genital or anal opening of the body of another person (either male or female) forcibly and/or against his/her will; or not forcibly and/or against his/her will where the victim is incapable of giving his/her consent because of his/her youth or because of his/her temporary or permanent mental or physical incapacity.

[Note: An "object" or "instrument" is anything used by the offender other than the offender's genitalia. Examples are a finger, bottle, handgun, stick, etc.]

(d) Forcible Fondling

Definition:

The touching of the private body parts of another person, either male or female, for the purpose of sexual gratification, forcibly and/or against that person's will; or not forcibly and/or against that person's will where the victim is incapable of giving consent because of his/her youth or because of his/her temporary or permanent mental or physical incapacity.

[Note: Forcible fondling includes "indecent liberties" and "child molesting". Because Forcible Fondling is an element of Forcible Rape, Forcible Sodomy, and Sexual Assault With An Object, it should be reported only if it is the **sole** forcible sex offense committed against the victim.]

20. Sex Offenses, Nonforcible (Except "Prostitution Offenses")

(Crimes Against Persons)

Definition: Unlawful, nonforcible sexual intercourse.

(a) Incest

Definition: Nonforcible sexual intercourse between persons who are related to each other

within the degrees wherein marriage is prohibited by law.

(b) Statutory Rape

Definition: Nonforcible sexual intercourse with a person who is under the statutory age of

consent.

[Note: If force was used or threatened or the victim was incapable of giving consent because of his/her youth or mental impairment, either temporary or permanent, the offense should be classified as Forcible Rape, not Statutory Rape.]

21. Stolen Property Offenses (Crimes Against Property)

Definition: Receiving, buying, selling, possessing, concealing, or transporting any property

with the knowledge that it has been unlawfully taken, as by burglary,

embezzlement, fraud, larceny, robbery, etc. Examples include Areceiving or transferring stolen goods, receiving or dispensing of property stolen in another

state.@

22. Weapon Law Violations (Crimes Against Society)

Definition: The violation of laws or ordinances prohibiting the manufacture, sale, purchase,

transportation, possession, concealment, or use of firearms, cutting instruments,

explosives, incendiary devices, or other deadly weapons.

GROUP B OFFENSES

There are 11 Group B offense categories and they encompass all of the crimes which are not Group A offenses, with the exception of most traffic offenses. Only arrestee data (or Group B Arrest Reports) need to be reported for Group B Crimes.

Bad Checks

Definition: Knowingly and intentionally writing and/or negotiating checks drawn against

insufficient or nonexistent funds.

Curfew/Loitering/Vagrancy Violations

Definition: The violation of a court order, regulation, ordinance, or law requiring the

withdrawal of persons from the streets or other specified areas; prohibiting persons from remaining in an area or place in an idle or aimless manner; or prohibiting persons from going from place to place without visible means of

support.

Disorderly Conduct

Definition: Any behavior that tends to disturb the public peace or decorum, scandalize the

community, or shock the public sense of morality.

Diving Under the Influence

Definition: Driving or operating a motor vehicle or common carrier while mentally or

physically impaired as the result of consuming an alcoholic beverage or using a

drug or narcotic.

Drunkenness

Definition: To drink alcoholic beverages to the extent that one's mental faculties and

physical coordination are subsequently impaired.

Family Offenses

Definition: Unlawful, nonviolent acts by a family member (or legal guardian) which threaten

the physical, mental, or economic well-being or morals of another family member and which are not classified as other offenses, such as Assault, Incest,

Statutory Rape, etc.

Liquor Law Violations

Definition: The violation of laws or ordinances prohibiting the manufacture, sale, purchase,

transportation, possession, or use of alcoholic beverages.

Peeping Tom

Definition: To secretly look through a window, doorway, keyhole, or other aperture for the

purpose of voveurism.

Runaway

Definition: A person under the age of 18 years of age who has left home without the

permission of his/her parent(s) or legal guardian.

Trespass of Real Property

Definition: To unlawfully enter land, a dwelling, or other real property.

All Other Offenses

Definition: All crimes which are not Group A offenses and not included in one of the

specifically named Group B crime categories listed above.