# Crime in West Virginia 2004



33rd Edition

JOE MANCHIN III
Governor

COLONEL D. L. LEMMON Superintendent



Office of the Governor State Capitol 1900 Kanawha Boulevard, E. Charleston, WV 25305

### State of West Virginia Joe Manchin III Governor

Telephone: (304) 558-2000 Toll Free: 1-888-438-2731 FAX: (304) 342-7025

www.wvgov.org

#### **Greetings from the Governor**

West Virginia is truly a wonderful State in which to live. Along with our beautiful scenery, spirit of community and great citizens, we continue to report one of the lowest crime rates in all of the country. This thirty-third edition of <u>Crime in West Virginia</u> demonstrates the relentless efforts of our people and law enforcement community to work together to ensure that West Virginia remains a safe and friendly place to work, live and visit.

With the implementation of the National Incident Based Reporting System (NIBRS) in 1999, a more accurate picture of the crime being committed in West Virginia was able to be produced. This 2004 <u>Crime in West Virginia</u> publication has reports detailing such things as victims, offenders and time of crime, as well as details of domestic violence and sexual assaults. This type of information is important to such people as law enforcement managers, business owners and researchers who want to study crime trends and how they affect our society.

I would like to take this opportunity to thank our law enforcement community. Without their help and participation this publication would not be possible. It is through their dedication and professionalism that West Virginia remains wild, wonderful and safe.

Sincerely,

Joe Manchin III

Governor



#### West Virginia State Police 725 Jefferson Road South Charleston, West Virginia 25309-1698 Axecutive Office

Joe Manchin III

Colonel B. A. Kemmon Superintendent

The Honorable Joe Manchin III Governor of West Virginia State Capitol Building Charleston, West Virginia 25305

Dear Governor Manchin:

Pursuant to Chapter 15, Article2, Section 24 of the code of West Virginia, I am very pleased to submit to you the thirty-third annual report on <u>Crime in West Virginia</u>.

This report is the sixth to have been submitted in the NIBRS format. We are only beginning to realize the usefulness of the vast quantity of information that it can provide. By evaluating combinations of data elements such as age, sex and race of victims and offenders, as well as time, place and circumstances of offenses, we can begin to see a picture of the type of crime that is being committed in West Virginia. As police agencies throughout the State begin to utilize the full functionality of the system, they can then begin to allocate manpower and resources to better serve the citizens of West Virginia.

Finally, we would like to thank all of West Virginia's law enforcement agencies who have contributed the data that allows us to produce this report. Without their participation, this publication, as well as the reporting system itself, would not be possible.

Sincerely yours,

COLONEL D. L. LEMMON SUPERINTENDENT

### TABLE OF CONTENTS (2004)

ntroductory Letter _etter of Transmittal	
Table of Contents	
Foreword	1
ntroduction	
Collection Design	
Implementation	
Participation	
Methodology	5
Opulation and Number of Officers by Agency	6
Crime Rate	19
Section I	
Number of Incidents, Offenses, Persons Victimized and Known Offenders  Number of Incidents, Offenses, Persons Victimized and Known Offenders	148
(Crime against Persons) (Table)	170
Number of Incidents, Offenses, Persons Victimized and Known Offenders	
(Crime against Property) (Table)	171
Number of Incidents, Offenses, Persons Victimized and Known Offenders	
(Crime against Society) (Table)	.172
Incidents	
Number of Incidents by Time of Day (Chart)	
Number of Incidents by Time of Day (Table).	
Offenses by Exceptional Clearance	
Exceptional Clearance Basis (Chart)	
Offenses by Exceptional Clearance (Table)	
Offenses	
Number and Percent of Offenses Completed and Attempted (Table)	
Percent Distribution of Location by Type of Crime (Table)	
Number of Offenses by Weapons, Selected Offenses (Table)	
Victims	
Number of Victims by Type (Table)	
Number of Violent Crime Victims by Age, Sex and Race (Table)	
Number of Persons Victimized by Offenses and Resident Status (Table)	
Property	
Value of Property Loss Due to Criminal Action, Property Type (Table)	
Value of Property Recovered or Seized by Law Enforcement Agencies,	
Property Type (Table)	187
Offenders	
Number of Known Offenders per Incident (Table)	
Offender Race versus Victim Race, Violent Crime (Table)	
Number of Persons Arrested: Types of Weapons Possessed,	
Offenses (Table)	192
Group "B" Arrestee Count and Offenses (Table)	195
Croup B / aroute Count and Chorlood (Table)	
Section II – Jurisdictional Reporting	196
Age and Sex of Victims Known to Law Enforcement, Crimes Against	
Persons and Property (Table)	19

Age and Sex of Offenders Known to Law Enforcement, Crimes Again Persons and Property (Table)	
Offenses (Group "A") by Agency (Table)	
Arrests (Group "A" and "B") by Agency (Table)	
Section III – Special Reports	
Seized Drug Report Summary (Table)	669
Domestic Violence	070
Domestic Violence	
Offenses and Time of Day (Table)	
Offenses and Incident Month (Table)	
Offenses and Victim to Offender Relationships (Table) Victim/Offender Relationship and Weapon Used During	677
Offense (Table)	679
Victim Offense/Age and Characteristics (Table)	681
Domestic Violence by Agency (Table)	
Sexual Assault	
Sexual Assault	
Adult versus Juvenile Offenders	707
Offenders Reported and Arrested (Chart)	707
Adult versus Juvenile Victims (Table)	708
Offender Relationship – Adult vs. Juvenile (Table)	708
Victim's Relationship to Offender (Chart)	
Location (Chart)	
Weapons Used (Chart)	
Hate/Bias Crimes	
Hate/Bias Crimes	
Agencies Reporting Hate Crimes by Bias Motivation (Table).	713
Location of Hate Crime Incidents by Bias Motivation (Table).	715
Number of Incidents by Bias Motivation and Type of	
Offense (Table)	719
Incidents, Offenses, Known Offenders and Victims by Bias	-
Motivation (Table)	725
Appendix	
Offense Definitions	706

#### **FOREWORD**

Over a decade ago, the National Incident-Based Reporting System (NIBRS) was developed as the "new" Uniform Crime Reporting (UCR) Program. Since that time, the agencies whose data appear in this publication have made the transition to the "new" system, leading the way to more relevant, flexible and reliable criminal justice statistics for the state as well as the nation. In many instances, the transitions were difficult and placed a strain on already tight information management resources. The presentations in this document represent the results of that extraordinary effort.

NIBRS and its state equivalent, West Virginia Incident-Based Reporting (WV-IBR), were developed to provide more and better information about crime. The presentations in this document illustrate only the barest potential of the system. As participation grows throughout the law enforcement community, so will the utility of the data and the ability to do complex analysis on a wide array of criminal justice issues. That ability will bring with it an understanding of crime never before possible. For taking the first steps toward making NIBRS and WV-IBR a reality, the chiefs, sheriffs, superintendents and directors of the law enforcement agencies are to be commended. They are leaders not only with vision, but with the commitment to continue law enforcement's advancement in all areas of information technology. Field officers that had to adapt to new reporting forms and procedures are also to be commended, as they are the true source of the information contained in this annual report.

#### INTRODUCTION

The National Incident-Based Reporting System, or NIBRS, was developed in response to law enforcement's call for more and better crime statistics. The Uniform Crime Reporting (UCR) Program had served law enforcement well since 1930, but the advent of computers, coupled with the evolution in the nature of criminality in the Nation and State, resulted in a need for modernization. The FBI, with support and funding from the Bureau of Justice Statistics, undertook the redesign process, and in 1989 after years of study and testing, launched NIBRS or the new UCR. States soon began implementing the new system that collects incident-based data as opposed to summary counts and addresses a wide array of offenses and details about crime and its nature.

West Virginia responded to need to modernize crime reporting by converting from the summary based collection system to an incident-based reporting (IBR) system. The state program is known as West Virginia Incident-Based Reporting (WV-IBR). This effort was greatly aided by funding from the US Bureau of Justice Statistics and the WV Division of Criminal Justice Services (WVDCJS). In September of 1998, West Virginia became the sixteenth state to receive NIBRS certification by the FBI. As of January 1, 1999, West Virginia fully committed to IBR by only accepting data in the WV-IBR format. Full conversion and adjustment to the new system is still ongoing.

#### **Collection Design**

NIBRS and WV-IBR collects information on each single incident and arrest within 22 crime categories composed of 46 offense types (known as Group A offenses). For each occurrence known to the police within these categories, incident, offense, victim property, offender and arrestee information is sent first to the state UCR program, where it is reviewed before being forwarded to the FBI and the WV Statistical Analysis Center (SAC).

Most of the general concepts for collecting, scoring and reporting UCR data are retained in NIBRS. Unlike the historical UCR system under which data were summarized monthly, NIBRS data are sent incident by incident, or disaggregated, lending great flexibility in terms of data compilation and analysis. The design of NIBRS allows extraction of information formerly collected through the summarized system to maintain the integrity of summary UCR's long-running statistical series on crime.

#### **Implementation**

NIBRS is designed to be a byproduct of a modern automated law enforcement law enforcement information system. It is incident-based, as are law enforcement records. Because NIBRS solicits considerably more detail about each criminal incident than did summary UCR, it is necessary, however that automated records systems be established or modified to extract the needed information from police records at the local level. These local agency systems must meet both NIBRS and the state-specific requirements (WV-IBR) that address state-level criminal justice issues.

Before a local agency begins submitting data to WV-IBR and the FBI, the agency must demonstrate its ability to meet NIBRS and WV-IBR reporting requirements. All agencies whose data appear in this document have successfully demonstrated that their record systems are capable of producing reliable crime information in the NIBRS and WV-IBR format.

#### **Participation**

For various reasons, not all agencies were able or willing to submit any data in 2004. Those agencies are as follows:

#### **Sheriff Departments**:

Calhoun County Doddridge County Lincoln County Webster County

#### **Police Departments:**

Albright PD
Anawalt PD
Anmoore PD
Barrackville PD
Bayard PD
Belle PD

Berkeley Springs PD Bluefield College PD Burnsville PD Cedar Grove PD Clearview PD Clendenin PD Danville PD

Davy PD
Delbarton PD
East Bank PD

Eleanor PD
Fairview PD
Farmington PD
Fort Gay PD
Gary PD
Gassaway PD
Gilbert PD

Grant Town PD
Grantsville PD
Hamlin PD
Handley PD
Harrisville PD
Hartford PD
Henderson PD
Hundred PD
laeger PD

Kanawha Co Parks PD

Kermit PD Kimball PD Lumbertport PD Matewan PD

Mitchell Heights PD Mount Hope PD New Haven PD North Fork PD Oak Hill PD

Paw Paw PD Pennsboro PD Petersburg PD Piedmont PD Pratt PD

Quinwood PD

Rhodell PD Richwood PD Ridgeley PD Salem PD

Shepherdstown PD Sistersville PD Sutton PD Sylvester PD Triadelphia PD

War PD

Webster Springs PD West Liberty PD Wheeling PD Whitesville PD Worthington PD

Several agencies reported only 6 months of data or less. Those agencies are as follows:

#### **Sheriff Departments:**

Clay Co SO Pendleton Co SO Wetzel Co SO

#### **Police Departments:**

Athens PD
Belington PD
Bethany PD
Bramwell PD
Bradshaw PD
Capon Bridge PD
Ceredo PD

Gauley Bridge PD

Glenville State College PD

Granville PD Keystone PD Mabscott PD Madison PD Masontown PD McMechen PD Peterstown PD
Rainelle PD
Reedsville PD
Rivesville PD
Sophia PD
Wayne PD
Wellsburg PD
West Logan PD
West Milford PD

#### **METHODOLOGY**

Tables and narrative comments addressing the volume and types of criminal incidents reported to WV-IBR and the FBI in 2004 are presented throughout this document.

Criminal incidents in NIBRS are classified as crimes against persons, crimes against property and crimes against society. Incidents can involve more than one offense, victim or offender. For counting purposes, one offense is counted for each victim of *crimes against persons* (assault offenses, homicide offenses, kidnapping/abduction, and sex offenses, forcible and non-forcible). Regardless of the number of victims, one offense is counted for each distinct incident of *crimes against property* (bribery, burglary/breaking and entering, counterfeiting/forgery, destruction/damage/vandalism of property, embezzlement, extortion/blackmail, fraud offenses, larceny/theft offenses, motor vehicle theft, robbery, stolen property offenses) and *crimes against society* (drug/narcotic offenses, gambling offenses, pornography/obscene material, prostitution offenses and weapon law violations). Violent crimes are murder, forcible sex offenses, assault offenses, kidnapping/abduction and robbery. Robbery is a violent crime against property as it involves force or threat of force but its objective is to obtain money or property.

While "counting" in summary UCR was for the most part straight forward, NIBRS introduces a myriad of data aggregation or "counting" possibilities. In this document, the principles outlined in "Methods for Understanding and Analyzing NIBRS Data<sup>2</sup>" were followed. The "unit of count" varies from table to table, or even by column within tables. Explanatory notes accompany each table to clarify the method of aggregation.

IBR data are collected for 22 crime categories composed of 46 specific offenses (known as Group A offenses). For each offense known to police within these categories, incident, victim, property, offender and arrest information is gathered.

-

<sup>&</sup>lt;sup>1</sup> See Appendix 1 for offense definitions.

<sup>&</sup>lt;sup>2</sup> Yoshio Akiyama and James Nolan, "Methods for Understanding and Analyzing NIBRS Data," *Journal of Quantitative Criminology*, June 1999

## POPULATION AND NUMBER OF OFFICERS BY AGENCY 2004

County Barbour	Department Name	<u>Pc</u>	pulation	# Male Officers	# Female Officers
	Barbour Co SO		11,045	4	0
	Belington PD		1,821	2	0
	Philippi PD		2,830	5	0
	DNR - 1 - Barbour FIRE MARSHAL - Barbour			1	0
	Philippi SP			5	0
		Totals:	15,696	17	0
Berkeley					
	Martinsburg SP BCI - Martinsburg			21	0
	Berkeley Co SO		70,157	43	2
	Martinsburg PD		15,351	38	2
	DNR - 2 - Berkeley			1	0
	FIRE MARSHAL - Berkeley tf Eastern Panhandle Drug & Vio				
		Totals:	85,508	103	4
Boone					
	Boone Co SO		21,912	21	0
	Madison PD		2,678	4	0
	Whitesville PD		520	2	0
	DNR - 4 - Boone			1	0
	Danville PD		550	1	1
	Sylvester PD FIRE MARSHAL - Boone		196	1	0
	Whitesville SP			3	0
	Danville SP			5	1
		Totals:	25,856	38	2
Braxton					
	Sutton SP			5	0
	Braxton Co SO		12,466	10	0
	Gassaway PD		878	1	0
	Sutton PD		996	1	0
	Burnsville PD		472	0	0
	DNR - 3 - Braxton FIRE MARSHAL - Braxton			2	0
		Totals:	14,812	19	0

County Brooke	Department Name	<u>Pc</u>	opulation	# Male Officers	# Female Officers
	B 1 0 00		11.010	40	0
	Brooke Co SO		14,318	16	0
	Follansbee PD		3,000	7	0
	Wellsburg PD		2,848	5	0
	DNR - 1 - Brooke		000	1	0
	Bethany PD FIRE MARSHAL - Brooke		980	0	0
	Wellsburg SP			3	0
		Totals:	21,146	32	0
Cabell					
	Huntington SP			11	2
	Cabell Co SO		44,166	39	1
	Barboursville PD		3,195	16	1
	Huntington PD		49,670	83	5
	Milton PD		2,279	5	0
	Marshall Univ Police			19	2
	DNR - 5 - Cabell			1	0
	FIRE MARSHAL - Cabell tf Huntington Drug & Vio Crime				
		Totals:	99,310	174	11
Calhoun			00,010		
Odinodn					
	Calhoun Co SO		6,776	3	0
	Grantsville PD		538	1	0
	DNR - 6 - Calhoun FIRE MARSHAL - Calhoun			2	0
	Grantsville SP			3	0
		Totals:	7,314	9	0
Clay					
	Clay SP			5	0
	Clay Co SO		10,381	5	0
	DNR - 3 - Clay FIRE MARSHAL - Clay			2	0
	FIRE WARSHAL - Clay				_
		Totals:	10,381	12	0
Doddridge					
	Doddridge Co SO		6,703	2	0
	West Union PD		809	1	0
	DNR - 6 - Doddridge			1	0
	FIRE MARSHAL - Doddridge				
	West Union SP			4	0
		Totals:	7,512	8	0
Fayette					

Turnpike - Fayette

Gauley Bridge SP 3	)
Oak Hill SP 9	
	1
Ansted PD 1,594 2	
Fayetteville PD 2,713 5	
Montgomery PD 1,986 7	
Mount Hope PD 1,432 4	
Oak Hill PD 7,507 14	
Smithers PD 871 7	
WVU Tech-Security 5	
DNR - 4 - Fayette 2	
Gauley Bridge PD 722 5	
FIRE MARSHAL - Fayette	
Totals: 48,078 95	1
Gilmer	-
Gillier	
Gilmer Co SO 5,551 4	)
Glenville PD 1,505 3	)
Glenville State College 1	)
DNR - 6 - Gilmer 1 0	)
FIRE MARSHAL - Gilmer	
Glenville SP 3	)
Totals: 7,056 12 0	)
Grant	
Oran Comment of the C	
Petersburg SP 1 0	)
Grant Co SO 8,584 6	)
Petersburg PD 2,592 1	1
DNR - 2 - Grant 3	)
Bayard PD 290 0	)
FIRE MARSHAL - GRANT	
tf Potomac Highland Drug & Vio	
Totals: 11,466 11 1	i
Greenbrier	
Greenbrier Co SO 24,801 23	1
Lewisburg PD 3,587 10	)
Rainelle PD 1,517 2	)
Ronceverte PD 1,540 3	1
White Sulphur Springs PD 2,380 5	)
Quinwood PD	
DNR - 4 - Greenbrier 2	)
FIRE MARSHAL - Greenbrier	
tf Greenbrier Co Drug	
Lewisburg SP 8 0	)
Rainelle SP 4	)

<b>County</b>	<b>Department Name</b>	<u>Pc</u>	pulation	# Male Officers	# Female Officers
		Totals:	33,825	57	2
Hampshire					
	Domnou CD			9	0
	Romney SP Hampshire Co SO		19,126	9 10	0 0
	Romney PD		1,974	3	0
	DNR - 2 - Hampshire		1,374	3	0
	Capon Bridge PD		206	1	0
	FIRE MARSHAL - Hampshire		200	•	v
		Totals:	21,306	26	0
Hancock			·		
	Hancock Co SO		12,286	24	0
	Chester PD		2,461	5	0
	Weirton PD		19,893	37	0
	New Cumberland PD		1,052	4	0
	DNR - 1 - Hancock			1	0
	FIRE MARSHAL - Hancock				
	tf Hancock-Brooke Drug New Cumberland SP			2	0
	New Cumberiand Of	T-1-1-	05.000		
		Totals:	35,692	73	0
Hardy					
	Moorefield SP			4	0
	Hardy Co SO		10,367	7	1
	Moorefield PD		2,416	6	0
	Wardensville PD		243	1	0
	DNR - 2 - Hardy			2	0
	FIRE MARSHAL - Hardy				
		Totals:	13,026	20	1
Harrison					
	Harrison Co SO		34,379	37	0
	Bridgeport PD		7,491	21	1
	Clarksburg PD		16,470	34	2
	Salem PD		1,784	2	0
	Shinnston PD		2,239	_ 5	0
	Stonewood PD		1,835	3	0
	Anmoore PD		781	1	0
	Nutter Fort PD		1,652	6	0
	Lumberport PD		946	2	0
	West Milford PD		643	0	0
	DNR - 1 - Harrison			3	0
	FIRE MARSHAL - Harrison				
	tf Harrison Co Drug & Vio Crime			40	•
	Bridgeport SP			13	0
		Totals:	68,220	127	3

County Jackson	Department Name	<u>Population</u>		# Male Officers	# Female Officers
	Ripley SP Jackson Co SO Ravenswood PD Ripley PD DNR - 6 - Jackson FIRE MARSHAL - Jackson		21,073 4,018 3,272	5 14 9 9 2	0 0 0 0
		Totals:	28,363	39	0
Jefferson					
	Jefferson Co SO Charles Town PD Shepherdstown PD Ranson PD Harpers Ferry PD DNR - 2 - Jefferson Shepherd College FIRE MARSHAL - Jefferson		37,395 3,189 1,143 3,291 1,380	18 14 3 10 2 1 6	0 2 1 0 1 0
	Kearneysville SP			13	1
		Totals:	46,398	67	6
Kanawha					
	WV State Police Hdqts Quincy SP So Charleston SP BCI - SO Charleston Turnpike - Kanawha Kanawha Co SO Belle PD Charleston PD Dunbar PD Nitro PD St Albans PD South Charleston PD Chesapeake PD Marmet PD East Bank PD Glasgow PD Clendenin PD Cedar Grove PD Pratt PD Handley PD WVSC Security DNR - 5 - Kanawha FIRE MARSHAL - Kanawha Kanawha Co Parks Protective Services-Capitol tf Metro Drug Enforcement		97,298 1,204 51,536 7,890 6,727 11,198 12,969 1,588 1,650 898 757 1,070 835 532 348	8 23 58 24 80 3 154 14 17 21 27 2 5 4 4 3 1 2 3 9 3 28 5	0 2 1 1 3 0 7 0 0 0 0 0 0 0 0 0 0 0 0 0 0 0

<b>County</b>	Department Name	<b>Population</b>		# Male Officers	# Female Officers
		Totals:	196,500	498	17
Lewis					
	Lewis Co SO		12,944	11	0
	Weston PD		4,251	8	0
	DNR - 3 - Lewis			2	0
	FIRE MARSHAL - Lewis				
	Weston SP			6	0
		Totals:	17,195	27	0
Lincoln					
	Hamilia CD			40	4
	Hamlin SP Lincoln Co SO		21,213	10 7	1 0
	Hamlin PD		1,099	1	0
	DNR - 5 - Lincoln		1,099	1	0
	FIRE MARSHAL - LINCOLN			ı	U
		Totals:	22,312	19	1
Logan		i otalo.	22,012	10	•
Logan					
	Logan Co SO		32,695	14	1
	Logan PD		1,555	7	0
	Man PD		736	3	0
	Chapmanville PD		1,171	6	0
	DNR - 5 - Logan			2	0
	West Logan PD		401	2	0
	Mitchell Heights PD		288	1	0
	FIRE MARSHAL - Logan				
	tf US 119 Task Force				
	BCI - Logan				
	Logan SP			16	0
		Totals:	36,846	51	1
MARION					
	BCI - Fairmont				
	Fairmont SP			8	0
	Marion Co SO		30,768	24	1
	Fairmont PD		19,036	32	1
	Mannington PD		2,091	3	1
	Rivesville PD		912	1	0
	Monongah PD		915	1	0
	Fairview PD		436	1	0
	Farmington PD		383	1	0
	Grant Town PD		642	0	0
	Worthington PD		165	0	0
	DNR - 1 - Marion		100	5	0
	Barrackville PD		1,292	1	0
	Fairmont Campus Police		1,202	4	0
	FIRE MARSHAL - MARION			7	U
	THE INTERNATION OF THE PROPERTY OF THE PROPERT				

County MARION	<u>Department Name</u>	<u>Population</u>		# Male Officers	# Female Officers
	TF3 RIVERS				
		Totals:	56,640	81	3
Marshall			,		-
	Marshall Co SO		18,819	21	0
	Benwood PD		1,512	5	0
	Cameron PD		1,164	4	0
	Glen Dale PD		1,509	5	0
	Mc Mechen PD		1,864	2	0
	Moundsville PD		9,772	15	0
	FIRE MARSHAL - MARSHALL			C	0
	Moundsville SP			6	0
		Totals:	34,640	58	0
Mason					
	Point Pleasant SP			4	0
	Mason Co SO		18,112	17	0
	Point Pleasant PD		4,585	9	0
	New Haven PD		1,545	4	0
	Mason PD		1,068	4	0
	Henderson PD		321	2	0
	Hartford PD		520	1	0
	DNR - 5 - Mason			1	0
	FIRE MARSHAL - Mason				
		Totals:	26,151	42	0
McDowell					
	Bradshaw PD		273	3	0
	Kimball PD		373	1	0
	laeger PD		331	1	0
	DNR - 4 - McDowell			2	0
	FIRE MARSHAL - McDOWELL				
	Mc Dowell Co SO		18,916	16	1
	Keystone PD		413	3	0
	War PD		721	4	0
	Welch PD		2,492	8	1
	Anawalt PD		255	0	1
	Gary PD		824	1	0
	North Fork PD		469	4	0
	Davy PD		351	0	0
	Welch SP		_	9	0
		Totals:	25,418	52	3
Mercer					
	Princeton SP			13	1
	Turnpike - Mercer				
	Mercer Co SO		43,112	26	0
		12			

County Mercer	Department Name	<u>Pc</u>	pulation	# Male Officers	# Female Officers
	Athens PD		1,086	1	0
	Bluefield PD		11,155	22	1
	Princeton PD		6,218	17	1
	Matoaka PD		305	3	1
	Bramwell PD		409	2	0
	Concord College Security		409	6	0
	Bluefield College			1	0
	DNR - 4 - Mercer			2	0
	FIRE MARSHAL - MERCER			۷	U
	tf So Regional Drug & Vio Crime				
	ti 30 Regional Drug & vio Chine				
		Totals:	62,285	93	4
Mineral					
	Mineral Co SO		20,018	9	0
	Keyser PD		5,530	8	1
	Piedmont PD		959	2	0
	Ridgeley PD		715	2	0
	Potomac State College Police			5	0
	DNR - 2 - Mineral			3	0
	FIRE MARSHAL - MINERAL			· ·	v
	Keyser SP			6	0
		Totals:	27,222	35	1
Mingo					
_	Oille and OD			2	0
	Gilbert SP			3	0
	Williamson SP		00.000	4	0
	Mingo Co SO		22,833	17	0
	Gilbert PD		409	4	0
	Williamson PD		3,226	9	0
	Kermit PD		228	2	0
	Delbarton PD		452	2	0
	Matewan PD		513	1	0
	DNR - 5 - Mingo FIRE MARSHAL - MINGO			2	0
	FIRE WARSHAL - WIINGO				
		Totals:	27,661	44	0
Monongalia					
	Monongalia Co SO		50,402	29	2
	Morgantown PD		28,046	50	3
	Star City PD		1,387	5	0
	Westover PD		3,974	7	1
	West Virginia University -Police		,	36	6
	DNR - 1 - Monongalia			3	0
	Granville PD		794	1	0
	FIRE MARSHAL - Monongalia				
	tf Monongalia Valley Drug				
	Morgantown SP			17	0

County	Department Name	<u>Pc</u>	pulation	# Male Officers	# Female Officers
		Totals:	84,603	148	12
Monroe					
	Union SP			3	0
	Monroe Co SO		12,876	6	0
	Alderson PD		1,089	2	0
	Peterstown PD		502	1	0
	DNR - 4 - Monroe		302	1	0
	FIRE MARSHAL - MONROE			ı	U
		Totals:	14,467	13	0
Morgan					
	Morgan Co SO		14,330	10	0
	Berkeley Springs (BATH) PD		713	2	0
	Paw Paw PD		514	0	0
	DNR - 2 - Morgan		314	2	0
	FIRE MARSHAL - MORGAN			۷	V
	Berkeley Springs SP			4	0
		Totals:	15,557	18	0
Nicholas					
	Summersville SP			3	0
	Richwood SP			3	0
	Nicholas Co SO		20,638	23	0
	Richwood PD		2,368	2	0
	Summersville PD		3,309	_ 16	0
	DNR - 3 - Nicholas		0,000	2	0
	FIRE MARSHAL - NICHOLAS Central WV Drug			_	<b>C</b>
		Totals:	26,315	49	0
Ohio					
	Ohio Co SO		10,938	29	0
	Wheeling PD		30,179	78	2
	Triadelphia PD		791	1	0
	Wheeling SP			5	1
	BCI - Wheeling			· ·	·
	Bethlehem PD		2,613	4	1
	West Liberty PD		1,207	0	0
	West Liberty College		1,207	4	0
	DNR - 1 - Ohio			1	0
	Clearview PD		580	0	0
	FIRE MARSHAL - OHIO  tf Ohio Valley Drug & Vio Crime		300	U	U
		Totals:	46,308	122	4
Pendleton					
	Pendleton Co SO		7,918	4	0
		1.1			

County Pendleton	Department Name	<u>Pc</u>	<u>opulation</u>	# Male Officers	# Female Officers
	DNR - 2 - Pendleton FIRE MARSHAL - PENDLETON			3	0
	Franklin SP			4	0
		Totals:	7,918	11	0
Pleasants					
	Pleasants Co SO		5,558	5	1
	St Marys PD		1,984	4	0
	DNR - 6 - Pleasants		1,004	1	0
	FIRE MARSHAL - PLEASANTS			·	-
	St Marys SP			3	0
		Totals:	7,542	13	1
Pocahontas			·		
	Marlinton SP			7	0
	Pocahontas Co SO		7,740	7	0
	Marlinton PD		1,229	1	0
	DNR - 3 - Pocahontas FIRE MARSHAL - POCAHONTAS			2	0
		Totals:	8,969	17	0
Preston					
	December Co. CO.		00.045	45	0
	Preston Co SO Kingwood PD		23,345 2,936	15 4	0 0
	Terra Alta PD		2,930 1,478	2	0
	Rowlesburg PD		613	2	0
	Masontown PD		644	0	0
	Reedsville PD		521	1	0
	DNR - 1 - Preston			2	0
	FIRE MARSHAL - PRESTON				
	Albright PD		250	0	0
	Kingwood SP			6	0
		Totals:	29,787	32	0
Putnam					
	Putnam Co SO		41,941	37	1
	Hurricane PD		5,639	11	0
	Winfield PD		1,935	4	0
	Eleanor PD		1,430	1	0
	Poca PD		1,012	0	0
	DNR - 5 - Putnam FIRE MARSHAL - PUTNAM			2	0
	Teays Valley SP			0	0
	Winfield SP			7	0
		Totals:	51,957	62	1

County Raleigh	Department Name	<u>Po</u>	pulation	# Male Officers	# Female Officers
	Turnpike - Raleigh BCI - Beckley				
	Raleigh Co SO		59,541	45	3
	Beckley PD		17,041	45	2
	Mabscott PD		1,375	2	0
	Sophia PD		1,285	4	0
	Rhodell PD		231	0	0
	DNR - 4 - Raleigh			5	0
	FIRE MARSHAL - Raleigh				
	tf Tri-Lateral Drug Network Team				
	Beckley SP			15	0
		Totals:	79,473	116	5
Randolph					
	Elkins SP			11	0
	Randolph Co SO		21,337	5	0
	Elkins PD		6,995	8	0
	DNR - 3 - Randolph		•	4	0
	FIRE MARSHAL - RANDOLPH				
		Totals:	28,332	28	0
Ritchie					
	Ritchie Co SO		7,467	7	0
	Harrisville PD		1,873	2	0
	Pennsboro PD		1,204	0	0
	DNR - 6 - Ritchie		1,201	1	0
	FIRE MARSHAL - Ritchie			·	•
	Harrisville SP			5	0
		Totals:	10,544	15	0
Roane			·		
	D 0 00		10.445	_	0
	Roane Co SO		13,115	7	0
	Spencer PD DNR - 6 - Roane		2,289	6 1	0
	FIRE MARSHAL - ROANE			ı	U
	Spencer SP			5	0
		Totals:	15,404	19	0
Summers					
	Summers Co SO		11,201	5	0
	Hinton PD		2,754	5 9	0
	DNR - 4 - Summers		۷,۱ ا	2	0
	FIRE MARSHAL - SUMMERS			<b>-</b>	V
	Hinton SP			4	0
		Totals:	13,955	20	0

County Taylor	Department Name	<u>Pc</u>	opulation	# Male Officers	# Female Officers
	Grafton SP Taylor Co SO Grafton PD DNR - 1 - Taylor FIRE MARSHAL - Taylor		10,806 5,366	3 5 6 1	0 0 0 0
Tucker		Totals:	16,172	15	0
Tucker					
	Tucker Co SO DNR - 1 - Tucker FIRE MARSHAL - TUCKER		5,727	3 2	0
	Parsons SP			4	0
		Totals:	5,727	9	0
Tyler					
	Tyler Co SO		7,021	4	0
	Paden City PD		2,779	4	0
	Sistersville PD DNR - 6 - Tyler		1,537	4 1	0 0
	FIRE MARSHAL - TYLER			ı	U
		Totals:	11,337	13	0
Upshur					
	Upshur Co SO		17,964	8	0
	Buckhannon PD		5,769	7	0
	DNR - 3 - Upshur Co		0,1 00	2	0
	FIRE MARSHAL - UPSHUR Buckhannon SP BCI - Buckhannon			7	0
		Totals:	23,733	24	0
Wayne					
	Wayne SP			7	0
	Wayne Co SO		31,542	28	1
	Ceredo PD		1,642	6	0
	Kenova PD		3,367	9	0
	Wayne PD Fort Gay PD		1,157 822	1 1	0 1
	DNR - 5 - Wayne		022	3	0
	FIRE MARSHAL - Wayne			Ü	· ·
		Totals:	38,530	55	2
Webster					
	Webster Co SO		9,019	2	2
	Webster Springs PD		798	4	0
	DNR - 3 - Webster			3	0

County WEBSTER	Department Name	<u>P</u>	<u>opulation</u>	# Male Officers	# Female Officers
	FIRE MARSHAL - WEBSTER			0	0
	Upperglade SP			6	0
		Totals:	9,817	15	2
Wetzel					
	Paden City SP			4	0
	Hundred SP			3	0
	Wetzel Co SO		9,167	7	0
	Hundred PD		329	0	0
	New Martinsville PD		5,839	10	0
	DNR - 1 - Wetzel			1	0
	FIRE MARSHAL - WETZEL				
		Totals:	15,335	25	0
Wirt			7		
Wiit					
	Wirt Co SO		5,806	2	0
	DNR - 6 - Wirt			1	0
	FIRE MARSHAL - Wirt				
	Elizabeth SP			3	0
		Totals:	5,806	6	0
Wood			,		
Wood					
	Vienna PD		10,914	15	0
	Williamstown PD		2,936	6	0
	DNR - 6 - Wood			6	0
	FIRE MARSHAL - WOOD				
	tf Parkersburg Vio Crime Narc				
	Wood Co SO		41,538	33	1
	Parkersburg PD		32,189	60	1
	Parkersburg SP			8	1
		Totals:	87,577	128	3
Wyoming					
					•
	Jesse SP		04.000	3	0
	Wyoming Co SO		21,030	19	0
	Mullens PD		1,679	2	0
	Pineville PD FIRE MARSHAL - Wyoming		686	3	0
	Oceana PD		1,504	3	1
	DNR - 4 - Wyoming		1,004	1	0
		<b>T</b> -4-1-	04.000		_
		Totals:	24,899	31	1
		<b>Grand Totals:</b>	1,813,899	2,943	92

### **Crime Rate**

### 2004

### **Barbour**

Barbour Co SO			
Offense	Offense	Crime Rate (p	er 1,000 persons)
All Other Larceny	3	0.	27
Burglary/Breaking & Entering	28	2.	54
Counterfeiting/Forgery	1	0.	09
Destruction/Damage/Vandalism of Property	<b>/</b> 20	1.	81
Drug/Narcotic Violations	2	0.	18
Motor Vehicle Theft	3	0.	27
Simple Assault	11	1.	00
Theft From Motor Vehicle	5	0.	45
Theft of Motor Vehicle Parts/Accessories	2	0.	18
Weapon Law Violations	1	0.	09
Index Off	ense Count	Crime Rate	<u>Population</u>
	11	3.71	11,045
Belington PD			
Offense	Offense	Crime Rate (p	er 1,000 persons)
All Other Larceny	1	0.	55
Burglary/Breaking & Entering	1	0.	55
Counterfeiting/Forgery	1	0.	55
Destruction/Damage/Vandalism of Property	/ 2	1.	10
Shoplifting	1	0.	55
Theft From Coin Operated Machine or Devi	C€ 2	1.	10
Theft From Motor Vehicle	1	0.	55
Index Off	ense Count	Crime Rate	<u>Population</u>
	6	3.29	1,821
DNR - 1 - Barbour			
Offense	Offense	Crime Rate (p	er 1,000 persons)
Weapon Law Violations	1		N/A
Index Off	ense Count	Crime Rate	Population
	0	<u></u>	<u> </u>
FIRE MARSHAL - Barbour			
Offense	Offense	Crime Rate (p	er 1,000 persons)
Arson	1		N/A

FIRE MARSHAL - Barbour	Index Offe 0	nse Count	Crime Rate	<u>Population</u>
	ŭ			
Philippi PD		Offense	Crima Data (n.	4 000 maraana)
Offense		Offense		er 1,000 persons)
Aggravated Assault		8	2.8	
Burglary/Breaking & Entering		34	12.0	
Counterfeiting/Forgery	.f Duamanti.	2	0.7	· -
Destruction/Damage/Vandalism	of Property	42	14.8	34
Drug/Narcotic Violations		11	3.8	39
Intimidation		18	6.3	36
Motor Vehicle Theft		3	1.0	06
Shoplifting		12	4.2	24
Simple Assault		75	26.	50
Stolen Property Offenses		1	0.3	35
Theft From Building		27	9.9	54
Theft From Motor Vehicle		17	6.0	01
Weapon Law Violations		3	1.0	06
	Inday Offa	naa Caunt	Crimo Boto	Population
Philippi PD	Index Offe 10		<u>Crime Rate</u> 35.69	Population 2,830
Philippi SP				
Offense		Offense	Crime Rate (pe	er 1,000 persons)
Aggravated Assault		6		N/A
All Other Larceny		15		N/A
Arson		2		N/A
Burglary/Breaking & Entering		24		N/A
Counterfeiting/Forgery		3		N/A
Destruction/Damage/Vandalism of	of Property	50		N/A
Drug Equipment Violations		6		N/A
Drug/Narcotic Violations				
False Pretenses/Swindle/Confide	nce Game	20 5		N/A
Forcible Fondling	noc Came	5		N/A
Forcible Rape		2		N/A
Intimidation		1		N/A
Motor Vehicle Theft		7		N/A
	ahtar	9		N/A
Murder and Nonnegligent Mansla	lugnter	1		N/A
Simple Assault		40		N/A
Stolen Property Offenses		3		N/A
Theft From Building		11		N/A
Theft From Coin Operated Machi	ne or Device	1		N/A
Theft From Motor Vehicle		9		N/A
Theft of Motor Vehicle Parts/Acce	essories	8		N/A
Weapon Law Violations		5		N/A
Philippi SP	Index Offe 85		Crime Rate	<u>Population</u>

### **Barbour**

Index Offense	<b>Crime Rate</b>	<b>Population</b>	
233	14.84	15.696	

### Berkeley

Berkeley	Co	SO
----------	----	----

Offense	Offense	Crime Rate (per 1,000 persons)
Aggravated Assault	29	0.41
All Other Larceny	40	0.57
Arson	1	0.01
Burglary/Breaking & Entering	15	0.21
Counterfeiting/Forgery	14	0.20
Destruction/Damage/Vandalism of Property	9	0.13
Drug/Narcotic Violations	1	0.01
Embezzlement	1	0.01
False Pretenses/Swindle/Confidence Game	8	0.11
Forcible Fondling	1	0.01
Forcible Rape	1	0.01
Impersonation	2	0.03
Incest	1	0.01
Intimidation	109	1.55
Kidnaping/Abduction	1	0.01
Motor Vehicle Theft	25	0.36
Murder and Nonnegligent Manslaughter	1	0.01
Negligent Manslaughter	1	0.01
Robbery	1	0.01
Shoplifting	4	0.06
Simple Assault	12	0.17
Stolen Property Offenses	10	0.14
Theft From Building	1	0.01
Theft From Motor Vehicle	5	0.07
Theft of Motor Vehicle Parts/Accessories	1	0.01

	<b>Index Offense Count</b>	<b>Crime Rate</b>	<b>Population</b>
Berkeley Co SO	123	1.75	70,157

### DNR - 2 - Berkeley

Offense	Offense	Crime Rate (per 1,000 persons)
<b>Drug/Narcotic Violations</b>	6	N/A
Weapon Law Violations	1	N/A

	Index Offense Count	Crime Rate	<b>Population</b>
DNR - 2 - Berkeley	0		

### **Martinsburg PD**

Offense	Offense	Crime Rate (per 1,000 persons)
Aggravated Assault	62	4.04
All Other Larceny	329	21.43

Arson	13	0.85
Assisting or Promoting Prostitution	2	0.13
Burglary/Breaking & Entering	155	10.10
Counterfeiting/Forgery	97	6.32
Credit Card/Automatic Teller Fraud	15	0.98
Destruction/Damage/Vandalism of Property	136	8.86
Drug Equipment Violations	1	0.07
Drug/Narcotic Violations	147	9.58
Embezzlement	16	1.04
False Pretenses/Swindle/Confidence Game	32	2.08
Forcible Fondling	10	0.65
Forcible Rape	3	0.20
Forcible Sodomy	3	0.20
Impersonation	3	0.20
Intimidation	32	2.08
Kidnaping/Abduction	5	0.33
Motor Vehicle Theft	72	4.69
Murder and Nonnegligent Manslaughter	1	0.07
Prostitution	4	0.26
Purse-snatching	3	0.20
Robbery	37	2.41
Sexual Assault With An Object	2	0.13
Shoplifting	286	18.63
Simple Assault	221	14.40
Statutory Rape	1	0.07
Stolen Property Offenses	22	1.43
Theft From Building	1	0.07
Theft From Motor Vehicle	170	11.07
Weapon Law Violations	24	1.56
Welfare Fraud	1	0.07

	Index Offense Count	Crime Rate	<u>Population</u>
Martinsburg PD	1,119	72.89	15,351

### **Martinsburg SP**

Offense	Crime Rate (per 1,000 persons)
81	N/A
71	N/A
5	N/A
204	N/A
75	N/A
250	N/A
6	N/A
208	N/A
5	N/A
1	N/A
36	N/A
7	N/A
	81 71 5 204 75 250 6 208 5 1

Forcible Rape	3	N/A
Forcible Sodomy	3	N/A
Impersonation	5	N/A
Intimidation	56	N/A
Kidnaping/Abduction	4	N/A
Motor Vehicle Theft	62	N/A
Murder and Nonnegligent Manslaughter	1	N/A
Robbery	14	N/A
Sexual Assault With An Object	9	N/A
Shoplifting	15	N/A
Simple Assault	220	N/A
Statutory Rape	3	N/A
Stolen Property Offenses	36	N/A
Theft From Building	132	N/A
Theft From Motor Vehicle	116	N/A
Theft of Motor Vehicle Parts/Accessories	170	N/A
Weapon Law Violations	16	N/A

Index Offense Count 869 **Population** Crime Rate

Martinsburg SP

### tf Eastern Panhandle Drug & Vio

Offense	Offense	Crime Rate (per 1,000 persons)
Pornography/Obscene Material	1	N/A
tf Eastern Panhandle Drug & Vio	Index Offense Count 0	<u>Crime Rate</u> <u>Population</u>

Index Offense Crime Rate **Population BERKELEY** 2,111 85,508 24.69

### **Boone**

### **Boone Co SO**

Offense	Offense	Crime Rate (per 1,000 persons)
Aggravated Assault	10	0.46
All Other Larceny	17	0.78
Burglary/Breaking & Entering	31	1.41
Destruction/Damage/Vandalism of Property	33	1.51
Drug/Narcotic Violations	1	0.05
Forcible Fondling	2	0.09
Forcible Rape	1	0.05
Intimidation	22	1.00
Kidnaping/Abduction	1	0.05
Motor Vehicle Theft	21	0.96
Robbery	1	0.05
Shoplifting	1	0.05
Simple Assault	25	1.14
Theft From Building	5	0.23

Theft From Motor Vehicle		_	•	10
Theft of Motor Vehicle Parts/Acc		4	0.1	
Weapon Law Violations		2	0.0	
Weapon Law Violations	•	3	0.1	14
Boone Co SO	Index Offense Co	<u>ount</u>	Crime Rate 4.24	Population 21,912
DANVILLE SP				
Offense	Offe	nse	Crime Rate (ne	er 1,000 persons)
Aggravated Assault	-	9	Offine Rate (pt	N/A
All Other Larceny		9 7		N/A
Arson		5		N/A
Burglary/Breaking & Entering		4		N/A
Counterfeiting/Forgery		6		N/A
Destruction/Damage/Vandalism		2		N/A
Drug/Narcotic Violations		0		N/A
False Pretenses/Swindle/Confide	_	1		N/A
Forcible Fondling		' 4		N/A
Forcible Rape		† 1		N/A
Impersonation		3		N/A
Incest		, 1		N/A
Intimidation		ı 2		N/A
Kidnaping/Abduction		1		N/A
Motor Vehicle Theft		-		N/A
Robbery		4		_
Shoplifting		2		N/A
Simple Assault		8		N/A
Stolen Property Offenses		4		N/A
Theft From Building		2		N/A
Theft From Motor Vehicle		3		N/A
Theft of Motor Vehicle Parts/Acc		9		N/A
Weapon Law Violations	·	4		N/A
Wire Fraud		1		N/A
Wile Fladd	2	2		N/A
DANVILLE SP	Index Offense Co 271	<u>ount</u>	Crime Rate	<u>Population</u>
DNR - 5 - Boone				
Offense	Offe	nse	Crime Rate (pe	er 1,000 persons)
Weapon Law Violations		7	<u></u>	N/A
	•			N/A
DNR - 5 - Boone	Index Offense Co 0	<u>ount</u>	Crime Rate	<u>Population</u>
FIRE MARSHAL - Boone	е			
Offense	Offe	nse	Crime Rate (pe	er 1,000 persons)
Arson	1	3		N/A
	Index Offense Co	nun#	Crime Rate	<u>Population</u>
FIRE MARSHAL - Boone	0	<u>Juiit</u>	Offine Nate	<u>i Opulation</u>

#### **Madison PD**

Offense	Offense	Crime Rate (pe	er 1,000 persons)
All Other Larceny	1	0.:	37
Burglary/Breaking & Entering	1	0.:	37
False Pretenses/Swindle/Confidence Game	3	1.1	12
Motor Vehicle Theft	2	0.	75
Simple Assault	5	1.8	87
Statutory Rape	1	0.3	37
Theft From Building	1	0.3	37
Theft of Motor Vehicle Parts/Accessories	1	0.3	37
Index Offe	nse Count	Crime Rate	<b>Population</b>

2.24

2,678

#### Whitesville SP

**Madison PD** 

Willesville of			
Offense	Offense	Crime Rate (p	er 1,000 persons)
Aggravated Assault	11		N/A
All Other Larceny	44		N/A
Arson	3		N/A
Burglary/Breaking & Entering	29		N/A
Counterfeiting/Forgery	6		N/A
Credit Card/Automatic Teller Fraud	3		N/A
<b>Destruction/Damage/Vandalism of Property</b>	43		N/A
Drug Equipment Violations	5		N/A
Drug/Narcotic Violations	45		N/A
False Pretenses/Swindle/Confidence Game	4		N/A
Forcible Fondling	1		N/A
Impersonation	2		N/A
Intimidation	10		N/A
Motor Vehicle Theft	5		N/A
Pocket-picking	1		N/A
Purse-snatching	1		N/A
Robbery	1		N/A
Shoplifting	3		N/A
Simple Assault	34		N/A
Stolen Property Offenses	2		N/A
Theft From Building	3		N/A
Theft From Motor Vehicle	7		N/A
Theft of Motor Vehicle Parts/Accessories	15		N/A
Weapon Law Violations	7		N/A
	ense Count 20	Crime Rate	<u>Population</u>
	dex Offense	Crime Rate	<b>Population</b>
Boone	490	19.93	24,590

### **Braxton**

#### **Braxton Co SO**

Offense		Offense	Crime Rate (pe	er 1,000 persons)
Aggravated Assault		14	1.	12
All Other Larceny		37	2.9	97
Arson		3	0.2	24
Burglary/Breaking & Entering		22	1.	76
Counterfeiting/Forgery		6	0.4	48
Destruction/Damage/Vandalism of	f Property	49	3.9	93
Drug Equipment Violations		3	0.2	24
Drug/Narcotic Violations		11	0.8	88
False Pretenses/Swindle/Confide	nce Game	4	0.3	32
Forcible Rape		2	0.	16
Forcible Sodomy		1	0.0	08
Impersonation		1	0.0	08
Incest		1	0.0	08
Intimidation		5	0.4	40
Motor Vehicle Theft		5	0.4	40
Robbery		1	0.0	08
Sexual Assault With An Object		2	0.	16
Simple Assault		27	2.	17
Statutory Rape		3	0.2	24
Theft From Motor Vehicle		5	0.4	40
Weapon Law Violations		2	0.	16
	Inday Offai	nea Count	Crime Rate	Population
Braxton Co SO	Index Offer 86		Crime Rate 6.90	Population 12,466
DNR - 3 - Braxton			6.90	12,466
DNR - 3 - Braxton Offense	86	Offense	6.90	12,466 er 1,000 persons)
DNR - 3 - Braxton Offense Destruction/Damage/Vandalism of	86	Offense 1	6.90	12,466 er 1,000 persons) N/A
DNR - 3 - Braxton Offense	86	Offense	6.90	12,466 er 1,000 persons)
DNR - 3 - Braxton Offense Destruction/Damage/Vandalism of Weapon Law Violations	86	Offense 1 1	6.90	12,466 er 1,000 persons) N/A
DNR - 3 - Braxton Offense Destruction/Damage/Vandalism of	86 f Property	Offense 1 1	6.90 Crime Rate (pe	12,466 er 1,000 persons) N/A N/A
DNR - 3 - Braxton Offense Destruction/Damage/Vandalism of Weapon Law Violations	f Property  Index Offer 0	Offense 1 1	6.90 Crime Rate (pe	12,466 er 1,000 persons) N/A N/A
DNR - 3 - Braxton Offense Destruction/Damage/Vandalism of Weapon Law Violations  DNR - 3 - Braxton	f Property  Index Offer 0	Offense 1 1	6.90  Crime Rate (pe	12,466 er 1,000 persons) N/A N/A
DNR - 3 - Braxton Offense Destruction/Damage/Vandalism of Weapon Law Violations  DNR - 3 - Braxton FIRE MARSHAL - Braxton	f Property  Index Offer 0	Offense 1 1 nse Count	6.90  Crime Rate (pe	12,466 er 1,000 persons) N/A N/A Population
DNR - 3 - Braxton Offense Destruction/Damage/Vandalism of Weapon Law Violations  DNR - 3 - Braxton FIRE MARSHAL - Braxton Offense	f Property Index Offer 0	Offense  1 1 nse Count  Offense 5	6.90  Crime Rate (per Crime Rate)  Crime Rate (per Crime Rate)	12,466 er 1,000 persons) N/A N/A Population er 1,000 persons) N/A
DNR - 3 - Braxton Offense Destruction/Damage/Vandalism of Weapon Law Violations  DNR - 3 - Braxton FIRE MARSHAL - Braxton Offense Arson	f Property  Index Offer 0  Index Offer Index Offer	Offense  1 1 nse Count  Offense 5	6.90  Crime Rate (pe	12,466 er 1,000 persons) N/A N/A Population er 1,000 persons)
DNR - 3 - Braxton Offense Destruction/Damage/Vandalism of Weapon Law Violations  DNR - 3 - Braxton FIRE MARSHAL - Braxton Offense Arson  FIRE MARSHAL - Braxton	f Property Index Offer 0	Offense  1 1 nse Count  Offense 5	6.90  Crime Rate (per Crime Rate)  Crime Rate (per Crime Rate)	12,466 er 1,000 persons) N/A N/A Population er 1,000 persons) N/A
DNR - 3 - Braxton Offense Destruction/Damage/Vandalism of Weapon Law Violations  DNR - 3 - Braxton FIRE MARSHAL - Braxton Offense Arson  FIRE MARSHAL - Braxton Sutton SP	f Property  Index Offer 0  Index Offer Index Offer	Offense  1 1 nse Count  Offense 5 nse Count	Crime Rate (po	12,466 er 1,000 persons) N/A N/A Population er 1,000 persons) N/A Population
DNR - 3 - Braxton Offense Destruction/Damage/Vandalism of Weapon Law Violations  DNR - 3 - Braxton FIRE MARSHAL - Braxton Offense Arson  FIRE MARSHAL - Braxton Sutton SP Offense	f Property  Index Offer 0  Index Offer Index Offer	Offense  1 1 nse Count  Offense 5	Crime Rate (po	12,466 er 1,000 persons) N/A N/A Population er 1,000 persons) N/A
DNR - 3 - Braxton Offense Destruction/Damage/Vandalism of Weapon Law Violations  DNR - 3 - Braxton FIRE MARSHAL - Braxton Offense Arson  FIRE MARSHAL - Braxton Sutton SP Offense Aggravated Assault	f Property  Index Offer 0  Index Offer Index Offer	Offense  1 1 nse Count  Offense 5 nse Count	Crime Rate (po	12,466 er 1,000 persons) N/A N/A Population er 1,000 persons) N/A Population
DNR - 3 - Braxton Offense Destruction/Damage/Vandalism of Weapon Law Violations  DNR - 3 - Braxton FIRE MARSHAL - Braxton Offense Arson  FIRE MARSHAL - Braxton Sutton SP Offense Aggravated Assault All Other Larceny	f Property Index Offer 0  Index Offer Index Offer	Offense  1 1 nse Count  Offense 5 nse Count	Crime Rate (po	12,466 er 1,000 persons) N/A N/A Population er 1,000 persons) N/A Population
DNR - 3 - Braxton Offense Destruction/Damage/Vandalism of Weapon Law Violations  DNR - 3 - Braxton FIRE MARSHAL - Braxton Offense Arson  FIRE MARSHAL - Braxton Sutton SP Offense Aggravated Assault All Other Larceny Arson	f Property Index Offer 0  Index Offer Index Offer	Offense  1 1 nse Count  Offense 5 nse Count  Offense 5	Crime Rate (po	12,466 er 1,000 persons) N/A N/A Population er 1,000 persons) N/A Population er 1,000 persons) N/A N/A
DNR - 3 - Braxton Offense Destruction/Damage/Vandalism of Weapon Law Violations  DNR - 3 - Braxton FIRE MARSHAL - Braxton Offense Arson  FIRE MARSHAL - Braxton Sutton SP Offense Aggravated Assault All Other Larceny Arson Burglary/Breaking & Entering	f Property Index Offer 0  Index Offer Index Offer	Offense  1 1 nse Count  Offense 5 nse Count  Offense 5 27	Crime Rate (po	er 1,000 persons) N/A N/A Population  er 1,000 persons) N/A Population  er 1,000 persons) N/A N/A N/A
DNR - 3 - Braxton Offense Destruction/Damage/Vandalism of Weapon Law Violations  DNR - 3 - Braxton FIRE MARSHAL - Braxton Offense Arson  FIRE MARSHAL - Braxton Sutton SP Offense Aggravated Assault All Other Larceny Arson	f Property  Index Offer 0  Index Offer 0	Offense  1 1 nse Count  Offense 5 nse Count  Offense 5 27 1	Crime Rate (po	er 1,000 persons)  N/A  N/A  Population  er 1,000 persons)  N/A  Population  er 1,000 persons)  N/A  N/A  N/A  N/A  N/A

Destruction/Damage/Vandalism of Property	60	N/A
Drug/Narcotic Violations	37	N/A
False Pretenses/Swindle/Confidence Game	3	N/A
Forcible Fondling	3	N/A
Forcible Rape	1	N/A
Impersonation	1	N/A
Incest	1	N/A
Intimidation	3	N/A
Kidnaping/Abduction	1	N/A
Motor Vehicle Theft	11	N/A
Pocket-picking	1	N/A
Sexual Assault With An Object	1	N/A
Shoplifting	4	N/A
Simple Assault	27	N/A
Statutory Rape	1	N/A
Stolen Property Offenses	2	N/A
Theft From Building	24	N/A
Theft From Coin Operated Machine or Device	1	N/A
Theft From Motor Vehicle	27	N/A
Theft of Motor Vehicle Parts/Accessories	3	N/A
Weapon Law Violations	2	N/A

Sutton SP Index Offense Count Crime Rate Population

126

Braxton Index Offense Crime Rate Population 212 17.01 12,466

### **Brooke**

### **Bethany PD**

OffenseOffenseCrime Rate (per 1,000 persons)Theft From Motor Vehicle11.02

Bethany PD Index Offense Count Crime Rate Population 1 1.02 980

#### **Brooke Co SO**

Offense	Offense	Crime Rate (per 1,000 persons)
Aggravated Assault	3	0.21
All Other Larceny	30	2.10
Arson	1	0.07
Burglary/Breaking & Entering	17	1.19
Counterfeiting/Forgery	14	0.98
Credit Card/Automatic Teller Fraud	1	0.07
Destruction/Damage/Vandalism of Property	33	2.30
Drug/Narcotic Violations	26	1.82
False Pretenses/Swindle/Confidence Game	5	0.35
Forcible Fondling	2	0.14

Forcible Rape		2	0.	14
Intimidation		2	0.′	14
Motor Vehicle Theft		4	0.2	28
Simple Assault		55	3.8	34
Statutory Rape		1	0.0	07
Stolen Property Offenses		1	0.0	07
Theft From Building		2	0.	14
Theft From Coin Operated Mach	ine or Devic€	1	0.0	07
Theft From Motor Vehicle		8	0.56	
Weapon Law Violations		1	0.07	
Wire Fraud		1	0.0	07
	Indox Offer	aa Caumt	Crima Bata	Denulation
Brooke Co SO	Index Offen 67	ise Count	Crime Rate 4.68	Population 14,318
	•			,
DNR - 1 - Brooke		011	Ontre - Data (c.	
Offense		Offense	Crime Rate (pe	er 1,000 persons)
Drug/Narcotic Violations		2		N/A
Weapon Law Violations		5		N/A
	Index Offen	se Count	Crime Rate	<b>Population</b>
DNR - 1 - Brooke	0		· · · · · · · · · · · · · · · · · · ·	
FIRE MARSHAL - Brook	ke			
Offense		Offense	Crime Rate (pe	er 1,000 persons)
Arson	•	1		N/A
	l	0	Onima Data	
FIRE MARSHAL - Brooke	Index Offer 0	ise Count	Crime Rate	<u>Population</u>
	•			
Follansbee PD				
Offense		Offense	-	er 1,000 persons)
Aggravated Assault		2	0.0	
All Other Larceny		3	1.0	
Arson		3	1.0	
Burglary/Breaking & Entering		15	5.00	
Counterfeiting/Forgery	of Duomouty	1	0.33	
Destruction/Damage/Vandalism False Pretenses/Swindle/Confident		19	6.3	
	ence Game	1	0.3	
Forcible Rape Intimidation		1	0.3	
Motor Vehicle Theft		2	0.0	
		5	1.0	
Robbery		1	0.3	
Shoplifting Simple Assault		1	0.3	
Stolen Property Offenses		27	9.0	
		3	1.00	
Theft From Building Theft From Motor Vehicle		1	0.3	
THEIL FIOH WOLDE VEHICLE		11	3.0	ō/
Follansbee PD	Index Offen 40	se Count	Crime Rate 13.33	Population 3,000

### Wellsburg PD

Offense	Offense	se Crime Rate (per 1,000 per	
All Other Larceny	4	1.	40
Destruction/Damage/Vandalism of Pr	operty <sub>4</sub>	1.	40
Purse-snatching	1	0.35	
Simple Assault	3	1.05	
Theft From Motor Vehicle	1	0.35	
Ind Wellsburg PD	ex Offense Count 6	Crime Rate 2.11	Population 2,848

### Wellsburg SP

Offense	Offense	Crime Rate (p	er 1,000 persons)
Aggravated Assault	3		N/A
All Other Larceny	6		N/A
Burglary/Breaking & Entering	4		N/A
Counterfeiting/Forgery	3		N/A
<b>Destruction/Damage/Vandalism of Property</b>	7		N/A
Drug/Narcotic Violations	8		N/A
False Pretenses/Swindle/Confidence Game	8		N/A
Forcible Fondling	1		N/A
Impersonation	2		N/A
Intimidation	6		N/A
Motor Vehicle Theft	2		N/A
Pornography/Obscene Material	1		N/A
Simple Assault	7		N/A
Theft From Coin Operated Machine or Device	1		N/A
Theft of Motor Vehicle Parts/Accessories	2		N/A
Weapon Law Violations	1		N/A
Wellsburg SP Index Offer		Crime Rate	<u>Population</u>
Wellsburg SP 18			

Index Offense Crime Rate **Population Brooke** 21,146 132 6.24

### **Cabell**

### **Barboursville PD**

Offense	Offense	Crime Rate (per 1,000 persons)		
Aggravated Assault	1	0.31		
All Other Larceny	43	13.46		
Arson	3	0.94		
Burglary/Breaking & Entering	23	7.20		
Counterfeiting/Forgery	5	1.56		
Credit Card/Automatic Teller Fraud	6	1.88		
Destruction/Damage/Vandalism of Property	80	25.04		
Drug Equipment Violations	1	0.31		

Drug/Narcotic Violations		27	8.4	15
Embezzlement		12	3.7	76
False Pretenses/Swindle/Confidence	ence Game	7	2.1	19
Intimidation		8	2.5	50
Motor Vehicle Theft		6	1.8	38
Robbery		2	0.6	33
Shoplifting	1	33	41.6	33
Simple Assault	;	50	15.65	
Stolen Property Offenses		1	0.31	
Theft From Building		3	0.9	94
Theft From Motor Vehicle	;	30	9.3	39
Theft of Motor Vehicle Parts/Acc	essories	30	9.3	39
Weapon Law Violations		2	0.6	33
	Index Offense C	Cunt	Crime Rate	Population Population
Barboursville PD	271	<u>Journ</u>	84.82	3,195
Cabell Co SO				ŕ
	044		Oriena Data (na	4 000
Offense	Offic	ense		er 1,000 persons)
Aggravated Assault		2	0.0	
All Other Larceny	4	44	10.0	
Arson		1	0.0	)2
Burglary/Breaking & Entering	1	84	4.17	
Counterfeiting/Forgery	_	9	0.20	
Credit Card/Automatic Teller Fra		9	0.20	
Destruction/Damage/Vandalism	of Property 4	19	9.4	19
Drug Equipment Violations		9	0.2	20
Drug/Narcotic Violations	•	48	1.0	9
Embezzlement		11	0.2	25
False Pretenses/Swindle/Confident	ence Game	20	0.4	<b>1</b> 5
Forcible Fondling		11	0.2	25
Forcible Rape		9	0.2	20
Impersonation		1	0.0	)2
Motor Vehicle Theft	(	63	1.4	13
Murder and Nonnegligent Mansla	aughter	1	0.0	)2
Robbery		16	0.3	36
Shoplifting	•	43	0.9	97
Simple Assault	1	32	2.9	9
Statutory Rape		3	0.0	
Theft From Building		3	0.07	
Theft From Coin Operated Machi	ne or Device	2	0.05	
Theft From Motor Vehicle		- 44	1.00	
Theft of Motor Vehicle Parts/Acc		7	0.1	
Cabell Co SO	Index Offense C	<u>ount</u>	Crime Rate 18.52	Population 44,166
Capell CO 30	818		10.32	44,100

DNR - 5 - Cabell
Offense

Crime Rate (per 1,000 persons)

Offense

Destruction/Damage/Vandalism of Propert	У 1		N/A
Drug/Narcotic Violations	 1	N/A	
Weapon Law Violations	2		N/A
		0: 5:	
DNR - 5 - Cabell	<u>fense Count</u> 0	Crime Rate	<u>Population</u>
FIRE MARSHAL - Cabell			
Offense	Offense	Crime Rate (pe	er 1,000 persons)
Arson	8		N/A
Weapon Law Violations	1		N/A
Indox Of	famos Carret	Crimo Boto	Denulation
FIRE MARSHAL - Cabell	fense Count 0	Crime Rate	<u>Population</u>
Huntington PD			
Offense	Offense	Crime Rate (pe	er 1,000 persons)
Aggravated Assault	106	2.1	13
All Other Larceny	1,281	25.7	79
Arson	15	0.3	30
Assisting or Promoting Prostitution	4	0.0	)8
Burglary/Breaking & Entering	868	17.4	18
Counterfeiting/Forgery	225	4.5	53
Destruction/Damage/Vandalism of Propert	У 1,143	23.0	)1
Drug Equipment Violations	78	1.5	57
Drug/Narcotic Violations	336	6.7	76
Embezzlement	22	0.4	14
False Pretenses/Swindle/Confidence Game	e 130	2.6	52
Forcible Fondling	19	0.3	38
Forcible Rape	56	1.1	13
Forcible Sodomy	1	0.0	
Impersonation	2	0.0	
Incest	5	0.1	
Intimidation	5	0.1	
Kidnaping/Abduction	9	0.1	
Motor Vehicle Theft	288	5.8	
Murder and Nonnegligent Manslaughter	4	0.0	
Pocket-picking	2	0.0	
Pornography/Obscene Material	1	0.0	
Prostitution	45	0.9	
Purse-snatching	1	0.0	
Robbery	130	2.6	
Sexual Assault With An Object	11	0.2	
Shoplifting	146	2.9	
Simple Assault	995	20.0	
Statutory Rape	3	0.0	
Stolen Property Offenses	2	0.0	
Theft From Building	9	0.1	
Theft From Motor Vehicle	920	18.5	
	020	10.0	· <b>-</b>

Theft of Motor Vehicle Parts/Accessories	6	0.1	2
Weapon Law Violations	15	0.3	
Welfare Fraud	1	0.0	
Wire Fraud	1	0.0	
Huntington PD Index Offe 3,8	ense Count 17	<u>Crime Rate</u> 76.85	Population 49,670
			,
Huntington SP Offense	Offense	Crime Rate (ne	er 1,000 persons)
Aggravated Assault	12	Orime reace (pe	N/A
All Other Larceny			-
Assisting or Promoting Prostitution	164		N/A
Burglary/Breaking & Entering	1		N/A
Counterfeiting/Forgery	82		N/A
Credit Card/Automatic Teller Fraud	51		N/A
Destruction/Damage/Vandalism of Property	17		N/A
	134		N/A
Drug/Narcotic Violations Embezzlement	160		N/A
	7		N/A
False Pretenses/Swindle/Confidence Game	60		N/A
Forcible Fondling	2		N/A
Forcible Rape	1		N/A
Forcible Sodomy	3		N/A
Impersonation	11		N/A
Intimidation	25		N/A
Kidnaping/Abduction	2		N/A
Motor Vehicle Theft	38		N/A
Murder and Nonnegligent Manslaughter	1		N/A
Pocket-picking	1		N/A
Pornography/Obscene Material	1		N/A
Purse-snatching	13		N/A
Robbery	3		N/A
Sexual Assault With An Object	5		N/A
Shoplifting	156		N/A
Simple Assault	161		N/A
Stolen Property Offenses	17		N/A
Theft From Building	4		N/A
Theft From Coin Operated Machine or Device	-		N/A
Theft From Motor Vehicle	45		N/A
Theft of Motor Vehicle Parts/Accessories	45 105		N/A
Weapon Law Violations			
·	12		N/A
	ense Count	Crime Rate	<u>Population</u>
Huntington SP 62	2.7		
Marshall Univ Police			
Offense	Offense	Crime Rate (pe	er 1,000 persons)

**Aggravated Assault** 

**All Other Larceny** 

## 32

N/A

N/A

2

8

Arson	2		N/A
Burglary/Breaking & Entering	10		N/A
Counterfeiting/Forgery	1		N/A
Credit Card/Automatic Teller Fraud	2		N/A
Destruction/Damage/Vandalism of Property	47		N/A
Drug Equipment Violations	1		N/A
Drug/Narcotic Violations	43		N/A
Embezzlement	1		N/A
False Pretenses/Swindle/Confidence Game	2		N/A
Forcible Fondling	1		N/A
Intimidation	14		N/A
Motor Vehicle Theft	2		N/A
Robbery	2		N/A
Shoplifting	2		N/A
Simple Assault	11		N/A
Stolen Property Offenses	2		N/A
Theft From Building	60		N/A
Theft From Coin Operated Machine or Devic			N/A
Theft From Motor Vehicle	27		N/A
Theft of Motor Vehicle Parts/Accessories	1		N/A
Weapon Law Violations	3		N/A
Marshall Univ Police 11	ense Count 5	Crime Rate	<u>Population</u>
Milton PD			
Offense	Offense	Crime Rate (pe	er 1,000 persons)
Aggravated Assault	4	1.3	76
All Other Larceny	10	4.3	39
Burglary/Breaking & Entering	14	6.	14
Counterfeiting/Forgery	3	1.3	32
Destruction/Damage/Vandalism of Property	9	3.9	95
Drug Equipment Violations	1	0.4	14
Drug/Narcotic Violations	1	0.4	14
Intimidation	2	0.8	38
Motor Vehicle Theft	3	1.3	32
Shoplifting	3	1.3	32
Simple Assault	18	7.9	90
Theft From Building	6	2.0	63
Theft From Coin Operated Machine or Devic	€ 4	1.3	76
Theft From Motor Vehicle	10	4.3	39
Index Offe	nco Count	Crime Rate	<u>Population</u>
Milton PD 54	ense Count 4	23.69	2,279
tf Huntington Drug & Vio Crime			,
	<del>)</del>		
Offense	Offense	Crime Rate (po	er 1,000 persons)
Offense Drug Equipment Violations		Crime Rate (po	er 1,000 persons) N/A

**Drug/Narcotic Violations** 

19

N/A

1

N/A

tf Huntington Drug & Vio Crime

**Index Offense Count** 

**Crime Rate** 

**Population** 

**CABELL** 

**Index Offense** 5,702

Crime Rate 57.42

**Population** 99,310

## **Calhoun**

#### **Grantsville SP**

Offense	Offense	Crime Rate (p	er 1,000 persons)
Aggravated Assault	1		N/A
All Other Larceny	12		N/A
Arson	1		N/A
Burglary/Breaking & Entering	18		N/A
Counterfeiting/Forgery	3		N/A
Destruction/Damage/Vandalism of Property	24		N/A
Drug/Narcotic Violations	7		N/A
False Pretenses/Swindle/Confidence Game	8		N/A
Motor Vehicle Theft	12		N/A
Shoplifting	5		N/A
Simple Assault	14		N/A
Stolen Property Offenses	1		N/A
Theft From Building	1		N/A
Theft From Coin Operated Machine or Device	1		N/A
Theft From Motor Vehicle	6		N/A
Theft of Motor Vehicle Parts/Accessories	4		N/A
Weapon Law Violations	2		N/A
Inday Offar	aca Caunt	Crimo Bato	Population

**Index Offense Count Grantsville SP** 

Crime Rate

**Population** 

Index Offense

**Crime Rate** 

**Population** 

Calhoun

60

# Clay

## Clay Co SO

Offense	Offense	Crime Rate (per 1,000 persons)
Aggravated Assault	2	0.19
Drug/Narcotic Violations	2	0.19
Forcible Fondling	1	0.10

Clay Co SO

**Index Offense Count** 

**Crime Rate** 0.19

**Population** 10,381

**Clay SP** 

Offense Crime Rate (per 1,000 persons) Offense **Aggravated Assault** 20

N/A

All Other Larceny	24		N/A
Arson	3		N/A
Burglary/Breaking & Entering	52		N/A
Counterfeiting/Forgery	9		N/A
Destruction/Damage/Vandalism of	of Property 42		N/A
Drug/Narcotic Violations	45		N/A
False Pretenses/Swindle/Confide	ence Game 2		N/A
Forcible Fondling	1		N/A
Intimidation	4		N/A
Motor Vehicle Theft	15		N/A
Murder and Nonnegligent Mansla	aughter 1		N/A
Sexual Assault With An Object	2		N/A
Shoplifting	2		N/A
Simple Assault	28		N/A
Theft From Building	1		N/A
Theft From Motor Vehicle	16		N/A
Theft of Motor Vehicle Parts/Acce	essories 8		N/A
Weapon Law Violations	3		N/A
Clay SP	Index Offense Count 139	Crime Rate	<u>Population</u>
DNR - 3 - Clay			
Offense	Offense	Crime Rate (p	er 1,000 persons)
Drug/Narcotic Violations	1		N/A
DNR - 3 - Clay	Index Offense Count 0	Crime Rate	<u>Population</u>
FIRE MARSHAL - Clay			
Offense	Offense	Crime Rate (p	er 1,000 persons)

าร) Arson N/A 5

Index Offense Count 0 **Crime Rate Population** 

FIRE MARSHAL - Clay

**Population** Index Offense **Crime Rate** Clay 10,381 141 13.58

# **Doddridge**

# **West Union PD**

Offense	Offense	Crime Rate (per 1,000 persons)
Aggravated Assault	2	2.47
All Other Larceny	2	2.47
Burglary/Breaking & Entering	4	4.94
Destruction/Damage/Vandalism of Property	1	1.24
Embezzlement	1	1.24
Intimidation	1	1.24
Simple Assault	6	7.42

Stolen Property Offenses		1	1.2	24	
Theft From Motor Vehicle		1	1.3		
		-			
West Union PD	Index Offense 9	<u> Count</u>	Crime Rate 11.12	Population 809	
	J		2	333	
West Union SP	_				
Offense	_0	ffense	Crime Rate (pe	er 1,000 persons)	<u>-</u>
Aggravated Assault		4		N/A	
All Other Larceny		8		N/A	
Burglary/Breaking & Entering		8		N/A	
Counterfeiting/Forgery		2		N/A	
Destruction/Damage/Vandalism of	Property	9		N/A	
Drug Equipment Violations		1		N/A	
Drug/Narcotic Violations		16		N/A	
False Pretenses/Swindle/Confider	ice Game	1		N/A	
Forcible Rape		1		N/A	
Incest		1		N/A	
Intimidation		1		N/A	
Motor Vehicle Theft		4		N/A	
Robbery		1		N/A	
Simple Assault		17		N/A	
Statutory Rape		1		N/A	
Theft From Motor Vehicle		4		N/A	
Weapon Law Violations		2		N/A	
		2		N/A	
	Index Offense	<u>Count</u>	Crime Rate	<b>Population</b>	
West Union SP	30				
D a al almi al aca	<u>Index</u>	Offense	Crime Rate	<b>Population</b>	
Doddridge		39	48.21	809	
<b>-</b>					
Fayette					
Ansted PD					
Offense	O	ffense	Crime Rate (p	er 1,000 persons)	
All Other Larceny		3			-
Burglary/Breaking & Entering		1	0.0		
Destruction/Damage/Vandalism of	Property	4	2.		
Shoplifting		2		25	
Simple Assault		2		25 25	
•			1		
	Index Offense	<u>Count</u>	Crime Rate	<u>Population</u>	
Ansted PD	6		3.76	1,594	

**Crime Rate** 

Offense

Index Offense Count
1

Crime Rate (per 1,000 persons)

N/A

**Population** 

DNR - 4 - Fayette

All Other Larceny

DNR - 4 - Fayette

Offense

# **Fayette Co SO**

Offense	Offense	Crime Rate (per 1,000 persons)
Aggravated Assault	41	1.31
All Other Larceny	150	4.80
Arson	7	0.22
Burglary/Breaking & Entering	135	4.32
Counterfeiting/Forgery	13	0.42
Credit Card/Automatic Teller Fraud	1	0.03
Destruction/Damage/Vandalism of Property	162	5.18
Drug/Narcotic Violations	5	0.16
Embezzlement	1	0.03
False Pretenses/Swindle/Confidence Game	18	0.58
Forcible Fondling	7	0.22
Forcible Rape	5	0.16
Forcible Sodomy	1	0.03
Impersonation	2	0.06
Intimidation	17	0.54
Kidnaping/Abduction	2	0.06
Motor Vehicle Theft	27	0.86
Purse-snatching	1	0.03
Robbery	5	0.16
Shoplifting	1	0.03
Simple Assault	157	5.02
Statutory Rape	1	0.03
Stolen Property Offenses	4	0.13
Theft From Building	1	0.03
Theft From Coin Operated Machine or Device	e 2	0.06
Theft From Motor Vehicle	20	0.64
Theft of Motor Vehicle Parts/Accessories	7	0.22
Weapon Law Violations	4	0.13
Indox Offo	nco Count	Crimo Bata Population

Fayette Co SO Index Offense Count 2 Crime Rate 2 Population 395 12.64 231,253

# **Fayetteville PD**

Offense	Offense	Crime Rate (per 1,000 persons)
All Other Larceny	12	4.42
Burglary/Breaking & Entering	4	1.47
Counterfeiting/Forgery	2	0.74
Destruction/Damage/Vandalism of Property	9	3.32
False Pretenses/Swindle/Confidence Game	1	0.37
Motor Vehicle Theft	3	1.11
Simple Assault	1	0.37
Theft From Building	6	2.21
Theft From Coin Operated Machine or Device	1	0.37
Theft From Motor Vehicle	1	0.37
Theft of Motor Vehicle Parts/Accessories	2	0.74

Fayetteville PD	Index Offer 29		<u>Crime Rate</u> 10.69	Population 2,713
FIRE MARSHAL - Fayet	te			
Offense		Offense	Crime Rate (pe	er 1,000 persons)
Arson		6		N/A
	Index Offer	nse Count	Crime Rate	<u>Population</u>
FIRE MARSHAL - Fayette	0	iise Count	Crime Rate	<u>i opulation</u>
Gauley Bridge PD				
Offense		Offense	Crime Rate (pe	er 1,000 persons)
Burglary/Breaking & Entering		2	2.7	
Destruction/Damage/Vandalism of	of Property	5	6.9	
Intimidation		_		-
Simple Assault		1	1.3	
Theft From Building		3	4.1	-
ment i fom Bananig		4	5.9	04
	Index Offer	nse Count	Crime Rate	<b>Population</b>
Gauley Bridge PD	6		8.31	722
Gauley Bridge SP				
Offense		Offense	Crime Rate (pe	er 1,000 persons)
All Other Larceny		11		N/A
Arson		1		N/A
Burglary/Breaking & Entering		9		N/A
Counterfeiting/Forgery		3		N/A
Destruction/Damage/Vandalism of	of Property	12		N/A
Drug/Narcotic Violations		5		N/A
Embezzlement		1		N/A
False Pretenses/Swindle/Confide	nce Game	1		N/A
Intimidation		4		N/A
Motor Vehicle Theft		7		N/A
Murder and Nonnegligent Mansla	ughter	1		N/A
Purse-snatching	_	1		N/A
Shoplifting		1		N/A
Simple Assault		15		N/A
Theft From Building		3		N/A
Theft From Motor Vehicle		5		N/A
Theft of Motor Vehicle Parts/Acce	essories	4		N/A
Weapon Law Violations		1		N/A
Troupon Lan Troumono		·		N/A
Gauley Bridge SP	Index Offer 42		Crime Rate	<u>Population</u>
Montgomery PD				
Offense		Offense	Crime Rate (pe	er 1,000 persons)
Aggravated Assault		2	1.0	
All Other Larceny		_ 16	8.0	
Burglary/Breaking & Entering		9	4.5	
_		=	•••	

Destruction/Damage/Vandalism of Property	35	17.62
Drug/Narcotic Violations	1	0.50
Intimidation	5	2.52
Motor Vehicle Theft	2	1.01
Robbery	1	0.50
Shoplifting	3	1.51
Simple Assault	13	6.55
Theft From Building	3	1.51
Theft From Coin Operated Machine or Device	9	4.53
Theft From Motor Vehicle	16	8.06
Weapon Law Violations	1	0.50

Index Offense CountCrime RatePopulationMontgomery PD6130.721,986

#### Oak Hill SP

Offense	Offense	Crime Rate (per 1,000 persons)
Aggravated Assault	4	N/A
All Other Larceny	14	N/A
Arson	2	N/A
Burglary/Breaking & Entering	31	N/A
Counterfeiting/Forgery	7	N/A
Destruction/Damage/Vandalism of Property	40	N/A
Drug/Narcotic Violations	25	N/A
Embezzlement	2	N/A
False Pretenses/Swindle/Confidence Game	3	N/A
Forcible Fondling	2	N/A
Intimidation	2	N/A
Motor Vehicle Theft	9	N/A
Robbery	1	N/A
Simple Assault	27	N/A
Stolen Property Offenses	2	N/A
Theft From Building	4	N/A
Theft From Coin Operated Machine or Device	1	N/A
Theft From Motor Vehicle	53	N/A
Theft of Motor Vehicle Parts/Accessories	1	N/A
Weapon Law Violations	1	N/A

## **Smithers PD**

Offense	Offense	Crime Rate (per 1,000 persons)
Aggravated Assault	2	2.30
All Other Larceny	3	3.44
Burglary/Breaking & Entering	10	11.48
Counterfeiting/Forgery	1	1.15
Destruction/Damage/Vandalism of Property	27	31.00
Drug/Narcotic Violations	1	1.15

Forcible Fondling	1	1.15
Intimidation	5	5.74
Purse-snatching	1	1.15
Robbery	2	2.30
Shoplifting	5	5.74
Simple Assault	12	13.78
Theft From Building	7	8.04
Theft From Coin Operated Machine or Device $ \\$	3	3.44
Theft From Motor Vehicle	4	4.59

Index Offense CountCrime RatePopulationSmithers PD3742.48871

## **Turnpike - Fayette**

Offense	Offense	Crime Rate (per 1,000 persons)
All Other Larceny	1	N/A
Destruction/Damage/Vandalism of Property	2	N/A
Drug/Narcotic Violations	6	N/A

Turnpike - Fayette Index Offense Count Crime Rate Population

## **WVU Tech-Security**

Offense	Offense	Crime Rate (p	er 1,000 persons)
Aggravated Assault	2		N/A
Burglary/Breaking & Entering	3		N/A
<b>Destruction/Damage/Vandalism of Property</b>	3		N/A
Drug/Narcotic Violations	5		N/A
Simple Assault	4		N/A
Theft From Building	8		N/A
Theft From Motor Vehicle	4		N/A
	•	Out	Daniel d'au

WVU Tech-Security 17 <u>Crime Rate Population</u>

Fayette Index Offense Crime Rate Population 713 18.22 39,139

# **Gilmer**

## Gilmer Co SO

Offense	Offense	Crime Rate (per 1,000 persons)
Aggravated Assault	1	0.18
All Other Larceny	17	3.06
Arson	2	0.36
Burglary/Breaking & Entering	25	4.50
Counterfeiting/Forgery	1	0.18
Destruction/Damage/Vandalism of Property	33	5.94
False Pretenses/Swindle/Confidence Game	1	0.18
Forcible Rape	1	0.18

Intimidation	4	0.72
Motor Vehicle Theft	3	0.54
Robbery	1	0.18
Simple Assault	11	1.98
Theft From Building	2	0.36
Theft From Motor Vehicle	3	0.54
Theft of Motor Vehicle Parts/Accessories	1	0.18
Weapon Law Violations	2	0.36

#### **Glenville PD**

Offense	Offense	Crime Rate (per 1,000 persons)
Aggravated Assault	1	0.66
All Other Larceny	7	4.65
Burglary/Breaking & Entering	10	6.64
Counterfeiting/Forgery	1	0.66
Destruction/Damage/Vandalism of Property	3	1.99
Motor Vehicle Theft	3	1.99
Shoplifting	1	0.66
Simple Assault	5	3.32
Theft From Building	4	2.66
Theft From Motor Vehicle	3	1.99
Theft of Motor Vehicle Parts/Accessories	1	0.66

Glenville PD Index Offense Count Crime Rate Population 19.93 1,505

## **Glenville SP**

Offense	Offense	Crime Rate (per 1,000 persons)
Aggravated Assault	2	N/A
All Other Larceny	13	N/A
Burglary/Breaking & Entering	6	N/A
Counterfeiting/Forgery	1	N/A
Destruction/Damage/Vandalism of Property	9	N/A
Drug/Narcotic Violations	12	N/A
False Pretenses/Swindle/Confidence Game	1	N/A
Forcible Fondling	2	N/A
Intimidation	3	N/A
Motor Vehicle Theft	2	N/A
Purse-snatching	1	N/A
Robbery	1	N/A
Simple Assault	6	N/A
Theft From Building	1	N/A
Theft From Motor Vehicle	2	N/A
Theft of Motor Vehicle Parts/Accessories	5	N/A
Weapon Law Violations	2	N/A

Glenville SP	Index Offen	se Count	Crime Rate	<u>Population</u>
Glenville State College				
Offense		Offense	Crime Rate (pe	er 1,000 persons)
All Other Larceny	<del>-</del>	1		N/A
Burglary/Breaking & Entering		6		N/A
Drug/Narcotic Violations		4		N/A
Simple Assault		3		N/A
Weapon Law Violations		1		N/A
	Index Offen	se Count	Crime Rate	<u>Population</u>
Glenville State College	7			
Gilmer	<u>Inde</u>	ex Offense	Crime Rate	<u>Population</u>
Gillilei		124	17.57	7,056
Grant				
DNR - 2 - Grant				
Offense	<u>-</u>	Offense	Crime Rate (pe	er 1,000 persons)
Drug/Narcotic Violations		1		N/A
	Index Offen	se Count	Crime Rate	Population Population
DNR - 2 - Grant	0			
FIRE MARSHAL - GRAN	<b>J</b> I			
FIRE MARSHAL - GRAN Offense	N I	Offense	Crime Rate (pe	er 1,000 persons)
	-		Crime Rate (po	er 1,000 persons) N/A
Offense	_	2		N/A
Offense Arson	Index Offen	2	Crime Rate (po	
Offense Arson FIRE MARSHAL - GRANT	_	2		N/A
Offense Arson  FIRE MARSHAL - GRANT  Grant Co SO	Index Offen	2 se Count	Crime Rate	N/A Population
Offense Arson  FIRE MARSHAL - GRANT  Grant Co SO  Offense	Index Offen	2	Crime Rate	N/A
Offense Arson  FIRE MARSHAL - GRANT  Grant Co SO  Offense  Aggravated Assault	Index Offen	2 se Count Offense 4	Crime Rate  Crime Rate (po	N/A  Population er 1,000 persons)
Offense Arson  FIRE MARSHAL - GRANT  Grant Co SO  Offense  Aggravated Assault  All Other Larceny	Index Offen	2 se Count Offense 4 13	Crime Rate Crime Rate (pe	N/A  Population er 1,000 persons)
Offense Arson  FIRE MARSHAL - GRANT  Grant Co SO  Offense  Aggravated Assault  All Other Larceny  Burglary/Breaking & Entering	Index Offen	2 se Count Offense 4	Crime Rate  Crime Rate (po	N/A Population er 1,000 persons) 47
Offense Arson  FIRE MARSHAL - GRANT  Grant Co SO  Offense  Aggravated Assault All Other Larceny Burglary/Breaking & Entering Destruction/Damage/Vandalism	Index Offen	2 se Count Offense 4 13	Crime Rate (po	N/A Population er 1,000 persons) 47 51 45
Offense Arson  FIRE MARSHAL - GRANT  Grant Co SO  Offense  Aggravated Assault  All Other Larceny  Burglary/Breaking & Entering  Destruction/Damage/Vandalism of Drug/Narcotic Violations	Index Offen	2 se Count  Offense 4 13 21	Crime Rate (po	N/A  Population  er 1,000 persons)  47  51  45  49
Offense Arson  FIRE MARSHAL - GRANT  Grant Co SO  Offense  Aggravated Assault All Other Larceny Burglary/Breaking & Entering Destruction/Damage/Vandalism of Drug/Narcotic Violations Forcible Fondling	Index Offen	2 se Count  Offense 4 13 21 30	Crime Rate (po 0 1 2 3 0. 0.	N/A  Population  er 1,000 persons)  47  51  45  49  12
Offense Arson  FIRE MARSHAL - GRANT  Grant Co SO  Offense  Aggravated Assault All Other Larceny Burglary/Breaking & Entering Destruction/Damage/Vandalism of Drug/Narcotic Violations Forcible Fondling Impersonation	Index Offen	2 <u>se Count</u> Offense  4  13  21  30  1	Crime Rate (po 0 1 2 3 0 0 0	N/A  Population  er 1,000 persons)  47  51  45  49  12  12
Offense Arson  FIRE MARSHAL - GRANT  Grant Co SO  Offense  Aggravated Assault All Other Larceny Burglary/Breaking & Entering Destruction/Damage/Vandalism of Drug/Narcotic Violations Forcible Fondling Impersonation Intimidation	Index Offen	2 se Count Offense 4 13 21 30 1	Crime Rate (po 0.4 1.3 2.4 3.4 0. 0.	N/A  Population  er 1,000 persons)  47  51  45  49  12  12  12
Offense Arson  FIRE MARSHAL - GRANT  Grant Co SO  Offense  Aggravated Assault All Other Larceny Burglary/Breaking & Entering Destruction/Damage/Vandalism of Drug/Narcotic Violations Forcible Fondling Impersonation Intimidation Motor Vehicle Theft	Index Offen	2 se Count Offense 4 13 21 30 1 1 1 4 1	Crime Rate (per 0	N/A  Population  er 1,000 persons)  47  51  45  49  12  12  12  17  11
Offense Arson  FIRE MARSHAL - GRANT  Grant Co SO  Offense  Aggravated Assault All Other Larceny Burglary/Breaking & Entering Destruction/Damage/Vandalism Drug/Narcotic Violations Forcible Fondling Impersonation Intimidation Motor Vehicle Theft Simple Assault	Index Offen	2 se Count  Offense  4  13  21  30  1  1  4	Crime Rate (po 0.4 1.3 2.4 3.4 0. 0. 0. 0. 0. 2.	N/A  Population  er 1,000 persons)  47  51  45  49  12  12  12  17  10
Offense Arson  FIRE MARSHAL - GRANT  Grant Co SO  Offense  Aggravated Assault All Other Larceny Burglary/Breaking & Entering Destruction/Damage/Vandalism of Drug/Narcotic Violations Forcible Fondling Impersonation Intimidation Motor Vehicle Theft Simple Assault Statutory Rape	Index Offen	2 se Count Offense 4 13 21 30 1 1 1 4 1	Crime Rate (per 0	N/A  Population  er 1,000 persons)  47  51  45  49  12  12  12  12  10  12
Offense Arson  FIRE MARSHAL - GRANT  Grant Co SO  Offense  Aggravated Assault All Other Larceny Burglary/Breaking & Entering Destruction/Damage/Vandalism Drug/Narcotic Violations Forcible Fondling Impersonation Intimidation Motor Vehicle Theft Simple Assault Statutory Rape Theft From Building	Index Offen 0	2 se Count  Offense  4  13  21  30  1  1  4  1  18	Crime Rate (po 0 1 2 3 0 0 0 0 2 0	N/A  Population  er 1,000 persons)  47  51  45  49  12  12  12  12  12  12  12  12  12  1
Offense Arson  FIRE MARSHAL - GRANT  Grant Co SO  Offense  Aggravated Assault All Other Larceny Burglary/Breaking & Entering Destruction/Damage/Vandalism of Drug/Narcotic Violations Forcible Fondling Impersonation Intimidation Motor Vehicle Theft Simple Assault Statutory Rape Theft From Building Theft From Coin Operated Machine	Index Offen 0	2 se Count  Offense  4 13 21 30 1 1 4 1 1 4 1	Crime Rate (po 0 1 2 3 0 0 0 0 2 0 0 0	N/A  Population  er 1,000 persons)  47  51  45  49  12  12  12  12  12  12  12  12  12  1
Offense Arson  FIRE MARSHAL - GRANT  Grant Co SO  Offense  Aggravated Assault All Other Larceny Burglary/Breaking & Entering Destruction/Damage/Vandalism Drug/Narcotic Violations Forcible Fondling Impersonation Intimidation Motor Vehicle Theft Simple Assault Statutory Rape Theft From Building	Index Offen 0	2 se Count  Offense  4  13  21  30  1  1  4  1  18  1  7	Crime Rate (per 0	N/A  Population  er 1,000 persons)  47  51  45  49  12  12  12  12  12  12  12  12  12  1

Grant Co SO	Index Offense Count 54		Crime Rate 6.29	Population 8,584
Petersburg SP				
Offense	Off	ense	Crime Rate (pe	er 1,000 persons)
Aggravated Assault		6		N/A
All Other Larceny		14		N/A
Burglary/Breaking & Entering		13		N/A
Counterfeiting/Forgery		6		N/A
Destruction/Damage/Vandalism	of Property	11		N/A
Drug/Narcotic Violations		5		N/A
False Pretenses/Swindle/Confident	ence Game	4		N/A
Forcible Fondling		1		N/A
Forcible Sodomy		1		N/A
Intimidation		2		N/A
Motor Vehicle Theft		2		N/A
Sexual Assault With An Object		1		N/A
Simple Assault		9		N/A
Statutory Rape		1		N/A
Theft of Motor Vehicle Parts/Acc	essories	8		N/A
Weapon Law Violations		2		N/A
	In day Offers as 6		Crima Data	Denulation
Petersburg SP	Index Offense C	<u>Jount</u>	Crime Rate	<u>Population</u>
. c.c.c.a.g c.			Crima Data	Denulation
Grant	Index O		Crime Rate	<u>Population</u>
Orani	97	7	11.30	8,584
Greenbrier				
DNR - 4 - Greenbrier				
Offense	Off	ense	Crime Rate (pe	er 1,000 persons)
Burglary/Breaking & Entering		1		N/A
Drug/Narcotic Violations		5		N/A
Weapon Law Violations		4		N/A
		•		N/A
DNR - 4 - Greenbrier	Index Offense (	<u>Count</u>	Crime Rate	<u>Population</u>
FIRE MARSHAL - Green	brier			
Offense		ense	Crime Rate (no	er 1,000 persons)
Arson			Offine Rate (pt	
Algon		2		N/A
	Index Offense C	Count	Crime Rate	<u>Population</u>
FIRE MARSHAL - Greenbrier	0			
Greenbrier Co SO				
Offense				
••	Off	ense	Crime Rate (pe	er 1,000 persons)
Aggravated Assault				<u> </u>
		ense 20 4	Crime Rate (pe	31

Burglary/Breaking & Entering	16	0.65
Counterfeiting/Forgery	3	0.12
Credit Card/Automatic Teller Fraud	2	0.08
<b>Destruction/Damage/Vandalism of Property</b>	24	0.97
Drug/Narcotic Violations	8	0.32
Intimidation	4	0.16
Kidnaping/Abduction	1	0.04
Motor Vehicle Theft	7	0.28
Sexual Assault With An Object	1	0.04
Shoplifting	2	0.08
Simple Assault	18	0.73
Theft From Building	26	1.05
Theft From Motor Vehicle	8	0.32
Theft of Motor Vehicle Parts/Accessories	1	0.04

**Index Offense Count** Crime Rate **Population Greenbrier Co SO** 84 3.39 24,801

# Lewisburg PD Offense

Lewisburg PD		
Offense	Offense	Crime Rate (per 1,000 persons)
Aggravated Assault	1	0.28
All Other Larceny	3	0.84
Burglary/Breaking & Entering	4	1.12
Counterfeiting/Forgery	3	0.84
Credit Card/Automatic Teller Fraud	4	1.12
Destruction/Damage/Vandalism of Property	7	1.95
Drug/Narcotic Violations	10	2.79
False Pretenses/Swindle/Confidence Game	9	2.51
Forcible Fondling	1	0.28
Impersonation	1	0.28
Motor Vehicle Theft	3	0.84
Purse-snatching	1	0.28
Robbery	2	0.56
Shoplifting	32	8.92
Simple Assault	19	5.30
Stolen Property Offenses	2	0.56
Theft From Building	12	3.35
Theft From Coin Operated Machine or Device	1	0.28
Theft From Motor Vehicle	2	0.56
Weapon Law Violations	1	0.28

**Index Offense Count Crime Rate Population** Lewisburg PD 17.01 3,587

## **Lewisburg SP**

Offense	Offense_	Crime Rate (per 1,000 persons)
Aggravated Assault	9	N/A
All Other Larceny	41	N/A
Arson	1	N/A

Burglary/Breaking & Entering	28		N/A
Counterfeiting/Forgery	7		N/A
Credit Card/Automatic Teller Fraud	3		N/A
Destruction/Damage/Vandalism of Property	41		N/A
Drug/Narcotic Violations	5		N/A
Extortion/Blackmail	1		N/A
False Pretenses/Swindle/Confidence Game	4		N/A
Forcible Fondling	3		N/A
Impersonation	1		N/A
Intimidation	8		N/A
Motor Vehicle Theft	3		N/A
Pocket-picking	2		N/A
Purse-snatching	2		N/A
Sexual Assault With An Object	1		N/A
Shoplifting	2		N/A
Simple Assault	13		N/A
Statutory Rape	4		N/A
Stolen Property Offenses	1		N/A
Theft From Building	5		N/A
Theft From Motor Vehicle	5		N/A
Theft of Motor Vehicle Parts/Accessories	18		N/A
Lewisburg SP 11	nse Count	Crime Rate	<u>Population</u>
•	3		
Rainelle PD			
Offense	Offense	Crime Rate (po	er 1,000 persons)
Burglary/Breaking & Entering	1	0.0	66
Destruction/Damage/Vandalism of Property	6	3.9	96
Forcible Rape	1	0.0	66
Motor Vehicle Theft	1	0.0	66
Simple Assault	2	1.3	32
Index Offe	nse Count	Crime Rate	<u>Population</u>
Rainelle PD 3		1.98	1,517
Rainelle SP			·
	011	Out D-1 (	4 000
Offense	Offense	Crime Rate (po	er 1,000 persons)
Aggravated Assault	4		N/A
All Other Larceny	22		N/A
Burglary/Breaking & Entering	8		N/A
Counterfeiting/Forgery	2		N/A
Destruction/Damage/Vandalism of Property	27		N/A
False Pretenses/Swindle/Confidence Game	2		N/A
Intimidation	3		N/A
Motor Vehicle Theft	2		N/A
Shoplifting	1		N/A
Simple Assault	13		N/A
Theft From Building	2		N/A

Theft From Motor Vehicle	1		N/A
Theft of Motor Vehicle Parts/Accessories	5		N/A
Rainelle SP Index Offe	ense Count 5	Crime Rate	<u>Population</u>
Ronceverte PD			
Offense	Offense	Crime Rate (pe	er 1,000 persons)
All Other Larceny	4	2.6	
Burglary/Breaking & Entering	1	0.6	
Counterfeiting/Forgery	2	1.3	
Destruction/Damage/Vandalism of Property	11	7.1	
Drug/Narcotic Violations	1	0.6	55
Forcible Fondling	1	0.6	
Intimidation	1	0.6	
Simple Assault	4	2.6	
Theft From Building	5	3.2	
Theft From Motor Vehicle	2	1.3	30
Weapon Law Violations	2	1.3	30
Index Offe Ronceverte PD 12	ense Count 2	Crime Rate 7.79	Population 1,540
tf Greenbrier Co Drug			
•	Offense	Crimo Boto (no	or 1 000 norcens)
Offense Drug/Narcotic Violations	Offense	Crime Rate (pe	er 1,000 persons)
Drug/Naicotic violations	32		N/A
Index Offer Greenbrier Co Drug 0	ense Count	Crime Rate	<u>Population</u>
White Sulphur Springs PD			
Offense	Offense	Crime Rate (pe	er 1,000 persons)
Aggravated Assault	1	0.4	
Burglary/Breaking & Entering	2	9.0 9.0	
Destruction/Damage/Vandalism of Property	1	0.4	
Drug/Narcotic Violations	1	0.4	
Motor Vehicle Theft	1	0.4	
Robbery	1	0.4	
Simple Assault	10	4.2	
Theft From Building	1	0.4	
Undex Offer White Sulphur Springs PD 6	ense Count	Crime Rate 2.52	Population 2,380
One are large as	dex Offense	Crime Rate	<b>Population</b>
Greenbrier	327	9.67	33,825
Hampshire			
Capan Bridge BD			
Capon Bridge PD			

Capon	Drid		DD
Capon	DITU	ıue	Гυ

Offense Offense Crime Rate (per 1,000 persons)

Destruction/Damage/Vandalism of Property	3	14.5	56
False Pretenses/Swindle/Confidence Game	2	9.7	71
Simple Assault	3	14.5	56
Capon Bridge PD Index Offer 0	nse Count	Crime Rate 0.00	Population 206
DNR - 2 - Hampshire			
Offense	Offense	Crime Rate (pe	er 1,000 persons)
Drug/Narcotic Violations	1		N/A
Simple Assault	1		N/A
Index Offer	nco Count	Crime Rate	Population
DNR - 2 - Hampshire 0	iise Couiit	Crime Nate	<u>Fopulation</u>
FIRE MARSHAL - Hampshire			
Offense	Offense	Crime Rate (pe	er 1,000 persons)
Arson	2		N/A
Index Offer FIRE MARSHAL - Hampshire 0	nse Count	Crime Rate	<u>Population</u>
Hampshire Co SO			
Offense	Offense	Crime Rate (pe	er 1,000 persons)
Aggravated Assault	18	0.9	
All Other Larceny	12	0.6	
Burglary/Breaking & Entering	20	1.0	
Counterfeiting/Forgery	5	0.2	
Destruction/Damage/Vandalism of Property	32	1.6	67
Drug Equipment Violations	1	0.0	05
Drug/Narcotic Violations	29	1.5	52
Forcible Rape	1	0.0	05
Intimidation	4	0.2	21
Motor Vehicle Theft	3	0.1	16
Murder and Nonnegligent Manslaughter	1	0.0	05
Simple Assault	18	0.0	94
Stolen Property Offenses	1	0.0	05
Theft From Building	11	0.5	58
Theft From Coin Operated Machine or Device	1	0.0	05
Theft From Motor Vehicle	3	0.1	16
Weapon Law Violations	2	0.1	10
Index Offer	nse Count	Crime Rate	<u>Population</u>
Hampshire Co SO 70	_	3.66	19,126
Romney PD			
Offense	Offense	Crime Rate (pe	er 1,000 persons)
Aggravated Assault	7	3.5	55
All Other Larceny	5	2.5	53
Arson	2	1.0	01
Burglary/Breaking & Entering	2	1.0	01

Destruction/Damage/Vandalism of Property	11	5.57
Drug/Narcotic Violations	2	1.01
False Pretenses/Swindle/Confidence Game	1	0.51
Forcible Sodomy	1	0.51
Simple Assault	5	2.53
Theft From Building	2	1.01
Theft From Motor Vehicle	4	2.03
	•	
Romney PD Index Offer		Crime Rate Population 1,974
Romney SP		
Offense	Offense	Crime Rate (per 1,000 persons)
Aggravated Assault	20	N/A
All Other Larceny	66	N/A
Arson	6	N/A
Burglary/Breaking & Entering	61	N/A
Counterfeiting/Forgery	16	N/A
Credit Card/Automatic Teller Fraud	1	N/A
Destruction/Damage/Vandalism of Property	97	N/A
Drug/Narcotic Violations	37	N/A
False Pretenses/Swindle/Confidence Game	13	N/A
Forcible Fondling	3	N/A
Forcible Rape	4	N/A
Forcible Sodomy	3	N/A
Impersonation	2	N/A
Incest	1	N/A
Intimidation	26	N/A
Kidnaping/Abduction	1	N/A
Motor Vehicle Theft	20	N/A
Murder and Nonnegligent Manslaughter	1	N/A
Pornography/Obscene Material	1	N/A
Sexual Assault With An Object	1	N/A
Shoplifting	2	N/A
Simple Assault	121	N/A
Statutory Rape	1	N/A
Stolen Property Offenses	4	N/A
Theft From Motor Vehicle	8	N/A
Theft of Motor Vehicle Parts/Accessories	28	N/A
Weapon Law Violations	9	N/A

Romney SP 210 Index Offense Count Crime Rate Population

Index Offense Crime Rate Population

HampshireIndex Offense<br/>300Crime Rate<br/>14.08Population<br/>21,306

# **Hancock**

# **Chester PD**

Chester i D			
Offense	Offense	Crime Rate (po	er 1,000 persons)
Aggravated Assault	1	0.4	41
All Other Larceny	20	8.	13
Burglary/Breaking & Entering	7	2.8	84
Counterfeiting/Forgery	7	2.8	84
Destruction/Damage/Vandalism of Property	21	8.8	53
Drug/Narcotic Violations	2	0.8	81
Forcible Fondling	3	1.3	22
Intimidation	1	0.4	41
Motor Vehicle Theft	4	1.0	63
Purse-snatching	5	2.0	03
Robbery	1	0.4	41
Shoplifting	1	0.4	41
Simple Assault	30	12.	19
Theft From Building	2	0.8	81
Theft From Motor Vehicle	12	4.8	88
Weapon Law Violations	1	0.4	41
Chester PD Index Offer 53		Crime Rate 21.54	Population 2,461
DNR - 1 - Hancock			
Offense	Offense	Crimo Pato (n	er 1,000 persons)
Weapon Law Violations		Crime Nate (p	
Weapon Law Violations	2		N/A
DNR - 1 - Hancock 0	nse Count	Crime Rate	<u>Population</u>
FIRE MARSHAL - Hancock			
Offense	Offense	Crime Rate (pe	er 1,000 persons)
Arson	3		N/A
FIRE MARSHAL - Hancock 0	nse Count	Crime Rate	<u>Population</u>
Hancock Co SO			
Offense	Offense	Crime Rate (pe	er 1,000 persons)
Aggravated Assault	3	0.2	24
All Other Larceny	4	0.:	33
Burglary/Breaking & Entering	1	0.0	08
Destruction/Damage/Vandalism of Property	14	1.1	14
Drug/Narcotic Violations	3	0.2	24
Intimidation	1	0.0	08
Motor Vehicle Theft	3	0.2	24
Robbery	1		08
Simple Assault	26		12
Theft From Motor Vehicle	8		65

Hancock Co SO	Index Offe	nse Count	Crime Rate 1.63	Population 12,286
New Cumberland PD				-,
Offense		Offense	Crimo Pato (n	or 1 000 parsons)
Burglary/Breaking & Entering				er 1,000 persons)
Destruction/Damage/Vandalism	of Property	1	0.9	
Drug/Narcotic Violations	or Property	5	4.7	
Intimidation		19	18.0	
Motor Vehicle Theft		3	2.8	
		1	0.9	
Sexual Assault With An Object		1	0.9	
Simple Assault		16	15.2	
Stolen Property Offenses		2	1.9	
Theft From Motor Vehicle		2	1.9	
Weapon Law Violations		1	0.9	95
New Cumberland PD	Index Offe 4	nse Count	Crime Rate 3.80	Population 1,052
New Cumberland CD	•			,
New Cumberland SP		011	Outre - Data (c.	4 000
Offense		Offense	Crime Rate (po	er 1,000 persons)
Aggravated Assault		8		N/A
All Other Larceny		2		N/A
Burglary/Breaking & Entering		2		N/A
Destruction/Damage/Vandalism	of Property	3		N/A
Drug/Narcotic Violations		2		N/A
Extortion/Blackmail		1		N/A
False Pretenses/Swindle/Confid	ence Game	14		N/A
Intimidation		3		N/A
Simple Assault		3		N/A
Theft From Building		1		N/A
Theft From Motor Vehicle		1		N/A
Weapon Law Violations		1		N/A
	Index Offe	nse Count	Crime Rate	<u>Population</u>
New Cumberland SP	14			<u> </u>
tf Hancock-Brooke Dr	110			
Offense	ug	Offense	Crimo Bato (n	er 1,000 persons)
Counterfeiting/Forgery			Crime Nate (pr	
Drug/Narcotic Violations		1		N/A
Drug/Narcotic violations		15		N/A
tf Hancock-Brooke Drug	Index Offe 0	nse Count	Crime Rate	<u>Population</u>
_	·			
Weirton PD		Offense	Cuimes Data (:	ou 4 000 more
Offense		Offense		er 1,000 persons)
Aggravated Assault		1	0.0	
All Other Larceny		64	3.2	
Burglary/Breaking & Entering		18	0.9	90

Counterfeiting/Forgery	4	0.05
oounterreiting/r orgery	1	0.05
Credit Card/Automatic Teller Fraud	4	0.20
Destruction/Damage/Vandalism of Property	159	7.99
Drug/Narcotic Violations	1	0.05
Embezzlement	2	0.10
False Pretenses/Swindle/Confidence Game	15	0.75
Intimidation	22	1.11
Motor Vehicle Theft	13	0.65
Purse-snatching	4	0.20
Robbery	1	0.05
Shoplifting	55	2.76
Simple Assault	107	5.38
Theft From Building	11	0.55
Theft From Motor Vehicle	40	2.01

	Index Offense Count	Crime Rate	<u>Population</u>
Weirton PD	207	10.41	19,893
Hanasalı	Index Offense	Crime Rate	<b>Population</b>
Hancock	298	8 35	35,692

# **Hardy**

DNR	- 2 -	Hardy
-----	-------	-------

Offense	Offense	Crime Rate (per 1,000 persons)
All Other Larceny	1	N/A
Drug/Narcotic Violations	3	N/A

Index Offense Count Crime Rate Population

DNR - 2 - Hardy

# **Hardy Co SO**

naray oo oo			
Offense	Offense	Crime Rate (p	er 1,000 persons)
Aggravated Assault	10	0.	96
All Other Larceny	2	0.	19
Burglary/Breaking & Entering	9	0.	87
Counterfeiting/Forgery	2	0.	19
<b>Destruction/Damage/Vandalism of Prope</b>	rty 7	0.	68
Drug Equipment Violations	3	0.	29
Drug/Narcotic Violations	1	0.	10
Embezzlement	1	0.	10
Impersonation	1	0.	10
Intimidation	2	0.	19
Motor Vehicle Theft	2		19
Simple Assault	7	_	68
Theft From Building	2	_	19
Theft From Motor Vehicle	3	_	29
<u>Index (</u>	Offense Count	Crime Rate	<u>Population</u>
Hardy Co SO	28	2.70	10,367
naruy co so	20	2.70	10,307

51

## **Moorefield PD**

Offense	Offense	Crime Rate (per 1,000 persons)
Aggravated Assault	9	3.73
All Other Larceny	6	2.48
Burglary/Breaking & Entering	9	3.73
Counterfeiting/Forgery	5	2.07
Destruction/Damage/Vandalism of Property	18	7.45
Drug/Narcotic Violations	5	2.07
False Pretenses/Swindle/Confidence Game	6	2.48
Motor Vehicle Theft	1	0.41
Purse-snatching	1	0.41
Shoplifting	9	3.73
Simple Assault	23	9.52
Stolen Property Offenses	1	0.41
Theft From Building	4	1.66
Theft From Coin Operated Machine or Device	1	0.41
Theft From Motor Vehicle	1	0.41
Theft of Motor Vehicle Parts/Accessories	3	1.24
Weapon Law Violations	2	0.83

	Index Offense Count	Crime Rate	<u>Population</u>
Moorefield PD	44	18.21	2,416

## **Moorefield SP**

Offense	Offense	Crime Rate (per 1,000 persons)
Aggravated Assault	11	N/A
All Other Larceny	18	N/A
Burglary/Breaking & Entering	25	N/A
Counterfeiting/Forgery	9	N/A
Credit Card/Automatic Teller Fraud	1	N/A
Destruction/Damage/Vandalism of Property	19	N/A
Drug/Narcotic Violations	5	N/A
False Pretenses/Swindle/Confidence Game	7	N/A
Forcible Fondling	5	N/A
Forcible Rape	2	N/A
Forcible Sodomy	1	N/A
Impersonation	1	N/A
Intimidation	7	N/A
Kidnaping/Abduction	1	N/A
Motor Vehicle Theft	8	N/A
Sexual Assault With An Object	1	N/A
Shoplifting	1	N/A
Simple Assault	32	N/A
Theft From Building	2	N/A
Theft From Coin Operated Machine or Device	1	N/A
Theft From Motor Vehicle	1	N/A
Theft of Motor Vehicle Parts/Accessories	17	N/A

	<b>Index Offense Count</b>	Crime Rate	<b>Population</b>
Moorefield SP	86		

## Wardensville PD

Offense	Offense	Crime Rate (per 1,000 persons)
Aggravated Assault	2	8.23
All Other Larceny	1	4.12
Arson	1	4.12
Destruction/Damage/Vandalism of Property	5	20.58
Drug/Narcotic Violations	1	4.12
Impersonation	1	4.12
Simple Assault	3	12.35

# **Harrison**

# **Bridgeport PD**

Offense	Offense	Crime Rate (per 1,000 persons)
Aggravated Assault	5	0.67
All Other Larceny	162	21.63
Burglary/Breaking & Entering	33	4.41
Counterfeiting/Forgery	33	4.41
Credit Card/Automatic Teller Fraud	18	2.40
Destruction/Damage/Vandalism of Property	44	5.87
Drug/Narcotic Violations	21	2.80
Embezzlement	3	0.40
False Pretenses/Swindle/Confidence Game	32	4.27
Forcible Rape	1	0.13
Impersonation	3	0.40
Intimidation	20	2.67
Kidnaping/Abduction	1	0.13
Motor Vehicle Theft	6	0.80
Murder and Nonnegligent Manslaughter	1	0.13
Pocket-picking	1	0.13
Purse-snatching	7	0.93
Shoplifting	41	5.47
Simple Assault	47	6.27
Theft From Building	4	0.53
Theft From Coin Operated Machine or Device	3	0.40
Theft From Motor Vehicle	19	2.54
Theft of Motor Vehicle Parts/Accessories	1	0.13
Weapon Law Violations	8	1.07

Bridgeport PD	Index Offe		Crime Rate 37.91	Population 7,491
_		•	0.101	1,101
Bridgeport SP		011	Outro - Data (a	4 000
Offense		Offense	Crime Rate (pe	er 1,000 persons)
Aggravated Assault		14		N/A
All Other Larceny Arson		54		N/A
Burglary/Breaking & Entering		1		N/A
• • •		21		N/A
Counterfeiting/Forgery Credit Card/Automatic Teller Fra		7		N/A
		3		N/A
Destruction/Damage/Vandalism	of Property	73		N/A
Drug/Narcotic Violations		6		N/A
False Pretenses/Swindle/Confid	ence Game	14		N/A
Forcible Fondling		3		N/A
Forcible Rape		3		N/A
Impersonation		1		N/A
Intimidation		11		N/A
Motor Vehicle Theft		23		N/A
Murder and Nonnegligent Mansl	aughter	2		N/A
Purse-snatching		1		N/A
Sexual Assault With An Object		3		N/A
Simple Assault		55		N/A
Statutory Rape		1		N/A
Stolen Property Offenses		2		N/A
Theft From Building		11		N/A
Theft From Motor Vehicle		9		N/A
Theft of Motor Vehicle Parts/Acc	essories	84		N/A
Weapon Law Violations		2		N/A
·				
Bridgeport SP	Index Offe 22	•	Crime Rate	<u>Population</u>
_	22.	2		
Clarksburg PD				
Offense		Offense	Crime Rate (pe	er 1,000 persons)
Aggravated Assault		68	4.	13
All Other Larceny		455	27.	63
Arson		9	0.9	55
Burglary/Breaking & Entering		166	10.0	08
Counterfeiting/Forgery		67	4.0	07
Credit Card/Automatic Teller Fra	ıud	13	0.	79
Destruction/Damage/Vandalism	of Property	409	24.8	83
Drug/Narcotic Violations		42	2.	55
Embezzlement		4		24
False Pretenses/Swindle/Confidence	ence Game	57		46
Forcible Fondling		10	0.0	
Forcible Rape		7		43
Forcible Sodomy		2		12
		4	U.	14

Imporconation				
Impersonation		4	0.2	24
Intimidation		47	2.8	35
Kidnaping/Abduction		4	0.2	24
Motor Vehicle Theft		58	3.5	52
Murder and Nonnegligent Manslaug	jhter	2	0.1	12
Pornography/Obscene Material		1	0.0	06
Prostitution		1	0.0	06
Purse-snatching		1	0.0	06
Robbery		12	0.7	73
Sexual Assault With An Object		5	0.3	30
Shoplifting		137	8.3	32
Simple Assault		369	22.4	40
Stolen Property Offenses		2	0.1	12
Theft From Motor Vehicle		59	3.5	58
Theft of Motor Vehicle Parts/Access	sories	1	0.0	06
Weapon Law Violations		9	0.5	55
1	day Offan	Caumt	Crima Bata	Denulation
<u>In</u> Clarksburg PD	<u>idex Offen:</u> 966	se Count	Crime Rate 58.65	Population 16,470
_				
DNR - 1 - Harrison				
Offense	_	Offense	Crime Rate (pe	er 1,000 persons)
Weapon Law Violations		6		N/A
<u>In</u>	dex Offens	se Count	Crime Rate	Donulation
	GOX CITOIN	3C Count	Crime Nate	<u>Population</u>
DNR - 1 - Harrison	0	<u>sc oount</u>	Crime Nate	Population
DNR - 1 - Harrison FIRE MARSHAL - Harrison	0	<u>sc oount</u>	Crime Nate	<u>Population</u>
	o n	Offense		
FIRE MARSHAL - Harrison	o n			er 1,000 persons)
FIRE MARSHAL - Harrison Offense Arson	0 n -	Offense 3	Crime Rate (pe	er 1,000 persons) N/A
FIRE MARSHAL - Harrison Offense Arson	0 n - ndex Offens	Offense 3		er 1,000 persons)
FIRE MARSHAL - Harrison  Offense Arson  In	0 n -	Offense 3	Crime Rate (pe	er 1,000 persons) N/A
FIRE MARSHAL - Harrison Offense Arson  FIRE MARSHAL - Harrison Harrison Co SO	0 n 	Offense 3 se Count	Crime Rate (pe	er 1,000 persons) N/A <u>Population</u>
FIRE MARSHAL - Harrison  Offense Arson  FIRE MARSHAL - Harrison  Harrison Co SO  Offense	0 n 	Offense 3	Crime Rate (pe	er 1,000 persons) N/A
FIRE MARSHAL - Harrison  Offense Arson  FIRE MARSHAL - Harrison  Harrison Co SO  Offense  Aggravated Assault	0 n 	Offense 3 se Count	Crime Rate (pe	er 1,000 persons)  N/A  Population  er 1,000 persons)
FIRE MARSHAL - Harrison  Offense Arson  FIRE MARSHAL - Harrison  Harrison Co SO  Offense  Aggravated Assault All Other Larceny	0 n 	Offense 3 se Count Offense	Crime Rate (pe	er 1,000 persons) N/A Population er 1,000 persons)
FIRE MARSHAL - Harrison  Offense Arson  FIRE MARSHAL - Harrison  Harrison Co SO  Offense  Aggravated Assault  All Other Larceny  Arson	0 n 	Offense  Offense  41	Crime Rate (pe	er 1,000 persons)  N/A  Population  er 1,000 persons)  19  60
FIRE MARSHAL - Harrison  Offense Arson  FIRE MARSHAL - Harrison  Harrison Co SO  Offense  Aggravated Assault  All Other Larceny Arson  Burglary/Breaking & Entering	0 n 	Offense 3 se Count Offense 41 227	Crime Rate (pe	er 1,000 persons)  N/A  Population  er 1,000 persons)  19  60 20
FIRE MARSHAL - Harrison  Offense Arson  In  FIRE MARSHAL - Harrison  Harrison Co SO  Offense  Aggravated Assault  All Other Larceny  Arson  Burglary/Breaking & Entering  Counterfeiting/Forgery	0 n 	Offense  3 se Count  Offense 41 227 7	Crime Rate (per Crime Rate (per 1.4 6.6 6.6 0.2	er 1,000 persons)  N/A  Population  er 1,000 persons)  19  60  20  78
FIRE MARSHAL - Harrison  Offense Arson  Interpretation Co SO  Offense Aggravated Assault All Other Larceny Arson Burglary/Breaking & Entering Counterfeiting/Forgery Credit Card/Automatic Teller Fraud	0 n 	Offense 3 se Count  Offense 41 227 7 130	Crime Rate (per Crime Rate (per 1.666 0.2 3.7	er 1,000 persons)  N/A  Population  er 1,000 persons)  19 60 20 78 832
FIRE MARSHAL - Harrison  Offense Arson  In  FIRE MARSHAL - Harrison  Harrison Co SO  Offense  Aggravated Assault  All Other Larceny  Arson  Burglary/Breaking & Entering  Counterfeiting/Forgery  Credit Card/Automatic Teller Fraud  Destruction/Damage/Vandalism of F	0 n 	Offense  3 se Count  Offense  41 227 7 130 11	Crime Rate (per Crime Rate (per 1.7 6.6 6.6 6.6 6.6 6.6 6.6 6.6 6.6 6.6 6	er 1,000 persons)  N/A  Population  er 1,000 persons)  19  60  20  78  32  44
FIRE MARSHAL - Harrison  Offense Arson  FIRE MARSHAL - Harrison  Harrison Co SO  Offense  Aggravated Assault  All Other Larceny  Arson  Burglary/Breaking & Entering  Counterfeiting/Forgery  Credit Card/Automatic Teller Fraud  Destruction/Damage/Vandalism of Forgery  Drug Equipment Violations	0 n 	Offense  3 se Count  Offense  41 227 7 130 11 15	Crime Rate (per Crime Rate (per 1 6.6 6.6 0.2 3.7 0.3 0.4	er 1,000 persons)  N/A  Population  er 1,000 persons)  19 60 20 78 32 44 21
FIRE MARSHAL - Harrison  Offense Arson  FIRE MARSHAL - Harrison  Harrison Co SO  Offense  Aggravated Assault  All Other Larceny  Arson  Burglary/Breaking & Entering  Counterfeiting/Forgery  Credit Card/Automatic Teller Fraud  Destruction/Damage/Vandalism of Forgery  Drug Equipment Violations  Drug/Narcotic Violations	n	Offense  3 see Count  Offense  41 227 7 130 11 15 179	Crime Rate (per Crime Rate (per 1.7 6.6 6.6 6.6 6.6 6.6 6.6 6.6 6.6 6.6 6	er 1,000 persons)  N/A  Population  er 1,000 persons)  19  60  20  78  32  44  21
FIRE MARSHAL - Harrison  Offense Arson  FIRE MARSHAL - Harrison  Harrison Co SO  Offense  Aggravated Assault  All Other Larceny  Arson  Burglary/Breaking & Entering  Counterfeiting/Forgery  Credit Card/Automatic Teller Fraud  Destruction/Damage/Vandalism of Forgeny  Drug Equipment Violations  Drug/Narcotic Violations  False Pretenses/Swindle/Confidence	n	Offense  3 se Count  Offense  41 227 7 130 11 15 179 1	Crime Rate (per Crime Rate (per 1)  Crime Rate (per 1)  6.6  0.2  3.7  0.4  5.2  0.6	er 1,000 persons)  N/A  Population  er 1,000 persons)  19  60  20  78  32  44  21  33  38
FIRE MARSHAL - Harrison  Offense Arson  FIRE MARSHAL - Harrison  Harrison Co SO  Offense  Aggravated Assault  All Other Larceny  Arson  Burglary/Breaking & Entering  Counterfeiting/Forgery  Credit Card/Automatic Teller Fraud  Destruction/Damage/Vandalism of Forgery  Drug Equipment Violations  Drug/Narcotic Violations	n	Offense  3 see Count  Offense  41 227 7 130 11 15 179 1 37	Crime Rate (per Crime Rate (per 1.7 6.6 6.6 0.2 3.7 0.3 0.4 5.2 0.6 1.6 0.2 1.	er 1,000 persons)  N/A  Population  er 1,000 persons)  19  60  20  78  32  44  21  21  23  28  76

Forcible Sodomy

Impersonation

0.12

0.03

Intimidation	6	0.17
Motor Vehicle Theft	31	0.90
Robbery	1	0.03
Sexual Assault With An Object	4	0.12
Shoplifting	9	0.26
Simple Assault	180	5.24
Stolen Property Offenses	4	0.12
Theft From Motor Vehicle	24	0.70
Weapon Law Violations	4	0.12

Index Offense CountCrime RatePopulationHarrison Co SO46413.5034,379

## **Nutter Fort PD**

Offense	Offense	Crime Rate (per 1,000 persons)
Aggravated Assault	2	1.21
All Other Larceny	8	4.84
Burglary/Breaking & Entering	10	6.05
Counterfeiting/Forgery	2	1.21
Destruction/Damage/Vandalism of Property	13	7.87
Drug/Narcotic Violations	1	0.61
Embezzlement	3	1.82
False Pretenses/Swindle/Confidence Game	3	1.82
Intimidation	5	3.03
Motor Vehicle Theft	2	1.21
Shoplifting	13	7.87
Simple Assault	11	6.66
Stolen Property Offenses	1	0.61
Theft From Building	1	0.61
Theft From Motor Vehicle	5	3.03

Nutter Fort PD Index Offense Count 41 Crime Rate Population 24.82 1,652

## **Shinnston PD**

Offense	Offense	Crime Rate (per 1,000 persons)
Aggravated Assault	4	1.79
All Other Larceny	2	0.89
Burglary/Breaking & Entering	2	0.89
Counterfeiting/Forgery	2	0.89
Destruction/Damage/Vandalism of Property	3	1.34
Drug/Narcotic Violations	19	8.49
Embezzlement	1	0.45
False Pretenses/Swindle/Confidence Game	9	4.02
Intimidation	9	4.02
Motor Vehicle Theft	1	0.45
Sexual Assault With An Object	2	0.89
Shoplifting	1	0.45
Simple Assault	17	7.59

Theft From Building	1	0.4	45
Theft From Motor Vehicle	2	0.8	89
Weapon Law Violations	4	1.3	79
Shinnston PD	Index Offense Count 13	Crime Rate 5.81	Population 2,239
Stonewood PD			
Offense	Offense	Crime Rate (pe	er 1,000 persons)
Aggravated Assault	7	3.8	
All Other Larceny	8	4.3	
Burglary/Breaking & Entering	17	9.2	
Intimidation	2	1.0	
Simple Assault	6	3.2	27
Theft From Building	3	1.0	63
Theft From Motor Vehicle	22	11.9	99
Stonewood PD	Index Offense Count 57	Crime Rate 31.06	Population 1,835
tf Harrison Co Drug & V	/io Crime		
Offense	Offense	Crime Rate (pe	er 1,000 persons)
Aggravated Assault	1		N/A
Drug Equipment Violations	1	N/A	
Drug/Narcotic Violations	139	N/A	
False Pretenses/Swindle/Confident			N/A
Intimidation	1		N/A
Prostitution	4	N/A	
Weapon Law Violations	4		N/A
tf Harrison Co Drug & Vio Crime	Index Offense Count 1	Crime Rate	<u>Population</u>
West Milford PD			
Offense	Offense	Crime Rate (pe	er 1,000 persons)
Drug/Narcotic Violations	1	1.9	56
West Milford PD	Index Offense Count 0	Crime Rate 0.00	Population 643
	Index Offense	Crime Rate	<u>Population</u>
Harrison	2,048	31.65	64,709
	·		
Jackson			
DNR - 6 - Jackson			
Offense	Offense	Crime Rate (pe	er 1,000 persons)
Drug/Narcotic Violations	2		N/A
DNR - 6 - Jackson	Index Offense Count 0	Crime Rate	<u>Population</u>

57

**FIRE MARSHAL - Jackson** 

Offense	Offense	Crime Rate (pe	er 1,000 persons)
Arson	5		N/A
Index Offe	nse Count	Crime Rate	Population
FIRE MARSHAL - Jackson 0		<u></u>	
Jackson Co SO			
Offense	Offense	Crime Rate (pe	er 1,000 persons)
Aggravated Assault	13	0.6	62
All Other Larceny	33	1.5	57
Arson	1	0.0	)5
Burglary/Breaking & Entering	45	2.1	14
Counterfeiting/Forgery	3	0.1	14
Credit Card/Automatic Teller Fraud	1	0.0	)5
Destruction/Damage/Vandalism of Property	21	1.0	00
Drug/Narcotic Violations	3	0.1	14
Embezzlement	1	0.0	)5
False Pretenses/Swindle/Confidence Game	3	0.1	14
Forcible Fondling	1	0.0	)5
Impersonation	1	0.0	)5
Intimidation	7	0.3	33
Motor Vehicle Theft	18	3.0	35
Robbery	1	0.0	)5
Shoplifting	1	0.0	)5
Simple Assault	78	3.70	
Stolen Property Offenses	1	0.0	)5
Theft From Building	3	0.1	14
Theft From Motor Vehicle	2	0.0	)9
Weapon Law Violations	1	0.0	)5
Index Offe	nse Count	Crime Rate	<u>Population</u>
Jackson Co SO 11	6	5.50	21,073
Ravenswood PD			
Offense	Offense	Crime Rate (pe	er 1,000 persons)
Aggravated Assault	3	0.7	75
All Other Larceny	8	1.9	99
Burglary/Breaking & Entering	8	1.9	99
Destruction/Damage/Vandalism of Property	12	2.9	99
False Pretenses/Swindle/Confidence Game	1	0.2	25
Intimidation	1	0.2	25
Motor Vehicle Theft	5	1.2	24
Pocket-picking	1	0.2	25
Purse-snatching	2	0.5	50
Robbery	1	0.2	25
Shoplifting	6	1.4	19
Simple Assault	21	5.2	23
Theft From Building	3	0.7	75

Theft From Coin Operated Machine or Device

0.50

**Shoplifting** 

5

		J	1 =	<b>4</b>
Ravenswood PD	Index Offer 44		Crime Rate 10.95	Population 4,018
	44	•	10.95	4,016
Ripley PD				
Offense		Offense	Crime Rate (p	er 1,000 persons)
Aggravated Assault		9	2.	75
All Other Larceny		19	5.3	81
Burglary/Breaking & Entering		18	5.	50
Counterfeiting/Forgery		10	3.	06
Credit Card/Automatic Teller Fra		1	0.:	31
Destruction/Damage/Vandalism	of Property	48	14.	67
Drug Equipment Violations		1	0.:	31
Drug/Narcotic Violations		5	1.5	53
Embezzlement		1	0.3	31
Forcible Fondling		3	0.9	92
Intimidation		10	3.	06
Motor Vehicle Theft		5	1.5	53
Purse-snatching		3	0.9	92
Shoplifting		8	2.	44
Simple Assault		27	8.:	25
Theft From Building		26	7.9	95
Theft From Coin Operated Mach	ine or Device	3	0.9	92
Theft From Motor Vehicle		19	5.8	81
Theft of Motor Vehicle Parts/Acc	essories	5	1.	53
Weapon Law Violations		1	0.:	31
	Index Offer	nsa Count	Crime Rate	Population
Ripley PD	115		35.15	3,272
Ripley SP				
Offense		Offense	Crime Rate (p	er 1,000 persons)
Aggravated Assault		2		N/A
All Other Larceny		23		N/A
Burglary/Breaking & Entering		17		N/A
Counterfeiting/Forgery		7		N/A
Destruction/Damage/Vandalism	of Property	23		N/A
Drug/Narcotic Violations		7		N/A
Embezzlement		1		N/A
False Pretenses/Swindle/Confid	ence Game	2		N/A
Forcible Fondling		2		N/A
Forcible Rape		1		N/A
Incest		1		N/A
Intimidation		7		N/A
Motor Vehicle Theft		5		N/A
Murder and Nonnegligent Mans	laughter	1		N/A
Sexual Assault With An Object		1		N/A
Ob andiffina				

N/A

1

Simple Assault	25	N/A
Statutory Rape	1	N/A
Theft From Building	1	N/A
Theft From Coin Operated Machine or Device	1	N/A
Theft From Motor Vehicle	6	N/A
Theft of Motor Vehicle Parts/Accessories	11	N/A

**Index Offense Count Crime Rate Population Ripley SP** 69

**Index Offense Crime Rate Population Jackson** 344 12.13 28,363

# **Jefferson**

#### **Charles Town PD**

Offense	Offense	Crime Rate (per 1,000 persons)
Aggravated Assault	2	0.63
All Other Larceny	14	4.39
Burglary/Breaking & Entering	1	0.31
Counterfeiting/Forgery	2	0.63
Destruction/Damage/Vandalism of Property	21	6.59
Drug/Narcotic Violations	21	6.59
Embezzlement	2	0.63
False Pretenses/Swindle/Confidence Game	1	0.31
Intimidation	5	1.57
Motor Vehicle Theft	1	0.31
Robbery	2	0.63
Shoplifting	2	0.63
Simple Assault	24	7.53
Theft From Building	2	0.63
Theft From Motor Vehicle	1	0.31
Weapon Law Violations	2	0.63

**Index Offense Count Crime Rate Population Charles Town PD** 7.84 3,189

#### DNR - 2 - Jefferson

Offense Crime Rate (per 1,000 persons) Offense **Drug/Narcotic Violations** N/A

**Index Offense Count Crime Rate Population** DNR - 2 - Jefferson

## **Harpers Ferry PD**

Offense	Offense	Crime Rate (per 1,000 persons)
Aggravated Assault	1	0.72
All Other Larceny	5	3.62
Arson	1	0.72
Burglary/Breaking & Entering	1	0.72

Destruction/Damage/Vandalism of Property	3	2.17
Drug/Narcotic Violations	4	2.90
Shoplifting	1	0.72
Simple Assault	3	2.17

Harpers Ferry PD 8 Crime Rate Population 1,380

## **Jefferson Co SO**

Offense	Offense	Crime Rate (per 1,000 persons)
Aggravated Assault	5	0.13
All Other Larceny	43	1.15
Burglary/Breaking & Entering	18	0.48
Counterfeiting/Forgery	1	0.03
Destruction/Damage/Vandalism of Property	35	0.94
Drug/Narcotic Violations	2	0.05
False Pretenses/Swindle/Confidence Game	5	0.13
Forcible Fondling	3	0.08
Forcible Rape	1	0.03
Impersonation	2	0.05
Intimidation	5	0.13
Motor Vehicle Theft	3	0.08
Murder and Nonnegligent Manslaughter	1	0.03
Robbery	1	0.03
Shoplifting	10	0.27
Simple Assault	57	1.52
Stolen Property Offenses	2	0.05
Theft From Building	1	0.03
Theft From Motor Vehicle	4	0.11
Weapon Law Violations	2	0.05

Jefferson Co SOIndex Offense Count<br/>87Crime Rate<br/>2.33Population<br/>37,395

# **Kearneysville SP**

Offense	Offense	Crime Rate (per 1,000 persons)
Aggravated Assault	12	N/A
All Other Larceny	35	N/A
Arson	1	N/A
Burglary/Breaking & Entering	91	N/A
Counterfeiting/Forgery	20	N/A
Credit Card/Automatic Teller Fraud	3	N/A
Destruction/Damage/Vandalism of Property	182	N/A
Drug Equipment Violations	1	N/A
Drug/Narcotic Violations	38	N/A
Embezzlement	9	N/A
Extortion/Blackmail	1	N/A
False Pretenses/Swindle/Confidence Game	20	N/A
Forcible Fondling	2	N/A

Forcible Rape	1	N/A
Forcible Sodomy	1	N/A
Impersonation	4	N/A
Incest	2	N/A
Intimidation	16	N/A
Motor Vehicle Theft	35	N/A
Purse-snatching	5	N/A
Robbery	3	N/A
Shoplifting	45	N/A
Simple Assault	124	N/A
Statutory Rape	1	N/A
Stolen Property Offenses	4	N/A
Theft From Building	28	N/A
Theft From Coin Operated Machine or Device	7	N/A
Theft From Motor Vehicle	48	N/A
Theft of Motor Vehicle Parts/Accessories	68	N/A
Weapon Law Violations	10	N/A

Index Offense CountCrime RatePopulationKearneysville SP378

#### Ranson PD

Offense	Offense	Crime Rate (per 1,000 persons)
Aggravated Assault	3	0.91
All Other Larceny	7	2.13
Burglary/Breaking & Entering	1	0.30
Counterfeiting/Forgery	1	0.30
Destruction/Damage/Vandalism of Property	3	0.91
Drug/Narcotic Violations	10	3.04
False Pretenses/Swindle/Confidence Game	1	0.30
Forcible Rape	1	0.30
Intimidation	3	0.91
Motor Vehicle Theft	3	0.91
Shoplifting	2	0.61
Simple Assault	20	6.08
Weapon Law Violations	1	0.30

Ranson PD Index Offense Count 7 Crime Rate Population 3,291

# **Shepherd College**

Offense	Offense	Crime Rate (per 1,000 persons)
All Other Larceny	12	N/A
Arson	1	N/A
Burglary/Breaking & Entering	1	N/A
Destruction/Damage/Vandalism of Property	11	N/A
Drug/Narcotic Violations	4	N/A
Forcible Fondling	2	N/A
Intimidation	1	N/A

Shoplifting	1		N/A
Simple Assault	1		N/A
Theft From Building	8		N/A
Theft From Motor Vehicle	4		N/A
Shepherd College	Index Offense Count 26	Crime Rate	<u>Population</u>
Chiophora Conogo	Index Offense	Crime Rate	Population
Jefferson	541	11.95	45,255

# **KANAWHA**

#### **BCI - SO Charleston**

Offense	Offense	Crime Rate (per 1,000 persons)
Drug Equipment Violations	1	N/A
Drug/Narcotic Violations	41	N/A
Simple Assault	1	N/A
Stolen Property Offenses	1	N/A
Weapon Law Violations	2	N/A

BCI - SO Charleston 0 Crime Rate Population

## **Charleston PD**

Offense	Offense	Crime Rate (per 1,000 persons)
Aggravated Assault	466	9.04
All Other Larceny	1,344	26.08
Arson	36	0.70
Assisting or Promoting Prostitution	25	0.49
Burglary/Breaking & Entering	964	18.71
Counterfeiting/Forgery	225	4.37
Credit Card/Automatic Teller Fraud	140	2.72
Destruction/Damage/Vandalism of Property	1,068	20.72
Drug Equipment Violations	19	0.37
Drug/Narcotic Violations	405	7.86
Embezzlement	41	0.80
False Pretenses/Swindle/Confidence Game	82	1.59
Forcible Fondling	21	0.41
Forcible Rape	17	0.33
Forcible Sodomy	12	0.23
Impersonation	39	0.76
Intimidation	235	4.56
Kidnaping/Abduction	23	0.45
Motor Vehicle Theft	430	8.34
Murder and Nonnegligent Manslaughter	11	0.21
Pocket-picking	1	0.02
Prostitution	11	0.21
Robbery	157	3.05

Sexual Assault With An Object	13	0.2	25	
Shoplifting	421	8.1	17	
Simple Assault	1,344	26.0	08	
Statutory Rape	7	0.1	14	
Stolen Property Offenses	85	1.6	<b>35</b>	
Theft From Building	6	0.1	12	
Theft From Coin Operated Machine or Dev	/ice 3	0.0	06	
Theft From Motor Vehicle	942	18.28		
Theft of Motor Vehicle Parts/Accessories	24	0.4	17	
Weapon Law Violations	107	2.0	08	
lu luu O	<b>"</b>	Oriena Data	Danulation	
	ffense Count I,786	<u>Crime Rate</u> 92.87	Population 51,536	
_	,,,,,,,,,,,,,,,,,,,,,,,,,,,,,,,,,,,,,,,	02.01	01,000	
Chesapeake PD			_	
Offense	Offense	Crime Rate (pe	er 1,000 persons)	
Aggravated Assault	1	0.6	33	
All Other Larceny	7	4.4	11	
Burglary/Breaking & Entering	11	6.9	93	
Counterfeiting/Forgery	2	1.2	26	
Destruction/Damage/Vandalism of Proper	ty <sub>2</sub>	1.2	26	
Drug/Narcotic Violations	1	0.6	33	
Intimidation	1	0.6	33	
Motor Vehicle Theft	1	0.6	33	
Shoplifting	3	1.8	39	
Simple Assault	4	2.52		
Theft From Motor Vehicle	5	3.1	15	
Index O	ffense Count	Crime Rate	<u>Population</u>	
Chesapeake PD	28	17.63	1,588	
DNR - 5 - Kanawha				
Offense	Offense	Crime Rate (pe	er 1,000 persons)	
Counterfeiting/Forgery	1		N/A	
Drug/Narcotic Violations	6		N/A	
_				
Index O DNR - 5 - Kanawha	ffense Count 0	Crime Rate	<u>Population</u>	
Dunbar PD				
Offense	Offense	Crimo Boto (no	er 1,000 persons)	
Aggravated Assault		-		
All Other Larceny	16	2.0		
Arson	100	12.67		
	4	0.51		
Burglary/Breaking & Entering	93	11.7		
Counterfeiting/Forgery Credit Card/Automatic Teller Fraud	35	4.4		
	13	1.6		
Destruction/Damage/Vandalism of Proper		15.4		
Drug Equipment Violations	2	0.2	25	

**Drug/Narcotic Violations** 

2.28

18

Embezzlement	2	0.25	
False Pretenses/Swindle/Confidence Game	8	1.01	
Forcible Fondling	2	0.25	
Impersonation	2	0.25	
Intimidation	6	0.76	
Kidnaping/Abduction	1	0.13	
Motor Vehicle Theft	34	4.31	
Robbery	5	0.63	
Shoplifting	28	3.55	
Simple Assault	147	18.63	
Theft From Building	37	4.69	
Theft From Motor Vehicle	47	5.96	
Theft of Motor Vehicle Parts/Accessories	2	0.25	
Weapon Law Violations	4	0.51	
Index Offe	Causet	Crime Bate - Benulation	
Index Offe Dunbar PD 36		Crime Rate Population 45.88 7,890	
		7,000	
FIRE MARSHAL - Kanawha			
Offense	Offense	Crime Rate (per 1,000 persons)	
Arson	20	N/A	
Indox Offo	nco Count	Crime Rate Population	
Index Offe FIRE MARSHAL - Kanawha	iise Count	Crime Nate Population	
Glasgow PD			
Offense	Offense	Crime Rate (per 1,000 persons)	
All Other Larceny	Offense 5	Crime Rate (per 1,000 persons) 6.61	
All Other Larceny Burglary/Breaking & Entering			
All Other Larceny Burglary/Breaking & Entering Destruction/Damage/Vandalism of Property	5	6.61	
All Other Larceny Burglary/Breaking & Entering	5 3	6.61 3.96	
All Other Larceny Burglary/Breaking & Entering Destruction/Damage/Vandalism of Property	5 3 4	6.61 3.96 5.28	
All Other Larceny Burglary/Breaking & Entering Destruction/Damage/Vandalism of Property Drug/Narcotic Violations	5 3 4 1	6.61 3.96 5.28 1.32	
All Other Larceny Burglary/Breaking & Entering Destruction/Damage/Vandalism of Property Drug/Narcotic Violations Simple Assault Theft From Building	5 3 4 1 1 4	6.61 3.96 5.28 1.32 1.32 5.28	
All Other Larceny Burglary/Breaking & Entering Destruction/Damage/Vandalism of Property Drug/Narcotic Violations Simple Assault Theft From Building Index Offe	5 3 4 1 1 4 nse Count	6.61 3.96 5.28 1.32 1.32 5.28 Crime Rate Population	
All Other Larceny Burglary/Breaking & Entering Destruction/Damage/Vandalism of Property Drug/Narcotic Violations Simple Assault Theft From Building  Index Offe Glasgow PD 12	5 3 4 1 1 4 nse Count	6.61 3.96 5.28 1.32 1.32 5.28	
All Other Larceny Burglary/Breaking & Entering Destruction/Damage/Vandalism of Property Drug/Narcotic Violations Simple Assault Theft From Building  Index Offe Glasgow PD 12 Kanawha Co Parks	5 3 4 1 1 4 nse Count	6.61 3.96 5.28 1.32 1.32 5.28  Crime Rate 15.85 Population 757	
All Other Larceny Burglary/Breaking & Entering Destruction/Damage/Vandalism of Property Drug/Narcotic Violations Simple Assault Theft From Building  Index Offe Glasgow PD 12 Kanawha Co Parks Offense	5 3 4 1 1 4 nse Count	6.61 3.96 5.28 1.32 1.32 5.28 Crime Rate Population	
All Other Larceny Burglary/Breaking & Entering Destruction/Damage/Vandalism of Property Drug/Narcotic Violations Simple Assault Theft From Building  Index Offe Glasgow PD 12 Kanawha Co Parks Offense All Other Larceny	5 3 4 1 1 4 mse Count	6.61 3.96 5.28 1.32 1.32 5.28  Crime Rate 15.85 Population 757	
All Other Larceny Burglary/Breaking & Entering Destruction/Damage/Vandalism of Property Drug/Narcotic Violations Simple Assault Theft From Building  Index Offe Glasgow PD 12 Kanawha Co Parks Offense All Other Larceny Burglary/Breaking & Entering	5 3 4 1 1 4 nse Count	6.61 3.96 5.28 1.32 1.32 5.28  Crime Rate Population 15.85 Population 757  Crime Rate (per 1,000 persons)	
All Other Larceny Burglary/Breaking & Entering Destruction/Damage/Vandalism of Property Drug/Narcotic Violations Simple Assault Theft From Building  Index Offe Glasgow PD 12 Kanawha Co Parks Offense All Other Larceny	5 3 4 1 1 4 nse Count	6.61 3.96 5.28 1.32 1.32 5.28  Crime Rate 15.85 Population 757  Crime Rate (per 1,000 persons) N/A	
All Other Larceny Burglary/Breaking & Entering Destruction/Damage/Vandalism of Property Drug/Narcotic Violations Simple Assault Theft From Building  Index Offe Glasgow PD 12 Kanawha Co Parks Offense All Other Larceny Burglary/Breaking & Entering Destruction/Damage/Vandalism of Property Drug/Narcotic Violations	5 3 4 1 1 4 nse Count	6.61 3.96 5.28 1.32 1.32 5.28  Crime Rate Population 757  Crime Rate (per 1,000 persons) N/A N/A	
All Other Larceny Burglary/Breaking & Entering Destruction/Damage/Vandalism of Property Drug/Narcotic Violations Simple Assault Theft From Building  Index Offe Glasgow PD 12 Kanawha Co Parks Offense All Other Larceny Burglary/Breaking & Entering Destruction/Damage/Vandalism of Property	5 3 4 1 1 4 nse Count	6.61 3.96 5.28 1.32 1.32 5.28  Crime Rate 15.85 Population 757  Crime Rate (per 1,000 persons) N/A N/A N/A N/A	
All Other Larceny Burglary/Breaking & Entering Destruction/Damage/Vandalism of Property Drug/Narcotic Violations Simple Assault Theft From Building  Index Offe Glasgow PD 12 Kanawha Co Parks Offense All Other Larceny Burglary/Breaking & Entering Destruction/Damage/Vandalism of Property Drug/Narcotic Violations	5 3 4 1 1 4 nse Count 2 Offense 4 1 1	6.61 3.96 5.28 1.32 1.32 5.28  Crime Rate Population 15.85 Population 757  Crime Rate (per 1,000 persons) N/A N/A N/A N/A N/A N/A	
All Other Larceny Burglary/Breaking & Entering Destruction/Damage/Vandalism of Property Drug/Narcotic Violations Simple Assault Theft From Building  Index Offe Glasgow PD 12 Kanawha Co Parks Offense All Other Larceny Burglary/Breaking & Entering Destruction/Damage/Vandalism of Property Drug/Narcotic Violations Simple Assault Theft From Building	5 3 4 1 1 4 nse Count   Offense 4 1 1 1 1 1 1	6.61 3.96 5.28 1.32 1.32 5.28  Crime Rate 15.85 Population 757  Crime Rate (per 1,000 persons) N/A	
All Other Larceny Burglary/Breaking & Entering Destruction/Damage/Vandalism of Property Drug/Narcotic Violations Simple Assault Theft From Building  Index Offe Glasgow PD 12 Kanawha Co Parks Offense All Other Larceny Burglary/Breaking & Entering Destruction/Damage/Vandalism of Property Drug/Narcotic Violations Simple Assault Theft From Building  Index Offe	5 3 4 1 1 4 nse Count   Offense 4 1 1 1 1 1 1	6.61 3.96 5.28 1.32 1.32 5.28  Crime Rate 757  Crime Rate (per 1,000 persons)  N/A N/A N/A N/A N/A N/A N/A N/A N/A	
All Other Larceny Burglary/Breaking & Entering Destruction/Damage/Vandalism of Property Drug/Narcotic Violations Simple Assault Theft From Building  Index Offe Glasgow PD 12 Kanawha Co Parks Offense All Other Larceny Burglary/Breaking & Entering Destruction/Damage/Vandalism of Property Drug/Narcotic Violations Simple Assault Theft From Building  Index Offe Kanawha Co Parks 6	5 3 4 1 1 4 nse Count   Offense 4 1 1 1 1 1 1	6.61 3.96 5.28 1.32 1.32 5.28  Crime Rate 15.85 Population 757  Crime Rate (per 1,000 persons) N/A	
All Other Larceny Burglary/Breaking & Entering Destruction/Damage/Vandalism of Property Drug/Narcotic Violations Simple Assault Theft From Building  Index Offe Glasgow PD 12 Kanawha Co Parks Offense All Other Larceny Burglary/Breaking & Entering Destruction/Damage/Vandalism of Property Drug/Narcotic Violations Simple Assault Theft From Building  Index Offe	5 3 4 1 1 4 nse Count   Offense 4 1 1 1 1 1 1	6.61 3.96 5.28 1.32 1.32 5.28  Crime Rate 15.85 Population 757  Crime Rate (per 1,000 persons) N/A	

Aggravated Assault	126	1.29
All Other Larceny	548	5.63
Arson	40	0.41
Burglary/Breaking & Entering	657	6.75
Counterfeiting/Forgery	120	1.23
Credit Card/Automatic Teller Fraud	28	0.29
Destruction/Damage/Vandalism of Property	594	6.10
Drug Equipment Violations	32	0.33
Drug/Narcotic Violations	174	1.79
Embezzlement	8	0.08
False Pretenses/Swindle/Confidence Game	31	0.32
Forcible Fondling	15	0.15
Forcible Rape	17	0.17
Forcible Sodomy	3	0.03
Impersonation	4	0.04
Intimidation	44	0.45
Kidnaping/Abduction	13	0.13
Motor Vehicle Theft	173	1.78
Murder and Nonnegligent Manslaughter	4	0.04
Pornography/Obscene Material	1	0.01
Prostitution	1	0.01
Purse-snatching	2	0.02
Robbery	28	0.29
Sexual Assault With An Object	4	0.04
Shoplifting	54	0.55
Simple Assault	909	9.34
Statutory Rape	1	0.01
Stolen Property Offenses	59	0.61
Theft From Building	17	0.17
Theft From Coin Operated Machine or Device	4	0.04
Theft From Motor Vehicle	301	3.09
Theft of Motor Vehicle Parts/Accessories	10	0.10
Weapon Law Violations	86	0.88
Welfare Fraud	1	0.01
Wire Fraud	1	0.01

	Index Offense Count	Crime Rate	<u>Population</u>
Kanawha Co SO	1,941	19.95	97,298

# Marmet PD

Offense	Offense	Crime Rate (per 1,000 persons)
All Other Larceny	4	2.42
Burglary/Breaking & Entering	4	2.42
Motor Vehicle Theft	1	0.61
Purse-snatching	1	0.61
Theft From Building	4	2.42
Theft From Motor Vehicle	6	3.64

Marmet PD	Index Offer 20		Crime Rate 12.12	Population 1,650
Nitro PD				
Offense		Offense	Crime Rate (pe	er 1,000 persons)
Aggravated Assault		13	1.9	
All Other Larceny		115	17. <sup>-</sup>	
Arson		2	0.:	
Burglary/Breaking & Entering		32	4.7	
Counterfeiting/Forgery		40	5.9	
Credit Card/Automatic Teller Fr	aud	1	0.	
Destruction/Damage/Vandalism	of Property	82	12.	
Drug/Narcotic Violations		17	2.9	
Embezzlement		4	0.9	
False Pretenses/Swindle/Confid	dence Game	5	0.7	
Forcible Fondling		1	0.	
Intimidation		9	1.3	
Kidnaping/Abduction		1	0.	
Motor Vehicle Theft		10	1.4	
Robbery		2	0.3	
Sexual Assault With An Object		1	0.	
Shoplifting		66	9.8	
Simple Assault		69	10.2	
Theft From Motor Vehicle		15	2.2	
Weapon Law Violations		5	0.7	
·				
Nitro PD	Index Offer 253		<u>Crime Rate</u> 37.61	Population 6,727
<b>Protective Services-Ca</b>	apitol			
Offense	•	Offense	Crime Rate (po	er 1,000 persons)
All Other Larceny		9		N/A
Burglary/Breaking & Entering		1		N/A
Destruction/Damage/Vandalism	of Property	10		N/A
<b>Drug Equipment Violations</b>		1		N/A
Pornography/Obscene Material		1		N/A
Simple Assault		3		N/A
Theft From Motor Vehicle		1		N/A
Weapon Law Violations		2		N/A
		_		
Protective Services-Capitol	Index Offer 11		<u>Crime Rate</u>	<u>Population</u>
Quincy SP				
Offense		Offense	Crime Rate (po	er 1,000 persons)
Aggravated Assault		10		N/A
All Other Larceny		74		N/A
Arson		9		N/A
Burglary/Breaking & Entering		92		N/A
		~ <b>~</b>		

Counterfeiting/Forgery	21	N/A
Credit Card/Automatic Teller Fraud	5	N/A
Destruction/Damage/Vandalism of Property	_	
-	145	N/A
Drug Equipment Violations	1	N/A
Drug/Narcotic Violations	30	N/A
Embezzlement	3	N/A
False Pretenses/Swindle/Confidence Game	7	N/A
Forcible Fondling	1	N/A
Forcible Rape	3	N/A
Incest	1	N/A
Intimidation	11	N/A
Motor Vehicle Theft	49	N/A
Purse-snatching	2	N/A
Robbery	4	N/A
Shoplifting	10	N/A
Simple Assault	79	N/A
Stolen Property Offenses	9	N/A
Theft From Building	14	N/A
Theft From Coin Operated Machine or Device	2	N/A
Theft From Motor Vehicle	75	N/A
Theft of Motor Vehicle Parts/Accessories	59	N/A
Weapon Law Violations	2	N/A

Index Offense Count Crime Rate Population 394

**So Charleston SP** 

**Quincy SP** 

Offense	Offense	Crime Rate (per 1,000 persons)
Aggravated Assault	40	N/A
All Other Larceny	217	N/A
Arson	2	N/A
Burglary/Breaking & Entering	195	N/A
Counterfeiting/Forgery	58	N/A
Credit Card/Automatic Teller Fraud	3	N/A
Destruction/Damage/Vandalism of Property	279	N/A
Drug/Narcotic Violations	121	N/A
Embezzlement	3	N/A
False Pretenses/Swindle/Confidence Game	32	N/A
Forcible Fondling	8	N/A
Forcible Rape	3	N/A
Forcible Sodomy	1	N/A
Impersonation	4	N/A
Intimidation	20	N/A
Kidnaping/Abduction	3	N/A
Motor Vehicle Theft	79	N/A
Sexual Assault With An Object	2	N/A
Shoplifting	10	N/A
Simple Assault	244	N/A

Statutory Rape	1	N/A
Stolen Property Offenses	6	N/A
Theft From Motor Vehicle	650	N/A
Theft of Motor Vehicle Parts/Accessories	139	N/A
Weapon Law Violations	12	N/A
Wire Fraud	1	N/A

Index Offense Count Crime Rate Population

So Charleston SP 1,333

#### South Charleston PD

Offense	Offense	Crime Rate (per 1,000 persons)
Aggravated Assault	44	3.39
All Other Larceny	154	11.87
Arson	2	0.15
Burglary/Breaking & Entering	123	9.48
Counterfeiting/Forgery	74	5.71
Credit Card/Automatic Teller Fraud	24	1.85
Destruction/Damage/Vandalism of Property	332	25.60
Drug Equipment Violations	4	0.31
Drug/Narcotic Violations	102	7.86
Embezzlement	8	0.62
False Pretenses/Swindle/Confidence Game	22	1.70
Forcible Fondling	5	0.39
Forcible Rape	5	0.39
Impersonation	3	0.23
Intimidation	42	3.24
Kidnaping/Abduction	3	0.23
Motor Vehicle Theft	42	3.24
Purse-snatching	1	0.08
Robbery	17	1.31
Sexual Assault With An Object	1	0.08
Shoplifting	235	18.12
Simple Assault	214	16.50
Statutory Rape	1	0.08
Stolen Property Offenses	5	0.39
Theft From Building	12	0.93
Theft From Coin Operated Machine or Device	4	0.31
Theft From Motor Vehicle	142	10.95
Theft of Motor Vehicle Parts/Accessories	3	0.23
Weapon Law Violations	15	1.16

South Charleston PD | Index Offense Count | Crime Rate | Population | 12,969 | 12,969

## St Albans PD

Offense	Offense	Crime Rate (per 1,000 persons)
Aggravated Assault	11	0.98
All Other Larceny	147	13.13

Arson	4	0.3	36
Burglary/Breaking & Entering	88	7.8	86
Counterfeiting/Forgery	31	2.	77
Credit Card/Automatic Teller Fraud	4	0.:	36
Destruction/Damage/Vandalism of Propert	У 16		43
Drug/Narcotic Violations	2	0.	
Embezzlement	1	0.0	-
False Pretenses/Swindle/Confidence Game	-		07
Forcible Fondling	2		18
Forcible Rape	2	0. 0.	-
Forcible Sodomy	3	-	27
Intimidation	3		27
Kidnaping/Abduction	1	0.0	
Motor Vehicle Theft	45	4.0	
Purse-snatching	1	0.0	
Robbery	6	-	54
Sexual Assault With An Object	1	0.0	
Shoplifting			09 16
Simple Assault	13 72		10 52
Theft From Building	73		
Theft From Coin Operated Machine or Dev	4 ice o		36
Theft From Motor Vehicle	_	_	18
Theft of Motor Vehicle Parts/Accessories	52	4.0	
Weapon Law Violations	19		70
Weapon Law Violations	1	0.0	09
	<u>fense Count</u>	Crime Rate	<b>Population</b>
St Albans PD	390	34.83	11,198
tf Metro Drug Enforcement			
Offense	Offense	Crime Rate (pe	er 1,000 persons)
Drug Equipment Violations	44		N/A
Drug/Narcotic Violations	122		N/A
Index Of tf Metro Drug Enforcement	fense Count 0	Crime Rate	<u>Population</u>
•	U		
Turnpike - Kanawha			
Offense	Offense	Crime Rate (po	er 1,000 persons)
Destruction/Damage/Vandalism of Propert	у з		N/A
Drug/Narcotic Violations	16		N/A
False Pretenses/Swindle/Confidence Game	9 1		N/A
Simple Assault	2		N/A
Index Of	fense Count	Crime Rate	<b>Population</b>
Turnpike - Kanawha	0	<u> </u>	- opaianon
WVSC Security			
Offense	Offense	Crime Rate (po	er 1,000 persons)
Aggravated Assault	3		N/A
All Other Larceny	2		N/A
•	_		- 4// 1

Arson	1	N/A
Burglary/Breaking & Entering	9	N/A
Destruction/Damage/Vandalism of Property	28	N/A
Drug/Narcotic Violations	4	N/A
Forcible Rape	1	N/A
Intimidation	9	N/A
Motor Vehicle Theft	1	N/A
Simple Assault	12	N/A
Theft From Building	29	N/A
Theft From Coin Operated Machine or Device	1	N/A
Theft From Motor Vehicle	2	N/A
Weapon Law Violations	1	N/A

Kanawha Index Offense Crime Rate Population 10,366 54.10 191,613

## **Lewis**

**DNR - 3 - Lewis** 

Offense	Offense	Crime Rate (per 1,000 persons)
Drug/Narcotic Violations	2	N/A

**FIRE MARSHAL - Lewis** 

Offense Offense Crime Rate (per 1,000 persons)

2 N/A

Index Offense Count Crime Rate Population

FIRE MARSHAL - Lewis

#### **Lewis Co SO**

Offense	Offense	Crime Rate (per 1,000 persons)
Aggravated Assault	2	0.15
All Other Larceny	3	0.23
Burglary/Breaking & Entering	2	0.15
Counterfeiting/Forgery	1	0.08
Destruction/Damage/Vandalism of Property	10	0.77
Drug/Narcotic Violations	2	0.15
False Pretenses/Swindle/Confidence Game	1	0.08
Forcible Fondling	1	0.08
Intimidation	2	0.15
Kidnaping/Abduction	1	0.08
Motor Vehicle Theft	1	0.08
Simple Assault	28	2.16
Theft From Building	1	0.08

Theft From Motor Vehicle	_	5	0.3	39
Theft of Motor Vehicle Parts/Accesso	ries	2	0.1	15
Lewis Co SO	ex Offen 16	se Count	Crime Rate 1.24	Population 12,944
Weston PD				
Offense		Offense	Crime Rate (pe	er 1,000 persons)
Aggravated Assault	_	2	0.4	
All Other Larceny		2	0.4	
Destruction/Damage/Vandalism of Pr	operty	5	1.1	
Drug/Narcotic Violations		11	2.5	-
False Pretenses/Swindle/Confidence	Game	1	0.2	
Intimidation		2	0.4	
Motor Vehicle Theft		1	0.2	
Shoplifting		4	0.9	
Simple Assault		- 17	4.0	
•				
Weston PD		se Count	Crime Rate	Population
Weston PD	9		2.12	4,251
Weston SP				
Offense	_	Offense	Crime Rate (pe	er 1,000 persons)
Aggravated Assault		2		N/A
All Other Larceny		33		N/A
Arson		1		N/A
Burglary/Breaking & Entering		14		N/A
Counterfeiting/Forgery		7		N/A
Credit Card/Automatic Teller Fraud		1		N/A
Destruction/Damage/Vandalism of Pr	operty	43		N/A
Drug/Narcotic Violations		22		N/A
False Pretenses/Swindle/Confidence	Game	19		N/A
Forcible Fondling		5		N/A
Forcible Rape		2		N/A
Impersonation		2		N/A
Intimidation		6		N/A
Motor Vehicle Theft		9		N/A
Murder and Nonnegligent Manslaugh	ter	1		N/A
Sexual Assault With An Object		1		N/A
Shoplifting		3		N/A
Simple Assault		25		N/A
Theft From Building		1		N/A
Theft From Coin Operated Machine o	r Device	2		N/A
Theft From Motor Vehicle		21		N/A
Theft of Motor Vehicle Parts/Accesso	ries	1		N/A
Weapon Law Violations		1		N/A
•		-		
Ind Weston SP	ex Offen 89	se Count	Crime Rate	<u>Population</u>

**Weston SP** 

# Lewis

Index Offense	<b>Crime Rate</b>	<b>Population</b>
114	6.63	17,195

# Lincoln

Hamlin	SP
--------	----

Offense	Offense	Crime Rate (p	er 1,000 persons)
Aggravated Assault	36		N/A
All Other Larceny	142		N/A
Arson	6		N/A
Burglary/Breaking & Entering	173		N/A
Counterfeiting/Forgery	16		N/A
Credit Card/Automatic Teller Fraud	3		N/A
Destruction/Damage/Vandalism of Property	У 175		N/A
Drug Equipment Violations	2		N/A
Drug/Narcotic Violations	70		N/A
Embezzlement	1		N/A
False Pretenses/Swindle/Confidence Gam	e 10		N/A
Forcible Fondling	5		N/A
Forcible Sodomy	2		N/A
Impersonation	1		N/A
Incest	1		N/A
Intimidation	36		N/A
Kidnaping/Abduction	1		N/A
Motor Vehicle Theft	80		N/A
Robbery	4		N/A
Sexual Assault With An Object	4		N/A
Shoplifting	5		N/A
Simple Assault	295		N/A
Statutory Rape	3		N/A
Stolen Property Offenses	3		N/A
Theft From Building	36		N/A
Theft From Coin Operated Machine or Dev	ice 2		N/A
Theft From Motor Vehicle	32		N/A
Theft of Motor Vehicle Parts/Accessories	56		N/A
Weapon Law Violations	5		N/A
Wire Fraud	1		N/A
Hamlin SP	fense Count 566	Crime Rate	<u>Population</u>
ı	nday Offanaa	Crima Data	Danulation

Lincoln

566

# Logan

# **Chapmanville PD**

Offense	Offense	Crime Rate (pe	er 1,000 persons)
Aggravated Assault	10	8.8	54
All Other Larceny	17	14.	52
Burglary/Breaking & Entering	9	7.0	69
Counterfeiting/Forgery	13	11.	10
Destruction/Damage/Vandalism of Property	22	18.	79
Drug Equipment Violations	1	0.8	85
Drug/Narcotic Violations	16	13.0	
Impersonation	1	0.8	85
Intimidation	7	5.9	
Motor Vehicle Theft	1	0.8	85
Prostitution	1	0.8	
Purse-snatching	1	0.8	
Robbery	1	0.8	
Shoplifting	9	7.0	69
Simple Assault	9	7.0	
Theft From Building	5	4.:	
Theft From Motor Vehicle	13	11.	
Theft of Motor Vehicle Parts/Accessories	4	3.4	
Weapon Law Violations	1	0.	
·			
Index Offe		Crime Rate	Population 4 4 7 4
Chapmanville PD 70		59.78	1,171
DNR - 5 - Logan			
Offense	Offense	Crime Rate (pe	er 1,000 persons)
Drug/Narcotic Violations	1		N/A
Index Offe	nse Count	Crime Rate	<u>Population</u>
DNR - 5 - Logan 0	noo ooun	<u> </u>	<u>. • paration</u>
FIRE MARSHAL - Logan			
Offense	Offense	Crime Rate (pe	er 1,000 persons)
Arson	9		N/A
Weapon Law Violations	1		N/A
		0: 5:	
Index Offe FIRE MARSHAL - Logan 0	nse Count	Crime Rate	<u>Population</u>
_			
Logan Co SO			
Offense	Offense	Crime Rate (pe	er 1,000 persons)
Aggravated Assault	5	0.	15
All Other Larceny	17	0.9	52
Burglary/Breaking & Entering	8	0.2	24
Destruction/Damage/Vandalism of Property	12	0.3	37
Drug/Narcotic Violations	10	0.3	31
False Pretenses/Swindle/Confidence Game	4	0.	12
Intimidation	3	0.0	09
Motor Vehicle Theft	3	0.0	09
Robbery	2	0.0	06

Shoplifting	1	0.0	03
Simple Assault	34	1.0	04
Theft From Building	2	0.0	
Theft From Motor Vehicle	3	0.0	
Theft of Motor Vehicle Parts/Accessories	2	0.0	
Weapon Law Violations	1	0.0	
·	ense Count 13	Crime Rate 1.32	Population 32,695
Logan PD			
Offense	Offense	Crime Rate (pe	er 1,000 persons)
Aggravated Assault	12	7.7	72
All Other Larceny	5	3.2	22
Burglary/Breaking & Entering	21	13.	50
Counterfeiting/Forgery	5	3.2	22
Destruction/Damage/Vandalism of Property	<b>/</b> 53	34.0	08
Drug/Narcotic Violations	18	11.	58
Embezzlement	2	1.2	29
Forcible Rape	1	0.0	64
Intimidation	6	3.8	36
Motor Vehicle Theft	7	4.5	50
Purse-snatching	1	0.0	64
Robbery	4	2.5	57
Shoplifting	169	108.0	68
Simple Assault	44	28.3	30
Stolen Property Offenses	1	0.0	64
Theft From Building	23	14.7	79
Theft From Coin Operated Machine or Devi	c€ 1	0.0	64
Theft From Motor Vehicle	18	11.	58
Theft of Motor Vehicle Parts/Accessories	11	7.0	07
Weapon Law Violations	3	1.9	93
	ense Count 73	Crime Rate 175.56	Population 1,555
Logan SP			
Offense	Offense	Crime Rate (pe	er 1,000 persons)
Aggravated Assault	109		N/A
All Other Larceny	85		N/A
Arson	11		N/A
Assisting or Promoting Prostitution	3		N/A
Burglary/Breaking & Entering	225		N/A
Counterfeiting/Forgery	50		N/A
Credit Card/Automatic Teller Fraud	1		N/A
Destruction/Damage/Vandalism of Property	354		N/A
Drug Equipment Violetians	_		

**Drug Equipment Violations** 

**False Pretenses/Swindle/Confidence Game** 

**Drug/Narcotic Violations** 

N/A

N/A

N/A

2

195

25

Forcible Fondling	7	N/A
Forcible Rape	3	N/A
Forcible Sodomy	7	N/A
Impersonation	11	N/A
Intimidation	100	N/A
Kidnaping/Abduction	3	N/A
Motor Vehicle Theft	103	N/A
Pocket-picking	1	N/A
Prostitution	2	N/A
Purse-snatching	1	N/A
Robbery	9	N/A
Sexual Assault With An Object	7	N/A
Shoplifting	23	N/A
Simple Assault	309	N/A
Statutory Rape	7	N/A
Stolen Property Offenses	15	N/A
Theft From Building	176	N/A
Theft From Motor Vehicle	122	N/A
Theft of Motor Vehicle Parts/Accessories	210	N/A
Weapon Law Violations	27	N/A
Welfare Fraud	2	N/A
Wire Fraud	7	N/A

Logan SP <u>Index Offense Count Crime Rate Population</u>
1,067

## Man PD

Offense	Offense	Crime Rate (per 1,000 persons)
Aggravated Assault	2	2.72
Arson	1	1.36
Burglary/Breaking & Entering	1	1.36
Counterfeiting/Forgery	1	1.36
Drug/Narcotic Violations	7	9.51
Intimidation	1	1.36
Robbery	2	2.72
Simple Assault	4	5.43
Theft From Motor Vehicle	1	1.36
Weapon Law Violations	1	1.36
	Index Offense Count	Crime Rate Population
Man PD	6	8.15 736

#### tf US 119 Task Force

Offense	Offense	Crime Rate (p	er 1,000 persons)
Drug/Narcotic Violations	77		N/A
tf US 119 Task Force	Index Offense Count 0	Crime Rate	<u>Population</u>

## West Logan PD

Offense		Offense	Crime Rate (pe	er 1,000 persons)
All Other Larceny		1	2.4	49
Theft From Building		2	4.9	99
Theft From Motor Vehicle		1	2.4	49
West Logan PD	Index Offe 4	ense Count	Crime Rate 9.98	Population 401
Logon	<u>Inc</u>	dex Offense	Crime Rate	<b>Population</b>
Logan		1,463	40.02	36,558
MARION				
BCI - Fairmont				
Offense		Offense	Crime Rate (po	er 1,000 persons)
Drug/Narcotic Violations		22		N/A
Embezzlement		2		N/A
BCI - Fairmont	Index Offe 0	ense Count	Crime Rate	<u>Population</u>
DNR - 1 - Marion				
Offense		Offense	Crime Rate (no	er 1,000 persons)
Drug/Narcotic Violations		3	Offine Rate (pr	N/A
Weapon Law Violations		5 5		N/A
		3		N/A
	Inday Offa	ense Count	Crime Rate	<u>Population</u>
DNR - 1 - Marion	index One		Crime Nate	<u>Population</u>
DNR - 1 - Marion	0		Crime Nate	<u>Population</u>
Fairmont Campus Pol	0			
Fairmont Campus Pol	0	Offense		er 1,000 persons)
Fairmont Campus Pol Offense Aggravated Assault	0	Offense 1		er 1,000 persons) N/A
Fairmont Campus Pol Offense Aggravated Assault All Other Larceny	0	Offense 1 3		er 1,000 persons) N/A N/A
Fairmont Campus Pol Offense Aggravated Assault All Other Larceny Burglary/Breaking & Entering	0	Offense 1 3 14		er 1,000 persons) N/A N/A N/A
Fairmont Campus Poloffense Aggravated Assault All Other Larceny Burglary/Breaking & Entering Counterfeiting/Forgery	ice	Offense  1 3 14 3		er 1,000 persons) N/A N/A N/A N/A
Fairmont Campus Poloffense  Aggravated Assault All Other Larceny Burglary/Breaking & Entering Counterfeiting/Forgery Destruction/Damage/Vandalist	ice	Offense  1 3 14 3 42		er 1,000 persons) N/A N/A N/A N/A N/A
Fairmont Campus Poloffense  Aggravated Assault All Other Larceny Burglary/Breaking & Entering Counterfeiting/Forgery Destruction/Damage/Vandalist Drug/Narcotic Violations	ice m of Property	Offense  1 3 14 3 42 3		er 1,000 persons)  N/A  N/A  N/A  N/A  N/A  N/A  N/A  N/
Fairmont Campus Poloffense  Aggravated Assault All Other Larceny Burglary/Breaking & Entering Counterfeiting/Forgery Destruction/Damage/Vandalist Drug/Narcotic Violations False Pretenses/Swindle/Conf	ice m of Property	Offense  1 3 14 3 42 3 1		er 1,000 persons) N/A N/A N/A N/A N/A N/A N/A N/A N/A
Fairmont Campus Poloffense  Aggravated Assault All Other Larceny Burglary/Breaking & Entering Counterfeiting/Forgery Destruction/Damage/Vandalist Drug/Narcotic Violations False Pretenses/Swindle/Confintimidation	ice m of Property	Offense  1 3 14 3 42 3 1 8		er 1,000 persons)  N/A  N/A  N/A  N/A  N/A  N/A  N/A  N/
Fairmont Campus Pole Offense Aggravated Assault All Other Larceny Burglary/Breaking & Entering Counterfeiting/Forgery Destruction/Damage/Vandalist Drug/Narcotic Violations False Pretenses/Swindle/Confintimidation Purse-snatching	ice m of Property	Offense  1 3 14 3 42 3 1 8 1		er 1,000 persons) N/A
Fairmont Campus Pole Offense Aggravated Assault All Other Larceny Burglary/Breaking & Entering Counterfeiting/Forgery Destruction/Damage/Vandalist Drug/Narcotic Violations False Pretenses/Swindle/Confundation Purse-snatching Simple Assault	ice m of Property	Offense  1 3 14 3 42 3 1 8 1 10		er 1,000 persons)  N/A  N/A  N/A  N/A  N/A  N/A  N/A  N/
Fairmont Campus Pole Offense Aggravated Assault All Other Larceny Burglary/Breaking & Entering Counterfeiting/Forgery Destruction/Damage/Vandalist Drug/Narcotic Violations False Pretenses/Swindle/Confention	ice m of Property	Offense  1 3 14 3 42 3 1 8 1 10 2		er 1,000 persons)  N/A  N/A  N/A  N/A  N/A  N/A  N/A  N/
Fairmont Campus Pole Offense Aggravated Assault All Other Larceny Burglary/Breaking & Entering Counterfeiting/Forgery Destruction/Damage/Vandalist Drug/Narcotic Violations False Pretenses/Swindle/Confinitimidation Purse-snatching Simple Assault Stolen Property Offenses	ice m of Property	Offense  1 3 14 3 42 3 1 8 1 10 2 16		er 1,000 persons)  N/A  N/A  N/A  N/A  N/A  N/A  N/A  N/
Fairmont Campus Pole Offense Aggravated Assault All Other Larceny Burglary/Breaking & Entering Counterfeiting/Forgery Destruction/Damage/Vandalist Drug/Narcotic Violations False Pretenses/Swindle/Conflintimidation Purse-snatching Simple Assault Stolen Property Offenses Theft From Building	ice m of Property idence Game	Offense  1 3 14 3 42 3 1 8 1 10 2 16 8		er 1,000 persons)  N/A  N/A  N/A  N/A  N/A  N/A  N/A  N/
Fairmont Campus Poloffense  Aggravated Assault All Other Larceny Burglary/Breaking & Entering Counterfeiting/Forgery Destruction/Damage/Vandalist Drug/Narcotic Violations False Pretenses/Swindle/Conflintimidation Purse-snatching Simple Assault Stolen Property Offenses Theft From Building	ice m of Property idence Game	Offense  1 3 14 3 42 3 1 8 1 10 2 16 8 ense Count	Crime Rate (po	er 1,000 persons)  N/A  N/A  N/A  N/A  N/A  N/A  N/A  N/
Fairmont Campus Pole Offense Aggravated Assault All Other Larceny Burglary/Breaking & Entering Counterfeiting/Forgery Destruction/Damage/Vandalist Drug/Narcotic Violations False Pretenses/Swindle/Confinition Intimidation Purse-snatching Simple Assault Stolen Property Offenses Theft From Building Theft From Motor Vehicle	ice  m of Property idence Game	Offense  1 3 14 3 42 3 1 8 1 10 2 16 8 ense Count	Crime Rate (po	er 1,000 persons)  N/A  N/A  N/A  N/A  N/A  N/A  N/A  N/
Fairmont Campus Poloffense  Aggravated Assault All Other Larceny Burglary/Breaking & Entering Counterfeiting/Forgery Destruction/Damage/Vandalist Drug/Narcotic Violations False Pretenses/Swindle/Confinition Intimidation Purse-snatching Simple Assault Stolen Property Offenses Theft From Building Theft From Motor Vehicle  Fairmont Campus Police Fairmont PD Offense	ice  m of Property idence Game	Offense  1 3 14 3 42 3 1 8 1 10 2 16 8 ense Count	Crime Rate (po	er 1,000 persons)  N/A  N/A  N/A  N/A  N/A  N/A  N/A  N/
Fairmont Campus Poloffense  Aggravated Assault All Other Larceny Burglary/Breaking & Entering Counterfeiting/Forgery Destruction/Damage/Vandalist Drug/Narcotic Violations False Pretenses/Swindle/Conflitimidation Purse-snatching Simple Assault Stolen Property Offenses Theft From Building Theft From Motor Vehicle  Fairmont Campus Police Fairmont PD	ice  m of Property idence Game	Offense  1 3 14 3 42 3 1 8 1 10 2 16 8 ense Count	Crime Rate (po	er 1,000 persons)  N/A  N/A  N/A  N/A  N/A  N/A  N/A  N/

Arson	6	0.32
Burglary/Breaking & Entering	104	5.46
Counterfeiting/Forgery	27	1.42
Credit Card/Automatic Teller Fraud	16	0.84
Destruction/Damage/Vandalism of Property	232	12.19
Drug/Narcotic Violations	30	1.58
Embezzlement	4	0.21
False Pretenses/Swindle/Confidence Game	16	0.84
Forcible Fondling	5	0.26
Forcible Rape	7	0.37
Forcible Sodomy	2	0.11
Intimidation	20	1.05
Motor Vehicle Theft	40	2.10
Murder and Nonnegligent Manslaughter	1	0.05
Purse-snatching	4	0.21
Robbery	11	0.58
Shoplifting	48	2.52
Simple Assault	177	9.30
Statutory Rape	5	0.26
Stolen Property Offenses	1	0.05
Theft From Building	66	3.47
Theft From Coin Operated Machine or Device	1	0.05
Theft From Motor Vehicle	78	4.10
Theft of Motor Vehicle Parts/Accessories	6	0.32
Weapon Law Violations	5	0.26
	-	

Fairmont PD Index Offense Count 486 Crime Rate 25.53 Population 19,036

#### **Fairmont SP**

Offense	Offense	Crime Rate (per 1,000 persons)
Aggravated Assault	11	N/A
All Other Larceny	41	N/A
Burglary/Breaking & Entering	18	N/A
Counterfeiting/Forgery	3	N/A
Credit Card/Automatic Teller Fraud	8	N/A
<b>Destruction/Damage/Vandalism of Property</b>	65	N/A
Drug/Narcotic Violations	6	N/A
Embezzlement	2	N/A
False Pretenses/Swindle/Confidence Game	35	N/A
Forcible Fondling	2	N/A
Forcible Rape	1	N/A
Intimidation	2	N/A
Kidnaping/Abduction	1	N/A
Motor Vehicle Theft	7	N/A
Negligent Manslaughter	1	N/A
Pocket-picking	1	N/A
Shoplifting	10	N/A

Simple Assault	36		N/A
Stolen Property Offenses	2		N/A
Theft From Building	5		N/A
Theft From Coin Operated Machine or Device	€ 1		N/A
Theft From Motor Vehicle	36		N/A
Theft of Motor Vehicle Parts/Accessories	13		N/A
Index Offe	nse Count	Crime Rate	<u>Population</u>
Fairmont SP 14		Crime ivate	<u>r opulation</u>
Mannington PD			
Offense	Offense	Crime Rate (n	er 1,000 persons)
Aggravated Assault	1		48
Destruction/Damage/Vandalism of Property	2	-	40 96
Drug/Narcotic Violations	3	_	96 43
Intimidation	ა 1		43 48
Simple Assault	-		
Statutory Rape	6	2.5	6 <i>1</i> 48
	1	U.	40
	nse Count	Crime Rate	Population Population
Mannington PD 1		0.48	2,091
Marion Co SO			
Offense	Offense	Crime Rate (p	er 1,000 persons)
Aggravated Assault	10	0.:	33
All Other Larceny	60	1.9	95
Arson	3	0.	10
Burglary/Breaking & Entering	64	2.0	08
Counterfeiting/Forgery	14	0.4	46
Credit Card/Automatic Teller Fraud	4	0.	13
Destruction/Damage/Vandalism of Property	148	4.	81
Drug/Narcotic Violations	7	0.:	23
Embezzlement	2	0.0	07
False Pretenses/Swindle/Confidence Game	8	0.:	26
Forcible Rape	3	0.	10
Intimidation	2	0.0	07
Motor Vehicle Theft	20	0.0	65
Pocket-picking	2	0.0	07
Purse-snatching	6	0.:	20
Robbery	4	0.	13
Shoplifting	3	0.	10
Simple Assault	115	3.	74
Theft From Building	57	1.5	85
Theft From Coin Operated Machine or Device	€ 1	0.0	03
Theft From Motor Vehicle	29	0.9	94
Theft of Motor Vehicle Parts/Accessories	20	0.0	65
Weapon Law Violations	5		16

**Index Offense Count** 

279

**Marion Co SO** 

79

Crime Rate

9.07

**Population** 

30,768

### **Monongah PD**

Offense	Offense	Crime Rate (pe	er 1,000 persons)
All Other Larceny	4	4.3	37
Credit Card/Automatic Teller Fraud	1	1.0	09
Destruction/Damage/Vandalism of Pr	operty <sub>4</sub>	4.3	37
Drug/Narcotic Violations	1	1.0	09
Intimidation	1	1.0	09
Motor Vehicle Theft	2	2.	19
Simple Assault	6	6.9	56
Stolen Property Offenses	1	1.0	09
Theft From Motor Vehicle	1	1.0	09
Ind Monongah PD	ex Offense Count 7	Crime Rate 7.65	Population 915

#### **Rivesville PD**

Offense	Offense	Crime Rate (per 1,000 persons)
Burglary/Breaking & Entering	2	2.19
Counterfeiting/Forgery	1	1.10
Destruction/Damage/Vandalism of Property	1	1.10
Simple Assault	1	1.10

Rivesville PD <u>Index Offense Count</u> <u>Crime Rate</u> <u>Population</u> 2 2.19 912

#### **TF--3 RIVERS**

 Offense
 Offense
 Crime Rate (per 1,000 persons)

 Drug/Narcotic Violations
 8
 N/A

Index Offense Count Crime Rate Population
TF--3 RIVERS
0

MARIONIndex Offense<br/>962Crime Rate<br/>17.91Population<br/>53,722

## **Marshall**

## **Benwood PD**

Offense	Offense	Crime Rate (per 1,000 persons)
Intimidation	1	0.66
Motor Vehicle Theft	1	0.66
Shoplifting	1	0.66
Simple Assault	7	4.63
Theft From Motor Vehicle	1	0.66
	Index Offense Count	Crime Rate Population
Benwood PD	3	1.98 1,512

**Cameron PD** 

OffenseOffenseCrime Rate (per 1,000 persons)Aggravated Assault108.59

All Other Larceny	6	5.15
Burglary/Breaking & Entering	4	3.44
Destruction/Damage/Vandalism of Property	9	7.73
Drug/Narcotic Violations	1	0.86
False Pretenses/Swindle/Confidence Game	2	1.72
Motor Vehicle Theft	2	1.72
Simple Assault	5	4.30
Theft From Building	4	3.44
Theft From Motor Vehicle	2	1.72
Theft of Motor Vehicle Parts/Accessories	1	0.86

Index Offense CountCrime RatePopulationCameron PD2924.911,164

## Glen Dale PD

Offense	Offense	Crime Rate (per 1,000 persons)
All Other Larceny	23	15.24
Destruction/Damage/Vandalism of Property	12	7.95
Drug Equipment Violations	1	0.66
Drug/Narcotic Violations	3	1.99
False Pretenses/Swindle/Confidence Game	2	1.33
Intimidation	2	1.33
Motor Vehicle Theft	1	0.66
Shoplifting	1	0.66
Simple Assault	6	3.98
Theft From Coin Operated Machine or Device	1	0.66
Theft From Motor Vehicle	2	1.33
Theft of Motor Vehicle Parts/Accessories	1	0.66

Glen Dale PD Index Offense Count 29 Crime Rate Population 1,509

## **Marshall Co SO**

Offense	Offense	Crime Rate (per 1,000 persons)
Aggravated Assault	19	1.01
All Other Larceny	66	3.51
Arson	1	0.05
Burglary/Breaking & Entering	47	2.50
Counterfeiting/Forgery	8	0.43
Credit Card/Automatic Teller Fraud	5	0.27
<b>Destruction/Damage/Vandalism of Property</b>	144	7.65
Drug/Narcotic Violations	34	1.81
Embezzlement	1	0.05
False Pretenses/Swindle/Confidence Game	23	1.22
Forcible Fondling	2	0.11
Forcible Rape	3	0.16
Forcible Sodomy	1	0.05
Incest	1	0.05
Intimidation	63	3.35

III la sa la silat la silat			
Kidnaping/Abduction	2	0.11	
Motor Vehicle Theft	11	0.58	
Robbery	1	0.05	
Simple Assault	143	7.60	
Stolen Property Offenses	3	0.16	
Theft From Building	1	0.05	
Theft From Coin Operated Machine or Devic	•	0.32	
Theft From Motor Vehicle	14	0.74	
Theft of Motor Vehicle Parts/Accessories	5	0.27	
Weapon Law Violations	9	0.48	
Wire Fraud	1	0.05	
Marshall Co SO 17	ense Count '3	Crime Rate Population 9.19 18,819	
Mc Mechen PD			
Offense	Offense	Crime Rate (per 1,000 persons)	
Simple Assault	3	1.61	
Mc Mechen PD Index Offe	ense Count	Crime Rate Population 0.00 1,864	
Moundsville PD			
Offense	Offense	Crime Rate (per 1,000 persons)	
Aggravated Assault	6	0.61	
All Other Larceny	59	6.04	
Arson	1	0.10	
Burglary/Breaking & Entering	49	5.01	
Counterfeiting/Forgery	7	0.72	
Credit Card/Automatic Teller Fraud	1	0.10	
Destruction/Damage/Vandalism of Property	81	8.29	
Drug/Narcotic Violations	23	2.35	
Embezzlement	1	0.10	
False Pretenses/Swindle/Confidence Game	11	1.13	
Forcible Fondling	3	0.31	
Forcible Rape	2	0.20	
Forcible Sodomy	2	0.20	
Intimidation	7	0.72	
Kidnaping/Abduction	1	0.10	
Motor Vehicle Theft	14	1.43	
Robbery	2	0.20	
Shoplifting	12	1.23	
Simple Assault	88	9.01	
Theft From Building	1	0.10	
Theft From Coin Operated Machine or Device	€ 1	0.10	
Theft From Motor Vehicle	34	3.48	
Theft of Motor Vehicle Parts/Accessories	7	0.72	
Weapon Law Violations	7	0.72	

Moundsville SP Offense         Offense         Crime Rate (p= 1,000 persons)           Aggravated Assault All Other Larceny         3         N/A           All Other Larceny         3         N/A           Counterfeiting/Forgery         3         N/A           Destruction/Damage/Nandalism of Property         11         N/A           Prug/Narcotic Violations         12         N/A           False Pretenses/Swindle/Confidence Game         13         N/A           Forcible Fondling         2         N/A           Forcible Soddomy         1         N/A           Impersonation         1         N/A           Impersonation         1         N/A           Intimidation         3         N/A           Simple Assault         12         N/A           Theft From Building         2         N/A           Theft From Motor Vehicle Parts/Accessories         7         N/A           Marshall         Index Offense         Crime Rate         Population           Marshall         18         N/A           Index Offense         Crime Rate         Population           Mason         0         N/A           Propulation         N/A           Index Offe	Moundsville PD	Index Offe 18		<u>Crime Rate</u> 19.14	Population 9,772
Aggravated Assault	Moundsville SP				
All Other Larceny 3 N/A  Counterfeiting/Forgery 3 N/A  Destruction/Damage/Vandalism of Property 11 N/A  Destruction/Damage/Vandalism of Property 11 N/A  Palse Pretenses/Swindle/Confidence Game 13 N/A  Forcible Fondling 2 N/A  Forcible Sodomy 1 N/A  Impersonation 1 N/A  Impersonation 1 N/A  Simple Assault 12 N/A  Theft From Building 2 N/A  Theft From Motor Vehicle 1 N/A  Theft of Motor Vehicle Parts/Accessories 7 N/A  Marshall 18 N/A  Marshall 19 N/A  Mason  DNR - 5 - Mason  Offense Offense Count 0  FIRE MARSHAL - Mason  Offense Offense Count 0  FIRE MARSHAL - Mason  Offense Offense Count 0  Index Offense Count 0  Index Offense Count 0  Time Rate (per 1,000 persons)  N/A  Crime Rate (per 1,000 persons)  N/A  Index Offense Count 0  FIRE MARSHAL - Mason  Offense Offense Count 0  FIRE MARSHAL - Mason  Offense Count 0  Mason Co SO  Offense Count 0  Mason Co SO  Offense Crime Rate (per 1,000 persons)	Offense		Offense	Crime Rate (p	er 1,000 persons)
All Other Larceny Counterfeiting/Forgery Destruction/Damage/Vandalism of Property 11 Drug/Narcotic Violations Property 12 Drug/Narcotic Violations Property 13 Drug/Narcotic Violations Property 14 Drug/Narcotic Violations Property 15 Drug/Narcotic Violations Property 16 Drug/Narcotic Violations Property 17 Drug/Narcotic Violations Property 18 Drug/Narcotic Violations Property 18 Drug/Property 18 Drug/Narcotic Violations N/A Drug/Property 18 Drug/Property 19 Drug/Property	Aggravated Assault		5		N/A
Destruction/Damage/Vandalism of Property	All Other Larceny				
Drug/Narcotic Violations	Counterfeiting/Forgery				
False Pretenses/Swindle/Confidence Game	Destruction/Damage/Vandalism	of Property	11		N/A
Forcible Fondling 2 N/A Forcible Sodomy 1 N/A Forcible Sodomy 1 N/A Impersonation 1 N/A Impersonation 3 N/A Simple Assault 12 N/A Theft From Building 2 N/A Theft From Motor Vehicle 1 N/A Theft From Motor Vehicle 1 N/A Theft of Motor Vehicle Parts/Accessories 7 N/A  Moundsville SP Index Offense Count 439 12.67 34,640  Mason  DNR - 5 - Mason Offense Offense Veapon Law Violations 1 N/A  Index Offense Count 0 FIRE MARSHAL - Mason Offense Offense Offense Arson 7 N/A  Offense Offense Offense Count 0 FIRE MARSHAL - Mason Offense Offense Offense Count 0 FIRE MARSHAL - Mason 0  Mason Co SO Offense Offense Count 0  Mason Co SO Offense Ount 0  Mason Co SO Off	Drug/Narcotic Violations		12		N/A
Forcible Sodomy	False Pretenses/Swindle/Confid	dence Game	13		N/A
Impersonation	Forcible Fondling		2		N/A
Intimidation   3	Forcible Sodomy		1		N/A
Simple Assault Theft From Building 12 Theft From Motor Vehicle Theft From Motor Vehicle Theft of Motor Vehicle Parts/Accessories 7 N/A  Index Offense Count 18  Marshall Index Offense A39 Index Offense Terme Rate Index Offense Terme Rate Terme	Impersonation		1		N/A
Theft From Building 2 N/A Theft From Motor Vehicle 1 N/A Theft of Motor Vehicle Parts/Accessories 7 N/A  Moundsville SP Index Offense Count 18  Marshall Index Offense Count 439 12.67 34,640  Mason  DNR - 5 - Mason Offense Offense Count 10 N/A  Mapon Law Violations 1 N/A  Index Offense Count 10 N/A  Index Offe	Intimidation		3		N/A
Theft From Motor Vehicle Theft of Motor Vehicle Parts/Accessories The Rate (per 1,000 persons)	Simple Assault		12		N/A
Theft From Motor Vehicle Theft of Motor Vehicle Parts/Accessories The Rate Operation The Rate (per 1,000 persons) The Rate Operation Th	Theft From Building		2		
Moundsville SP  Index Offense Count Index Offense Count Index Offense Index	Theft From Motor Vehicle		1		N/A
Moundsville SP         18           Marshall         Index Offense         Crime Rate         Population           Mason         Offense         Crime Rate (per 1,000 persons)           Weapon Law Violations         1         N/A           DNR - 5 - Mason         0         Crime Rate (per 1,000 persons)           DNR - 5 - Mason         0         Crime Rate (per 1,000 persons)           FIRE MARSHAL - Mason         7         N/A           Arson         7         N/A           FIRE MARSHAL - Mason         0         Crime Rate (per 1,000 persons)           Mason Co SO         Offense         Crime Rate (per 1,000 persons)           Aggravated Assault         12         0.66           All Other Larceny         2         0.11           Arson         2         0.11           Burglary/Breaking & Entering         34         1.88	Theft of Motor Vehicle Parts/Ac	cessories	7		N/A
Mason         Offense         Crime Rate (per 1,000 persons)           Weapon Law Violations         1         N/A           DNR - 5 - Mason         0         Crime Rate (per 1,000 persons)           Weapon Law Violations         1         N/A           DNR - 5 - Mason         0         Crime Rate (per 1,000 persons)           FIRE MARSHAL - Mason         7         N/A           Arson         0         Crime Rate (per 1,000 persons)           FIRE MARSHAL - Mason         0         Crime Rate (per 1,000 persons)           Mason Co SO         Offense         Crime Rate (per 1,000 persons)           Aggravated Assault         12         0.66           All Other Larceny         2         0.11           Arson         2         0.11           Burglary/Breaking & Entering         34         1.88	Moundsville SP			Crime Rate	<u>Population</u>
Mason  DNR - 5 - Mason  Offense Weapon Law Violations  Index Offense Count DNR - 5 - Mason  Offense  DNR - 5 - Mason  Offense  DNR - 5 - Mason  Offense  Offense  Offense  Offense  Offense  Arson  Offense  Offen	Manakall	<u>Inc</u>	lex Offense	Crime Rate	<u>Population</u>
DNR - 5 - Mason           Offense         Offense         Crime Rate (per 1,000 persons)           Weapon Law Violations         1         N/A           FIRE MARSHAL - Mason           Offense         Offense         Crime Rate (per 1,000 persons)           Arson         7         N/A           FIRE MARSHAL - Mason         0         Crime Rate (per 1,000 persons)           Mason Co SO         Offense         Crime Rate (per 1,000 persons)           Aggravated Assault         12         0.66           All Other Larceny         2         0.11           Arson         2         0.11           Burglary/Breaking & Entering         34         1.88	warsnaii		439	12.67	34,640
Offense Weapon Law ViolationsOffense 1Crime Rate (per 1,000 persons)DNR - 5 - Mason0FIRE MARSHAL - Mason OffenseOffense 7Crime Rate (per 1,000 persons)Arson7N/AFIRE MARSHAL - Mason FIRE MARSHAL - MasonOffenseCrime Rate (per 1,000 persons)Mason Co SO OffenseOffenseCrime Rate (per 1,000 persons)Aggravated Assault All Other Larceny Arson120.66All Other Larceny Arson20.11Burglary/Breaking & Entering341.88	Mason				
Weapon Law Violations  1	DNR - 5 - Mason				
Index Offense Count 0  FIRE MARSHAL - Mason  Offense Offense To WA  Arson To To WA  Index Offense Count To WA  Index Offense To WA  Index Offens	Offense		Offense	Crime Rate (p	er 1,000 persons)
DNR - 5 - Mason         0           FIRE MARSHAL - Mason         Offense         Crime Rate (per 1,000 persons)           FIRE MARSHAL - Mason         Crime Rate         Population           Mason Co SO           Offense         Offense         Crime Rate (per 1,000 persons)           Aggravated Assault         12         0.66           All Other Larceny         2         0.11           Arson         2         0.11           Burglary/Breaking & Entering         34         1.88	Weapon Law Violations		1		N/A
DNR - 5 - Mason         0           FIRE MARSHAL - Mason         Offense Count (Pine Rate (per 1,000 persons))           FIRE MARSHAL - Mason         Offense Count (Pine Rate (per 1,000 persons))           Mason Co SO         Offense (per 1,000 persons)           Aggravated Assault (All Other Larceny Arson (Pine Rate (per 1,000 persons))         12 (0.66 (0.11		Indox Offe	naa Caumt	Crima Data	Danulation
FIRE MARSHAL - Mason Offense Arson  Offense Arson  Index Offense Count FIRE MARSHAL - Mason  Mason Co SO Offense Aggravated Assault All Other Larceny Arson Burglary/Breaking & Entering  Offense Offe	DNR - 5 - Mason			Crime Rate	Population
OffenseCrime Rate (per 1,000 persons)Arson7N/AFIRE MARSHAL - MasonIndex Offense Count 0Crime Rate 0PopulationMason Co SOOffenseOffenseCrime Rate (per 1,000 persons)Aggravated Assault120.66All Other Larceny20.11Arson20.11Burglary/Breaking & Entering341.88		_			
Arson 7 N/A  Index Offense Count 0  Mason Co SO  Offense Offense Crime Rate (per 1,000 persons)  Aggravated Assault 12 0.66  All Other Larceny 2 0.11  Arson 2 0.11  Burglary/Breaking & Entering 34 1.88		ווכ	044	Ontar - D 1 1	-n 4 000 n -n \
Index Offense Count 0  Mason Co SO  Offense Offense Crime Rate (per 1,000 persons)  Aggravated Assault 12 0.66  All Other Larceny 2 0.11  Arson 2 0.11  Burglary/Breaking & Entering 34 1.88				Crime Rate (p	<u> </u>
FIRE MARSHAL - Mason 0  Mason Co SO  Offense Offense Crime Rate (per 1,000 persons)  Aggravated Assault 12 0.66  All Other Larceny 2 0.11  Arson 2 0.11  Burglary/Breaking & Entering 34 1.88	Arson		7		N/A
Mason Co SOOffenseOffenseCrime Rate (per 1,000 persons)Aggravated Assault120.66All Other Larceny20.11Arson20.11Burglary/Breaking & Entering341.88		<b>Index Offe</b>	nse Count	Crime Rate	<u>Population</u>
OffenseOffenseCrime Rate (per 1,000 persons)Aggravated Assault120.66All Other Larceny20.11Arson20.11Burglary/Breaking & Entering341.88	FIRE MARSHAL - Mason	0			
Aggravated Assault       12       0.66         All Other Larceny       2       0.11         Arson       2       0.11         Burglary/Breaking & Entering       34       1.88	Mason Co SO				
Aggravated Assault       12       0.66         All Other Larceny       2       0.11         Arson       2       0.11         Burglary/Breaking & Entering       34       1.88	Offense		Offense	Crime Rate (p	er 1,000 persons)
All Other Larceny 2 0.11 Arson 2 0.11 Burglary/Breaking & Entering 34 1.88	Aggravated Assault				
Arson 2 0.11 Burglary/Breaking & Entering 34 1.88	= =				
Burglary/Breaking & Entering 34 1.88	•				
	Burglary/Breaking & Entering				
Counterfeiting/Forgery 18 0.99	Counterfeiting/Forgery				
Credit Card/Automatic Teller Fraud 1 0.06	Credit Card/Automatic Teller Fr	aud			

Destruction/Damage/Vandalism of Property	88	4.8	36
Drug Equipment Violations	1	0.0	06
Drug/Narcotic Violations	16	0.0	88
False Pretenses/Swindle/Confidence Game	5	0.2	28
Forcible Fondling	5	0.2	28
Impersonation	1	0.0	06
Intimidation	26	1.4	44
Kidnaping/Abduction	1	0.0	06
Motor Vehicle Theft	38	2.	10
Robbery	1	0.0	06
Shoplifting	2	0.	11
Simple Assault	85	4.0	69
Theft From Motor Vehicle	4	0.2	22
Weapon Law Violations	10	0.4	55
Inday Offe	naa Caunt	Crimo Bata	Population
Mason Co SO 9	ense Count 3	Crime Rate 5.13	Population 18,112
•	-		
Mason PD			
Offense	Offense		er 1,000 persons)
Aggravated Assault	2	1.8	
Arson	1	0.9	-
Burglary/Breaking & Entering	1	0.9	-
Destruction/Damage/Vandalism of Property	4	3.7	
Drug/Narcotic Violations	2	1.8	
Forcible Fondling	1	0.9	
Purse-snatching	1	0.9	-
Shoplifting	10	9.3	
Simple Assault	3	2.8	
Theft From Building Theft From Motor Vehicle	2	1.8	
	2	1.8	
Weapon Law Violations	1	0.9	94
Index Offe	ense Count	Crime Rate	<b>Population</b>
Mason PD 1	8	16.85	1,068
Point Pleasant PD			
Offense	Offense	Crime Rate (pe	er 1,000 persons)
Aggravated Assault	10	2.	18
All Other Larceny	57	12.4	43
Burglary/Breaking & Entering	59	12.8	87
Counterfeiting/Forgery	17	3 .	

Offense	Offense	Crime Rate (per 1,000 persons)
Aggravated Assault	10	2.18
All Other Larceny	57	12.43
Burglary/Breaking & Entering	59	12.87
Counterfeiting/Forgery	17	3.71
Credit Card/Automatic Teller Fraud	3	0.65
Destruction/Damage/Vandalism of Property	121	26.39
Drug Equipment Violations	1	0.22
Drug/Narcotic Violations	21	4.58
False Pretenses/Swindle/Confidence Game	17	3.71
Forcible Fondling	1	0.22
Intimidation	16	3.49

Motor Vehicle Theft	13	2.84
Purse-snatching	1	0.22
Robbery	2	0.44
Shoplifting	19	4.14
Simple Assault	64	13.96
Statutory Rape	1	0.22
Stolen Property Offenses	2	0.44
Theft From Building	56	12.21
Theft From Coin Operated Machine or Device	4	0.87
Theft From Motor Vehicle	42	9.16
Theft of Motor Vehicle Parts/Accessories	11	2.40
Weapon Law Violations	4	0.87

Point Pleasant PD | Index Offense Count | Crime Rate | Population | 59.76 | 4,585 |

#### **Point Pleasant SP**

Offense	Offense	Crime Rate (p	er 1,000 persons)
Aggravated Assault	7		N/A
All Other Larceny	11		N/A
Arson	2		N/A
Burglary/Breaking & Entering	18		N/A
Counterfeiting/Forgery	5		N/A
Destruction/Damage/Vandalism of Property	12		N/A
Drug/Narcotic Violations	43		N/A
Embezzlement	1		N/A
False Pretenses/Swindle/Confidence Game	8		N/A
Forcible Fondling	1		N/A
Forcible Rape	1		N/A
Intimidation	3		N/A
Motor Vehicle Theft	5		N/A
Shoplifting	1		N/A
Simple Assault	13		N/A
Statutory Rape	1		N/A
Theft From Building	7		N/A
Theft From Motor Vehicle	8		N/A
Theft of Motor Vehicle Parts/Accessories	22		N/A
Index Offe	nse Count	Crime Rate	Population

Point Pleasant SP Index Offense Count Crime Rate Population
80

MasonIndex OffenseCrime RatePopulation46519.5723,765

# **McDowell**

#### **Bradshaw PD**

OffenseOffenseCrime Rate (per 1,000 persons)Aggravated Assault13.66

All Other Larceny		1	3.0	
Arson		1	3.0	
Counterfeiting/Forgery		1	3.0	66
Bradshaw PD	Index Offe 2	nse Count	Crime Rate 7.33	Population 273
DNR - 4 - McDowell				
Offense		Offense	Crime Rate (pe	er 1,000 persons)
Drug/Narcotic Violations		2		N/A
•				
DNR - 4 - McDowell	Index Offe 0	nse Count	Crime Rate	<u>Population</u>
FIRE MARSHAL - McDC	WELL			
Offense		Offense	Crime Rate (pe	er 1,000 persons)
Arson		8		N/A
		•	Outro Bata	Demodel's a
FIRE MARSHAL - McDOWELL	Index Offe 0	nse Count	Crime Rate	<u>Population</u>
	J			
Keystone PD				
Offense		Offense	Crime Rate (pe	er 1,000 persons)
Simple Assault		2	4.8	34
	Index Offe	nse Count	<b>Crime Rate</b>	<b>Population</b>
Keystone PD	0		0.00	413
Mc Dowell Co SO				
Offense		011		4.000
Officials		Offense	Crime Rate (pe	er 1,000 persons)
Aggravated Assault		Offense 6	Crime Rate (pe	
				32
Aggravated Assault		6	0.0	32 74
Aggravated Assault All Other Larceny		6	0.3	32 74 35
Aggravated Assault All Other Larceny Burglary/Breaking & Entering	of Property	6 14 35	0.5 0.7 1.8	32 74 35 26
Aggravated Assault All Other Larceny Burglary/Breaking & Entering Counterfeiting/Forgery	of Property	6 14 35 5	0.3 0.7 1.8 0.2	32 74 35 26
Aggravated Assault All Other Larceny Burglary/Breaking & Entering Counterfeiting/Forgery Destruction/Damage/Vandalism		6 14 35 5 40	0.3 0.7 1.8 0.2 2.7	32 74 35 26 11
Aggravated Assault All Other Larceny Burglary/Breaking & Entering Counterfeiting/Forgery Destruction/Damage/Vandalism of Drug/Narcotic Violations		6 14 35 5 40 28	0.3 0.7 1.8 0.2 2.7	32 74 35 26 11 48
Aggravated Assault All Other Larceny Burglary/Breaking & Entering Counterfeiting/Forgery Destruction/Damage/Vandalism of Drug/Narcotic Violations False Pretenses/Swindle/Confide Forcible Fondling Forcible Rape		6 14 35 5 40 28 7	0.3 0.7 1.8 0.2 2.7 1.4	32 74 35 26 11 48 37
Aggravated Assault All Other Larceny Burglary/Breaking & Entering Counterfeiting/Forgery Destruction/Damage/Vandalism of Drug/Narcotic Violations False Pretenses/Swindle/Confide Forcible Fondling		6 14 35 5 40 28 7 2	0.3 0.7 1.8 0.2 2.7 1.4 0.3	32 74 35 26 11 48 37
Aggravated Assault All Other Larceny Burglary/Breaking & Entering Counterfeiting/Forgery Destruction/Damage/Vandalism of Drug/Narcotic Violations False Pretenses/Swindle/Confide Forcible Fondling Forcible Rape Intimidation Kidnaping/Abduction		6 14 35 5 40 28 7 2	0.3 0.7 1.8 0.2 2.7 1.4 0.3 0.7	32 74 35 26 11 48 37 11
Aggravated Assault All Other Larceny Burglary/Breaking & Entering Counterfeiting/Forgery Destruction/Damage/Vandalism of Drug/Narcotic Violations False Pretenses/Swindle/Confide Forcible Fondling Forcible Rape Intimidation Kidnaping/Abduction Motor Vehicle Theft	ence Game	6 14 35 5 40 28 7 2 2	0.3 0.7 1.8 0.2 2.7 1.4 0.3 0.7	32 74 35 26 11 48 37 11 11
Aggravated Assault All Other Larceny Burglary/Breaking & Entering Counterfeiting/Forgery Destruction/Damage/Vandalism of Drug/Narcotic Violations False Pretenses/Swindle/Confide Forcible Fondling Forcible Rape Intimidation Kidnaping/Abduction Motor Vehicle Theft Murder and Nonnegligent Mansla	ence Game	6 14 35 5 40 28 7 2 2 37	0.3 0.7 1.8 0.2 2.7 1.4 0.3 0.7 0.7	32 74 35 26 11 48 37 11 11 96 05
Aggravated Assault All Other Larceny Burglary/Breaking & Entering Counterfeiting/Forgery Destruction/Damage/Vandalism of Drug/Narcotic Violations False Pretenses/Swindle/Confide Forcible Fondling Forcible Rape Intimidation Kidnaping/Abduction Motor Vehicle Theft Murder and Nonnegligent Mansla	ence Game	6 14 35 5 40 28 7 2 2 37 1	0.3 0.7 1.8 0.2 2.7 1.4 0.3 0.7 0.7 0.9	32 74 35 26 11 48 37 11 11 96 05 58
Aggravated Assault All Other Larceny Burglary/Breaking & Entering Counterfeiting/Forgery Destruction/Damage/Vandalism of Drug/Narcotic Violations False Pretenses/Swindle/Confide Forcible Fondling Forcible Rape Intimidation Kidnaping/Abduction Motor Vehicle Theft Murder and Nonnegligent Mansla Robbery Simple Assault	ence Game	6 14 35 5 40 28 7 2 2 37 1 11	0.3 0.7 1.8 0.2 2.7 1.4 0.3 0.7 0.7 0.0	32 74 35 26 11 48 37 11 11 96 05 58 05
Aggravated Assault All Other Larceny Burglary/Breaking & Entering Counterfeiting/Forgery Destruction/Damage/Vandalism of Drug/Narcotic Violations False Pretenses/Swindle/Confide Forcible Fondling Forcible Rape Intimidation Kidnaping/Abduction Motor Vehicle Theft Murder and Nonnegligent Mansla Robbery Simple Assault Statutory Rape	ence Game	6 14 35 5 40 28 7 2 2 37 1 11 1	0.3 0.7 1.8 0.2 2.7 1.4 0.3 0.7 0.7 0.0 0.0 0.0 0.0	32 74 35 26 11 48 37 11 11 96 95 95 95 95 95
Aggravated Assault All Other Larceny Burglary/Breaking & Entering Counterfeiting/Forgery Destruction/Damage/Vandalism of Drug/Narcotic Violations False Pretenses/Swindle/Confide Forcible Fondling Forcible Rape Intimidation Kidnaping/Abduction Motor Vehicle Theft Murder and Nonnegligent Mansla Robbery Simple Assault Statutory Rape Stolen Property Offenses	ence Game	6 14 35 5 40 28 7 2 2 37 1 11 1 1 57 1	0.3 0.7 1.8 0.2 2.7 1.4 0.3 0.7 0.6 0.0 0.1 0.0 0.1	32 74 35 26 11 48 37 11 11 96 95 95 95 95 95
Aggravated Assault All Other Larceny Burglary/Breaking & Entering Counterfeiting/Forgery Destruction/Damage/Vandalism of Drug/Narcotic Violations False Pretenses/Swindle/Confide Forcible Fondling Forcible Rape Intimidation Kidnaping/Abduction Motor Vehicle Theft Murder and Nonnegligent Mansla Robbery Simple Assault Statutory Rape Stolen Property Offenses Theft From Building	ence Game	6 14 35 5 40 28 7 2 2 37 1 11 1 1 57 1 2 39	0.3 0.7 1.8 0.2 2.7 1.4 0.3 0.7 0.6 0.9 0.0 3.0 0.0	32 74 35 26 11 48 37 11 11 96 95 95 95 91 95 91 96 95 95 91 91 91 91 91 91 91 91 91 91
Aggravated Assault All Other Larceny Burglary/Breaking & Entering Counterfeiting/Forgery Destruction/Damage/Vandalism of Drug/Narcotic Violations False Pretenses/Swindle/Confide Forcible Fondling Forcible Rape Intimidation Kidnaping/Abduction Motor Vehicle Theft Murder and Nonnegligent Mansla Robbery Simple Assault Statutory Rape Stolen Property Offenses Theft From Building Theft From Motor Vehicle	ence Game	6 14 35 5 40 28 7 2 2 37 1 11 1 1 57 1 2 39	0.3 0.5 1.8 0.2 2.7 1.4 0.3 0.7 0.6 0.9 0.0 0.0 0.0 0.0 0.0	32 74 35 26 11 48 37 11 11 96 05 58 05 01 05 11 06 69
Aggravated Assault All Other Larceny Burglary/Breaking & Entering Counterfeiting/Forgery Destruction/Damage/Vandalism of Drug/Narcotic Violations False Pretenses/Swindle/Confide Forcible Fondling Forcible Rape Intimidation Kidnaping/Abduction Motor Vehicle Theft Murder and Nonnegligent Mansla Robbery Simple Assault Statutory Rape Stolen Property Offenses Theft From Building	ence Game	6 14 35 5 40 28 7 2 2 37 1 11 1 1 57 1 2 39	0.3 0.7 1.8 0.2 2.7 1.4 0.3 0.7 0.6 0.9 0.0 3.0 0.0	32 74 35 26 11 48 37 11 11 96 95 95 95 91 95 91 96 95 95 91 96 95 95 96 96 96 96 96 97 98 99 90 90 90 90 90 90 90 90 90

Mc Dowell Co SO	Index Offer		Crime Rate 7.08	Population 18,916
Welch PD				
Offense		Offense	Crime Rate (pe	er 1,000 persons)
Aggravated Assault		14	5.0	
All Other Larceny		7	2.8	
Arson		1	0.4	
Burglary/Breaking & Entering		33	13.2	
Counterfeiting/Forgery		3	1.3	
Credit Card/Automatic Teller Fran	ud	1	0.4	
Destruction/Damage/Vandalism of	of Property	47	18.8	
Drug/Narcotic Violations		15	6.0	
False Pretenses/Swindle/Confide	nce Game	4	1.0	_
Intimidation		- 14	5.0	
Motor Vehicle Theft		2	0.8	
Purse-snatching		4	1.0	
Robbery		1	0.4	
Shoplifting		23	9.:	
Simple Assault		106	42.	
Stolen Property Offenses		1	0.4	
Theft From Building		43	17.2	
Theft From Coin Operated Machi	ne or Device		0.4	
Theft From Motor Vehicle		9	3.0	
Theft of Motor Vehicle Parts/Acce	essories	9	3.0 3.0	
Weapon Law Violations		9 5		
Troupon Zam Troidinene		3	2.0	
Welch PD	Index Offer		Crime Rate 58.59	Population 2,492
	140	0	56.59	2,492
Welch SP				
Offense		Offense	Crime Rate (pe	er 1,000 persons)
Aggravated Assault		4		N/A
All Other Larceny		3		N/A
Burglary/Breaking & Entering		13		N/A
Destruction/Damage/Vandalism of	of Property	10		N/A
False Pretenses/Swindle/Confide	nce Game	1		N/A
Forcible Fondling		1		N/A
Forcible Rape		1		N/A
Intimidation		3		N/A
Motor Vehicle Theft		2		N/A
Simple Assault		11		N/A
Theft From Building		4		N/A
Theft From Motor Vehicle		3		N/A
Theft of Motor Vehicle Parts/Acce	essories	4		N/A
Welch SP	Index Offer		Crime Rate	<u>Population</u>

# **McDowell**

Index OffenseCrime RatePopulation31614.3022,094

## Mercer

Mercer				
Athens PD				
Offense		Offense	Crime Rate (pe	er 1,000 persons)
Destruction/Damage/Vandalism of	f Property	1	0.9	92
	la des Offes		Crima Data	Demulation
Athens PD	Index Offer 0	nse Count	Crime Rate 0.00	Population 1,086
	Ū		0.00	1,000
Bluefield PD				
Offense		Offense	Crime Rate (pe	er 1,000 persons)
Aggravated Assault		21	1.8	88
All Other Larceny		93	8.3	34
Arson		2	0.	18
Burglary/Breaking & Entering		114	10.2	22
Counterfeiting/Forgery		18	1.0	61
Destruction/Damage/Vandalism of	f Property	189	16.9	94
Drug/Narcotic Violations		44	3.9	94
Embezzlement		1	0.0	09
False Pretenses/Swindle/Confider	nce Game	9	0.0	81
Forcible Fondling		1	0.0	09
Forcible Rape		4	0.3	36
Forcible Sodomy		1	0.0	
Impersonation		1	0.0	
Intimidation		12	1.0	
Kidnaping/Abduction		2	0.	
Motor Vehicle Theft		24	2.	
Robbery		13	1.	
Shoplifting		17	1.9	
Simple Assault		125	11.3	
Stolen Property Offenses		1	0.0	
Theft From Building		7	0.0	
Theft From Coin Operated Machin	e or Device	-		
Theft From Motor Vehicle	0. 201.00	•	0.0	
Theft of Motor Vehicle Parts/Acce	ssories	105	9.4	
Weapon Law Violations	3301103	4	0.3	
Weapon Law Violations		15	1.3	34
	Index Offer	nse Count	<b>Crime Rate</b>	<b>Population</b>
Bluefield PD	403	3	36.13	11,155
Bramwell PD				
Offense		Offense	Crime Rate (pe	er 1,000 persons)
Destruction/Damage/Vandalism of	Property	1	2.4	44
	Index Offer	nse Count	Crime Rate	Population
Bramwell PD	0		0.00	409

Concord College Securit	у			
Offense	Of	fense	Crime Rate (p	er 1,000 persons)
Aggravated Assault		1		N/A
Burglary/Breaking & Entering		2		N/A
Counterfeiting/Forgery		1		N/A
Destruction/Damage/Vandalism of	Property	2		N/A
Drug/Narcotic Violations		5		N/A
Simple Assault		2		N/A
Theft From Building		22		N/A
Theft From Motor Vehicle		1		N/A
Weapon Law Violations		1		N/A
Concord College Security	ndex Offense 26	Count	Crime Rate	<u>Population</u>
DNR - 4 - Mercer				
Offense	Of	fense	Crime Rate (p	er 1,000 persons)
Weapon Law Violations		1		N/A
DNR - 4 - Mercer	ndex Offense 0	Count	Crime Rate	<u>Population</u>
FIRE MARSHAL - MERCE	<b>E</b> R			
Offense	Of	fense	Crime Rate (p	er 1,000 persons)
Arson		8		N/A
FIRE MARSHAL - MERCER	ndex Offense 0	<u>Count</u>	Crime Rate	<u>Population</u>
<del>-</del>		<u>Count</u>	Crime Rate	<u>Population</u>
FIRE MARSHAL - MERCER	0	Count fense		Population er 1,000 persons)
FIRE MARSHAL - MERCER  Matoaka PD	0			er 1,000 persons)
FIRE MARSHAL - MERCER  Matoaka PD  Offense	0	fense	Crime Rate (p	er 1,000 persons) 84
FIRE MARSHAL - MERCER  Matoaka PD  Offense  All Other Larceny	0	fense 3	Crime Rate (p. 9. 16.	er 1,000 persons) 84
Matoaka PD Offense All Other Larceny Drug/Narcotic Violations Intimidation Shoplifting	0	fense 3 5	Crime Rate (p. 9. 16. 3.	er 1,000 persons) 84 39
Matoaka PD Offense All Other Larceny Drug/Narcotic Violations Intimidation Shoplifting Simple Assault	0	fense 3 5	Crime Rate (p. 9. 16. 3. 6.	er 1,000 persons) 84 39 28
Matoaka PD Offense All Other Larceny Drug/Narcotic Violations Intimidation Shoplifting Simple Assault Stolen Property Offenses	0	fense 3 5 1	Crime Rate (p. 9. 16. 3. 6. 9.	er 1,000 persons) 84 39 28 56
Matoaka PD Offense All Other Larceny Drug/Narcotic Violations Intimidation Shoplifting Simple Assault	0	fense 3 5 1 2 3	Crime Rate (p. 9. 16. 3. 6. 9. 3.	er 1,000 persons) 84 39 28 56
Matoaka PD Offense All Other Larceny Drug/Narcotic Violations Intimidation Shoplifting Simple Assault Stolen Property Offenses Weapon Law Violations	0	fense 3 5 1 2 3 1	Crime Rate (p. 9. 16. 3. 6. 9. 3.	er 1,000 persons) 84 39 28 56 84
Matoaka PD Offense All Other Larceny Drug/Narcotic Violations Intimidation Shoplifting Simple Assault Stolen Property Offenses Weapon Law Violations	0 <u>Of</u> ndex Offense	fense 3 5 1 2 3 1	Crime Rate (po 9. 16. 3. 6. 9. 3. Crime Rate	er 1,000 persons) 84 39 28 56 84 28 28
Matoaka PD Offense All Other Larceny Drug/Narcotic Violations Intimidation Shoplifting Simple Assault Stolen Property Offenses Weapon Law Violations	Of Of ndex Offense 5	fense 3 5 1 2 3 1	Crime Rate (p. 9.16.3.3.4	er 1,000 persons) 84 39 28 56 84 28 28
Matoaka PD Offense All Other Larceny Drug/Narcotic Violations Intimidation Shoplifting Simple Assault Stolen Property Offenses Weapon Law Violations	Of Of ndex Offense 5	fense 3 5 1 2 3 1 1 Count	Crime Rate (p. 9. 16. 3. 6. 9. 3. 3. Crime Rate 16.39	er 1,000 persons) 84 39 28 56 84 28 28 Population 305
Matoaka PD Offense All Other Larceny Drug/Narcotic Violations Intimidation Shoplifting Simple Assault Stolen Property Offenses Weapon Law Violations  Matoaka PD Mercer Co SO Offense	Of Of ndex Offense 5	fense  3 5 1 2 3 1 1 Count	Crime Rate (p. 9. 16. 3. 6. 9. 3. 3. Crime Rate 16.39  Crime Rate (p. 2.	er 1,000 persons) 84 39 28 56 84 28 28 Population 305 er 1,000 persons)
Matoaka PD Offense All Other Larceny Drug/Narcotic Violations Intimidation Shoplifting Simple Assault Stolen Property Offenses Weapon Law Violations  Matoaka PD Mercer Co SO Offense Aggravated Assault	Of Of ndex Offense 5	fense  3 5 1 2 3 1 1 Count	Crime Rate (p. 9. 16. 3. 6. 9. 3. 3. Crime Rate 16.39  Crime Rate (p. 2. 2. 2. 18. 18. 18. 18. 18. 18. 18. 18. 18. 18	er 1,000 persons)  84  39  28  56  84  28  Population 305  er 1,000 persons)
Matoaka PD Offense All Other Larceny Drug/Narcotic Violations Intimidation Shoplifting Simple Assault Stolen Property Offenses Weapon Law Violations  Matoaka PD Mercer Co SO Offense Aggravated Assault All Other Larceny	Of Of of	fense  3 5 1 2 3 1 1 Count  fense 93 109	Crime Rate (p. 9. 16. 3. 6. 9. 3. 3. Crime Rate 16.39  Crime Rate (p. 2. 2. 0. 0. 10. 10. 10. 10. 10. 10. 10. 10.	er 1,000 persons) 84 39 28 56 84 28 28 Population 305 er 1,000 persons) 16 53
Matoaka PD Offense All Other Larceny Drug/Narcotic Violations Intimidation Shoplifting Simple Assault Stolen Property Offenses Weapon Law Violations  Matoaka PD Mercer Co SO Offense Aggravated Assault All Other Larceny Arson	ndex Offense 5 Of	fense  3 5 1 2 3 1 1 Count  fense  93 109 12	Crime Rate (p. 9. 16. 3. 6. 9. 3. 3. Crime Rate 16.39  Crime Rate (p. 2. 2. 0. 0. 0. 0. 10. 10. 10. 10. 10. 10. 10	er 1,000 persons) 84 39 28 56 84 28 28 Population 305  er 1,000 persons) 16 53
Matoaka PD Offense All Other Larceny Drug/Narcotic Violations Intimidation Shoplifting Simple Assault Stolen Property Offenses Weapon Law Violations  Matoaka PD Mercer Co SO Offense Aggravated Assault All Other Larceny Arson Assisting or Promoting Prostitutio	ndex Offense 5 Of	fense  3 5 1 2 3 1 1 Count  fense  93 109 12 1	Crime Rate (p. 9.4	er 1,000 persons) 84 39 28 56 84 28 28 Population 305 er 1,000 persons) 16 53 28

Destruction/Damage/Vandalism of Property	295	6.84
Drug/Narcotic Violations	144	3.34
Embezzlement	7	0.16
Extortion/Blackmail	1	0.02
False Pretenses/Swindle/Confidence Game	79	1.83
Forcible Fondling	12	0.28
Forcible Rape	5	0.12
Forcible Sodomy	7	0.16
Impersonation	8	0.19
Intimidation	94	2.18
Kidnaping/Abduction	4	0.09
Motor Vehicle Theft	83	1.93
Murder and Nonnegligent Manslaughter	1	0.02
Pornography/Obscene Material	1	0.02
Robbery	15	0.35
Sexual Assault With An Object	6	0.14
Shoplifting	67	1.55
Simple Assault	357	8.28
Statutory Rape	1	0.02
Stolen Property Offenses	15	0.35
Theft From Building	135	3.13
Theft From Coin Operated Machine or Device	7	0.16
Theft From Motor Vehicle	103	2.39
Theft of Motor Vehicle Parts/Accessories	40	0.93
Weapon Law Violations	23	0.53
Welfare Fraud	1	0.02

	<b>Index Offense Count</b>	Crime Rate	<b>Population</b>
Mercer Co SO	942	21.85	43,112

## **Princeton PD**

Offense	Offense	Crime Rate (per 1,000 persons)
Aggravated Assault	40	6.43
All Other Larceny	173	27.82
Arson	3	0.48
Burglary/Breaking & Entering	97	15.60
Counterfeiting/Forgery	63	10.13
Credit Card/Automatic Teller Fraud	3	0.48
Destruction/Damage/Vandalism of Property	210	33.77
Drug Equipment Violations	20	3.22
Drug/Narcotic Violations	57	9.17
Embezzlement	4	0.64
False Pretenses/Swindle/Confidence Game	19	3.06
Forcible Fondling	4	0.64
Forcible Rape	5	0.80
Forcible Sodomy	1	0.16
Impersonation	2	0.32
Intimidation	73	11.74

Motor Vehicle Theft	19	3.06
Murder and Nonnegligent Manslaughter	1	0.16
Prostitution	2	0.32
Robbery	18	2.89
Shoplifting	48	7.72
Simple Assault	143	23.00
Stolen Property Offenses	1	0.16
Theft From Building	44	7.08
Theft From Coin Operated Machine or Device	8	1.29
Theft From Motor Vehicle	46	7.40
Theft of Motor Vehicle Parts/Accessories	19	3.06
Weapon Law Violations	13	2.09
Wire Fraud	1	0.16

Princeton PD Index Offense Count Crime Rate Population 83.31 6,218

#### **Princeton SP**

Offense	Offense	Crime Rate (per 1,000 persons)
Aggravated Assault	35	N/A
All Other Larceny	139	N/A
Arson	2	N/A
Burglary/Breaking & Entering	112	N/A
Counterfeiting/Forgery	32	N/A
Credit Card/Automatic Teller Fraud	1	N/A
Destruction/Damage/Vandalism of Property	88	N/A
Drug/Narcotic Violations	21	N/A
Embezzlement	8	N/A
False Pretenses/Swindle/Confidence Game	27	N/A
Forcible Fondling	1	N/A
Forcible Rape	3	N/A
Forcible Sodomy	2	N/A
Impersonation	9	N/A
Intimidation	45	N/A
Kidnaping/Abduction	2	N/A
Motor Vehicle Theft	46	N/A
Murder and Nonnegligent Manslaughter	2	N/A
Purse-snatching	3	N/A
Robbery	3	N/A
Sexual Assault With An Object	2	N/A
Shoplifting	41	N/A
Simple Assault	122	N/A
Statutory Rape	1	N/A
Stolen Property Offenses	9	N/A
Theft From Building	8	N/A
Theft From Motor Vehicle	7	N/A
Theft of Motor Vehicle Parts/Accessories	100	N/A
Weapon Law Violations	7	N/A

	Index Offer	nse Count	Crime Rate	<u>Population</u>
Princeton SP	499	)		
tf So Regional Drug & \	/io Crime	9		
Offense		Offense	Crime Rate (p	er 1,000 persons)
Assisting or Promoting Prostituti	ion	4		N/A
Drug/Narcotic Violations		146		N/A
Weapon Law Violations		2		N/A
	Index Offer	nse Count	Crime Rate	<u>Population</u>
tf So Regional Drug & Vio Crime	0			
Turnpike - Mercer				
Offense		Offense	Crime Rate (pe	er 1,000 persons)
Destruction/Damage/Vandalism of	of Property	11		N/A
Drug/Narcotic Violations		5		N/A
Simple Assault		2		N/A
Stolen Property Offenses		2		N/A
Weapon Law Violations		2		N/A
	Index Offer	nse Count	Crime Rate	<u>Population</u>
Turnpike - Mercer	0	.50 <b>90</b> 4111	<u></u>	<u> </u>
	Ind	ex Offense	Crime Rate	<u>Population</u>
Mercer		2,393	38.42	62,285
		•		·
Mineral				
DNR - 2 - Mineral				
Offense		Offense	Crimo Bato (n	er 1,000 persons)
False Pretenses/Swindle/Confide	nce Game		Crime Nate (p	<del></del>
raise i reterises/ownidie/oomide	ince Game	1		N/A
DUD 0 45' 1	Index Offer	nse Count	Crime Rate	<u>Population</u>
DNR - 2 - Mineral	0			
FIRE MARSHAL - MINEI	RAL			
Offense		Offense	Crime Rate (pe	er 1,000 persons)
Arson		1		N/A
	Index Offer	nse Count	Crime Rate	Population
FIRE MARSHAL - MINERAL	0			
Keyser PD				
Offense		Offense	Crime Rate (pe	er 1,000 persons)
Aggravated Assault		23	1	16
All Other Larceny		50		04
Burglary/Breaking & Entering		38		87
Counterfeiting/Forgery		7		27
Credit Card/Automatic Teller Fran	ud	1	0.	
Destruction/Damage/Vandalism of	of Property	91	16.	
Drug Equipment Violations	· •	3		54
Drug/Narcotic Violations				
•		35	6.3	33

1	0.18
17	3.07
6	1.08
1	0.18
4	0.72
1	0.18
5	0.90
1	0.18
3	0.54
2	0.36
10	1.81
68	12.30
2	0.36
22	3.98
23	4.16
2	0.36
	17 6 1 4 1 5 1 3 2 10 68 2 22 23

	Index Offense Count	Crime Rate	<u>Population</u>
Keyser PD	178	32.19	5,530

# Keyser SP

Offense	Offense	Crime Rate (per 1,000 persons)
Aggravated Assault	20	N/A
All Other Larceny	49	N/A
Arson	4	N/A
Burglary/Breaking & Entering	54	N/A
Counterfeiting/Forgery	9	N/A
Credit Card/Automatic Teller Fraud	1	N/A
Destruction/Damage/Vandalism of Property	143	N/A
Drug Equipment Violations	1	N/A
Drug/Narcotic Violations	25	N/A
Extortion/Blackmail	1	N/A
False Pretenses/Swindle/Confidence Game	37	N/A
Forcible Fondling	4	N/A
Forcible Rape	1	N/A
Impersonation	2	N/A
Intimidation	6	N/A
Kidnaping/Abduction	2	N/A
Motor Vehicle Theft	12	N/A
Robbery	4	N/A
Shoplifting	33	N/A
Simple Assault	76	N/A
Statutory Rape	1	N/A
Stolen Property Offenses	6	N/A
Theft From Coin Operated Machine or Device	1	N/A
Theft From Motor Vehicle	14	N/A
Theft of Motor Vehicle Parts/Accessories	27	N/A
Weapon Law Violations	7	N/A

Keyser SP	Index Offer 21		Crime Rate	<u>Population</u>
Mineral Co SO				
Offense		Offense	Crime Rate (pe	er 1,000 persons)
Aggravated Assault		8	0.4	10
All Other Larceny		12	0.6	60
Arson		1	0.0	05
Burglary/Breaking & Entering		9	0.4	<b>1</b> 5
Counterfeiting/Forgery		1	0.0	05
Credit Card/Automatic Teller Fra	ıud	1	0.0	05
Destruction/Damage/Vandalism	of Property	15	0.7	75
Drug/Narcotic Violations		9	0.4	<b>1</b> 5
Embezzlement		1	0.0	05
False Pretenses/Swindle/Confid	ence Game	8	0.4	10
Forcible Fondling		1	0.0	05
Forcible Rape		1	0.0	05
Intimidation		7	0.3	35
Kidnaping/Abduction		1	0.0	05
Motor Vehicle Theft		3	0.	15
Pocket-picking		1	0.0	05
Robbery		1	0.0	05
Simple Assault		48	2.4	10
Stolen Property Offenses		1	0.0	05
Theft From Building		3	0.4	15
Theft From Motor Vehicle		7	0.3	35
Theft of Motor Vehicle Parts/Acc	essories	5	0.2	25
Weapon Law Violations		1	0.0	05
	l., l., 0%,		Oriena Data	Damulatian
Mineral Co SO	Index Offer 50		Crime Rate 2.50	Population 20,018
		,		20,010
Potomac State College	Police			
Offense		Offense	Crime Rate (pe	er 1,000 persons)
Arson		1		N/A
Burglary/Breaking & Entering		5		N/A
Destruction/Damage/Vandalism	of Property	14		N/A
Drug/Narcotic Violations		7		N/A
False Pretenses/Swindle/Confidence	ence Game	1		N/A
Intimidation		2		N/A
Kidnaping/Abduction		1		N/A
Simple Assault		3		N/A
Stolen Property Offenses		2		N/A
Theft From Building		12		N/A

Index Offense Count 17

**Potomac State College Police** 

Crime Rate

**Population** 

## **Mineral**

Index Offense Crime Rate **Population** 460 25,548 18.01

## **MINGO**

Offense	Offense	Crime Rate (per 1,000 persons)
Arson	10	N/A
	Index Offense Count	Crime Rate Population

**FIRE MARSHAL - MINGO** 

0

#### **Gilbert SP**

Gilbert SP		
Offense	Offense	Crime Rate (per 1,000 persons)
Aggravated Assault	13	N/A
All Other Larceny	29	N/A
Burglary/Breaking & Entering	12	N/A
Counterfeiting/Forgery	2	N/A
Destruction/Damage/Vandalism of Property	17	N/A
Drug/Narcotic Violations	21	N/A
False Pretenses/Swindle/Confidence Game	1	N/A
Intimidation	3	N/A
Motor Vehicle Theft	16	N/A
Murder and Nonnegligent Manslaughter	1	N/A
Robbery	1	N/A
Shoplifting	1	N/A
Simple Assault	32	N/A
Theft From Building	4	N/A
Theft From Motor Vehicle	8	N/A
Theft of Motor Vehicle Parts/Accessories	7	N/A

**Index Offense Count Crime Rate** Population Gilbert SP 92

## Mingo Co SO

Offense	Offense	Crime Rate (per 1,000 persons)	
Intimidation	4	0.18	
Simple Assault	39	1.71	
	<b>Index Offense Count</b>	Crime Rate Population	
Mingo Co SO	0	0.00 22,833	

#### Williamson PD

Offense	Offense	Crime Rate (per 1,000 persons)	
Aggravated Assault	14	4.34	
All Other Larceny	44	13.64	
Burglary/Breaking & Entering	25	7.75	
Counterfeiting/Forgery	9	2.79	
<b>Destruction/Damage/Vandalism of Property</b>	46	14.26	
Drug/Narcotic Violations	7	2.17	

False Pretenses/Swindle/Confidence Game	3	0.93
Forcible Fondling	1	0.31
Intimidation	1	0.31
Motor Vehicle Theft	8	2.48
Purse-snatching	1	0.31
Robbery	3	0.93
Shoplifting	1	0.31
Simple Assault	48	14.88
Statutory Rape	1	0.31
Theft From Building	2	0.62
Theft From Motor Vehicle	1	0.31
Theft of Motor Vehicle Parts/Accessories	2	0.62
Weapon Law Violations	4	1.24

Index Offense Count 101 **Population** Crime Rate Williamson PD 31.31 3,226

#### Williamson SP

Offense	Offense	Crime Rate (p	er 1,000 persons)
Aggravated Assault	21		N/A
All Other Larceny	38		N/A
Arson	2		N/A
Burglary/Breaking & Entering	36		N/A
Counterfeiting/Forgery	8		N/A
Destruction/Damage/Vandalism of Property	40		N/A
Drug/Narcotic Violations	25		N/A
False Pretenses/Swindle/Confidence Game	6		N/A
Forcible Fondling	1		N/A
Forcible Sodomy	1		N/A
Impersonation	3		N/A
Intimidation	25		N/A
Motor Vehicle Theft	21		N/A
Murder and Nonnegligent Manslaughter	1		N/A
Robbery	1		N/A
Shoplifting	1		N/A
Simple Assault	44		N/A
Statutory Rape	1		N/A
Stolen Property Offenses	1		N/A
Theft From Building	1		N/A
Theft From Motor Vehicle	12		N/A
Theft of Motor Vehicle Parts/Accessories	33		N/A
Weapon Law Violations	3		N/A
Index Off	ense Count	Crime Rate	<b>Population</b>
	65	<u> </u>	. opulation
	dex Offense	Crime Rate	<b>Population</b>
Mingo	358	13.74	26,059

96

# **Monongalia**

•			
DNR - 1 - Monongalia			
Offense	Offense	Crime Rate (p	er 1,000 persons)
Weapon Law Violations	4		N/A
Index Offe	nse Count	Crime Rate	Population
DNR - 1 - Monongalia 0		Offine Rate	<u>r opulation</u>
FIRE MARSHAL - Monongalia			
Offense	Offense	Crimo Pato (n	er 1,000 persons)
Arson	4	Crime Nate (p	N/A
, <del>.</del>	4		N/A
Index Offe		Crime Rate	<u>Population</u>
FIRE MARSHAL - Monongalia 0			
Granville PD			
Offense	Offense	Crime Rate (p	er 1,000 persons)
Burglary/Breaking & Entering	1	1.	26
Simple Assault	1	1.	26
Index Offe	nse Count	Crime Rate	Population Population
Granville PD 1		1.26	794
Monongalia Co SO			
Offense	Offense	Crime Rate (p	er 1,000 persons)
Aggravated Assault	38	0.	75
All Other Larceny	145	2.	88
Arson	2	0.	04
Assisting or Promoting Prostitution	1	0.	02
Burglary/Breaking & Entering	71	1.	41
Counterfeiting/Forgery	16	0.	32
Credit Card/Automatic Teller Fraud	20	0	40
Destruction/Damage/Vandalism of Property	256	5.	08
Drug/Narcotic Violations	21	0.	42
Embezzlement	5	0.	10
False Pretenses/Swindle/Confidence Game	20		40
Forcible Fondling	5		10
Impersonation	2		04
Intimidation	85		69
Kidnaping/Abduction  Motor Vehicle Theft	1		02
	30		60
Pornography/Obscene Material Purse-snatching	1		02
Robbery	1 -		02
Shoplifting	7		14
Simple Assault	15 44.4		30 36
Statutory Rape	114		26 02
Stolen Property Offenses	1		02 04
Theft From Building	2		04 56
more i rom banding	28	0.	56

Theft From Coin Operated Machine or Device	8	0.16
Theft From Motor Vehicle	125	2.48
Theft of Motor Vehicle Parts/Accessories	3	0.06
Weapon Law Violations	16	0.32

Index Offense CountCrime RatePopulationMonongalia Co SO4719.3450,402

## **Morgantown PD**

Offense	Offense	Crime Rate (per 1,000 persons)
Aggravated Assault	84	3.00
All Other Larceny	251	8.95
Arson	5	0.18
Burglary/Breaking & Entering	164	5.85
Counterfeiting/Forgery	42	1.50
Credit Card/Automatic Teller Fraud	26	0.93
Destruction/Damage/Vandalism of Property	689	24.57
Drug Equipment Violations	1	0.04
Drug/Narcotic Violations	42	1.50
Embezzlement	3	0.11
False Pretenses/Swindle/Confidence Game	29	1.03
Forcible Fondling	8	0.29
Forcible Rape	13	0.46
Forcible Sodomy	2	0.07
Impersonation	3	0.11
Intimidation	16	0.57
Kidnaping/Abduction	1	0.04
Motor Vehicle Theft	28	1.00
Pornography/Obscene Material	1	0.04
Purse-snatching	2	0.07
Robbery	12	0.43
Sexual Assault With An Object	4	0.14
Shoplifting	71	2.53
Simple Assault	138	4.92
Stolen Property Offenses	13	0.46
Theft From Building	82	2.92
Theft From Coin Operated Machine or Device	3	0.11
Theft From Motor Vehicle	161	5.74
Theft of Motor Vehicle Parts/Accessories	41	1.46
Weapon Law Violations	14	0.50

Index Offense CountCrime RatePopulationMorgantown PD91232.5228,046

## **Morgantown SP**

Offense	Offense_	Crime Rate (per 1,000 persons)	
Aggravated Assault	21	N/A	
All Other Larceny	205	N/A	
Arson	3	N/A	

Burglary/Breaking & Entering	78	N/A
Counterfeiting/Forgery	18	N/A
Credit Card/Automatic Teller Fraud	7	N/A
<b>Destruction/Damage/Vandalism of Property</b>	236	N/A
<b>Drug/Narcotic Violations</b>	29	N/A
Embezzlement	9	N/A
False Pretenses/Swindle/Confidence Game	129	N/A
Forcible Fondling	15	N/A
Forcible Rape	3	N/A
Impersonation	6	N/A
Incest	1	N/A
Intimidation	55	N/A
Kidnaping/Abduction	2	N/A
Motor Vehicle Theft	41	N/A
Pornography/Obscene Material	1	N/A
Robbery	15	N/A
Sexual Assault With An Object	2	N/A
Shoplifting	34	N/A
Simple Assault	184	N/A
Statutory Rape	4	N/A
Stolen Property Offenses	4	N/A
Theft From Building	24	N/A
Theft From Motor Vehicle	60	N/A
Theft of Motor Vehicle Parts/Accessories	19	N/A
Weapon Law Violations	9	N/A

Index Offense Count 500 Crime Rate Population **Morgantown SP** 

## **Star City PD**

Offense	Offense	Crime Rate (p	er 1,000 persons)
Aggravated Assault	2	1.4	44
All Other Larceny	4	2.5	88
Burglary/Breaking & Entering	4	2.5	88
Credit Card/Automatic Teller Fraud	1	0.	72
Destruction/Damage/Vandalism of Property	6	4.:	33
Drug/Narcotic Violations	3	2.	16
Shoplifting	2	1.4	44
Simple Assault	7	5.0	05
Theft From Building	6	4.:	33
Theft From Coin Operated Machine or Device	2	1.4	44
Theft From Motor Vehicle	3	2.16	
Theft of Motor Vehicle Parts/Accessories	3	2.16	
Index Offe	nse Count	Crime Rate	<b>Population</b>
Star City PD 26	•	18.75	1,387

**West Virginia University -Police** 

Offense Crime Rate (per 1,000 persons) Offense

Aggravated Assault	3	N/A
All Other Larceny	30	N/A
Arson	3	N/A
Burglary/Breaking & Entering	33	N/A
Counterfeiting/Forgery	4	N/A
Credit Card/Automatic Teller Fraud	3	N/A
Destruction/Damage/Vandalism of Property	197	N/A
Drug Equipment Violations	16	N/A
Drug/Narcotic Violations	49	N/A
False Pretenses/Swindle/Confidence Game	2	N/A
Forcible Fondling	1	N/A
Forcible Rape	2	N/A
Intimidation	21	N/A
Motor Vehicle Theft	1	N/A
Purse-snatching	1	N/A
Simple Assault	37	N/A
Theft From Building	147	N/A
Theft From Coin Operated Machine or Device	1	N/A
Theft From Motor Vehicle	19	N/A
Theft of Motor Vehicle Parts/Accessories	10	N/A
Weapon Law Violations	2	N/A

y -Police 247 <u>Crime Rate</u> <u>Population</u>

West Virginia University -Police

#### **Westover PD**

Offense	Offense	Crime Rate (per 1,000 persons)
Aggravated Assault	8	2.01
All Other Larceny	31	7.80
Arson	1	0.25
Burglary/Breaking & Entering	21	5.28
Counterfeiting/Forgery	7	1.76
Destruction/Damage/Vandalism of Property	36	9.06
Drug Equipment Violations	2	0.50
Drug/Narcotic Violations	8	2.01
Embezzlement	1	0.25
False Pretenses/Swindle/Confidence Game	4	1.01
Forcible Fondling	2	0.50
Intimidation	1	0.25
Motor Vehicle Theft	4	1.01
Robbery	5	1.26
Shoplifting	9	2.26
Simple Assault	19	4.78
Stolen Property Offenses	2	0.50
Theft From Building	4	1.01
Theft From Coin Operated Machine or Device	<sup>£</sup> 2	0.50
Theft From Motor Vehicle	22	5.54
Theft of Motor Vehicle Parts/Accessories	8	2.01

Westover PD	Index Offense Count 114	<u>Crime Rate</u> 28.69	Population 3,974
Mananalia	Index Offense	Crime Rate	<b>Population</b>
Monongalia	2,271	26.84	84,603

## **Monroe**

Alderson PD			
Offense	Offense	Crime Rate (p	er 1,000 persons)
All Other Larceny	4	3.67	
Burglary/Breaking & Entering	3	2.75	
Counterfeiting/Forgery	2	1.84	
Destruction/Damage/Vandalism of Property	3	2.	75
Drug/Narcotic Violations	6	5.51	
False Pretenses/Swindle/Confidence Game	1	0.92	
Motor Vehicle Theft	3	2.75	
Robbery	1	0.92	
Shoplifting	7	6.43	
Simple Assault	3	2.	75
Index Offer		Crime Rate	Population 4 000
Alderson PD 18	•	16.53	1,089
DNR - 4 - Monroe			
Offense	Offense	Crime Rate (p	er 1,000 persons)
Drug/Narcotic Violations	1		N/A
DNR - 4 - Monroe 0	nse Count	Crime Rate	<u>Population</u>
FIRE MARSHAL - MONROE			
Offense	Offense	Crime Rate (p	er 1,000 persons)
Arson	1		N/A
FIRE MARSHAL - MONROE 0	nse Count	Crime Rate	<u>Population</u>
Monroe Co SO			
Offense	Offense	Crime Rate (p	er 1,000 persons)
Aggravated Assault	4	0.	31
All Other Larceny	4	0.	31
Burglary/Breaking & Entering	7	0.54	
Counterfeiting/Forgery	2	0.16	
Destruction/Damage/Vandalism of Property	12	0.93	
False Pretenses/Swindle/Confidence Game	1	0.08	
Forcible Rape	1	0.	08
Intimidation	8		62
Kidnaping/Abduction	1	0.	08

Motor Vehicle Theft Simple Assault 61 4.74 Theft From Building 1 0.08 Theft From Motor Vehicle 2 0.16  Index Offense Count Monroe Co SO 21 Crime Rate Population 1.63 12,876  Peterstown PD Offense Burglary/Breaking & Entering Theft From Building 1 1.99  Theft From Building
Theft From Building 1 0.08 Theft From Motor Vehicle 2 0.16    Index Offense Count 21 1.63   Population 1.63 12,876
Theft From Motor Vehicle  2 0.16  Index Offense Count Offense Count Offense Count Offense Count Offense Offens
Monroe Co SO    Index Offense Count   Crime Rate   Population   1.63   12,876
Monroe Co SO 21 1.63 12,876  Peterstown PD  Offense Offense Crime Rate (per 1,000 persons)  Burglary/Breaking & Entering 1 1.99
Offense Offense Crime Rate (per 1,000 persons)  Burglary/Breaking & Entering 1 1.99
Offense Offense Crime Rate (per 1,000 persons)  Burglary/Breaking & Entering 1 1.99
Burglary/Breaking & Entering 1 1.99
The firem Publisher
1 1.33
Peterstown PD 2 Crime Rate Population 502
Union SP
Offense Crime Rate (per 1,000 persons)
Aggravated Assault 11 N/A
All Other Larceny 5 N/A
Burglary/Breaking & Entering 29 N/A
Counterfeiting/Forgery 4 N/A
Credit Card/Automatic Teller Fraud 1 N/A
Destruction/Damage/Vandalism of Property 17 N/A
Drug/Narcotic Violations 2 N/A
False Pretenses/Swindle/Confidence Game <sub>3</sub> N/A
Forcible Fondling 2 N/A
Forcible Rape 1 N/A
Intimidation 5 N/A
Motor Vehicle Theft 6 N/A
Murder and Nonnegligent Manslaughter 1 N/A
Simple Assault 22 N/A
Statutory Rape 1 N/A
Stolen Property Offenses 2 N/A
Theft From Building 16 N/A
Theft From Motor Vehicle 11 N/A
Theft of Motor Vehicle Parts/Accessories 2 N/A
Weapon Law Violations 2 N/A
Union SP <u>Index Offense Count</u> <u>Crime Rate</u> <u>Population</u>
Index Offense Crime Rate Population
Monroe 123 8.50 14,467
Morgan
Berkeley Springs SP
Offense Crime Rate (per 1,000 persons)
Aggravated Assault 7 N/A

All Other Larceny	31	N/A
Burglary/Breaking & Entering	40	N/A
Counterfeiting/Forgery	12	N/A
Destruction/Damage/Vandalism of Property	57	N/A
Drug/Narcotic Violations	7	N/A
False Pretenses/Swindle/Confidence Game	7	N/A
Impersonation	1	N/A
Intimidation	11	N/A
Motor Vehicle Theft	11	N/A
Pornography/Obscene Material	1	N/A
Robbery	1	N/A
Shoplifting	3	N/A
Simple Assault	31	N/A
Theft From Building	12	N/A
Theft From Coin Operated Machine or Device	1	N/A
Theft From Motor Vehicle	15	N/A
Theft of Motor Vehicle Parts/Accessories	17	N/A
Weapon Law Violations	6	N/A

Berkeley Springs SP I 138 Crime Rate Population

## **Morgan Co SO**

Offense	Offense	Crime Rate (n	er 1,000 persons)
			<u> </u>
Aggravated Assault	5	0.0	35
All Other Larceny	22	1.5	54
Burglary/Breaking & Entering	18	1.:	26
Counterfeiting/Forgery	2	0.	14
Destruction/Damage/Vandalism of Pro	perty 42	2.9	93
Drug/Narcotic Violations	9	0.0	63
False Pretenses/Swindle/Confidence G	iame <sub>1</sub>	0.0	07
Intimidation	13	0.9	91
Motor Vehicle Theft	4	0.:	28
Purse-snatching	1	0.	07
Robbery	1	0.	07
Shoplifting	2	0.	14
Simple Assault	37	2.	58
Stolen Property Offenses	2	0.14	
Theft From Motor Vehicle	4	0.28	
Weapon Law Violations	3	0.21	
	x Offense Count	Crime Rate	<b>Population</b>
Morgan Co SO	57	3.98	14,330

 Morgan Co SO
 57
 3.98
 14,330

 Morgan
 Index Offense
 Crime Rate
 Population

 195
 13.61
 14,330

# **NICHOLAS**

103

### **Central WV Drug**

Offense	Offense	Crime Rate (p	er 1,000 persons)
Drug Equipment Violations	1		N/A
Drug/Narcotic Violations	12		N/A
False Pretenses/Swindle/Confidence Gan	ne 1		N/A
Forcible Rape	1		N/A
Weapon Law Violations	1		N/A
Index C	Offense Count	Crime Rate	<u>Population</u>

**Central WV Drug** 

Offense

#### FIRE MARSHAL - NICHOLAS

Arson		2		N/A	
FIDE MADOUAL	NICHOL AC	Index Offense Count	Crime Rate	<b>Population</b>	

Offense

Crime Rate (per 1,000 persons)

**FIRE MARSHAL - NICHOLAS** 

#### Nicholas Co SO

Nicholas Co SO		
Offense	Offense	Crime Rate (per 1,000 persons)
Aggravated Assault	19	0.92
All Other Larceny	97	4.70
Arson	5	0.24
Assisting or Promoting Prostitution	1	0.05
Burglary/Breaking & Entering	94	4.55
Counterfeiting/Forgery	22	1.07
Credit Card/Automatic Teller Fraud	4	0.19
Destruction/Damage/Vandalism of Property	179	8.67
Drug Equipment Violations	7	0.34
Drug/Narcotic Violations	50	2.42
Embezzlement	1	0.05
False Pretenses/Swindle/Confidence Game	9	0.44
Forcible Fondling	2	0.10
Forcible Rape	4	0.19
Impersonation	5	0.24
Intimidation	54	2.62
Kidnaping/Abduction	5	0.24
Motor Vehicle Theft	43	2.08
Pocket-picking	3	0.15
Robbery	2	0.10
Sexual Assault With An Object	2	0.10
Shoplifting	29	1.41
Simple Assault	139	6.74
Statutory Rape	1	0.05
Stolen Property Offenses	3	0.15
Theft From Building	64	3.10
Theft From Coin Operated Machine or Device	3	0.15
Theft From Motor Vehicle	42	2.04

Theft of Motor Vehicle Parts/Accessories	15	0.73
Weapon Law Violations	7	0.34

	<b>Index Offense Count</b>	Crime Rate	<b>Population</b>
Nicholas Co SO	415	20.11	20,638

#### **Richwood SP**

Offense	Offense	Crime Rate (per 1,000 persons)
Aggravated Assault	1	N/A
All Other Larceny	2	N/A
Burglary/Breaking & Entering	5	N/A
Counterfeiting/Forgery	2	N/A
Destruction/Damage/Vandalism of Property	5	N/A
Drug/Narcotic Violations	5	N/A
Extortion/Blackmail	1	N/A
Forcible Fondling	1	N/A
Intimidation	1	N/A
Motor Vehicle Theft	1	N/A
Shoplifting	3	N/A
Simple Assault	2	N/A
Stolen Property Offenses	1	N/A
Theft From Building	7	N/A
Theft From Motor Vehicle	4	N/A
Theft of Motor Vehicle Parts/Accessories	3	N/A

Richwood SP Index Offense Count Crime Rate Population

#### **Summersville PD**

Offense	Offense	Crime Rate (per 1,000 persons)
Aggravated Assault	7	2.12
All Other Larceny	61	18.43
Burglary/Breaking & Entering	17	5.14
Counterfeiting/Forgery	12	3.63
Credit Card/Automatic Teller Fraud	1	0.30
Destruction/Damage/Vandalism of Property	43	12.99
Drug/Narcotic Violations	41	12.39
Embezzlement	1	0.30
False Pretenses/Swindle/Confidence Game	14	4.23
Impersonation	2	0.60
Intimidation	11	3.32
Motor Vehicle Theft	10	3.02
Purse-snatching	5	1.51
Robbery	1	0.30
Shoplifting	63	19.04
Simple Assault	44	13.30
Stolen Property Offenses	3	0.91
Theft From Building	4	1.21
Theft From Coin Operated Machine or Device	2	0.60

Theft From Motor Vehicle	18	5.44
Weapon Law Violations	3	0.91

Summersville PD I88 Count Crime Rate Population 3,309

#### **Summersville SP**

Offense	Offense	Crime Rate (per 1,000 persons)
Aggravated Assault	3	N/A
All Other Larceny	26	N/A
Arson	1	N/A
Burglary/Breaking & Entering	13	N/A
Counterfeiting/Forgery	3	N/A
Credit Card/Automatic Teller Fraud	2	N/A
Destruction/Damage/Vandalism of Property	19	N/A
Drug/Narcotic Violations	6	N/A
Embezzlement	1	N/A
False Pretenses/Swindle/Confidence Game	4	N/A
Forcible Fondling	3	N/A
Forcible Rape	1	N/A
Impersonation	1	N/A
Intimidation	3	N/A
Kidnaping/Abduction	1	N/A
Motor Vehicle Theft	3	N/A
Robbery	1	N/A
Sexual Assault With An Object	3	N/A
Shoplifting	1	N/A
Simple Assault	10	N/A
Theft From Building	3	N/A
Theft From Coin Operated Machine or Devic	€ 1	N/A
Theft From Motor Vehicle	4	N/A
Theft of Motor Vehicle Parts/Accessories	16	N/A
Summersville SP 72	ense Count 2	Crime Rate Population

**Nicholas** 

Index Offense Crime Rate Population
702 29.31 23,947

### **Ohio**

#### **Bethlehem PD**

Offense	Offense	Crime Rate (per 1,000 persons)
All Other Larceny	4	1.53
Burglary/Breaking & Entering	2	0.77
Credit Card/Automatic Teller Fraud	2	0.77
Destruction/Damage/Vandalism of Property	7	2.68
Stolen Property Offenses	1	0.38
Theft From Building	2	0.77

Theft From Motor Vehicle		1	0.3	38
	Index Offer	nse Count	Crime Rate	Population
Bethlehem PD	9		3.44	2,613
Ohio Co SO				
Offense		Offense	Crime Rate (pe	er 1,000 persons)
Aggravated Assault		32	2.9	
All Other Larceny		10	0.9	91
Arson		2	0.4	18
Burglary/Breaking & Entering		19	1.7	74
Counterfeiting/Forgery		7	0.0	64
Credit Card/Automatic Teller Fra	ud	2	0.4	18
Destruction/Damage/Vandalism of	of Property	57	5.2	21
Drug/Narcotic Violations		18	1.0	65
False Pretenses/Swindle/Confide	nce Game	6	0.9	55
Forcible Fondling		1	0.0	09
Impersonation		1	0.0	09
Intimidation		17	1.5	55
Motor Vehicle Theft		4	0.3	37
Murder and Nonnegligent Mansla	aughter	1	0.0	)9
Robbery		1	0.0	)9
Shoplifting		9	0.0	32
Simple Assault		55	5.0	03
Statutory Rape		1	0.0	)9
Stolen Property Offenses		3	0.2	27
Theft From Building		3	0.2	27
Theft From Motor Vehicle		6	0.9	55
Theft of Motor Vehicle Parts/Acco	essories	1	0.0	)9
Weapon Law Violations		7	0.0	64
	Index Offer	nse Count	Crime Rate	<u>Population</u>
Ohio Co SO	86		7.86	10,938
tf Ohio Valley Drug & Vi	o Crime			
Offense		Offense	Crime Rate (pe	er 1,000 persons)
Drug/Narcotic Violations		19		N/A
tf Ohio Valley Drug & Vio Crime	Index Offer 0	nse Count	Crime Rate	<u>Population</u>
West Liberty College				
Offense		Offense	Crime Rate (pe	er 1,000 persons)
Aggravated Assault		1		N/A
Burglary/Breaking & Entering		4		N/A

Offense	Offense	Crime Rate (per 1,000 persons)
Aggravated Assault	1	N/A
Burglary/Breaking & Entering	4	N/A
Destruction/Damage/Vandalism of Property	12	N/A
Drug/Narcotic Violations	2	N/A
Forcible Rape	1	N/A
Pocket-picking	2	N/A
Purse-snatching	2	N/A

Simple Assault		1		N/A
Theft From Building		9		N/A
Theft From Motor Vehicle		5		N/A
ı	ndex Offer	nse Count	Crime Rate	<u>Population</u>
West Liberty College	24		<u>Ormic Rate</u>	<u>i opaiation</u>
Wheeling SP				
Offense		Offense	Crime Rate (p	er 1,000 persons)
Aggravated Assault		3		N/A
All Other Larceny		16		N/A
Burglary/Breaking & Entering		6		N/A
Counterfeiting/Forgery		2		N/A
Credit Card/Automatic Teller Frauc	i	1		N/A
Destruction/Damage/Vandalism of	Property	27		N/A
Drug Equipment Violations		2		N/A
Drug/Narcotic Violations		58		N/A
False Pretenses/Swindle/Confiden	ce Game	5		N/A
Impersonation		1		N/A
Intimidation		3		N/A
Kidnaping/Abduction		1		N/A
Motor Vehicle Theft		8		N/A
Purse-snatching		1		N/A
Robbery		2		N/A
Simple Assault		28		N/A
Theft From Building		3		N/A
Theft From Motor Vehicle		4		N/A
Theft of Motor Vehicle Parts/Acces	sories	9		N/A
Weapon Law Violations		3		N/A
Wheeling SP	ndex Offer 52		Crime Rate	<u>Population</u>
	<u>Ind</u>	ex Offense	Crime Rate	<b>Population</b>
Ohio		171	12.62	13,551
Pendleton				
DNR - 2 - Pendleton				
Offense		Offense	Crime Rate (p	er 1,000 persons)
		3	rtato (p	, <del></del>

	Offense	Crime Rate (per 1,000 persons)		
False Pretenses/Swindle/Confidence Game		N/A		
ndex Offe	nse Count	Crime Rate	<b>Population</b>	
0				
	Offense	Crime Rate (pe	er 1,000 persons)	
	1		N/A	
	24		N/A	
	17		N/A	
	ndex Offe	ce Game 2 ndex Offense Count 0 Offense 1 24	Ce Game 2  Index Offense Count 0  Offense Crime Rate (per part)  1 24	

Counterfeiting/Forgery	3	N/A
Credit Card/Automatic Teller Fraud	1	N/A
Destruction/Damage/Vandalism of Property	30	N/A
Drug/Narcotic Violations	7	N/A
False Pretenses/Swindle/Confidence Game	2	N/A
Forcible Rape	1	N/A
Impersonation	1	N/A
Intimidation	8	N/A
Motor Vehicle Theft	7	N/A
Murder and Nonnegligent Manslaughter	1	N/A
Pornography/Obscene Material	1	N/A
Simple Assault	24	N/A
Statutory Rape	1	N/A
Stolen Property Offenses	1	N/A
Theft From Building	7	N/A
Theft From Coin Operated Machine or Device	2	N/A
Theft From Motor Vehicle	1	N/A
Theft of Motor Vehicle Parts/Accessories	7	N/A
Weapon Law Violations	2	N/A
Welfare Fraud	1	N/A

Index Offense Count 68 Crime Rate Population

Franklin SP 6

#### **Pendleton Co SO**

Offense	Offense		er 1,000 persons)
Aggravated Assault	1	0.	13
False Pretenses/Swindle/Confidence Game	1	0.	13
Weapon Law Violations	1	0.	13
Index Offe Pendleton Co SO 1	nse Count	Crime Rate 0.13	Population 7.918

Pendleton Index Offense Crime Rate Population 69 8.71 7,918

### **Pleasants**

#### **Pleasants Co SO**

Offense	Offense	Crime Rate (pe	er 1,000 persons)
Aggravated Assault	2	0.3	36
Burglary/Breaking & Entering	5	0.0	90
Destruction/Damage/Vandalism of Proper	ty 2	0.3	36
Intimidation	3	0.4	54
Simple Assault	12	2.	16
Theft From Building	1	0.	18
Index O	ffense Count	Crime Rate	<u>Population</u>
Pleasants Co SO	8	1.44	5,558

#### St Marys PD

Offense	Offense	Crime Rate (per 1,000 persons)
Aggravated Assault	4	2.02
All Other Larceny	1	0.50
Burglary/Breaking & Entering	2	1.01
Counterfeiting/Forgery	1	0.50
Drug/Narcotic Violations	12	6.05
Impersonation	1	0.50
Intimidation	3	1.51
Robbery	1	0.50
Simple Assault	2	1.01
Stolen Property Offenses	1	0.50
Theft From Motor Vehicle	2	1.01

Index Offense CountCrime RatePopulationSt Marys PD105.041,984

#### St Marys SP

Offense	Offense	Crime Rate (p	er 1,000 persons)
Aggravated Assault	1		N/A
All Other Larceny	3		N/A
Arson	1		N/A
Burglary/Breaking & Entering	2		N/A
<b>Destruction/Damage/Vandalism of Property</b>	7		N/A
Drug/Narcotic Violations	5		N/A
Forcible Fondling	2		N/A
Intimidation	1		N/A
Pornography/Obscene Material	1		N/A
Purse-snatching	1		N/A
Sexual Assault With An Object	2		N/A
Shoplifting	1		N/A
Simple Assault	5		N/A
Theft From Building	5		N/A
Theft From Coin Operated Machine or Device	1		N/A
Theft of Motor Vehicle Parts/Accessories	1		N/A
Index Offer	nea Count	Crime Rate	Population

St Marys SP 15 Crime Rate Population

Pleasants

| Index Offense | Crime Rate | Population | 7,542 |

### **Pocahontas**

#### **DNR - 3 - Pocahontas**

OffenseOffenseCrime Rate (per 1,000 persons)Intimidation1N/A

	Offense Count	<b>Crime Rate</b>	<u>Population</u>
DNR - 3 - Pocahontas	0		
Marlinton PD			
Offense	Offense	Crime Rate (p	er 1,000 persons)
Aggravated Assault	1	0.	81
Burglary/Breaking & Entering	6	4.	88
Counterfeiting/Forgery	4	3.	25
Destruction/Damage/Vandalism of Prop	erty 19	15.	46
Drug Equipment Violations	1	0.	81
Drug/Narcotic Violations	3	2.	44
Intimidation	2	1.	63
Motor Vehicle Theft	1	0.	81
Simple Assault	13	10.	58
Theft From Building	5	4.	07
Theft From Motor Vehicle	2	1.	63
Indov	Offense Count	Crime Rate	<u>Population</u>
Marlinton PD	15	12.21	1,229
Marlinton SP			
Offense	Offense	Crime Rate (p	er 1,000 persons)
Aggravated Assault	13	-	N/A
All Other Larceny	27		N/A
Arson	1		N/A
Burglary/Breaking & Entering	22		N/A
Counterfeiting/Forgery	5		N/A
Credit Card/Automatic Teller Fraud	2		N/A
Destruction/Damage/Vandalism of Prop	<del>-</del>		N/A
Drug/Narcotic Violations	39		N/A
Embezzlement	1		N/A
False Pretenses/Swindle/Confidence Ga	-		N/A
Forcible Sodomy	1		N/A
Intimidation	8		N/A
Motor Vehicle Theft	6		N/A
Murder and Nonnegligent Manslaughter	-		N/A
Shoplifting	2		N/A
Simple Assault	34		N/A
Statutory Rape	2		N/A
Theft From Building	_		-
Theft From Coin Operated Machine or D	1 Device 4		N/A N/A
Theft From Motor Vehicle	-		-
Weapon Law Violations	5		N/A
Treapon Law Violations	3		N/A
Marlinton SP	Offense Count 78	Crime Rate	<u>Population</u>
Pocahontas Co SO			
Offense	Offense	Crime Rate (p	er 1,000 persons)
			,

Aggravated Assault	5	0.65
All Other Larceny	4	0.52
Arson	1	0.13
Burglary/Breaking & Entering	26	3.36
Counterfeiting/Forgery	3	0.39
Credit Card/Automatic Teller Fraud	1	0.13
<b>Destruction/Damage/Vandalism of Property</b>	33	4.26
Drug Equipment Violations	2	0.26
Drug/Narcotic Violations	20	2.58
False Pretenses/Swindle/Confidence Game	3	0.39
Forcible Sodomy	1	0.13
Intimidation	6	0.78
Motor Vehicle Theft	1	0.13
Shoplifting	1	0.13
Simple Assault	27	3.49
Theft From Building	8	1.03
Theft From Motor Vehicle	5	0.65
Theft of Motor Vehicle Parts/Accessories	1	0.13
Weapon Law Violations	2	0.26

	Index Offense Count	Crime Rate	<b>Population</b>
Pocahontas Co SO	51	6.59	7,740
_	Index Offense	Crime Rate	Population

## Pocahontas 144 16.06 16.06 16.06

#### **Preston**

וח	N	R	- 1	_	P	reston

Offense	Offense	Crime Rate (per 1,000 persons		;)
Weapon Law Violations	7	N/A		
	Index Offense Count	Crime Rate	Population	

DNR - 1 - Preston

#### **FIRE MARSHAL - PRESTON**

Offense	Offense	Crime Rate (per 1,000 persons)
Arson	2	N/A

FIRE MARSHAL - PRESTON 0 Crime Rate Population

#### **Kingwood PD**

9		
Offense	Offense	Crime Rate (per 1,000 persons)
Aggravated Assault	4	1.36
All Other Larceny	2	0.68
Burglary/Breaking & Entering	3	1.02
Counterfeiting/Forgery	2	0.68
Destruction/Damage/Vandalism of Property	1	0.34
False Pretenses/Swindle/Confidence Game	1	0.34

Kingwood PD	Index Offe 10		Crime Rate 3.41	Population 2,936
Kingwood SP				
Offense		Offense	Crime Rate (pe	er 1,000 persons)
Aggravated Assault		9		N/A
All Other Larceny		53		N/A
Arson		1		N/A
Burglary/Breaking & Entering		48		N/A
Counterfeiting/Forgery		18		N/A
Credit Card/Automatic Teller Fra	aud	1		N/A
Destruction/Damage/Vandalism	of Property	56		N/A
Drug/Narcotic Violations		9		N/A
Embezzlement		2		N/A
False Pretenses/Swindle/Confid	lence Game	_ 12		N/A
Forcible Fondling		18		N/A
Forcible Rape		1		N/A
Forcible Sodomy		1		N/A
Intimidation		5		N/A
Motor Vehicle Theft		13		N/A
Pocket-picking		1		N/A
Shoplifting		2		N/A
Simple Assault		35		N/A
Stolen Property Offenses		1		N/A
Theft From Building		1		N/A
Theft From Coin Operated Mach	ine or Devic	€ 2		N/A
Theft From Motor Vehicle		6		N/A
Theft of Motor Vehicle Parts/Ac	cessories	3		N/A
Weapon Law Violations		1		N/A
	Index Offe	nsa Count	Crime Rate	Population
Kingwood SP	13		Crime Nate	<u>i opulation</u>
Masontown PD				
Offense		Offense	Crime Rate (pe	er 1,000 persons)
Simple Assault		1	1.5	55
	Index Offe	nse Count	Crime Rate	<b>Population</b>
Masontown PD	0		0.00	644
Preston Co SO				
Offense		Offense	Crime Rate (pe	er 1,000 persons)
Aggravated Assault		10	0.4	13
All Other Larceny		25	1.0	)7
Arson		2	0.0	)9
Burglary/Breaking & Entering		48	2.0	06
Counterfeiting/Forgery		8	0.3	34
Destruction/Damage/Vandalism	of Property	43	1.8	34

Drug/Narcotic Violations		10	0.4	13
Embezzlement		3	0.1	13
False Pretenses/Swindle/Confide	nce Game	18	0.7	77
Incest		1	0.0	)4
Intimidation		7	0.3	30
Motor Vehicle Theft		10	0.4	13
Pocket-picking		1	0.0	)4
Robbery		1	0.0	)4
Simple Assault		47	2.0	)1
Statutory Rape		1	0.0	)4
Stolen Property Offenses		1	0.0	)4
Theft From Building		10	0.4	13
Theft From Coin Operated Machi	ne or Device	1	0.0	)4
Theft From Motor Vehicle		13	0.5	56
Theft of Motor Vehicle Parts/Acce	essories	7	0.3	30
Weapon Law Violations		4	0.1	17
	Inday Offa	naa Caunt	Crime Rate	Population
Preston Co SO	Index Offer		5.40	Population 23,345
Reedsville PD				
Offense		Offense	Crime Rate (pe	er 1,000 persons)
Theft From Motor Vehicle		1	1.9	
Reedsville PD	Index Offer	nse Count	Crime Rate 1.92	Population 521
			1.92	<b>J2</b> I
Rowlesburg PD				
Offense		Offense	Crime Rate (pe	er 1,000 persons)
Burglary/Breaking & Entering		1	1.6	3
Counterfeiting/Forgery		1	1.6	33
Destruction/Damage/Vandalism of	of Property	2	3.2	26
Drug/Narcotic Violations		8	13.0	)5
Simple Assault		1	1.6	33
Theft From Building		1	1.6	22
_		-	1.0	03
Theft From Coin Operated Machi	ne or Device	-	1.6	
_	ne or Device	_		63

### Terra Alta PD

Offense	Offense	Crime Rate (per 1,000 persons)
Aggravated Assault	1	0.68
All Other Larceny	6	4.06
Burglary/Breaking & Entering	5	3.38
Counterfeiting/Forgery	2	1.35
Destruction/Damage/Vandalism of Property	10	6.77
Drug Equipment Violations	1	0.68
Drug/Narcotic Violations	1	0.68

Forcible Fondling	1	0.68
Motor Vehicle Theft	1	0.68
Purse-snatching	1	0.68
Robbery	1	0.68
Shoplifting	2	1.35
Simple Assault	10	6.77
Stolen Property Offenses	1	0.68
Theft From Coin Operated Machine or Device	2	1.35
Theft From Motor Vehicle	2	1.35
Weapon Law Violations	1	0.68

Terra Alta PD

Index Offense Count 21

Index Offense Count 21

Index Offense Crime Rate Population 21

Index Offense Crime Rate Population 21

Preston 302 10.22 29,537

#### **Putnam**

#### DNR - 5 - Putnam

 Offense
 Offense
 Crime Rate (per 1,000 persons)

 Weapon Law Violations
 1
 N/A

 Index Offense Count
 Crime Rate
 Population

DNR - 5 - Putnam

#### **FIRE MARSHAL - PUTNAM**

Offense<br/>ArsonOffense<br/>3Crime Rate (per 1,000 persons)<br/>N/A

FIRE MARSHAL - PUTNAM 0 Crime Rate Population

#### **Hurricane PD**

Offense	Offense	Crime Rate (per 1,000 persons)
Aggravated Assault	9	1.60
All Other Larceny	32	5.67
Arson	1	0.18
Burglary/Breaking & Entering	4	0.71
Counterfeiting/Forgery	3	0.53
Destruction/Damage/Vandalism of Property	83	14.72
Drug/Narcotic Violations	3	0.53
Embezzlement	1	0.18
False Pretenses/Swindle/Confidence Game	2	0.35
Forcible Fondling	1	0.18
Forcible Rape	1	0.18
Impersonation	2	0.35
Intimidation	30	5.32
Motor Vehicle Theft	14	2.48
Purse-snatching	1	0.18

Shoplifting	7	1.24
Simple Assault	33	5.85
Theft From Building	42	7.45
Theft From Coin Operated Machine or Device	6	1.06
Theft From Motor Vehicle	47	8.33
Theft of Motor Vehicle Parts/Accessories	4	0.71
Weapon Law Violations	2	0.35

	Index Offense Count	Crime Rate	<u>Population</u>
Hurricane PD	167	29.62	5,639

#### Poca PD

Offense	Offense	Crime Rate (per 1,000 persons)
Aggravated Assault	1	0.99
All Other Larceny	5	4.94
Burglary/Breaking & Entering	1	0.99
Destruction/Damage/Vandalism of Property	5	4.94
Shoplifting	1	0.99
Simple Assault	1	0.99
Theft From Motor Vehicle	1	0.99

	Index Offense Count	Crime Rate	<b>Population</b>
Poca PD	9	8.89	1,012

### **Putnam Co SO**

Offense	Offense	Crime Rate (per 1,000 persons)
Aggravated Assault	30	0.72
All Other Larceny	466	11.11
Arson	12	0.29
Burglary/Breaking & Entering	222	5.29
Counterfeiting/Forgery	54	1.29
Credit Card/Automatic Teller Fraud	6	0.14
<b>Destruction/Damage/Vandalism of Property</b>	263	6.27
Drug Equipment Violations	1	0.02
Drug/Narcotic Violations	29	0.69
Embezzlement	13	0.31
Extortion/Blackmail	1	0.02
False Pretenses/Swindle/Confidence Game	13	0.31
Forcible Fondling	2	0.05
Forcible Rape	6	0.14
Impersonation	10	0.24
Incest	1	0.02
Intimidation	121	2.89
Kidnaping/Abduction	1	0.02
Motor Vehicle Theft	81	1.93
Murder and Nonnegligent Manslaughter	1	0.02
Pocket-picking	1	0.02
Pornography/Obscene Material	1	0.02
Robbery	3	0.07

Sexual Assault With An Object	6	0.14
Shoplifting	22	0.52
Simple Assault	532	12.68
Statutory Rape	3	0.07
Stolen Property Offenses	2	0.05
Theft From Building	5	0.12
Theft From Coin Operated Machine or Device	1	0.02
Theft From Motor Vehicle	84	2.00
Theft of Motor Vehicle Parts/Accessories	11	0.26
Weapon Law Violations	6	0.14

Putnam Co SO | Index Offense Count | Crime Rate | Population | 22.25 | 41,941

# Teays Valley SP Offense

Offense	Offense	Crime Rate (per 1,000 persons)
Aggravated Assault	2	N/A
All Other Larceny	37	N/A
Burglary/Breaking & Entering	9	N/A
Counterfeiting/Forgery	10	N/A
Credit Card/Automatic Teller Fraud	1	N/A
Destruction/Damage/Vandalism of Property	21	N/A
Drug/Narcotic Violations	13	N/A
Embezzlement	8	N/A
False Pretenses/Swindle/Confidence Game	10	N/A
Forcible Fondling	1	N/A
Impersonation	1	N/A
Intimidation	16	N/A
Motor Vehicle Theft	6	N/A
Robbery	1	N/A
Sexual Assault With An Object	1	N/A
Shoplifting	9	N/A
Simple Assault	35	N/A
Statutory Rape	1	N/A
Theft From Building	1	N/A
Theft From Motor Vehicle	12	N/A
Theft of Motor Vehicle Parts/Accessories	12	N/A

Teays Valley SP 89 <u>Crime Rate Population</u>

#### Winfield PD

Offense	Offense	Crime Rate (per 1,000 persons)
Aggravated Assault	1	0.52
All Other Larceny	13	6.72
Burglary/Breaking & Entering	1	0.52
Destruction/Damage/Vandalism of Property	3	1.55
Intimidation	6	3.10
Shoplifting	1	0.52

Simple Assault		5	2.	58
Theft From Building		1		52
Theft From Motor Vehicle		5	2.	58
Winfield PD	Index Offe	ense Count 2	Crime Rate 11.37	Population 1,935
Winfield SP				
Offense		Offense	Crime Rate (po	er 1,000 persons
Aggravated Assault		10	Стите таке (р	N/A
All Other Larceny		52		N/A
Arson		1		N/A
Burglary/Breaking & Entering		12		N/A
Counterfeiting/Forgery		8		N/A
Credit Card/Automatic Teller Frau	ıd	1		N/A
Destruction/Damage/Vandalism o	f Property	40		N/A
Drug Equipment Violations		2		N/A
Drug/Narcotic Violations		_ 12		N/A
Embezzlement		5		N/A
False Pretenses/Swindle/Confide	nce Game	23		N/A
Forcible Fondling		2		N/A
Forcible Rape		2		N/A
Impersonation		4		N/A
Intimidation		22		N/A
Kidnaping/Abduction		1		N/A
Motor Vehicle Theft		14		N/A
Pornography/Obscene Material		1		N/A
Purse-snatching		1		N/A
Robbery		3		N/A
Sexual Assault With An Object		2		N/A
Shoplifting		3		N/A
Simple Assault		47		N/A
Statutory Rape		1		N/A
Stolen Property Offenses		2		N/A
Theft From Building		4		N/A
Theft From Motor Vehicle		6		N/A
Theft of Motor Vehicle Parts/Acce	essories	21		N/A
Weapon Law Violations		2		N/A
Winfield SP	Index Offe	nse Count	Crime Rate	<u>Population</u>
			Crime Bate	Donulation
Putnam	ind	dex Offense 1,348	<u>Crime Rate</u> 26.68	Population 50,527
RALEIGH				

**BCI - Beckley** 

Offense Offense Crime Rate (per 1,000 persons)

Drug/Narcotic Violations	40		
Extortion/Blackmail	49		N/A
Weapon Law Violations	1		N/A N/A
Troupon Law Troudiono	1		N/A
	ex Offense Count	Crime Rate	<u>Population</u>
BCI - Beckley	0		
Beckley PD			
Offense	Offense	Crime Rate (pe	r 1,000 persons)
Aggravated Assault	86	5.0	5
All Other Larceny	851	49.9	4
Arson	7	0.4	1
Burglary/Breaking & Entering	135	7.9	2
Counterfeiting/Forgery	129	7.5	
Credit Card/Automatic Teller Fraud	26	1.5	
Destruction/Damage/Vandalism of Pro		32.2	8
Drug Equipment Violations	3	0.1	
Drug/Narcotic Violations	180	10.5	6
Embezzlement	14	0.8	2
False Pretenses/Swindle/Confidence	Game 149	8.7	4
Forcible Fondling	3	0.1	8
Forcible Rape	13	0.7	6
Forcible Sodomy	1	0.0	6
Impersonation	12	0.7	0
Intimidation	62	3.6	4
Kidnaping/Abduction	4	0.2	3
Monday and Name allowed Managers have	57	3.3	
Murder and Nonnegligent Manslaught	ier 1	0.0	
Pocket-picking	1	0.0	
Prostitution	2	0.1	
Robbery	13	0.7	
Sexual Assault With An Object	2	0.1	
Shoplifting	388	22.7	
Simple Assault	398	23.3	
Statutory Rape	5	0.2	
Stolen Property Offenses	13	0.7	
Theft From Goin Operated Machine or	45	2.6	
Theft From Coin Operated Machine or Theft From Motor Vehicle	J	0.4	
Theft of Motor Vehicle Parts/Accesso	183	10.7	
	32	3.0	
Weapon Law Violations Welfare Fraud	24	1.4	
wellare Fraud	2	0.1	2
	ex Offense Count	Crime Rate	<b>Population</b>
Beckley PD	1,833	107.56	17,041
Beckley SP			
Offense	Offense	Crime Rate (pe	r 1,000 persons)
Aggravated Assault	15		N/A

All Other Larceny	73		N/A
Arson	1		N/A
Burglary/Breaking & Entering	48		N/A
Counterfeiting/Forgery	35		N/A
Credit Card/Automatic Teller Frau			N/A
Destruction/Damage/Vandalism o			N/A
Drug Equipment Violations	9		N/A
Drug/Narcotic Violations	62		N/A
Embezzlement	4		N/A
False Pretenses/Swindle/Confider	nce Game 33		N/A
Forcible Fondling	1		N/A
Forcible Rape	4		N/A
Forcible Sodomy	2		N/A
Incest	2		N/A
Intimidation	38		N/A
Kidnaping/Abduction	2		N/A
Motor Vehicle Theft	49		N/A
Pornography/Obscene Material	1		N/A
Robbery	1		N/A
Sexual Assault With An Object	1		N/A
Shoplifting	13		N/A
Simple Assault	67		N/A
Statutory Rape	2		N/A
Stolen Property Offenses	6		N/A
Theft From Building	15		N/A
Theft From Motor Vehicle	28		N/A
Theft of Motor Vehicle Parts/Acce	essories 111		N/A
Weapon Law Violations	10		N/A
Wire Fraud	1		N/A
Beckley SP	Index Offense Count 357	Crime Rate	<u>Population</u>
DNR - 4 - Raleigh			
Offense	Offense	Crime Rate (n	er 1,000 persons)
Weapon Law Violations	4	Offine Rate (p	N/A
	4		N/A
DNR - 4 - Raleigh	Index Offense Count 0	Crime Rate	<u>Population</u>
FIRE MARSHAL - Raleig	h		
Offense	Offense	Crime Rate (p	er 1,000 persons)
Arson	12	· · · · · · · · · · · · · · · · · · ·	N/A
FIRE MARSHAL - Raleigh	Index Offense Count 0	Crime Rate	<u>Population</u>
Mabscott PD			
Offense	Offense	Crime Rate (n	er 1,000 persons)
Aggravated Assault			
gg. aratoa Aoodait	1	0.	13

All Other Larceny	1	0.73
Arson	2	1.45
Burglary/Breaking & Entering	1	0.73
Destruction/Damage/Vandalism of Property	7	5.09
Drug Equipment Violations	3	2.18
Drug/Narcotic Violations	15	10.91
Intimidation	1	0.73
Kidnaping/Abduction	1	0.73
Motor Vehicle Theft	2	1.45
Simple Assault	12	8.73
Theft From Building	2	1.45
Theft From Motor Vehicle	1	0.73

	Index Offense Count	Crime Rate	<b>Population</b>
Mabscott PD	8	5.82	1.375

### Raleigh Co SO

Offense	Offense	Crime Rate (per 1,000 persons)
Aggravated Assault	88	1.48
All Other Larceny	750	12.60
Arson	20	0.34
Burglary/Breaking & Entering	273	4.59
Counterfeiting/Forgery	76	1.28
Credit Card/Automatic Teller Fraud	15	0.25
Destruction/Damage/Vandalism of Property	512	8.60
Drug Equipment Violations	1	0.02
Drug/Narcotic Violations	37	0.62
Embezzlement	7	0.12
False Pretenses/Swindle/Confidence Game	51	0.86
Forcible Fondling	5	0.08
Forcible Rape	6	0.10
Impersonation	5	0.08
Intimidation	436	7.32
Kidnaping/Abduction	7	0.12
Motor Vehicle Theft	121	2.03
Murder and Nonnegligent Manslaughter	1	0.02
Pocket-picking	1	0.02
Purse-snatching	4	0.07
Robbery	12	0.20
Shoplifting	107	1.80
Simple Assault	522	8.77
Statutory Rape	7	0.12
Stolen Property Offenses	12	0.20
Theft From Building	47	0.79
Theft From Coin Operated Machine or Device	6	0.10
Theft From Motor Vehicle	78	1.31
Theft of Motor Vehicle Parts/Accessories	30	0.50
Weapon Law Violations	42	0.71

	Index Offe	nse Count	Crime Rate	<b>Population</b>
Raleigh Co SO	1,52	24	25.60	59,541
Sophia PD				
Offense		Offense	Crime Rate (pe	er 1,000 persons)
Burglary/Breaking & Entering		1	0.7	78
Destruction/Damage/Vandalism	of Property	2	1.9	56
Intimidation		1	0.7	78
Robbery		1	0.7	78
Simple Assault		3	2.3	33
Theft From Motor Vehicle		1	0.7	78
	Index Offe	nse Count	Crime Rate	Population
Sophia PD	3		2.33	1,285
tf Tri-Lateral Drug Netw	ork Tean	n		
Offense		Offense	Crime Rate (pe	er 1,000 persons)
Drug/Narcotic Violations		62		N/A
	Indox Offo	naa Caunt	Crimo Boto	Population
tf Tri-Lateral Drug Network Tean	Index Offe n 0	nse Count	Crime Rate	<u>Population</u>
_				
Turnpike - Raleigh		011	0: 5: (	4.000
Offense		Offense	Crime Rate (pe	er 1,000 persons)
Counterfeiting/Forgery	of Droporty	4		N/A
Destruction/Damage/Vandalism	or Property	3		N/A
Drug/Narcotic Violations Intimidation		16		N/A
		1		N/A
Robbery Stolen Property Offenses		1		N/A
Weapon Law Violations		5		N/A
Weapon Law Violations		1		N/A
	<b>Index Offe</b>	nse Count	Crime Rate	<u>Population</u>
Turnpike - Raleigh	1			
Dalaigh	<u>Inc</u>	lex Offense	Crime Rate	<u>Population</u>
Raleigh		3,726	47.02	79,242
Randolph				
DNR - 3 - Randolph				
Offense		Offense	Crimo Bato (no	er 1,000 persons)
Weapon Law Violations			Crime Nate (pe	
Weapon Law Violations		2		N/A
DNR - 3 - Randolph	Index Offe 0	nse Count	Crime Rate	<u>Population</u>
Elkins PD				
Offense		Offense	Crime Rate (no	er 1,000 persons)
Aggravated Assault		33	4.7	
All Other Larceny		35 35	4., 5.0	
Arson				
		8	1.1	14

Burglary/Breaking & Entering	48	6.86
Counterfeiting/Forgery	15	2.14
Credit Card/Automatic Teller Fraud	2	0.29
Destruction/Damage/Vandalism of Property	208	29.74
Drug Equipment Violations	2	0.29
Drug/Narcotic Violations	49	7.01
False Pretenses/Swindle/Confidence Game	15	2.14
Forcible Fondling	5	0.71
Forcible Rape	6	0.86
Impersonation	1	0.14
Intimidation	13	1.86
Kidnaping/Abduction	1	0.14
Motor Vehicle Theft	9	1.29
Purse-snatching	2	0.29
Robbery	7	1.00
Sexual Assault With An Object	1	0.14
Shoplifting	37	5.29
Simple Assault	108	15.44
Stolen Property Offenses	2	0.29
Theft From Building	49	7.01
Theft From Coin Operated Machine or Device	2	0.29
Theft From Motor Vehicle	60	8.58
Theft of Motor Vehicle Parts/Accessories	35	5.00
Weapon Law Violations	7	1.00

Index Offense CountCrime RatePopulationElkins PD32346.186,995

#### **Elkins SP**

Offense	Offense	Crime Rate (per 1,000 persons)
Aggravated Assault	16	N/A
All Other Larceny	160	N/A
Arson	3	N/A
Burglary/Breaking & Entering	81	N/A
Counterfeiting/Forgery	35	N/A
Credit Card/Automatic Teller Fraud	2	N/A
Destruction/Damage/Vandalism of Property	127	N/A
Drug/Narcotic Violations	46	N/A
Embezzlement	12	N/A
False Pretenses/Swindle/Confidence Game	22	N/A
Forcible Fondling	8	N/A
Forcible Rape	1	N/A
Impersonation	2	N/A
Intimidation	33	N/A
Motor Vehicle Theft	11	N/A
Pornography/Obscene Material	1	N/A
Robbery	1	N/A
Sexual Assault With An Object	1	N/A

Shoplifting	34	N/A
Simple Assault	85	N/A
Statutory Rape	1	N/A
Stolen Property Offenses	2	N/A
Theft From Building	4	N/A
Theft From Motor Vehicle	13	N/A
Theft of Motor Vehicle Parts/Accessories	1	N/A
Weapon Law Violations	3	N/A

**Index Offense Count** Crime Rate Population

**Elkins SP** 

#### FIRE MARSHAL - RANDOLPH

Offense	Offense	Crime Rate (p	er 1,000 persons)
Arson	4		N/A
FIRE MARSHAL - RANDOLPH	Index Offense Count 0	Crime Rate	<u>Population</u>

FIRE MARSHAL - RANDOLPH

#### Randolph Co SO

Offense	Offense	Crime Rate (per 1,000 persons)
Aggravated Assault	2	0.09
All Other Larceny	6	0.28
Burglary/Breaking & Entering	6	0.28
Counterfeiting/Forgery	1	0.05
<b>Destruction/Damage/Vandalism of Property</b>	10	0.47
Drug/Narcotic Violations	1	0.05
Intimidation	1	0.05
Motor Vehicle Theft	1	0.05
Simple Assault	10	0.47
Stolen Property Offenses	1	0.05
Theft From Building	2	0.09
Theft From Motor Vehicle	3	0.14
Weapon Law Violations	1	0.05

**Index Offense Count Crime Rate Population** Randolph Co SO 0.94 21,337 20 **Population** Index Offense **Crime Rate** 

Randolph 665 28,332 23.47

### **Ritchie**

#### Harrisville SP

Offense	Offense	Crime Rate (per 1,000 persons)
Aggravated Assault	13	N/A
All Other Larceny	28	N/A
Burglary/Breaking & Entering	28	N/A
Counterfeiting/Forgery	8	N/A
Destruction/Damage/Vandalism of Property	34	N/A

1	N/A
35	N/A
2	N/A
12	N/A
4	N/A
4	N/A
6	N/A
1	N/A
1	N/A
43	N/A
7	N/A
4	N/A
3	N/A
	35 2 12 4 4 6 1 1 43 7

**Index Offense Count** Crime Rate **Population Harrisville SP** 90

#### **Ritchie Co SO**

Offense	Crime Rate (per 1,000 persons)
2	0.27
10	1.34
4	0.54
34	4.55
15	2.01
33	4.42
4	0.54
1	0.13
2	0.27
2	0.27
2	0.27
1	0.13
1	0.13
15	2.01
2	0.27
3	0.40
6	0.80
2	0.27
10	1.34
	2 10 4 34 15 33 4 1 2 2 2 1 1 15 2 3 6

**Index Offense Count Crime Rate Population Ritchie Co SO** 9.24 7,467 69 Index Offense **Crime Rate Population Ritchie** 159 21.29 7,467

#### Roane

DNR - 6 - Roane

Offense Crime Rate (per 1,000 persons) Offense

<u>I</u> DNR - 6 - Roane	ndex Offei 0	nse Count	Crime Rate	<u>Population</u>
Roane Co SO				
Offense		Offense	Crime Rate (pe	er 1,000 persons)
Aggravated Assault		11	3.0	
All Other Larceny		43	3.2	
Arson		4	0.3	
Burglary/Breaking & Entering		22	1.6	
Counterfeiting/Forgery		3	0.2	23
Destruction/Damage/Vandalism of	Property	50	3.8	<b>3</b> 1
Drug/Narcotic Violations		18	1.3	37
False Pretenses/Swindle/Confiden	ce Game	7	0.5	53
Intimidation		3	0.2	23
Motor Vehicle Theft		12	0.9	91
Murder and Nonnegligent Manslau	ghter	2	0.1	
Simple Assault		31	2.3	
Stolen Property Offenses		1	0.0	
Theft From Building		13	0.9	
Theft From Motor Vehicle		6	0.4	
Weapon Law Violations		2	0.1	
Roane Co SO  Spencer PD	ndex Offer 109	nse Count 9	Crime Rate 8.31	Population 13,115
Offense		Offense	Crime Rate (ne	er 1,000 persons)
Aggravated Assault			3.4	
All Other Larceny		8	_	
Arson		13 1	5.6	
Burglary/Breaking & Entering		<del>-</del>	0.4	
Counterfeiting/Forgery		13 •	5.6	-
Destruction/Damage/Vandalism of	Property	8 51	3.4 22.2	
Drug/Narcotic Violations	Пороль	5	2.1	
False Pretenses/Swindle/Confiden	ce Game	3	1.3	_
Forcible Fondling	oo ouo	3 1	0.4	
Motor Vehicle Theft		2	0.2	
Purse-snatching		4	1.7	
Shoplifting		30	13.1	
Simple Assault		35	15.2	
Theft From Building		33 17	7.4	
Theft From Coin Operated Machine	e or Device		7 1.3	
Theft From Motor Vehicle		25	10.9	
Theft of Motor Vehicle Parts/Acces	sories	3	1.3	
		nse Count	Crime Rate 51.55	Population 2,289

## Spencer SP

Offense	Offense	Crime Rate (p	er 1,000 persons)
Aggravated Assault	5		N/A
All Other Larceny	15		N/A
Arson	1		N/A
Bribery	1		N/A
Burglary/Breaking & Entering	18		N/A
Counterfeiting/Forgery	3		N/A
Destruction/Damage/Vandalism of Property	19		N/A
Drug Equipment Violations	2		N/A
Drug/Narcotic Violations	24		N/A
False Pretenses/Swindle/Confidence Game	3		N/A
Forcible Fondling	1		N/A
Intimidation	5		N/A
Kidnaping/Abduction	1		N/A
Motor Vehicle Theft	9		N/A
Purse-snatching	1		N/A
Simple Assault	20		N/A
Stolen Property Offenses	1		N/A
Theft From Building	1		N/A
Theft From Motor Vehicle	4		N/A
Theft of Motor Vehicle Parts/Accessories	6		N/A
Weapon Law Violations	6		N/A
Spencer SP Index Offer	ense Count 9	Crime Rate	<u>Population</u>
	dex Offense	Crime Rate	<u>Population</u>
Roane	286	18.57	15,404

### **Summers**

### **DNR - 4 - Summers**

Offense	Offense	Crime Rate (p	er 1,000 persons)
Forcible Fondling	1		N/A
Weapon Law Violations	2		N/A
	<b>Index Offense Count</b>	Crime Rate	<b>Population</b>
DNR - 4 - Summers	0		

#### **Hinton PD**

Offense	Offense	Crime Rate (per 1,000 persons)
Aggravated Assault	7	2.54
All Other Larceny	4	1.45
Burglary/Breaking & Entering	5	1.82
<b>Destruction/Damage/Vandalism of Property</b>	19	6.90
Drug Equipment Violations	3	1.09
Drug/Narcotic Violations	6	2.18

Forcible Fondling	1	0.36
Forcible Rape	1	0.36
Forcible Sodomy	1	0.36
Intimidation	3	1.09
Motor Vehicle Theft	2	0.73
Robbery	1	0.36
Shoplifting	4	1.45
Simple Assault	25	9.08
Statutory Rape	1	0.36
Theft From Building	5	1.82
Theft From Motor Vehicle	5	1.82

Hinton PD Index Offense Count Crime Rate Population 2,754

#### **Hinton SP**

Offense	Offense	Crime Rate (per 1,000 persons)
Aggravated Assault	3	N/A
All Other Larceny	16	N/A
Burglary/Breaking & Entering	20	N/A
Destruction/Damage/Vandalism of Property	13	N/A
False Pretenses/Swindle/Confidence Game	1	N/A
Intimidation	3	N/A
Motor Vehicle Theft	2	N/A
Simple Assault	1	N/A
Theft From Building	1	N/A
Theft From Coin Operated Machine or Device	<sup>8</sup> 1	N/A
Theft From Motor Vehicle	11	N/A
Theft of Motor Vehicle Parts/Accessories	1	N/A

#### **Summers Co SO**

Offense	Crime Rate (per 1,000 persons)
12	1.07
24	2.14
16	1.43
3	0.27
14	1.25
3	0.27
4	0.36
2	0.18
1	0.09
7	0.62
1	0.09
3	0.27
25	2.23
3	0.27
	12 24 16 3 14 3 4 2 1 7 1 3 25

	Index Offense Count	Crime Rate	<b>Population</b>
Summers Co SO	58	5.18	11,201
C	Index Offense	Crime Rate	<b>Population</b>
Summers	147	10.53	13,955

## **Taylor**

C	rat	F+ /	٦n	P	ח
G	rai	TT (	0 I A	ו ו	IJ

Offense	Offense	Crime Rate (per 1,000 persons)
Aggravated Assault	2	0.37
All Other Larceny	2	0.37
Burglary/Breaking & Entering	15	2.80
Drug/Narcotic Violations	1	0.19
Forcible Fondling	1	0.19
Intimidation	1	0.19
Motor Vehicle Theft	2	0.37
Shoplifting	1	0.19
Simple Assault	13	2.42
Theft From Building	4	0.75
Theft From Motor Vehicle	5	0.93

	<b>Index Offense Count</b>	Crime Rate	<b>Population</b>
Grafton PD	31	5.78	5,366

#### **Grafton SP**

Offense	Offense	Crime Rate (per 1,000 persons)
Aggravated Assault	3	N/A
All Other Larceny	2	N/A
Burglary/Breaking & Entering	3	N/A
<b>Destruction/Damage/Vandalism of Property</b>	9	N/A
Embezzlement	2	N/A
False Pretenses/Swindle/Confidence Game	7	N/A
Forcible Sodomy	1	N/A
Motor Vehicle Theft	3	N/A
Simple Assault	15	N/A
Theft From Building	2	N/A
Theft From Motor Vehicle	1	N/A

Grafton SP Index Offense Count Crime Rate Population

14

### **Taylor Co SO**

Offense	Offense	Crime Rate (per 1,000 persons)
Aggravated Assault	2	0.19
All Other Larceny	1	0.09
Burglary/Breaking & Entering	4	0.37
Destruction/Damage/Vandalism of Property	4	0.37

Motor Vehicle Theft	2	0.19
Simple Assault	3	0.28
Theft From Building	3	0.28
Theft From Coin Operated Machine or Device	1	0.09
Theft From Motor Vehicle	3	0.28

**Population Index Offense Count Crime Rate Taylor Co SO** 10,806 1.48 Index Offense **Crime Rate Population** 

**Taylor** 16,172 61 3.77

### **Tucker**

### **DNR - 1 - Tucker**

Offense	Offense	Crime Rate (per 1,000 persons
Drug/Narcotic Violations	6	N/A
Weapon Law Violations	3	N/A
DNR - 1 - Tucker	Index Offense Count	Crime Rate Population

#### **FIRE MARSHAL - TUCKER**

Offense	Offense	Crime Rate (per 1,000 persons)
Arson	3	N/A
	Index Offense Count	Crime Rate Population

#### **Parsons SP**

**FIRE MARSHAL - TUCKER** 

Offense	Offense	Crime Rate (per 1,000 persons)
Aggravated Assault	7	N/A
All Other Larceny	34	N/A
Arson	2	N/A
Burglary/Breaking & Entering	35	N/A
Counterfeiting/Forgery	8	N/A
Destruction/Damage/Vandalism of Property	58	N/A
Drug/Narcotic Violations	53	N/A
False Pretenses/Swindle/Confidence Game	6	N/A
Forcible Fondling	2	N/A
Intimidation	14	N/A
Kidnaping/Abduction	1	N/A
Motor Vehicle Theft	1	N/A
Simple Assault	43	N/A
Stolen Property Offenses	1	N/A
Theft From Building	4	N/A
Theft From Motor Vehicle	11	N/A
Theft of Motor Vehicle Parts/Accessories	2	N/A
Weapon Law Violations	5	N/A

Parsons SP	Index Offer		Crime Rate	<u>Population</u>
Tucker Co SO	•			
Offense		Offense	Crimo Pato (no	er 1,000 persons)
Aggravated Assault		4	0.7	
All Other Larceny		4 13	2.2	
Burglary/Breaking & Entering		8	1.4	
Destruction/Damage/Vandalism	of Property	13	2.2	
Forcible Fondling		1	0.1	
Forcible Rape		1	0.1	
Intimidation		1	0.1	
Simple Assault		6	1.0	
Theft From Building		1	0.1	
Theft From Motor Vehicle		1	0.1	
Tucker Co SO	Index Offer 28		Crime Rate 4.89	Population 5,727
Tarabasa	<u>Ind</u>	lex Offense	Crime Rate	<u>Population</u>
Tucker		122	21.30	5,727
TYLER FIRE MARSHAL - TYLE	:R			
Offense		Offense	Crime Rate (pe	er 1,000 persons)
Arson		1	()	N/A
		-		
FIRE MARSHAL - TYLER	Index Offer 0	nse Count	Crime Rate	<u>Population</u>
Paden City PD				
Offense		Offense	Crime Rate (pe	er 1,000 persons)
Aggravated Assault		1	0.3	36
Destruction/Damage/Vandalism	of Property	3	1.0	08
Drug/Narcotic Violations		1	0.3	36
Simple Assault		5	1.8	30
Theft From Building		2	0.7	72
	Index Offer	nsa Count	Crime Rate	<u>Population</u>
Paden City PD	3	130 Oddin	1.08	2,779
Tyler Co SO				
Offense		Offense	Crime Rate (no	er 1,000 persons)
Aggravated Assault		1	0.1	
Burglary/Breaking & Entering		1 18	0.° 2.!	
Counterfeiting/Forgery		_	2.3 0.1	
Destruction/Damage/Vandalism	of Property	1 4	0.1	
Intimidation	o. i i opolity	-	0.: 0.1	
Simple Assault		1 9	0.1 1.2	
pio / loodali		9	1.4	20

Tyler Co SO	<u>Index Offense Count</u> 19	<u>Crime Rate</u> 2.71	Population 7,021
T. dan	Index Offense	Crime Rate	<b>Population</b>
Tyler	22	2 24	9 800

# **Upshur**

Buckhannon PD		
Offense	Offense	Crime Rate (per 1,000 persons)
Aggravated Assault	3	0.52
All Other Larceny	19	3.29
Burglary/Breaking & Entering	14	2.43
Counterfeiting/Forgery	2	0.35
Credit Card/Automatic Teller Fraud	3	0.52
Destruction/Damage/Vandalism of Property	30	5.20
Drug/Narcotic Violations	18	3.12
False Pretenses/Swindle/Confidence Game	7	1.21
Forcible Rape	1	0.17
Intimidation	4	0.69
Motor Vehicle Theft	8	1.39
Purse-snatching	1	0.17
Shoplifting	14	2.43
Simple Assault	79	13.69
Stolen Property Offenses	3	0.52
Theft From Building	22	3.81
Theft From Coin Operated Machine or Device	1	0.17
Theft From Motor Vehicle	12	2.08
Weapon Law Violations	1	0.17

	<b>Index Offense Count</b>	Crime Rate	<b>Population</b>
Buckhannon PD	95	16.47	5,769

### **Buckhannon SP**

Offense	Offense	Crime Rate (per 1,000 persons)
Aggravated Assault	6	N/A
All Other Larceny	36	N/A
Burglary/Breaking & Entering	23	N/A
Counterfeiting/Forgery	7	N/A
Credit Card/Automatic Teller Fraud	3	N/A
Destruction/Damage/Vandalism of Property	53	N/A
Drug/Narcotic Violations	16	N/A
False Pretenses/Swindle/Confidence Game	12	N/A
Forcible Rape	9	N/A
Forcible Sodomy	1	N/A
Impersonation	6	N/A
Intimidation	17	N/A
Motor Vehicle Theft	4	N/A

Purse-snatching	1	N/A
Sexual Assault With An Object	1	N/A
Shoplifting	1	N/A
Simple Assault	52	N/A
Stolen Property Offenses	1	N/A
Theft From Building	2	N/A
Theft From Coin Operated Machine or Device	2	N/A
Theft From Motor Vehicle	17	N/A
Theft of Motor Vehicle Parts/Accessories	26	N/A
Weapon Law Violations	7	N/A

Buckhannon SP 127 Crime Rate Population

#### **FIRE MARSHAL - UPSHUR**

OffenseOffenseCrime Rate (per 1,000 persons)Arson1N/A

Index Offense Count 0 Crime Rate Population

**FIRE MARSHAL - UPSHUR** 

### **Upshur Co SO**

Offense	Offense	Crime Rate (per 1,000 persons)
Aggravated Assault	3	0.17
All Other Larceny	22	1.22
Arson	1	0.06
Burglary/Breaking & Entering	15	0.84
Counterfeiting/Forgery	8	0.45
Credit Card/Automatic Teller Fraud	1	0.06
Destruction/Damage/Vandalism of Property	55	3.06
Drug/Narcotic Violations	3	0.17
Embezzlement	1	0.06
False Pretenses/Swindle/Confidence Game	17	0.95
Forcible Fondling	2	0.11
Forcible Rape	1	0.06
Forcible Sodomy	1	0.06
Intimidation	1	0.06
Motor Vehicle Theft	7	0.39
Purse-snatching	1	0.06
Sexual Assault With An Object	1	0.06
Simple Assault	46	2.56
Statutory Rape	2	0.11
Stolen Property Offenses	1	0.06
Theft From Building	18	1.00
Theft From Coin Operated Machine or Device	1	0.06
Theft From Motor Vehicle	12	0.67
Theft of Motor Vehicle Parts/Accessories	4	0.22
Weapon Law Violations	1	0.06

	Index Offense Count	Crime Rate	<u>Population</u>
Upshur Co SO	84	4.68	17,964
l la alazza	Index Offense	Crime Rate	<b>Population</b>
Upshur	306	12.89	23,733

# Wayne

Offense	Crime Rate (pe	er 1,000 persons)
2	1.2	22
1	0.0	61
2	1.2	22
1	0.0	61
3	1.8	83
4	2.4	44
2	1.2	22
2	1.2	22
2	1.2	22
€ 2	1.2	22
2	1.2	22
1	0.0	61
nse Count	Crime Rate	<b>Population</b>
2	7.31	1,642
Offense	Crime Rate (pe	er 1,000 persons)
2		N/A
nse Count	Crime Rate	<u>Population</u>
Offense	Crime Rate (pe	er 1,000 persons)
13		N/A
	Onima - Dat	
	Crime Rate	<u>Population</u>
'		
Offense	Crime Rate (po	er 1,000 persons)
20	5.9	94
96	28.	51
20	5.9	94
3	0.8	89
1	0.3	30
82	24.3	35
6	1.3	78
	2 1 2 1 3 4 2 2 2 2 2 2 1 Inse Count 2 Offense 2 Inse Count  Offense 2 Inse Count  Offense 2 Inse Count  13 Inse Count  13 Inse Count  13 Inse Count  14 18 18 18 18 18 18 18 18 18 18 18 18 18	2 1.2 1 0.0 2 1.3 1 0.1 3 1.3 4 2.4 2 1.3 2 1.3 2 1.3 2 1.3 2 1.3 2 1.3 2 1.3 2 1.3 1 0.6 2 Crime Rate 7.31  Offense Count Crime Rate (possible Count Crime Rate)  Offense Crime Rate (possible Crime Rate)  Offense Count Crime Rate (possible Crime Rate)

Falsa Bratanasa/Cusindla/Cantidanas Coma		
False Pretenses/Swindle/Confidence Game	2	0.59
Forcible Fondling	2	0.59
Forcible Rape	1	0.30
Intimidation	23	6.83
Motor Vehicle Theft	13	3.86
Purse-snatching	1	0.30
Robbery	1	0.30
Sexual Assault With An Object	1	0.30
Shoplifting	3	0.89
Simple Assault	61	18.12
Stolen Property Offenses	2	0.59
Theft From Building	3	0.89
Theft From Coin Operated Machine or Device	3	0.89
Theft From Motor Vehicle	24	7.13
Theft of Motor Vehicle Parts/Accessories	5	1.49
Weapon Law Violations	1	0.30

Index Offense CountCrime RatePopulationKenova PD19056.433,367

# Wayne Co SO Offense

Offense	Offense	Crime Rate (per 1,000 persons)
Aggravated Assault	3	0.10
All Other Larceny	54	1.71
Burglary/Breaking & Entering	101	3.20
Counterfeiting/Forgery	1	0.03
Destruction/Damage/Vandalism of Property	5	0.16
Drug Equipment Violations	1	0.03
Drug/Narcotic Violations	3	0.10
False Pretenses/Swindle/Confidence Game	1	0.03
Forcible Fondling	3	0.10
Forcible Sodomy	1	0.03
Intimidation	61	1.93
Motor Vehicle Theft	41	1.30
Robbery	1	0.03
Shoplifting	1	0.03
Simple Assault	251	7.96
Theft From Building	3	0.10
Theft From Motor Vehicle	43	1.36

Wayne Co SO Index Offense Count Crime Rate Population 7.83 31,542

### **Wayne PD**

Offense	Offense	Crime Rate (per 1,000 persons)
All Other Larceny	6	5.19
Burglary/Breaking & Entering	8	6.91
Destruction/Damage/Vandalism of Property	1	0.86
Motor Vehicle Theft	2	1.73

Simple Assault	10	8.0	64
Theft From Motor Vehicle	1	0.86	
Ind	ex Offense Count	Crime Rate	Population
Wayne PD	17	14.69	1,157
Wayne SP			
Offense	Offense	Crime Rate (pe	er 1,000 persons)
Aggravated Assault	27		N/A
All Other Larceny	89		N/A
Arson	1		N/A
Burglary/Breaking & Entering	77		N/A
Counterfeiting/Forgery	21		N/A
Credit Card/Automatic Teller Fraud	3		N/A
Destruction/Damage/Vandalism of Pr	_		N/A
Drug Equipment Violations	1		N/A
Drug/Narcotic Violations	58		N/A
False Pretenses/Swindle/Confidence			N/A
Forcible Fondling	2		N/A
Forcible Sodomy	2		N/A
Impersonation	1		N/A
Intimidation	19		N/A
Kidnaping/Abduction	13		N/A
Motor Vehicle Theft	45		N/A
Murder and Nonnegligent Manslaugh			N/A
Robbery	1		N/A
Sexual Assault With An Object	2		N/A
Shoplifting	4		N/A
Simple Assault	_		
Statutory Rape	112		N/A
Stolen Property Offenses	1		N/A
Theft From Building	3		N/A
Theft From Motor Vehicle	11		N/A
Theft of Motor Vehicle Parts/Accesso	80		N/A
Weapon Law Violations	12		N/A
Troupon Law Troidtions	4		N/A
Wayne SP	ex Offense Count 347	Crime Rate	<u>Population</u>
<b>VA</b> (	Index Offense	Crime Rate	<b>Population</b>
Wayne	813	21.56	37,708
Webster			
DNR - 3 - Webster			
Offense	Offense	Crime Rate (po	er 1,000 persons)

Offense	Offense	Crime Rate (p	er 1,000 persons)
<b>Drug/Narcotic Violations</b>	3		N/A
DNR - 3 - Webster	Index Offense Count	Crime Rate	<b>Population</b>

#### **FIRE MARSHAL - WEBSTER**

Offense	Offense	Crimo Boto (n	or 1 000 parsons)
Arson		Crime Rate (p	er 1,000 persons)
AISOII	2		N/A
FIRE MARSHAL - WEBSTER	Offense Count 0	Crime Rate	<u>Population</u>
Upperglade SP			
Offense	Offense	Crime Rate (p	er 1,000 persons)
Aggravated Assault	10		N/A
All Other Larceny	41		N/A
Arson	1		N/A
Burglary/Breaking & Entering	41		N/A
Counterfeiting/Forgery	8		N/A
Destruction/Damage/Vandalism of Prop	perty 72		N/A
Drug Equipment Violations	3		N/A
Drug/Narcotic Violations	25		N/A
False Pretenses/Swindle/Confidence G	ame 6		N/A
Impersonation	2		N/A
Intimidation	8		N/A
Motor Vehicle Theft	13		N/A
<b>Murder and Nonnegligent Manslaughte</b>			N/A
Sexual Assault With An Object	1		N/A
Shoplifting	2		N/A
Simple Assault	48		N/A
Statutory Rape	2		N/A
Stolen Property Offenses	1		N/A
Theft From Building	16		N/A
Theft From Motor Vehicle	7		N/A
Theft of Motor Vehicle Parts/Accessori	es 14		N/A
Upperglade SP	COffense Count 145	Crime Rate	<u>Population</u>
Webster	Index Offense 145	Crime Rate	<u>Population</u>
WETZEL			
FIRE MARSHAL - WETZEL			
Offense	Offense	Crime Rate (p	er 1,000 persons)
Arson	1		N/A
Index	COffense Count	Crime Rate	<u>Population</u>
-	v		
Hundred SP Offense	Offense	Crima Data (n	ar 1 000 narsans)
Aggravated Assault		Crime Rate (p	er 1,000 persons)
All Other Larceny	6		N/A
All Other Larcelly	7		N/A

Burglary/Breaking & Entering	4	N/A
Counterfeiting/Forgery	5	N/A
Destruction/Damage/Vandalism of Property	25	N/A
Drug/Narcotic Violations	8	N/A
False Pretenses/Swindle/Confidence Game	7	N/A
Forcible Fondling	2	N/A
Forcible Rape	2	N/A
Impersonation	1	N/A
Intimidation	1	N/A
Motor Vehicle Theft	2	N/A
Sexual Assault With An Object	1	N/A
Simple Assault	15	N/A
Theft From Building	1	N/A
Theft From Motor Vehicle	1	N/A
Theft of Motor Vehicle Parts/Accessories	1	N/A
Weapon Law Violations	2	N/A

Index Offense Count Crime Rate Population

Hundred SP 2

#### **New Martinsville PD**

Offense	Offense	Crime Rate (per 1,000 persons)
Aggravated Assault	5	0.86
All Other Larceny	31	5.31
Arson	4	0.69
Assisting or Promoting Prostitution	1	0.17
Burglary/Breaking & Entering	38	6.51
Counterfeiting/Forgery	7	1.20
Credit Card/Automatic Teller Fraud	3	0.51
Destruction/Damage/Vandalism of Property	36	6.17
Drug/Narcotic Violations	4	0.69
Forcible Fondling	2	0.34
Forcible Rape	1	0.17
Motor Vehicle Theft	5	0.86
Robbery	1	0.17
Shoplifting	3	0.51
Simple Assault	24	4.11
Theft From Building	4	0.69
Theft From Coin Operated Machine or Device	3	0.51
Theft From Motor Vehicle	20	3.43

New Martinsville PD 111 19.01 5,839 Population

## Paden City SP

Offense	Offense	Crime Rate (per 1,000 persons)
Aggravated Assault	2	N/A
All Other Larceny	8	N/A
Burglary/Breaking & Entering	9	N/A

Counterfeiting/Forgery	1	N/A
Credit Card/Automatic Teller Fraud	1	N/A
Destruction/Damage/Vandalism of Property	14	N/A
Drug/Narcotic Violations	32	N/A
False Pretenses/Swindle/Confidence Game	2	N/A
Forcible Rape	1	N/A
Intimidation	5	N/A
Motor Vehicle Theft	3	N/A
Pornography/Obscene Material	1	N/A
Robbery	1	N/A
Sexual Assault With An Object	3	N/A
Simple Assault	20	N/A
Theft From Building	7	N/A
Theft From Motor Vehicle	13	N/A
Weapon Law Violations	5	N/A

Index Offense Count Crime Rate Population
44

Paden City SP

#### **Wetzel Co SO**

Offense	Offense	Crime Rate (per 1,000 persons)
All Other Larceny	1	0.11
Burglary/Breaking & Entering	1	0.11
Destruction/Damage/Vandalism of Property	3	0.33
Simple Assault	4	0.44

Wetzel Co SO 2 Crime Rate Population

Index Offense Count 2 0.22 9,167

Index Offense Crime Rate Population

Wetzel 181 12.06 15,006

#### Wirt

#### DNR - 6 - Wirt

OffenseOffenseCrime Rate (per 1,000 persons)Drug/Narcotic Violations1N/A

DNR - 6 - Wirt 0 Crime Rate Population

#### Elizabeth SP

Offense	Offense	Crime Rate (per 1,000 persons)
Aggravated Assault	7	N/A
All Other Larceny	31	N/A
Arson	2	N/A
Burglary/Breaking & Entering	25	N/A
Counterfeiting/Forgery	2	N/A
<b>Destruction/Damage/Vandalism of Property</b>	32	N/A
Drug/Narcotic Violations	5	N/A

	Index Offense Count	Crime Rate	Ponu
Weapon Law Violations	1		N/A
Theft From Motor Vehicle	5		N/A
Stolen Property Offenses	1		N/A
Simple Assault	19		N/A
Shoplifting	2		N/A
Sexual Assault With An Object	1		N/A
Motor Vehicle Theft	6		N/A
Intimidation	4		N/A
Forcible Fondling	2		N/A
False Pretenses/Swindle/Confider	nce Game 3		N/A

<u>Index Offense Count</u> <u>Crime Rate</u> <u>Population</u>
Elizabeth SP 76

#### **FIRE MARSHAL - Wirt**

OffenseOffenseCrime Rate (per 1,000 persons)Arson1N/A

FIRE MARSHAL - Wirt 0 Crime Rate Population

#### Wirt Co SO

Offense	Offense	Crime Rate (per 1,000 persons)
All Other Larceny	5	0.86
Burglary/Breaking & Entering	16	2.76
Credit Card/Automatic Teller Fraud	1	0.17
<b>Destruction/Damage/Vandalism of Property</b>	9	1.55
False Pretenses/Swindle/Confidence Game	1	0.17
Intimidation	2	0.34
Kidnaping/Abduction	1	0.17
Motor Vehicle Theft	4	0.69
Simple Assault	10	1.72
Stolen Property Offenses	3	0.52
Theft From Motor Vehicle	3	0.52
Weapon Law Violations	1	0.17

Wirt Co SO

Index Offense Count 28

Index Offense Count 4.82

Index Offense Count 4.82

Index Offense Count Crime Rate 5,806

Virt

104

17.91

5,806

#### **WOOD**

#### **FIRE MARSHAL - WOOD**

Offense Offense Crime Rate (per 1,000 persons)

2 N/A

Index Offense Count Crime Rate Population

FIRE MARSHAL - WOOD 0

### Parkersburg PD

r arkorobarg r B		
Offense	Offense	Crime Rate (per 1,000 persons)
Aggravated Assault	39	1.21
All Other Larceny	261	8.11
Arson	20	0.62
Burglary/Breaking & Entering	311	9.66
Counterfeiting/Forgery	93	2.89
Credit Card/Automatic Teller Fraud	13	0.40
Destruction/Damage/Vandalism of Property	495	15.38
Drug/Narcotic Violations	205	6.37
Embezzlement	21	0.65
Extortion/Blackmail	1	0.03
False Pretenses/Swindle/Confidence Game	89	2.76
Forcible Fondling	11	0.34
Forcible Rape	18	0.56
Forcible Sodomy	6	0.19
Intimidation	100	3.11
Kidnaping/Abduction	10	0.31
Motor Vehicle Theft	82	2.55
Pornography/Obscene Material	1	0.03
Robbery	23	0.71
Sexual Assault With An Object	4	0.12
Shoplifting	83	2.58
Simple Assault	470	14.60
Statutory Rape	17	0.53
Stolen Property Offenses	2	0.06
Theft From Building	184	5.72
Theft From Coin Operated Machine or Device	4	0.12
Theft From Motor Vehicle	309	9.60
Theft of Motor Vehicle Parts/Accessories	8	0.25
Weapon Law Violations	10	0.31
In day Office		Crimo Boto - Bonulation

	<b>Index Offense Count</b>	Crime Rate	<b>Population</b>
Parkersburg PD	1,322	41.07	32,189

### Parkersburg SP

Offense	Offense	Crime Rate (per 1,000 persons)
Aggravated Assault	10	N/A
All Other Larceny	153	N/A
Arson	4	N/A
Burglary/Breaking & Entering	52	N/A
Counterfeiting/Forgery	3	N/A
Credit Card/Automatic Teller Fraud	6	N/A
Destruction/Damage/Vandalism of Property	100	N/A
Drug/Narcotic Violations	14	N/A
False Pretenses/Swindle/Confidence Game	51	N/A
Forcible Fondling	1	N/A

Forcible Rape	1	N/A
Impersonation	3	N/A
Intimidation	12	N/A
Motor Vehicle Theft	17	N/A
Pornography/Obscene Material	1	N/A
Shoplifting	2	N/A
Simple Assault	48	N/A
Stolen Property Offenses	1	N/A
Theft From Building	8	N/A
Theft From Motor Vehicle	11	N/A

Index Offense Count Crime Rate Population 254

Parkersburg SP

#### Vienna PD

Offense	Offense	Crime Rate (per 1,000 persons)
Aggravated Assault	6	0.55
All Other Larceny	70	6.41
Burglary/Breaking & Entering	18	1.65
Counterfeiting/Forgery	20	1.83
Credit Card/Automatic Teller Fraud	11	1.01
<b>Destruction/Damage/Vandalism of Property</b>	45	4.12
Drug/Narcotic Violations	22	2.02
Embezzlement	12	1.10
False Pretenses/Swindle/Confidence Game	5	0.46
Forcible Fondling	2	0.18
Impersonation	2	0.18
Intimidation	15	1.37
Kidnaping/Abduction	1	0.09
Motor Vehicle Theft	7	0.64
Pornography/Obscene Material	2	0.18
Purse-snatching	1	0.09
Sexual Assault With An Object	1	0.09
Shoplifting	131	12.00
Simple Assault	61	5.59
Stolen Property Offenses	5	0.46
Theft From Building	5	0.46
Theft From Motor Vehicle	58	5.31
Theft of Motor Vehicle Parts/Accessories	2	0.18
Weapon Law Violations	3	0.27

Vienna PDIndex Offense Count<br/>298Crime Rate<br/>27.30Population<br/>10,914

#### Williamstown PD

Offense	Offense	Crime Rate (per 1,000 persons)
Aggravated Assault	2	0.68
All Other Larceny	16	5.45
Burglary/Breaking & Entering	11	3.75

Counterfeiting/Forgery	2	0.68
Destruction/Damage/Vandalism of Property	26	8.86
Drug/Narcotic Violations	3	1.02
Embezzlement	1	0.34
False Pretenses/Swindle/Confidence Game	1	0.34
Forcible Rape	1	0.34
Impersonation	2	0.68
Intimidation	10	3.41
Motor Vehicle Theft	2	0.68
Robbery	2	0.68
Simple Assault	19	6.47
Stolen Property Offenses	1	0.34
Theft From Building	8	2.72
Theft From Motor Vehicle	5	1.70

Williamstown PD Index Offense Count 47 Crime Rate Population 2,936

#### **Wood Co SO**

Offense	Offense	Crime Rate (per 1,000 persons)
Aggravated Assault	181	4.36
All Other Larceny	194	4.67
Arson	3	0.07
Burglary/Breaking & Entering	176	4.24
Counterfeiting/Forgery	26	0.63
Credit Card/Automatic Teller Fraud	10	0.24
Destruction/Damage/Vandalism of Property	355	8.55
Drug/Narcotic Violations	61	1.47
Embezzlement	3	0.07
Extortion/Blackmail	1	0.02
False Pretenses/Swindle/Confidence Game	18	0.43
Forcible Fondling	10	0.24
Forcible Rape	7	0.17
Forcible Sodomy	1	0.02
Intimidation	25	0.60
Kidnaping/Abduction	7	0.17
Motor Vehicle Theft	31	0.75
Pornography/Obscene Material	3	0.07
Robbery	5	0.12
Sexual Assault With An Object	11	0.26
Shoplifting	2	0.05
Simple Assault	250	6.02
Statutory Rape	4	0.10
Stolen Property Offenses	5	0.12
Theft From Building	1	0.02
Theft From Motor Vehicle	103	2.48
Theft of Motor Vehicle Parts/Accessories	20	0.48
Weapon Law Violations	9	0.22

Wood Co SO	Index Offense Count 720	Crime Rate 17.33	Population 41,538
<b>34</b> 7 <b>1</b>	Index Offense	<b>Crime Rate</b>	<b>Population</b>
Wood	2,641	30.16	87,577

Wyoming			
DNR - 4 - Wyoming			
Offense	Offense	Crime Rate (p	er 1,000 persons)
Drug/Narcotic Violations	1		N/A
Weapon Law Violations	1		N/A
DNR - 4 - Wyoming	fense Count 0	Crime Rate	<u>Population</u>
FIRE MARSHAL - Wyoming			
Offense	Offense	Crime Rate (p	er 1,000 persons)
Arson	4		N/A
Index Of FIRE MARSHAL - Wyoming	fense Count 0	Crime Rate	<u>Population</u>
Jesse SP			
Offense	Offense	Crime Rate (p	er 1,000 persons)
Aggravated Assault	5		N/A
All Other Larceny	8		N/A
Burglary/Breaking & Entering	12		N/A
Counterfeiting/Forgery	3		N/A
<b>Destruction/Damage/Vandalism of Propert</b>	-		N/A
<b>Drug/Narcotic Violations</b>	5		N/A
Embezzlement	1		N/A
False Pretenses/Swindle/Confidence Game	e 10		N/A
Forcible Fondling	2		N/A
Forcible Rape	1		N/A
Intimidation	1		N/A
Motor Vehicle Theft	2		N/A
Simple Assault	5		N/A
Statutory Rape	1		N/A
Stolen Property Offenses	2		N/A
Theft From Building	2		N/A
Theft From Motor Vehicle	9		N/A
Theft of Motor Vehicle Parts/Accessories	11		N/A
Weapon Law Violations	1		N/A
Wire Fraud	1		N/A
Index Of	fense Count	Crime Rate	<b>Population</b>

Jesse SP <u>Index Offense Count</u> <u>Crime Rate</u> <u>Population</u>

#### **Mullens PD**

Offense	Offense	Crime Rate (pe	er 1,000 persons)
Aggravated Assault	2	1.1	19
All Other Larceny	3	1.7	79
Burglary/Breaking & Entering	11	6.5	55
Destruction/Damage/Vandalism of Property	9	5.3	36
Intimidation	1	0.6	60
Simple Assault	5	2.9	98
Theft From Building	2	1.1	19
Index Offer	nco Count	Crime Rate	<u>Population</u>
Mullens PD 18		10.72	1,679
Oceana PD			
Offense	Offense	Crimo Boto (no	or 1 000 norcons)
		-	er 1,000 persons)
Aggravated Assault	15	9.9	
All Other Larceny	5	3.3	_
Burglary/Breaking & Entering	10	6.6	65
Counterfeiting/Forgery	6	3.9	99
Credit Card/Automatic Teller Fraud	1	0.6	66
Destruction/Damage/Vandalism of Property	6	3.9	99
Drug/Narcotic Violations	5	3.3	32
False Pretenses/Swindle/Confidence Game	1	0.6	66
Intimidation	5	3.3	32
Motor Vehicle Theft	1	0.6	66
Murder and Nonnegligent Manslaughter	1	0.6	66
Purse-snatching	1	0.6	66
Shoplifting	27	17.9	95
Simple Assault	44	29.2	26
Stolen Property Offenses	1	0.6	66
Theft From Building	1	0.6	66
Theft From Coin Operated Machine or Device	1	0.6	
Theft From Motor Vehicle	9	5.9	
Weapon Law Violations	3	1.9	
		0: 0:	<b>.</b>
Oceana PD Index Offer		Crime Rate 47.21	Population 1,504
Pineville PD			
Offense	Offense	Crime Rate (pe	er 1,000 persons)
Aggravated Assault	1	1.4	
All Other Larceny	2	2.9	_
Burglary/Breaking & Entering	5	7.2	
Counterfeiting/Forgery			
Destruction/Damage/Vandalism of Property	1	1.4	
False Pretenses/Swindle/Confidence Game	7	10.2	
Shoplifting	1	1.4	
	6	8.7	
Simple Assault	5	7.2	
Theft From Motor Vobiolo	1	1.4	46

**Theft From Motor Vehicle** 

7.29

Pineville PD	Index Offe 20	nse Count )	Crime Rate 29.15	Population 686
Wyoming Co SO				
Offense		Offense	Crime Rate (p	er 1,000 persons)
Aggravated Assault		5	0.	24
All Other Larceny		3	0.	14
Burglary/Breaking & Entering		113	5.	37
Destruction/Damage/Vandalism of	Property	4	0.	19
Drug/Narcotic Violations		1	0.	05
Kidnaping/Abduction		1	0.	05
Motor Vehicle Theft		10	0.	48
Purse-snatching		1	0.	05
Robbery		1	0.	05
Simple Assault		41	1.	95
Statutory Rape		1	0.	05
Theft From Building		12	0.	57
Theft From Motor Vehicle		8	0.	38
Theft of Motor Vehicle Parts/Acces	ssories	3	0.	14
Wyoming Co SO	Index Offe 15	nse Count 6	Crime Rate 7.42	Population 21,030
Wyoming	Inc	dex Offense 315	Crime Rate 12.65	Population 24,899
, ,		313	12.03	24,033

# SECTIONI

COUNTY	AGENCY	Population	Incidents	Offenses	Victims	Offenders
<u>Barbour</u>						
	Barbour Co SO	11,045	76	77	70	19
	Belington PD	1,821	9	9	5	2
	Philippi PD	2,830	250	258	194	165
	DNR - 1 - Barbour	0	1	1	0	1
	FIRE MARSHAL - Barbour	0	1	2	2	2
	Philippi SP	0	201	364	288	258
	_	15,696	538	711	559	447
<u>Berkeley</u>						
	Berkeley Co SO	70,157	288	321	269	234
	Martinsburg PD	15,351	1,772	2,399	1,383	1,660
	DNR - 2 - Berkeley	0	7	7	0	7
	tf Eastern Panhandle Drug & Vio	0	1	1	0	1
	Martinsburg SP	0	1,722	2,204	1,629	1,445
	_	85,508	3,790	4,932	3,281	3,347
<u>Boone</u>						
	Boone Co SO	21,912	174	188	164	113
	Madison PD	2,678	14	15	12	12
	DNR - 4 - Boone	0	7	7	0	7
	FIRE MARSHAL - Boone	0	13	13	12	13
	Danville SP	0	526	602	452	502
	Whitesville SP	0	244	333	211	233
_		24,590	978	1,158	851	880

COUNTY	AGENCY	Population	Incidents	Offenses	Victims	Offenders
<u>Braxton</u>						
	Braxton Co SO	12,466	183	321	258	321
	DNR - 3 - Braxton	0	2	2	0	2
	FIRE MARSHAL - Braxton	0	4	4	4	4
	Sutton SP	0	249	373	252	243
		12,466	438	700	514	570
<u>Brooke</u>						
	Brooke Co SO	14,318	207	226	176	226
	Follansbee PD	3,000	90	103	85	103
	Wellsburg PD	2,848	13	13	11	4
	DNR - 1 - Brooke	0	7	7	0	7
	Bethany PD	980	1	1	1	0
	FIRE MARSHAL - Brooke	0	1	1	1	1
	Wellsburg SP	0	62	64	49	50
		21,146	380	415	323	391

COUNTY	AGENCY	Population	Incidents	Offenses	Victims	Offenders
Cabell						
	Cabell Co SO	44,166	1,433	1,547	1,102	552
	Barboursville PD	3,195	442	553	262	348
	Huntington PD	49,670	6,871	7,332	5,609	3,257
	Milton PD	2,279	87	89	63	35
	Marshall Univ Police	0	227	737	237	525
	DNR - 5 - Cabell	0	4	4	1	4
	FIRE MARSHAL - Cabell	0	8	11	7	11
	tf Huntington Drug & Vio Crime	0	19	29	2	29
	Huntington SP	0	1,249	1,470	843	943
		99,310	10,170	11,772	8,126	5,704
Calhoun						
	Grantsville SP	0	119	130	110	69
	_		119	130	110	69
<u>Clay</u>						
	Clay Co SO	10,381	5	6	3	6
	DNR - 3 - Clay	0	1	1	0	1
	FIRE MARSHAL - Clay	0	4	4	2	4
	Clay SP	0	260	301	195	207
	_	10,381	270	312	200	218
<u>Doddridg</u>	<u>1e</u>					
	West Union PD	809	19	23	19	23
	West Union SP	0	77	88	59	62
		809	96	111	78	85

COUNTY	AGENCY	Population	Incidents	Offenses	Victims	Offenders
<u>Fayette</u>						
	Fayette Co SO	31,253	729	916	738	550
	Ansted PD	1,594	11	11	7	4
	Fayetteville PD	2,713	38	48	21	26
	Montgomery PD	1,986	116	124	102	44
	Smithers PD	871	76	91	60	91
	WVU Tech-Security	0	29	46	28	32
	DNR - 4 - Fayette	0	1	1	0	1
	Gauley Bridge PD	722	12	14	8	6
	FIRE MARSHAL - Fayette	0	5	6	5	6
	Gauley Bridge SP	0	75	101	81	58
	Oak Hill SP	0	223	242	182	102
	Turnpike - Fayette	0	9	9	1	7
		39,139	1,283	1,609	1,233	927
<u>Gilmer</u>						
	Gilmer Co SO	5,551	108	117	98	52
	Glenville PD	1,505	35	60	42	60
	Glenville State College	0	15	15	10	8
	Glenville SP	0	65	90	60	68
		7,056	223	282	210	188

COUNTY	AGENCY	Population	Incidents	Offenses	Victims	Offenders
<u>Grant</u>						
	Grant Co SO	8,584	103	115	76	115
	DNR - 2 - Grant	0	1	1	0	1
	FIRE MARSHAL - GRANT	0	2	2	1	2
	Petersburg SP	0	70	164	124	164
		8,584	176	282	201	282
<u>Greenbri</u>	<u>er</u>					
	Greenbrier Co SO	24,801	135	178	138	177
	Lewisburg PD	3,587	112	129	61	129
	Rainelle PD	1,517	11	12	12	4
	Ronceverte PD	1,540	28	41	32	41
	White Sulphur Springs PD	2,380	16	29	25	27
	DNR - 4 - Greenbrier	0	10	10	1	10
	FIRE MARSHAL - Greenbrier	0	2	2	2	2
	tf Greenbrier Co Drug	0	32	36	0	36
	Lewisburg SP	0	205	215	174	108
	Rainelle SP	0	87	93	79	39
		33.825	638	745	524	573

COUNTY	AGENCY	Population	Incidents	Offenses	Victims	Offenders
<u>Hampshi</u>	<u>re</u>					
	Hampshire Co SO	19,126	130	250	182	201
	Romney PD	1,974	38	52	38	40
	DNR - 2 - Hampshire	0	2	2	1	2
	Capon Bridge PD	206	8	8	6	4
	FIRE MARSHAL - Hampshire	0	2	2	2	2
	Romney SP	0 21,306	510 679	764 1,078	629 858	751 1,000
<u>Hancock</u>						
	Hancock Co SO	12,286	63	67	56	44
	Chester PD	2,461	118	142	127	99
	Weirton PD	19,893	513	531	382	437
	New Cumberland PD	1,052	50	51	29	44
	DNR - 1 - Hancock	0	2	2	0	2
	FIRE MARSHAL - Hancock	0	2	3	1	3
	tf Hancock-Brooke Drug	0	15	15	0	15
	New Cumberland SP	0	41	41	34	40
		35,692	796	852	629	684
<u>Hardy</u>						
	Hardy Co SO	10,367	45	55	42	37
	Moorefield PD	2,416	97	134	79	99
	Wardensville PD	243	12	14	11	14
	DNR - 2 - Hardy	0	4	4	1	4
	Moorefield SP	0	155	312	233	312
		13,026	301	519	366	466

COUNTY	AGENCY	Population	Incidents	Offenses	Victims	Offenders
<u>Harrison</u>						
	Harrison Co SO	34,379	857	1,175	928	767
	Bridgeport PD	7,491	455	651	302	444
	Clarksburg PD	16,470	1,846	2,599	1,929	1,808
	Shinnston PD	2,239	76	84	39	84
	Stonewood PD	1,835	65	65	64	15
	Nutter Fort PD	1,652	74	118	74	93
	West Milford PD	643	1	1	0	1
	DNR - 1 - Harrison	0	6	6	0	6
	FIRE MARSHAL - Harrison	0	3	3	3	3
	tf Harrison Co Drug & Vio Crime	0	150	166	6	166
	Bridgeport SP	0	396	461	389	446
	_	64,709	3,925	5,329	3,734	3,833
<u>Jackson</u>						
	Jackson Co SO	21,073	227	255	221	164
	Ravenswood PD	4,018	79	82	56	45
	Ripley PD	3,272	218	291	194	108
	DNR - 6 - Jackson	0	2	2	0	2
	FIRE MARSHAL - Jackson	0	5	5	5	5
	Ripley SP	0	129	155	117	155
		28,363	660	790	593	479

COUNTY	AGENCY	Population	Incidents	Offenses	Victims	Offenders
<u>Jeffersor</u>	<u>1</u>					
	Jefferson Co SO	37,395	166	223	146	199
	Charles Town PD	3,189	100	112	69	99
	Ranson PD	3,291	49	54	40	51
	Harpers Ferry PD	1,380	16	30	21	28
	DNR - 2 - Jefferson	0	1	1	0	1
	Shepherd College	0	40	47	29	19
	Kearneysville SP	0	780	887	652	517
		45,255	1,152	1,354	957	914

COUNTY	AGENCY	Population	Incidents	Offenses	Victims	Offenders
<u>Kanawha</u>						
	Kanawha Co SO	97,298	3,702	5,432	4,099	3,714
	Charleston PD	51,536	7,916	12,920	9,722	9,257
	Dunbar PD	7,890	694	819	629	426
	Nitro PD	6,727	468	528	353	303
	St Albans PD	11,198	541	557	449	557
	South Charleston PD	12,969	1,478	2,205	1,408	1,461
	Chesapeake PD	1,588	37	37	32	10
	Marmet PD	1,650	20	20	15	0
	Glasgow PD	757	18	18	15	6
	WVSC Security	0	99	111	71	56
	DNR - 5 - Kanawha	0	7	7	0	7
	FIRE MARSHAL - Kanawha	0	18	20	19	20
	Kanawha Co Parks	0	9	9	7	3
	Protective Services-Capitol	0	27	28	9	12
	tf Metro Drug Enforcement	0	158	207	0	207
	Quincy SP	0	646	753	551	297
	So Charleston SP	0	2,033	2,257	1,859	850
	Turnpike - Kanawha	0	22	23	4	20
	BCI - SO Charleston	0	41	42	2	42
		191,613	17,928	25,993	19,244	17,248

COUNTY	AGENCY	Population	Incidents	Offenses	Victims	Offenders
<u>Lewis</u>						
	Lewis Co SO	12,944	60	60	53	42
	Weston PD	4,251	44	44	26	44
	DNR - 3 - Lewis	0	2	2	0	2
	FIRE MARSHAL - Lewis	0	2	2	2	2
	Weston SP	0	206	299	205	203
		17,195	314	407	286	293
<u>Lincoln</u>						
	Hamlin SP	0	1,136	1,349	1,078	850
		-	1,136	1,349	1,078	850
<u>Logan</u>						
	Logan Co SO	32,695	104	113	78	97
	Logan PD	1,555	375	434	179	434
	Man PD	736	20	20	9	20
	Chapmanville PD	1,171	134	152	93	151
	DNR - 5 - Logan	0	1	1	0	1
	West Logan PD	401	4	4	4	0
	FIRE MARSHAL - Logan	0	10	13	10	13
	tf US 119 Task Force	0	77	83	0	83
	Logan SP	0	1,990	2,591	1,923	2,591
		36,558	2,702	3,411	2,296	3,390

COUNTY	AGENCY	Population	Incidents	Offenses	Victims	Offenders
<u>McDowel</u>	<u>II</u>					
	Mc Dowell Co SO	18,916	310	359	294	359
	Keystone PD	413	2	2	2	2
	Welch PD	2,492	325	343	252	221
	DNR - 4 - McDowell	0	2	2	0	2
	FIRE MARSHAL - McDOWELL	0	8	8	8	8
	Bradshaw PD	273	4	4	3	2
	Welch SP	0	55	63	53	36
	-	22,094	706	781	612	630
<u>Marion</u>						
	Marion Co SO	30,768	543	605	476	605
	Fairmont PD	19,036	953	1,271	1,012	1,271
	Mannington PD	2,091	13	17	12	17
	Rivesville PD	912	4	5	5	3
	Monongah PD	915	19	22	20	22
	DNR - 1 - Marion	0	8	8	0	8
	Fairmont Campus Police	0	107	136	96	132
	Fairmont SP	0	292	337	260	332
	BCI - Fairmont	0	24	165	0	102
	_	53.722	1.951	2,566	1.881	2,492

COUNTY	AGENCY	Population	Incidents	Offenses	Victims	Offenders
<u>Marshall</u>						
	Marshall Co SO	18,819	549	810	642	575
	Benwood PD	1,512	11	16	15	15
	Cameron PD	1,164	43	51	35	51
	Glen Dale PD	1,509	54	61	25	27
	Mc Mechen PD	1,864	3	3	3	3
	Moundsville PD	9,772	386	513	397	513
	DNR - 1 - Marshall	0	4	4	1	4
	Moundsville SP	0	73	90	63	90
		34,640	1,123	1,548	1,181	1,278
<u>Mason</u>						
	Mason Co SO	18,112	352	358	305	230
	Point Pleasant PD	4,585	504	617	432	615
	Mason PD	1,068	28	37	16	29
	DNR - 5 - Mason	0	1	1	0	1
	FIRE MARSHAL - Mason	0	7	7	5	7
	Point Pleasant SP	0	166	189	120	189
		23,765	1,058	1,209	878	1,071

COUNTY	AGENCY	Population	Incidents	Offenses	Victims	Offenders
<u>Mercer</u>						
	Mercer Co SO	43,112	1,902	2,636	1,989	2,629
	Athens PD	1,086	1	1	1	0
	Bluefield PD	11,155	737	996	745	994
	Princeton PD	6,218	1,004	1,531	1,013	1,136
	Matoaka PD	305	16	16	6	16
	Bramwell PD	409	1	1	0	0
	Concord College Security	0	37	37	27	35
	DNR - 4 - Mercer	0	1	1	0	1
	FIRE MARSHAL - MERCER	0	8	8	7	8
	tf So Regional Drug & Vio Crime	0	129	151	0	151
	Princeton SP	0	826	1,023	817	646
	Turnpike - Mercer	0	21	22	12	11
		62,285	4,683	6,423	4,617	5,627
<u>Mineral</u>						
	Mineral Co SO	20,018	135	173	143	170
	Keyser PD	5,530	405	513	347	513
	Potomac State College Police	0	46	59	32	32
	DNR - 2 - Mineral	0	1	1	0	1
	FIRE MARSHAL - MINERAL	0	1	1	1	1
	Keyser SP	0	478	690	461	690
		25,548	1,066	1,437	984	1,407

COUNTY	AGENCY	Population	Incidents	Offenses	Victims	Offenders
<u>Mingo</u>						
	Mingo Co SO	22,833	43	44	44	44
	Williamson PD	3,226	197	280	226	182
	FIRE MARSHAL - MINGO	0	9	11	11	11
	Williamson SP	0	300	409	342	409
	Gilbert SP	0	164	179	148	178
	<del>-</del>	26,059	713	923	771	824
<u>Mononga</u>	alia					
	Monongalia Co SO	50,402	932	1,485	1,107	1,181
	Morgantown PD	28,046	1,777	2,513	1,904	1,108
	Star City PD	1,387	36	48	29	43
	Westover PD	3,974	174	314	209	286
	West Virginia University -Police	0	551	734	371	316
	DNR - 1 - Monongalia	0	4	4	0	4
	Granville PD	794	2	5	5	3
	FIRE MARSHAL - Monongalia	0	4	5	5	5
	Morgantown SP	0	1,121	1,461	1,112	957
		84.603	4.563	6.569	4.742	3.903

COUNTY	AGENCY	Population	Incidents	Offenses	Victims	Offenders
<u>Monroe</u>						
	Monroe Co SO	12,876	105	122	119	122
	Alderson PD	1,089	29	39	12	32
	Peterstown PD	502	2	2	1	0
	DNR - 4 - Monroe	0	1	1	0	1
	FIRE MARSHAL - MONROE	0	1	1	1	1
	Union SP	0	132	169	155	127
		14,467	270	334	288	283
<u>Morgan</u>						
	Morgan Co SO	14,330	147	180	151	180
	Berkeley Springs SP	0	238	312	236	311
		14,330	385	492	387	491
<u>Nicholas</u>						
	Nicholas Co SO	20,638	787	1,179	886	809
	Summersville PD	3,309	325	488	232	481
	FIRE MARSHAL - NICHOLAS	0	2	3	3	3
	Central WV Drug	0	14	20	1	20
	Richwood SP	0	39	45	27	45
	Summersville SP	0	119	137	100	135
		23,947	1,286	1,872	1,249	1.493

COUNTY	AGENCY	Population	Incidents	Offenses	Victims	Offenders
<u>Ohio</u>						
	Ohio Co SO	10,938	247	532	449	472
	Bethlehem PD	2,613	19	27	24	16
	West Liberty College	0	39	40	32	8
	tf Ohio Valley Drug & Vio Crime	0	19	41	0	33
	Wheeling SP	0	180	198	110	144
	_	13,551	504	838	615	673
<u>Pendleto</u>	<u>n</u>					
	Pendleton Co SO	7,918	3	3	1	3
	DNR - 2 - Pendleton	0	2	2	0	2
	Franklin SP	0	135	205	145	152
	_	7,918	140	210	146	157
<u>Pleasant</u>	<u>s</u>					
	Pleasants Co SO	5,558	25	28	26	22
	St Marys PD	1,984	30	35	20	29
	St Marys SP	0	38	43	24	26
	<del>-</del>	7,542	93	106	70	77
<u>Pocahon</u>	<u>tas</u>					
	Pocahontas Co SO	7,740	121	233	131	190
	Marlinton PD	1,229	49	65	48	44
	DNR - 3 - Pocahontas	0	1	1	1	1
	Marlinton SP	0	219	314	199	314
	_	8,969	390	613	379	549

COUNTY	AGENCY	Population	Incidents	Offenses	Victims	Offenders
<u>Preston</u>						
	Preston Co SO	23,345	234	400	250	304
	Kingwood PD	2,936	12	20	17	20
	Terra Alta PD	1,478	45	56	45	37
	Rowlesburg PD	613	15	25	6	22
	Masontown PD	644	1	1	1	1
	Reedsville PD	521	1	1	0	0
	DNR - 1 - Preston	0	7	7	0	7
	FIRE MARSHAL - PRESTON	0	2	2	2	2
	Kingwood SP	0	275	446	318	446
		29,537	592	958	639	839
<u>Putnam</u>						
	Putnam Co SO	41,941	1,939	2,236	1,815	2,210
	Hurricane PD	5,639	325	351	244	193
	Winfield PD	1,935	36	36	33	17
	Poca PD	1,012	15	20	13	20
	DNR - 5 - Putnam	0	1	1	0	1
	FIRE MARSHAL - PUTNAM	0	3	4	4	4
	Winfield SP	0	290	334	252	214
	Teays Valley SP	0	195	219	160	135
		50.527	2,804	3.201	2.521	2.794

COUNTY	AGENCY	Population	Incidents	Offenses	Victims	Offenders
<u>Raleigh</u>						
	Raleigh Co SO	59,541	3,040	3,893	3,012	3,893
	Beckley PD	17,041	3,081	4,691	2,720	4,691
	Mabscott PD	1,375	28	41	25	41
	Sophia PD	1,285	8	9	8	6
	DNR - 4 - Raleigh	0	4	4	0	4
	FIRE MARSHAL - Raleigh	0	12	14	12	14
	tf Tri-Lateral Drug Network Team	0	62	79	0	79
	Beckley SP	0	658	873	640	512
	Turnpike - Raleigh	0	30	31	9	28
	BCI - Beckley	0	50	58	2	58
		79,242	6,973	9,693	6,428	9,326
<u>Randolpl</u>	<u>h</u>					
	Randolph Co SO	21,337	45	47	40	29
	Elkins PD	6,995	685	819	577	487
	DNR - 3 - Randolph	0	2	2	0	2
	FIRE MARSHAL - RANDOLPH	0	4	4	4	4
	Elkins SP	0	691	817	545	504
		28,332	1,427	1,689	1,166	1,026
<u>Ritchie</u>						
	Ritchie Co SO	7,467	144	160	108	84
	Harrisville SP	0	225	263	170	263
		7,467	369	423	278	347

COUNTY	AGENCY	Population	Incidents	Offenses	Victims	Offenders
<u>Roane</u>						
	Roane Co SO	13,115	206	254	191	123
	Spencer PD	2,289	219	246	167	145
	DNR - 6 - Roane	0	1	1	0	1
	Spencer SP	0	138	167	115	110
		15,404	564	668	473	379
Summers	<u>S</u>					
	Summers Co SO	11,201	112	129	118	129
	Hinton PD	2,754	90	109	80	87
	DNR - 4 - Summers	0	3	3	1	3
	Hinton SP	0	62	78	67	31
		13,955	267	319	266	250
<u>Taylor</u>						
	Taylor Co SO	10,806	23	23	17	7
	Grafton PD	5,366	47	47	32	26
	Grafton SP	0	47	49	45	35
		16,172	117	119	94	68
<u>Tucker</u>						
	Tucker Co SO	5,727	49	49	38	15
	DNR - 1 - Tucker	0	9	9	0	9
	FIRE MARSHAL - TUCKER	0	3	3	3	3
	Parsons SP	0	264	326	201	218
		5,727	325	387	242	245

COUNTY	AGENCY	Population	Incidents	Offenses	Victims	Offenders
<u>Tyler</u>						
	Tyler Co SO	7,021	34	36	34	16
	Paden City PD	2,779	12	12	8	12
	FIRE MARSHAL - TYLER	0	1	1	1	1
		9,800	47	49	43	29
<u>Upshur</u>						
	Upshur Co SO	17,964	211	239	168	146
	Buckhannon PD	5,769	223	331	230	331
	FIRE MARSHAL - UPSHUR	0	1	1	1	1
	Buckhannon SP	0	277	368	297	247
		23,733	712	939	696	725
<u>Wayne</u>						
	Wayne Co SO	31,542	570	612	585	445
	Ceredo PD	1,642	24	26	15	15
	Kenova PD	3,367	370	378	296	180
	Wayne PD	1,157	28	33	31	23
	DNR - 5 - Wayne	0	2	2	0	2
	FIRE MARSHAL - Wayne	0	13	14	14	14
	Wayne SP	0	653	704	553	383
-		37,708	1,597	1,769	1,494	1,062
<u>Webster</u>						
	DNR - 3 - Webster	0	3	3	0	3
	FIRE MARSHAL - WEBSTER	0	2	2	2	2
	Upperglade SP	0	293	364	291	325
			298	369	293	330

COUNTY	AGENCY	Population	Incidents	Offenses	Victims	Offenders
<u>Wetzel</u>						
	Wetzel Co SO	9,167	9	9	9	5
	New Martinsville PD	5,839	184	196	162	80
	FIRE MARSHAL - WETZEL	0	1	1	1	1
	Paden City SP	0	126	145	83	115
	Hundred SP	0	88	97	76	69
		15,006	408	448	331	270
<u>Wirt</u>						
	Wirt Co SO	5,806	53	69	55	44
	DNR - 6 - Wirt	0	1	1	0	1
	FIRE MARSHAL - Wirt	0	1	1	1	1
	Elizabeth SP	0	135	179	153	179
		5,806	190	250	209	225
<u>Wood</u>						
	Wood Co SO	41,538	1,310	1,969	1,506	1,343
	Parkersburg PD	32,189	2,777	3,468	2,501	2,125
	Vienna PD	10,914	474	712	372	705
	Williamstown PD	2,936	111	132	95	85
	FIRE MARSHAL - WOOD	0	2	2	2	2
	Parkersburg SP	0	491	502	419	502
_		87,577	5,165	6,785	4,895	4,762

COUNTY	AGENCY	Population	Incidents	Offenses	Victims	Offenders
Wyoming	L					
	Wyoming Co SO	21,030	201	207	194	60
	Mullens PD	1,679	33	33	28	15
	Pineville PD	686	34	34	19	19
	Oceana PD	1,504	142	151	97	127
	DNR - 4 - Wyoming	0	2	2	0	2
	FIRE MARSHAL - Wyoming	0	4	4	4	4
	Jesse SP	0	95	101	81	40
		24,899	508	532	423	267
MARION						
	TF3 RIVERS	0	8	12	0	12
			8	12	0	12
	Grand Total:		85,522	118,772	85,542	86,749

# Number of Incidents, Offenses, Persons Victimized and Known Offenders (*Crimes Against Persons*)

#### 2004

Offense Type	Number of Incidents	Number of Offenses	Number of Persons Victimized	Number of Known Offenders
CRIMES AGAINST PERSONS				
Murder and Nonnegligent Manslaughter	60	119	119	110
Aggravated Assault	3,157	4,713	4,713	4,780
Simple Assault	14,728	19,309	19,309	19,427
Intimidation	3,143	3,765	3,765	3,755
Kidnaping/Abduction	154	249	249	248
Forcible Rape	315	372	372	368
Forcible Sodomy	90	109	109	107
Sexual Assault With An Object	144	172	172	171
Forcible Fondling	380	437	437	433
Incest	19	30	30	30
Statutory Rape	120	134	134	134
Others	1	1	1	1

#### **NOTES**

<u>Number of Incidents</u>-Incidents involving more than one offense type are included in each appropriate category.

<u>Number of Offenses</u>-Includes attempts. One offense is counted for each victim of crimes against persons and each incident of crime against society. For crimes against property, one offense is counted for each distinct operation.

<u>Number of Persons Victimized</u>-Victims of more than one offense within an incident are counted in each appropriate category. Society is always the victim in crimes against society.

<u>Number of Known Offenders</u>-Known means at least one characteristic (age, sex or race) was reported. Offenders of more than offense type are included in each appropriate category.

### Number of Incidents, Offenses, Persons Victimized and Known Offenders (Crimes Against Property)

	2004			Newskan
Offense Type	Number of Incidents	Number of Offenses	Number of Persons Victimized	Number of Known Offenders
CRIMES AGAINST PROPERTY				
Arson	569	569	516	500
Bribery	2	2	0	3
Burglary/Breaking & Entering	9,909	9,909	9,151	6,220
Counterfeiting/Forgery	2,648	2,648	2,040	3,117
Destruction/Damage/Vandalism of Property	15,908	15,908	15,103	10,873
Embezzlement	339	339	39	383
Extortion/Blackmail	12	12	13	12
False Pretenses/Swindle/Confidence Game	2,129	2,129	1,395	2,465
Credit Card/Automatic Teller Fraud	580	580	589	514
Impersonation	220	220	261	222
Welfare Fraud	9	9	7	16
Wire Fraud	18	18	21	26
Pocket-picking	25	25	23	19
Purse-snatching	122	122	125	68
Shoplifting	3,798	3,798	103	4,509
Theft From Building	2,496	2,496	2,023	1,881
Theft From Coin Operated Machine or Device	186	186	34	133
Theft From Motor Vehicle	6,888	6,888	7,208	2,462
Theft of Motor Vehicle Parts/Accessories	2,118	2,118	1,911	881
All Other Larceny	13,345	13,345	10,030	9,191
Motor Vehicle Theft	3,429	3,429	3,462	2,243
Robbery	709	709	968	1,079
Stolen Property Offenses	502	502	533	753

#### NOTES

<u>Number of Incidents</u>-Incidents involving more than one offense type are included in each appropriate category.

<u>Number of Offenses</u>-Includes attempts. One offense is counted for each victim of crimes against persons and each incident of crime against society. For crimes against property, one offense is counted for each distinct operation.

<u>Number of Persons Victimized</u>-Victims of more than one offense within an incident are counted in each appropriate category. Society is always the victim in crimes against society.

<u>Number of Known Offenders</u>-Known means at least one characteristic (age, sex or race) was

reported. Offenders of more than offense type are included in each appropriate category.

# Number of Incidents, Offenses, Persons Victimized and Known Offenders (*Crimes Against Society*)

	200	2004									
Offense Type	Number of Incidents	Number of Offenses	Number of Persons Victimized	Number of Known Offenders							
CRIMES AGAINST SOCIETY											
Drug/Narcotic Violations	5,928	7,493		7,230							
Drug Equipment Violations	323	416		407							
Pornography/Obscene Material	25	29		28							
Prostitution	73	89		89							
Assisting or Promoting Prostitution	44	64		64							
Weapon Law Violations	916	1,112		1,044							

#### **NOTES**

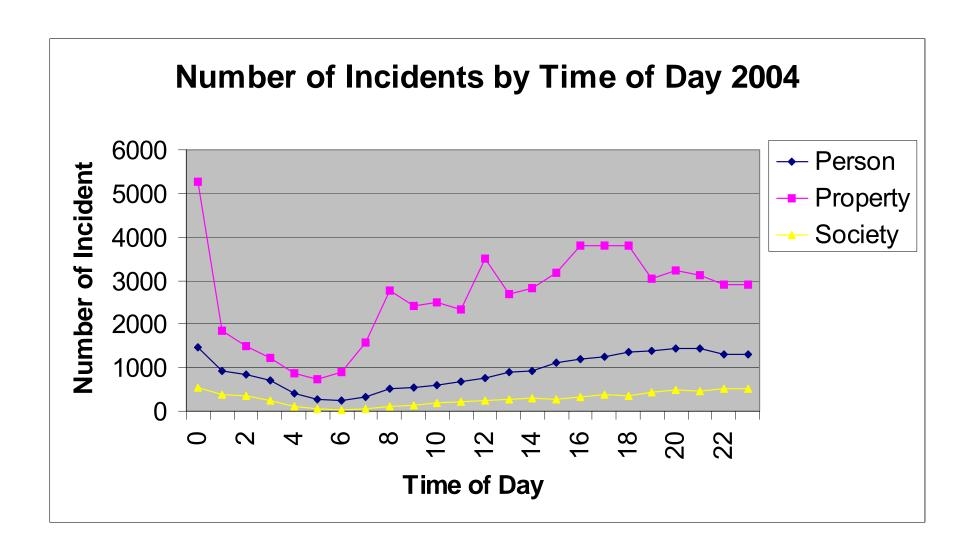
<u>Number of Incidents</u>-Incidents involving more than one offense type are included in each appropriate category.

<u>Number of Offenses</u>-Includes attempts. One offense is counted for each victim of crimes against persons and each incident of crime against society. For crimes against property, one offense is counted for each distinct operation.

<u>Number of Persons Victimized</u>-Victims of more than one offense within an incident are counted in each appropriate category. Society is always the victim in crimes against society. <u>Number of Known Offenders</u>-Known means at least one characteristic (age, sex or race) was reported. Offenders of more than offense type are included in each appropriate category.

#### **Incidents:**

Criminal incidents can involve multiple offfenses, victims and offenders. Twenty four percent (24%) of all incidents involved crimes against persons, sixty eight percent (68%) crimes against property and eight percent (8%) crimes against society. Fifty five percent (55%) of all crimes committed against persons, property and society for the year 2004 were committed between the hours of 15:00 and 0:00.



### **Number of Incidents by Time of Day**

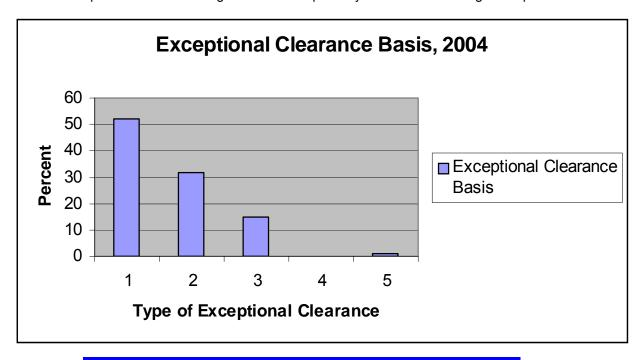
### 2004

NOTE: An INCIDENT (or investigation) may involve more than one offense. This explains why totals vary in different reports. Times are listed in military time. Offenses that did not have a time reported were not included in this report.

	0.00:00	1.00:00	2.00:00	3.00:00	4.00:00	5.00:00	6.00:00	7.00:00	8.00:00	9.00:00	10.00:00	11.00:00	12.00:00	13.00:00	14.00:00	15.00:00	16.00:00	17.00:00	18.00:00	19.00:00	20.00:00	21.00:00	22.00:00	23.00:00	Others	Total
Aggravated Assault	203	149	765	123	72	34	31	30	рр	5/	12	88	99	96	105	134	149	194	196	194	229	196	201	202	95	3,180
All Other Larceny	914	287	219	143	116	110	168	291	542	521	610	607	826	644	747	788	856	842	815	629	622	595	472	493	654	13,511
Arson	54	43	27	34	40	29	17	10	11	8	7	9	15	16	9	27	23	27	12	31	29	22	22	29	21	572
Assisting or Promoting Prostitution	4	3	0	0	0	0	0	0	0	0	1	2	3	3	0	3	0	0	0	2	1	9	4	8	1	44
Bribery	0	0	0	0	0	0	0	0	0	0	0	0	0	0	0	0	1	0	0	0	0	0	0	0	1	2
Burglary/Breaking & Entering	677	265	208	247	178	155	204	352	487	411	375	305	510	409	397	445	602	627	616	418	439	425	361	435	464	10,012
Counterfeiting/Forgery	369	26	16	13	6	12	15	34	154	149	131	114	211	140	132	178	138	111	88	68	82	38	45	40	350	2,660
Credit Card/Automatic Teller Fraud	100	11	9	2	1	5	0	9	21	23	22	23	34	33	26	36	26	26	22	20	13	9	6	7	101	585
Destruction/Damage/Vandalism of Property	1,266	688	593	439	298	222	230	374	635	554	542	495	643	486	511	573	850	850	893	715	871	931	983	982	647	16,271
Drug Equipment Violations	25	14	11	6	5	1	1	3	11	5	8	12	10	8	8	15	15	11	11	19	23	21	21	22	38	324
Drug/Narcotic Violations	423	311	280	194	90	39	24	35	76	100	151	159	202	231	237	210	280	307	295	356	404	391	436	425	312	5,968
Embezzlement	39	5	4	3	1	1	2	4	25	14	16	10	24	27	23	15	15	14	12	11	9	10	3	3	56	346
Extortion/Blackmail	2	0	0	0	1	0	0	0	0	1	1	0	2	3	0	0	0	0	0	1	0	0	0	0	1	12
False Pretenses/Swindle/Confidence Game	337	24	16	2	11	10	11	20	122	137	103	87	174	96	94	110	108	62	77	41	58	32	28	24	364	2,148
Forcible Fondling	71	14	8	11	6	5	4	7	10	16	17	17	18	8	17	15	15	9	14	7	15	14	11	13	55	397
Forcible Rape	33	22	12	13	15	10	6	1	11	5	9	8	14	15	11	16	8	9	6	10	17	11	14	22	22	320
Forcible Sodomy	15	5	3	4	4	2	1	1	2	3	2	3	5	4	1	3	4	3	1	2	1	2	6	5	11	93
Impersonation	39	1	2	1	1	2	0	0	12	7	6	8	22	7	16	5	6	8	10	1	6	1	3	2	62	228
Incest	3	0	0	0	0	0	0	0	1	1	1	1	1	3	1	0	1	0	1	0	1	0	0	1	4	20
Intimidation	221	100	63	84	34	28	35	39	91	112	91	128	145	138	137	166	183	152	190	162	205	197	155	142	168	3,166
Justifiable Homicide	0	0	0	0	0	0	0	0	0	0	0	0	0	0	0	0	0	0	0	0	0	1	0	0	0	1
Kidnaping/Abduction	5	6	5	6	1	1	1	5	8	6	7	6	12	6	11	4	8	6	12	12	4	7	3	6	8	156
Motor Vehicle Theft	256	125	109	109	71	55	73	111	126	108	120	102	135	94	118	116	164	176	177	165	172	181	201	205	171	3,440
Murder and Nonnegligent Manslaughter	4	3	4	1	2	2	1	2	3	4	0	0	2	3	3	0	2	4	4	2	2	4	1	5	4	62
Negligent Manslaughter	1	0	0	0	0	0	0	0	0	0	0	0	0	0	0	0	0	0	0	0	0	0	0	1	0	2
Pocket-picking	2	1	0	1	0	0	1	0	0	1	0	2	3	3	0	2	1	1	1	1	0	1	2	2	0	25
Pornography/Obscene Material	2	1	0	0	0	0	0	0	0	4	1	0	2	2	1	2	2	1	3	0	0	0	1	0	4	26
Prostitution	7	6	3	2	1	1	0	2	1	0	1	1	3	5	2	6	1	3	2	4	7	6	3	5	1	73
Purse-snatching	2	2	1	1	2	0	1	1	4	2	1	2	5	6	11	9	9	11	13	10	10	5	5	7	2	122
Robbery	50	37	39	41	32	17	15	16	7	13	15	21	25	20	22	21	23	22	30	38	46	54	46	48	15	713
Sexual Assault With An Object	19	3	8	4	4	3	5	4	4	8	3	6	2	5	6	4	5	3	6	5	6	6	2	8	22	151
Shoplifting	72	52	41	31	16	11	15	15	26	56	118	130	195	246	268	341	329	383	366	360	314	189	127	71	57	3,829
Simple Assault	873	610	574	470	276	189	169	232	303	329	387	431	465	601	630	760	824	874	925	998	965	997	918	891	358	15,049
Statutory Rape	28	4	1	0	3	0	1	2	4	6	3	1	3	5	5	2	6	3	4	5	4	3	2	4	25	124
Stolen Property Offenses	54	25	13	5	5	4	3	10	23	11	16	16	25	22	20	17	34	16	27	24	30	24	16	28	37	505
Theft From Building	186	49	35	37	14	29	34	45	124	97	102	95	187	128	113	129	147	149	142	93	94	101	80	79	244	2,533
Theft From Coin Operated Machine or	25	7	3	4	6	1	0	3	2	7	8	2	10	6	3	0	4	6	12	8	9	12	17	18	14	187
Theft From Motor Vehicle	597	207	163	114	89	75	101	224	286	239	229	244	315	234	249	314	332	370	371	349	374	393	424	418	235	6,946
Theft of Motor Vehicle Parts/Accessories	264	33	25	17	10	25	28	56	164	72	82	60	142	71	83	78	148	135	118	83	92	111	86	48	103	2,134
Weapon Law Violations	78	52	54	45	10	13	7	13	24	21	36	35	33	33	46	40	33	48	46	41	50	48	52	44	20	922
Welfare Fraud	4	0	0	0	0	0	0	0	0	0	1	0	1	0	0	0	0	0	0	1	0	0	1	0	1	9
Wire Fraud	3	1	1	0	0	0	0	0	1	0	0	0	2	1	0	1	1	1	0	1	0	0	1	0	4	18
Total	7,327	3,192	2,715	2,207	1,421	1,091	1,204	1,951	3,387	3,108	3,295	3,230	4,525	3,858	4,063	4,585	5,353	5,464	5,518	4,887	5,204	5,047	4,759	4,743	4,752	96,886

#### **OFFENSES BY EXCEPTIONAL CLEARANCE 2004**

Law enforcement agencies recorded clearances in 26.6% of all the criminal incidents reported under WVIBRS. Incidents are cleared by arrest (23.6% of all incidents) or exceptional means (3.0% of all incidents) when some element beyond law enforcement precludes arrest, e.g. death of the offender. The most frequent basis for clearing incidents exceptionally was "victim refusing to cooperate".



- 1. Victim Refused to Cooperate (52.3%)
- 2. Prosecution Declined (31.5%)
- 3. Juvenile/No Custody (15.1%)
- 4. Extradition Denied (0.2%)
- 5. Death of Offender (0.9%)

	Death of Offender	Extradition Denied	Juvenile/No Custody	Prosecution Declined	Victim Refused to Cooperate	Total
Aggravated Assault	4	0	17	51	74	146
All Other Larceny	1	0	31	62	117	211
Arson	0	0	6	2	0	8
Burglary/Breaking & Entering	2	0	24	26	50	102
Counterfeiting/Forgery	3	0	3	28	29	63
Credit Card/Automatic Teller Fraud	1	0	0	4	4	9
Destruction/Damage/Vandalism of Property	0	1	82	87	137	307
Drug Equipment Violations	0	0	1	2	0	3
Drug/Narcotic Violations	3	0	25	21	1	50
Embezzlement	0	0	5	4	5	14
False Pretenses/Swindle/Confidence Game	1	1	2	46	38	88
Forcible Fondling	1	0	2	14	13	30
Forcible Rape	0	0	1	5	16	22
Forcible Sodomy	0	0	2	3	3	8
Impersonation	1	0	0	2	3	6
Incest	0	0	0	1	0	1
Intimidation	1	1	23	120	197	342
Kidnaping/Abduction	2	0	1	8	3	14
Motor Vehicle Theft	1	1	8	21	49	80
Murder and Nonnegligent Manslaughter	1	0	0	0	0	1
Purse-snatching	0	0	1	0	1	2
Robbery	1	0	2	3	4	10
Sexual Assault With An Object	0	0	1	8	5	14
Shoplifting	0	0	29	6	5	40
Simple Assault	3	Ī.	130	299	615	1,048
Statutory Rape	Ö	Ö	3	4	4	11
Stolen Property Offenses	0	Õ	2	2	1	5
Theft From Building	Ö	Õ	3	- 17	35	55
Theft From Coin Operated Machine or Device	0	Õ	0	0	1	1
Theft From Motor Vehicle	0	Õ	6	2	8	16
Theft of Motor Vehicle Parts/Accessories	Õ	Õ	0	3	9	12
Weapon Law Violations	0	Õ	3	10	3	16
Welfare Fraud	0	0	0	2	0	2
Wire Fraud	0	0	0	0	1	1
Total	26	5	413	863	1,431	2,738

#### Offenses

NIBRS agencies report various information relating to each of the 46 offense classes in NIBRS. As stated earlier, there can be multiple types of crimes within an incident, and offense-specific data are recorded for each.

Of the 96,404 NIBRS offenses reported 23% were crimes against persons, 69% were crimes against property and 8% were crimes against society. Larceny/theft was the most frequently reported crime, accounting for 30% of the total. Assault offenses accounted for 22% of all the offenses and destruction/damage/vandalism of property for 17%. Approximately 0.6% of the offenses reported were attempts.

## **Number and Percent of Offenses Completed and Attempted**

## 2004

<u>CrimeAgainst</u>	<u>TOTAL</u>	% Completed	<u>% Attempted</u>
Crimes Against Property	66,497	98.2	1.8
Crimes Against Persons	22,575	99.8	0.2
Crimes Against Society	7,332	99.4	0.6
Grand Total:	96,404	99.4	0.6

#### NOTES:

If there were more than one occurrence of the same offense type within an incident and one was completed, all are considered "completed".

<u>Crimes Against Persons</u> are murder, assault offenses, Kidnaping and sex offenses (forcible and non-forcible).

<u>Crimes Against Property</u> are arson, bribery, burglary, counterfeiting/forgery, destruction/damage/vandalism, embezzlement, extortion/blackmail, fraud offenses, larceny-theft offenses, motor vehicle theft, robbery and stolen property offenses.

<u>Crimes Against Society</u> are drug /narcotic offenses, gambling offenses, pornography/obscene material, prostitution offenses and weapon law violations.

In 2004, the greatest percentage of the offenses, 44.6% occurred in/on residential properties. 20.4% occurred in/on commercial properties, 13.9% on highways/roads/alleys/streets, 8.4% in parking lots/garages, and 2.7% at schools/colleges. The remaining offenses were widely distributed among various locations. Crimes against persons and crimes against property were most frequently committed in residences and crimes against society on the streets and highways.

# Percent Distribution of Location by Type of Crime

## 2004

<u>Locations</u>	Total	Crimes Against Persons	Crimes Against Property	Crimes Against Society
College/University	1.33%	0.80%	1.43 %	2.06%
Drug stores/Dr.'s Offices/Hospitals	1.16%	0.67%	1.37 %	0.67%
Food/Beverage/Lodging Facilities	3.96%	4.26%	3.99 %	2.80%
Government/Public Buildings	0.87%	0.96%	0.78 %	1.38%
Highway/Roads/Alleys	13.92%	12.98%	10.36 %	49.17%
Other Commercial Properties	2.44%	0.56%	3.30 %	0.49%
Other/Unknown	9.08%	5.63%	10.58 %	6.15%
Parking Lots/Garages	8.38%	4.53%	9.94 %	6.12%
Residences	44.61%	64.46%	39.98 %	25.44%
Retail Establishments	12.87%	2.92%	17.32 %	3.25%
School (other than College/University)	1.37%	2.23%	0.96 %	2.47%
Grand Total:	100.00%	100.00%	100.00%	100.00 %

#### **NOTES:**

If there were more than one occurrence of the same offense type within an incident and one was completed, all are considered "completed".

<u>Crimes Against Persons</u> are murder, assault offenses, Kidnaping and sex offenses (forcible and non-forcible).

<u>Crimes Against Property</u> are arson, bribery, burglary, counterfeiting/forgery,

destruction/damage/vandalism, embezzlement, extortion/blackmail, fraud offenses, larceny-theft offenses, motor vehicle theft, robbery and stolen property offenses.

<u>Crimes Against Society</u> are drug /narcotic offenses, gambling offenses,

pornography/obscene material, prostitution offenses and weapon law violations.

<u>Retail establishments</u> include convenience store, department/discount store, gas/service station, grocery/supermarket, liquor store and specialty store.

Food/beverage/lodging facilities include bar/night club, hotel/motel and restaurant.

<u>Other commercial properties</u> include bank/savings and loan, commercial/office building and rental storage facility.

Government/public buildings include government/public building and jail/prison.

<u>Other/unknown</u> includes air/bus/train terminal, church/temple/synagogue, construction site, field/woods, lake/waterway and other/unknown.

# **Number of Offenses by Weapons, Selected Offenses**

# 2004

#### **Weapons Used**

OFFENSES	Number of Offenses	Firearms	Dangerous Weapons	Personal Weapons	Unknown Weapons	Other Weapons	None
Aggravated Assault	3,281	814	972	948	78	153	316
Forcible Fondling	380	0	1	231	29	2	117
Forcible Rape	319	4	8	209	16	6	76
Oral or Anal Sexual Assault	90	4	2	49	5	4	26
Kidnaping/ Abduction	166	20	16	55	9	5	61
Murder	60	37	14	4	5	0	0
Robbery	731	249	113	227	44	21	77
Sexual Assault with an Object	146	3	6	85	10	4	38
				1			

## **Victims**

In NIBRS, victims can be reported as persons, business, financial institutions, government, religious organizations or society as a whole. 73 of every 100 of the 101,898 reported crime victims were individuals (people). Following in terms of volume were businesses (17%), society/public (7%) and government (1%).

The victims of crimes against persons are always individuals, and society is always the victim in crimes against society. Victims of crimes against property can be any victim type except society. Persons (individuals), however, were the dominant victim types in all crimes against property except embezzlement and bribery.

# **Number of Victims by Type**

		Business	Finiancial Instituation	Government	Individual	Other	Religious Organization	Society/Publi c	Unknown	Total
Crimes Against Persons	ASSAULT OFFENSES	0	0	0	23,258	0	0	0	0	23,258
	HOMICIDE OFFENSES	0	0	0	72	0	0	0	0	72
	KIDNAPING/ABDUCTION	0	0	0	182	0	0	0	0	182
	SEX OFFENSES, FORCIBLE	0	0	0	973	0	0	0	0	973

		Business	Finiancial Instituation	Government	Individual	Other	Religious Organization	Society/Publi c	Unknown	Total
Crimes Against Persons	SEX OFFENSES, NONFORCIBLE	0	0	0	149	0	0	0	0	149
. 0.00110	Total	0	0	0	24,634	0	0	0	0	24,634
Crimes Against Property	ARSON	70	0	28	488	10	7	0	16	619
	BRIBERY	0	0	2	0	0	0	0	0	2
	BURGLARY/BREAKING & ENTERING	2,056	10	118	8,131	72	133	0	7	10,527
	COUNTERFEITING/FORGERY	1,135	168	79	1,777	15	5	0	14	3,193
	DESTRUCTION/DAMAGE/VANDALIS M OF PROPERTY	2,763	22	522	13,371	152	129	0	29	16,988
	EMBEZZLEMENT	297	7	6	31	3	0	0	2	346
	EXTORTION/BLACKMAIL	0	0	0	12	0	0	0	0	12
	FRAUD OFFENSES	1,160	44	55	2,028	14	3	0	12	3,316
	LARCENY/THEFT OFFENSES	9,568	15	233	20,077	113	51	0	59	30,116
	MOTOR VEHICLE THEFT	310	4	17	3,144	5	3	0	2	3,485

		Business	Finiancial Instituation	Government	Individual	Other	Religious Organization	Society/Publi c	Unknown	Total
Crimes Against Property	ROBBERY	186	4	0	614	0	0	0	0	804
rioperty	STOLEN PROPERTY OFFENSES	83	0	46	373	6	2	0	12	522
	Total	17,628	274	1,106	50,046	390	333	0	153	69,930
Crimes Against Society	DRUG/NARCOTIC OFFENSES	0	0	0	0	0	0	6,276	0	6,276
Coolety	PORNOGRAPHY/OBSCENE MATERIAL	0	0	0	0	0	0	25	0	25
	PROSTITUTION OFFENSES	0	0	0	0	0	0	117	0	117
	WEAPON LAW VIOLATIONS	0	0	0	0	0	0	916	0	916
	Total	0	0	0	0	0	0	7,334	0	7,334
Total		17,628	274	1,106	74,680	390	333	7,334	153	101,898

#### NOTE

Victims of more than one offense type are included in each appropriate category.

According to NIBRS data reported, 32.9% of the persons victimized in 2004 were targets of crimes against persons and 67.0% victims of crimes against property.

Among all persons reported victimized, 42.3% were males, 14.2% were under the age of 18 (juveniles) and 89.3% were white. Forty eight and two tenths percent (48.2%) of the victims were not injured. Three and one tenth (3.1%) received major injury and 48.4% minor injury. Most persons were victimized in the localities in which they reside.

## Number of Violent Crime Victims by Age, Sex and Race

			Female				Male					Unl	known		Total
Age	Black	Other	Unknow	White	Total	Black	Other	Unknow	White	Total	Black	Unknow	White	Total	
1-12	61	6	19	531	617	65	7	9	593	674	0	6	0	6	1,297
13-17	122	3	20	1,174	1,319	104	1	14	937	1,056	0	3	0	3	2,378
18-20	134	1	30	1,366	1,531	79	1	9	844	933	0	2	0	2	2,466
21-25	211	7	46	2,355	2,619	127	1	24	1,426	1,578	0	0	3	3	4,200
26-35	292	16	81	3,455	3,844	186	6	30	2,157	2,379	0	3	0	3	6,226
36-44	206	11	39	2,357	2,613	136	6	21	1,572	1,735	0	2	1	3	4,351
45-54	82	7	23	1,237	1,349	127	2	11	1,069	1,209	0	0	0	0	2,558
55-65	20	0	6	369	395	22	3	4	415	444	0	1	2	3	842

			Female	!				Male				Unl	nown		Total
	Black	Other	Unknow	White	Total	Black	Other	Unknow	White	Total	Black	Unknow	White	Total	
Over 65	21	0	1	175	197	8	0	1	177	186	0	0	0	0	383
Under 1	2	0	2	21	25	1	0	1	20	22	0	0	0	0	47
Unknown	19	1	83	277	380	40	2	82	632	756	1	67	4	72	1,208
Total	1,170	52	350	13,317	14,889	895	29	206	9,842	10,972	1	84	10	95	25,956

#### NOTE:

<u>Violent Crimes</u> are murder, forcible sex offenses, kidnaping/abduction, assault offenses and robbery.

## Number of Persons Victimized by Offenses and Resident Status

## 2004

#### NOTE:

<u>A Resident</u> is a person who maintains his/her permanent legal residence in the locality or jurisdiction where the incident took place. Victims of more than offense are counted in each appropriate category.

		NonResident	Resident	Unknown	Total
Crimes Against	ASSAULT OFFENSES	2,856	18,715	473	22,044
Persons	HOMICIDE OFFENSES	17	60	4	81
	KIDNAPING/ABDUCTION	48	126	3	177
	SEX OFFENSES, FORCIBLE	129	714	19	862
	SEX OFFENSES, NONFORCIBLE	18	113	6	137
	Total	3,068	19,728	505	23,301
Crimes Against	ARSON	46	395	27	468
Property	BURGLARY/BREAKING & ENTERING	636	6,537	106	7,279
	COUNTERFEITING/FORGERY	463	1,135	25	1,623
	DESTRUCTION/DAMAGE/VANDALISM OF	1,927	10,119	228	12,274
	EMBEZZLEMENT	11	19	1	31
	EXTORTION/BLACKMAIL	4	8	0	12
	FRAUD OFFENSES	501	1,395	30	1,926
	LARCENY/THEFT OFFENSES	3,330	14,087	216	17,633
	MOTOR VEHICLE THEFT	499	2,315	33	2,847
	ROBBERY	125	344	16	485
	STOLEN PROPERTY OFFENSES	155	229	20	404
	Total	7,697	36,583	702	44,982
Total		10,765	56,311	1,207	68,283

#### **PROPERTY**

2004

#### **Property**

In NIBRS, property is reported as burned; counterfeited or forged; damaged/destroyed or vandalized; or stolen, embezzled, defrauded, etc. Law enforcement activity in relation to property is recorded as recovered (for property stolen) or seized (as in the case of proceeds from illegal gambling operation). The type of property involved, as well as its value, is recorded for each type of loss/activity.

The state's law enforcement agencies jointly reported \$78,885,912 in total property losses with \$59,056,391 (75%) stolen; \$1,294,422 (1.6%) counterfeited/forgery; \$8,058,600 (10%) damaged/destroyed or vandalized; and \$10,476,499 (13%) burned. Law enforcement agencies seized property valued at \$418,033 and recovered stolen property valued at \$14,080,370. These figures do not include seizures in connection with drug/narcotic violations.

By property type, the highest dollar losses due to thefts were recorded for motor vehicles, with automobiles composing the largest portion. Burning losses were highest for structures (dwellings, commercial buildings, etc.), and counterfeiting/forgery losses highest for negotiable instruments, such as bearer bonds or endorsed checks, money orders and traveler's checks. Among all types of property, motor vehicles resulted in the greatest dollar losses due to criminal activity.

Of the \$59,056,391 dollars worth of property that was stolen, embezzled, etc., the law enforcement departments reported recovering 24% or \$14,080,370. The most successful recovery rate was for motor vehicles with \$23,890,512 stolen and \$11,385,502 (48%) recovered. In addition to the recovery of property, the agencies reported seizing money valued at \$176,762 and negotiable instruments at \$24,263.

# Value of Property Loss Due to Criminal Action, Property Type

	Burned	Counterfeited/Forged	Destroyed/Damaged/ Vandalized	Stolen/Etc.	Total
Computer/Hardware /Software	\$0.00	\$2,807.00	\$33,563.00	\$1,774,560.00	\$1,810,930.00
Jewelry	\$0.00	\$0.00	\$6,064.00	\$3,517,036.00	\$3,523,100.00
Money	\$2,000.00	\$79,884.00	\$3,029.00	\$9,492,595.00	\$9,577,508.00
Motor Vehicle Parts or Accessories	\$2,302.00	\$2,515.00	\$1,899,691.00	\$908,087.00	\$2,812,595.00
Motor Vehicles	\$545,018.00	\$2.00	\$2,325,145.00	\$23,890,512.00	\$26,760,677.00
Negotiable Instruments	\$0.00	\$1,026,231.00	\$0.00	\$973,822.00	\$2,000,053.00
NonNegotiable Instruments	\$0.00	\$0.00	\$0.00	\$0.00	\$0.00
Other	\$803,405.00	\$176,776.00	\$2,722,962.00	\$13,042,833.00	\$16,745,976.00
Radios/TVs/VCR	\$100.00	\$5,759.00	\$51,474.00	\$1,824,133.00	\$1,881,466.00
Structures	\$9,087,924.00	\$448.00	\$853,459.00	\$34,266.00	\$9,976,097.00
Tools	\$35,750.00	\$0.00	\$163,213.00	\$3,598,547.00	\$3,797,510.00
Total	\$10,476,499.00	\$1,294,422.00	\$8,058,600.00	\$59,056,391.00	\$78,885,912.00

# Value of Property Recovered or Seized by Law Enforcement Agencies, Property Type

	Recovered	Seized	Total
Computer/Hardware/Software	\$93,573.00	\$1,502.00	\$95,075.00
Jewelry	\$110,988.00	\$13.00	\$111,001.00
Money	\$667,539.00	\$176,762.00	\$844,301.00
Motor Vehicle Parts or Accessories	\$25,933.00	\$75.00	\$26,008.00
Motor Vehicles	\$11,385,502.00	\$48,997.00	\$11,434,499.00
Negotiable Instruments	\$16,886.00	\$24,263.00	\$41,149.00
NonNegotiable Instruments	\$0.00	\$0.00	\$0.00
Other	\$1,335,335.00	\$69,198.00	\$1,404,533.00
Radios/TVs/VCR	\$99,869.00	\$465.00	\$100,334.00
Structures	\$9,369.00	\$95,000.00	\$104,369.00
Tools	\$335,376.00	\$1,758.00	\$337,134.00

	Recovered	Seized	Total
Total	\$14,080,370.00	\$418,033.00	\$14,498,403.00

#### Offenders

WVIBR contributors are asked to supply information known about offenders even though no arrests have ever been made. The offender data, therefore, include information about arrestees, fugitives or even persons whose identities are not known but witnesses or victims have supplied characteristics such as approximate age, sex and/or race. In a single incident, one offender may victimize several persons, several victimize one person, or several offenders may victimize several people. According to the 2004 WVIBR data, the average number of known offenders ranged from 0.32 for theft from motor vehicle to 1.50 for bribery.

# **Number of Known Offenders per Incident**

Offense Type	Number of Incidents	Number of Known Offenders	Average Number of Known Offenders
Murder and Nonnegligent Manslaughter	60	65	1.08
Aggravated Assault	3,157	3,585	1.14
Simple Assault	14,728	16,321	1.11
Intimidation	3,143	3,271	1.04
Kidnaping/Abduction	154	189	1.23
Forcible Rape	315	351	1.11
Forcible Sodomy	90	96	1.07
Sexual Assault With An Object	144	157	1.09
Forcible Fondling	380	390	1.03
Incest	19	23	1.21
Statutory Rape	120	126	1.05
Arson	569	449	0.79
Bribery	2	3	1.50
Burglary/Breaking & Entering	9,909	5,631	0.57
Counterfeiting/Forgery	2,648	2,370	0.90
Destruction/Damage/Vandalism of Property	15,908	9,412	0.59
Embezzlement	339	366	1.08
False Pretenses/Swindle/Confidence Game	2,129	2,081	0.98
Credit Card/Automatic Teller Fraud	580	423	0.73
Impersonation	220	173	0.79
Welfare Fraud	9	11	1.22
Wire Fraud	18	21	1.17
Pocket-picking	25	19	0.76

Offense Type	Number of Incidents	Number of Known Offenders	Average Number of Known Offenders
Purse-snatching	122	68	0.56
Shoplifting	3,798	4,295	1.13
Theft From Building	2,496	1,796	0.72
Theft From Coin Operated Machine or Device	186	102	0.55
Theft From Motor Vehicle	6,888	2,223	0.32
Theft of Motor Vehicle Parts/Accessories	2,118	852	0.40
All Other Larceny	13,345	8,522	0.64
Motor Vehicle Theft	3,429	2,132	0.62
Robbery	709	847	1.19
Stolen Property Offenses	502	610	1.22
Drug/Narcotic Violations	5,928	7,230	1.22
Drug Equipment Violations	323	407	1.26
Pornography/Obscene Material	25	28	1.12
Prostitution	73	89	1.22
Assisting or Promoting Prostitution	44	64	1.45
Weapon Law Violations	916	1,044	1.14
Others	12	12	1.00

#### NOTES:

<u>Number of Known Offenders per Incident</u> - Known means at least one characteristic (age, sex or race) of offender was reported.

<u>Number of Known Offenders</u> - Offenders of more than one offense are included in each appropriate category.

## Offender Race versus Victim Race, Violent Crime

2004

Offer	4~"	Daga	Percent
Onen	uer	Race.	Percent

VICTIM'S RACE	White	Black	American Indian/ Alaskan Native	Asian/ Pacific Islander	Unknown Race	
Black	21.0	75.0	0.0	1.0	4.0	
Unknown Race	49.0	34.0	0.0	2.0	15.0	
White	71.0	22.0	0.0	0.0	7.0	
American Indian/ Alaskan Native	100.0	0.0	0.0	0.0	0.0	
Asian/ Pacific Islander	29.0	57.0	0.0	0.0	14.0	

#### **NOTES**

<u>Violent crimes</u> are murder, forcible sex offenses, assault offenses, kidnapping/abduction and robbery (a violent crime against property.)

The race of offenders victimizing more than one person is included in each appropriate category. Because of rounding percentages, this table may not add to 100.

# **Number of Persons Arrested: Types of Weapons Possessed, Offenses**

		Club/Black-Jack/ Brass Knuckles	Firearm-Type Not Stated	Handgun	Lethal Cutting Instrument	Other Firearm	Rifle	Shotgun	Unarmed	Total
Crimes Against Persons	ASSAULT OFFENSES	76	27	130	224	10	25	31	8,838	9,361
	HOMICIDE OFFENSES	1	0	2	1	0	1	0	41	46
	KIDNAPING/ABDUCTION	0	1	1	1	0	1	0	50	54
	SEX OFFENSES, FORCIBLE	0	0	1	2	0	0	0	191	194
	SEX OFFENSES, NONFORCIBLE	0	0	0	0	0	0	0	59	59
	Total	77	28	134	228	10	27	31	9,179	9,714
Crimes Against Property	ARSON	0	0	0	1	0	0	1	63	65
	BRIBERY	0	0	0	0	0	0	0	1	1

		Club/Black-Jack/ Brass Knuckles	Firearm-Type Not Stated	Handgun	Lethal Cutting Instrument	Other Firearm	Rifle	Shotgun	Unarmed	Total
Crimes Against Property	BURGLARY/BREAKING & ENTERING	6	2	4	14	1	1	1	1,102	1,131
	COUNTERFEITING/FOR GERY	0	0	1	2	0	0	0	628	631
	DESTRUCTION/DAMAGE /VANDALISM OF PROPERTY	14	4	11	20	4	3	0	1,764	1,820
	EMBEZZLEMENT	0	1	0	0	0	0	0	108	109
	EXTORTION/BLACKMAIL	0	0	0	0	0	0	0	4	4
	FRAUD OFFENSES	0	0	0	3	0	0	0	663	666
	LARCENY/THEFT OFFENSES	0	5	11	23	1	0	0	4,723	4,763
	MOTOR VEHICLE THEFT	0	0	2	4	0	1	0	477	484
	ROBBERY	2	2	17	5	2	1	1	166	196
	STOLEN PROPERTY OFFENSES	1	0	14	3	1	0	0	371	390

		Club/Black-Jack/ Brass Knuckles	Firearm-Type Not Stated	Handgun	Lethal Cutting Instrument	Other Firearm	Rifle	Shotgun	Unarmed	Total
Crimes	Total	23	14	60	75	9	6	3	10,070	10,260
Crimes Against Society	DRUG/NARCOTIC OFFENSES	5	17	107	75	2	15	10	5,727	5,958
	PORNOGRAPHY/OBSCE NE MATERIAL	0	0	1	0	0	1	0	3	5
	PROSTITUTION OFFENSES	0	0	0	3	0	0	0	129	132
	WEAPON LAW VIOLATIONS	18	54	214	75	10	47	34	336	788
	Total	23	71	322	153	12	63	44	6,195	6,883
Total		123	113	516	456	31	96	78	25,444	26,857

# **Group "B" Arrestee Count and Offenses**

Offense Description	Number of Arrests/Offense
Bad Checks	905
Curfew/Loitering/Vagrancy Violati	ons 151
Disorderly Conduct	1,021
Driving Under The Influence	6,606
Drunkenness	4,105
Family Offenses (Nonviolent)	122
Liquor Law Violations	3,361
Peeping Tom	5
Runaway	80
Trespass of Real Property	533
All Other Offenses	14,003
	Total Group "B"Arrests 30,892

# SECTION II JURISDICTIONAL REPORTING

The individual jurisdictional figures are shown in subsequent tables addressing cities, counties, universities and colleges and other law enforcement agencies. There are three sets of tables: one shows the number of incidents, offenses, victims and offenders recorded for each jurisdiction; the others, the age and sex of victims and of offenders for crimes against persons and property.

Due to the many factors than can affect the volume and type of crimes to vary from place to place, care must be exercised in making any comparisons among agencies. Population size is the only crime correlate used in this publication. While other factors are of equal concern, no attempt is made to relate them to the data presented in this document.

# Age and Sex of Victims Known to Law Enforcement, Crimes Against Persons and Crimes Against Property

NOTE: 2004

See Appendix for list and definitions of offenses. Larceny includes Motor Vehicle Theft

			Crimes Ag Persons	jainst				Crimes Ag Property	gainst			Total
	V	ICTIMS	Assault Offenses	Forcible Sex Offenses	Murder	Other Crimes Against Persons	Total	Burglary/ B&E	Larceny	Other Crimes Against Property	Total	
Barbour County	Barbour Co SO	Adult Female	10	0	0	0	10	11	5	13	29	39
<u>ocumy</u>		Adult Male	1	0	0	0	1	15	7	6	28	29
		Total	11	0	0	0	11	26	12	19	57	68
	Belington PD	Adult Female	0	0	0	0	0	1	0	1	2	2
		Adult Male	0	0	0	0	0	0	1	1	2	2
		Total	0	0	0	0	0	1	1	2	4	4
	Philippi PD	Adult Female	56	0	0	0	56	14	13	17	44	100
		Adult Male	34	0	0	0	34	10	22	10	42	76
		Juvenile Female	3	0	0	0	3	0	2	0	2	5
		Juvenile Male	8	0	0	0	8	0	1	0	1	9
		Total	101	0	0	0	101	24	38	27	89	190
	Philippi SP	Adult Female	33	1	1	0	35	5	16	26	47	82
		Adult Male	30	0	0	0	30	14	29	39	82	112
		Juvenile Female	4	1	0	0	5	0	0	0	0	5
		Juvenile Male	2	1	0	0	3	0	0	1	1	4

			Crimes Ag Persons	ainst				Crimes Ag Property	gainst			Total
			Assault Offenses	Forcible Sex Offenses	Murder	Other Crimes Against Persons	Total	Burglary/ B&E	Larceny	Other Crimes Against Property	Total	
Barbour County	Philippi SP	Total	69	3	1	0	73	19	45	66	130	203
<u>seamy</u>	Total		181	3	1	0	185	70	96	114	280	465
Berkeley County	Berkeley Co SO	Adult Female	92	0	0	1	93	4	19	7	30	123
<u>oounty</u>		Adult Male	35	0	0	0	35	7	37	15	59	94
		Juvenile Female	9	1	0	1	11	0	0	0	0	11
		Juvenile Male	6	1	0	0	7	0	0	0	0	7
		Total	142	2	0	2	146	11	56	22	89	235
	Martinsburg PD		1	0	0	0	1	0	1	0	1	2
		Adult Female	143	3	0	2	148	56	253	114	423	571
		Adult Male	118	0	1	2	121	76	212	117	405	526
		Juvenile Female	33	10	0	1	44	0	8	3	11	55
		Juvenile Male	31	9	0	0	40	0	6	2	8	48
		Total	326	22	1	5	354	132	480	236	848	1,202
	Martinsburg SP		0	0	0	0	0	0	4	0	4	4
		Adult Female	189	8	0	2	199	66	159	178	403	602
		Adult Male	107	0	1	5	113	113	250	188	551	664
		Juvenile Female	30	12	0	3	45	0	3	5	8	53
		Juvenile Male	22	0	0	1	23	1	1	5	7	30
		Total	348	20	1	11	380	180	417	376	973	1,353
	Total		816	44	2	18	880	323	953	634	1,910	2,790

			Crimes Ag Persons	jainst				Crimes Ag Property	jainst			Total
			Assault Offenses	Forcible Sex Offenses	Murder	Other Crimes Against Persons	Total	Burglary/ B&E	Larceny	Other Crimes Against Property	Total	
Boone	Boone Co	Adult Female	36	0	0	0	36	12	12	12	36	72
County	SO	Adult Male	13	0	0	0	13	12	33	13	58	71
		Juvenile Female	1	3	0	0	4	0	0	1	1	5
		Juvenile Male	1	0	0	1	2	1	0	0	1	3
		Total	51	3	0	1	55	25	45	26	96	151
	Danville SP	Adult Female	83	3	0	2	88	24	61	53	138	226
		Adult Male	51	0	0	0	51	26	66	38	130	181
		Juvenile Female	6	3	0	0	9	0	0	1	1	10
		Juvenile Male	7	0	0	0	7	0	0	0	0	7
		Total	147	6	0	2	155	50	127	92	269	424
	FIRE MARSHAL -	Adult Male	0	0	0	0	0	0	0	1	1	1
	Boone	Total	0	0	0	0	0	0	0	1	1	1
	Madison PD	Adult Female	2	0	0	0	2	1	3	0	4	6
		Adult Male	1	0	0	0	1	0	2	0	2	3
		Juvenile Female	0	0	0	1	1	0	0	0	0	1
		Total	3	0	0	1	4	1	5	0	6	10
	Whitesville SP		0	0	0	0	0	0	0	1	1	1
		Adult Female	23	1	0	0	24	10	21	14	45	69
		Adult Male	22	0	0	0	22	13	32	28	73	95
		Juvenile Female	4	0	0	0	4	0	0	1	1	5

			Crimes Ag Persons	ainst				Crimes Ag Property	jainst			Total
			Assault Offenses	Forcible Sex Offenses	Murder	Other Crimes Against Persons	Total	Burglary/ B&E	Larceny	Other Crimes Against Property	Total	
Boone County	Whitesville SP	Juvenile Male	4	0	0	0	4	0	0	1	1	5
County	55	Total	53	1	0	0	54	23	53	45	121	175
	Total		254	10	0	4	268	99	230	164	493	761
Braxton County	Braxton Co SO	Adult Female	20	1	0	0	21	5	14	12	31	52
<u>oounty</u>		Adult Male	13	0	0	0	13	7	19	22	48	61
		Juvenile Female	6	2	0	5	13	0	0	2	2	15
		Juvenile Male	1	1	0	0	2	0	0	0	0	2
		Total	40	4	0	5	49	12	33	36	81	130
	FIRE MARSHAL -	Adult Female	0	0	0	0	0	0	0	1	1	1
	Braxton	Total	0	0	0	0	0	0	0	1	1	1
	Sutton SP	Adult Female	21	0	0	3	24	5	22	24	51	75
		Adult Male	9	1	0	1	11	16	46	39	101	112
		Juvenile Female	5	3	0	0	8	0	1	1	2	10
		Juvenile Male	4	0	0	1	5	1	1	3	5	10
		Total	39	4	0	5	48	22	70	67	159	207
	Total		79	8	0	10	97	34	103	104	241	338
Brooke County	Brooke Co SO	Adult Female	31	0	0	0	31	7	21	17	45	76
		Adult Male	11	0	0	0	11	8	14	24	46	57
		Juvenile Female	2	3	0	0	5	0	0	0	0	5
		Juvenile Male	5	0	0	0	5	0	0	0	0	5

Crimes Against Persons  Crimes Against Property									Total			
			Assault Offenses	Forcible Sex Offenses	Murder	Other Crimes Against Persons	Total	Burglary/ B&E	Larceny	Other Crimes Against Property	Total	
Brooke County	Brooke Co	Total	49	3	0	0	52	15	35	41	91	143
<u>Sourcy</u>	Follansbee PD	Adult Female	16	0	0	0	16	2	9	6	17	33
		Adult Male	6	0	0	0	6	4	9	8	21	27
		Juvenile Female	4	1	0	0	5	0	0	0	0	5
		Juvenile Male	3	0	0	0	3	1	1	0	2	5
		Total	29	1	0	0	30	7	19	14	40	70
	Wellsburg PD	Adult Female	1	0	0	0	1	0	3	3	6	7
		Adult Male	1	0	0	0	1	0	1	1	2	3
		Juvenile Female	1	0	0	0	1	0	0	0	0	1
		Total	3	0	0	0	3	0	4	4	8	11
	Wellsburg SP	Adult Female	9	0	0	0	9	0	5	6	11	20
		Adult Male	5	0	0	0	5	4	5	11	20	25
		Juvenile Male	2	1	0	0	3	0	0	0	0	3
		Total	16	1	0	0	17	4	10	17	31	48
	Total			5	0	0	102	26	68	76	170	272
<u>Cabell</u> <u>County</u>	Barboursvill e PD	Adult Female	32	0	0	0	32	8	43	26	77	109
<u>Sourcy</u>	0.5	Adult Male	17	0	0	0	17	4	44	34	82	99
		Juvenile Female	5	0	0	0	5	0	6	1	7	12
		Juvenile Male	6	0	0	0	6	0	1	1	2	8
		Total	60	0	0	0	60	12	94	62	168	228

			Crimes Ag Persons	gainst				Crimes Ag Property	-			Total
			Assault Offenses	Forcible Sex Offenses	Murder	Other Crimes Against Persons	Total	Burglary/ B&E	Larceny	Other Crimes Against Property	Total	
<u>Cabell</u> <u>County</u>	Cabell Co SO	Adult Female	44	8	0	0	52	54	151	167	372	424
County	30	Adult Male	64	1	1	0	66	81	225	196	502	568
		Juvenile Female	9	5	0	3	17	0	8	3	11	28
		Juvenile Male	15	7	0	0	22	0	4	3	7	29
		Total	132	21	1	3	157	135	388	369	892	1,049
	DNR - 5 - Cabell	Adult Female	0	0	0	0	0	0	0	1	1	1
		Total	0	0	0	0	0	0	0	1	1	1
	Huntington PD .		0	0	0	0	0	0	3	2	5	5
		Adult Female	572	55	2	7	636	262	966	546	1,774	2,410
		Adult Male	416	2	1	3	422	403	1,002	618	2,023	2,445
		Juvenile Female	58	25	0	4	87	1	14	5	20	107
		Juvenile Male	63	6	0	2	71	3	24	6	33	104
		Total	1,109	88	3	16	1,216	669	2,009	1,177	3,855	5,071
	Huntington SP	Adult Female	124	5	0	0	129	21	87	109	217	346
		Adult Male	66	4	1	0	71	51	111	117	279	350
		Juvenile Female	4	2	0	1	7	1	1	0	2	9
	Juvenile	Juvenile Male	14	1	0	2	17	0	2	3	5	22
		Total	208	12	1	3	224	73	201	229	503	727
	Marshall Univ Police	Adult Female	23	0	0	0	23	1	31	7	39	62
		Adult Male	10	1	0	0	11	14	47	19	80	91

			Crimes Ag Persons									Total
			Assault Offenses	Forcible Sex Offenses	Murder	Other Crimes Against Persons	Total	Burglary/ B&E	Larceny	Other Crimes Against Property	Total	
<u>Cabell</u> <u>County</u>	Marshall Univ Police	Juvenile Female	0	0	0	0	0	0	2	0	2	2
County	Offiv Police	Total	33	1	0	0	34	15	80	26	121	155
	Milton PD	Adult Female	14	0	0	0	14	5	12	4	21	35
		Adult Male	7	0	0	0	7	5	9	2	16	23
		Juvenile Female	1	0	0	0	1	0	0	0	0	1
		Juvenile Male	0	0	0	0	0	0	1	0	1	1
		Total	22	0	0	0	22	10	22	6	38	60
	Total		1,564	122	5	22	1,713	914	2,794	1,870	5,578	7,291
<u>Calhoun</u> <u>County</u>	Grantsville SP	Adult Female	9	0	0	0	9	3	8	11	22	31
<u>oounty</u>		Adult Male	7	0	0	0	7	14	27	26	67	74
		Total	16	0	0	0	16	17	35	37	89	105
	Total		16	0	0	0	16	17	35	37	89	105
Clay County	Clay SP	Adult Female	30	0	1	0	31	9	21	17	47	78
County		Adult Male	21	0	0	0	21	21	28	26	75	96
		Juvenile Female	2	1	0	0	3	0	0	0	0	3
		Juvenile Male	3	1	0	0	4	1	0	0	1	5
		Total	56	2	1	0	59	31	49	43	123	182
	Total		56	2	1	0	59	31	49	43	123	182
<u>Doddridge</u> County	West Union PD	Adult Female	7	0	0	0	7	1	1	1	3	10
300	. 5	Adult Male	2	0	0	0	2	0	2	1	3	5

			Crimes Ag Persons	gainst				Crimes Ag Property	gainst			Total
			Assault Offenses	Forcible Sex Offenses	Murder	Other Crimes Against Persons	Total	Burglary/ B&E	Larceny	Other Crimes Against Property	Total	
<u>Doddridge</u> <u>County</u>	West Union PD	Juvenile Female	1	0	0	0	1	0	0	0	0	1
County		Juvenile Male	1	0	0	0	1	0	0	0	0	1
		Total	11	0	0	0	11	1	3	2	6	17
	West Union SP	Adult Female	14	0	0	0	14	1	9	2	12	26
	Gi	Adult Male	8	0	0	1	9	4	6	8	18	27
		Juvenile Female	1	0	0	1	2	0	0	0	0	2
		Total	23	0	0	2	25	5	15	10	30	55
	Total		34	0	0	2	36	6	18	12	36	72
<u>Fayette</u> <u>County</u>	Ansted PD	Adult Female	2	0	0	0	2	1	0	2	3	5
		Adult Male	0	0	0	0	0	0	1	1	2	2
		Total	2	0	0	0	2	1	1	3	5	7
	Fayette Co SO	Adult Female	124	1	0	1	126	50	70	81	201	327
		Adult Male	71	0	0	0	71	53	73	77	203	274
		Juvenile Female	15	7	0	1	23	0	1	4	5	28
		Juvenile Male	19	5	0	1	25	1	0	5	6	31
		Total	229	13	0	3	245	104	144	167	415	660
	Fayetteville PD	Adult Female	1	0	0	0	1	0	2	2	4	5
		Adult Male	0	0	0	0	0	0	5	4	9	9
		Juvenile Female	0	0	0	0	0	0	2	0	2	2
		Total	1	0	0	0	1	0	9	6	15	16

			Crimes Against Persons  Assoult Forsible Murder Other Total					Crimes Against Property				Total
			Assault Offenses	Forcible Sex Offenses	Murder	Other Crimes Against Persons	Total	Burglary/ B&E	Larceny	Other Crimes Against Property	Total	
Fayette County	Gauley Bridge PD	Adult Female	2	0	0	0	2	1	0	1	2	4
County	Bridge 1 D	Adult Male	1	0	0	0	1	0	1	1	2	3
		Juvenile Female	1	0	0	0	1	0	0	0	0	1
		Total	4	0	0	0	4	1	1	2	4	8
	Gauley Bridge SP	Adult Female	12	0	0	0	12	3	12	5	20	32
	Bridge of	Adult Male	7	0	1	0	8	4	14	6	24	32
		Juvenile Female	1	0	0	0	1	0	0	0	0	1
		Juvenile Male	1	0	0	0	1	0	0	0	0	1
		Total	21	0	1	0	22	7	26	11	44	66
	Montgomer y PD	Adult Female	15	0	0	0	15	1	14	18	33	48
	,	Adult Male	2	0	0	0	2	7	19	14	40	42
		Juvenile Male	4	0	0	0	4	0	0	1	1	5
		Total	21	0	0	0	21	8	33	33	74	95
	Oak Hill SP	Adult Female	22	0	0	0	22	8	20	20	48	70
		Adult Male	8	0	0	0	8	15	48	26	89	97
		Juvenile Female	1	1	0	0	2	0	0	2	2	4
		Juvenile Male	2	1	0	0	3	1	1	3	5	8
		Total	33	2	0	0	35	24	69	51	144	179
	Smithers PD	Adult Female	13	0	0	0	13	0	7	4	11	24
		Adult Male	6	0	0	0	6	1	7	16	24	30

			Crimes Ag Persons	gainst				Crimes Ag Property	gainst			Total
			Assault Offenses	Forcible Sex Offenses	Murder	Other Crimes Against Persons	Total	Burglary/ B&E	Larceny	Other Crimes Against Property	Total	
<u>Fayette</u>	Smithers	Juvenile Female	0	1	0	0	1	0	0	0	0	1
County	PD	Juvenile Male	1	0	0	0	1	0	0	0	0	1
		Total	20	1	0	0	21	1	14	20	35	56
	Turnpike - Fayette	Adult Male	0	0	0	0	0	0	0	1	1	1
	rayelle	Total	0	0	0	0	0	0	0	1	1	1
	WVU Tech-Securi ty	Adult Female	1	0	0	0	1	0	0	0	0	1
		Adult Male	4	0	0	0	4	0	11	0	11	15
		Juvenile Male	1	0	0	0	1	0	0	0	0	1
		Total	6	0	0	0	6	0	11	0	11	17
	Total		337	16	1	3	357	146	308	294	748	1,105
Gilmer County	Gilmer Co SO	Adult Female	9	1	0	0	10	10	9	8	27	37
<u>oounty</u>		Adult Male	5	0	0	0	5	10	12	22	44	49
		Juvenile Female	2	0	0	0	2	0	0	1	1	3
		Juvenile Male	1	0	0	0	1	0	0	0	0	1
		Total	17	1	0	0	18	20	21	31	72	90
	Glenville PD	Adult Female	2	0	0	0	2	1	7	1	9	11
		Adult Male	1	0	0	0	1	5	3	0	8	9
		Juvenile Female	2	0	0	0	2	0	0	1	1	3
		Total	5	0	0	0	5	6	10	2	18	23
	Glenville SP	Adult Female	7	0	0	0	7	2	6	8	16	23

			Crimes Ag Persons	gainst				Crimes Ag Property	gainst			Total
			Assault Offenses	Forcible Sex Offenses	Murder	Other Crimes Against Persons	Total	Burglary/ B&E	Larceny	Other Crimes Against Property	Total	
Gilmer County	Glenville SP	Adult Male	3	0	0	0	3	3	10	1	14	17
County		Juvenile Female	0	1	0	0	1	0	0	0	0	1
		Juvenile Male	1	1	0	0	2	0	0	0	0	2
		Total	11	2	0	0	13	5	16	9	30	43
	Glenville State	Adult Female	1	0	0	0	1	2	0	0	2	3
	College	Adult Male	2	0	0	0	2	4	1	0	5	7
		Total	3	0	0	0	3	6	1	0	7	10
	Total		36	3	0	0	39	37	48	42	127	166
Grant County	FIRE MARSHAL -	Adult Male	0	0	0	0	0	0	0	1	1	1
<u> </u>	GRANT	Total	0	0	0	0	0	0	0	1	1	1
	Grant Co SO	Adult Female	13	0	0	0	13	3	7	6	16	29
		Adult Male	10	0	0	0	10	8	9	12	29	39
		Juvenile Female	2	1	0	1	4	0	0	0	0	4
		Juvenile Male	2	0	0	0	2	0	0	0	0	2
		Total	27	1	0	1	29	11	16	18	45	74
	Petersburg SP	Adult Female	13	2	0	0	15	5	5	11	21	36
		Adult Male	15	0	0	0	15	6	13	6	25	40
		Juvenile Female	0	0	0	1	1	0	0	0	0	1
		Juvenile Male	0	1	0	0	1	0	0	0	0	1
		Total	28	3	0	1	32	11	18	17	46	78

			Crimes Ag Persons	ainst				Crimes Ag Property	gainst			Total
			Assault Offenses	Forcible Sex Offenses	Murder	Other Crimes Against Persons	Total	Burglary/ B&E	Larceny	Other Crimes Against Property	Total	
Grant	Total		55	4	0	2	61	22	34	36	92	153
Greenbrier County	DNR - 4 - Greenbrier	Adult Female	0	0	0	0	0	1	0	0	1	1
County	Greenbrier	Total	0	0	0	0	0	1	0	0	1	1
	Greenbrier Co SO	Adult Female	22	1	0	1	24	6	12	7	25	49
	0000	Adult Male	16	0	0	0	16	5	18	10	33	49
		Juvenile Female	2	0	0	0	2	0	0	0	0	2
		Juvenile Male	1	0	0	0	1	0	1	1	2	3
		Total	41	1	0	1	43	11	31	18	60	103
	Lewisburg PD	Adult Female	10	0	0	0	10	0	5	7	12	22
		Adult Male	9	0	0	0	9	1	9	7	17	26
		Juvenile Female	1	1	0	0	2	0	0	0	0	2
		Total	20	1	0	0	21	1	14	14	29	50
	Lewisburg SP	Adult Female	16	1	0	0	17	5	21	20	46	63
		Adult Male	14	0	0	0	14	20	40	21	81	95
		Juvenile Female	0	3	0	2	5	0	2	1	3	8
		Juvenile Male	0	0	0	1	1	0	2	0	2	3
		Total	30	4	0	3	37	25	65	42	132	169
	Rainelle PD	Adult Female	0	0	0	0	0	1	1	4	6	6
		Adult Male	2	0	0	0	2	0	0	2	2	4
		Juvenile Female	0	1	0	0	1	0	0	0	0	1

Persons Property							Crimes Ag Property	jainst			Total	
			Assault Offenses	Forcible Sex Offenses	Murder	Other Crimes Against Persons	Total	Burglary/ B&E	Larceny	Other Crimes Against Property	Total	
Greenbrier County	Rainelle PD	Total	2	1	0	0	3	1	1	6	8	11
<u> </u>	Rainelle SP	Adult Female	10	0	0	0	10	2	14	13	29	39
		Adult Male	7	0	0	0	7	4	15	10	29	36
		Juvenile Female	3	0	0	0	3	0	0	0	0	3
		Total	20	0	0	0	20	6	29	23	58	78
	Ronceverte PD	Adult Female	0	0	0	0	0	0	3	8	11	11
		Adult Male	2	0	0	0	2	1	5	2	8	10
		Juvenile Female	0	1	0	0	1	0	0	0	0	1
		Juvenile Male	0	0	0	0	0	0	1	0	1	1
		Total	2	1	0	0	3	1	9	10	20	23
	White Sulphur	Adult Female	5	0	0	0	5	1	0	0	1	6
	Springs PD	Adult Male	9	0	0	0	9	0	1	1	2	11
		Total	14	0	0	0	14	1	1	1	3	17
	Total			8	0	4	141	47	150	114	311	452
<u>Hampshire</u> <u>County</u>	Capon Bridge PD	Adult Female	2	0	0	0	2	0	0	0	0	2
<u>ocumy</u>	2	Adult Male	1	0	0	0	1	0	0	2	2	3
		Total	3	0	0	0	3	0	0	2	2	5
	DNR - 2 - Hampshire	Adult Male	1	0	0	0	1	0	0	0	0	1
		Total	1	0	0	0	1	0	0	0	0	1
	Hampshire	Adult Female	25	0	0	0	25	7	11	10	28	53

			Crimes Ag Persons	ainst				Crimes Ag Property		Total		
			Assault Offenses	Forcible Sex Offenses	Murder	Other Crimes Against Persons	Total	Burglary/ B&E	Larceny	Other Crimes Against Property	Total	
<u>Hampshire</u>	Hampshire Co SO	Adult Male	16	0	0	0	16	14	9	33	56	72
County	00 50	Juvenile Female	6	1	1	0	8	1	2	1	4	12
		Juvenile Male	5	0	0	0	5	0	1	1	2	7
		Total	52	1	1	0	54	22	23	45	90	144
	Romney PD	Adult Female	5	0	0	0	5	0	4	7	11	16
		Adult Male	3	0	0	0	3	0	4	4	8	11
		Juvenile Female	2	0	0	0	2	0	0	0	0	2
		Juvenile Male	2	1	0	0	3	0	0	0	0	3
		Total	12	1	0	0	13	0	8	11	19	32
	Romney SP	Adult Female	104	3	0	0	107	24	40	48	112	219
		Adult Male	82	0	0	0	82	32	59	69	160	242
		Juvenile Female	9	10	1	1	21	0	0	1	1	22
		Juvenile Male	16	0	0	1	17	0	0	0	0	17
		Total	211	13	1	2	227	56	99	118	273	500
	Total		279	15	2	2	298	78	130	176	384	682
Hancock County	Chester PD	Adult Female	10	0	0	0	10	3	19	11	33	43
<u>ocumy</u>		Adult Male	14	0	0	0	14	4	21	9	34	48
		Juvenile Female	7	3	0	0	10	0	1	0	1	11
		Juvenile Male	4	0	0	0	4	0	0	0	0	4
		Total	35	3	0	0	38	7	41	20	68	106

			Crimes Against Persons  Crimes Against Property									Total
			Assault Offenses	Forcible Sex Offenses	Murder	Other Crimes Against Persons	Total	Burglary/ B&E	Larceny	Other Crimes Against Property	Total	
Hancock County	Hancock Co SO	Adult Female	22	0	0	0	22	0	7	6	13	35
County	30	Adult Male	6	0	0	0	6	0	7	6	13	19
		Juvenile Female	1	0	0	0	1	0	0	0	0	1
		Juvenile Male	1	0	0	0	1	0	0	0	0	1
		Total	30	0	0	0	30	0	14	12	26	56
	New Cumberland	Adult Female	9	1	0	0	10	1	1	0	2	12
	PD -	Adult Male	5	0	0	0	5	0	2	4	6	11
		Juvenile Female	2	0	0	0	2	0	0	0	0	2
	Juvenile Male		3	0	0	0	3	0	0	0	0	3
		Total	19	1	0	0	20	1	3	4	8	28
	New Cumberland	Adult Female	5	0	0	0	5	2	2	5	9	14
	SP	Adult Male	7	0	0	0	7	0	0	10	10	17
		Juvenile Male	1	0	0	0	1	0	0	0	0	1
	Total  Weirton PD Adult Female  Adult Male		13	0	0	0	13	2	2	15	19	32
			62	0	0	0	62	12	50	60	122	184
			42	0	0	0	42	2	41	64	107	149
		Juvenile Female	14	0	0	0	14	0	1	1	2	16
	Juvenile Male		15	0	0	0	15	0	3	1	4	19
		Total	133	0	0	0	133	14	95	126	235	368
	Total		230	4	0	0	234	24	155	177	356	590

			Crimes Ag Persons	ainst				Crimes Ag Property	gainst			Total
			Assault Offenses	Forcible Sex Offenses	Murder	Other Crimes Against Persons	Total	Burglary/ B&E	Larceny	Other Crimes Against Property	Total	
Hardy County	DNR - 2 - Hardy	Adult Male	0	0	0	0	0	0	1	0	1	1
County	Tiardy	Total	0	0	0	0	0	0	1	0	1	1
	Hardy Co SO	Adult Female	10	0	0	0	10	1	2	3	6	16
		Adult Male	7	0	0	0	7	6	7	4	17	24
		Juvenile Male	2	0	0	0	2	0	0	0	0	2
		Total	19	0	0	0	19	7	9	7	23	42
	Moorefield PD	Adult Female	17	0	0	0	17	0	2	7	9	26
		Adult Male	13	0	0	0	13	4	7	13	24	37
		Juvenile Female	1	0	0	0	1	0	0	0	0	1
		Juvenile Male	4	0	0	0	4	0	1	0	1	5
		Total	35	0	0	0	35	4	10	20	34	69
	Moorefield SP		0	0	0	0	0	0	1	1	2	2
		Adult Female	31	2	0	1	34	10	21	11	42	76
		Adult Male	26	0	0	0	26	11	16	14	41	67
		Juvenile Female	5	7	0	0	12	0	0	0	0	12
		Juvenile Male	7	1	0	0	8	0	0	0	0	8
		Total	69	10	0	1	80	21	38	26	85	165
	Wardensvill e PD	Adult Female	1	0	0	0	1	0	1	2	3	4
6		Adult Male	4	0	0	0	4	0	0	2	2	6
		Juvenile Male	0	0	0	0	0	0	0	1	1	1

			Crimes Ag Persons	ainst				Crimes Ag Property	jainst			Total
			Assault Offenses	Forcible Sex Offenses	Murder	Other Crimes Against Persons	Total	Burglary/ B&E	Larceny	Other Crimes Against Property	Total	
Hardy County	Wardensvill	Total	5	0	0	0	5	0	1	5	6	11
<u>oounty</u>	Total		128	10	0	1	139	32	59	58	149	288
Harrison County	Bridgeport PD	Adult Female	45	0	0	0	45	12	47	35	94	139
<u>oounty</u>		Adult Male	25	0	1	1	27	12	34	36	82	109
		Juvenile Female	6	1	0	1	8	1	0	0	1	9
		Juvenile Male	2	0	0	0	2	0	1	0	1	3
		Total	78	1	1	2	82	25	82	71	178	260
	Bridgeport SP	Adult Female	45	1	0	0	46	6	48	53	107	153
		Adult Male	36	0	2	0	38	13	91	41	145	183
		Juvenile Female	7	7	0	1	15	0	0	0	0	15
		Juvenile Male	9	0	0	0	9	0	3	0	3	12
		Total	97	8	2	1	108	19	142	94	255	363
	Clarksburg PD	Adult Female	265	8	0	0	273	46	235	221	502	775
		Adult Male	187	1	2	2	192	83	208	223	514	706
		Juvenile Female	44	16	0	2	62	1	9	3	13	75
		Juvenile Male	56	2	0	0	58	1	37	5	43	101
		Total	552	27	2	4	585	131	489	452	1,072	1,657
	Harrison Co SO	Adult Female	117	3	0	0	120	60	91	89	240	360
		Adult Male	101	1	0	0	102	50	126	85	261	363
		Juvenile Female	19	7	0	0	26	0	7	1	8	34

			Crimes Ag Persons	jainst				Crimes Ag Property	jainst			Total
			Assault Offenses	Forcible Sex Offenses	Murder	Other Crimes Against Persons	Total	Burglary/ B&E	Larceny	Other Crimes Against Property	Total	
Harrison County	Harrison Co SO	Juvenile Male	18	3	0	0	21	2	1	3	6	27
County		Total	255	14	0	0	269	112	225	178	515	784
	Nutter Fort PD	Adult Female	13	0	0	0	13	3	3	3	9	22
		Adult Male	7	0	0	0	7	5	5	6	16	23
		Juvenile Male	0	0	0	0	0	1	1	0	2	2
		Total	20	0	0	0	20	9	9	9	27	47
	Shinnston PD	Adult Female	11	1	0	0	12	0	1	0	1	13
		Adult Male	10	0	0	0	10	1	0	1	2	12
		Juvenile Female	3	1	0	0	4	0	0	0	0	4
		Juvenile Male	6	0	0	0	6	0	2	0	2	8
		Total	30	2	0	0	32	1	3	1	5	37
	Stonewood PD	Adult Female	8	0	0	0	8	7	12	0	19	27
		Adult Male	4	0	0	0	4	8	18	0	26	30
		Juvenile Female	1	0	0	0	1	0	0	0	0	1
		Juvenile Male	2	0	0	0	2	0	1	0	1	3
		Total	15	0	0	0	15	15	31	0	46	61
	tf Harrison Co Drug &	Adult Female	1	0	0	0	1	0	0	0	0	1
	Vio Crime	Adult Male	1	0	0	0	1	0	0	0	0	1
		Juvenile Female	1	0	0	0	1	0	0	0	0	1
		Total	3	0	0	0	3	0	0	0	0	3

			Crimes Ag Persons	gainst				Crimes Ag Property	gainst			Total
			Assault Offenses	Forcible Sex Offenses	Murder	Other Crimes Against Persons	Total	Burglary/ B&E	Larceny	Other Crimes Against Property	Total	
<u>Harrison</u>	Total		1,050	52	5	7	1,114	312	981	805	2,098	3,212
Jackson County	FIRE MARSHAL -	Adult Male	0	0	0	0	0	0	0	1	1	1
County	Jackson	Total	0	0	0	0	0	0	0	1	1	1
	Jackson Co SO		3	0	0	0	3	0	0	0	0	3
		Adult Female	60	0	0	0	60	9	6	9	24	84
		Adult Male	28	0	0	0	28	20	32	13	65	93
		Juvenile Female	8	0	0	0	8	0	0	0	0	8
		Juvenile Male	3	0	0	0	3	0	0	0	0	3
		Total	102	0	0	0	102	29	38	22	89	191
	Ravenswoo d PD	Adult Female	15	0	0	0	15	1	8	2	11	26
		Adult Male	10	0	0	0	10	1	11	5	17	27
		Juvenile Female	2	0	0	0	2	0	0	0	0	2
		Juvenile Male	0	0	0	0	0	0	1	0	1	1
		Total	27	0	0	0	27	2	20	7	29	56
	Ripley PD	Adult Female	20	2	0	0	22	3	29	27	59	81
		Adult Male	21	0	0	0	21	1	25	50	76	97
		Juvenile Female	3	2	0	0	5	0	0	0	0	5
		Juvenile Male	6	0	0	0	6	0	1	0	1	7
		Total	50	4	0	0	54	4	55	77	136	190
	Ripley SP	Adult Female	20	1	1	0	22	4	10	8	22	44

			Crimes Ag Persons	jainst				Crimes Ag Property	jainst			Total
			Assault Offenses	Forcible Sex Offenses	Murder	Other Crimes Against Persons	Total	Burglary/ B&E	Larceny	Other Crimes Against Property	Total	
Jackson County	Ripley SP	Adult Male	9	0	0	0	9	8	18	19	45	54
County		Juvenile Female	2	1	0	1	4	0	0	0	0	4
		Juvenile Male	1	1	0	0	2	0	0	0	0	2
		Total	32	3	1	1	37	12	28	27	67	104
	Total		211	7	1	1	220	47	141	134	322	542
<u>Jefferson</u> County	Charles Town PD	Adult Female	13	0	0	0	13	1	7	7	15	28
County	Town 1 B	Adult Male	8	0	0	0	8	0	5	8	13	21
		Juvenile Female	5	0	0	0	5	0	0	0	0	5
		Juvenile Male	5	0	0	0	5	0	0	0	0	5
		Total	31	0	0	0	31	1	12	15	28	59
	Harpers Ferry PD	Adult Female	3	0	0	0	3	0	0	1	1	4
	. 5,	Adult Male	1	0	0	0	1	1	2	0	3	4
		Total	4	0	0	0	4	1	2	1	4	8
	Jefferson Co SO	Adult Female	35	2	1	0	38	1	12	12	25	63
		Adult Male	22	0	0	0	22	3	10	13	26	48
		Juvenile Female	2	2	0	0	4	2	2	2	6	10
		Juvenile Male	10	0	0	0	10	0	0	0	0	10
		Total	69	4	1	0	74	6	24	27	57	131
ŀ	Kearneysvill e SP	Adult Female	70	0	0	1	71	33	55	82	170	241
		Adult Male	49	0	0	1	50	51	91	99	241	291

			Crimes Ag Persons	jainst				Crimes Ag Property	gainst			Total
			Assault Offenses	Forcible Sex Offenses	Murder	Other Crimes Against Persons	Total	Burglary/ B&E	Larceny	Other Crimes Against Property	Total	
<u>Jefferson</u>	Kearneysvill e SP	Juvenile Female	10	2	0	2	14	1	2	2	5	19
County	e SP	Juvenile Male	15	2	0	0	17	0	2	2	4	21
		Total	144	4	0	4	152	85	150	185	420	572
	Ranson PD	Adult Female	18	0	0	0	18	0	5	3	8	26
		Adult Male	6	0	0	0	6	0	3	2	5	11
		Juvenile Female	0	1	0	0	1	0	0	0	0	1
		Total	24	1	0	0	25	0	8	5	13	38
	Shepherd College	Adult Female	0	2	0	0	2	0	7	3	10	12
		Adult Male	2	0	0	0	2	0	6	5	11	13
		Juvenile Male	0	0	0	0	0	0	1	0	1	1
		Total	2	2	0	0	4	0	14	8	22	26
	Total		274	11	1	4	290	93	210	241	544	834
Kanawha County	BCI - SO Charleston	Adult Male	1	0	0	0	1	0	0	0	0	1
<u>Source</u>	Chanoston	Total	1	0	0	0	1	0	0	0	0	1
	Charleston PD		1	0	0	0	1	2	2	4	8	9
		Adult Female	1,221	38	2	11	1,272	377	1,280	796	2,453	3,725
		Adult Male	836	3	12	4	855	379	1,159	748	2,286	3,141
		Juvenile Female	180	23	0	14	217	5	31	20	56	273
		Juvenile Male	169	2	0	6	177	2	27	23	52	229
		Total	2,407	66	14	35	2,522	765	2,499	1,591	4,855	7,377

			Crimes Ag Persons	ainst				Crimes Ag Property	jainst			Total
			Assault Offenses	Forcible Sex Offenses	Murder	Other Crimes Against Persons	Total	Burglary/ B&E	Larceny	Other Crimes Against Property	Total	
Kanawha County	Chesapeak e PD	Adult Female	3	0	0	0	3	4	4	1	9	12
<u>oounty</u>		Adult Male	0	0	0	0	0	1	3	1	5	5
		Total	3	0	0	0	3	5	7	2	14	17
	Dunbar PD	Adult Female	96	1	0	0	97	32	93	67	192	289
		Adult Male	59	0	0	1	60	36	85	78	199	259
		Juvenile Female	8	0	0	0	8	0	0	0	0	8
		Juvenile Male	14	1	0	0	15	0	4	1	5	20
		Total	177	2	0	1	180	68	182	146	396	576
	FIRE MARSHAL -	Adult Female	0	0	0	0	0	0	0	1	1	1
	Kanawha	Adult Male	0	0	0	0	0	0	0	5	5	5
		Total	0	0	0	0	0	0	0	6	6	6
	Glasgow PD	Adult Female	1	0	0	0	1	1	3	1	5	6
		Adult Male	0	0	0	0	0	1	3	1	5	5
		Juvenile Male	0	0	0	0	0	0	1	0	1	1
		Total	1	0	0	0	1	2	7	2	11	12
	Kanawha Co Parks	Adult Female	0	0	0	0	0	0	4	0	4	4
		Adult Male	0	0	0	0	0	1	1	0	2	2
		Juvenile Female	1	0	0	0	1	0	0	0	0	1
		Total	1	0	0	0	1	1	5	0	6	7
	Kanawha		1	0	0	0	1	0	1	2	3	4

			Crimes Ag Persons	gainst				Crimes Ag Property	gainst			Total
			Assault Offenses	Forcible Sex Offenses	Murder	Other Crimes Against Persons	Total	Burglary/ B&E	Larceny	Other Crimes Against Property	Total	
Kanawha	Kanawha	Adult Female	674	16	1	8	699	223	382	360	965	1,664
County	Co SO	Adult Male	377	3	1	1	382	296	436	366	1,098	1,480
		Juvenile Female	45	16	1	5	67	2	6	7	15	82
		Juvenile Male	74	2	1	1	78	1	7	5	13	91
		Total	1,171	37	4	15	1,227	522	832	740	2,094	3,321
	Marmet PD	Adult Female	0	0	0	0	0	2	2	0	4	4
		Adult Male	0	0	0	0	0	1	1	0	2	2
		Total	0	0	0	0	0	3	3	0	6	6
	Nitro PD		0	0	0	0	0	0	2	1	3	3
		Adult Female	44	0	0	1	45	11	54	62	127	172
		Adult Male	36	0	0	0	36	17	60	34	111	147
		Juvenile Female	9	2	0	0	11	0	3	0	3	14
		Juvenile Male	6	0	0	0	6	0	0	1	1	7
		Total	95	2	0	1	98	28	119	98	245	343
	Protective Services-Ca	Adult Female	1	0	0	0	1	0	0	1	1	2
	pitol	Adult Male	1	0	0	0	1	1	2	2	5	6
		Total	2	0	0	0	2	1	2	3	6	8
	Quincy SP	Adult Female	64	3	0	0	67	29	88	66	183	250
		Adult Male	25	0	0	0	25	29	121	73	223	248
		Juvenile Female	3	1	0	0	4	1	0	0	1	5

			Crimes Ag Persons	ainst				Crimes Ag Property	gainst			Total
			Assault Offenses	Forcible Sex Offenses	Murder	Other Crimes Against Persons	Total	Burglary/ B&E	Larceny	Other Crimes Against Property	Total	
Kanawha County	Quincy SP	Juvenile Male	13	0	0	0	13	0	3	0	3	16
County		Total	105	4	0	0	109	59	212	139	410	519
	So Charleston		1	0	0	0	1	0	0	0	0	1
	SP	Adult Female	172	1	0	1	174	59	138	147	344	518
		Adult Male	100	0	0	0	100	104	169	141	414	514
		Juvenile Female	11	9	0	2	22	1	2	2	5	27
		Juvenile Male	17	2	0	1	20	0	3	5	8	28
		Total	301	12	0	4	317	164	312	295	771	1,088
	South Charleston		1	1	0	0	2	0	0	3	3	5
	PD	Adult Female	187	5	0	2	194	44	135	203	382	576
		Adult Male	91	1	0	1	93	67	160	206	433	526
		Juvenile Female	24	6	0	0	30	2	4	7	13	43
		Juvenile Male	13	1	0	0	14	1	4	5	10	24
		Total	316	14	0	3	333	114	303	424	841	1,174
	St Albans PD		0	0	0	0	0	1	1	0	2	2
		Adult Female	48	5	0	0	53	24	76	26	126	179
		Adult Male	21	0	0	0	21	33	66	22	121	142
		Juvenile Female	9	3	0	1	13	0	3	0	3	16
		Juvenile Male	7	0	0	0	7	0	3	0	3	10
		Total	85	8	0	1	94	58	149	48	255	349

			Crimes Ag Persons	gainst				Crimes Ag Property	gainst			Total
			Assault Offenses	Forcible Sex Offenses	Murder	Other Crimes Against Persons	Total	Burglary/ B&E	Larceny	Other Crimes Against Property	Total	
Kanawha	Turnpike -	Adult Female	2	0	0	0	2	0	0	0	0	2
County	Kanawha	Adult Male	0	0	0	0	0	0	0	2	2	2
		Total	2	0	0	0	2	0	0	2	2	4
	WVSC Security	Adult Female	13	1	0	0	14	0	9	5	14	28
	Security	Adult Male	8	0	0	0	8	5	10	9	24	32
		Juvenile Male	1	0	0	0	1	0	0	0	0	1
		Total	22	1	0	0	23	5	19	14	38	61
	Total		4,689	146	18	60	4,913	1,795	4,651	3,510	9,956	14,869
<u>Lewis</u> <u>County</u>	Lewis Co SO	Adult Female	19	0	0	0	19	1	4	2	7	26
<u>Journy</u>		Adult Male	8	0	0	1	9	1	4	6	11	20
		Juvenile Female	2	1	0	0	3	0	0	0	0	3
		Juvenile Male	3	0	0	0	3	0	0	1	1	4
		Total	32	1	0	1	34	2	8	9	19	53
	Weston PD	Adult Female	14	0	0	0	14	0	1	2	3	17
		Adult Male	6	0	0	0	6	0	1	2	3	9
		Total	20	0	0	0	20	0	2	4	6	26
	Weston SP	Adult Female	20	1	0	0	21	4	22	26	52	73
		Adult Male	6	0	1	0	7	6	26	33	65	72
		Juvenile Female	3	8	0	0	11	17	1	0	18	29
		Juvenile Male	5	0	0	0	5	0	0	0	0	5

			Crimes Ag Persons	ainst				Crimes Aç Property	gainst			Total
			Assault Offenses	Forcible Sex Offenses	Murder	Other Crimes Against Persons	Total	Burglary/ B&E	Larceny	Other Crimes Against Property	Total	
Lewis County	Weston SP	Total	34	9	1	0	44	27	49	59	135	179
County	Total		86	10	1	1	98	29	59	72	160	258
<u>Lincoln</u> <u>County</u>	Hamlin SP	Adult Female	203	1	0	0	204	46	95	77	218	422
County		Adult Male	137	0	0	0	137	89	143	94	326	463
		Juvenile Female	24	6	0	3	33	0	2	1	3	36
		Juvenile Male	26	1	0	1	28	1	2	0	3	31
		Total	390	8	0	4	402	136	242	172	550	952
	Total		390	8	0	4	402	136	242	172	550	952
<u>Logan</u> County	Chapmanvil le PD	Adult Female	9	0	0	0	9	3	13	11	27	36
		Adult Male	12	0	0	0	12	3	19	7	29	41
		Juvenile Female	1	0	0	0	1	0	0	0	0	1
		Juvenile Male	2	0	0	0	2	1	2	0	3	5
		Total	24	0	0	0	24	7	34	18	59	83
	FIRE MARSHAL -	Adult Male	0	0	0	0	0	0	0	1	1	1
	Logan	Total	0	0	0	0	0	0	0	1	1	1
	Logan Co SO	Adult Female	25	0	0	0	25	0	4	6	10	35
		Adult Male	14	0	0	0	14	4	9	8	21	35
		Juvenile Female	1	0	0	0	1	0	0	0	0	1
		Total	40	0	0	0	40	4	13	14	31	71
	Logan PD	Adult Female	23	1	0	0	24	7	27	20	54	78

			Crimes Ag Persons	ainst				Crimes Ag Property	gainst			Total
			Assault Offenses	Forcible Sex Offenses	Murder	Other Crimes Against Persons	Total	Burglary/ B&E	Larceny	Other Crimes Against Property	Total	
Logan County	Logan PD	Adult Male	18	0	0	0	18	5	25	17	47	65
County		Juvenile Female	5	0	0	0	5	0	1	0	1	6
		Juvenile Male	1	0	0	0	1	0	0	1	1	2
		Total	47	1	0	0	48	12	53	38	103	151
	Logan SP	Adult Female	300	7	0	2	309	90	289	186	565	874
		Adult Male	192	0	0	0	192	89	305	197	591	783
		Juvenile Female	23	7	0	4	34	2	3	2	7	41
		Juvenile Male	26	10	0	4	40	0	3	4	7	47
		Total	541	24	0	10	575	181	600	389	1,170	1,745
	Man PD	Adult Female	1	0	0	0	1	0	0	0	0	1
		Adult Male	5	0	0	0	5	1	0	1	2	7
		Juvenile Male	1	0	0	0	1	0	0	0	0	1
		Total	7	0	0	0	7	1	0	1	2	9
	West Logan	Adult Male	0	0	0	0	0	0	4	0	4	4
		Total	0	0	0	0	0	0	4	0	4	4
	Total		659	25	0	10	694	205	704	461	1,370	2,064
Marion County	Fairmont Campus		0	0	0	0	0	0	0	1	1	1
	Police	Adult Female	9	0	0	0	9	4	9	15	28	37
		Adult Male	9	0	0	0	9	7	9	15	31	40
		Juvenile Female	0	0	0	0	0	0	1	0	1	1

			Crimes Ag Persons	ainst				Crimes Ag Property	jainst			Total
			Assault Offenses	Forcible Sex Offenses	Murder	Other Crimes Against Persons	Total	Burglary/ B&E	Larceny	Other Crimes Against Property	Total	
<u>Marion</u>	Fairmont	Juvenile Male	1	0	0	0	1	0	0	0	0	1
County	Campus Police	Total	19	0	0	0	19	11	19	31	61	80
	Fairmont PD		1	0	0	0	1	1	2	2	5	6
		Adult Female	122	8	0	0	130	41	117	116	274	404
		Adult Male	119	0	0	0	119	42	105	126	273	392
		Juvenile Female	16	5	0	4	25	0	5	2	7	32
		Juvenile Male	13	1	0	1	15	0	4	3	7	22
		Total	271	14	0	5	290	84	233	249	566	856
	Fairmont SP	Adult Female	33	2	0	0	35	5	24	46	75	110
		Adult Male	13	0	0	1	14	7	48	44	99	113
		Juvenile Female	1	0	0	0	1	0	0	0	0	1
		Juvenile Male	2	1	0	0	3	0	2	0	2	5
		Total	49	3	0	1	53	12	74	90	176	229
	Mannington PD	Adult Female	4	0	0	0	4	0	0	0	0	4
		Adult Male	3	0	0	0	3	0	0	1	1	4
		Juvenile Female	1	0	0	0	1	0	0	0	0	1
		Juvenile Male	0	0	0	1	1	0	0	0	0	1
		Total	8	0	0	1	9	0	0	1	1	10
	Marion Co SO		0	0	0	0	0	0	2	4	6	6
		Adult Female	80	1	0	0	81	23	62	63	148	229

			Crimes Ag Persons	ainst				Crimes Ag Property	jainst			Total
			Assault Offenses	Forcible Sex Offenses	Murder	Other Crimes Against Persons	Total	Burglary/ B&E	Larceny	Other Crimes Against Property	Total	
Marion County	Marion Co SO	Adult Male	32	0	0	0	32	21	83	76	180	212
County	30	Juvenile Female	3	2	0	0	5	0	0	0	0	5
		Juvenile Male	11	0	0	0	11	0	0	1	1	12
		Total	126	3	0	0	129	44	147	144	335	464
	Monongah PD	Adult Female	4	0	0	0	4	0	2	2	4	8
		Adult Male	2	0	0	0	2	0	5	3	8	10
		Juvenile Male	1	0	0	0	1	0	0	0	0	1
		Total	7	0	0	0	7	0	7	5	12	19
	Rivesville PD	Adult Female	1	0	0	0	1	1	0	2	3	4
		Adult Male	0	0	0	0	0	1	0	0	1	1
		Total	1	0	0	0	1	2	0	2	4	5
	Total		481	20	0	7	508	153	480	522	1,155	1,663
Marshall County	Benwood PD	Adult Female	3	0	0	0	3	0	0	0	0	3
		Adult Male	2	0	0	0	2	0	1	0	1	3
		Juvenile Female	2	0	0	0	2	0	0	0	0	2
		Total	7	0	0	0	7	0	1	0	1	8
	Cameron PD	Adult Female	7	0	0	0	7	0	3	4	7	14
		Adult Male	9	0	0	0	9	0	7	2	9	18
		Juvenile Male	0	0	0	0	0	0	1	0	1	1
		Total	16	0	0	0	16	0	11	6	17	33

			Crimes Ag Persons	jainst				Crimes Ag Property	gainst			Total
			Assault Offenses	Forcible Sex Offenses	Murder	Other Crimes Against Persons	Total	Burglary/ B&E	Larceny	Other Crimes Against Property	Total	
Marshall County	DNR - 1 - Marshall	Adult Male	0	0	0	0	0	0	0	1	1	1
County	Marshall	Total	0	0	0	0	0	0	0	1	1	1
	Glen Dale PD	Adult Female	3	0	0	0	3	0	6	2	8	11
		Adult Male	3	0	0	0	3	0	5	3	8	11
		Juvenile Female	1	0	0	0	1	0	1	0	1	2
		Juvenile Male	1	0	0	0	1	0	0	0	0	1
-		Total	8	0	0	0	8	0	12	5	17	25
	Marshall Co SO	Adult Female	136	1	0	1	138	20	32	69	121	259
		Adult Male	86	0	0	1	87	24	47	84	155	242
		Juvenile Female	26	6	0	1	33	0	4	7	11	44
		Juvenile Male	14	0	0	0	14	0	2	1	3	17
		Total	262	7	0	3	272	44	85	161	290	562
	Mc Mechen PD	Adult Female	1	0	0	0	1	0	0	0	0	1
		Juvenile Female	1	0	0	0	1	0	0	0	0	1
		Juvenile Male	1	0	0	0	1	0	0	0	0	1
		Total	3	0	0	0	3	0	0	0	0	3
	Moundsville PD	Adult Female	50	1	0	1	52	18	57	41	116	168
		Adult Male	42	0	0	0	42	21	47	44	112	154
		Juvenile Female	8	4	0	0	12	0	1	0	1	13
		Juvenile Male	8	1	0	0	9	0	2	0	2	11

			Crimes Ag Persons	ainst				Crimes Ag Property	gainst			Total
			Assault Offenses	Forcible Sex Offenses	Murder	Other Crimes Against Persons	Total	Burglary/ B&E	Larceny	Other Crimes Against Property	Total	
Marshall County	Moundsville	Total	108	6	0	1	115	39	107	85	231	346
County	Moundsville SP	Adult Female	9	0	0	0	9	0	4	5	9	18
	JF	Adult Male	14	1	0	0	15	0	7	16	23	38
		Juvenile Female	1	2	0	0	3	0	0	0	0	3
		Juvenile Male	1	0	0	0	1	0	0	0	0	1
		Total	25	3	0	0	28	0	11	21	32	60
	Total	1	429	16	0	4	449	83	227	279	589	1,038
Mason County	Mason Co SO	Adult Female	68	1	0	0	69	13	12	46	71	140
<u>oounty</u>		Adult Male	37	0	0	1	38	18	30	51	99	137
		Juvenile Female	10	3	0	0	13	0	0	0	0	13
		Juvenile Male	13	1	0	0	14	0	0	1	1	15
		Total	128	5	0	1	134	31	42	98	171	305
	Mason PD	Adult Female	3	0	0	0	3	0	4	2	6	9
		Adult Male	1	0	0	0	1	1	0	2	3	4
		Juvenile Female	0	1	0	0	1	0	0	0	0	1
		Juvenile Male	1	0	0	0	1	0	0	0	0	1
		Total	5	1	0	0	6	1	4	4	9	15
	Point Pleasant	Adult Female	42	0	0	0	42	20	77	58	155	197
	PD	Adult Male	44	0	0	0	44	15	54	46	115	159
		Juvenile Female	7	2	0	1	10	0	4	0	4	14

			Crimes Ag Persons	gainst				Crimes Ag Property	gainst			Total
			Assault Offenses	Forcible Sex Offenses	Murder	Other Crimes Against Persons	Total	Burglary/ B&E	Larceny	Other Crimes Against Property	Total	
Mason	Point	Juvenile Male	10	0	0	0	10	0	6	0	6	16
County	Pleasant PD	Total	103	2	0	1	106	35	141	104	280	386
	Point Pleasant	Adult Female	9	0	0	0	9	7	19	6	32	41
	SP	Adult Male	12	0	0	0	12	10	27	11	48	60
		Juvenile Female	1	1	0	1	3	0	0	0	0	3
		Juvenile Male	1	0	0	0	1	0	0	1	1	2
		Total	23	1	0	1	25	17	46	18	81	106
	Total		259	9	0	3	271	84	233	224	541	812
McDowell County	Bradshaw PD	Adult Female	0	0	0	0	0	0	0	1	1	1
		Adult Male	1	0	0	0	1	0	1	0	1	2
		Total	1	0	0	0	1	0	1	1	2	3
	FIRE MARSHAL -	Adult Male	0	0	0	0	0	0	0	2	2	2
	McDOWEL	Total	0	0	0	0	0	0	0	2	2	2
	Keystone PD	Adult Male	1	0	0	0	1	0	0	0	0	1
		Total	1	0	0	0	1	0	0	0	0	1
	Mc Dowell Co SO	Adult Female	46	2	0	1	49	11	39	22	72	121
		Adult Male	46	0	1	0	47	23	39	24	86	133
		Juvenile Female	7	2	0	1	10	0	0	0	0	10
		Juvenile Male	4	0	0	0	4	0	0	1	1	5
		Total	103	4	1	2	110	34	78	47	159	269

			Crimes Ag Persons	gainst				Crimes Ag Property	ainst			Total
			Assault Offenses	Forcible Sex Offenses	Murder	Other Crimes Against Persons	Total	Burglary/ B&E	Larceny	Other Crimes Against Property	Total	
<u>McDowell</u>	Welch PD	Adult Female	59	0	0	0	59	8	23	15	46	105
County		Adult Male	67	0	0	0	67	12	30	25	67	134
		Juvenile Female	2	0	0	0	2	0	0	0	0	2
		Juvenile Male	3	0	0	0	3	0	2	0	2	5
		Total	131	0	0	0	131	20	55	40	115	246
	Welch SP	Adult Female	13	1	0	0	14	4	6	4	14	28
		Adult Male	4	0	0	0	4	5	7	3	15	19
		Total	17	1	0	0	18	9	13	7	29	47
	Total		253	5	1	2	261	63	147	97	307	568
Mercer County	Athens PD	Adult Male	0	0	0	0	0	0	0	1	1	1
		Total	0	0	0	0	0	0	0	1	1	1
	Bluefield PD		0	0	0	0	0	1	0	0	1	1
		Adult Female	103	5	0	1	109	49	109	93	251	360
		Adult Male	53	0	0	0	53	42	99	76	217	270
		Juvenile Female	9	1	0	1	11	0	1	1	2	13
		Juvenile Male	17	0	0	0	17	0	0	1	1	18
		Total	182	6	0	2	190	92	209	171	472	662
	Concord College	Adult Female	1	0	0	0	1	0	8	0	8	9
	Security	Adult Male	2	0	0	0	2	1	9	3	13	15
		Juvenile Female	0	0	0	0	0	0	1	0	1	1

			Crimes Ag Persons	jainst				Crimes Ag Property	gainst			Total
			Assault Offenses	Forcible Sex Offenses	Murder	Other Crimes Against Persons	Total	Burglary/ B&E	Larceny	Other Crimes Against Property	Total	
Mercer County	Concord College	Juvenile Male	0	0	0	0	0	1	1	0	2	2
Gounty	Security	Total	3	0	0	0	3	2	19	3	24	27
	FIRE MARSHAL -	Adult Male	0	0	0	0	0	0	0	3	3	3
	MERCER	Total	0	0	0	0	0	0	0	3	3	3
	Matoaka PD	Adult Female	1	0	0	0	1	0	0	0	0	1
		Adult Male	3	0	0	0	3	0	1	1	2	5
_		Total	4	0	0	0	4	0	1	1	2	6
	Mercer Co SO		0	0	0	0	0	0	1	0	1	1
		Adult Female	323	7	0	1	331	106	170	169	445	776
		Adult Male	179	0	1	2	182	102	187	151	440	622
		Juvenile Female	25	18	0	1	44	0	4	2	6	50
		Juvenile Male	30	7	0	0	37	1	3	4	8	45
		Total	557	32	1	4	594	209	365	326	900	1,494
	Princeton PD		1	0	0	0	1	0	4	2	6	7
		Adult Female	140	4	0	0	144	26	101	79	206	350
		Adult Male	109	0	1	0	110	30	98	111	239	349
		Juvenile Female	25	4	0	0	29	1	2	1	4	33
		Juvenile Male	14	0	0	0	14	0	1	2	3	17
		Total	289	8	1	0	298	57	206	195	458	756
	Princeton	Adult Female	116	3	0	0	119	38	121	82	241	360

			Crimes Ag Persons	gainst				Crimes Ag Property	gainst			Total
			Assault Offenses	Forcible Sex Offenses	Murder	Other Crimes Against Persons	Total	Burglary/ B&E	Larceny	Other Crimes Against Property	Total	
<u>Mercer</u>	Princeton SP	Adult Male	71	0	2	1	74	64	137	79	280	354
County	58	Juvenile Female	14	5	0	1	20	0	1	3	4	24
		Juvenile Male	12	0	0	2	14	1	4	1	6	20
		Total	213	8	2	4	227	103	263	165	531	758
	Turnpike - Mercer	Adult Female	1	0	0	0	1	0	0	3	3	4
	Wicheci	Adult Male	1	0	0	0	1	0	0	7	7	8
		Total	2	0	0	0	2	0	0	10	10	12
	Total		1,250	54	4	10	1,318	463	1,063	875	2,401	3,719
Mineral County	FIRE MARSHAL -	Adult Female	0	0	0	0	0	0	0	1	1	1
<u>oounty</u>	MINERAL	Total	0	0	0	0	0	0	0	1	1	1
	Keyser PD	Adult Female	52	2	0	0	54	8	30	37	75	129
		Adult Male	44	0	0	0	44	19	16	40	75	119
		Juvenile Female	5	7	0	0	12	0	1	0	1	13
		Juvenile Male	9	0	0	1	10	0	1	0	1	11
		Total	110	9	0	1	120	27	48	77	152	272
	Keyser SP	Adult Female	57	0	0	1	58	11	26	49	86	144
		Adult Male	52	0	0	0	52	33	47	99	179	231
		Juvenile Female	11	3	0	2	16	0	0	0	0	16
		Juvenile Male	9	2	0	0	11	0	2	1	3	14
		Total	129	5	0	3	137	44	75	149	268	405

			Crimes Ag Persons	gainst				Crimes Ag Property	gainst			Total
			Assault Offenses	Forcible Sex Offenses	Murder	Other Crimes Against Persons	Total	Burglary/ B&E	Larceny	Other Crimes Against Property	Total	
Mineral County	Mineral Co SO	Adult Female	31	1	0	0	32	3	11	5	19	51
County		Adult Male	22	0	0	1	23	4	13	15	32	55
		Juvenile Female	9	1	0	0	10	1	1	0	2	12
		Juvenile Male	4	0	0	0	4	0	0	0	0	4
		Total	66	2	0	1	69	8	25	20	53	122
	Potomac State	Adult Female	4	0	0	1	5	1	4	1	6	11
	College	Adult Male	1	0	0	0	1	3	8	4	15	16
		Juvenile Female	0	0	0	0	0	0	3	1	4	4
		Total	5	0	0	1	6	4	15	6	25	31
	Total		310	16	0	6	332	83	163	253	499	831
Mingo County	FIRE MARSHAL -	Adult Female	0	0	0	0	0	0	0	1	1	1
	MINGO	Total	0	0	0	0	0	0	0	1	1	1
	Gilbert SP	Adult Female	35	0	0	0	35	9	16	8	33	68
		Adult Male	12	0	1	0	13	2	45	11	58	71
		Juvenile Female	1	0	0	0	1	0	0	0	0	1
		Juvenile Male	1	0	0	0	1	0	0	0	0	1
		Total	49	0	1	0	50	11	61	19	91	141
	Mingo Co SO	Adult Female	36	0	0	0	36	0	0	0	0	36
S		Adult Male	7	0	0	0	7	0	0	0	0	7
		Total	43	0	0	0	43	0	0	0	0	43

			Crimes Ag Persons	gainst				Crimes Ag Property	gainst			Total
			Assault Offenses	Forcible Sex Offenses	Murder	Other Crimes Against Persons	Total	Burglary/ B&E	Larceny	Other Crimes Against Property	Total	
Mingo	Williamson	Adult Female	39	1	0	0	40	12	27	19	58	98
County	PD	Adult Male	33	0	0	0	33	9	21	27	57	90
		Juvenile Female	5	0	0	2	7	0	0	0	0	7
		Juvenile Male	2	0	0	0	2	0	1	0	1	3
		Total	79	1	0	2	82	21	49	46	116	198
	Williamson SP	Adult Female	53	1	1	0	55	15	42	17	74	129
	OI .	Adult Male	37	0	0	0	37	15	49	34	98	135
		Juvenile Female	8	0	0	1	9	0	0	0	0	9
		Juvenile Male	6	1	0	0	7	0	0	1	1	8
		Total	104	2	1	1	108	30	91	52	173	281
	Total		275	3	2	3	283	62	201	118	381	664
Monongalia County	FIRE MARSHAL -	Adult Male	0	0	0	0	0	0	0	1	1	1
<u>ocum,</u>	Monongalia	Total	0	0	0	0	0	0	0	1	1	1
	Granville PD	Adult Female	1	0	0	0	1	2	0	0	2	3
		Adult Male	1	0	0	0	1	0	0	0	0	1
		Juvenile Female	1	0	0	0	1	0	0	0	0	1
	Monongalia Co SO	Total	3	0	0	0	3	2	0	0	2	5
			0	0	0	0	0	0	0	1	1	1
		Adult Female	148	1	0	0	149	27	97	97	221	370
		Adult Male	94	0	0	0	94	30	147	158	335	429

			Crimes Ag Persons	ainst				Crimes Ag Property	gainst			Total
			Assault Offenses	Forcible Sex Offenses	Murder	Other Crimes Against Persons	Total	Burglary/ B&E	Larceny	Other Crimes Against Property	Total	
Monongalia County	Monongalia Co SO	Juvenile Female	18	4	0	2	24	2	1	2	5	29
County	0030	Juvenile Male	8	0	0	0	8	1	2	4	7	15
		Total	268	5	0	2	275	60	247	262	569	844
	Morgantown PD		0	0	0	0	0	2	1	5	8	8
		Adult Female	111	15	0	1	127	50	232	243	525	652
		Adult Male	159	0	0	0	159	95	233	336	664	823
		Juvenile Female	9	10	0	0	19	3	2	4	9	28
		Juvenile Male	9	2	0	0	11	0	1	4	5	16
		Total	288	27	0	1	316	150	469	592	1,211	1,527
	Morgantown SP	Adult Female	152	5	0	1	158	25	92	145	262	420
		Adult Male	98	0	0	0	98	35	157	151	343	441
		Juvenile Female	11	9	0	6	26	0	0	0	0	26
		Juvenile Male	11	7	0	1	19	0	2	1	3	22
		Total	272	21	0	8	301	60	251	297	608	909
	Star City PD	Adult Female	4	0	0	0	4	0	3	1	4	8
		Adult Male	5	0	0	0	5	2	4	4	10	15
		Total	9	0	0	0	9	2	7	5	14	23
	West Virginia		0	0	0	0	0	0	1	0	1	1
	Virginia University	Adult Female	35	3	0	0	38	12	71	30	113	151
		Adult Male	35	0	0	0	35	25	75	37	137	172

			Crimes Ag Persons	ainst				Crimes Ag Property	gainst			Total
			Assault Offenses	Forcible Sex Offenses	Murder	Other Crimes Against Persons	Total	Burglary/ B&E	Larceny	Other Crimes Against Property	Total	
Monongalia County	West Virginia	Juvenile Female	2	0	0	0	2	0	4	0	4	6
County	University	Juvenile Male	1	0	0	0	1	1	1	1	3	4
		Total	73	3	0	0	76	38	152	68	258	334
	Westover PD	Adult Female	17	0	0	0	17	6	24	17	47	64
		Adult Male	13	0	0	0	13	7	23	12	42	55
		Juvenile Female	2	1	0	0	3	0	0	0	0	3
		Juvenile Male	1	1	0	0	2	0	0	0	0	2
		Total	33	2	0	0	35	13	47	29	89	124
	Total		946	58	0	11	1,015	325	1,173	1,254	2,752	3,767
Monroe County	Alderson PD	Adult Female	0	0	0	0	0	0	1	0	1	1
		Adult Male	2	0	0	0	2	0	1	2	3	5
		Juvenile Male	0	0	0	0	0	0	1	0	1	1
		Total	2	0	0	0	2	0	3	2	5	7
	Monroe Co SO	Adult Female	54	0	0	0	54	1	4	4	9	63
		Adult Male	14	0	0	0	14	6	4	8	18	32
		Juvenile Female	4	1	0	2	7	0	0	0	0	7
		Juvenile Male	3	0	0	0	3	0	1	0	1	4
		Total	75	1	0	2	78	7	9	12	28	106
	Union SP	Adult Female	21	3	0	0	24	9	17	11	37	61
		Adult Male	16	1	2	0	19	18	25	19	62	81

			Crimes Ag Persons	gainst				Crimes Ag Property	gainst			Total
			Assault Offenses	Forcible Sex Offenses	Murder	Other Crimes Against Persons	Total	Burglary/ B&E	Larceny	Other Crimes Against Property	Total	
Monroe	Union SP	Juvenile Female	3	1	0	0	4	0	0	0	0	4
<u>County</u>		Juvenile Male	2	0	0	1	3	1	1	0	2	5
		Total	42	5	2	1	50	28	43	30	101	151
	Total		119	6	2	3	130	35	55	44	134	264
<u>Morgan</u>	Berkeley Springs SP	Adult Female	18	0	0	0	18	15	18	27	60	78
<u>County</u>	Spiritys SP	Adult Male	18	0	0	0	18	18	41	36	95	113
		Juvenile Female	9	0	0	0	9	0	0	0	0	9
		Juvenile Male	7	0	0	0	7	0	0	0	0	7
		Total	52	0	0	0	52	33	59	63	155	207
	Morgan Co SO	Adult Female	33	0	0	0	33	8	16	15	39	72
		Adult Male	14	0	0	0	14	8	12	17	37	51
		Juvenile Female	3	0	0	0	3	0	0	0	0	3
		Juvenile Male	5	0	0	0	5	0	0	1	1	6
		Total	55	0	0	0	55	16	28	33	77	132
	Total		107	0	0	0	107	49	87	96	232	339
Nicholas County	Central WV Drug	Adult Female	0	1	0	0	1	0	0	0	0	1
<u>Journy</u>	Diag	Total	0	1	0	0	1	0	0	0	0	1
	Nicholas Co SO	Adult Female	123	0	0	1	124	30	68	81	179	303
		Adult Male	85	0	0	2	87	48	127	94	269	356
		Juvenile Female	20	6	0	3	29	0	6	0	6	35

			Crimes Ag Persons	ainst				Crimes Ag Property	jainst			Total
			Assault Offenses	Forcible Sex Offenses	Murder	Other Crimes Against Persons	Total	Burglary/ B&E	Larceny	Other Crimes Against Property	Total	
Nicholas County	Nicholas Co SO	Juvenile Male	22	1	0	0	23	2	3	2	7	30
County	30	Total	250	7	0	6	263	80	204	177	461	724
	Richwood SP	Adult Female	0	0	0	0	0	1	5	1	7	7
	<b>S</b> .	Adult Male	3	0	0	0	3	2	6	3	11	14
		Juvenile Female	0	1	0	0	1	0	0	0	0	1
		Juvenile Male	1	0	0	0	1	0	0	0	0	1
		Total	4	1	0	0	5	3	11	4	18	23
-	Summersvill e PD	Adult Female	40	0	0	0	40	6	41	31	78	118
		Adult Male	26	0	0	0	26	6	25	19	50	76
		Juvenile Female	2	0	0	0	2	0	1	2	3	5
		Juvenile Male	5	0	0	0	5	0	2	0	2	7
		Total	73	0	0	0	73	12	69	52	133	206
	Summersvill e SP	Adult Female	10	1	0	1	12	5	16	14	35	47
		Adult Male	5	0	0	1	6	5	22	8	35	41
		Juvenile Female	0	4	0	0	4	0	0	0	0	4
		Juvenile Male	1	0	0	0	1	0	4	0	4	5
		Total	16	5	0	2	23	10	42	22	74	97
	Total		343	14	0	8	365	105	326	255	686	1,051
Ohio County	Bethlehem PD	Adult Female	0	0	0	0	0	0	4	3	7	7
322		Adult Male	0	0	0	0	0	2	3	6	11	11

			Crimes Ag Persons	ainst				Crimes Ag Property	gainst			Total
			Assault Offenses	Forcible Sex Offenses	Murder	Other Crimes Against Persons	Total	Burglary/ B&E	Larceny	Other Crimes Against Property	Total	
Ohio County	Bethlehem	Total	0	0	0	0	0	2	7	9	18	18
<u>oounty</u>	Ohio Co SO	Adult Female	60	0	0	0	60	10	11	33	54	114
		Adult Male	49	0	6	0	55	10	13	40	63	118
		Juvenile Female	12	2	0	1	15	0	1	0	1	16
		Juvenile Male	13	0	0	0	13	0	0	0	0	13
		Total	134	2	6	1	143	20	25	73	118	261
	West Liberty	Adult Female	2	1	0	0	3	0	6	2	8	11
	College	Adult Male	0	0	0	0	0	5	12	4	21	21
		Total	2	1	0	0	3	5	18	6	29	32
	Wheeling SP	Adult Female	18	0	0	1	19	3	8	14	25	44
		Adult Male	11	0	0	0	11	4	21	14	39	50
		Juvenile Female	6	0	0	0	6	0	0	1	1	7
		Juvenile Male	2	0	0	0	2	0	1	0	1	3
		Total	37	0	0	1	38	7	30	29	66	104
	Total		173	3	6	2	184	34	80	117	231	415
<u>Pendleton</u> <u>County</u>	Franklin SP	Adult Female	19	0	1	0	20	6	10	18	34	54
		Adult Male	13	0	0	0	13	7	21	16	44	57
		Juvenile Female	2	1	0	1	4	0	0	0	0	4
		Juvenile Male	1	0	0	0	1	0	0	0	0	1
		Total	35	1	1	1	38	13	31	34	78	116

			Crimes Ag Persons	ainst				Crimes Ag Property	gainst			Total
			Assault Offenses	Forcible Sex Offenses	Murder	Other Crimes Against Persons	Total	Burglary/ B&E	Larceny	Other Crimes Against Property	Total	
Pendleton County	Pendleton Co SO	Adult Male	1	0	0	0	1	0	0	0	0	1
County	0030	Total	1	0	0	0	1	0	0	0	0	1
	Total		36	1	1	1	39	13	31	34	78	117
Pleasants County	Pleasants Co SO	Adult Female	8	0	0	0	8	0	0	1	1	9
<u>oounty</u>		Adult Male	5	0	0	0	5	4	0	0	4	9
		Juvenile Female	1	0	0	0	1	0	0	0	0	1
		Juvenile Male	3	0	0	0	3	0	0	0	0	3
		Total	17	0	0	0	17	4	0	1	5	22
	St Marys PD	Adult Female	4	0	0	0	4	1	2	1	4	8
	. 5	Adult Male	2	0	0	0	2	2	0	1	3	5
		Juvenile Male	7	0	0	0	7	0	0	0	0	7
		Total	13	0	0	0	13	3	2	2	7	20
	St Marys SP	Adult Female	4	0	0	0	4	0	1	2	3	7
	0.	Adult Male	2	0	0	0	2	1	5	5	11	13
		Juvenile Female	0	3	0	0	3	0	0	0	0	3
		Juvenile Male	1	0	0	0	1	0	0	0	0	1
		Total	7	3	0	0	10	1	6	7	14	24
	Total		37	3	0	0	40	8	8	10	26	66
Pocahontas County	DNR - 3 - Pocahontas	Adult Male	1	0	0	0	1	0	0	0	0	1
County	. Journal	Total	1	0	0	0	1	0	0	0	0	1

			Crimes Ag Persons	ainst				Crimes Ag Property	gainst			Total
			Assault Offenses	Forcible Sex Offenses	Murder	Other Crimes Against Persons	Total	Burglary/ B&E	Larceny	Other Crimes Against Property	Total	
<u>Pocahontas</u>	Marlinton	Adult Female	8	0	0	0	8	3	2	10	15	23
County	PD	Adult Male	7	0	0	0	7	0	3	3	6	13
		Juvenile Female	4	0	0	0	4	0	0	1	1	5
		Total	19	0	0	0	19	3	5	14	22	41
	Marlinton SP	Adult Female	29	0	0	0	29	4	6	15	25	54
	OI .	Adult Male	27	0	1	0	28	12	23	32	67	95
		Juvenile Female	5	1	0	2	8	0	1	2	3	11
		Juvenile Male	2	0	0	0	2	0	0	2	2	4
		Total	63	1	1	2	67	16	30	51	97	164
	Pocahontas Co SO	Adult Female	27	1	0	0	28	5	6	11	22	50
		Adult Male	14	0	0	0	14	5	11	14	30	44
		Juvenile Female	4	0	0	0	4	0	0	0	0	4
		Juvenile Male	3	0	0	0	3	0	0	1	1	4
		Total	48	1	0	0	49	10	17	26	53	102
	Total		131	2	1	2	136	29	52	91	172	308
Preston County	Kingwood PD	Adult Female	2	0	0	0	2	0	1	0	1	3
		Adult Male	0	0	0	0	0	0	1	2	3	3
		Juvenile Male	1	0	0	0	1	0	0	0	0	1
		Total	3	0	0	0	3	0	2	2	4	7
	Kingwood	Adult Female	33	2	0	0	35	13	28	31	72	107

			Crimes Ag Persons	ainst				Crimes Ag Property	jainst			Total
			Assault Offenses	Forcible Sex Offenses	Murder	Other Crimes Against Persons	Total	Burglary/ B&E	Larceny	Other Crimes Against Property	Total	
Preston County	Kingwood SP	Adult Male	12	0	0	0	12	25	37	37	99	111
<u>ocum,</u>	0.	Juvenile Female	4	14	0	0	18	0	0	0	0	18
		Juvenile Male	6	6	0	0	12	0	1	2	3	15
		Total	55	22	0	0	77	38	66	70	174	251
	Masontown PD	Adult Female	1	0	0	0	1	0	0	0	0	1
		Total	1	0	0	0	1	0	0	0	0	1
	Preston Co SO	Adult Female	34	0	0	0	34	13	20	18	51	85
		Adult Male	23	0	0	0	23	28	38	34	100	123
		Juvenile Female	3	0	0	2	5	1	0	0	1	6
		Juvenile Male	6	0	0	0	6	0	1	0	1	7
		Total	66	0	0	2	68	42	59	52	153	221
	Rowlesburg PD	Adult Female	0	0	0	0	0	0	0	1	1	1
		Adult Male	1	0	0	0	1	0	1	2	3	4
		Total	1	0	0	0	1	0	1	3	4	5
	Terra Alta PD	Adult Female	5	1	0	0	6	3	5	6	14	20
		Adult Male	3	0	0	0	3	1	5	6	12	15
		Juvenile Male	3	0	0	0	3	0	1	0	1	4
	Total			1	0	0	12	4	11	12	27	39
	Total		137	23	0	2	162	84	139	139	362	524
<u>Putnam</u>	Hurricane	Adult Female	18	0	0	0	18	1	27	21	49	67

			Crimes Ag Persons	ainst				Crimes Ag Property	gainst			Total
			Assault Offenses	Forcible Sex Offenses	Murder	Other Crimes Against Persons	Total	Burglary/ B&E	Larceny	Other Crimes Against Property	Total	
Putnam County	Hurricane PD	Adult Male	17	0	0	0	17	1	44	24	69	86
County	PD	Juvenile Female	1	0	0	0	1	0	1	1	2	3
		Juvenile Male	8	1	0	0	9	0	4	0	4	13
		Total	44	1	0	0	45	2	76	46	124	169
	Poca PD	Adult Female	1	0	0	0	1	0	1	2	3	4
		Adult Male	1	0	0	0	1	1	0	4	5	6
		Total	2	0	0	0	2	1	1	6	8	10
	Putnam Co SO		0	0	0	0	0	0	1	1	2	2
		Adult Female	349	6	0	1	356	86	214	124	424	780
		Adult Male	182	1	0	0	183	96	235	146	477	660
		Juvenile Female	31	7	0	4	42	5	5	0	10	52
		Juvenile Male	21	0	0	1	22	2	3	0	5	27
		Total	583	14	0	6	603	189	458	271	918	1,521
	Teays Valley SP	Adult Female	31	0	0	0	31	4	25	16	45	76
		Adult Male	16	0	0	0	16	5	28	18	51	67
		Juvenile Female	3	2	0	1	6	0	1	0	1	7
		Juvenile Male	4	0	0	0	4	0	0	1	1	5
		Total	54	2	0	1	57	9	54	35	98	155
	Winfield PD	Adult Female	6	0	0	0	6	1	10	3	14	20
		Adult Male	3	0	0	0	3	0	4	0	4	7

			Crimes Ag Persons	gainst				Crimes Ag Property	gainst			Total
			Assault Offenses	Forcible Sex Offenses	Murder	Other Crimes Against Persons	Total	Burglary/ B&E	Larceny	Other Crimes Against Property	Total	
Putnam County	Winfield PD	Juvenile Female	2	0	0	0	2	0	3	0	3	5
<u>oounty</u>		Juvenile Male	1	0	0	0	1	0	0	0	0	1
		Total	12	0	0	0	12	1	17	3	21	33
	Winfield SP	Adult Female	40	0	0	1	41	2	24	27	53	94
		Adult Male	30	0	0	0	30	10	42	38	90	120
		Juvenile Female	11	5	0	1	17	0	0	0	0	17
		Juvenile Male	3	0	0	0	3	0	0	1	1	4
		Total	84	5	0	2	91	12	66	66	144	235
	Total		779	22	0	9	810	214	672	427	1,313	2,123
Raleigh County	BCI - Beckley	Adult Male	0	0	0	0	0	0	0	1	1	1
	,	Total	0	0	0	0	0	0	0	1	1	1
	Beckley PD		5	0	0	0	5	0	3	0	3	8
		Adult Female	274	10	1	1	286	60	336	379	775	1,061
		Adult Male	272	0	0	0	272	54	325	311	690	962
		Juvenile Female	44	5	0	5	54	6	11	7	24	78
		Juvenile Male	61	3	0	3	67	1	14	8	23	90
		Total	656	18	1	9	684	121	689	705	1,515	2,199
	Beckley SP	Adult Female	52	5	0	0	57	18	86	65	169	226
		Adult Male	41	0	0	2	43	21	144	87	252	295
		Juvenile Female	9	2	0	3	14	0	0	0	0	14

			Crimes Ag Persons	gainst				Crimes Ag Property	gainst			Total
			Assault Offenses	Forcible Sex Offenses	Murder	Other Crimes Against Persons	Total	Burglary/ B&E	Larceny	Other Crimes Against Property	Total	
Raleigh County	Beckley SP	Juvenile Male	17	0	0	0	17	0	3	2	5	22
County		Total	119	7	0	5	131	39	233	154	426	557
	FIRE MARSHAL -	Adult Female	0	0	0	0	0	0	0	1	1	1
	Raleigh	Adult Male	0	0	0	0	0	0	0	2	2	2
		Total	0	0	0	0	0	0	0	3	3	3
	Mabscott PD	Adult Female	4	0	0	0	4	0	1	2	3	7
		Adult Male	3	0	0	0	3	0	2	1	3	6
		Juvenile Female	2	0	0	0	2	0	0	0	0	2
		Juvenile Male	2	0	0	0	2	0	0	0	0	2
		Total	11	0	0	0	11	0	3	3	6	17
	Raleigh Co SO		6	0	0	0	6	2	21	7	30	36
		Adult Female	615	7	1	4	627	90	263	258	611	1,238
		Adult Male	394	0	0	1	395	130	336	285	751	1,146
		Juvenile Female	53	3	0	7	63	0	5	4	9	72
		Juvenile Male	81	1	0	1	83	0	9	7	16	99
		Total	1,149	11	1	13	1,174	222	634	561	1,417	2,591
	Sophia PD	Adult Female	1	0	0	0	1	0	0	1	1	2
		Adult Male	2	0	0	0	2	0	0	1	1	3
		Juvenile Female	1	0	0	0	1	0	0	0	0	1
		Total	4	0	0	0	4	0	0	2	2	6

			Crimes Ag Persons	jainst				Crimes Ag Property	gainst			Total
			Assault Offenses	Forcible Sex Offenses	Murder	Other Crimes Against Persons	Total	Burglary/ B&E	Larceny	Other Crimes Against Property	Total	
Raleigh	Turnpike -	Adult Female	1	0	0	0	1	0	0	1	1	2
County	Raleigh	Adult Male	0	0	0	0	0	0	0	7	7	7
		Total	1	0	0	0	1	0	0	8	8	9
	Total		1,940	36	2	27	2,005	382	1,559	1,437	3,378	5,383
Randolph	Elkins PD	Adult Female	57	6	0	0	63	11	77	89	177	240
<u>County</u>		Adult Male	70	0	0	0	70	21	76	87	184	254
		Juvenile Female	9	4	0	0	13	0	1	0	1	14
		Juvenile Male	20	2	0	1	23	0	9	1	10	33
		Total	156	12	0	1	169	32	163	177	372	541
	Elkins SP	Adult Female	80	0	0	0	80	21	55	56	132	212
		Adult Male	51	0	0	0	51	49	81	77	207	258
		Juvenile Female	6	13	0	1	20	0	9	1	10	30
		Juvenile Male	7	1	0	0	8	0	1	0	1	9
		Total	144	14	0	1	159	70	146	134	350	509
	FIRE MARSHAL -	Adult Female	0	0	0	0	0	0	0	1	1	1
	RANDOLP	Total	0	0	0	0	0	0	0	1	1	1
	Randolph Co SO	Adult Female	7	0	0	0	7	2	3	3	8	15
		Adult Male	3	0	0	0	3	1	5	2	8	11
		Total	10	0	0	0	10	3	8	5	16	26
	Total	•	310	26	0	2	338	105	317	317	739	1,077

			Crimes Ag Persons	gainst				Crimes Ag Property	gainst			Total
			Assault Offenses	Forcible Sex Offenses	Murder	Other Crimes Against Persons	Total	Burglary/ B&E	Larceny	Other Crimes Against Property	Total	
Ritchie	Harrisville	Adult Female	27	0	0	0	27	7	7	12	26	53
County	SP	Adult Male	26	0	1	0	27	8	11	16	35	62
		Juvenile Female	4	4	0	0	8	0	2	0	2	10
		Juvenile Male	4	0	0	0	4	0	0	0	0	4
		Total	61	4	1	0	66	15	20	28	63	129
	Ritchie Co	Adult Female	8	2	0	0	10	4	4	13	21	31
	SO	Adult Male	3	0	0	0	3	26	19	10	55	58
		Juvenile Female	4	2	0	2	8	0	0	0	0	8
		Juvenile Male	2	0	0	0	2	0	0	0	0	2
		Total	17	4	0	2	23	30	23	23	76	99
	Total		78	8	1	2	89	45	43	51	139	228
Roane	Roane Co SO	Adult Female	18	0	1	0	19	8	19	24	51	70
<u>County</u>	30	Adult Male	20	0	1	0	21	14	43	29	86	107
		Juvenile Female	2	0	0	0	2	0	2	0	2	4
		Juvenile Male	4	0	0	0	4	0	0	0	0	4
		Total	44	0	2	0	46	22	64	53	139	185
	Spencer PD	Adult Female	13	0	0	0	13	4	34	17	55	68
		Adult Male	24	0	0	0	24	6	21	23	50	74
		Juvenile Female	1	1	0	0	2	0	3	0	3	5
		Juvenile Male	6	0	0	0	6	0	1	0	1	7

			Crimes Ag Persons	ainst				Crimes Aç Property	gainst			Total
			Assault Offenses	Forcible Sex Offenses	Murder	Other Crimes Against Persons	Total	Burglary/ B&E	Larceny	Other Crimes Against Property	Total	
Roane County	Spencer PD	Total	44	1	0	0	45	10	59	40	109	154
<u></u>	Spencer SP	Adult Female	21	0	0	1	22	4	10	10	24	46
		Adult Male	9	0	0	0	9	12	20	12	44	53
		Juvenile Female	3	1	0	0	4	1	0	0	1	5
		Juvenile Male	3	0	0	0	3	3	0	0	3	6
		Total	36	1	0	1	38	20	30	22	72	110
	Total		124	2	2	1	129	52	153	115	320	449
<u>Summers</u> <u>County</u>	DNR - 4 - Summers	Juvenile Female	0	1	0	0	1	0	0	0	0	1
<u>seamy</u>	Cummore	Total	0	1	0	0	1	0	0	0	0	1
	Hinton PD	Adult Female	16	2	0	0	18	1	6	5	12	30
		Adult Male	12	0	0	0	12	0	10	6	16	28
		Juvenile Female	5	1	0	1	7	0	0	0	0	7
		Total	33	3	0	1	37	1	16	11	28	65
	Hinton SP	Adult Female	2	0	0	0	2	3	7	5	15	17
		Adult Male	3	0	0	0	3	15	17	9	41	44
		Juvenile Female	1	0	0	0	1	0	1	0	1	2
		Total	6	0	0	0	6	18	25	14	57	63
	Summers Co SO	Adult Female	21	0	0	1	22	4	7	7	18	40
		Adult Male	17	0	0	0	17	8	18	11	37	54
		Juvenile Female	2	1	0	0	3	0	0	0	0	3

			Crimes Ag Persons	ainst				Crimes Ag Property	gainst			Total
			Assault Offenses	Forcible Sex Offenses	Murder	Other Crimes Against Persons	Total	Burglary/ B&E	Larceny	Other Crimes Against Property	Total	
Summers County	Summers	Total	40	1	0	1	42	12	25	18	55	97
<u>oounty</u>	Total		79	5	0	2	86	31	66	43	140	226
<u>Taylor</u> <u>County</u>	Grafton PD	Adult Female	4	0	0	0	4	0	1	0	1	5
<u>oounty</u>		Adult Male	3	0	0	0	3	0	1	0	1	4
		Juvenile Female	1	0	0	0	1	0	0	0	0	1
		Total	8	0	0	0	8	0	2	0	2	10
	Grafton SP	Adult Female	10	0	0	0	10	3	1	6	10	20
		Adult Male	6	0	0	0	6	0	5	8	13	19
		Juvenile Female	1	0	0	0	1	0	0	0	0	1
		Juvenile Male	1	1	0	0	2	0	0	1	1	3
		Total	18	1	0	0	19	3	6	15	24	43
	Taylor Co SO	Adult Female	1	0	0	0	1	0	4	0	4	5
		Adult Male	1	0	0	0	1	1	4	1	6	7
		Juvenile Male	1	0	0	0	1	0	0	0	0	1
		Total	3	0	0	0	3	1	8	1	10	13
	Total		29	1	0	0	30	4	16	16	36	66
Tucker County	FIRE MARSHAL -	Adult Female	0	0	0	0	0	0	0	1	1	1
	unty MARSHAL - TUCKER	Adult Male	0	0	0	0	0	0	0	2	2	2
		Total	0	0	0	0	0	0	0	3	3	3
	Parsons SP	Adult Female	28	0	0	0	28	6	11	21	38	66

			Crimes Ag Persons	gainst				Crimes Ag Property	jainst			Total
			Assault Offenses	Forcible Sex Offenses	Murder	Other Crimes Against Persons	Total	Burglary/ B&E	Larceny	Other Crimes Against Property	Total	
Tucker County	Parsons SP	Adult Male	28	0	0	0	28	19	17	30	66	94
County		Juvenile Female	9	2	0	1	12	0	1	1	2	14
		Juvenile Male	6	0	0	0	6	0	1	0	1	7
		Total	71	2	0	1	74	25	30	52	107	181
	Tucker Co SO	Adult Female	5	0	0	0	5	3	4	3	10	15
		Adult Male	3	0	0	0	3	2	7	6	15	18
		Juvenile Female	1	2	0	0	3	0	0	0	0	3
		Juvenile Male	1	0	0	0	1	0	0	0	0	1
		Total	10	2	0	0	12	5	11	9	25	37
	Total		81	4	0	1	86	30	41	64	135	221
Tyler County	FIRE MARSHAL -	Adult Male	0	0	0	0	0	0	0	1	1	1
County	TYLER	Total	0	0	0	0	0	0	0	1	1	1
	Paden City PD	Adult Female	4	0	0	0	4	0	0	0	0	4
		Adult Male	1	0	0	0	1	0	2	0	2	3
		Juvenile Male	1	0	0	0	1	0	0	0	0	1
		Total	6	0	0	0	6	0	2	0	2	8
	Tyler Co SO	Adult Female	7	0	0	0	7	7	0	3	10	17
		Adult Male	3	0	0	0	3	10	0	0	10	13
		Juvenile Male	1	0	0	0	1	1	0	0	1	2
		Total	11	0	0	0	11	18	0	3	21	32

			Crimes Ag Persons	ainst				Crimes Ag Property	gainst			Total
			Assault Offenses	Forcible Sex Offenses	Murder	Other Crimes Against Persons	Total	Burglary/ B&E	Larceny	Other Crimes Against Property	Total	
<u>Tyler</u>	Total		17	0	0	0	17	18	2	4	24	41
<u>Upshur</u> <u>County</u>	Buckhanno n PD	Adult Female	40	0	0	0	40	1	13	14	28	68
<u>oounty</u>		Adult Male	37	0	0	0	37	4	30	18	52	89
		Juvenile Female	7	1	0	0	8	0	0	0	0	8
		Juvenile Male	7	0	0	0	7	0	2	1	3	10
		Total	91	1	0	0	92	5	45	33	83	175
	Buckhanno n SP	Adult Female	51	6	0	0	57	8	29	41	78	135
	0.	Adult Male	20	0	0	0	20	10	35	36	81	101
		Juvenile Female	6	6	0	0	12	0	0	1	1	13
		Juvenile Male	12	0	0	0	12	0	5	0	5	17
		Total	89	12	0	0	101	18	69	78	165	266
	Upshur Co SO	Adult Female	24	1	0	0	25	3	17	24	44	69
		Adult Male	16	0	0	0	16	6	26	28	60	76
		Juvenile Female	6	3	0	2	11	1	0	0	1	12
		Juvenile Male	5	0	0	0	5	0	0	0	0	5
		Total	51	4	0	2	57	10	43	52	105	162
	Total		231	17	0	2	250	33	157	163	353	603
Wayne County	Ceredo PD	Adult Female	1	0	0	0	1	1	2	2	5	6
304		Adult Male	1	0	0	0	1	1	4	3	8	9
		Total	2	0	0	0	2	2	6	5	13	15

			Crimes Ag Persons	gainst				Crimes Ag Property	gainst			Total
			Assault Offenses	Forcible Sex Offenses	Murder	Other Crimes Against Persons	Total	Burglary/ B&E	Larceny	Other Crimes Against Property	Total	
Wayne County	Kenova PD	Adult Female	54	1	0	0	55	7	49	31	87	142
County		Adult Male	42	0	0	0	42	7	47	27	81	123
		Juvenile Female	3	1	0	0	4	0	3	1	4	8
		Juvenile Male	4	2	0	0	6	1	4	0	5	11
		Total	103	4	0	0	107	15	103	59	177	284
	Wayne Co SO	Adult Female	189	2	0	0	191	30	31	3	64	255
		Adult Male	100	0	0	0	100	63	81	3	147	247
		Juvenile Female	4	2	0	0	6	0	1	0	1	7
		Juvenile Male	9	0	0	0	9	0	0	0	0	9
		Total	302	4	0	0	306	93	113	6	212	518
	Wayne PD	Adult Female	5	0	0	0	5	6	3	0	9	14
		Adult Male	3	0	0	0	3	2	3	1	6	9
		Juvenile Female	1	0	0	0	1	0	0	0	0	1
		Juvenile Male	1	0	0	0	1	0	0	0	0	1
		Total	10	0	0	0	10	8	6	1	15	25
	Wayne SP	Adult Female	83	1	1	0	85	22	81	47	150	235
		Adult Male	60	0	0	0	60	41	106	60	207	267
		Juvenile Female	6	4	0	2	12	0	0	0	0	12
		Juvenile Male	11	2	0	0	13	0	0	0	0	13
		Total	160	7	1	2	170	63	187	107	357	527

			Crimes Ag Persons	gainst				Crimes Ag Property	gainst			Total
			Assault Offenses	Forcible Sex Offenses	Murder	Other Crimes Against Persons	Total	Burglary/ B&E	Larceny	Other Crimes Against Property	Total	
<u>Wayne</u>	Total		577	15	1	2	595	181	415	178	774	1,369
Webster	Upperglade SP	Adult Female	38	1	1	0	40	11	44	37	92	132
County	58	Adult Male	23	0	0	0	23	21	40	41	102	125
		Juvenile Female	7	0	0	2	9	0	0	0	0	9
		Juvenile Male	6	0	0	0	6	0	1	0	1	7
		Total	74	1	1	2	78	32	85	78	195	273
	Total		74	1	1	2	78	32	85	78	195	273
Wetzel County	Hundred SP	Adult Female	6	2	0	0	8	0	3	12	15	23
County		Adult Male	9	0	0	0	9	3	7	19	29	38
		Juvenile Female	2	3	0	0	5	0	0	0	0	5
		Juvenile Male	5	0	0	0	5	0	1	1	2	7
		Total	22	5	0	0	27	3	11	32	46	73
	New Martinsville	Adult Female	14	0	0	0	14	15	28	19	62	76
	PD	Adult Male	5	0	0	0	5	17	19	22	58	63
		Juvenile Female	2	3	0	0	5	0	1	1	2	7
		Juvenile Male	8	0	0	0	8	0	2	0	2	10
		Total	29	3	0	0	32	32	50	42	124	156
	Paden City ,	Adult Female	12	0	0	0	12	1	11	5	17	29
		Adult Male	12	0	0	0	12	2	16	11	29	41
		Juvenile Female	1	4	0	0	5	0	0	0	0	5

			Crimes Ag Persons	gainst				Crimes Ag Property	gainst			Total
			Assault Offenses	Forcible Sex Offenses	Murder	Other Crimes Against Persons	Total	Burglary/ B&E	Larceny	Other Crimes Against Property	Total	
Wetzel County	Paden City SP	Juvenile Male	2	0	0	0	2	0	1	0	1	3
County	35	Total	27	4	0	0	31	3	28	16	47	78
	Wetzel Co SO	Adult Female	2	0	0	0	2	0	0	1	1	3
	30	Adult Male	2	0	0	0	2	1	1	2	4	6
		Total	4	0	0	0	4	1	1	3	5	9
	Total		82	12	0	0	94	39	90	93	222	316
Wirt County	Elizabeth SP	Adult Female	15	1	0	0	16	6	17	11	34	50
		Adult Male	11	0	0	0	11	12	20	21	53	64
		Juvenile Female	3	2	0	0	5	0	1	0	1	6
		Juvenile Male	7	0	0	0	7	0	1	2	3	10
		Total	36	3	0	0	39	18	39	34	91	130
	FIRE MARSHAL -	Adult Female	0	0	0	0	0	0	0	1	1	1
	Wirt	Total	0	0	0	0	0	0	0	1	1	1
	Wirt Co SO	Adult Female	7	0	0	1	8	2	1	4	7	15
		Adult Male	2	0	0	1	3	11	7	3	21	24
		Juvenile Female	0	0	0	0	0	0	1	0	1	1
		Juvenile Male	3	0	0	0	3	0	0	0	0	3
		Total	12	0	0	2	14	13	9	7	29	43
	Total		48	3	0	2	53	31	48	42	121	174
<u>Wood</u>	FIRE	Adult Male	0	0	0	0	0	0	0	1	1	1

			Crimes Ag Persons	gainst				Crimes Ag Property	gainst			Total
			Assault Offenses	Forcible Sex Offenses	Murder	Other Crimes Against Persons	Total	Burglary/ B&E	Larceny	Other Crimes Against Property	Total	
Wood County	FIRE	Total	0	0	0	0	0	0	0	1	1	1
	Parkersburg PD	Adult Female	326	16	0	5	347	70	328	277	675	1,022
		Adult Male	214	0	0	5	219	126	282	274	682	901
		Juvenile Female	51	16	0	21	88	2	12	6	20	108
		Juvenile Male	61	4	0	0	65	1	11	14	26	91
		Total	652	36	0	31	719	199	633	571	1,403	2,122
	Parkersburg SP	Adult Female	41	2	0	0	43	16	66	55	137	180
		Adult Male	19	0	0	0	19	22	73	65	160	179
		Juvenile Female	6	0	0	0	6	0	0	0	0	6
		Juvenile Male	3	0	0	0	3	0	2	2	4	7
		Total	69	2	0	0	71	38	141	122	301	372
	Vienna PD		0	0	0	0	0	0	0	1	1	1
		Adult Female	37	1	0	0	38	7	47	29	83	121
		Adult Male	33	0	0	0	33	7	59	31	97	130
		Juvenile Female	5	2	0	0	7	0	2	1	3	10
		Juvenile Male	9	0	0	1	10	0	7	0	7	17
		Total	84	3	0	1	88	14	115	62	191	279
	Williamstow n PD	Adult Female	14	0	0	0	14	6	2	5	13	27
		Adult Male	9	0	0	0	9	3	13	8	24	33
		Juvenile Female	7	1	0	0	8	0	2	0	2	10

			Crimes Ag Persons	ainst				Crimes Ag Property	gainst			Total
			Assault Offenses	Forcible Sex Offenses	Murder	Other Crimes Against Persons	Total	Burglary/ B&E	Larceny	Other Crimes Against Property	Total	
Wood County	Williamstow n PD	Juvenile Male	3	0	0	0	3	0	2	0	2	5
County		Total	33	1	0	0	34	9	19	13	41	75
	Wood Co SO	Adult Female	279	9	0	4	292	53	125	132	310	602
		Adult Male	146	0	0	1	147	75	144	182	401	548
		Juvenile Female	21	18	0	5	44	1	3	2	6	50
		Juvenile Male	29	2	0	0	31	0	3	1	4	35
		Total	475	29	0	10	514	129	275	317	721	1,235
	Total		1,313	71	0	42	1,426	389	1,183	1,086	2,658	4,084
Wyoming County	FIRE MARSHAL -	Adult Male	0	0	0	0	0	0	0	2	2	2
	Wyoming	Total	0	0	0	0	0	0	0	2	2	2
	Jesse SP	Adult Female	7	1	0	0	8	2	9	7	18	26
		Adult Male	6	0	0	0	6	7	17	17	41	47
		Juvenile Female	0	3	0	1	4	0	0	0	0	4
		Juvenile Male	0	1	0	0	1	0	1	1	2	3
		Total	13	5	0	1	19	9	27	25	61	80
	Mullens PD	Adult Female	2	0	0	0	2	2	3	3	8	10
		Adult Male	5	0	0	0	5	8	1	3	12	17
		Juvenile Female	1	0	0	0	1	0	0	0	0	1
		Total	8	0	0	0	8	10	4	6	20	28
	Oceana PD	Adult Female	24	0	0	0	24	1	5	3	9	33

			Crimes Ag Persons	ainst				Crimes Ag Property	gainst			Total
			Assault Offenses	Forcible Sex Offenses	Murder	Other Crimes Against Persons	Total	Burglary/ B&E	Larceny	Other Crimes Against Property	Total	
Wyoming County	Oceana PD	Adult Male	33	0	1	0	34	6	7	4	17	51
County		Juvenile Female	1	0	0	0	1	0	0	0	0	1
		Juvenile Male	6	0	0	0	6	0	0	0	0	6
		Total	64	0	1	0	65	7	12	7	26	91
	Pineville PD	Adult Female	1	0	0	0	1	3	2	2	7	8
		Adult Male	3	0	0	0	3	2	2	2	6	9
		Juvenile Female	2	0	0	0	2	0	0	0	0	2
		Total	6	0	0	0	6	5	4	4	13	19
	Wyoming Co SO	Adult Female	27	0	0	0	27	34	5	3	42	69
	0000	Adult Male	16	0	0	0	16	69	26	1	96	112
		Juvenile Female	3	0	0	2	5	0	0	0	0	5
		Juvenile Male	1	0	0	0	1	2	1	0	3	4
		Total	47	0	0	2	49	105	32	4	141	190
	Total		138	5	1	3	147	136	79	48	263	410
Total			22,836	974	63	316	24,189	7,918	21,609	17,916	47,443	71,632

## Age and Sex Of Offenders Known to Law Enforcement, Crimes Against Persons and Crimes Against Property

NOTE:

2004

See Appendix for list and definitions of offenses. Larceny includes Motor Vehicle Theft

			Crimes Ag Persons	gainst				Crimes Ag Property	ainst			Total
	(	OFFENDERS	Assault Offenses	Forcible Sex Offenses	Murder	Other Crimes Against Persons	Total	Burglary/ B&E	Larceny	Other Crimes Against Property	Total	
Barbour	Philippi PD	Adult Male	4	0	0	0	4	0	0	0	0	4
County		Juvenile Male	2	0	0	0	2	0	0	0	0	2
		Total	6	0	0	0	6	0	0	0	0	6
	Philippi SP	Adult Female	3	0	0	0	3	0	0	2	2	5
		Adult Male	9	0	0	0	9	1	2	8	11	20
		Juvenile Female	1	0	0	0	1	0	0	0	0	1
		Total	13	0	0	0	13	1	2	10	13	26
	Total		19	0	0	0	19	1	2	10	13	32
Berkeley County	Berkeley Co SO	Adult Female	1	0	0	0	1	0	0	0	0	1
County		Adult Male	8	0	0	0	8	0	0	1	1	9
		Total	9	0	0	0	9	0	0	1	1	10
	Martinsburg PD	Adult Female	16	0	0	0	16	0	2	2	4	20
		Adult Male	20	0	0	0	20	1	2	1	4	24
		Juvenile Female	4	0	0	0	4	0	0	0	0	4

			Crimes Ag Persons	ainst				Crimes Ag Property	ainst			Total
			Assault Offenses	Forcible Sex Offenses	Murder	Other Crimes Against Persons	Total	Burglary/ B&E	Larceny	Other Crimes Against Property	Total	
Berkeley	Martinsburg	Juvenile Male	6	0	0	0	6	0	0	0	0	6
County	PD	Total	46	0	0	0	46	1	4	3	8	54
	Martinsburg SP	Adult Female	7	0	0	0	7	1	1	3	5	12
	35	Adult Male	23	3	0	1	27	1	0	5	6	33
		Juvenile Female	2	0	0	0	2	0	0	0	0	2
		Juvenile Male	4	0	0	0	4	0	1	1	2	6
		Total	36	3	0	1	40	2	2	9	13	53
	Total		91	3	0	1	95	3	6	13	22	117
Boone County	Boone Co SO	Adult Male	0	0	0	0	0	0	0	2	2	2
County		Total	0	0	0	0	0	0	0	2	2	2
	Danville SP	Adult Female	2	0	0	0	2	0	1	2	3	5
		Adult Male	3	0	0	0	3	0	1	4	5	8
		Juvenile Male	1	0	0	0	1	0	0	0	0	1
		Total	6	0	0	0	6	0	2	6	8	14
	Madison PD	Adult Male	1	0	0	0	1	0	0	0	0	1
	_	Total	1	0	0	0	1	0	0	0	0	1
	Whitesville SP	Adult Female	0	0	0	0	0	1	0	0	1	1
	SP —	Adult Male	1	0	0	0	1	1	1	0	2	3
		Total	1	0	0	0	1	2	1	0	3	4

			Crimes Ag Persons	jainst				Crimes Ag Property	gainst			Total
			Assault Offenses	Forcible Sex Offenses	Murder	Other Crimes Against Persons	Total	Burglary/ B&E	Larceny	Other Crimes Against Property	Total	
Boone	Total		8	0	0	0	8	2	3	8	13	21
Braxton	Braxton Co	Adult Male	2	0	0	0	2	0	0	0	0	2
County	SO	Total	2	0	0	0	2	0	0	0	0	2
	Sutton SP	Adult Female	1	0	0	1	2	0	0	0	0	2
		Adult Male	2	0	0	1	3	0	0	0	0	3
	_	Juvenile Male	2	0	0	0	2	0	0	0	0	2
		Total	5	0	0	2	7	0	0	0	0	7
	Total		7	0	0	2	9	0	0	0	0	9
Brooke County	Brooke Co SO	Adult Female	2	0	0	0	2	0	1	0	1	3
County		Total	2	0	0	0	2	0	1	0	1	3
	Follansbee PD	Adult Female	1	0	0	0	1	0	0	0	0	1
		Adult Male	2	0	0	0	2	1	0	0	1	3
		Total	3	0	0	0	3	1	0	0	1	4
	Wellsburg SP	Adult Female	3	0	0	0	3	0	0	0	0	3
		Juvenile Male	1	0	0	0	1	0	0	0	0	1
		Total	4	0	0	0	4	0	0	0	0	4
	Total		9	0	0	0	9	1	1	0	2	11
Cabell County	Barboursville PD	Adult Female	1	0	0	0	1	0	1	0	1	2
County		Adult Male	7	0	0	0	7	0	0	0	0	7

			Crimes Ag Persons	jainst				Crimes Ag Property	gainst			Total
			Assault Offenses	Forcible Sex Offenses	Murder	Other Crimes Against Persons	Total	Burglary/ B&E	Larceny	Other Crimes Against Property	Total	
Cabell	Barboursville PD	Juvenile Male	2	0	0	0	2	0	0	0	0	2
County	PU	Total	10	0	0	0	10	0	1	0	1	11
	Cabell Co SO	Adult Female	2	0	0	0	2	0	0	0	0	2
		Adult Male	0	0	0	0	0	0	0	3	3	3
		Juvenile Female	2	0	0	0	2	0	0	0	0	2
		Juvenile Male	5	0	0	0	5	0	1	0	1	6
		Total	9	0	0	0	9	0	1	3	4	13
	Huntington PD	Adult Female	13	0	0	0	13	1	1	4	6	19
		Adult Male	40	4	0	0	44	7	7	8	22	66
		Juvenile Female	15	0	0	0	15	0	1	0	1	16
		Juvenile Male	9	1	0	0	10	0	0	0	0	10
		Total	77	5	0	0	82	8	9	12	29	111
	Huntington SP	Adult Female	0	0	0	0	0	2	0	2	4	4
	Oi	Adult Male	10	0	0	0	10	0	1	2	3	13
		Juvenile Male	1	0	0	0	1	0	0	0	0	1
		Total	11	0	0	0	11	2	1	4	7	18
	Marshall Univ Police	Adult Female	8	0	0	0	8	0	0	0	0	8
	1 Olloc	Adult Male	2	0	0	0	2	0	2	4	6	8
		Total	10	0	0	0	10	0	2	4	6	16

			Crimes Ag Persons	jainst				Crimes Ag Property	jainst			Total
			Assault Offenses	Forcible Sex Offenses	Murder	Other Crimes Against Persons	Total	Burglary/ B&E	Larceny	Other Crimes Against Property	Total	
Cabell	Total		117	5	0	0	122	10	14	23	47	169
Clay	Clay SP	Adult Male	3	0	0	0	3	0	0	2	2	5
County		Juvenile Male	0	2	0	0	2	0	0	0	0	2
		Total	3	2	0	0	5	0	0	2	2	7
	Total		3	2	0	0	5	0	0	2	2	7
Doddridge	West Union PD	Adult Male	1	0	0	0	1	0	0	0	0	1
		Juvenile Male	1	0	0	0	1	0	0	0	0	1
		Total	2	0	0	0	2	0	0	0	0	2
	West Union SP	Adult Male	3	0	0	1	4	1	0	0	1	5
	JF	Total	3	0	0	1	4	1	0	0	1	5
	Total		5	0	0	1	6	1	0	0	1	7
Fayette	Ansted PD	Adult Female	1	0	0	0	1	0	0	1	1	2
County		Total	1	0	0	0	1	0	0	1	1	2
	Fayette Co SO	Adult Female	2	0	0	0	2	1	0	2	3	5
	30	Adult Male	6	0	0	0	6	1	2	2	5	11
G Bi		Juvenile Male	2	0	0	0	2	0	0	0	0	2
		Total	10	0	0	0	10	2	2	4	8	18
	Gauley Bridge SP	Adult Male	1	0	0	0	1	0	0	2	2	3
	Diluge of	Total	1	0	0	0	1	0	0	2	2	3

			Crimes Ag Persons	jainst				Crimes Ag Property	gainst			Total
			Assault Offenses	Forcible Sex Offenses	Murder	Other Crimes Against Persons	Total	Burglary/ B&E	Larceny	Other Crimes Against Property	Total	
Fayette	Montgomery PD	Adult Male	1	0	0	0	1	0	0	0	0	1
County	PD	Total	1	0	0	0	1	0	0	0	0	1
	Oak Hill SP	Adult Male	3	0	0	0	3	0	0	0	0	3
		Juvenile Male	0	0	0	0	0	0	1	0	1	1
		Total	3	0	0	0	3	0	1	0	1	4
	Smithers PD	Adult Female	1	0	0	0	1	0	0	1	1	2
		Adult Male	3	0	0	0	3	1	0	0	1	4
		Total	4	0	0	0	4	1	0	1	2	6
	WVU Tech-Security	Adult Female	1	0	0	0	1	0	0	0	0	1
	recin-occurry	Total	1	0	0	0	1	0	0	0	0	1
	Total		21	0	0	0	21	3	3	8	14	35
Gilmer County	Gilmer Co SO	Adult Male	1	0	0	0	1	0	0	1	1	2
County		Juvenile Male	1	0	0	0	1	0	0	0	0	1
		Total	2	0	0	0	2	0	0	1	1	3
	Glenville SP	Adult Male	0	0	0	0	0	0	1	0	1	1
		Total	0	0	0	0	0	0	1	0	1	1
	Total		2	0	0	0	2	0	1	1	2	4
Grant County	Grant Co SO	Adult Male	2	0	0	0	2	0	0	0	0	2
County		Total	2	0	0	0	2	0	0	0	0	2

			Crimes Ag Persons	jainst				Crimes Ag Property	gainst			Total
			Assault Offenses	Forcible Sex Offenses	Murder	Other Crimes Against Persons	Total	Burglary/ B&E	Larceny	Other Crimes Against Property	Total	
Grant	Petersburg	Adult Female	2	0	0	0	2	0	0	1	1	3
County	SP	Adult Male	7	1	0	0	8	0	0	1	1	9
		Total	9	1	0	0	10	0	0	2	2	12
	Total		11	1	0	0	12	0	0	2	2	14
Greenbrier	Greenbrier Co SO	Adult Female	3	0	0	0	3	0	0	0	0	3
County	0030	Adult Male	4	0	0	0	4	0	1	0	1	5
		Juvenile Male	0	0	0	0	0	0	0	1	1	1
		Total	7	0	0	0	7	0	1	1	2	9
	Lewisburg PD	Adult Male	0	0	0	0	0	0	1	0	1	1
		Total	0	0	0	0	0	0	1	0	1	1
	Lewisburg SP		1	0	0	0	1	0	1	0	1	2
		Juvenile Male	0	0	0	0	0	0	2	0	2	2
		Total	1	0	0	0	1	0	3	0	3	4
	Rainelle SP	Adult Male	1	0	0	0	1	0	0	0	0	1
		Total	1	0	0	0	1	0	0	0	0	1
	White Sulphur	Adult Female	2	0	0	0	2	0	0	0	0	2
	Springs PD	Adult Male	1	0	0	0	1	0	0	0	0	1
		Total	3	0	0	0	3	0	0	0	0	3
	Total		12	0	0	0	12	0	5	1	6	18

			Crimes Ag Persons	jainst				Crimes Ag Property	gainst			Total
			Assault Offenses	Forcible Sex Offenses	Murder	Other Crimes Against Persons	Total	Burglary/ B&E	Larceny	Other Crimes Against Property	Total	
Hampshire	Capon Bridge	Adult Male	1	0	0	0	1	0	0	0	0	1
County	PD	Total	1	0	0	0	1	0	0	0	0	1
	DNR - 2 - Hampshire	Adult Male	1	0	0	0	1	0	0	0	0	1
	патірыше	Total	1	0	0	0	1	0	0	0	0	1
	Hampshire Co SO	Adult Female	1	0	0	0	1	0	0	0	0	1
	00 30	Adult Male	4	0	0	0	4	0	0	0	0	4
		Total	5	0	0	0	5	0	0	0	0	5
	Romney PD	Adult Female	1	0	0	0	1	0	0	0	0	1
		Total	1	0	0	0	1	0	0	0	0	1
	Romney SP	Adult Female	15	0	0	0	15	0	0	1	1	16
		Adult Male	23	0	0	0	23	0	0	3	3	26
		Juvenile Female	2	0	0	0	2	0	0	1	1	3
		Juvenile Male	8	0	0	0	8	0	0	0	0	8
		Total	48	0	0	0	48	0	0	5	5	53
To	Total		56	0	0	0	56	0	0	5	5	61
Hancock County	Chester PD	Adult Female	0	0	0	0	0	1	0	0	1	1
Journey		Juvenile Male	1	0	0	0	1	0	0	0	0	1
		Total	1	0	0	0	1	1	0	0	1	2
	Hancock Co	Adult Male	2	0	0	0	2	0	0	0	0	2

			Crimes Ag Persons	gainst				Crimes Ag Property	gainst			Total
			Assault Offenses	Forcible Sex Offenses	Murder	Other Crimes Against Persons	Total	Burglary/ B&E	Larceny	Other Crimes Against Property	Total	
Hancock	Hancock Co	Total	2	0	0	0	2	0	0	0	0	2
County	New	Adult Female	1	0	0	0	1	0	0	0	0	1
	Cumberland SP	Adult Male	1	0	0	0	1	0	0	0	0	1
		Total	2	0	0	0	2	0	0	0	0	2
	Weirton PD		0	0	0	0	0	0	0	1	1	1
		Adult Female	1	0	0	0	1	0	0	0	0	1
		Adult Male	7	0	0	0	7	0	0	1	1	8
		Juvenile Female	1	0	0	0	1	0	0	1	1	2
		Total	9	0	0	0	9	0	0	3	3	12
	Total		14	0	0	0	14	1	0	3	4	18
Hardy	Moorefield PD	Adult Female	1	0	0	0	1	0	0	0	0	1
County	PD	Adult Male	1	0	0	0	1	0	0	0	0	1
		Juvenile Male	1	0	0	0	1	0	0	0	0	1
		Total	3	0	0	0	3	0	0	0	0	3
	Moorefield SP	Adult Female	6	0	0	0	6	0	2	4	6	12
	OI .	Adult Male	12	1	0	0	13	2	0	0	2	15
		Total	18	1	0	0	19	2	2	4	8	27
	Wardensville PD	Adult Male	0	0	0	0	0	0	0	1	1	1
		Total	0	0	0	0	0	0	0	1	1	1

			Crimes Ag Persons	gainst				Crimes Ag Property	jainst			Total
			Assault Offenses	Forcible Sex Offenses	Murder	Other Crimes Against Persons	Total	Burglary/ B&E	Larceny	Other Crimes Against Property	Total	
Hardy	Total		21	1	0	0	22	2	2	5	9	31
Harrison County	Bridgeport PD	Adult Female	6	0	0	0	6	0	0	0	0	6
County	FD	Adult Male	3	0	0	0	3	0	0	0	0	3
		Juvenile Male	0	0	0	0	0	0	1	0	1	1
		Total	9	0	0	0	9	0	1	0	1	10
	Bridgeport SP	Adult Female	4	0	0	0	4	0	0	1	1	5
		Adult Male	2	0	0	0	2	0	0	1	1	3
		Juvenile Female	1	0	0	0	1	0	0	0	0	1
		Total	7	0	0	0	7	0	0	2	2	9
	Clarksburg PD	Adult Female	6	0	0	0	6	1	2	4	7	13
		Adult Male	29	0	0	0	29	0	19	8	27	56
		Juvenile Male	12	1	0	0	13	0	0	0	0	13
		Total	47	1	0	0	48	1	21	12	34	82
	Harrison Co SO	Adult Female	6	0	0	0	6	0	1	2	3	9
		Adult Male	19	0	0	0	19	3	2	4	9	28
		Juvenile Female	1	0	0	0	1	0	0	0	0	1
		Juvenile Male	5	0	0	0	5	0	0	1	1	6
		Total	31	0	0	0	31	3	3	7	13	44
	Nutter Fort PD	Adult Female	2	0	0	0	2	0	0	0	0	2
		Adult Male	3	0	0	0	3	0	0	0	0	3

			Crimes Ag Persons	ainst				Crimes Ag Property	gainst			Total
			Assault Offenses	Forcible Sex Offenses	Murder	Other Crimes Against Persons	Total	Burglary/ B&E	Larceny	Other Crimes Against Property	Total	
Harrison	Nutter Fort	Total	5	0	0	0	5	0	0	0	0	5
County	Shinnston PD	Adult Female	1	0	0	0	1	0	0	0	0	1
	PD	Adult Male	1	0	0	0	1	0	0	0	0	1
		Juvenile Male	1	0	0	0	1	0	2	0	2	3
		Total	3	0	0	0	3	0	2	0	2	5
	Stonewood PD	Adult Male	1	0	0	0	1	0	0	0	0	1
		Total	1	0	0	0	1	0	0	0	0	1
	Total		103	1	0	0	104	4	27	21	52	156
Jackson County	Jackson Co SO	Adult Female	2	0	0	0	2	0	0	0	0	2
County		Adult Male	8	0	0	0	8	1	0	1	2	10
		Total	10	0	0	0	10	1	0	1	2	12
	Ravenswood PD	Adult Male	1	0	0	0	1	0	0	0	0	1
		Juvenile Female	1	0	0	0	1	0	0	0	0	1
		Total	2	0	0	0	2	0	0	0	0	2
	Ripley PD	Adult Male	3	0	0	0	3	0	0	0	0	3
		Juvenile Male	1	0	0	0	1	0	0	0	0	1
		Total	4	0	0	0	4	0	0	0	0	4
		Adult Male	3	0	0	0	3	0	0	0	0	3
		Total	3	0	0	0	3	0	0	0	0	3

			Crimes Ag Persons	ainst				Crimes Ag Property	jainst			Total
			Assault Offenses	Forcible Sex Offenses	Murder	Other Crimes Against Persons	Total	Burglary/ B&E	Larceny	Other Crimes Against Property	Total	
Jackson	Total		19	0	0	0	19	1	0	1	2	21
Jefferson	Charles Town	Adult Male	0	0	0	0	0	0	0	1	1	1
County	PD	Total	0	0	0	0	0	0	0	1	1	1
	Jefferson Co SO	Juvenile Male	0	0	0	0	0	1	1	1	3	3
	30	Total	0	0	0	0	0	1	1	1	3	3
	Kearneysville SP	Adult Female	2	0	0	1	3	0	0	0	0	3
	OI .	Adult Male	4	0	0	1	5	1	1	2	4	9
		Juvenile Female	0	0	0	0	0	0	0	1	1	1
		Juvenile Male	3	0	0	0	3	0	0	0	0	3
		Total	9	0	0	2	11	1	1	3	5	16
	Ranson PD	Adult Male	0	0	0	0	0	0	1	0	1	1
		Total	0	0	0	0	0	0	1	0	1	1
	Total		9	0	0	2	11	2	3	5	10	21
Kanawha County	Charleston PD	Adult Female	108	0	0	2	110	8	4	21	33	143
County		Adult Male	226	3	0	1	230	10	18	48	76	306
		Juvenile Female	28	0	0	0	28	0	4	0	4	32
		Juvenile Male	39	2	0	1	42	0	0	4	4	46
		Total	401	5	0	4	410	18	26	73	117	527
	Dunbar PD	Adult Female	3	0	0	0	3	0	1	1	2	5

			Crimes Ag Persons	gainst				Crimes Ag Property	ainst			Total
			Assault Offenses	Forcible Sex Offenses	Murder	Other Crimes Against Persons	Total	Burglary/ B&E	Larceny	Other Crimes Against Property	Total	
Kanawha County	Dunbar PD	Adult Male	12	0	0	0	12	1	2	0	3	15
		Juvenile Female	1	0	0	0	1	0	0	0	0	1
		Juvenile Male	2	0	0	0	2	0	0	1	1	3
		Total	18	0	0	0	18	1	3	2	6	24
	FIRE MARSHAL -	Adult Male	0	0	0	0	0	0	0	1	1	1
	Kanawha	Total	0	0	0	0	0	0	0	1	1	1
	SO	Adult Female	52	0	0	0	52	1	1	3	5	57
	30	Adult Male	114	0	0	1	115	8	5	23	36	151
	_	Juvenile Female	5	0	0	0	5	0	0	0	0	5
		Juvenile Male	11	0	0	0	11	0	1	0	1	12
		Total	182	0	0	1	183	9	7	26	42	225
	Nitro PD	Adult Female	4	0	0	0	4	0	3	1	4	8
		Adult Male	6	0	0	0	6	1	1	0	2	8
		Total	10	0	0	0	10	1	4	1	6	16
	Quincy SP	Adult Female	7	0	0	0	7	0	0	0	0	7
		Adult Male	4	0	0	0	4	0	1	0	1	5
	So	Juvenile Male	0	1	0	0	1	0	0	0	0	1
		Total	11	1	0	0	12	0	1	0	1	13
		Adult Female	3	0	0	0	3	0	3	1	4	7
	Charleston SP	Adult Male	11	0	0	0	11	0	5	0	5	16

			Crimes Ag Persons	jainst				Crimes Ag Property	gainst			Total
			Assault Offenses	Forcible Sex Offenses	Murder	Other Crimes Against Persons	Total	Burglary/ B&E	Larceny	Other Crimes Against Property	Total	
Kanawha	So	Juvenile Male	1	0	0	0	1	0	0	0	0	1
County	Charleston SP	Total	15	0	0	0	15	0	8	1	9	24
	South Charleston		0	0	0	0	0	0	0	1	1	1
	PD	Adult Female	8	0	0	0	8	0	1	1	2	10
		Adult Male	24	0	0	0	24	0	2	0	2	26
		Juvenile Female	3	0	0	0	3	0	0	0	0	3
		Juvenile Male	0	2	0	0	2	0	2	3	5	7
		Total	35	2	0	0	37	0	5	5	10	47
	St Albans PD	Adult Female	1	0	0	0	1	0	0	0	0	1
		Adult Male	4	0	0	0	4	0	1	1	2	6
		Juvenile Male	0	0	0	0	0	0	1	0	1	1
		Total	5	0	0	0	5	0	2	1	3	8
	WVSC Security	Adult Male	1	0	0	0	1	1	0	0	1	2
	Security	Juvenile Male	1	0	0	0	1	0	0	0	0	1
		Total	2	0	0	0	2	1	0	0	1	3
	Total		679	8	0	5	692	30	56	110	196	888
Lewis	Weston PD	Adult Male	3	0	0	0	3	0	1	1	2	5
County		Total	3	0	0	0	3	0	1	1	2	5
	Weston SP	Adult Female	0	0	0	0	0	0	0	2	2	2

			Crimes Ag Persons	jainst				Crimes Ag Property	jainst			Total
			Assault Offenses	Forcible Sex Offenses	Murder	Other Crimes Against Persons	Total	Burglary/ B&E	Larceny	Other Crimes Against Property	Total	
Lewis	Weston SP	Adult Male	1	0	0	0	1	0	1	2	3	4
County		Juvenile Male	1	0	0	0	1	0	0	0	0	1
		Total	2	0	0	0	2	0	1	4	5	7
	Total		5	0	0	0	5	0	2	5	7	12
Lincoln	Hamlin SP	Adult Female	6	0	0	0	6	0	1	0	1	7
County		Adult Male	13	0	0	0	13	0	1	4	5	18
		Juvenile Female	1	0	0	0	1	0	0	0	0	1
		Juvenile Male	2	0	0	0	2	0	1	0	1	3
		Total	22	0	0	0	22	0	3	4	7	29
	Total		22	0	0	0	22	0	3	4	7	29
Logan County	Chapmanville PD	Adult Male	1	0	0	0	1	1	1	0	2	3
County	FD	Juvenile Male	1	0	0	0	1	0	0	0	0	1
		Total	2	0	0	0	2	1	1	0	2	4
	Logan Co SO	Adult Male	2	0	0	0	2	0	0	0	0	2
		Total	2	0	0	0	2	0	0	0	0	2
		Adult Female	1	0	0	0	1	0	0	1	1	2
		Total	1	0	0	0	1	0	0	1	1	2
	Logan SP	Adult Female	9	0	0	0	9	0	4	2	6	15
		Adult Male	18	0	0	0	18	0	3	5	8	26

			Crimes Ag Persons	jainst				Crimes Aq Property	gainst			Total
			Assault Offenses	Forcible Sex Offenses	Murder	Other Crimes Against Persons	Total	Burglary/ B&E	Larceny	Other Crimes Against Property	Total	
Logan	Logan SP	Juvenile Male	1	0	0	0	1	0	0	0	0	1
County		Total	28	0	0	0	28	0	7	7	14	42
	Man PD	Adult Male	1	0	0	0	1	0	0	0	0	1
		Total	1	0	0	0	1	0	0	0	0	1
	Total		34	0	0	0	34	1	8	8	17	51
Marion County	Fairmont	Adult Female	1	0	0	0	1	0	0	0	0	1
	Campus Police	Adult Male	2	0	0	0	2	0	0	1	1	3
		Total	3	0	0	0	3	0	0	1	1	4
	Fairmont PD		0	0	0	0	0	0	2	1	3	3
		Adult Female	4	0	0	0	4	0	1	0	1	5
		Adult Male	21	0	0	0	21	0	0	3	3	24
		Juvenile Female	2	0	0	0	2	0	0	1	1	3
		Juvenile Male	2	0	0	0	2	0	0	1	1	3
		Total	29	0	0	0	29	0	3	6	9	38
	Fairmont SP	Adult Female	1	0	0	0	1	0	0	1	1	2
		Adult Male	1	0	0	0	1	0	0	1	1	2
		Total	2	0	0	0	2	0	0	2	2	4
	Marion Co SO	Adult Male	3	0	0	0	3	0	2	2	4	7
		Total	3	0	0	0	3	0	2	2	4	7

			Crimes Ag Persons	jainst				Crimes Aq Property	gainst			Total
			Assault Offenses	Forcible Sex Offenses	Murder	Other Crimes Against Persons	Total	Burglary/ B&E	Larceny	Other Crimes Against Property	Total	
Marion	Monongah	Adult Male	0	0	0	0	0	0	1	0	1	1
County	PD	Total	0	0	0	0	0	0	1	0	1	1
	Total	1	37	0	0	0	37	0	6	11	17	54
Marshall	Benwood PD	Adult Female	2	0	0	0	2	0	0	0	0	2
County		Adult Male	2	0	0	0	2	0	0	0	0	2
		Total	4	0	0	0	4	0	0	0	0	4
	DNR - 1 - Marshall	Adult Male	0	0	0	0	0	0	0	1	1	1
	Maishail	Total	0	0	0	0	0	0	0	1	1	1
	Marshall Co SO	Adult Female	13	0	0	0	13	0	1	1	2	15
	30	Adult Male	17	0	0	0	17	1	1	2	4	21
		Juvenile Female	5	0	0	0	5	0	3	2	5	10
		Juvenile Male	4	0	0	0	4	0	0	0	0	4
		Total	39	0	0	0	39	1	5	5	11	50
	Moundsville PD	Adult Female	8	0	0	0	8	0	0	1	1	9
		Adult Male	7	0	0	0	7	0	0	1	1	8
		Juvenile Male	1	0	0	0	1	0	0	0	0	1
		Total	16	0	0	0	16	0	0	2	2	18
	Moundsville SP	Adult Female	2	0	0	0	2	0	0	0	0	2
	OI .	Adult Male	3	0	0	0	3	0	0	0	0	3

			Crimes Ag Persons	ainst				Crimes Ag Property	ainst			Total
			Assault Offenses	Forcible Sex Offenses	Murder	Other Crimes Against Persons	Total	Burglary/ B&E	Larceny	Other Crimes Against Property	Total	
Marshall	Moundsville	Total	5	0	0	0	5	0	0	0	0	5
County	Total		64	0	0	0	64	1	5	8	14	78
Mason	Mason Co SO	Adult Female	3	0	0	1	4	0	0	0	0	4
County	30	Adult Male	7	0	0	0	7	0	0	1	1	8
		Juvenile Male	2	0	0	0	2	0	0	0	0	2
		Total	12	0	0	1	13	0	0	1	1	14
Mason	Mason PD	Adult Male	0	0	0	0	0	0	0	1	1	1
		Juvenile Male	1	0	0	0	1	0	0	0	0	1
		Total	1	0	0	0	1	0	0	1	1	2
	Point Pleasant PD	Adult Female	4	0	0	0	4	0	0	1	1	5
	1 loadant 1 B	Adult Male	13	0	0	0	13	1	2	2	5	18
		Juvenile Male	0	0	0	0	0	0	1	0	1	1
		Total	17	0	0	0	17	1	3	3	7	24
	Point Pleasant SP	Adult Female	1	0	0	0	1	0	0	0	0	1
		Adult Male	2	0	0	0	2	0	0	0	0	2
		Juvenile Male	1	0	0	0	1	0	0	0	0	1
		Total	4	0	0	0	4	0	0	0	0	4
	Total		34	0	0	1	35	1	3	5	9	44
McDowell	Bradshaw PD	Adult Male	0	0	0	0	0	0	1	0	1	1

			Crimes Ag Persons	jainst				Crimes Ag Property	jainst			Total
			Assault Offenses	Forcible Sex Offenses	Murder	Other Crimes Against Persons	Total	Burglary/ B&E	Larceny	Other Crimes Against Property	Total	
McDowell	Bradshaw PD	Total	0	0	0	0	0	0	1	0	1	1
County	Mc Dowell Co	Adult Female	1	0	0	0	1	0	0	1	1	2
	SO	Adult Male	6	0	0	0	6	0	1	0	1	7
		Total	7	0	0	0	7	0	1	1	2	9
	Welch PD	Adult Female	1	0	0	0	1	0	0	0	0	1
		Adult Male	3	0	0	0	3	0	0	0	0	3
		Total	4	0	0	0	4	0	0	0	0	4
	Welch SP	Adult Male	1	0	0	0	1	0	0	0	0	1
	-	Total	1	0	0	0	1	0	0	0	0	1
	Total		12	0	0	0	12	0	2	1	3	15
Mercer	Bluefield PD	Adult Female	14	0	0	0	14	0	0	1	1	15
County		Adult Male	18	0	0	0	18	1	0	2	3	21
		Juvenile Female	0	0	0	0	0	0	0	1	1	1
		Juvenile Male	3	0	0	0	3	0	0	0	0	3
		Total	35	0	0	0	35	1	0	4	5	40
	Matoaka PD	Adult Male	1	0	0	0	1	0	0	0	0	1
		Total	1	0	0	0	1	0	0	0	0	1
	Mercer Co SO	Adult Female	29	0	0	1	30	2	3	6	11	41
		Adult Male	35	0	0	0	35	3	3	5	11	46

			Crimes Ag Persons	ainst				Crimes Ag Property	ainst			Total
			Assault Offenses	Forcible Sex Offenses	Murder	Other Crimes Against Persons	Total	Burglary/ B&E	Larceny	Other Crimes Against Property	Total	
Mercer	Mercer Co	Juvenile Male	3	0	0	0	3	0	0	0	0	3
County	SO	Total	67	0	0	1	68	5	6	11	22	90
	Princeton PD	Adult Female	20	0	0	0	20	0	0	1	1	21
		Adult Male	33	0	0	0	33	0	3	2	5	38
		Juvenile Female	4	0	0	0	4	0	0	0	0	4
		Juvenile Male	1	0	0	0	1	0	0	0	0	1
		Total	58	0	0	0	58	0	3	3	6	64
	Princeton SP	Adult Female	3	0	0	0	3	0	0	0	0	3
		Adult Male	6	0	0	0	6	0	2	5	7	13
		Juvenile Female	1	0	0	0	1	0	0	0	0	1
		Total	10	0	0	0	10	0	2	5	7	17
	Total		171	0	0	1	172	6	11	23	40	212
Mineral County	Keyser PD	Adult Female	6	0	0	0	6	0	0	0	0	6
		Adult Male	9	0	0	0	9	0	0	1	1	10
		Juvenile Female	1	0	0	0	1	0	0	0	0	1
		Total	16	0	0	0	16	0	0	1	1	17
	Keyser SP	Adult Female	5	0	0	0	5	1	1	2	4	9
		Adult Male	11	0	0	0	11	1	0	0	1	12
		Juvenile Female	5	0	0	0	5	0	0	0	0	5
		Juvenile Male	5	0	0	0	5	0	0	0	0	5

			Crimes Ag Persons	gainst				Crimes Ag Property	gainst			Total
			Assault Offenses	Forcible Sex Offenses	Murder	Other Crimes Against Persons	Total	Burglary/ B&E	Larceny	Other Crimes Against Property	Total	
Mineral	Keyser SP	Total	26	0	0	0	26	2	1	2	5	31
County	Mineral Co	Adult Female	3	0	0	0	3	0	1	0	1	4
	SO	Adult Male	6	0	0	0	6	0	1	0	1	7
		Juvenile Male	1	0	0	0	1	0	0	0	0	1
		Total	10	0	0	0	10	0	2	0	2	12
	Potomac State Callege	Adult Female	0	0	0	0	0	0	1	0	1	1
	State College Police	Adult Male	0	0	0	0	0	1	2	2	5	5
		Total	0	0	0	0	0	1	3	2	6	6
	Total		52	0	0	0	52	3	6	5	14	66
Mingo	Gilbert SP		0	0	0	0	0	0	2	0	2	2
County		Adult Female	0	0	0	0	0	0	0	1	1	1
		Total	0	0	0	0	0	0	2	1	3	3
	Mingo Co SO	Adult Male	6	0	0	0	6	0	0	0	0	6
		Total	6	0	0	0	6	0	0	0	0	6
	Williamson PD	Adult Female	1	0	0	0	1	0	0	0	0	1
	PD	Adult Male	2	0	0	0	2	1	1	1	3	5
		Total	3	0	0	0	3	1	1	1	3	6
	Williamson SP	Adult Female	3	0	0	0	3	0	0	1	1	4
	or .	Adult Male	5	0	0	0	5	0	1	0	1	6

			Crimes Ag Persons	jainst				Crimes Ag Property	gainst			Total
			Assault Offenses	Forcible Sex Offenses	Murder	Other Crimes Against Persons	Total	Burglary/ B&E	Larceny	Other Crimes Against Property	Total	
Mingo	Williamson	Total	8	0	0	0	8	0	1	1	2	10
County	Total		17	0	0	0	17	1	4	3	8	25
Monongalia	Granville PD	Juvenile Female	1	0	0	0	1	0	0	0	0	1
County		Total	1	0	0	0	1	0	0	0	0	1
	Monongalia Co SO	Adult Female	4	0	0	0	4	0	3	1	4	8
	0000	Adult Male	11	0	0	0	11	0	3	12	15	26
		Juvenile Female	2	0	0	0	2	0	0	0	0	2
		Juvenile Male	1	0	0	0	1	0	0	0	0	1
		Total	18	0	0	0	18	0	6	13	19	37
	Morgantown PD	Adult Female	20	0	0	0	20	0	2	7	9	29
	FD	Adult Male	40	1	0	0	41	1	1	7	9	50
		Juvenile Female	4	0	0	0	4	0	0	1	1	5
		Juvenile Male	2	0	0	0	2	0	0	0	0	2
		Total	66	1	0	0	67	1	3	15	19	86
	Morgantown	Adult Female	12	0	0	0	12	1	2	1	4	16
	SP	Adult Male	24	0	0	0	24	3	5	7	15	39
		Juvenile Female	0	0	0	1	1	0	0	0	0	1
		Juvenile Male	3	0	0	1	4	0	0	0	0	4
		Total	39	0	0	2	41	4	7	8	19	60

			Crimes Ag Persons	ainst				Crimes Ag Property	jainst			Total
			Assault Offenses	Forcible Sex Offenses	Murder	Other Crimes Against Persons	Total	Burglary/ B&E	Larceny	Other Crimes Against Property	Total	
	Star City PD	Adult Male	0	0	0	0	0	1	0	1	2	2
Monongalia County		Total	0	0	0	0	0	1	0	1	2	2
	West Virginia University	Adult Female	0	0	0	0	0	2	1	0	3	3
	-Police	Adult Male	15	1	0	0	16	4	5	1	10	26
		Total	15	1	0	0	16	6	6	1	13	29
	Westover PD	Adult Female	8	0	0	0	8	1	2	1	4	12
		Adult Male	4	0	0	0	4	1	1	1	3	7
		Juvenile Female	1	0	0	0	1	0	0	0	0	1
		Total	13	0	0	0	13	2	3	2	7	20
	Total		152	2	0	2	156	14	25	40	79	235
Monroe County	Monroe Co SO	Adult Female	1	0	0	0	1	0	0	0	0	1
County		Adult Male	4	0	0	0	4	0	0	0	0	4
		Juvenile Male	1	0	0	0	1	0	0	0	0	1
		Total	6	0	0	0	6	0	0	0	0	6
	Union SP	Adult Male	3	0	0	0	3	1	0	2	3	6
		Total	3	0	0	0	3	1	0	2	3	6
	Total		9	0	0	0	9	1	0	2	3	12
Morgan County	Berkeley Springs SP	Adult Male	2	0	0	0	2	1	0	2	3	5
- Journey	2530 01	Juvenile Male	2	0	0	0	2	0	0	0	0	2

			Crimes Ag Persons	jainst				Crimes Ag Property	gainst			Total
			Assault Offenses	Forcible Sex Offenses	Murder	Other Crimes Against Persons	Total	Burglary/ B&E	Larceny	Other Crimes Against Property	Total	
Morgan	Berkeley	Total	4	0	0	0	4	1	0	2	3	7
County	Morgan Co SO	Adult Female	0	0	0	0	0	0	1	0	1	1
	50	Adult Male	2	0	0	0	2	0	0	0	0	2
		Juvenile Male	1	0	0	0	1	0	0	0	0	1
		Total	3	0	0	0	3	0	1	0	1	4
	Total		7	0	0	0	7	1	1	2	4	11
	Nicholas Co SO	Adult Female	10	0	0	0	10	0	0	2	2	12
	30	Adult Male	22	0	0	0	22	2	0	1	3	25
		Juvenile Female	1	0	0	0	1	0	0	0	0	1
		Juvenile Male	7	1	0	0	8	0	0	0	0	8
		Total	40	1	0	0	41	2	0	3	5	46
	Richwood SP	Juvenile Male	1	0	0	0	1	0	0	0	0	1
		Total	1	0	0	0	1	0	0	0	0	1
	Summersville PD	Adult Male	1	0	0	0	1	0	1	0	1	2
		Total	1	0	0	0	1	0	1	0	1	2
	Summersville SP	Adult Male	1	0	0	0	1	1	0	0	1	2
		Total	1	0	0	0	1	1	0	0	1	2
	Total		43	1	0	0	44	3	1	3	7	51
Ohio	Bethlehem	Adult Male	0	0	0	0	0	0	0	1	1	1

			Crimes Ag Persons	ainst				Crimes Ag Property	gainst			Total
			Assault Offenses	Forcible Sex Offenses	Murder	Other Crimes Against Persons	Total	Burglary/ B&E	Larceny	Other Crimes Against Property	Total	
Ohio	Bethlehem	Total	0	0	0	0	0	0	0	1	1	1
County	Ohio Co SO	Adult Female	8	0	2	0	10	0	1	1	2	12
		Adult Male	28	0	0	0	28	0	0	8	8	36
		Juvenile Female	6	0	0	0	6	0	0	0	0	6
		Juvenile Male	1	0	0	0	1	0	0	0	0	1
V		Total	43	0	2	0	45	0	1	9	10	55
	West Liberty	Adult Female	0	0	0	0	0	0	1	0	1	1
	College	Adult Male	1	1	0	0	2	0	1	0	1	3
		Total	1	1	0	0	2	0	2	0	2	4
	Wheeling SP	Adult Female	1	0	0	0	1	0	0	0	0	1
		Total	1	0	0	0	1	0	0	0	0	1
	Total		45	1	2	0	48	0	3	10	13	61
Pendleton	Franklin SP	Adult Female	0	0	0	0	0	1	1	0	2	2
County		Adult Male	3	0	0	0	3	0	1	1	2	5
		Juvenile Female	1	0	0	0	1	0	0	0	0	1
		Total	4	0	0	0	4	1	2	1	4	8
	Total	•	4	0	0	0	4	1	2	1	4	8
	St Marys PD	Adult Female	1	0	0	0	1	0	0	0	0	1
		Total	1	0	0	0	1	0	0	0	0	1

			Crimes Ag Persons	ainst				Crimes Ag Property	jainst			Total
			Assault Offenses	Forcible Sex Offenses	Murder	Other Crimes Against Persons	Total	Burglary/ B&E	Larceny	Other Crimes Against Property	Total	
Pleasants	Total		1	0	0	0	1	0	0	0	0	1
5	DNR - 3 -	Adult Male	1	0	0	0	1	0	0	0	0	1
Pocahontas County	Pocahontas	Total	1	0	0	0	1	0	0	0	0	1
	Marlinton PD	Adult Male	2	0	0	0	2	0	0	0	0	2
		Total	2	0	0	0	2	0	0	0	0	2
	Marlinton SP	Adult Female	3	0	0	0	3	0	0	0	0	3
		Adult Male	8	0	0	0	8	0	0	2	2	10
		Juvenile Male	1	0	0	0	1	0	0	0	0	1
		Total	12	0	0	0	12	0	0	2	2	14
	Pocahontas Co SO	Adult Female	2	0	0	0	2	0	0	0	0	2
		Adult Male	2	0	0	0	2	0	0	1	1	3
		Total	4	0	0	0	4	0	0	1	1	5
	Total		19	0	0	0	19	0	0	3	3	22
Preston County	Kingwood PD	Adult Male	0	0	0	0	0	0	0	1	1	1
County		Total	0	0	0	0	0	0	0	1	1	1
	Kingwood SP	Adult Female	0	0	0	0	0	0	0	1	1	1
		Adult Male	2	0	0	0	2	1	0	0	1	3
		Juvenile Female	0	2	0	0	2	0	0	0	0	2
		Juvenile Male	0	1	0	0	1	0	0	0	0	1

			Crimes Ag Persons	jainst				Crimes Ag Property	jainst			Total
			Assault Offenses	Forcible Sex Offenses	Murder	Other Crimes Against Persons	Total	Burglary/ B&E	Larceny	Other Crimes Against Property	Total	
Preston	Kingwood SP	Total	2	3	0	0	5	1	0	1	2	7
County	Preston Co SO	Adult Male	1	0	0	0	1	0	0	1	1	2
	50	Juvenile Female	0	0	0	0	0	1	0	0	1	1
		Juvenile Male	1	0	0	0	1	0	0	0	0	1
		Total	2	0	0	0	2	1	0	1	2	4
	Total		4	3	0	0	7	2	0	3	5	12
Putnam County	Hurricane PD	Adult Male	1	0	0	0	1	0	0	0	0	1
		Juvenile Male	1	0	0	0	1	0	0	0	0	1
		Total	2	0	0	0	2	0	0	0	0	2
	Putnam Co SO	Adult Female	19	0	0	0	19	2	0	0	2	21
	30	Adult Male	42	0	0	0	42	1	5	4	10	52
		Juvenile Female	1	0	0	0	1	0	0	0	0	1
		Juvenile Male	0	0	0	1	1	0	0	0	0	1
		Total	62	0	0	1	63	3	5	4	12	75
	Teays Valley	Adult Male	3	0	0	0	3	0	0	1	1	4
	SP J	Juvenile Male	1	0	0	0	1	0	0	0	0	1
		Total	4	0	0	0	4	0	0	1	1	5
		Adult Male	0	0	0	0	0	0	1	0	1	1
		Juvenile Female	1	0	0	0	1	0	0	0	0	1

			Crimes Ag Persons	gainst				Crimes Ag Property	jainst			Total
			Assault Offenses	Forcible Sex Offenses	Murder	Other Crimes Against Persons	Total	Burglary/ B&E	Larceny	Other Crimes Against Property	Total	
Putnam	Winfield PD	Juvenile Male	1	0	0	0	1	0	0	0	0	1
County		Total	2	0	0	0	2	0	1	0	1	3
	Winfield SP	Adult Female	1	0	0	0	1	0	1	0	1	2
		Adult Male	1	0	0	0	1	0	0	0	0	1
		Juvenile Female	1	0	0	0	1	0	0	0	0	1
		Total	3	0	0	0	3	0	1	0	1	4
	Total		73	0	0	1	74	3	7	5	15	89
Raleigh County	Beckley PD	Adult Female	30	0	0	0	30	0	3	15	18	48
County		Adult Male	81	1	0	1	83	0	7	11	18	101
		Juvenile Female	8	0	0	0	8	0	0	0	0	8
		Juvenile Male	23	0	0	0	23	0	0	1	1	24
		Total	142	1	0	1	144	0	10	27	37	181
	Beckley SP	Adult Female	0	0	0	1	1	0	0	2	2	3
		Adult Male	5	0	0	0	5	0	0	1	1	6
		Juvenile Male	1	0	0	0	1	0	0	0	0	1
		Total	6	0	0	1	7	0	0	3	3	10
	Mabscott PD	Juvenile Female	1	0	0	0	1	0	0	0	0	1
		Juvenile Male	1	0	0	0	1	0	0	0	0	1
		Total	2	0	0	0	2	0	0	0	0	2

			Crimes Ag Persons	jainst				Crimes Ag Property	jainst			Total
			Assault Offenses	Forcible Sex Offenses	Murder	Other Crimes Against Persons	Total	Burglary/ B&E	Larceny	Other Crimes Against Property	Total	
Raleigh	Raleigh Co SO		1	0	0	0	1	0	0	0	0	1
County	30	Adult Female	32	0	0	0	32	0	1	4	5	37
		Adult Male	67	0	0	0	67	1	2	11	14	81
		Juvenile Female	13	0	0	0	13	0	0	0	0	13
		Juvenile Male	16	0	0	0	16	0	1	1	2	18
		Total	129	0	0	0	129	1	4	16	21	150
	Total		279	1	0	2	282	1	14	46	61	343
Randolph County	Elkins PD	Adult Female	3	0	0	0	3	0	1	3	4	7
County		Adult Male	7	0	0	0	7	0	1	1	2	9
		Juvenile Female	4	0	0	0	4	0	0	0	0	4
		Juvenile Male	3	0	0	0	3	0	0	0	0	3
		Total	17	0	0	0	17	0	2	4	6	23
	Elkins SP	Adult Female	4	0	0	0	4	0	2	0	2	6
		Adult Male	6	0	0	0	6	0	2	1	3	9
		Juvenile Female	1	0	0	0	1	0	1	0	1	2
		Juvenile Male	1	0	0	0	1	0	0	0	0	1
		Total	12	0	0	0	12	0	5	1	6	18
	Randolph Co SO	Adult Male	1	0	0	0	1	0	0	0	0	1
		Total	1	0	0	0	1	0	0	0	0	1

			Crimes Ag Persons	jainst				Crimes Ag Property	jainst			Total
			Offenses Sex Crimes B&E Crires Against Against		Other Crimes Against Property	Total						
Randolph	Total		30	0	0	0	30	0	7	5	12	42
Ritchie	Harrisville SP	Adult Male	4	0	0	0	4	0	0	1	1	5
County		Total	4	0	0	0	4	0	0	1	1	5
	Ritchie Co SO	Juvenile Female	1	0	0	0	1	0	0	0	0	1
		Total	1	0	0	0	1	0	0	0	0	1
	Total		5	0	0	0	5	0	0	1	1	6
Roane County	Roane Co SO	Adult Male	3	0	0	0	3	0	0	0	0	3
County		Juvenile Female	1	0	0	0	1	0	0	0	0	1
		Total	4	0	0	0	4	0	0	0	0	4
	Spencer PD	Adult Male	4	0	0	0	4	1	0	0	1	5
		Juvenile Female	0	0	0	0	0	0	1	0	1	1
		Juvenile Male	2	0	0	0	2	0	0	0	0	2
		Total	6	0	0	0	6	1	1	0	2	8
	Spencer SP	Adult Male	1	0	0	0	1	1	0	0	1	2
		Juvenile Male	0	0	0	0	0	1	0	0	1	1
		Total	1	0	0	0	1	2	0	0	2	3
	Total		11	0	0	0	11	3	1	0	4	15
Summers County	Hinton PD	Adult Male	1	0	0	0	1	0	0	0	0	1
Journey		Total	1	0	0	0	1	0	0	0	0	1

			Crimes Ag Persons	jainst				Crimes Ag Property	jainst			Total
			Assault Offenses	Forcible Sex Offenses	Murder	Other Crimes Against Persons	Total	Burglary/ B&E	Larceny	Other Crimes Against Property	Total	
Summers	Summers Co	Adult Male	1	0	0	0	1	0	0	0	0	1
County	SO	Total	1	0	0	0	1	0	0	0	0	1
	Total	1	2	0	0	0	2	0	0	0	0	2
Taylor	Grafton PD	Adult Male	1	0	0	0	1	0	0	0	0	1
County		Total	1	0	0	0	1	0	0	0	0	1
	Total		1	0	0	0	1	0	0	0	0	1
Tucker	Parsons SP	Adult Female	1	0	0	0	1	0	0	1	1	2
County		Adult Male	3	0	0	0	3	0	0	1	1	4
		Total	4	0	0	0	4	0	0	2	2	6
	Total		4	0	0	0	4	0	0	2	2	6
Tyler	Paden City	Adult Female	2	0	0	0	2	0	0	0	0	2
County	PD	Total	2	0	0	0	2	0	0	0	0	2
	Total		2	0	0	0	2	0	0	0	0	2
Upshur	Buckhannon PD	Adult Female	2	0	0	0	2	0	0	0	0	2
County	PD	Adult Male	2	0	0	0	2	0	0	0	0	2
		Total	4	0	0	0	4	0	0	0	0	4
	Buckhannon SP	Adult Female	5	0	0	0	5	2	0	2	4	9
	Ji	Adult Male	10	1	0	0	11	0	2	5	7	18
		Juvenile Male	4	0	0	0	4	0	0	0	0	4

			Crimes Against Persons					Crimes Ag Property	jainst			Total
			Assault Offenses	Forcible Sex Offenses	Murder	Other Crimes Against Persons	Total	Burglary/ B&E	Larceny	Other Crimes Against Property	Total	
Upshur	Buckhannon	Total	19	1	0	0	20	2	2	7	11	31
County	Upshur Co	Adult Female	2	0	0	0	2	0	0	0	0	2
	SO	Adult Male	3	0	0	0	3	0	0	1	1	4
		Total	5	0	0	0	5	0	0	1	1	6
	Total		28	1	0	0	29	2	2	8	12	41
Wayne County	Kenova PD	Adult Female	4	0	0	0	4	0	0	1	1	5
County		Adult Male	4	0	0	0	4	0	0	0	0	4
		Total	8	0	0	0	8	0	0	1	1	9
	Wayne Co SO	Adult Female	8	0	0	0	8	0	0	0	0	8
	30	Adult Male	12	0	0	0	12	3	2	1	6	18
		Total	20	0	0	0	20	3	2	1	6	26
	Wayne PD	Adult Male	1	0	0	0	1	0	1	0	1	2
		Total	1	0	0	0	1	0	1	0	1	2
	Wayne SP	Adult Female	2	0	0	0	2	0	0	1	1	3
		Adult Male	8	0	0	0	8	0	1	3	4	12
		Total	10	0	0	0	10	0	1	4	5	15
	Total		39	0	0	0	39	3	4	6	13	52
Webster County	Upperglade SP	Adult Female	4	0	0	0	4	0	3	3	6	10
Journey		Adult Male	4	0	0	0	4	0	0	1	1	5

			Crimes Ag Persons	jainst				Crimes Ag Property	gainst			Total
			Assault Offenses	Forcible Sex Offenses	Murder	Other Crimes Against Persons	Total	Burglary/ B&E	Larceny	Other Crimes Against Property	Total	
Webster	Upperglade	Juvenile Male	2	0	0	0	2	0	0	0	0	2
County	SP	Total	10	0	0	0	10	0	3	4	7	17
	Total		10	0	0	0	10	0	3	4	7	17
Wetzel	Hundred SP	Adult Female	0	0	0	0	0	0	0	1	1	1
County		Adult Male	1	0	0	0	1	0	0	0	0	1
		Juvenile Male	0	0	0	0	0	0	1	0	1	1
		Total	1	0	0	0	1	0	1	1	2	3
	New Martinsville	Adult Female	1	0	0	0	1	0	0	2	2	3
	PD	Adult Male	1	0	0	0	1	0	0	0	0	1
		Juvenile Male	1	0	0	0	1	0	0	0	0	1
		Total	3	0	0	0	3	0	0	2	2	5
	Paden City SP	Adult Male	2	0	0	0	2	0	0	1	1	3
	OI .	Juvenile Male	1	0	0	0	1	0	0	0	0	1
		Total	3	0	0	0	3	0	0	1	1	4
	Total		7	0	0	0	7	0	1	4	5	12
Wirt County	Elizabeth SP	Adult Male	1	0	0	0	1	0	1	1	2	3
County		Total	1	0	0	0	1	0	1	1	2	3
	Wirt Co SO	Juvenile Male	1	0	0	0	1	0	0	0	0	1
		Total	1	0	0	0	1	0	0	0	0	1

			Crimes Against Persons					Crimes Against Property				Total
			Assault Offenses	Forcible Sex Offenses	Murder	Other Crimes Against Persons	Total	Burglary/ B&E	Larceny	Other Crimes Against Property	Total	
Wirt	Total		2	0	0	0	2	0	1	1	2	4
Wood County	Parkersburg PD	Adult Female	9	0	0	0	9	2	0	1	3	12
County	FD	Adult Male	30	1	0	1	32	2	1	4	7	39
		Juvenile Female	6	0	0	0	6	0	1	0	1	7
		Juvenile Male	17	0	0	0	17	0	1	2	3	20
		Total	62	1	0	1	64	4	3	7	14	78
	Parkersburg SP	Adult Female	2	0	0	0	2	1	0	2	3	5
		Adult Male	11	1	0	0	12	0	1	0	1	13
		Total	13	1	0	0	14	1	1	2	4	18
	Vienna PD	Adult Female	4	0	0	0	4	0	0	0	0	4
		Adult Male	2	0	0	0	2	0	0	3	3	5
		Juvenile Female	2	0	0	0	2	0	0	0	0	2
		Juvenile Male	2	0	0	0	2	0	0	0	0	2
		Total	10	0	0	0	10	0	0	3	3	13
	Williamstown PD	Juvenile Female	4	0	0	0	4	0	0	0	0	4
		Total	4	0	0	0	4	0	0	0	0	4
	Wood Co SO	Adult Female	7	0	0	0	7	0	1	0	1	8
		Adult Male	23	0	0	0	23	0	2	7	9	32
		Juvenile Female	3	0	0	0	3	0	1	0	1	4
		Juvenile Male	4	1	0	0	5	0	0	0	0	5

			Crimes Ag Persons	Crimes Against Persons			Crimes Against Property					Total
			Assault Offenses	Forcible Sex Offenses	Murder	Other Crimes Against Persons	Total	Burglary/ B&E	Larceny	Other Crimes Against Property	Total	
Wood	Wood Co SO	Total	37	1	0	0	38	0	4	7	11	49
County	Total		126	3	0	1	130	5	8	19	32	162
Wyoming	Oceana PD	Adult Female	2	0	0	0	2	0	0	0	0	2
County		Adult Male	4	0	0	0	4	0	0	0	0	4
		Total	6	0	0	0	6	0	0	0	0	6
	Wyoming Co SO	Adult Female	2	0	0	0	2	0	0	0	0	2
	30	Adult Male	2	0	0	0	2	0	0	0	0	2
		Total	4	0	0	0	4	0	0	0	0	4
	Total		10	0	0	0	10	0	0	0	0	10
Total			2,567	33	2	19	2,621	113	253	456	822	3,443

## 2004

CO	LIN	ITV
CU	UIV	

AGENCY

## OFFENSE CATEGORY

OFFENSE

bour	County	TOTAL		565
Barbo	our Co S	0	TOTAL	76
	ASSA	ULT OFFEN	SES	1
		Simple Assa	ult	1
	BURG	SLARY/BRE	AKING & ENTERING	2
		Burglary/Bre	aking & Entering	2
	LARC	ENY/THEFT	OFFENSES	1
		All Other Lar	ceny	
		Theft From M	lotor Vehicle	
		Theft of Moto	or Vehicle Parts/Accessories	
	МОТО	OR VEHICLE	THEFT	
		<b>Motor Vehicl</b>	e Theft	
	COU	NTERFEITING	G/FORGERY	
		Counterfeitin	g/Forgery	
	DEST	RUCTION/D	AMAGE/VANDALISM OF PROPEI	RTY 2
		Destruction/l	Damage/Vandalism of Property	2
	DRUG	NARCOTIC	OFFENSES	
		Drug/Narcoti	c Violations	
	WEA	PON LAW VI	OLATIONS	
		Weapon Law	Violations	
Belin	gton PD		TOTAL	9
	BURG	SLARY/BRE	AKING & ENTERING	
		Burglary/Bre	aking & Entering	
	LARC	ENY/THEFT	OFFENSES	
		All Other Lar	ceny	
		Shoplifting		
		Theft From C	oin Operated Machine or Device	
		Theft From M	lotor Vehicle	
	COU	NTERFEITING	G/FORGERY	
		Counterfeitin	g/Forgery	
	DEST	RUCTION/D	AMAGE/VANDALISM OF PROPE	RTY
		Destruction/I	Damage/Vandalism of Property	
DNR	- 1 - Bark	oour	TOTAL	1
	WEAI	ON LAW VI	OLATIONS	
		Weapon Law	Violations	

## 2004

		м	_	~
	u	N		T.

AGENCY

## OFFENSE CATEGORY

	# OF	OFFENSES
FIRE MARSHAL - Barbour	TOTAL	1
ARSON		1
Arson		1
Philippi PD	TOTAL	250
ASSAULT OFFENSES		100
Aggravated Assault		8
Intimidation		18
Simple Assault		74
<b>BURGLARY/BREAKING</b>	& ENTERING	32
Burglary/Breaking &	Entering	32
LARCENY/THEFT OFFER	NSES	56
Shoplifting		12
Theft From Building		27
Theft From Motor Ve	hicle	17
MOTOR VEHICLE THEFT	Г	3
Motor Vehicle Theft		3
COUNTERFEITING/FOR	GERY	2
Counterfeiting/Forge	•	2
	E/VANDALISM OF PROPERTY	42
	/Vandalism of Property	42
STOLEN PROPERTY OF		1
Stolen Property Offe		1
DRUG/NARCOTIC OFFE		11
Drug/Narcotic Violat		11
WEAPON LAW VIOLATIO		3
Weapon Law Violation	JIIS .	3

## 2004

~	AL LA	ITV
w	JUJN	1 I T

## AGENCY

## OFFENSE CATEGORY

OFFENSE

HOMICIDE OFFENSES  Murder and Nonnegligent Manslaughter  SEX OFFENSES, FORCIBLE  Forcible Fondling  Forcible Rape  ASSAULT OFFENSES  Aggravated Assault	5.
SEX OFFENSES, FORCIBLE Forcible Fondling Forcible Rape ASSAULT OFFENSES Aggravated Assault	5.
Forcible Fondling Forcible Rape  ASSAULT OFFENSES  Aggravated Assault	5.
Forcible Rape  ASSAULT OFFENSES  Aggravated Assault	5.
ASSAULT OFFENSES Aggravated Assault	5.
Aggravated Assault	•
Intimidation	
Intimidation	
Simple Assault	4
<b>BURGLARY/BREAKING &amp; ENTERING</b>	2
Burglary/Breaking & Entering	2
LARCENY/THEFT OFFENSES	4:
All Other Larceny	1
Theft From Building	1
Theft From Coin Operated Machine or Device	
Theft From Motor Vehicle	
Theft of Motor Vehicle Parts/Accessories	
MOTOR VEHICLE THEFT	
Motor Vehicle Theft	
ARSON	
Arson	
COUNTERFEITING/FORGERY	
Counterfeiting/Forgery	
DESTRUCTION/DAMAGE/VANDALISM OF PROPE	RTY 5
Destruction/Damage/Vandalism of Property	5
FRAUD OFFENSES	;
False Pretenses/Swindle/Confidence Game	
STOLEN PROPERTY OFFENSES	;
Stolen Property Offenses	
DRUG/NARCOTIC OFFENSES	2
Drug Equipment Violations	
Drug/Narcotic Violations	2
WEAPON LAW VIOLATIONS	;
Weapon Law Violations	

## 2004

#### COUNTY

#### AGENCY

#### OFFENSE CATEGORY

#### OFFENSE

Berkeley Co SO TOTAL	293
HOMICIDE OFFENSES	2
Murder and Nonnegligent Manslaughter	1
Negligent Manslaughter	1
SEX OFFENSES, FORCIBLE	2
Forcible Fondling	1
Forcible Rape	1
SEX OFFENSES, NONFORCIBLE	1
Incest	1
ASSAULT OFFENSES	150
Aggravated Assault	29
Intimidation	109
Simple Assault	12
KIDNAPING/ABDUCTION	1
Kidnaping/Abduction	1
ROBBERY	1
Robbery	1
<b>BURGLARY/BREAKING &amp; ENTERING</b>	15
Burglary/Breaking & Entering	15
LARCENY/THEFT OFFENSES	50
All Other Larceny	39
Shoplifting	4
Theft From Building	1
Theft From Motor Vehicle	5
Theft of Motor Vehicle Parts/Accessorie	s 1
MOTOR VEHICLE THEFT	25
Motor Vehicle Theft	25
ARSON	1
Arson	1
COUNTERFEITING/FORGERY	14
Counterfeiting/Forgery	14
DESTRUCTION/DAMAGE/VANDALISM OF	PROPERTY 9
Destruction/Damage/Vandalism of Prop	erty 9
EMBEZZLEMENT	1
Embezzlement	1
FRAUD OFFENSES	10
False Pretenses/Swindle/Confidence Ga	ime 8

## 

COUNTY	
AGEN	CY
	OFFENSE CATEGORY
	OFFENSE

		# OF OFFEN	SES
Impersonation			2
STOLEN PROPERTY OFFENSES			10
Stolen Property Offenses			10
DRUG/NARCOTIC OFFENSES			1
Drug/Narcotic Vid	olations		1
DNR - 2 - Berkeley	TOTAL	7	
DRUG/NARCOTIC OFFENSES			6
Drug/Narcotic Violations			6
WEAPON LAW VIOLATIONS			1
Weapon I aw Vio	Weapon Law Violations		4

## 2004

~	AL LA	ITV
w	JUJN	1 I T

## AGENCY

#### OFFENSE CATEGORY

OFFENSE

artinsburg PD	TOTAL	1,900
HOMICIDE OFFENSES		1
Murder and Nonne	gligent Manslaughter	1
SEX OFFENSES, FORC	IBLE	17
Forcible Fondling		10
Forcible Rape		3
Forcible Sodomy		3
Sexual Assault Witl	n An Object	2
SEX OFFENSES, NONF	ORCIBLE	1
Statutory Rape		1
ASSAULT OFFENSES		303
Aggravated Assault	t	61
Intimidation		32
Simple Assault		219
KIDNAPING/ABDUCTIO	N	5
Kidnaping/Abduction	on	5
ROBBERY		37
Robbery		37
BURGLARY/BREAKING	& ENTERING	154
Burglary/Breaking	& Entering	154
LARCENY/THEFT OFFE	NSES	786
All Other Larceny		328
Purse-snatching		3
Shoplifting		285
Theft From Building	3	1
Theft From Motor V	ehicle	170
MOTOR VEHICLE THEF	т	72
Motor Vehicle Theft	t	72
ARSON		13
Arson		13
COUNTERFEITING/FOR	RGERY	97
Counterfeiting/Forg	•	97
	E/VANDALISM OF PROPERTY	136
_	e/Vandalism of Property	136
EMBEZZLEMENT		16
Embezzlement		16
FRAUD OFFENSES		51

## 2004

20	HAI	TV
CO	UN	IY

AGENCY

#### OFFENSE CATEGORY

	# OF OFFENSES	
Credit Card/Automatic Teller Fraud	15	
False Pretenses/Swindle/Confidence Game	32	
Impersonation	3	
Welfare Fraud	1	
STOLEN PROPERTY OFFENSES	22	
Stolen Property Offenses	22	
DRUG/NARCOTIC OFFENSES	148	
Drug Equipment Violations	1	
Drug/Narcotic Violations	147	
PROSTITUTION OFFENSES	6	
Assisting or Promoting Prostitution	2	
Prostitution	4	
WEAPON LAW VIOLATIONS	24	
Weapon Law Violations	24	

## 2004

~	AL LA	ITV
w	JUJN	1 I T

## AGENCY

#### OFFENSE CATEGORY

OFFENSE

Martinsburg SP	TOTAL	1,805
HOMICIDE OFFENS	ES	1
Murder and Nor	nnegligent Manslaughter	1
SEX OFFENSES, FO	RCIBLE	20
Forcible Fondlin	ng	6
Forcible Rape		3
Forcible Sodom	ny	3
Sexual Assault	With An Object	8
SEX OFFENSES, NO	NFORCIBLE	3
Statutory Rape		3
ASSAULT OFFENSE	ES .	354
Aggravated Ass	sault	81
Intimidation		56
Simple Assault		220
KIDNAPING/ABDUC	TION	4
Kidnaping/Abdu	uction	4
ROBBERY		14
Robbery		14
BURGLARY/BREAK	ING & ENTERING	203
Burglary/Breaki	ing & Entering	203
LARCENY/THEFT O	FFENSES	497
All Other Larce	ny	71
Shoplifting		14
Theft From Buil	ding	131
Theft From Mot	or Vehicle	116
Theft of Motor \	/ehicle Parts/Accessories	168
MOTOR VEHICLE TI	HEFT	62
Motor Vehicle T	heft	62
ARSON		5
Arson		5
COUNTERFEITING/F	FORGERY	75
Counterfeiting/I	Forgery	75
DESTRUCTION/DAN	MAGE/VANDALISM OF PROPERTY	249
Destruction/Dar	mage/Vandalism of Property	249
<b>EMBEZZLEMENT</b>		4
Embezzlement		4
EVTORTION/DL ACK	TRA A II	

## 2004

COUN.	ΤY	
	AG	ENCY

#### OFFENSE CATEGORY

		# OF OFFENSES
	Extortion/Blackmail	1
	FRAUD OFFENSES	41
	False Pretenses/Swindle/Confidence Game	36
	Impersonation	5
	STOLEN PROPERTY OFFENSES	36
	Stolen Property Offenses	36
	DRUG/NARCOTIC OFFENSES	214
	Drug Equipment Violations	6
	Drug/Narcotic Violations	208
	WEAPON LAW VIOLATIONS	16
	Weapon Law Violations	16
	tf Eastern Panhandle Drug & Vio TOTAL	1
	PORNOGRAPHY/OBSCENE MATERIAL	1
	Pornography/Obscene Material	1
Boone	County TOTAL	1050

## 2004

$\sim$		VIT.	v
UU	וטי	VI	1

## AGENCY

#### OFFENSE CATEGORY

OFFENSE

Boone Co SO	TOTAL	178
SEX OFFENSES, FOR	CIBLE	3
Forcible Fondling		2
Forcible Rape		1
ASSAULT OFFENSES		57
Aggravated Assau	ılt	10
Intimidation		22
Simple Assault		25
KIDNAPING/ABDUCTI	ON	1
Kidnaping/Abduct	tion	1
ROBBERY		1
Robbery		1
BURGLARY/BREAKIN	G & ENTERING	30
Burglary/Breaking	& Entering	30
LARCENY/THEFT OFF	ENSES	29
All Other Larceny		17
Shoplifting		1
Theft From Buildin	ng	5
Theft From Motor	Vehicle	4
Theft of Motor Vel	nicle Parts/Accessories	2
MOTOR VEHICLE THE	FT	21
Motor Vehicle The	eft	21
DESTRUCTION/DAMA	GE/VANDALISM OF PROPERTY	32
Destruction/Dama	ge/Vandalism of Property	32
DRUG/NARCOTIC OF	FENSES	1
Drug/Narcotic Vio	lations	1
WEAPON LAW VIOLA	TIONS	3
Weapon Law Viola	ations	3

## 2004

~	AL LA	ITV
w	JUJN	1 I T

## AGENCY

#### OFFENSE CATEGORY

OFFENSE

Danville SP	TOTAL	552
SEX OFFENSES, FORCIBLE		5
Forcible Fondling		4
Forcible Rape		1
SEX OFFENSES, NONFORC	IBLE	1
Incest		1
ASSAULT OFFENSES		134
Aggravated Assault		19
Intimidation		32
Simple Assault		84
KIDNAPING/ABDUCTION		1
Kidnaping/Abduction		1
ROBBERY		2
Robbery		2
<b>BURGLARY/BREAKING &amp; E</b>	NTERING	54
Burglary/Breaking & Ent	ering	54
LARCENY/THEFT OFFENSE	S	168
All Other Larceny		65
Shoplifting		18
Theft From Building		23
Theft From Motor Vehicl	е	29
Theft of Motor Vehicle P	arts/Accessories	33
MOTOR VEHICLE THEFT		24
Motor Vehicle Theft		24
ARSON		5
Arson		5
COUNTERFEITING/FORGER	RY	16
Counterfeiting/Forgery		16
DESTRUCTION/DAMAGE/V/	ANDALISM OF PROPER	TY 62
Destruction/Damage/Var	ndalism of Property	62
FRAUD OFFENSES		25
False Pretenses/Swindle	/Confidence Game	21
Impersonation		3
Wire Fraud		2
STOLEN PROPERTY OFFER	NSES	2
Stolen Property Offense	s	2
DRUG/NARCOTIC OFFENSE	S	50

## 2004

$\sim$		VIT.	v
UU	וטי	VI	1

AGENCY

## OFFENSE CATEGORY

		# OF OFFENS	SES
Drug/Narcotic Violat	ions		50
WEAPON LAW VIOLATION	ONS		1
Weapon Law Violation	ons		1
DNR - 4 - Boone	TOTAL	7	
WEAPON LAW VIOLATION	ONS		7
Weapon Law Violation	ons		7
FIRE MARSHAL - Boone	TOTAL	13	
ARSON			13
Arson			13
Madison PD	TOTAL	15	
SEX OFFENSES, NONFO	ORCIBLE		1
Statutory Rape			1
ASSAULT OFFENSES			5
Simple Assault			5
BURGLARY/BREAKING	& ENTERING		1
Burglary/Breaking &	Entering		1
LARCENY/THEFT OFFEI	NSES		3
All Other Larceny			1
Theft From Building			1
Theft of Motor Vehic	le Parts/Accessories		1
MOTOR VEHICLE THEFT	Г		2
Motor Vehicle Theft			2
FRAUD OFFENSES			3
False Pretenses/Swi	ndle/Confidence Game		3

## 2004

## COUNTY

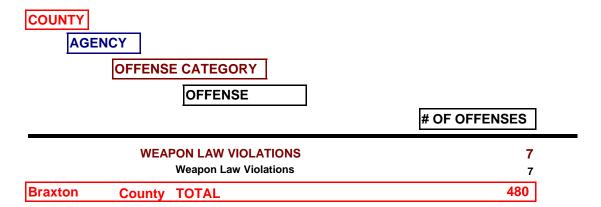
#### AGENCY

#### OFFENSE CATEGORY

OFFENSE

hitesville SP	TOTAL	285
SEX OFFENSES, F	ORCIBLE	1
Forcible Fondl	ing	1
ASSAULT OFFENS	ES	55
Aggravated As	sault	11
Intimidation		10
Simple Assaul	t	34
ROBBERY		1
Robbery		1
BURGLARY/BREAK	KING & ENTERING	29
Burglary/Breal	king & Entering	29
LARCENY/THEFT (	OFFENSES	72
All Other Larce	eny	44
Pocket-picking	1	1
Purse-snatchii	ng	1
Shoplifting		3
Theft From Bu	ilding	3
Theft From Mo	tor Vehicle	7
Theft of Motor	Vehicle Parts/Accessories	15
MOTOR VEHICLE 1	HEFT	5
Motor Vehicle	Theft	5
ARSON		3
Arson		3
COUNTERFEITING	/FORGERY	6
Counterfeiting	/Forgery	6
DESTRUCTION/DA	MAGE/VANDALISM OF PROPERTY	43
Destruction/Da	amage/Vandalism of Property	43
FRAUD OFFENSES	•	9
Credit Card/Au	tomatic Teller Fraud	3
False Pretense	es/Swindle/Confidence Game	4
Impersonation		2
STOLEN PROPERT	Y OFFENSES	2
Stolen Propert	y Offenses	2
DRUG/NARCOTIC (	OFFENSES	48
Drug Equipme	nt Violations	5
Drug/Narcotic	Violations	45

## 



## 2004

$\sim$		VIT.	v
UU	וטי	VI	1

## AGENCY

#### OFFENSE CATEGORY

OFFENSE

raxton Co SO	TOTAL	201
SEX OFFENSES, FO	DRCIBLE	5
Forcible Rape		2
Forcible Sodon	ny	1
Sexual Assault	With An Object	2
SEX OFFENSES, NO	ONFORCIBLE	4
Incest		1
Statutory Rape		3
ASSAULT OFFENSI	<b>ES</b>	45
Aggravated As	sault	14
Intimidation		4
Simple Assault		27
ROBBERY		1
Robbery		1
BURGLARY/BREAK	ING & ENTERING	22
Burglary/Break	ing & Entering	22
LARCENY/THEFT O	FFENSES	41
All Other Larce	ny	36
Theft From Mo	tor Vehicle	5
MOTOR VEHICLE T	HEFT	5
Motor Vehicle	Γheft	5
ARSON		3
Arson		3
COUNTERFEITING/	FORGERY	6
Counterfeiting/	Forgery	6
DESTRUCTION/DAI	MAGE/VANDALISM OF PROPERTY	49
Destruction/Da	mage/Vandalism of Property	49
FRAUD OFFENSES		5
False Pretense	s/Swindle/Confidence Game	4
Impersonation		1
DRUG/NARCOTIC C		13
Drug Equipmer	nt Violations	3
Drug/Narcotic \	Violations	10
WEAPON LAW VIO	LATIONS	2
Weapon Law V	ialatiana	_

## 2004

#### COUNTY AGENCY OFFENSE CATEGORY OFFENSE # OF OFFENSES **DNR - 3 - Braxton TOTAL** 2 **DESTRUCTION/DAMAGE/VANDALISM OF PROPERTY Destruction/Damage/Vandalism of Property WEAPON LAW VIOLATIONS Weapon Law Violations FIRE MARSHAL - Braxton TOTAL** 4 **ARSON Arson**

## 2004

~	AL LA	ITV
w	JUJN	1 I T

## AGENCY

#### OFFENSE CATEGORY

OFFENSE

Sutton SP	ТОТ	AL	273
SEX C	FFENSES, FORCIBLE		4
	Forcible Fondling		2
	Forcible Rape		1
	Sexual Assault With An Object		1
SEX C	FFENSES, NONFORCIBLE		2
	Incest		1
	Statutory Rape		1
ASSA	JLT OFFENSES		34
	Aggravated Assault		5
	Intimidation		3
	Simple Assault		26
KIDNA	PING/ABDUCTION		1
	Kidnaping/Abduction		1
BURG	LARY/BREAKING & ENTERIN	IG	22
	Burglary/Breaking & Entering		22
LARC	ENY/THEFT OFFENSES		86
	All Other Larceny		27
	Pocket-picking		1
	Shoplifting		4
	Theft From Building		24
	Theft From Coin Operated Machi	ne or Device	1
	Theft From Motor Vehicle		26
	Theft of Motor Vehicle Parts/Acc	essories	3
мото	R VEHICLE THEFT		11
	Motor Vehicle Theft		11
ARSO	N		1
	Arson		1
COUN	TERFEITING/FORGERY		6
	Counterfeiting/Forgery		6
DEST	RUCTION/DAMAGE/VANDALI	SM OF PROPERTY	60
	Destruction/Damage/Vandalism	of Property	60
	D OFFENSES		5
	Credit Card/Automatic Teller Fra	ud	1
	False Pretenses/Swindle/Confident	ence Game	3
	Impercention		

## 

COUNTY	ENCY			
	OFFENS	E CATEGORY		
	<u></u>	OFFENSE		
				# OF OFFENSES
	STOL	EN PROPERTY OFFENS	SES	2
		Stolen Property Offenses		2
	DRU	G/NARCOTIC OFFENSES	•	37
		<b>Drug/Narcotic Violations</b>		37
	WEA	PON LAW VIOLATIONS		2
		Weapon Law Violations		2
Brooke	County	TOTAL		388
В	ethany PD		TOTAL	1
	LARC	ENY/THEFT OFFENSES		1
		Theft From Motor Vehicle		1

## 2004

~	AL LA	ITV
w	JUJN	1 I T

## AGENCY

#### OFFENSE CATEGORY

OFFENSE

Brooke Co SO	TOTAL	208
SEX OFFENSES,	FORCIBLE	4
Forcible Fond	dling	2
Forcible Rape	e	2
SEX OFFENSES, I	NONFORCIBLE	1
Statutory Rap	oe e	1
ASSAULT OFFEN	SES	60
Aggravated A	Assault	3
Intimidation		2
Simple Assau	ult	55
BURGLARY/BREA	AKING & ENTERING	17
Burglary/Brea	aking & Entering	17
LARCENY/THEFT	OFFENSES	41
All Other Lare	ceny	30
Theft From B	uilding	2
Theft From C	oin Operated Machine or Device	1
Theft From M	lotor Vehicle	8
MOTOR VEHICLE	THEFT	4
Motor Vehicle	e Theft	4
ARSON		1
Arson		1
COUNTERFEITING	G/FORGERY	13
Counterfeitin	g/Forgery	13
DESTRUCTION/DA	AMAGE/VANDALISM OF PROPERTY	33
Destruction/I	Damage/Vandalism of Property	33
FRAUD OFFENSE	S	7
Credit Card/A	Automatic Teller Fraud	1
False Pretens	ses/Swindle/Confidence Game	5
Wire Fraud		1
DRUG/NARCOTIC	OFFENSES	26
Drug/Narcoti	c Violations	26
<b>WEAPON LAW VI</b>	OLATIONS	1
Weapon Law	Violations	1

## 2004

$\overline{}$	$\overline{}$	П	N	_	v
U	U	u	IN		T

## AGENCY

## OFFENSE CATEGORY

<u> </u>	# OF OFFENSES
DNR - 1 - Brooke TOTAL	7
DRUG/NARCOTIC OFFENSES	2
Drug/Narcotic Violations	2
WEAPON LAW VIOLATIONS	5
Weapon Law Violations	5
FIRE MARSHAL - Brooke TOTAL	1
ARSON	1
Arson	1
Follansbee PD TOTAL	96
SEX OFFENSES, FORCIBLE	1
Forcible Rape	1
ASSAULT OFFENSES	31
Aggravated Assault	2
Intimidation	2
Simple Assault	27
ROBBERY	1
Robbery	1
<b>BURGLARY/BREAKING &amp; ENTERING</b>	15
Burglary/Breaking & Entering	15
LARCENY/THEFT OFFENSES	16
All Other Larceny	3
Shoplifting	1
Theft From Building	1
Theft From Motor Vehicle	11
MOTOR VEHICLE THEFT	5
Motor Vehicle Theft	5
ARSON	3
Arson	3
COUNTERFEITING/FORGERY	1
Counterfeiting/Forgery	1
DESTRUCTION/DAMAGE/VANDALISM OF PROPE	RTY 19
Destruction/Damage/Vandalism of Property	19
FRAUD OFFENSES	1
False Pretenses/Swindle/Confidence Game	1
STOLEN PROPERTY OFFENSES	3
Stolen Property Offenses	3

## 2004

# OF OFFENSES

# AGENCY OFFENSE CATEGORY OFFENSE

	-
TOTAL	13
S	3
	3
FENSES	6
у	4
	1
r Vehicle	1
AGE/VANDALISM OF PROPERTY	4
age/Vandalism of Property	4
	FENSES  y r Vehicle AGE/VANDALISM OF PROPERTY

## 2004

~	AL LA	ITV
w	JUJN	1 I T

AGENCY

## OFFENSE CATEGORY

		01121102		
				# OF OFFENSES
Wells	sburg SP		TOTAL	62
		OFFENSES, FORCIBLE		1
		Forcible Fondling		1
	ASSA	AULT OFFENSES		16
		Aggravated Assault		3
		Intimidation		6
		Simple Assault		7
	BURG	GLARY/BREAKING & EN	ITERING	4
		Burglary/Breaking & Enter	ring	4
	LARC	ENY/THEFT OFFENSES	8	9
		All Other Larceny		6
		Theft From Coin Operated	Machine or Device	1
		Theft of Motor Vehicle Par	rts/Accessories	2
	МОТ	OR VEHICLE THEFT		2
		Motor Vehicle Theft		2
	COU	NTERFEITING/FORGERY	<b>(</b>	3
		Counterfeiting/Forgery		3
	DEST	RUCTION/DAMAGE/VAI	NDALISM OF PROPE	ERTY 7
		Destruction/Damage/Vand	lalism of Property	7
	FRAL	JD OFFENSES		10
		False Pretenses/Swindle/	Confidence Game	8
		Impersonation		2
	DRU	G/NARCOTIC OFFENSES	8	8
		<b>Drug/Narcotic Violations</b>		8
	PORI	NOGRAPHY/OBSCENE	MATERIAL	1
		Pornography/Obscene Ma	terial	1
	WEA	PON LAW VIOLATIONS		1
		Weapon Law Violations		1
I	County	TOTAL		10484

## 2004

~	AL LA	ITV
w	JUJN	1 I T

## AGENCY

## OFFENSE CATEGORY

OFFENSE

Barboursville PD	TOTAL	472
ASSAULT OFFENSES		59
Aggravated Assault		1
Intimidation		8
Simple Assault		50
ROBBERY		2
Robbery		2
BURGLARY/BREAKING	& ENTERING	23
Burglary/Breaking &	Entering	23
LARCENY/THEFT OFFEN	ISES	236
All Other Larceny		43
Shoplifting		133
Theft From Building		3
Theft From Motor Ve	hicle	30
Theft of Motor Vehicl	e Parts/Accessories	30
MOTOR VEHICLE THEFT	•	6
Motor Vehicle Theft		6
ARSON		3
Arson		3
COUNTERFEITING/FORG	BERY	5
Counterfeiting/Forge	ry	5
DESTRUCTION/DAMAGE	/VANDALISM OF PROPERTY	80
Destruction/Damage/	Vandalism of Property	80
<b>EMBEZZLEMENT</b>		11
Embezzlement		11
FRAUD OFFENSES		13
Credit Card/Automati	c Teller Fraud	6
False Pretenses/Swii	ndle/Confidence Game	7
STOLEN PROPERTY OF	FENSES	1
Stolen Property Offer	nses	1
DRUG/NARCOTIC OFFER	NSES	27
Drug Equipment Viol	ations	1
Drug/Narcotic Violati	ons	27
WEAPON LAW VIOLATION	ONS	2
Weapon Law Violatio	ns	2

## 2004

~	AL LA	ITV
w	JUJN	1 I T

## AGENCY

#### OFFENSE CATEGORY

OFFENSE

abell Co SO	TOTAL	1,486
HOMICIDE OFFEN	SES	1
Murder and N	onnegligent Manslaughter	1
SEX OFFENSES, F	FORCIBLE	20
Forcible Fond	lling	11
Forcible Rape	•	9
SEX OFFENSES, N	NONFORCIBLE	3
Statutory Rap	oe e	3
ASSAULT OFFENS	SES	134
Aggravated A	ssault	2
Simple Assau	ılt	132
ROBBERY		16
Robbery		16
BURGLARY/BREA	KING & ENTERING	184
Burglary/Brea	aking & Entering	184
LARCENY/THEFT	OFFENSES	543
All Other Lard	eny	444
Shoplifting		43
Theft From Bu	uilding	3
Theft From Co	oin Operated Machine or Device	2
Theft From M	otor Vehicle	44
Theft of Moto	r Vehicle Parts/Accessories	7
MOTOR VEHICLE	THEFT	60
Motor Vehicle	Theft	60
ARSON		1
Arson		1
COUNTERFEITING	G/FORGERY	g
Counterfeiting	g/Forgery	ç
DESTRUCTION/DA	AMAGE/VANDALISM OF PROPERTY	417
Destruction/D	amage/Vandalism of Property	417
<b>EMBEZZLEMENT</b>		11
Embezzlemer	nt	11
FRAUD OFFENSE	S	30
Credit Card/A	utomatic Teller Fraud	9
False Pretens	es/Swindle/Confidence Game	20
Impersonation	n	1
DRUG/NARCOTIC	OFFENSES	52

## 

COUNTY	
AG	ENCY
	OFFENSE CATEGORY
	OFFENSE

		OF OFFENS	SES
Drug Equipment \	/iolations		9
Drug/Narcotic Vio	lations		48
DNR - 5 - Cabell	TOTAL	4	
DESTRUCTION/DAMA	GE/VANDALISM OF PROPER	RTY	1
Destruction/Dama	ge/Vandalism of Property		1
DRUG/NARCOTIC OF	FENSES		1
Drug/Narcotic Vio	lations		1
<b>WEAPON LAW VIOLA</b>	TIONS		2
Weapon Law Viol	ations		2
FIRE MARSHAL - Cabell	TOTAL	9	
ARSON			8
Arson			8
<b>WEAPON LAW VIOLA</b>	TIONS		1
Weapon Law Viola	ations		1

## 2004

$\sim$		TV
w	UN	I T

## AGENCY

#### OFFENSE CATEGORY

OFFENSE

untington PD	TOTAL	6,871
HOMICIDE OFFENSES		4
Murder and Nonneglig	ent Manslaughter	4
SEX OFFENSES, FORCIBI	_E	87
Forcible Fondling		19
Forcible Rape		56
Forcible Sodomy		1
Sexual Assault With A	n Object	11
SEX OFFENSES, NONFOR	CIBLE	8
Incest		5
Statutory Rape		3
ASSAULT OFFENSES		1,101
Aggravated Assault		106
Intimidation		5
Simple Assault		990
KIDNAPING/ABDUCTION		g
Kidnaping/Abduction		g
ROBBERY		130
Robbery		130
<b>BURGLARY/BREAKING &amp;</b>	ENTERING	867
Burglary/Breaking & E	ntering	867
LARCENY/THEFT OFFENS	SES	2,362
All Other Larceny		1,279
Pocket-picking		2
Purse-snatching		1
Shoplifting		146
Theft From Building		9
Theft From Motor Vehi	cle	919
Theft of Motor Vehicle	Parts/Accessories	e
MOTOR VEHICLE THEFT		288
Motor Vehicle Theft		288
ARSON		15
Arson		15
COUNTERFEITING/FORGE	ERY	225
Counterfeiting/Forgery	1	225
DESTRUCTION/DAMAGE/	VANDALISM OF PROPERTY	1,138

#### 2004

~	$\overline{}$	П	N	T	V
U	v	u	IN		I

AGENCY

#### OFFENSE CATEGORY

OFFENSE

#### # OF OFFENSES Destruction/Damage/Vandalism of Property 1,138 **EMBEZZLEMENT** 22 **Embezzlement** 22 **FRAUD OFFENSES** 134 False Pretenses/Swindle/Confidence Game 130 Impersonation 2 **Welfare Fraud** 1 Wire Fraud **STOLEN PROPERTY OFFENSES** 2 **Stolen Property Offenses DRUG/NARCOTIC OFFENSES** 414 **Drug Equipment Violations** 78 **Drug/Narcotic Violations** 336 PORNOGRAPHY/OBSCENE MATERIAL 1 Pornography/Obscene Material 1 **PROSTITUTION OFFENSES** 49 **Assisting or Promoting Prostitution** Prostitution 45 **WEAPON LAW VIOLATIONS** 15 **Weapon Law Violations** 15

## 2004

$\sim$		TV
w	UN	I T

## AGENCY

#### OFFENSE CATEGORY

OFFENSE

luntington SP	TOTAL	1,289
HOMICIDE (	OFFENSES	1
Murde	er and Nonnegligent Manslaughter	1
SEX OFFEN	ISES, FORCIBLE	11
Forcib	ole Fondling	2
Forcib	ole Rape	1
Forcib	ole Sodomy	3
Sexua	al Assault With An Object	5
ASSAULT C	OFFENSES	197
Aggra	vated Assault	12
Intimid	dation	25
Simple	e Assault	160
KIDNAPING	S/ABDUCTION	2
Kidna <sub>l</sub>	ping/Abduction	2
ROBBERY		3
Robbe	ery	3
BURGLARY	//BREAKING & ENTERING	82
Burgla	ary/Breaking & Entering	82
	THEFT OFFENSES	484
All Oth	her Larceny	162
Pocke	et-picking	1
Purse	-snatching	13
Shopli	ifting	153
Theft I	From Building	4
Theft I	From Coin Operated Machine or Device	2
Theft I	From Motor Vehicle	45
Theft of	of Motor Vehicle Parts/Accessories	105
MOTOR VEI	HICLE THEFT	38
Motor	Vehicle Theft	38
COUNTERF	EITING/FORGERY	51
Count	terfeiting/Forgery	51
	ION/DAMAGE/VANDALISM OF PROPERTY	133
Destru	uction/Damage/Vandalism of Property	133
EMBEZZLE		7
	zzlement	7
ED ALID OE	FENCEC	00

# 2004

C	วน	ΙNΊ	Υ
•	_		•

AGENCY

### OFFENSE CATEGORY

	# OF OFFENSES	
Credit Card/Automatic Teller Fraud	17	
False Pretenses/Swindle/Confidence Game	60	
Impersonation	11	
STOLEN PROPERTY OFFENSES	17	
Stolen Property Offenses	17	
DRUG/NARCOTIC OFFENSES	160	
Drug/Narcotic Violations	160	
PORNOGRAPHY/OBSCENE MATERIAL	1	
Pornography/Obscene Material	1	
PROSTITUTION OFFENSES	1	
Assisting or Promoting Prostitution	1	
WEAPON LAW VIOLATIONS	12	
Weapon Law Violations	12	

# 2004

$\sim$	ITV
	1 T T
$\overline{}$	 

### AGENCY

### OFFENSE CATEGORY

OFFENSE

arshall Univ Police	TOTAL	244
SEX OFFENSES, FOR	CIBLE	1
Forcible Fondling		1
ASSAULT OFFENSES		27
Aggravated Assau	ılt	2
Intimidation		14
Simple Assault		11
ROBBERY		2
Robbery		2
<b>BURGLARY/BREAKIN</b>	G & ENTERING	10
Burglary/Breaking	g & Entering	10
LARCENY/THEFT OFF	ENSES	98
All Other Larceny		8
Shoplifting		2
Theft From Buildi	ng	60
Theft From Coin C	Operated Machine or Device	1
Theft From Motor	Vehicle	27
Theft of Motor Vel	hicle Parts/Accessories	,
MOTOR VEHICLE THE	FT	2
Motor Vehicle The	eft	-
ARSON		2
Arson		2
COUNTERFEITING/FO	RGERY	1
Counterfeiting/Fo	rgery	1
DESTRUCTION/DAMA	GE/VANDALISM OF PROPERTY	47
Destruction/Dama	ge/Vandalism of Property	47
FRAUD OFFENSES		4
Credit Card/Auton	natic Teller Fraud	2
False Pretenses/S	windle/Confidence Game	2
STOLEN PROPERTY	OFFENSES	2
Stolen Property O	ffenses	2
DRUG/NARCOTIC OF	FENSES	44
Drug Equipment \	/iolations	1
Drug/Narcotic Vio	lations	43
<b>WEAPON LAW VIOLA</b>	TIONS	3
Weapon Law Viola	ations	,

# 2004

AGENCY

### OFFENSE CATEGORY

			# OF OFFEN	SES
Milton PD		TOTAL	87	
ASSAULT	T OFFENSES			23
Agg	gravated Assault			3
Inti	midation			2
Sim	nple Assault			18
BURGLA	RY/BREAKING & EN	TERING		14
Bur	rglary/Breaking & Enter	ing		14
LARCEN'	Y/THEFT OFFENSES	1		33
All	Other Larceny			10
Sho	oplifting			3
The	eft From Building			6
The	eft From Coin Operated	Machine or Device		4
The	eft From Motor Vehicle			10
MOTOR \	VEHICLE THEFT			3
Mo	tor Vehicle Theft			3
COUNTE	RFEITING/FORGERY	•		3
Cou	unterfeiting/Forgery			3
DESTRU	CTION/DAMAGE/VAN	NDALISM OF PROPI	ERTY	9
Des	struction/Damage/Vand	alism of Property		9
DRUG/NA	ARCOTIC OFFENSES	6		2
Dru	g Equipment Violation	s		1
Dru	g/Narcotic Violations			1
tf Huntington Dru	ug & Vio Crime	TOTAL	22	
STOLEN	PROPERTY OFFENS	SES		1
Sto	len Property Offenses			1
DRUG/NA	ARCOTIC OFFENSES	6		19
Dru	g Equipment Violation	s		2
Dru	g/Narcotic Violations			19
Calhoun County TO	TAL			120
222 4				

# 2004

$\sim$	ITV
	1 T T
$\overline{}$	 

### AGENCY

### OFFENSE CATEGORY

OFFENSE

G	Frantsville SP	TOTAL	120
	ASSAULT	OFFENSES	15
	Aggra	avated Assault	1
	Simp	le Assault	14
	BURGLAR	Y/BREAKING & ENTERING	18
	Burg	lary/Breaking & Entering	18
	LARCENY/	THEFT OFFENSES	29
	All O	ther Larceny	12
	Shop	lifting	
	Theft	From Building	1
	Theft	From Coin Operated Machine or Device	1
	Theft	From Motor Vehicle	
	Theft	of Motor Vehicle Parts/Accessories	4
	MOTOR VE	HICLE THEFT	12
	Moto	r Vehicle Theft	12
	ARSON		1
	Arson	า	1
	COUNTER	FEITING/FORGERY	3
	Coun	terfeiting/Forgery	3
	DESTRUCT	TION/DAMAGE/VANDALISM OF PROPERTY	24
	Destr	uction/Damage/Vandalism of Property	24
	FRAUD OF	FENSES	8
	False	Pretenses/Swindle/Confidence Game	8
		ROPERTY OFFENSES	1
	Stole	n Property Offenses	1
		COTIC OFFENSES	7
	Drug	Narcotic Violations	7
		AW VIOLATIONS	2
	Weap	oon Law Violations	2
	County TOT	AL	286

## 2004

2

2

# AGENCY OFFENSE CATEGORY OFFENSE # OF OFFENSES Clay Co SO TOTAL 5 SEX OFFENSES, FORCIBLE 1 Forcible Fondling 1 ASSAULT OFFENSES 2

**Aggravated Assault** 

**DRUG/NARCOTIC OFFENSES** 

**Drug/Narcotic Violations** 

# 2004

~	AL LA	ITV
w	JUJN	1 I T

### AGENCY

### OFFENSE CATEGORY

OFFENSE

Clay SP		TOTAL	276
	HOMICIDE OFFENSES		1
	Murder and Nonnegligent M	anslaughter	1
	SEX OFFENSES, FORCIBLE		2
	Sexual Assault With An Obj	ect	2
	ASSAULT OFFENSES		51
	Aggravated Assault		20
	Intimidation		4
	Simple Assault		28
	<b>BURGLARY/BREAKING &amp; ENT</b>	ERING	51
	Burglary/Breaking & Entering	ng	51
	LARCENY/THEFT OFFENSES		51
	All Other Larceny		24
	Shoplifting		2
	Theft From Building		1
	Theft From Motor Vehicle		16
	Theft of Motor Vehicle Parts	Accessories	8
	MOTOR VEHICLE THEFT		15
	Motor Vehicle Theft		15
	ARSON		3
	Arson		3
	COUNTERFEITING/FORGERY		9
	Counterfeiting/Forgery		9
	DESTRUCTION/DAMAGE/VAND	DALISM OF PROPERTY	42
	Destruction/Damage/Vanda	lism of Property	42
	FRAUD OFFENSES		2
	False Pretenses/Swindle/Co	onfidence Game	2
	DRUG/NARCOTIC OFFENSES		45
	Drug/Narcotic Violations		45
	WEAPON LAW VIOLATIONS		3
	Weapon Law Violations		3
DNR - 3	· Clay	TOTAL	1
	DRUG/NARCOTIC OFFENSES		1
	Drug/Narcotic Violations		1

# 

COUNTY					
AGEN	ICY				
<u>-</u>	OFFENSE	E CATEGORY	ד		
	OTT LIVO		<u> </u>		
		OFFENSE			
				# OF OFFE	NSES
FIR	E MARSHA	AL - Clay	TOTAL	4	
	ARSO				4
		Arson			4
Doddridge	County	TOTAL			98
We	st Union Pl	D	TOTAL	19	
	ASSA	ULT OFFENSES	3		9
		Aggravated Assa	ult		2
		Intimidation			1
		Simple Assault			6
	BURG	SLARY/BREAKIN	IG & ENTERING		4
		Burglary/Breaking	g & Entering		4
	LARC	ENY/THEFT OF	FENSES		3
		All Other Larceny	•		2
		Theft From Motor	· Vehicle		1
	DEST	RUCTION/DAMA	AGE/VANDALISM OF PROP	ERTY	1
		Destruction/Dama	age/Vandalism of Property		1
	EMBE	ZZLEMENT			1
		Embezzlement			1
	STOL	EN PROPERTY	OFFENSES		1
		Stolen Property C	Offenses		1

# 2004

~	AL LA	ITV
w	JUJN	1 I T

AGENCY

### OFFENSE CATEGORY

OFFENSE

West Union SP	TOTAL	79
SEX OF	FENSES, NONFORCIBLE	2
In	ncest	
S	tatutory Rape	
ASSAU	LT OFFENSES	2
A	ggravated Assault	
In	ntimidation	
s	imple Assault	1
ROBBE	RY	
R	obbery	
BURGL	ARY/BREAKING & ENTERING	
В	urglary/Breaking & Entering	;
LARCE	NY/THEFT OFFENSES	1:
Α	II Other Larceny	
T	heft From Motor Vehicle	
MOTOR	VEHICLE THEFT	4
M	lotor Vehicle Theft	
COUNT	ERFEITING/FORGERY	:
С	ounterfeiting/Forgery	
DESTR	UCTION/DAMAGE/VANDALISM OF PROPERTY	Y :
D	estruction/Damage/Vandalism of Property	
FRAUD	OFFENSES	•
F	alse Pretenses/Swindle/Confidence Game	
DRUG/N	NARCOTIC OFFENSES	17
D	rug Equipment Violations	
D	rug/Narcotic Violations	1
WEAPO	N LAW VIOLATIONS	:
W	leapon Law Violations	:
County T	OTAL	1418

### 2004

# OF OFFENSES

# AGENCY OFFENSE CATEGORY OFFENSE

**Ansted PD TOTAL** 11 **ASSAULT OFFENSES** 2 Simple Assault **BURGLARY/BREAKING & ENTERING Burglary/Breaking & Entering** LARCENY/THEFT OFFENSES **All Other Larceny Shoplifting DESTRUCTION/DAMAGE/VANDALISM OF PROPERTY Destruction/Damage/Vandalism of Property DNR - 4 - Fayette TOTAL** 1 LARCENY/THEFT OFFENSES **All Other Larceny** 

# 2004

~	AL LA	ITV
w	JUJN	1 I T

### AGENCY

### OFFENSE CATEGORY

OFFENSE

ayette Co SO	TOTAL	795
SEX OFFENSES, FO	DRCIBLE	12
Forcible Fondli	ng	•
Forcible Rape		Ę
Forcible Sodon	ny	1
SEX OFFENSES, NO	ONFORCIBLE	1
Statutory Rape		1
ASSAULT OFFENSI	ES	212
Aggravated Ass	sault	41
Intimidation		17
Simple Assault		157
KIDNAPING/ABDUC	CTION	2
Kidnaping/Abd	uction	2
ROBBERY		5
Robbery		
BURGLARY/BREAK	ING & ENTERING	134
Burglary/Break	ing & Entering	134
LARCENY/THEFT O	FFENSES	182
All Other Larce	ny	150
Purse-snatchin	g	1
Shoplifting		1
Theft From Bui	lding	1
Theft From Coi	n Operated Machine or Device	2
Theft From Mot	tor Vehicle	20
Theft of Motor	Vehicle Parts/Accessories	7
MOTOR VEHICLE T	HEFT	27
Motor Vehicle	Γheft	27
ARSON		7
Arson		7
COUNTERFEITING/	FORGERY	13
Counterfeiting/	Forgery	13
DESTRUCTION/DAM	MAGE/VANDALISM OF PROPERTY	162
Destruction/Da	mage/Vandalism of Property	162
<b>EMBEZZLEMENT</b>		1
Embezzlement		1
FRAUD OFFENSES		21
Credit Card/Au	tomatic Teller Fraud	

# 2004

~	AL LA	ITV
w	JUJN	1 I T

AGENCY

### OFFENSE CATEGORY

	# OF OFFENSES	
False Pretenses/Swindle/Confid	dence Game 18	
Impersonation	2	
STOLEN PROPERTY OFFENSES	4	
Stolen Property Offenses	4	
DRUG/NARCOTIC OFFENSES	5	
Drug/Narcotic Violations	5	
<b>WEAPON LAW VIOLATIONS</b>	4	
Weapon Law Violations	4	
Fayetteville PD TO	OTAL 42	
ASSAULT OFFENSES	1	
Simple Assault	1	
BURGLARY/BREAKING & ENTER		
Burglary/Breaking & Entering	4	
LARCENY/THEFT OFFENSES	22	
All Other Larceny	12	
Theft From Building	6	
Theft From Coin Operated Mac	nine or Device 1	
Theft From Motor Vehicle	1	
Theft of Motor Vehicle Parts/Ac		
MOTOR VEHICLE THEFT	3	
Motor Vehicle Theft	3	
COUNTERFEITING/FORGERY	2	
Counterfeiting/Forgery	2	
DESTRUCTION/DAMAGE/VANDAL		
Destruction/Damage/Vandalism FRAUD OFFENSES		
FRAUD OFFENSES  False Pretenses/Swindle/Confi	dence Game	
	OTAL 5	
FIRE MARSHAL - Fayette TO  ARSON	<u>5</u>	
Arson	<b>5</b>	
Algon	<b>5</b>	

# 2004

# AGENCY OFFENSE CATEGORY OFFENSE

Gauley Bridge PD	TOTAL	14
ASSAULT OFFENSES		4
Intimidation		1
Simple Assault		3
<b>BURGLARY/BREAKING</b>	& ENTERING	2
Burglary/Breaking &	Entering	2
LARCENY/THEFT OFFEI	NSES	4
Theft From Building		4
DESTRUCTION/DAMAGI	E/VANDALISM OF PROPERTY	4
Destruction/Damage	/Vandalism of Property	4

# 2004

~	$\overline{}$	П	N	T	V
U	v	u	IN		I

### AGENCY

### OFFENSE CATEGORY

OFFENSE

Gauley Bridge SP	TOTAL	83
HOMICIDE OFFENSE	S	1
Murder and Non	negligent Manslaughter	1
ASSAULT OFFENSE	S	19
Intimidation		4
Simple Assault		15
<b>BURGLARY/BREAKI</b>	NG & ENTERING	8
Burglary/Breakir	ng & Entering	8
LARCENY/THEFT OF	FENSES	25
All Other Larcen	у	11
Purse-snatching	l	1
Shoplifting		1
Theft From Build	ding	3
Theft From Moto	or Vehicle	5
Theft of Motor V	ehicle Parts/Accessories	4
MOTOR VEHICLE TH	IEFT	7
Motor Vehicle TI	neft	7
ARSON		1
Arson		1
COUNTERFEITING/F	ORGERY	3
Counterfeiting/F	orgery	3
DESTRUCTION/DAM	AGE/VANDALISM OF PROPERTY	12
Destruction/Dan	nage/Vandalism of Property	12
FRAUD OFFENSES		1
False Pretenses	/Swindle/Confidence Game	1
DRUG/NARCOTIC O	FFENSES	5
Drug/Narcotic V	iolations	5
WEAPON LAW VIOL	ATIONS	1
Weapon Law Vic	plations	1

# 2004

~	$\overline{}$	П	N	T	V
U	v	u	IN		I

AGENCY

### OFFENSE CATEGORY

OFFENSE

Montgomery PD	TOTAL	116
ASSAULT OFFENSES		20
Aggravated Assaul	t	2
Intimidation		5
Simple Assault		13
ROBBERY		1
Robbery		1
BURGLARY/BREAKING	& ENTERING	9
Burglary/Breaking	& Entering	9
LARCENY/THEFT OFFE	ENSES	47
All Other Larceny		16
Shoplifting		3
Theft From Building	g	3
Theft From Coin Op	perated Machine or Device	9
Theft From Motor V	/ehicle	16
MOTOR VEHICLE THEF	<del>T</del>	2
Motor Vehicle Thef	t	2
DESTRUCTION/DAMAG	SE/VANDALISM OF PROPERTY	35
Destruction/Damag	e/Vandalism of Property	35
DRUG/NARCOTIC OFFI	ENSES	1
Drug/Narcotic Viola	ations	1
<b>WEAPON LAW VIOLAT</b>	IONS	1
Weapon Law Violat	tions	1

# 2004

~	AL LA	ITV
w	JUJN	1 I T

### AGENCY

### OFFENSE CATEGORY

OFFENSE

Oak Hill SP	тс	TAL	229
SEX O	FFENSES, FORCIBLE		2
]	Forcible Fondling		2
ASSAU	JLT OFFENSES		33
•	Aggravated Assault		4
I	ntimidation		2
;	Simple Assault		27
ROBB	ERY		1
	Robbery		1
BURG	LARY/BREAKING & ENTER	RING	31
	Burglary/Breaking & Entering		31
LARCE	NY/THEFT OFFENSES		71
	All Other Larceny		13
•	Theft From Building		4
	Theft From Coin Operated Mac	chine or Device	1
	Theft From Motor Vehicle		52
	Theft of Motor Vehicle Parts/A	ccessories	1
мото	R VEHICLE THEFT		9
	Motor Vehicle Theft		9
ARSO	N		2
	Arson		2
COUN	TERFEITING/FORGERY		7
	Counterfeiting/Forgery		7
DEST	RUCTION/DAMAGE/VANDA	LISM OF PROPERTY	40
1	Destruction/Damage/Vandalisr	n of Property	40
EMBE	ZZLEMENT		2
]	Embezzlement		2
FRAUI	OFFENSES		3
	False Pretenses/Swindle/Confi	idence Game	3
STOLE	N PROPERTY OFFENSES		2
:	Stolen Property Offenses		2
DRUG	NARCOTIC OFFENSES		25
I	Drug/Narcotic Violations		25
WEAP	ON LAW VIOLATIONS		1
,	Weapon I aw Violations		4

### 2004

$\overline{}$	$\overline{}$	П	N	_	v
U	U	u	IN		T

**AGENCY** 

### OFFENSE CATEGORY

**OFFENSE** 

### # OF OFFENSES 84 **Smithers PD TOTAL SEX OFFENSES, FORCIBLE** 1 Forcible Fondling 1 **ASSAULT OFFENSES** 19 **Aggravated Assault** 2 Intimidation 5 Simple Assault 12 **ROBBERY** 2 Robbery 2 **BURGLARY/BREAKING & ENTERING** 10 **Burglary/Breaking & Entering** 10 LARCENY/THEFT OFFENSES 23 **All Other Larceny** 3 **Purse-snatching Shoplifting** Theft From Building Theft From Coin Operated Machine or Device **Theft From Motor Vehicle COUNTERFEITING/FORGERY** Counterfeiting/Forgery 1 **DESTRUCTION/DAMAGE/VANDALISM OF PROPERTY** 27 **Destruction/Damage/Vandalism of Property** 27 **DRUG/NARCOTIC OFFENSES Drug/Narcotic Violations** 1 **Turnpike - Fayette TOTAL** 9 LARCENY/THEFT OFFENSES 1 **All Other Larceny** 1 **DESTRUCTION/DAMAGE/VANDALISM OF PROPERTY** 2 **Destruction/Damage/Vandalism of Property** 2 **DRUG/NARCOTIC OFFENSES Drug/Narcotic Violations** 6

# 2004

C	n	IIN	JT.	V
<b>U</b>	•	U	• •	•

AGENCY

### OFFENSE CATEGORY

			# OF OFFENSES
WVU Tech-Se	curity	TOTAL	29
ASSA	AULT OFFENSES		6
	Aggravated Assau	ılt	2
	Simple Assault		4
BURG	GLARY/BREAKIN	G & ENTERING	3
	Burglary/Breaking	& Entering	3
LARC	CENY/THEFT OFF	ENSES	12
	Theft From Buildin	ng	8
	Theft From Motor	Vehicle	4
DEST	RUCTION/DAMA	GE/VANDALISM OF PROPE	ERTY 3
	Destruction/Dama	ge/Vandalism of Property	3
DRU	G/NARCOTIC OFF	ENSES	5
	Drug/Narcotic Vio	lations	5
ilmer County	TOTAL		229

# 2004

$\sim$	$\sim$			~
	m	ш		v
v	•	_	<b>4</b> I	

### AGENCY

### OFFENSE CATEGORY

OFFENSE

Gilmer Co SO	TOTAL	108
SEX OFFENSES, FO	ORCIBLE	1
Forcible Rape		1
ASSAULT OFFENSI	ES	16
Aggravated As	sault	1
Intimidation		4
Simple Assault		11
ROBBERY		1
Robbery		1
BURGLARY/BREAK	ING & ENTERING	25
Burglary/Break	ing & Entering	25
LARCENY/THEFT O	FFENSES	23
All Other Larce	ny	17
Theft From Bui	lding	2
Theft From Mot	or Vehicle	3
Theft of Motor	Vehicle Parts/Accessories	1
MOTOR VEHICLE T	HEFT	3
Motor Vehicle	Γheft	3
ARSON		2
Arson		2
COUNTERFEITING/	FORGERY	1
Counterfeiting/	Forgery	1
DESTRUCTION/DAM	MAGE/VANDALISM OF PROPERTY	33
Destruction/Da	mage/Vandalism of Property	33
FRAUD OFFENSES		1
False Pretense	s/Swindle/Confidence Game	1
<b>WEAPON LAW VIOI</b>	ATIONS	2
Weapon Law V	iolations	2

### 2004

# OF OFFENSES

3

00	<u> </u>	NI.	ΓV
CU	טי	I	IT

AGENCY

### OFFENSE CATEGORY

OFFENSE

### **Glenville PD TOTAL** 39 **ASSAULT OFFENSES** 6 **Aggravated Assault** 1 Simple Assault 5 **BURGLARY/BREAKING & ENTERING** 10 **Burglary/Breaking & Entering** 10 LARCENY/THEFT OFFENSES 16 **All Other Larceny** 7 **Shoplifting** Theft From Building **Theft From Motor Vehicle** Theft of Motor Vehicle Parts/Accessories **MOTOR VEHICLE THEFT Motor Vehicle Theft COUNTERFEITING/FORGERY** Counterfeiting/Forgery

**DESTRUCTION/DAMAGE/VANDALISM OF PROPERTY** 

**Destruction/Damage/Vandalism of Property** 

# 2004

$\sim$		TV
		1 T
-	011	

### AGENCY

### OFFENSE CATEGORY

OFFENSE

Glenville SP	TOTAL	67
SEX OFFEN	SES, FORCIBLE	2
Forcib	le Fondling	2
ASSAULT O	FFENSES	11
Aggrav	vated Assault	2
Intimid	lation	3
Simple	e Assault	6
ROBBERY		1
Robbe	ry	1
BURGLARY	BREAKING & ENTERING	6
Burgla	ry/Breaking & Entering	6
LARCENY/T	HEFT OFFENSES	21
All Oth	ner Larceny	12
Purse-	snatching	1
Theft F	From Building	1
Theft F	From Motor Vehicle	2
Theft o	of Motor Vehicle Parts/Accessories	5
MOTOR VEH	HICLE THEFT	2
Motor '	Vehicle Theft	2
COUNTERF	EITING/FORGERY	1
Counte	erfeiting/Forgery	1
DESTRUCTI	ION/DAMAGE/VANDALISM OF PROPER	RTY 9
Destru	iction/Damage/Vandalism of Property	9
FRAUD OFF	ENSES	1
False F	Pretenses/Swindle/Confidence Game	1
DRUG/NARO	COTIC OFFENSES	11
Drug/N	Narcotic Violations	11
WEAPON LA	AW VIOLATIONS	2
Weapo	on Law Violations	2

# 2004

|--|

AGENCY

OFFENSE CATEGORY

			# OF OFFENSES
	Glenville State College	TOTAL	15
•	ASSAULT OFFENSES		3
	Simple Assault		3
	BURGLARY/BREAKING	& ENTERING	6
	Burglary/Breaking 8	& Entering	6
	LARCENY/THEFT OFFE	NSES	1
	All Other Larceny		1
	DRUG/NARCOTIC OFFE	NSES	4
	Drug/Narcotic Viola	tions	4
	<b>WEAPON LAW VIOLAT</b>	ONS	1
	Weapon Law Violat	ions	1
Grant	County TOTAL		198
I	DNR - 2 - Grant	TOTAL	1
' <u>-</u>	DRUG/NARCOTIC OFFE	NSES	1
	Drug/Narcotic Viola	tions	1
ļ	FIRE MARSHAL - GRANT	TOTAL	2
' <u>-</u>	ARSON		2
	Arson		2

# 2004

$\sim$	$\sim$			~
	m	ш		v
v	•	_	<b>4</b> I	

### AGENCY

### OFFENSE CATEGORY

OFFENSE

<b>Grant Co SO</b>	TOTAL	110
SEX OFFENS	SES, FORCIBLE	1
Forcible	e Fondling	1
SEX OFFENS	SES, NONFORCIBLE	1
Statuto	ry Rape	1
ASSAULT OF	FFENSES	26
Aggrav	ated Assault	4
Intimida	ation	4
Simple	Assault	18
BURGLARY/	BREAKING & ENTERING	21
Burglar	ry/Breaking & Entering	21
LARCENY/TH	HEFT OFFENSES	27
All Othe	er Larceny	12
Theft F	rom Building	7
Theft F	rom Coin Operated Machine or Device	1
Theft F	rom Motor Vehicle	7
MOTOR VEH	ICLE THEFT	1
Motor V	/ehicle Theft	1
DESTRUCTION	ON/DAMAGE/VANDALISM OF PROPERTY	30
Destruc	ction/Damage/Vandalism of Property	30
FRAUD OFFE	ENSES	1
Imperso	onation	1
DRUG/NARC	OTIC OFFENSES	1
Drug/Na	arcotic Violations	1
WEAPON LA	W VIOLATIONS	1
Weapoi	n Law Violations	1

# 2004

		м	_	~
	u	N		T.

AGENCY

## OFFENSE CATEGORY

# OF	OFFENSES
Petersburg SP TOTAL	85
SEX OFFENSES, FORCIBLE	3
Forcible Fondling	1
Forcible Sodomy	1
Sexual Assault With An Object	1
SEX OFFENSES, NONFORCIBLE	1
Statutory Rape	1
ASSAULT OFFENSES	16
Aggravated Assault	6
Intimidation	2
Simple Assault	9
<b>BURGLARY/BREAKING &amp; ENTERING</b>	13
Burglary/Breaking & Entering	13
LARCENY/THEFT OFFENSES	21
All Other Larceny	14
Theft of Motor Vehicle Parts/Accessories	7
MOTOR VEHICLE THEFT	2
Motor Vehicle Theft	2
COUNTERFEITING/FORGERY	6
Counterfeiting/Forgery	6
DESTRUCTION/DAMAGE/VANDALISM OF PROPERTY	11
Destruction/Damage/Vandalism of Property	11
FRAUD OFFENSES	4
False Pretenses/Swindle/Confidence Game	4
DRUG/NARCOTIC OFFENSES	5
Drug/Narcotic Violations	5
WEAPON LAW VIOLATIONS	2
Weapon Law Violations	2
Greenbrier County TOTAL	665
DNR - 4 - Greenbrier TOTAL	10
BURGLARY/BREAKING & ENTERING	1
Burglary/Breaking & Entering	1
DRUG/NARCOTIC OFFENSES	5
Drug/Narcotic Violations	5
WEAPON LAW VIOLATIONS	4
Weapon Law Violations	4

# 2004

$\sim$		VIT.	v
UU	וטי	VI	1

### AGENCY

### OFFENSE CATEGORY

ARSON 2 Arson 2		# (	OF OFFENSES
Arson   2	FIRE MARSHAL - Greenbrier	TOTAL	2
SEX OFFENSES, FORCIBLE	ARSON		2
SEX OFFENSES, FORCIBLE Sexual Assault With An Object  ASSAULT OFFENSES Aggravated Assault Intimidation Simple Assault  KIDNAPING/ABDUCTION Kidnaping/Abduction  BURGLARY/BREAKING & ENTERING Burglary/Breaking & Entering  LARCENY/THEFT OFFENSES All Other Larceny Shoplifting Theft From Building Theft From Motor Vehicle Theft of Motor Vehicle Parts/Accessories  MOTOR VEHICLE THEFT Motor Vehicle Theft COUNTERFEITING/FORGERY Counterfeiting/Forgery DESTRUCTION/DAMAGE/VANDALISM OF PROPERTY Destruction/Damage/Vandalism of Property  FRAUD OFFENSES Credit Card/Automatic Teller Fraud DRUG/NARCOTIC OFFENSES  8	Arson		2
Sexual Assault With An Object  ASSAULT OFFENSES Aggravated Assault Intimidation ASIMPLE Assault  KIDNAPING/ABDUCTION Kidnaping/Abduction BURGLARY/BREAKING & ENTERING Burglary/Breaking & Entering LARCENY/THEFT OFFENSES All Other Larceny Shoplifting Theft From Building Theft From Motor Vehicle Theft of Motor Vehicle Parts/Accessories  MOTOR VEHICLE THEFT Motor Vehicle Theft COUNTERFEITING/FORGERY Counterfeiting/Forgery DESTRUCTION/DAMAGE/VANDALISM OF PROPERTY Destruction/Damage/Vandalism of Property  FRAUD OFFENSES Credit Card/Automatic Teller Fraud DRUG/NARCOTIC OFFENSES 8	Greenbrier Co SO	TOTAL	145
ASSAULT OFFENSES Aggravated Assault Intimidation ASimple Assault Simple Assault ASimple Assault ASimple Assault ASIMPING/ABDUCTION ASIMPING/ABDUCTION ASIMPING/ABDUCTION ASIMPING/ABDUCTION ASIMPING/ABREAKING & ENTERING BURGLARY/BREAKING & ENTERING BURGLARY/BREAKING & Entering ASIMPING BURGLARY/BREAKING & ENTERING BURGLARY/BREAKING & ENTERING ASIMPING ASI	SEX OFFENSES, FORCIBLE		1
Aggravated Assault Intimidation Simple Assault Simple Assault  KIDNAPING/ABDUCTION Kidnaping/Abduction BURGLARY/BREAKING & ENTERING Burglary/Breaking & Entering 16 LARCENY/THEFT OFFENSES All Other Larceny Shoplifting 20 Theft From Building Theft From Motor Vehicle Theft of Motor Vehicle Parts/Accessories 1  MOTOR VEHICLE THEFT Motor Vehicle Theft COUNTERFEITING/FORGERY Counterfeiting/Forgery DESTRUCTION/DAMAGE/VANDALISM OF PROPERTY Destruction/Damage/Vandalism of Property  FRAUD OFFENSES Credit Card/Automatic Teller Fraud DRUG/NARCOTIC OFFENSES 8	Sexual Assault With An	Object	1
Intimidation 4 Simple Assault 18 KIDNAPING/ABDUCTION 1 Kidnaping/Abduction 11 BURGLARY/BREAKING & ENTERING 16 Burglary/Breaking & Entering 16 LARCENY/THEFT OFFENSES 41 All Other Larceny 4 Shoplifting 2 Theft From Building 26 Theft From Motor Vehicle 8 Theft of Motor Vehicle Parts/Accessories 1  MOTOR VEHICLE THEFT 7 Motor Vehicle Theft 7 COUNTERFEITING/FORGERY 3 Counterfeiting/Forgery 3 DESTRUCTION/DAMAGE/VANDALISM OF PROPERTY 24 FRAUD OFFENSES 2 Credit Card/Automatic Teller Fraud 2 DRUG/NARCOTIC OFFENSES 8	ASSAULT OFFENSES		40
Simple Assault  KIDNAPING/ABDUCTION  Kidnaping/Abduction  BURGLARY/BREAKING & ENTERING  Burglary/Breaking & Entering  16  LARCENY/THEFT OFFENSES  All Other Larceny  Shoplifting  Theft From Building  Theft From Motor Vehicle  Theft of Motor Vehicle Parts/Accessories  MOTOR VEHICLE THEFT  Motor Vehicle Theft  COUNTERFEITING/FORGERY  Counterfeiting/Forgery  DESTRUCTION/DAMAGE/VANDALISM OF PROPERTY  Destruction/Damage/Vandalism of Property  FRAUD OFFENSES  Credit Card/Automatic Teller Fraud  DRUG/NARCOTIC OFFENSES  8	Aggravated Assault		20
KIDNAPING/ABDUCTION Kidnaping/Abduction BURGLARY/BREAKING & ENTERING Burglary/Breaking & Entering 16 LARCENY/THEFT OFFENSES 41 All Other Larceny 4 Shoplifting 2 Theft From Building Theft From Motor Vehicle Theft of Motor Vehicle Parts/Accessories 1 MOTOR VEHICLE THEFT Motor Vehicle Theft COUNTERFEITING/FORGERY Counterfeiting/Forgery 3 DESTRUCTION/DAMAGE/VANDALISM OF PROPERTY Destruction/Damage/Vandalism of Property FRAUD OFFENSES 2 Credit Card/Automatic Teller Fraud DRUG/NARCOTIC OFFENSES 8	Intimidation		4
Kidnaping/Abduction 1 BURGLARY/BREAKING & ENTERING 16 Burglary/Breaking & Entering 16 LARCENY/THEFT OFFENSES 41 All Other Larceny 4 Shoplifting 2 Theft From Building 26 Theft From Motor Vehicle 8 Theft of Motor Vehicle Parts/Accessories 1 MOTOR VEHICLE THEFT 7 Motor Vehicle Theft 7 COUNTERFEITING/FORGERY 3 Counterfeiting/Forgery 3 DESTRUCTION/DAMAGE/VANDALISM OF PROPERTY 24 Destruction/Damage/Vandalism of Property 24 FRAUD OFFENSES 2 Credit Card/Automatic Teller Fraud 2 DRUG/NARCOTIC OFFENSES 8	Simple Assault		18
BURGLARY/BREAKING & ENTERING Burglary/Breaking & Entering LARCENY/THEFT OFFENSES All Other Larceny 4 Shoplifting 2 Theft From Building 26 Theft From Motor Vehicle 8 Theft of Motor Vehicle Parts/Accessories 1 MOTOR VEHICLE THEFT Motor Vehicle Theft 7 COUNTERFEITING/FORGERY Counterfeiting/Forgery 3 DESTRUCTION/DAMAGE/VANDALISM OF PROPERTY Destruction/Damage/Vandalism of Property 24 FRAUD OFFENSES Credit Card/Automatic Teller Fraud 2 DRUG/NARCOTIC OFFENSES	KIDNAPING/ABDUCTION		1
Burglary/Breaking & Entering  LARCENY/THEFT OFFENSES  All Other Larceny  Shoplifting  Theft From Building  Theft From Motor Vehicle  Theft of Motor Vehicle Parts/Accessories  MOTOR VEHICLE THEFT  Motor Vehicle Theft  COUNTERFEITING/FORGERY  Counterfeiting/Forgery  DESTRUCTION/DAMAGE/VANDALISM OF PROPERTY  Destruction/Damage/Vandalism of Property  PRAUD OFFENSES  Credit Card/Automatic Teller Fraud  DRUG/NARCOTIC OFFENSES	Kidnaping/Abduction		1
LARCENY/THEFT OFFENSES  All Other Larceny  Shoplifting  2 Theft From Building  Theft From Motor Vehicle  Theft of Motor Vehicle Parts/Accessories  1 MOTOR VEHICLE THEFT  Motor Vehicle Theft  COUNTERFEITING/FORGERY  Counterfeiting/Forgery  3 DESTRUCTION/DAMAGE/VANDALISM OF PROPERTY  Destruction/Damage/Vandalism of Property  FRAUD OFFENSES  Credit Card/Automatic Teller Fraud  DRUG/NARCOTIC OFFENSES  41  41  42  41  41  41  41  41  41  41	<b>BURGLARY/BREAKING &amp; E</b>	NTERING	16
All Other Larceny Shoplifting 2 Theft From Building 26 Theft From Motor Vehicle 8 Theft of Motor Vehicle Parts/Accessories 1 MOTOR VEHICLE THEFT Motor Vehicle Theft 7 COUNTERFEITING/FORGERY Counterfeiting/Forgery 3 DESTRUCTION/DAMAGE/VANDALISM OF PROPERTY Destruction/Damage/Vandalism of Property FRAUD OFFENSES Credit Card/Automatic Teller Fraud DRUG/NARCOTIC OFFENSES 8	Burglary/Breaking & Ent	ering	16
Shoplifting 2 Theft From Building 26 Theft From Motor Vehicle 8 Theft of Motor Vehicle Parts/Accessories 1  MOTOR VEHICLE THEFT 7 Motor Vehicle Theft 7 COUNTERFEITING/FORGERY 3 Counterfeiting/Forgery 3  DESTRUCTION/DAMAGE/VANDALISM OF PROPERTY 24 Destruction/Damage/Vandalism of Property 24  FRAUD OFFENSES 2 Credit Card/Automatic Teller Fraud 2  DRUG/NARCOTIC OFFENSES 8	LARCENY/THEFT OFFENSE	S	41
Theft From Building 26 Theft From Motor Vehicle 8 Theft of Motor Vehicle Parts/Accessories 1 MOTOR VEHICLE THEFT 7 Motor Vehicle Theft 7 COUNTERFEITING/FORGERY 3 Counterfeiting/Forgery 3 DESTRUCTION/DAMAGE/VANDALISM OF PROPERTY 24 Destruction/Damage/Vandalism of Property 24 FRAUD OFFENSES 2 Credit Card/Automatic Teller Fraud 2 DRUG/NARCOTIC OFFENSES 8	All Other Larceny		4
Theft From Motor Vehicle  Theft of Motor Vehicle Parts/Accessories  1  MOTOR VEHICLE THEFT 7  Motor Vehicle Theft 7  COUNTERFEITING/FORGERY Counterfeiting/Forgery 3  DESTRUCTION/DAMAGE/VANDALISM OF PROPERTY Destruction/Damage/Vandalism of Property  FRAUD OFFENSES Credit Card/Automatic Teller Fraud DRUG/NARCOTIC OFFENSES 8	Shoplifting		2
Theft of Motor Vehicle Parts/Accessories  MOTOR VEHICLE THEFT  Motor Vehicle Theft  COUNTERFEITING/FORGERY  Counterfeiting/Forgery  3  DESTRUCTION/DAMAGE/VANDALISM OF PROPERTY  Destruction/Damage/Vandalism of Property  PRAUD OFFENSES  Credit Card/Automatic Teller Fraud  DRUG/NARCOTIC OFFENSES  8	Theft From Building		26
MOTOR VEHICLE THEFT  Motor Vehicle Theft  7  COUNTERFEITING/FORGERY  Counterfeiting/Forgery  3  DESTRUCTION/DAMAGE/VANDALISM OF PROPERTY  Destruction/Damage/Vandalism of Property  FRAUD OFFENSES  Credit Card/Automatic Teller Fraud  DRUG/NARCOTIC OFFENSES  8	Theft From Motor Vehicle	е	8
Motor Vehicle Theft 7  COUNTERFEITING/FORGERY 3  Counterfeiting/Forgery 3  DESTRUCTION/DAMAGE/VANDALISM OF PROPERTY 24  Destruction/Damage/Vandalism of Property 24  FRAUD OFFENSES 2  Credit Card/Automatic Teller Fraud 2  DRUG/NARCOTIC OFFENSES 8	Theft of Motor Vehicle Pa	arts/Accessories	1
COUNTERFEITING/FORGERY Counterfeiting/Forgery 3 DESTRUCTION/DAMAGE/VANDALISM OF PROPERTY Destruction/Damage/Vandalism of Property 24 FRAUD OFFENSES Credit Card/Automatic Teller Fraud 2 DRUG/NARCOTIC OFFENSES 8	MOTOR VEHICLE THEFT		7
Counterfeiting/Forgery 3 DESTRUCTION/DAMAGE/VANDALISM OF PROPERTY 24 Destruction/Damage/Vandalism of Property 24 FRAUD OFFENSES 2 Credit Card/Automatic Teller Fraud 2 DRUG/NARCOTIC OFFENSES 8	Motor Vehicle Theft		7
DESTRUCTION/DAMAGE/VANDALISM OF PROPERTY Destruction/Damage/Vandalism of Property 24 FRAUD OFFENSES Credit Card/Automatic Teller Fraud 2 DRUG/NARCOTIC OFFENSES 8	COUNTERFEITING/FORGER	RY	3
Destruction/Damage/Vandalism of Property 24 FRAUD OFFENSES 2 Credit Card/Automatic Teller Fraud 2 DRUG/NARCOTIC OFFENSES 8	Counterfeiting/Forgery		3
FRAUD OFFENSES 2 Credit Card/Automatic Teller Fraud 2 DRUG/NARCOTIC OFFENSES 8	DESTRUCTION/DAMAGE/VA	ANDALISM OF PROPERT	ΓY 24
Credit Card/Automatic Teller Fraud 2 DRUG/NARCOTIC OFFENSES 8	Destruction/Damage/Var	ndalism of Property	24
DRUG/NARCOTIC OFFENSES 8	FRAUD OFFENSES		2
	Credit Card/Automatic To	eller Fraud	2
Drug/Narcotic Violations 8	DRUG/NARCOTIC OFFENSE	S	8
	Drug/Narcotic Violations		8

# 2004

$\sim$	ITV
	1 T T
$\overline{}$	 

### AGENCY

### OFFENSE CATEGORY

OFFENSE

_ewisburg PD	TOTAL	116
SEX OFFENSES, F	ORCIBLE	1
Forcible Fond	ling	1
ASSAULT OFFENS	SES	19
Aggravated As	ssault	1
Simple Assaul	lt	18
ROBBERY		2
Robbery		2
BURGLARY/BREA	KING & ENTERING	4
Burglary/Brea	king & Entering	4
LARCENY/THEFT (	OFFENSES	51
All Other Larce	eny	3
Purse-snatchi	ng	1
Shoplifting		32
Theft From Bu	uilding	12
Theft From Co	oin Operated Machine or Device	1
Theft From Mo	otor Vehicle	2
MOTOR VEHICLE	THEFT	3
Motor Vehicle	Theft	3
COUNTERFEITING	/FORGERY	3
Counterfeiting	g/Forgery	3
DESTRUCTION/DA	MAGE/VANDALISM OF PROPERTY	6
Destruction/Da	amage/Vandalism of Property	6
FRAUD OFFENSES	5	14
Credit Card/Au	utomatic Teller Fraud	4
False Pretense	es/Swindle/Confidence Game	9
Impersonation	1	1
STOLEN PROPERT	TY OFFENSES	2
Stolen Proper	ty Offenses	2
DRUG/NARCOTIC	OFFENSES	10
Drug/Narcotic	Violations	10
<b>WEAPON LAW VIO</b>	DLATIONS	1
Weapon Law \	Violations	1

# 2004

### COUNTY

### AGENCY

### OFFENSE CATEGORY

OFFENSE

Lewisburg SP	TOTAL	206
SEX OFFENSES, FO	RCIBLE	4
Forcible Fondlir	ng	3
Sexual Assault \	With An Object	1
SEX OFFENSES, NO	NFORCIBLE	3
Statutory Rape		3
ASSAULT OFFENSE	S	30
Aggravated Ass	ault	9
Intimidation		8
Simple Assault		13
BURGLARY/BREAKI	NG & ENTERING	28
Burglary/Breaki	ng & Entering	28
LARCENY/THEFT OF	FFENSES	75
All Other Larcer	ру	41
Pocket-picking		2
Purse-snatching	1	2
Shoplifting		2
Theft From Build	ding	5
Theft From Moto	or Vehicle	5
Theft of Motor V	ehicle Parts/Accessories	18
MOTOR VEHICLE TH	IEFT	3
Motor Vehicle T	heft	3
ARSON		1
Arson		1
COUNTERFEITING/F	ORGERY	7
Counterfeiting/F	orgery	7
DESTRUCTION/DAM	AGE/VANDALISM OF PROPERTY	40
Destruction/Dan	nage/Vandalism of Property	40
EXTORTION/BLACK	MAIL	1
Extortion/Black	mail	1
FRAUD OFFENSES		8
Credit Card/Auto	omatic Teller Fraud	3
False Pretenses	/Swindle/Confidence Game	4
Impersonation		1
STOLEN PROPERTY	OFFENSES	1
Stolen Property	Offenses	1

# 2004

~	$\overline{}$	П	N	T	V
U	v	u	IN		I

### AGENCY

### OFFENSE CATEGORY

OFFENSE	
# O	F OFFENSES
DRUG/NARCOTIC OFFENSES	5
Drug/Narcotic Violations	5
Rainelle PD TOTAL	11
SEX OFFENSES, FORCIBLE	1
Forcible Rape	1
ASSAULT OFFENSES	2
Simple Assault	2
<b>BURGLARY/BREAKING &amp; ENTERING</b>	1
Burglary/Breaking & Entering	1
MOTOR VEHICLE THEFT	1
Motor Vehicle Theft	1
DESTRUCTION/DAMAGE/VANDALISM OF PROPERTY	6
Destruction/Damage/Vandalism of Property	6
Rainelle SP TOTAL	91
ASSAULT OFFENSES	20
Aggravated Assault	4
Intimidation	3
Simple Assault	13
<b>BURGLARY/BREAKING &amp; ENTERING</b>	7
Burglary/Breaking & Entering	7
LARCENY/THEFT OFFENSES	31
All Other Larceny	22
Shoplifting	1
Theft From Building	2
Theft From Motor Vehicle	1
Theft of Motor Vehicle Parts/Accessories	5
MOTOR VEHICLE THEFT	2
Motor Vehicle Theft	2
COUNTERFEITING/FORGERY	2
Counterfeiting/Forgery	2
DESTRUCTION/DAMAGE/VANDALISM OF PROPERTY	<b>27</b>
Destruction/Damage/Vandalism of Property	27
FRAUD OFFENSES	2
False Pretenses/Swindle/Confidence Game	2

# 2004

$\sim$	$\sim$			~
	m	ш		v
v	•	_	<b>4</b> I	

### AGENCY

### OFFENSE CATEGORY

	<u>#</u>	OF OFFENSES
Ronceverte PD	TOTAL	34
SEX OFFENSES, FORC	IBLE	1
Forcible Fondling		1
ASSAULT OFFENSES		5
Intimidation		1
Simple Assault		4
BURGLARY/BREAKING	3 & ENTERING	1
Burglary/Breaking	& Entering	1
LARCENY/THEFT OFFI	ENSES	11
All Other Larceny		4
Theft From Buildin	g	5
Theft From Motor \	/ehicle	2
COUNTERFEITING/FOR	RGERY	2
Counterfeiting/For	gery	2
DESTRUCTION/DAMAG	GE/VANDALISM OF PROPER	TY 11
Destruction/Damag	ge/Vandalism of Property	11
DRUG/NARCOTIC OFF	ENSES	1
Drug/Narcotic Viola	ations	1
WEAPON LAW VIOLAT	TONS	2
Weapon Law Viola	tions	2
tf Greenbrier Co Drug	TOTAL	32
DRUG/NARCOTIC OFF	ENSES	32
Drug/Narcotic Viola	ations	32

# 2004

CO	LIN	ITV
CU	UIV	

AGENCY

## OFFENSE CATEGORY

<u>OTT ENDE</u>		# OF OFFEN	ISES
White Sulphur Springs PD	OTAL	18	
ASSAULT OFFENSES			11
Aggravated Assault			1
Simple Assault			10
ROBBERY			1
Robbery			1
BURGLARY/BREAKING & ENTE	RING		2
Burglary/Breaking & Enterin	g		2
LARCENY/THEFT OFFENSES			1
Theft From Building			1
MOTOR VEHICLE THEFT			1
Motor Vehicle Theft			1
DESTRUCTION/DAMAGE/VAND	ALISM OF PROPI	ERTY	1
Destruction/Damage/Vandali	sm of Property		1
DRUG/NARCOTIC OFFENSES			1
Drug/Narcotic Violations			1
Hampshire County TOTAL			764
Capon Bridge PD	TOTAL	8	
ASSAULT OFFENSES			3
Simple Assault			3
DESTRUCTION/DAMAGE/VAND	ALISM OF PROPI	ERTY	3
Destruction/Damage/Vandali	sm of Property		3
FRAUD OFFENSES			2
False Pretenses/Swindle/Co	nfidence Game		2
DNR - 2 - Hampshire	OTAL	2	
ASSAULT OFFENSES			1
Simple Assault			1
DRUG/NARCOTIC OFFENSES			1
Drug/Narcotic Violations			1
FIRE MARSHAL - Hampshire	TOTAL	2	
ARSON			2
Arson			2

# 2004

~	AL LA	ITV
w	JUJN	1 I T

### AGENCY

### OFFENSE CATEGORY

OFFENSE

Hampshire Co SO	TOTAL	162
HOMICIDE OFFENSE	S	1
Murder and Non	negligent Manslaughter	1
SEX OFFENSES, FOI	RCIBLE	1
Forcible Rape		1
ASSAULT OFFENSES	5	39
Aggravated Assa	ault	18
Intimidation		4
Simple Assault		18
BURGLARY/BREAKI	NG & ENTERING	20
Burglary/Breakir	ng & Entering	20
LARCENY/THEFT OF	FENSES	26
All Other Larcen	у	12
Theft From Build	ling	11
Theft From Coin	Operated Machine or Device	1
Theft From Moto	r Vehicle	3
MOTOR VEHICLE TH	EFT	3
Motor Vehicle Th	neft	3
COUNTERFEITING/F	ORGERY	5
Counterfeiting/F	orgery	5
DESTRUCTION/DAM	AGE/VANDALISM OF PROPERTY	32
Destruction/Dam	nage/Vandalism of Property	32
STOLEN PROPERTY	OFFENSES	1
Stolen Property	Offenses	1
DRUG/NARCOTIC OF	FENSES	30
Drug Equipment	Violations	1
Drug/Narcotic Vi	olations	29
WEAPON LAW VIOLA	ATIONS	2
Weapon Law Vio	lations	2

# 2004

$\sim$	$\sim$			~
	m	ш		v
v	•	_	<b>4</b> I	

### AGENCY

### OFFENSE CATEGORY

OFFENSE

Romney PD	TOTAL	39
SEX OFFENS	ES, FORCIBLE	1
Forcible	Sodomy	1
ASSAULT OF	FENSES	12
Aggrava	ted Assault	7
Simple A	Assault	5
BURGLARY/E	REAKING & ENTERING	2
Burglary	/Breaking & Entering	2
LARCENY/TH	EFT OFFENSES	10
All Othe	r Larceny	5
Theft Fro	om Building	2
Theft Fro	om Motor Vehicle	3
ARSON		1
Arson		1
DESTRUCTIO	N/DAMAGE/VANDALISM OF PROPER	RTY 10
Destruct	ion/Damage/Vandalism of Property	10
FRAUD OFFE	NSES	1
False Pr	etenses/Swindle/Confidence Game	1
DRUG/NARCO	OTIC OFFENSES	2
Drug/Na	rcotic Violations	2

# 2004

~	AL LA	ITV
w	JUJN	1 I T

### AGENCY

### OFFENSE CATEGORY

OFFENSE

Romney	SP TOTAL	551
	HOMICIDE OFFENSES	1
	Murder and Nonnegligent Manslaughter	1
;	SEX OFFENSES, FORCIBLE	10
	Forcible Fondling	3
	Forcible Rape	4
	Forcible Sodomy	3
	Sexual Assault With An Object	1
;	SEX OFFENSES, NONFORCIBLE	2
	Incest	1
	Statutory Rape	1
	ASSAULT OFFENSES	163
	Aggravated Assault	20
	Intimidation	26
	Simple Assault	121
	BURGLARY/BREAKING & ENTERING	61
	Burglary/Breaking & Entering	61
	LARCENY/THEFT OFFENSES	103
	All Other Larceny	66
	Shoplifting	2
	Theft From Motor Vehicle	8
	Theft of Motor Vehicle Parts/Accessorie	s 28
!	MOTOR VEHICLE THEFT	20
	Motor Vehicle Theft	20
	ARSON	6
	Arson	6
(	COUNTERFEITING/FORGERY	16
	Counterfeiting/Forgery	16
I	DESTRUCTION/DAMAGE/VANDALISM OF	PROPERTY 97
	Destruction/Damage/Vandalism of Prop	erty 97
	FRAUD OFFENSES	16
	Credit Card/Automatic Teller Fraud	1
	False Pretenses/Swindle/Confidence Ga	ime 13
	Impersonation	2
;	STOLEN PROPERTY OFFENSES	4
	Ctalan Duamento Offenses	_

# 

COUNTY			
AGE	ICY		
	OFFENSE CATEGORY		
	OFFENSE		
	OFFERSE		
		# OF	OFFENSES
	DRUG/NARCOTIC OFFENSES	}	36
	Drug/Narcotic Violations		36
	PORNOGRAPHY/OBSCENE N	IATERIAL	1
	Pornography/Obscene Ma	terial	1
	<b>WEAPON LAW VIOLATIONS</b>		9
	Weapon Law Violations		9
Hancock	County TOTAL		805
Ch	ester PD	TOTAL	118
	SEX OFFENSES, FORCIBLE		3
	Forcible Fondling		3
	ASSAULT OFFENSES		32
	Aggravated Assault		1
	Intimidation		1
	Simple Assault		30
	ROBBERY		1
	Robbery		1
	BURGLARY/BREAKING & EN	TERING	7
	Burglary/Breaking & Enter	ing	7
	LARCENY/THEFT OFFENSES		40
	All Other Larceny		20
	Purse-snatching		5
	Shoplifting		1
	Theft From Building		2
	Theft From Motor Vehicle		12
	MOTOR VEHICLE THEFT		4
	Motor Vehicle Theft		4
	COUNTERFEITING/FORGERY	•	7
	Counterfeiting/Forgery		7
	DESTRUCTION/DAMAGE/VAN	IDALISM OF PROPERTY	21
	Destruction/Damage/Vand	alism of Property	21
	DRUG/NARCOTIC OFFENSES		2
	<b>Drug/Narcotic Violations</b>		2
	<b>WEAPON LAW VIOLATIONS</b>		1
	Weapon Law Violations		1

# 2004

$\sim$		TV
		1 T
-	911	

### AGENCY

### OFFENSE CATEGORY

	[1	# OF OFFENSES
DNR - 1 - Hancock	TOTAL	2
WEAPON LAW VIOLATIONS	<u> </u>	2
Weapon Law Violations		2
FIRE MARSHAL - Hancock	TOTAL	2
ARSON		2
Arson		2
Hancock Co SO	TOTAL	64
ASSAULT OFFENSES	_	30
Aggravated Assault		3
Intimidation		1
Simple Assault		26
ROBBERY		1
Robbery		1
<b>BURGLARY/BREAKING &amp; E</b>	NTERING	1
Burglary/Breaking & Ente	ering	1
LARCENY/THEFT OFFENSE	S	12
All Other Larceny		4
Theft From Motor Vehicle	e	8
MOTOR VEHICLE THEFT		3
Motor Vehicle Theft		3
DESTRUCTION/DAMAGE/VA	ANDALISM OF PROPE	RTY 14
Destruction/Damage/Van	dalism of Property	14
DRUG/NARCOTIC OFFENSE		3
Drug/Narcotic Violations		3

# 2004

$\sim$	$\sim$			~
	m	ш		v
v	•	_	<b>4</b> I	

AGENCY

### OFFENSE CATEGORY

OFFENSE

New Cumberland PD	TOTAL	50
SEX OFFENSES, FOR	CIBLE	1
Sexual Assault W	/ith An Object	1
ASSAULT OFFENSES	5	19
Intimidation		3
Simple Assault		16
BURGLARY/BREAKIN	IG & ENTERING	1
Burglary/Breaking	g & Entering	1
LARCENY/THEFT OF	FENSES	2
Theft From Motor	· Vehicle	2
MOTOR VEHICLE THI	EFT	1
Motor Vehicle The	eft	1
DESTRUCTION/DAMA	AGE/VANDALISM OF PROPERTY	4
Destruction/Dama	age/Vandalism of Property	4
STOLEN PROPERTY	OFFENSES	2
Stolen Property C	Offenses	2
DRUG/NARCOTIC OF	FENSES	19
Drug/Narcotic Vid	olations	19
<b>WEAPON LAW VIOLA</b>	TIONS	1
Weapon Law Viol	lations	1

# 2004

$\sim$	$\sim$			`\'
	M	ш		v
v	•	91	<b>4</b> I	

AGENCY

### OFFENSE CATEGORY

OFFENSE

New Cumberland SP	TOTAL	41
ASSAULT OFFENSES		14
Aggravated Assault	8	
Intimidation		3
Simple Assault		3
BURGLARY/BREAKING	2	
Burglary/Breaking	2	
LARCENY/THEFT OFFE	4	
All Other Larceny		2
Theft From Building	g	1
Theft From Motor V	/ehicle	1
DESTRUCTION/DAMAG	3	
Destruction/Damag	e/Vandalism of Property	3
EXTORTION/BLACKMA	1	
Extortion/Blackmai	I	1
FRAUD OFFENSES	14	
False Pretenses/Sw	vindle/Confidence Game	14
DRUG/NARCOTIC OFFE	ENSES	2
Drug/Narcotic Viola	2	
WEAPON LAW VIOLAT	1	
Weapon Law Violat	ions	1
tf Hancock-Brooke Drug	TOTAL	15
COUNTERFEITING/FOR	1	
Counterfeiting/Forg	gery	1
DRUG/NARCOTIC OFFE	14	
Drug/Narcotic Viola	ations	14

# 2004

CO	LIN	ITV
CU	UIV	

### **AGENCY**

### OFFENSE CATEGORY

		# O	F OFFENSES
	Weirton PD	TOTAL	513
	ASSAULT OFFENSES	<del></del>	130
	Aggravated Assaul	t	1
	Intimidation		22
	Simple Assault		107
	ROBBERY		1
	Robbery		1
	BURGLARY/BREAKING	& ENTERING	17
	Burglary/Breaking	& Entering	17
	LARCENY/THEFT OFFE	ENSES	174
	All Other Larceny		64
	Purse-snatching		4
	Shoplifting		55
	Theft From Buildin	g	11
	Theft From Motor \	- /ehicle	40
	MOTOR VEHICLE THE	<del>-</del> T	13
	Motor Vehicle Thef	t	13
	COUNTERFEITING/FOR	RGERY	1
	Counterfeiting/Forg	gery	1
	DESTRUCTION/DAMAG	SE/VANDALISM OF PROPERTY	Y 156
	Destruction/Damag	ge/Vandalism of Property	156
	<b>EMBEZZLEMENT</b>		2
	Embezzlement		2
	FRAUD OFFENSES		18
	Credit Card/Autom	atic Teller Fraud	4
	False Pretenses/Sv	vindle/Confidence Game	14
	DRUG/NARCOTIC OFF	ENSES	1
	Drug/Narcotic Viola	ations	1
Hardy	County TOTAL		348
	DNR - 2 - Hardy	TOTAL	4
	LARCENY/THEFT OFFE	ENSES	1
	All Other Larceny		1
	DRUG/NARCOTIC OFF	ENSES	3
	Drug/Narcotic Viola	ations	3

# 2004

$\overline{}$	$\overline{}$	П	N	_	v
U	U	u	IN		T

AGENCY

### OFFENSE CATEGORY

OFFENSE

Hardy Co SO	TOTAL	52
ASSAULT OFFEN	ISES	19
Aggravated	Assault	10
Intimidation		2
Simple Assa	ult	7
BURGLARY/BRE	AKING & ENTERING	9
Burglary/Bre	eaking & Entering	9
LARCENY/THEFT	OFFENSES	7
All Other La	rceny	2
Theft From I	Building	2
Theft From I	Motor Vehicle	3
MOTOR VEHICLE	THEFT	2
Motor Vehic	le Theft	2
COUNTERFEITIN	G/FORGERY	2
Counterfeiti	ng/Forgery	2
DESTRUCTION/D	AMAGE/VANDALISM OF PROPERTY	7
Destruction/	Damage/Vandalism of Property	7
<b>EMBEZZLEMENT</b>	•	1
Embezzleme	ent	1
FRAUD OFFENSI	<b>ES</b>	1
Impersonati	on	1
DRUG/NARCOTIC	OFFENSES	4
Drug Equipr	nent Violations	3
Drug/Narcot	ic Violations	1

# 2004

~	AL LA	ITV
w	JUJN	1 I T

AGENCY

### OFFENSE CATEGORY

OFFENSE

Moorefield PD	TOTAL	104
ASSAULT OFFENSES	6	32
Aggravated Assa	nult	9
Simple Assault		23
BURGLARY/BREAKII	NG & ENTERING	9
Burglary/Breakin	g & Entering	9
LARCENY/THEFT OF	FENSES	24
All Other Larcen	у	6
Purse-snatching		1
Shoplifting		9
Theft From Build	ling	4
Theft From Coin	Operated Machine or Device	1
Theft From Moto	r Vehicle	1
Theft of Motor Ve	ehicle Parts/Accessories	3
MOTOR VEHICLE TH	EFT	1
Motor Vehicle Th	neft	1
COUNTERFEITING/F	ORGERY	5
Counterfeiting/Fe	orgery	5
DESTRUCTION/DAM	AGE/VANDALISM OF PROPERTY	18
Destruction/Dam	age/Vandalism of Property	18
FRAUD OFFENSES		6
False Pretenses/	Swindle/Confidence Game	6
STOLEN PROPERTY	OFFENSES	1
Stolen Property	Offenses	1
DRUG/NARCOTIC OF	FENSES	5
Drug/Narcotic Vi	olations	5
WEAPON LAW VIOLA		2
Weapon Law Vio	lations	2

# 2004

### COUNTY

### AGENCY

### OFFENSE CATEGORY

OFFENSE

Moorefield SP	TOTAL	174
SEX OFFENSES, FO	RCIBLE	8
Forcible Fondlin	ng	5
Forcible Rape		1
Forcible Sodom	пу	1
Sexual Assault	With An Object	1
ASSAULT OFFENSE	:S	45
Aggravated Ass	sault	10
Intimidation		6
Simple Assault		32
KIDNAPING/ABDUC	TION	1
Kidnaping/Abdu	uction	1
BURGLARY/BREAK	ING & ENTERING	25
Burglary/Breaki	ng & Entering	25
LARCENY/THEFT O	FFENSES	40
All Other Larcer	пу	18
Shoplifting		1
Theft From Buil	ding	2
Theft From Coir	n Operated Machine or Device	1
Theft From Motor	or Vehicle	1
Theft of Motor \	/ehicle Parts/Accessories	17
MOTOR VEHICLE TH	HEFT	8
Motor Vehicle T	heft	8
COUNTERFEITING/F	FORGERY	8
Counterfeiting/F	Forgery	8
	MAGE/VANDALISM OF PROPERTY	19
Destruction/Dar	mage/Vandalism of Property	19
FRAUD OFFENSES		8
	omatic Teller Fraud	1
False Pretenses	s/Swindle/Confidence Game	6
Impersonation		1
DRUG/NARCOTIC O	FFENSES	5
Drug/Narcotic V	iolations //	5
<b>WEAPON LAW VIOL</b>		4
Weapon Law Vi	olations	4

# 2004

COUN	ΤY	
		=

AGENCY

### OFFENSE CATEGORY

		# OF OFFENSES
Wardensville PD	TOTAL	14
ASSAUL	T OFFENSES	5
Ag	gravated Assault	2
Sir	mple Assault	3
LARCEN	IY/THEFT OFFENSES	1
All	Other Larceny	1
ARSON		1
Ar	son	1
DESTRU	CTION/DAMAGE/VANDALISM OF PRO	PERTY 5
De	struction/Damage/Vandalism of Property	5
FRAUD	OFFENSES	1
lm	personation	1
DRUG/N	ARCOTIC OFFENSES	1
Dr	ug/Narcotic Violations	1
arrison County TO	OTAL	4258

# 2004

$\boldsymbol{\sim}$	$\hat{}$		NI	$\tau$	•
U	U	u	IN		r

### AGENCY

### OFFENSE CATEGORY

OFFENSE

Bridgeport PD	TOTAL	508
HOMICIDE OFFENS	SES	1
Murder and No	onnegligent Manslaughter	1
SEX OFFENSES, F	ORCIBLE	1
Forcible Rape		1
ASSAULT OFFENS	ES	70
Aggravated As	sault	5
Intimidation		19
Simple Assaul	t	47
KIDNAPING/ABDU	CTION	1
Kidnaping/Abo	luction	1
BURGLARY/BREAM	KING & ENTERING	33
Burglary/Breal	king & Entering	33
LARCENY/THEFT (	OFFENSES	227
All Other Larce	eny	159
Pocket-picking	1	1
Purse-snatchii	ng	7
Shoplifting		41
Theft From Bu	ilding	4
Theft From Co	in Operated Machine or Device	3
Theft From Mo	tor Vehicle	19
Theft of Motor	Vehicle Parts/Accessories	1
MOTOR VEHICLE 1	HEFT	6
Motor Vehicle	Theft	6
COUNTERFEITING	/FORGERY	32
Counterfeiting	/Forgery	32
DESTRUCTION/DA	MAGE/VANDALISM OF PROPERTY	44
Destruction/Da	amage/Vandalism of Property	44
<b>EMBEZZLEMENT</b>		3
Embezzlement	t .	3
FRAUD OFFENSES	<b>3</b>	52
Credit Card/Au	tomatic Teller Fraud	18
False Pretense	es/Swindle/Confidence Game	32
Impersonation		2
DRUG/NARCOTIC (	OFFENSES	21
Drug/Narcotic	Violations	21

### 2004

# AGENCY OFFENSE CATEGORY OFFENSE # OF OFFENSES WEAPON LAW VIOLATIONS Weapon Law Violations 8

# 2004

~	AL LA	ITV
w	JUJN	1 I T

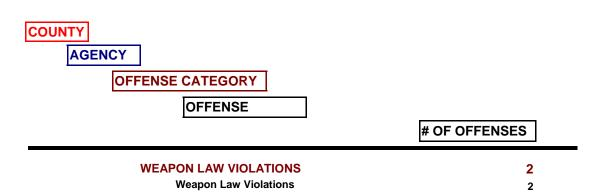
### AGENCY

### OFFENSE CATEGORY

OFFENSE

ridgeport SP	TOTAL	404
HOMICIDE OFFEN	SES	2
Murder and N	onnegligent Manslaughter	2
SEX OFFENSES, F	ORCIBLE	9
Forcible Fond	ling	3
Forcible Rape		3
Sexual Assau	lt With An Object	3
SEX OFFENSES, N	IONFORCIBLE	1
Statutory Rap	e	1
ASSAULT OFFENS	SES	78
Aggravated A	ssault	14
Intimidation		11
Simple Assau	lt	55
BURGLARY/BREA	KING & ENTERING	21
Burglary/Brea	king & Entering	21
LARCENY/THEFT	OFFENSES	159
All Other Larc	eny	54
Purse-snatchi	ng	1
Theft From Bu	ıilding	11
Theft From Mo	otor Vehicle	9
Theft of Motor	· Vehicle Parts/Accessories	84
MOTOR VEHICLE	THEFT	23
Motor Vehicle	Theft	23
ARSON		1
Arson		1
COUNTERFEITING	/FORGERY	7
Counterfeiting	g/Forgery	7
DESTRUCTION/DA	MAGE/VANDALISM OF PROPERTY	73
Destruction/D	amage/Vandalism of Property	73
FRAUD OFFENSES		18
Credit Card/A	utomatic Teller Fraud	3
False Pretens	es/Swindle/Confidence Game	14
Impersonation	n	1
STOLEN PROPER	TY OFFENSES	2
Stolen Proper	ty Offenses	2
DRUG/NARCOTIC	OFFENSES	6
Drug/Narcotic	Violations	6

### 



# 2004

~	AL LA	ITV
w	JUJN	1 I T

### AGENCY

### OFFENSE CATEGORY

### OFFENSE

larksburg PD	TOTAL	2,015
HOMICIDE OFFENS	SES	2
Murder and No	onnegligent Manslaughter	2
SEX OFFENSES, F	ORCIBLE	22
Forcible Fond	ling	9
Forcible Rape		7
Forcible Sodo	my	2
Sexual Assaul	t With An Object	5
ASSAULT OFFENS	ES	467
Aggravated As	ssault	67
Intimidation		47
Simple Assaul	t	367
KIDNAPING/ABDU	CTION	4
Kidnaping/Abo	duction	4
ROBBERY		12
Robbery		12
BURGLARY/BREA	KING & ENTERING	166
Burglary/Brea	king & Entering	166
LARCENY/THEFT (	OFFENSES	647
All Other Larce	eny	454
Purse-snatchi	ng	1
Shoplifting		137
Theft From Mo	otor Vehicle	59
Theft of Motor	Vehicle Parts/Accessories	1
MOTOR VEHICLE	THEFT	58
Motor Vehicle	Theft	58
ARSON		9
Arson		9
COUNTERFEITING		67
Counterfeiting		67
	MAGE/VANDALISM OF PROPERTY	408
	amage/Vandalism of Property	408
EMBEZZLEMENT 		4
Embezzlemen		4
FRAUD OFFENSES		74
	utomatic Teller Fraud	13
False Pretense	es/Swindle/Confidence Game	57

# 2004

~~		
	1101	•
-		

AGENCY

### OFFENSE CATEGORY

		# OF OFFEN	SES
Impersonation			4
STOLEN PROPERTY OF	FENSES		2
Stolen Property Offer			2
DRUG/NARCOTIC OFFEI			42
Drug/Narcotic Violati			42
PORNOGRAPHY/OBSCE			1
Pornography/Obscer			1
PROSTITUTION OFFENS			
Prostitution	DES		1
	NIC .		1
WEAPON LAW VIOLATIO			9
Weapon Law Violatio	ons		9
DNR - 1 - Harrison	TOTAL	6	
WEAPON LAW VIOLATION	ONS		6
Weapon Law Violatio	ons		6
FIRE MARSHAL - Harrison	TOTAL	3	
ARSON			3
Arson			3

# 2004

$\overline{}$	$\overline{}$	П	N	_	v
U	U	u	IN		T

### AGENCY

### OFFENSE CATEGORY

### OFFENSE

arrison Co SO	TOTAL	943
SEX OFFENSES, FO	PRCIBLE	15
Forcible Fondli	ng	6
Forcible Rape		1
Forcible Sodom	ny	4
Sexual Assault	With An Object	4
ASSAULT OFFENSE	ES .	221
Aggravated Ass	sault	40
Intimidation		5
Simple Assault		179
ROBBERY		1
Robbery		1
BURGLARY/BREAK	ING & ENTERING	129
Burglary/Break	ing & Entering	129
LARCENY/THEFT O	FFENSES	258
All Other Larce	ny	227
Shoplifting		9
Theft From Mot	or Vehicle	24
MOTOR VEHICLE T	HEFT	31
Motor Vehicle T	<sup>-</sup> heft	31
ARSON		7
Arson		7
COUNTERFEITING/I	FORGERY	11
Counterfeiting/	Forgery	11
	MAGE/VANDALISM OF PROPERTY	177
Destruction/Da	mage/Vandalism of Property	177
FRAUD OFFENSES		42
	omatic Teller Fraud	15
False Pretenses	s/Swindle/Confidence Game	26
Impersonation		1
STOLEN PROPERTY	Y OFFENSES	4
Stolen Property	Offenses	4
DRUG/NARCOTIC O		38
Drug Equipmen		1
Drug/Narcotic \	/iolations	37
WEAPON LAW VIOL	ATIONS	4
Weapon Law Vi	olations	4

# 2004

$\sim$		VIT.	v
UU	וטי	VI	1

### AGENCY

### OFFENSE CATEGORY

OFFENSE

Nutter Fort PD	TOTAL	80
ASSAULT OFFENSE	S	18
Aggravated Ass	ault	2
Intimidation		5
Simple Assault		11
BURGLARY/BREAK	ING & ENTERING	10
Burglary/Breaki	ng & Entering	10
LARCENY/THEFT O	FFENSES	27
All Other Larcer	ny	8
Shoplifting		13
Theft From Build	ding	1
Theft From Moto	or Vehicle	5
MOTOR VEHICLE TH	HEFT	2
Motor Vehicle T	heft	2
COUNTERFEITING/F	FORGERY	2
Counterfeiting/F	Forgery	2
DESTRUCTION/DAM	IAGE/VANDALISM OF PROPERTY	13
Destruction/Dar	nage/Vandalism of Property	13
<b>EMBEZZLEMENT</b>		3
Embezzlement		3
FRAUD OFFENSES		3
False Pretenses	s/Swindle/Confidence Game	3
STOLEN PROPERTY	OFFENSES	1
Stolen Property	Offenses	1
DRUG/NARCOTIC O	FFENSES	1
Drug/Narcotic V	iolations	1

# 2004

$\sim$		VIT.	v
UU	וטי	VI	1

### AGENCY

### OFFENSE CATEGORY

OFFENSE

Shinnston PD	TOTAL	78
SEX OFFENSES, F	ORCIBLE	2
Sexual Assaul	t With An Object	2
ASSAULT OFFENS	ES	30
Aggravated As	ssault	4
Intimidation		9
Simple Assaul	t	17
BURGLARY/BREA	KING & ENTERING	2
Burglary/Brea	king & Entering	2
LARCENY/THEFT	OFFENSES	6
All Other Larce	eny	2
Shoplifting		1
Theft From Bu	ilding	1
Theft From Mo	otor Vehicle	2
MOTOR VEHICLE	THEFT	1
Motor Vehicle	Theft	1
COUNTERFEITING	/FORGERY	2
Counterfeiting	/Forgery	2
	MAGE/VANDALISM OF PROPERTY	3
Destruction/Da	amage/Vandalism of Property	3
EMBEZZLEMENT		1
Embezzlemen	i	1
FRAUD OFFENSES		9
	es/Swindle/Confidence Game	9
DRUG/NARCOTIC		19
Drug/Narcotic		19
WEAPON LAW VIO		3
Weapon Law \	/iolations	2

# 2004

~	AL LA	ITV
w	JUJN	1 I T

### AGENCY

### OFFENSE CATEGORY

	# OF OFFENSES
Stonewood PD TOTAL	65
ASSAULT OFFENSES	15
Aggravated Assault	7
Intimidation	2
Simple Assault	6
BURGLARY/BREAKING & ENTERING	17
Burglary/Breaking & Entering	17
LARCENY/THEFT OFFENSES	33
All Other Larceny	8
Theft From Building	3
Theft From Motor Vehicle	22
tf Harrison Co Drug & Vio Crime TOTAL	155
ASSAULT OFFENSES	2
Aggravated Assault	1
Intimidation	1
FRAUD OFFENSES	5
False Pretenses/Swindle/Confidence Ga	me 5
DRUG/NARCOTIC OFFENSES	139
Drug Equipment Violations	1
Drug/Narcotic Violations	139
PROSTITUTION OFFENSES	4
Prostitution	4
WEAPON LAW VIOLATIONS	4
Weapon Law Violations	4
West Milford PD TOTAL	1
DRUG/NARCOTIC OFFENSES	1
Drug/Narcotic Violations	<u> </u>
Jackson County TOTAL	688
DNR - 6 - Jackson TOTAL	2
DRUG/NARCOTIC OFFENSES	2
Drug/Narcotic Violations	2
FIRE MARSHAL - Jackson TOTAL	5
ARSON	5
Arson	5

# 2004

~	AL LA	ITV
w	JUJN	1 I T

### AGENCY

### OFFENSE CATEGORY

OFFENSE

ackson Co SO	TOTAL	236
SEX OFFENSES, FOR	CIBLE	1
Forcible Fondling	9	1
ASSAULT OFFENSES	6	96
Aggravated Assa	ult	13
Intimidation		7
Simple Assault		77
ROBBERY		1
Robbery		1
BURGLARY/BREAKIN	IG & ENTERING	45
Burglary/Breakin	g & Entering	45
LARCENY/THEFT OF	FENSES	38
All Other Larceny	,	32
Shoplifting		1
Theft From Build	ing	3
Theft From Motor	Vehicle	2
MOTOR VEHICLE TH	EFT	18
Motor Vehicle Th	eft	18
ARSON		1
Arson		1
COUNTERFEITING/FO	DRGERY	3
Counterfeiting/Fo	orgery	3
DESTRUCTION/DAMA	AGE/VANDALISM OF PROPERTY	21
Destruction/Dam	age/Vandalism of Property	21
<b>EMBEZZLEMENT</b>		1
Embezzlement		1
FRAUD OFFENSES		5
2.	matic Teller Fraud	1
False Pretenses/S	Swindle/Confidence Game	3
Impersonation		1
STOLEN PROPERTY	OFFENSES	1
Stolen Property C	Offenses	1
DRUG/NARCOTIC OF	FENSES	3
Drug/Narcotic Vic	plations	3
WEAPON LAW VIOLA		1
Weapon Law Viol	lations	1

# 2004

~	$\overline{}$	П	N	T	V
U	v	u	IN		I

AGENCY

### OFFENSE CATEGORY

OFFENSE

Ravenswood I	PD	TOTAL	<b>79</b>
ASSAL	JLT OFFENSES		25
	Aggravated Assault		3
1	ntimidation		1
:	Simple Assault		21
ROBB	ERY		1
I	Robbery		1
BURG	LARY/BREAKING & E	NTERING	8
I	Burglary/Breaking & Ent	ering	8
LARCE	NY/THEFT OFFENSE	S	27
	All Other Larceny		8
1	Pocket-picking		1
1	Purse-snatching		2
;	Shoplifting		6
•	Theft From Building		3
•	Theft From Coin Operate	ed Machine or Device	2
•	Theft From Motor Vehicle	е	5
мото	R VEHICLE THEFT		5
1	Motor Vehicle Theft		5
DESTR	RUCTION/DAMAGE/VA	ANDALISM OF PROPERTY	12
1	Destruction/Damage/Var	ndalism of Property	12
FRAU	OFFENSES		1
	Talaa Duatawaaa/Cududla	(Camfidamaa Cama	_

# 2004

$\sim$	ITV
	1 T T
$\overline{}$	 

### AGENCY

### OFFENSE CATEGORY

OFFENSE

Ripley PD	TOTAL	222
SEX OFFEI	NSES, FORCIBLE	3
Forci	ble Fondling	3
ASSAULT (	OFFENSES	46
Aggra	avated Assault	9
Intim	idation	10
Simp	le Assault	27
BURGLAR	Y/BREAKING & ENTERING	18
Burg	lary/Breaking & Entering	18
LARCENY/	THEFT OFFENSES	83
All O	ther Larceny	19
Purse	e-snatching	3
Shop	lifting	8
Theft	From Building	26
Theft	From Coin Operated Machine or Device	3
Theft	From Motor Vehicle	19
Theft	of Motor Vehicle Parts/Accessories	5
MOTOR VE	HICLE THEFT	5
Moto	r Vehicle Theft	5
COUNTER	FEITING/FORGERY	10
Coun	terfeiting/Forgery	10
DESTRUCT	TION/DAMAGE/VANDALISM OF PROPER	TY 48
Destr	ruction/Damage/Vandalism of Property	48
EMBEZZLE	EMENT	1
Embe	ezzlement	1
FRAUD OF	FENSES	1
	it Card/Automatic Teller Fraud	1
	RCOTIC OFFENSES	6
Drug	Equipment Violations	1
Drug	/Narcotic Violations	5
WEAPON L	LAW VIOLATIONS	1
Moan	on Law Violations	

# 2004

$\boldsymbol{\sim}$	$\hat{}$		NI	$\tau$	•
U	U	u	IN		r

### AGENCY

### OFFENSE CATEGORY

OFFENSE

SE	MICIDE OFFENSES  Murder and Nonnegligent Manslaughter  K OFFENSES, FORCIBLE  Forcible Fondling  Forcible Rape	
	K OFFENSES, FORCIBLE Forcible Fondling Forcible Rape	:
	Forcible Fondling Forcible Rape	
SE	Forcible Rape	
SE	•	
SE	Onessel Annual Milds An Object	
SE	Sexual Assault With An Object	
	K OFFENSES, NONFORCIBLE	•
	Incest	
AS	SAULT OFFENSES	34
	Aggravated Assault	
	Intimidation	•
	Simple Assault	2
BU	RGLARY/BREAKING & ENTERING	17
	Burglary/Breaking & Entering	1
LAI	RCENY/THEFT OFFENSES	4:
	All Other Larceny	2
	Shoplifting	
	Theft From Building	
	Theft From Coin Operated Machine or Device	
	Theft From Motor Vehicle	(
	Theft of Motor Vehicle Parts/Accessories	1.
МО	TOR VEHICLE THEFT	ļ
	Motor Vehicle Theft	,
СО	UNTERFEITING/FORGERY	•
	Counterfeiting/Forgery	
DE	STRUCTION/DAMAGE/VANDALISM OF PROPERTY	2
	Destruction/Damage/Vandalism of Property	2
EM	BEZZLEMENT	
	Embezzlement	
FR	AUD OFFENSES	2
	False Pretenses/Swindle/Confidence Game	
DR	UG/NARCOTIC OFFENSES	•
	Drug/Narcotic Violations	•
on Count	y TOTAL	1236

# 2004

$\sim$		VIT.	v
UU	וטי	VI	1

### AGENCY

### OFFENSE CATEGORY

0.00	# OF OFFENSES
	" OI OII ENOLO
Charles Town PD TOTAL	103
ASSAULT OFFENSES	30
Aggravated Assault	2
Intimidation	5
Simple Assault	24
ROBBERY	2
Robbery	2
<b>BURGLARY/BREAKING &amp; ENTERING</b>	1
Burglary/Breaking & Entering	1
LARCENY/THEFT OFFENSES	19
All Other Larceny	14
Shoplifting	2
Theft From Building	2
Theft From Motor Vehicle	1
MOTOR VEHICLE THEFT	1
Motor Vehicle Theft	1
COUNTERFEITING/FORGERY	2
Counterfeiting/Forgery	2
DESTRUCTION/DAMAGE/VANDALISM OF PRO	PERTY 21
Destruction/Damage/Vandalism of Property	21
EMBEZZLEMENT	2
Embezzlement	2
FRAUD OFFENSES	1
False Pretenses/Swindle/Confidence Game	1
DRUG/NARCOTIC OFFENSES	21
Drug/Narcotic Violations	21
WEAPON LAW VIOLATIONS	2
Weapon Law Violations	2
DNR - 2 - Jefferson TOTAL	1
DRUG/NARCOTIC OFFENSES	1
Drug/Narcotic Violations	1

# 2004

CO	IINTY
$\mathbf{c}$	O1111

AGENCY

### OFFENSE CATEGORY

OFFENSE

Harpers Ferry PD	TOTAL	19
ASSAULT OFFENSE	S	4
Aggravated Assa	ault	1
Simple Assault		3
BURGLARY/BREAKI	NG & ENTERING	1
Burglary/Breakir	ng & Entering	1
LARCENY/THEFT OF	FENSES	6
All Other Larcen	у	5
Shoplifting		1
ARSON		1
Arson		1
DESTRUCTION/DAM	AGE/VANDALISM OF PROPERTY	3
Destruction/Dam	nage/Vandalism of Property	3
DRUG/NARCOTIC OF	FFENSES	4
Drug/Narcotic Vi	olations	4

# 2004

$\sim$	ITV
	1 T T
$\overline{}$	 

### AGENCY

### OFFENSE CATEGORY

OFFENSE

efferson Co SO	TOTAL	201
HOMICIDE OFFENSE	S	1
Murder and Nonn	egligent Manslaughter	1
SEX OFFENSES, FOR	CIBLE	4
Forcible Fondling	J	3
Forcible Rape		1
ASSAULT OFFENSES	•	67
Aggravated Assa	ult	5
Intimidation		5
Simple Assault		57
ROBBERY		1
Robbery		1
BURGLARY/BREAKIN	IG & ENTERING	18
Burglary/Breaking	g & Entering	18
LARCENY/THEFT OF	FENSES	57
All Other Larceny	,	43
Shoplifting		10
Theft From Buildi	ing	1
Theft From Motor	Vehicle	4
MOTOR VEHICLE THI	EFT	3
Motor Vehicle Th	eft	3
COUNTERFEITING/FO	DRGERY	1
Counterfeiting/Fo	orgery	1
DESTRUCTION/DAMA	AGE/VANDALISM OF PROPERTY	35
Destruction/Dama	age/Vandalism of Property	35
FRAUD OFFENSES		7
False Pretenses/S	Swindle/Confidence Game	Ę
Impersonation		2
STOLEN PROPERTY	OFFENSES	2
Stolen Property C	Offenses	2
DRUG/NARCOTIC OF	FENSES	2
Drug/Narcotic Vic	plations	2
<b>WEAPON LAW VIOLA</b>	TIONS	2
Weapon Law Viol	ations	

# 2004

~	AL LA	ITV
w	JUJN	1 I T

### AGENCY

### OFFENSE CATEGORY

OFFENSE

Kearneysville SP	TOTAL	814
SEX OFFENSES, FO	DRCIBLE	4
Forcible Fondli	ng	2
Forcible Rape		1
Forcible Sodon	ny	1
SEX OFFENSES, NO	ONFORCIBLE	3
Incest		2
Statutory Rape		1
ASSAULT OFFENSE	ES	150
Aggravated Ass	sault	12
Intimidation		16
Simple Assault		122
ROBBERY		3
Robbery		3
BURGLARY/BREAK	ING & ENTERING	91
Burglary/Break	ing & Entering	91
LARCENY/THEFT O	FFENSES	234
All Other Larce	ny	35
Purse-snatchin	g	5
Shoplifting		45
Theft From Bui	lding	27
Theft From Coi	n Operated Machine or Device	7
Theft From Mot	or Vehicle	48
Theft of Motor	Vehicle Parts/Accessories	68
MOTOR VEHICLE T	HEFT	35
Motor Vehicle 1	Γheft	35
ARSON		1
Arson		1
COUNTERFEITING/	FORGERY	20
Counterfeiting/	Forgery	20
DESTRUCTION/DAM	MAGE/VANDALISM OF PROPERTY	182
Destruction/Da	mage/Vandalism of Property	182
<b>EMBEZZLEMENT</b>		9
Embezzlement		9
EXTORTION/BLACK	<b>(MAIL</b>	1
Extortion/Black	rmail	1

# 2004

~	AL LA	ITV
w	JUJN	1 I T

### AGENCY

### OFFENSE CATEGORY

		# OF OFFENSES	
	FRAUD OFFENSES	27	
	Credit Card/Automatic Teller Fraud	3	
	False Pretenses/Swindle/Confidence Game	20	
	Impersonation	4	
	STOLEN PROPERTY OFFENSES	4	
	Stolen Property Offenses	4	
	DRUG/NARCOTIC OFFENSES	39	
	Drug Equipment Violations	1	
	Drug/Narcotic Violations	38	
	WEAPON LAW VIOLATIONS	10	
	Weapon Law Violations	10	
Ranson		52	
	SEX OFFENSES, FORCIBLE	1	
	Forcible Rape	1	
	ASSAULT OFFENSES	25	
	Aggravated Assault	3	
	Intimidation	2	
	Simple Assault	20	
	BURGLARY/BREAKING & ENTERING	1	
	Burglary/Breaking & Entering	1	
	LARCENY/THEFT OFFENSES	7	
	All Other Larceny	6	
	Shoplifting	1	
	MOTOR VEHICLE THEFT	2	
	Motor Vehicle Theft	2	
	COUNTERFEITING/FORGERY	1	
	Counterfeiting/Forgery	1	
	DESTRUCTION/DAMAGE/VANDALISM OF PROPE		
	Destruction/Damage/Vandalism of Property	3	
	FRAUD OFFENSES	1	
	False Pretenses/Swindle/Confidence Game	1	
	DRUG/NARCOTIC OFFENSES	10	
	Drug/Narcotic Violations	10	
	WEAPON LAW VIOLATIONS	1	
	Weapon Law Violations	1	

# 2004

COUNTY	
AG	ENCY

### OFFENSE CATEGORY

		OFFENSE		
				# OF OFFENSES
She	pherd Col	lege	TOTAL	46
	SEX (	OFFENSES, FORCIE	BLE	2
		Forcible Fondling		2
	ASSA	ULT OFFENSES		2
		Intimidation		1
		Simple Assault		1
	BURG	GLARY/BREAKING 8	& ENTERING	1
		Burglary/Breaking &	Entering	1
	LARC	ENY/THEFT OFFEN	ISES	25
		All Other Larceny		12
		Shoplifting		1
		Theft From Building		8
		Theft From Motor Vel	nicle	4
	ARSO	ON		1
		Arson		1
	DEST	RUCTION/DAMAGE	/VANDALISM OF PROP	ERTY 11
		Destruction/Damage/	Vandalism of Property	11
	DRU	S/NARCOTIC OFFEN	ISES	4
		Drug/Narcotic Violation	ons	4
KANAWHA	County	TOTAL		19453
BCI	- SO Chai		TOTAL	42
	ASSA	ULT OFFENSES		1
		Simple Assault		1
	STOL	EN PROPERTY OF		1
		Stolen Property Offer		1
	DRU	S/NARCOTIC OFFEN		37
		Drug Equipment Viola		1
		Drug/Narcotic Violation		37
	WEA	PON LAW VIOLATIO		2
		Weapon Law Violatio	ns	2

# 2004

~	AL LA	ITV
w	JUJN	1 I T

### AGENCY

### OFFENSE CATEGORY

OFFENSE

narleston PD	TOTAL	8,681
HOMICIDE OFFENSES	<u> </u>	12
Murder and Nonn	egligent Manslaughter	12
SEX OFFENSES, FOR	CIBLE	62
Forcible Fondling	l	21
Forcible Rape		16
Forcible Sodomy		12
Sexual Assault W	ith An Object	13
SEX OFFENSES, NON	IFORCIBLE	7
Statutory Rape		7
ASSAULT OFFENSES	;	1,974
Aggravated Assau	ult	465
Intimidation		231
Simple Assault		1,336
KIDNAPING/ABDUCTI	ON	23
Kidnaping/Abduc	tion	23
ROBBERY		155
Robbery		155
BURGLARY/BREAKIN	IG & ENTERING	962
Burglary/Breaking	g & Entering	962
LARCENY/THEFT OF	FENSES	2,712
All Other Larceny		1,335
Pocket-picking		1
Shoplifting		418
Theft From Buildi	ng	(
Theft From Coin (	Operated Machine or Device	3
Theft From Motor	Vehicle	940
Theft of Motor Ve	hicle Parts/Accessories	24
MOTOR VEHICLE THE	FT	430
Motor Vehicle The	eft	430
ARSON		36
Arson		36
COUNTERFEITING/FO	DRGERY	225
Counterfeiting/Fo	rgery	225
DESTRUCTION/DAMA	GE/VANDALISM OF PROPERTY	1,064
Dostruction/Dame	age/Vandalism of Property	1,064

# 2004

$\boldsymbol{\sim}$	$\hat{}$		NI	$\tau$	•
U	U	u	IN		r

### AGENCY

### OFFENSE CATEGORY

EMBEZZLEMENT	41	
Embezzlement	41	
FRAUD OFFENSES	248	
Credit Card/Automatic Teller Fraud	137	
False Pretenses/Swindle/Confidence Game	81	
Impersonation	36	
STOLEN PROPERTY OFFENSES	85	
Stolen Property Offenses	85	
DRUG/NARCOTIC OFFENSES	418	
Drug Equipment Violations	19	
Drug/Narcotic Violations	404	
PROSTITUTION OFFENSES	34	
Assisting or Promoting Prostitution	25	
Prostitution	11	
WEAPON LAW VIOLATIONS	107	
Weapon Law Violations	107	
Chesapeake PD TOTAL	37	
ASSAULT OFFENSES	6	
Aggravated Assault	1	
Intimidation	1	
Simple Assault	4	
BURGLARY/BREAKING & ENTERING	11	
Burglary/Breaking & Entering	11	
LARCENY/THEFT OFFENSES	15	
All Other Larceny	7	
Shoplifting	3	
Theft From Motor Vehicle	5	
MOTOR VEHICLE THEFT	1	
Motor Vehicle Theft	1	
COUNTERFEITING/FORGERY	2	
Counterfeiting/Forgery	2	
DESTRUCTION/DAMAGE/VANDALISM OF PROPERTY	1	
Destruction/Damage/Vandalism of Property	1	
DRUG/NARCOTIC OFFENSES	1	
Drug/Narcotic Violations	1	

### 2004

# AGENCY OFFENSE CATEGORY OFFENSE # OF OFFENSES DNR - 5 - Kanawha COUNTERFEITING/FORGERY Counterfeiting/Forgery 1 DRUG/NARCOTIC OFFENSES Drug/Narcotic Violations 6

# 2004

~	AL LA	ITV
w	JUJN	1 I T

### AGENCY

### OFFENSE CATEGORY

OFFENSE

Dunbar PD TOTAL	725
SEX OFFENSES, FORCIBLE	2
Forcible Fondling	2
ASSAULT OFFENSES	168
Aggravated Assault	16
Intimidation	6
Simple Assault	146
KIDNAPING/ABDUCTION	1
Kidnaping/Abduction	1
ROBBERY	5
Robbery	5
<b>BURGLARY/BREAKING &amp; ENTERING</b>	92
Burglary/Breaking & Entering	92
LARCENY/THEFT OFFENSES	212
All Other Larceny	100
Shoplifting	28
Theft From Building	36
Theft From Motor Vehicle	47
Theft of Motor Vehicle Parts/Accessor	ies 2
MOTOR VEHICLE THEFT	34
Motor Vehicle Theft	34
ARSON	4
Arson	4
COUNTERFEITING/FORGERY	35
Counterfeiting/Forgery	35
DESTRUCTION/DAMAGE/VANDALISM O	F PROPERTY 122
Destruction/Damage/Vandalism of Pro	perty 122
<b>EMBEZZLEMENT</b>	2
Embezzlement	2
FRAUD OFFENSES	23
Credit Card/Automatic Teller Fraud	13
False Pretenses/Swindle/Confidence C	Game 8
Impersonation	2
DRUG/NARCOTIC OFFENSES	20
<b>Drug Equipment Violations</b>	2
Drug/Narcotic Violations	18
WEAPON LAW VIOLATIONS	1

# 2004

### COUNTY

### **AGENCY**

### OFFENSE CATEGORY

	<u> </u>	# OF OFFENSES	
Weapon Law Violatio	ns	4	
FIRE MARSHAL - Kanawha	TOTAL	18	
ARSON		18	
Arson		18	
Glasgow PD	TOTAL	18	
ASSAULT OFFENSES		1	
Simple Assault		1	
BURGLARY/BREAKING 8	& ENTERING	3	
Burglary/Breaking &	Entering	3	
LARCENY/THEFT OFFEN	ISES	9	
All Other Larceny		5	
Theft From Building		4	
DESTRUCTION/DAMAGE	/VANDALISM OF PROPE	RTY 4	
Destruction/Damage/	Vandalism of Property	4	
DRUG/NARCOTIC OFFEN	ISES	1	
Drug/Narcotic Violati	ons	1	
Kanawha Co Parks	TOTAL	9	
ASSAULT OFFENSES		1	
Simple Assault		1	
BURGLARY/BREAKING 8		1	
Burglary/Breaking &	=	1	
LARCENY/THEFT OFFEN	ISES	5	
All Other Larceny		4	
Theft From Building		1	
DESTRUCTION/DAMAGE		RTY 1	
•	Vandalism of Property	1	
DRUG/NARCOTIC OFFEN		1	
Drug/Narcotic Violati	ons	1	

### 2004

~	AL LA	ITV
w	JUJN	1 I T

### AGENCY

### OFFENSE CATEGORY

OFFENSE

Kanawha Co SO	TOTAL	4,093
HOMICIDE OFFENSES		4
Murder and Nonneg	ligent Manslaughter	4
SEX OFFENSES, FORC	IBLE	38
Forcible Fondling		15
Forcible Rape		17
Forcible Sodomy		2
Sexual Assault With	n An Object	4
SEX OFFENSES, NONF	ORCIBLE	1
Statutory Rape		1
ASSAULT OFFENSES		1,072
Aggravated Assault		125
Intimidation		43
Simple Assault		906
KIDNAPING/ABDUCTIO	N	13
Kidnaping/Abduction	on	13
ROBBERY		28
Robbery		28
<b>BURGLARY/BREAKING</b>	& ENTERING	657
Burglary/Breaking &	& Entering	657
LARCENY/THEFT OFFE	NSES	923
All Other Larceny		547
Purse-snatching		2
Shoplifting		54
Theft From Building	J	17
Theft From Coin Op	erated Machine or Device	4
Theft From Motor V	ehicle	299
Theft of Motor Vehic	cle Parts/Accessories	9
MOTOR VEHICLE THEF	т	173
Motor Vehicle Theft		173
ARSON		39
Arson		39
COUNTERFEITING/FOR	GERY	120
Counterfeiting/Forg	ery	120
DESTRUCTION/DAMAG	E/VANDALISM OF PROPERTY	591
Destruction/Damage	e/Vandalism of Property	591

# 2004

$\sim$	ITV
	1 T T
$\overline{}$	 

### AGENCY

### OFFENSE CATEGORY

	# OF OFFENSES	
EMBEZZLEMENT	8	
Embezzlement	8	
FRAUD OFFENSES	63	
Credit Card/Automatic Teller Fraud	28	
False Pretenses/Swindle/Confidence Game	30	
Impersonation	4	
Welfare Fraud	1	
Wire Fraud	1	
STOLEN PROPERTY OFFENSES	59	
Stolen Property Offenses	59	
DRUG/NARCOTIC OFFENSES	195	
Drug Equipment Violations	32	
Drug/Narcotic Violations	172	
PORNOGRAPHY/OBSCENE MATERIAL	1	
Pornography/Obscene Material	1	
PROSTITUTION OFFENSES	1	
Prostitution	1	
WEAPON LAW VIOLATIONS	86	
Weapon Law Violations	86	
Marmet PD TOTAL	20	
BURGLARY/BREAKING & ENTERING	4	
Burglary/Breaking & Entering	4	
LARCENY/THEFT OFFENSES	15	
All Other Larceny	4	
Purse-snatching	1	
Theft From Building	4	
Theft From Motor Vehicle	6	
MOTOR VEHICLE THEFT	1	
Motor Vehicle Theft	1	

# 2004

~	AL LA	ITV
w	JUJN	1 I T

### AGENCY

### OFFENSE CATEGORY

OFFENSE

litro PD	TOTAL	485
;	SEX OFFENSES, FORCIBLE	2
	Forcible Fondling	1
	Sexual Assault With An Object	1
	ASSAULT OFFENSES	90
	Aggravated Assault	13
	Intimidation	g
	Simple Assault	68
ı	KIDNAPING/ABDUCTION	1
	Kidnaping/Abduction	1
1	ROBBERY	2
	Robbery	2
1	BURGLARY/BREAKING & ENTERING	32
	Burglary/Breaking & Entering	32
ı	LARCENY/THEFT OFFENSES	194
	All Other Larceny	115
	Shoplifting	64
	Theft From Motor Vehicle	15
ı	MOTOR VEHICLE THEFT	10
	Motor Vehicle Theft	10
	ARSON	2
	Arson	2
(	COUNTERFEITING/FORGERY	40
	Counterfeiting/Forgery	40
ı	DESTRUCTION/DAMAGE/VANDALISM OF PRO	PERTY 80
	Destruction/Damage/Vandalism of Property	80
ı	EMBEZZLEMENT	4
	Embezzlement	4
ı	FRAUD OFFENSES	6
	Credit Card/Automatic Teller Fraud	1
	False Pretenses/Swindle/Confidence Game	5
1	DRUG/NARCOTIC OFFENSES	17
	Drug/Narcotic Violations	17
1	WEAPON LAW VIOLATIONS	5
	Weapon Law Violations	E

# 2004

~	$\overline{}$	П	N	T	V
U	v	u	IN		I

AGENCY

### OFFENSE CATEGORY

OFFENSE

Protective Services-Capitol	TOTAL	28
ASSAULT OFFENSES		3
Simple Assault		3
BURGLARY/BREAKING &	ENTERING	1
Burglary/Breaking & E	intering	1
LARCENY/THEFT OFFEN:	SES	10
All Other Larceny		9
Theft From Motor Veh	icle	1
DESTRUCTION/DAMAGE/	VANDALISM OF PROPERTY	10
Destruction/Damage/V	andalism of Property	10
DRUG/NARCOTIC OFFEN	SES	1
Drug Equipment Viola	tions	1
PORNOGRAPHY/OBSCEN	IE MATERIAL	1
Pornography/Obscene	e Material	1
WEAPON LAW VIOLATION	NS	2
Weapon Law Violation	ıs	2

# 2004

$\sim$		ITV
	,,,,,,,,,,,,,,,,,,,,,,,,,,,,,,,,,,,,,,,	1 I Y
~		

### AGENCY

### OFFENSE CATEGORY

OFFENSE

Quincy SP	TOTAL	712
SEX OFFENSE	ES, FORCIBLE	4
Forcible	Fondling	1
Forcible	Rape	3
ASSAULT OF	FENSES	100
Aggravat	ted Assault	10
Intimidat	ion	11
Simple A	ssault	79
ROBBERY		4
Robbery		4
BURGLARY/B	<b>BURGLARY/BREAKING &amp; ENTERING</b>	
Burglary	/Breaking & Entering	91
LARCENY/THI	EFT OFFENSES	233
All Other	Larceny	73
Purse-sn	natching	2
Shopliftin	ng	10
Theft Fro	om Building	14
Theft Fro	om Coin Operated Machine or Device	2
Theft Fro	om Motor Vehicle	75
Theft of I	Motor Vehicle Parts/Accessories	59
MOTOR VEHIC	MOTOR VEHICLE THEFT	
Motor Ve	ehicle Theft	49
ARSON		9
Arson		9
COUNTERFEITING/FORGERY		21
Counterf	eiting/Forgery	21
DESTRUCTIO	N/DAMAGE/VANDALISM OF PROPERTY	142
Destruct	ion/Damage/Vandalism of Property	142
EMBEZZLEMENT		3
Embezzi	ement	3
	FRAUD OFFENSES	
Credit Ca	ard/Automatic Teller Fraud	5
False Pre	etenses/Swindle/Confidence Game	7
STOLEN PRO	PERTY OFFENSES	9
Stolen P	roperty Offenses	9
DRUG/NARCO	DRUG/NARCOTIC OFFENSES	
Drug Equ	uipment Violations	1

# 

AGENCY OFFENSE CATEGORY OFFENSE	
	# OF OFFENSES
Drug/Narcotic Violations	30
<b>WEAPON LAW VIOLATIONS</b>	2
Weapon Law Violations	2

### 2004

~	AL LA	ITV
w	JUJN	1 I T

### AGENCY

#### OFFENSE CATEGORY

OFFENSE

o Charleston SP TOTAL	2,116
SEX OFFENSES, FORCIBLE	12
Forcible Fondling	7
Forcible Rape	3
Forcible Sodomy	1
Sexual Assault With An Object	1
SEX OFFENSES, NONFORCIBLE	1
Statutory Rape	1
ASSAULT OFFENSES	301
Aggravated Assault	40
Intimidation	19
Simple Assault	243
KIDNAPING/ABDUCTION	3
Kidnaping/Abduction	3
<b>BURGLARY/BREAKING &amp; ENTERING</b>	195
Burglary/Breaking & Entering	195
LARCENY/THEFT OFFENSES	1,008
All Other Larceny	215
Shoplifting	10
Theft From Motor Vehicle	644
Theft of Motor Vehicle Parts/Accessories	139
MOTOR VEHICLE THEFT	79
<b>Motor Vehicle Theft</b>	79
ARSON	2
Arson	2
COUNTERFEITING/FORGERY	55
Counterfeiting/Forgery	55
DESTRUCTION/DAMAGE/VANDALISM OF PRO	PERTY 278
Destruction/Damage/Vandalism of Property	278
EMBEZZLEMENT	3
Embezzlement	3
FRAUD OFFENSES	40
Credit Card/Automatic Teller Fraud	3
False Pretenses/Swindle/Confidence Game	32
Impersonation	4
Wire Fraud	1

### 2004

# AGENCY OFFENSE CATEGORY OFFENSE

	# OF OFFENSES
STOLEN PROPERTY OFFENSES	6
Stolen Property Offenses	6
DRUG/NARCOTIC OFFENSES	120
Drug/Narcotic Violations	120
WEAPON LAW VIOLATIONS	12
Weapon Law Violations	12

### 2004

~	AL LA	ITV
w	JUJN	1 I T

### AGENCY

#### OFFENSE CATEGORY

OFFENSE

outh Charleston PD	TOTAL	1,628
SEX OFFENSES, FOR	CIBLE	11
Forcible Fondling		5
Forcible Rape		5
Sexual Assault Wit	h An Object	1
<b>ASSAULT OFFENSES</b>		292
Aggravated Assau	t	44
Intimidation		42
Simple Assault		211
KIDNAPING/ABDUCTION	ON	3
Kidnaping/Abducti	on	3
ROBBERY		17
Robbery		17
BURGLARY/BREAKING	<b>3 &amp; ENTERING</b>	123
Burglary/Breaking	& Entering	123
LARCENY/THEFT OFF	ENSES	549
All Other Larceny		153
Purse-snatching		1
Shoplifting		235
Theft From Buildin	g	12
Theft From Coin O	perated Machine or Device	4
Theft From Motor \	/ehicle	142
Theft of Motor Veh	icle Parts/Accessories	3
MOTOR VEHICLE THE	FT	42
Motor Vehicle The	t	42
ARSON		2
Arson		2
COUNTERFEITING/FO	RGERY	72
Counterfeiting/For	•	72
	SE/VANDALISM OF PROPERTY	330
	ge/Vandalism of Property	330
EMBEZZLEMENT		8
Embezzlement		8
FRAUD OFFENSES		48
Credit Card/Autom		23
False Pretenses/Sy	vindle/Confidence Game	22

### 

COUNTY	
AGENO	Y
	OFFENSE CATEGORY
	OFFENSE

	# OF OFFENSES	
Impersonation	3	
STOLEN PROPERTY OFFENSES	5	
Stolen Property Offenses	5	
DRUG/NARCOTIC OFFENSES	105	
Drug Equipment Violations	4	
Drug/Narcotic Violations	102	
WEAPON LAW VIOLATIONS	14	
Weapon Law Violations	14	

### 2004

~	AL LA	ITV
w	JUJN	1 I T

#### AGENCY

#### OFFENSE CATEGORY

OFFENSE

St Albans PD	TOTAL	543
SEX OFFENSES, FO	RCIBLE	8
Forcible Fondlin	ng	2
Forcible Rape		2
Forcible Sodom	у	3
Sexual Assault \	With An Object	1
ASSAULT OFFENSE	S	85
Aggravated Ass	ault	11
Intimidation		3
Simple Assault		72
KIDNAPING/ABDUCT	TION	1
Kidnaping/Abdu	ction	1
ROBBERY		6
Robbery		6
BURGLARY/BREAKI	NG & ENTERING	88
Burglary/Breakii	ng & Entering	88
LARCENY/THEFT OF	FFENSES	238
All Other Larcen	у	147
Purse-snatching	1	1
Shoplifting		13
Theft From Build	ding	4
Theft From Coin	Operated Machine or Device	2
Theft From Moto	or Vehicle	52
Theft of Motor V	ehicle Parts/Accessories	19
MOTOR VEHICLE TH	IEFT	45
Motor Vehicle Ti	heft	45
ARSON		4
Arson		4
COUNTERFEITING/F	ORGERY	31
Counterfeiting/F	orgery	31
DESTRUCTION/DAM	AGE/VANDALISM OF PROPERTY	16
Destruction/Dan	nage/Vandalism of Property	16
<b>EMBEZZLEMENT</b>		1
Embezzlement		1
FRAUD OFFENSES		16
Credit Card/Auto	omatic Teller Fraud	4

### 2004

^^	INT
CO	UNIY

AGENCY

#### OFFENSE CATEGORY

[	# OF OFFENSES
False Pretenses/Swindle/Confidence Game	12
DRUG/NARCOTIC OFFENSES	2
Drug/Narcotic Violations	2
WEAPON LAW VIOLATIONS	1
Weapon Law Violations	1
tf Metro Drug Enforcement TOTAL	166
DRUG/NARCOTIC OFFENSES	158
Drug Equipment Violations	44
Drug/Narcotic Violations	122
Turnpike - Kanawha TOTAL	22
ASSAULT OFFENSES	2
Simple Assault	2
DESTRUCTION/DAMAGE/VANDALISM OF PROPE	RTY 3
Destruction/Damage/Vandalism of Property	3
FRAUD OFFENSES	1
False Pretenses/Swindle/Confidence Game	1
DRUG/NARCOTIC OFFENSES	16
Drug/Narcotic Violations	16

### 2004

CO	LIN	ITV
CU	UIV	

AGENCY

### OFFENSE CATEGORY

OFFENSE		
		FOF OFFENSES
WVSC Security	TOTAL	103
SEX OFFENSES, FORCI	_	1
Forcible Rape		1
ASSAULT OFFENSES		24
Aggravated Assault		3
Intimidation		9
Simple Assault		12
BURGLARY/BREAKING	& ENTERING	9
Burglary/Breaking &	Entering	9
LARCENY/THEFT OFFEI	NSES	34
All Other Larceny		2
Theft From Building		29
Theft From Coin Ope	erated Machine or Device	1
Theft From Motor Ve	hicle	2
MOTOR VEHICLE THEFT	Г	1
Motor Vehicle Theft		1
ARSON		1
Arson		1
DESTRUCTION/DAMAGE	E/VANDALISM OF PROPE	RTY 28
Destruction/Damage	/Vandalism of Property	28
DRUG/NARCOTIC OFFE		4
Drug/Narcotic Violat		4
WEAPON LAW VIOLATIO		1
Weapon Law Violatio	ons	1
Lewis County TOTAL		330
DNR - 3 - Lewis	TOTAL	2
DRUG/NARCOTIC OFFE	NSES	2
Drug/Narcotic Violat	ions	2
FIRE MARSHAL - Lewis	TOTAL	2
ARSON	_	2
Arson		2

### 2004

~	$\overline{}$	П	N	T	V
U	v	u	IN		I

AGENCY

#### OFFENSE CATEGORY

OFFENSE

Lewis Co SO	TOTAL	61
SEX OFFENSES, FOR	RCIBLE	1
Forcible Fondling	9	1
ASSAULT OFFENSES	5	32
Aggravated Assa	ult	2
Intimidation		2
Simple Assault		28
KIDNAPING/ABDUCT	ION	1
Kidnaping/Abdud	ction	1
BURGLARY/BREAKIN	NG & ENTERING	2
Burglary/Breakin	g & Entering	2
LARCENY/THEFT OF	FENSES	10
All Other Larceny	<i>(</i>	3
Theft From Build	ing	1
Theft From Motor	r Vehicle	4
Theft of Motor Ve	ehicle Parts/Accessories	2
MOTOR VEHICLE TH	EFT	1
Motor Vehicle Th	eft	1
COUNTERFEITING/FO	ORGERY	1
Counterfeiting/Fo	orgery	1
DESTRUCTION/DAM/	AGE/VANDALISM OF PROPER	TY 10
Destruction/Dam	age/Vandalism of Property	10
FRAUD OFFENSES		1
False Pretenses/	Swindle/Confidence Game	1
DRUG/NARCOTIC OF	FENSES	2
Drug/Narcotic Vi	olations	2

### 2004

	11117/
( :( )	IINIY
$\mathbf{v}$	O1411

AGENCY

#### OFFENSE CATEGORY

OFFENSE

Weston PD	TOTAL	44
ASSAULT OFFE	NSES	20
Aggravated	Assault	2
Intimidation	1	2
Simple Ass	ault	16
LARCENY/THEF	T OFFENSES	6
All Other La	ırceny	2
Shoplifting		4
MOTOR VEHICL	E THEFT	1
Motor Vehic	cle Theft	1
DESTRUCTION/I	DAMAGE/VANDALISM OF PROPERTY	5
Destruction	/Damage/Vandalism of Property	5
FRAUD OFFENS	ES	1
False Prete	nses/Swindle/Confidence Game	1
DRUG/NARCOTI	C OFFENSES	11
Drug/Narco	tic Violations	11

### 2004

#### COUNTY


#### AGENCY

#### OFFENSE CATEGORY

OFFENSE

Weston SP	TOTAL	221
HOMICIDE OFFE	NSES	1
Murder and	Nonnegligent Manslaughter	1
SEX OFFENSES	, FORCIBLE	8
Forcible For	ndling	5
Forcible Ra	ре	2
Sexual Assa	ault With An Object	1
ASSAULT OFFEI	NSES	32
Aggravated	Assault	2
Intimidation	ı	6
Simple Assa	ault	24
BURGLARY/BRE	AKING & ENTERING	14
Burglary/Br	eaking & Entering	14
LARCENY/THEF	T OFFENSES	60
All Other La	rceny	33
Shoplifting		3
Theft From	Building	1
Theft From	Coin Operated Machine or Device	2
Theft From	Motor Vehicle	21
Theft of Mo	tor Vehicle Parts/Accessories	1
MOTOR VEHICL	E THEFT	9
Motor Vehic	le Theft	9
ARSON		1
Arson		1
COUNTERFEITIN	IG/FORGERY	7
Counterfeiti	ing/Forgery	7
DESTRUCTION/I	DAMAGE/VANDALISM OF PROPER	RTY 43
Destruction	/Damage/Vandalism of Property	43
FRAUD OFFENS	ES	22
Credit Card	/Automatic Teller Fraud	1
False Preter	nses/Swindle/Confidence Game	19
Impersonati	ion	2
DRUG/NARCOTI	C OFFENSES	22
Drug/Narco	tic Violations	22
WEAPON LAW V	IOLATIONS	1
Weapon Lav	w Violations	1

### 



### 2004

~	AL LA	ITV
w	JUJN	1 I T

### AGENCY

#### OFFENSE CATEGORY

OFFENSE

lamlin SP	TOTAL	1,198
SEX OFF	FENSES, FORCIBLE	8
Fo	rcible Fondling	3
Fo	rcible Sodomy	1
Se	xual Assault With An Object	4
SEX OFF	FENSES, NONFORCIBLE	2
Inc	cest	1
Sta	atutory Rape	2
ASSAUL	T OFFENSES	366
Ag	gravated Assault	36
Int	imidation	36
Sir	mple Assault	294
KIDNAPI	ING/ABDUCTION	1
Kie	dnaping/Abduction	1
ROBBER	RY	4
Ro	obbery	4
BURGLA	ARY/BREAKING & ENTERING	173
Bu	ırglary/Breaking & Entering	173
LARCEN	IY/THEFT OFFENSES	272
All	Other Larceny	142
Sh	oplifting	5
Th	eft From Building	35
Th	eft From Coin Operated Machine or Device	2
Th	eft From Motor Vehicle	32
Th	eft of Motor Vehicle Parts/Accessories	56
MOTOR	VEHICLE THEFT	80
Mo	otor Vehicle Theft	80
ARSON		6
Ar	son	6
COUNTE	ERFEITING/FORGERY	16
Co	ounterfeiting/Forgery	16
DESTRU	ICTION/DAMAGE/VANDALISM OF PROPERTY	173
De	estruction/Damage/Vandalism of Property	173
EMBEZZ	LEMENT	1
En	nbezzlement	1
FRAUD (	OFFENSES	15
Cr	edit Card/Automatic Teller Fraud	3

### 2004

### COUNTY

AGENCY

### OFFENSE CATEGORY

	# OF OFFENSES
False Pretenses/Swi	indle/Confidence Game 10
Impersonation	1
Wire Fraud	1
STOLEN PROPERTY OF	FENSES 3
Stolen Property Offe	enses 3
DRUG/NARCOTIC OFFE	NSES 72
Drug Equipment Vio	elations 2
Drug/Narcotic Violat	tions 70
WEAPON LAW VIOLATION	ONS 5
Weapon Law Violati	ons 5
Logan County TOTAL	2963

#### 2004

~	AL LA	ITV
w	JUJN	1 I T

#### **AGENCY**

#### OFFENSE CATEGORY

**OFFENSE** 

# OF OFFENSES 141 **Chapmanville PD TOTAL ASSAULT OFFENSES** 26 **Aggravated Assault** 10 Intimidation 7 Simple Assault **ROBBERY** Robbery **BURGLARY/BREAKING & ENTERING Burglary/Breaking & Entering** 9 LARCENY/THEFT OFFENSES 49 **All Other Larceny** 17 **Purse-snatching Shoplifting** Theft From Building 5 **Theft From Motor Vehicle** 13 Theft of Motor Vehicle Parts/Accessories **MOTOR VEHICLE THEFT Motor Vehicle Theft COUNTERFEITING/FORGERY** 13 Counterfeiting/Forgery 13 **DESTRUCTION/DAMAGE/VANDALISM OF PROPERTY** 22 Destruction/Damage/Vandalism of Property 22 **FRAUD OFFENSES** 1 Impersonation 1 **DRUG/NARCOTIC OFFENSES** 17 **Drug Equipment Violations** 1 **Drug/Narcotic Violations** 16 **PROSTITUTION OFFENSES Prostitution WEAPON LAW VIOLATIONS Weapon Law Violations** DNR - 5 - Logan **TOTAL DRUG/NARCOTIC OFFENSES** 1 **Drug/Narcotic Violations** 

### 2004

$\sim$		VIT.	v
UU	וטי	VI	1

### AGENCY

### OFFENSE CATEGORY

	#	OF OFFENSES
FIRE MARSHAL - Logan	TOTAL	10
ARSON		9
Arson		9
<b>WEAPON LAW VIOLATION</b>	S	1
Weapon Law Violations	<b>3</b>	1
Logan Co SO	TOTAL	107
ASSAULT OFFENSES		42
Aggravated Assault		5
Intimidation		3
Simple Assault		34
ROBBERY		2
Robbery		2
BURGLARY/BREAKING &	ENTERING	8
Burglary/Breaking & Er	ntering	8
LARCENY/THEFT OFFENS	ES	25
All Other Larceny		17
Shoplifting		1
Theft From Building		2
Theft From Motor Vehic	ele	3
Theft of Motor Vehicle	Parts/Accessories	2
MOTOR VEHICLE THEFT		3
Motor Vehicle Theft		3
DESTRUCTION/DAMAGE/V	ANDALISM OF PROPER	TY 12
Destruction/Damage/Va	andalism of Property	12
FRAUD OFFENSES		4
False Pretenses/Swind		4
DRUG/NARCOTIC OFFENS	-	10
Drug/Narcotic Violation		10
WEAPON LAW VIOLATION	•	1
Weapon Law Violations	<b>S</b>	1

### 2004

~	AL LA	ITV
w	JUJN	1 I T

### AGENCY

#### OFFENSE CATEGORY

OFFENSE

Logan PD	TOTAL	405
SEX OFFENSES, FO	RCIBLE	1
Forcible Rape		1
ASSAULT OFFENSE	ES .	62
Aggravated Ass	sault	12
Intimidation		6
Simple Assault		44
ROBBERY		4
Robbery		4
<b>BURGLARY/BREAK</b>	ING & ENTERING	21
Burglary/Break	ing & Entering	21
LARCENY/THEFT O	FFENSES	228
All Other Larce	ny	5
Purse-snatchin	g	1
Shoplifting		169
Theft From Buil	ding	23
Theft From Coin	n Operated Machine or Device	1
Theft From Mot	or Vehicle	18
Theft of Motor \	/ehicle Parts/Accessories	11
MOTOR VEHICLE T	HEFT	7
Motor Vehicle T	heft	7
COUNTERFEITING/I	FORGERY	5
Counterfeiting/	Forgery	5
DESTRUCTION/DAM	MAGE/VANDALISM OF PROPERTY	53
Destruction/Da	mage/Vandalism of Property	53
<b>EMBEZZLEMENT</b>		2
Embezzlement		2
STOLEN PROPERTY	Y OFFENSES	1
Stolen Property	Offenses	1
DRUG/NARCOTIC O	FFENSES	18
Drug/Narcotic \	/iolations	18
<b>WEAPON LAW VIOL</b>	ATIONS	3
Weapon Law Vi	olations	•

### 2004

_				-
CI	NΙ	IN	ľT	v
v	$\mathbf{\sigma}$	יוע		

#### AGENCY

#### OFFENSE CATEGORY

#### OFFENSE

Logan SP	TOTAL	2,198
SEX OFFENSES,	FORCIBLE	23
Forcible Fon	dling	6
Forcible Rap	e	3
Forcible Sod	omy	7
Sexual Assa	ult With An Object	7
SEX OFFENSES,	NONFORCIBLE	6
Statutory Ra	ре	6
ASSAULT OFFEN	SES	509
Aggravated A	Assault	108
Intimidation		99
Simple Assa	ult	307
KIDNAPING/ABDI	JCTION	3
Kidnaping/Al	bduction	3
ROBBERY		9
Robbery		9
BURGLARY/BRE	AKING & ENTERING	224
Burglary/Bre	aking & Entering	224
LARCENY/THEFT	OFFENSES	617
All Other Lar	ceny	85
Pocket-picki	ng	1
Purse-snatch	ning	1
Shoplifting		23
Theft From B	Building	176
Theft From N	Motor Vehicle	121
Theft of Moto	or Vehicle Parts/Accessories	210
MOTOR VEHICLE	THEFT	102
Motor Vehicl	e Theft	102
ARSON		11
Arson		11
COUNTERFEITING	G/FORGERY	49
Counterfeitin	ng/Forgery	49
DESTRUCTION/D	AMAGE/VANDALISM OF PROPERTY	354
Destruction/l	Damage/Vandalism of Property	354
FRAUD OFFENSE	ES .	42
Credit Card/A	Automatic Teller Fraud	1

### 2004

~	AL LA	ITV
w	JUJN	1 I T

### AGENCY

### OFFENSE CATEGORY

	# OF OFFENSES	
False Pretenses/Swindle/Confidence Game	23	
Impersonation	11	
Welfare Fraud	2	
Wire Fraud	7	
STOLEN PROPERTY OFFENSES	15	
Stolen Property Offenses	15	
DRUG/NARCOTIC OFFENSES	195	
Drug Equipment Violations	2	
Drug/Narcotic Violations	193	
PROSTITUTION OFFENSES	5	
Assisting or Promoting Prostitution	3	
Prostitution	2	
WEAPON LAW VIOLATIONS	27	
Weapon Law Violations	27	
Man PD TOTAL	20	
ASSAULT OFFENSES	7	
Aggravated Assault	2	
Intimidation	1	
Simple Assault	4	
ROBBERY	2	
Robbery	2	
BURGLARY/BREAKING & ENTERING	1	
Burglary/Breaking & Entering	1	
LARCENY/THEFT OFFENSES	1	
Theft From Motor Vehicle	1	
ARSON	1	
Arson	1	
COUNTERFEITING/FORGERY	1	
Counterfeiting/Forgery	1	
DRUG/NARCOTIC OFFENSES	6	
Drug/Narcotic Violations	6	
WEAPON LAW VIOLATIONS  Weapon Law Violations	1	
·	·	
tf US 119 Task Force TOTAL		
DRUG/NARCOTIC OFFENSES  Drug/Narcotic Violations	77	
Drug/Narcone violations	77	

### 

COUNTY			
AGENCY			
OFFENSE CATEGORY			
OFFENSE			
		# OF OFFENS	SES
West Logan PD	TOTAL	4	
LARCENY/THEFT OFFENS	SES	<u> </u>	4
All Other Larceny			1
Theft From Building			2
Theft From Motor Vehi	icle		1
MARION County TOTAL		2	2102
BCI - Fairmont	TOTAL	24	
EMBEZZLEMENT			2
Embezzlement			2
DRUG/NARCOTIC OFFEN	SES		22
Drug/Narcotic Violatio	ns		22
DNR - 1 - Marion	TOTAL	8	
DRUG/NARCOTIC OFFEN	SES		3
Drug/Narcotic Violatio	ns		3
WEAPON LAW VIOLATION	NS		5
Weapon Law Violation	s		5

### 2004

~	$\overline{}$	П	N	T	V
U	v	u	IN		I

### AGENCY

#### OFFENSE CATEGORY

OFFENSE

Fairmont Campus Police	TOTAL	112
ASSAULT OFFENSES		18
Aggravated Assault		1
Intimidation		8
Simple Assault		10
BURGLARY/BREAKING	& ENTERING	14
Burglary/Breaking &	Entering	14
LARCENY/THEFT OFFER	NSES	28
All Other Larceny		3
Purse-snatching		1
Theft From Building		16
Theft From Motor Ve	hicle	8
COUNTERFEITING/FOR	GERY	3
Counterfeiting/Forge	ery	3
DESTRUCTION/DAMAGE	E/VANDALISM OF PROPERTY	42
Destruction/Damage	/Vandalism of Property	42
FRAUD OFFENSES		1
False Pretenses/Swi	ndle/Confidence Game	1
STOLEN PROPERTY OF	FENSES	2
Stolen Property Offe	nses	2
DRUG/NARCOTIC OFFE	NSES	3
Drug/Narcotic Violat	ions	3

### 2004

~	AL LA	ITV
w	JUJN	1 I T

### AGENCY

#### OFFENSE CATEGORY

#### OFFENSE

Fairmont PD	TOTA	L	1,025
SEX OFFENS	SES, FORCIBLE		14
Forcible	e Fondling		5
Forcible	e Rape		7
Forcible	e Sodomy		2
SEX OFFENS	SES, NONFORCIBLE		5
Statuto	ry Rape		5
ASSAULT OI	FFENSES		231
Aggrav	ated Assault		37
Intimida	ation		20
Simple	Assault		177
ROBBERY			10
Robber	у		10
BURGLARY/	BREAKING & ENTERING		102
Burglar	ry/Breaking & Entering		102
LARCENY/TI	HEFT OFFENSES		285
All Othe	er Larceny		82
Purse-s	snatching		4
Shoplif	ting		48
Theft F	rom Building		66
Theft F	rom Coin Operated Machine	or Device	1
Theft F	rom Motor Vehicle		78
Theft o	f Motor Vehicle Parts/Acces	sories	6
MOTOR VEH	ICLE THEFT		40
Motor \	ehicle Theft		40
ARSON			6
Arson			6
COUNTERFE	EITING/FORGERY		27
Counte	rfeiting/Forgery		27
DESTRUCTION	ON/DAMAGE/VANDALISM	OF PROPERTY	230
Destruc	ction/Damage/Vandalism of	Property	230
EMBEZZLEN	IENT		4
Embeza	zlement		4
FRAUD OFFI			32
Credit (	Card/Automatic Teller Fraud		16
False P	retenses/Swindle/Confidence	ce Game	16

### 

COUNTY	
AG	ENCY
	OFFENSE CATEGORY
	OFFENSE

	# OF OFFENSES
STOLEN PROPERTY OFFENSES	1
Stolen Property Offenses	1
DRUG/NARCOTIC OFFENSES	30
Drug/Narcotic Violations	30
WEAPON LAW VIOLATIONS	5
Weapon Law Violations	5

### 2004

~	AL LA	ITV
w	JUJN	1 I T

### AGENCY

### OFFENSE CATEGORY

#### OFFENSE

airmont SP	TOTAL	301
HOMICIDE OFFEN	SES	1
Negligent Ma	nslaughter	1
SEX OFFENSES, F	FORCIBLE	3
Forcible Fond	dling	2
Forcible Rape	9	1
ASSAULT OFFENS	SES	49
Aggravated A	ssault	11
Intimidation		2
Simple Assau	ılt	36
KIDNAPING/ABDU	ICTION	1
Kidnaping/Ab	duction	1
BURGLARY/BREA	KING & ENTERING	18
Burglary/Brea	aking & Entering	18
LARCENY/THEFT	OFFENSES	106
All Other Lard	eeny	40
Pocket-pickin	g	1
Shoplifting		10
Theft From B	uilding	5
Theft From C	oin Operated Machine or Device	1
Theft From M	otor Vehicle	36
Theft of Moto	r Vehicle Parts/Accessories	13
MOTOR VEHICLE	THEFT	7
Motor Vehicle	e Theft	7
COUNTERFEITING	S/FORGERY	3
Counterfeitin	g/Forgery	3
DESTRUCTION/DA	AMAGE/VANDALISM OF PROPERTY	62
Destruction/D	Damage/Vandalism of Property	62
<b>EMBEZZLEMENT</b>		2
Embezzlemer	nt	2
FRAUD OFFENSE	S	42
Credit Card/A	utomatic Teller Fraud	8
False Pretens	ses/Swindle/Confidence Game	34
STOLEN PROPER	TY OFFENSES	2
Stolen Proper	rty Offenses	2
DRUG/NARCOTIC	OFFENSES	5
Drug/Narcotic	Violations	_

### 2004

COUNTY	
AGENCY	
OFF	ENSE CATEGORY
	OFFENSE

lannington PD	TOTAL	14
SEX OFFENSES, NO	ONFORCIBLE	1
Statutory Rape		1
ASSAULT OFFENSE	ES .	8
Aggravated Ass	sault	1
Intimidation		1
Simple Assault		6
DESTRUCTION/DAM	MAGE/VANDALISM OF PROPERTY	2
Destruction/Da	mage/Vandalism of Property	2
DRUG/NARCOTIC O	FFENSES	3
Drug/Narcotic \	/iolations	3

### 2004

$\sim$		VIT.	v
UU	וטי	VI	1

### AGENCY

#### OFFENSE CATEGORY

OFFENSE

arion Co SO	TOTAL	584
SEX OFFENSES, F	ORCIBLE	3
Forcible Rape		3
ASSAULT OFFENS	ES	125
Aggravated As	ssault	10
Intimidation		2
Simple Assaul	t	113
ROBBERY		4
Robbery		4
BURGLARY/BREAK	KING & ENTERING	64
Burglary/Breal	king & Entering	64
LARCENY/THEFT O	OFFENSES	178
All Other Larce	eny	60
Pocket-picking	9	2
Purse-snatchii	ng	6
Shoplifting		3
Theft From Bu	ilding	57
Theft From Co	in Operated Machine or Device	1
Theft From Mo	otor Vehicle	29
Theft of Motor	Vehicle Parts/Accessories	20
MOTOR VEHICLE 1	THEFT	20
Motor Vehicle	Theft	20
ARSON		3
Arson		3
COUNTERFEITING	/FORGERY	14
Counterfeiting	/Forgery	14
DESTRUCTION/DA	MAGE/VANDALISM OF PROPERTY	148
Destruction/Da	amage/Vandalism of Property	148
<b>EMBEZZLEMENT</b>		1
Embezzlement	t	1
FRAUD OFFENSES	6	12
Credit Card/Au	utomatic Teller Fraud	4
False Pretense	es/Swindle/Confidence Game	8
DRUG/NARCOTIC (	OFFENSES	7
Drug/Narcotic	Violations	7
<b>WEAPON LAW VIO</b>	LATIONS	5
Weapon Law \	ligiations	-

### 2004

~	AL LA	ITV
w	JUJN	1 I T

### AGENCY

### OFFENSE CATEGORY

	# (	OF OFFENSES
Monongah PD	TOTAL	21
ASSAULT OFFENSES	<u> </u>	7
Intimidation		1
Simple Assault		6
LARCENY/THEFT OF	FENSES	5
All Other Larcen	у	4
Theft From Moto	r Vehicle	1
MOTOR VEHICLE TH	EFT	2
Motor Vehicle Th	neft	2
DESTRUCTION/DAM	AGE/VANDALISM OF PROPERT	Υ 4
Destruction/Dam	age/Vandalism of Property	4
FRAUD OFFENSES		1
Credit Card/Auto	matic Teller Fraud	1
STOLEN PROPERTY	OFFENSES	1
Stolen Property	Offenses	1
DRUG/NARCOTIC OF	FENSES	1
Drug/Narcotic Vi	olations	1
Rivesville PD	TOTAL	5
ASSAULT OFFENSES	S	1
Simple Assault		1
BURGLARY/BREAKI		2
Burglary/Breakir	•	2
COUNTERFEITING/F		1
Counterfeiting/F	orgery	1
	AGE/VANDALISM OF PROPERT	Υ 1
Destruction/Dam	age/Vandalism of Property	1
TF3 RIVERS	TOTAL	8
DRUG/NARCOTIC OF		8
Drug/Narcotic Vi	olations	8
hall County TOTAL		1224

### 2004

~	AL LA	ITV
w	JUJN	1 I T

### AGENCY

#### OFFENSE CATEGORY

			# OF OFFENS	SES
Benwood PD		TOTAL	11	
ASSAULT	OFFENSES			8
Intim	idation			
Simp	le Assault			
LARCENY/	THEFT OFFENSES			2
Shop	lifting			
Theft	From Motor Vehicle			
MOTOR VE	HICLE THEFT			1
Moto	r Vehicle Theft			
Cameron PD		TOTAL	46	
ASSAULT	OFFENSES			15
Aggra	avated Assault			10
Simp	le Assault			;
BURGLAR	Y/BREAKING & ENT	TERING		4
Burg	ary/Breaking & Enteri	ing		4
LARCENY/	THEFT OFFENSES			12
All O	ther Larceny			(
Theft	From Building			4
Theft	From Motor Vehicle			2
Theft	of Motor Vehicle Part	s/Accessories		1
MOTOR VE	HICLE THEFT			2
Moto	r Vehicle Theft			:
DESTRUCT	TION/DAMAGE/VAN	DALISM OF PROPE	RTY	9
Destr	uction/Damage/Vanda	alism of Property		9
FRAUD OF	FENSES			2
False	Pretenses/Swindle/C	onfidence Game		:
	COTIC OFFENSES			1
Drug	Narcotic Violations			•
DNR - 1 - Marshall		TOTAL	4	
FRAUD OF				1
	Pretenses/Swindle/C	onfidence Game		•
	AW VIOLATIONS			3
Weap	on Law Violations			3

### 2004

$\sim$	$\sim$			~
	m	ш		v
v	•	_	<b>4</b> I	

### AGENCY

#### OFFENSE CATEGORY

OFFENSE

Glen Dale PD	TO <sup>*</sup>	TAL	55
ASSA	ULT OFFENSES		8
	Intimidation		2
	Simple Assault		6
LARC	ENY/THEFT OFFENSES		28
	All Other Larceny		23
	Shoplifting		1
	Theft From Coin Operated Mach	nine or Device	1
	Theft From Motor Vehicle		2
	Theft of Motor Vehicle Parts/Ac	cessories	1
мото	R VEHICLE THEFT		1
	Motor Vehicle Theft		1
DEST	RUCTION/DAMAGE/VANDAL	ISM OF PROPERTY	12
	Destruction/Damage/Vandalism	of Property	12
FRAU	D OFFENSES		2
	False Pretenses/Swindle/Confid	lence Game	2
DRUG	/NARCOTIC OFFENSES		3
	<b>Drug Equipment Violations</b>		1
	Drug/Narcotic Violations		3

### 2004

~	AL LA	ITV
w	JUJN	1 I T

### AGENCY

#### OFFENSE CATEGORY

OFFENSE

arshall Co SO	TOTAL	613
SEX OFFENSES, FO	RCIBLE	6
Forcible Fondlin	ng	2
Forcible Rape		3
Forcible Sodom	у	1
SEX OFFENSES, NO	NFORCIBLE	1
Incest		1
ASSAULT OFFENSE	S	223
Aggravated Ass	ault	19
Intimidation		63
Simple Assault		142
KIDNAPING/ABDUC	TION	2
Kidnaping/Abdu	ıction	2
ROBBERY		1
Robbery		1
BURGLARY/BREAK	ING & ENTERING	47
Burglary/Breaki	ng & Entering	47
LARCENY/THEFT O	FFENSES	91
All Other Larcer	ny	66
Theft From Buil	ding	1
Theft From Coir	Operated Machine or Device	6
Theft From Moto	or Vehicle	14
Theft of Motor V	ehicle Parts/Accessories	5
MOTOR VEHICLE TH	HEFT	11
Motor Vehicle T	heft	11
ARSON		1
Arson		1
COUNTERFEITING/F	FORGERY	8
Counterfeiting/F	Forgery	8
DESTRUCTION/DAN	AGE/VANDALISM OF PROPERTY	144
Destruction/Dar	nage/Vandalism of Property	144
<b>EMBEZZLEMENT</b>		1
Embezzlement		1
FRAUD OFFENSES		29
Credit Card/Aut	omatic Teller Fraud	5
False Pretenses	/Swindle/Confidence Game	23
Wire Fraud		1

### 

COUNTY	
AGEN	CY
	OFFENSE CATEGORY
	OFFENSE

		# OF OFFENS	ES
STOLEN PROPERTY	OFFENSES		3
Stolen Property	Offenses		3
DRUG/NARCOTIC OF	FENSES		34
Drug/Narcotic Violations			34
WEAPON LAW VIOLATIONS			9
Weapon Law Vio	lations		9
Mc Mechen PD	TOTAL	3	
ASSAULT OFFENSES			3
Simple Assault			3

### 2004

~	AL LA	ITV
w	JUJN	1 I T

### AGENCY

### OFFENSE CATEGORY

OFFENSE

oundsville PD	TOTAL	418
SEX OFFENSES, FOR	CIBLE	6
Forcible Fondling		3
Forcible Rape		1
Forcible Sodomy		2
ASSAULT OFFENSES		101
Aggravated Assau	ılt	6
Intimidation		7
Simple Assault		88
KIDNAPING/ABDUCTI	ON	1
Kidnaping/Abduct	ion	1
ROBBERY		2
Robbery		2
BURGLARY/BREAKIN	G & ENTERING	49
Burglary/Breaking	•	49
LARCENY/THEFT OFF	ENSES	113
All Other Larceny		59
Shoplifting		12
Theft From Buildin	ng	1
Theft From Coin C	Operated Machine or Device	1
Theft From Motor	Vehicle	34
Theft of Motor Vel	nicle Parts/Accessories	6
MOTOR VEHICLE THE	FT	14
Motor Vehicle The	ft	14
ARSON		1
Arson		1
COUNTERFEITING/FO	RGERY	7
Counterfeiting/For	rgery	7
DESTRUCTION/DAMA	GE/VANDALISM OF PROPERTY	81
Destruction/Dama	ge/Vandalism of Property	81
<b>EMBEZZLEMENT</b>		1
Embezzlement		1
FRAUD OFFENSES		12
Credit Card/Auton		1
	windle/Confidence Game	11
DRUG/NARCOTIC OFF		23
Drug/Narcotic Vio	lations	າາ

### 2004

$\sim$	IINITV
LU	UNIT

AGENCY

### OFFENSE CATEGORY

		02		# OF OFFE	NSES
	WEAI	PON LAW VIOLATIONS			7
		Weapon Law Violations			7
	Moundsville S	SP .	TOTAL	74	
	SEX (	OFFENSES, FORCIBLE			3
		Forcible Fondling			2
		Forcible Sodomy			1
	ASSA	ULT OFFENSES			20
		Aggravated Assault			5
		Intimidation			3
		Simple Assault			12
	LARC	ENY/THEFT OFFENSES	S		12
		All Other Larceny			3
		Theft From Building			2
		Theft From Motor Vehicle	)		1
		Theft of Motor Vehicle Pa	rts/Accessories		6
	COUN	NTERFEITING/FORGER	Υ		3
		Counterfeiting/Forgery			3
	DEST	RUCTION/DAMAGE/VA	NDALISM OF PROPE	RTY	10
		Destruction/Damage/Van	dalism of Property		10
	FRAU	JD OFFENSES			14
		False Pretenses/Swindle/	/Confidence Game		13
		Impersonation			1
	DRUG	S/NARCOTIC OFFENSE	S		12
		<b>Drug/Narcotic Violations</b>			12
lason	County	TOTAL			1097
	DNR - 5 - Mas	on	TOTAL	1	
		PON LAW VIOLATIONS			1
		Weapon Law Violations			1
	FIRE MARSH	AL - Mason	TOTAL	7	
	ARSO	ON			7
		Arson			7

### 2004

$\sim$	ITV
	1 T T
$\overline{}$	 

### AGENCY

#### OFFENSE CATEGORY

OFFENSE

Mason Co SO	TOTAL	352
SEX OFFENSES, FOR	RCIBLE	5
Forcible Fondling	g	5
ASSAULT OFFENSES	8	123
Aggravated Assa	ault	12
Intimidation		26
Simple Assault		85
KIDNAPING/ABDUCT	TON	1
Kidnaping/Abdu	ction	1
ROBBERY		1
Robbery		1
BURGLARY/BREAKII		34
Burglary/Breakin		34
LARCENY/THEFT OF		8
All Other Larcen	у	2
Shoplifting		2
Theft From Moto		4
MOTOR VEHICLE TH		38
Motor Vehicle Th	neft	38
ARSON		2
Arson		2
COUNTERFEITING/F		18
Counterfeiting/F		18
	AGE/VANDALISM OF PROPERTY	88
	age/Vandalism of Property	88
FRAUD OFFENSES Crodit Card/Auto	omatic Teller Fraud	7
0.00.00		1
	Swindle/Confidence Game	5
Impersonation		1
DRUG/NARCOTIC OF		17
Drug Equipment		1
Drug/Narcotic Vi		16
WEAPON LAW VIOLA		10
Weapon Law Vio	nations	10

### 2004

#### COUNTY

AGENCY

#### OFFENSE CATEGORY

OFFENSE

Mason PD	TOTAL	30
SEX OFFENSES	S, FORCIBLE	1
Forcible F	ondling	1
ASSAULT OFFE	ENSES	5
Aggravate	d Assault	2
Simple As	sault	3
BURGLARY/BR	EAKING & ENTERING	1
Burglary/E	Breaking & Entering	1
LARCENY/THE	FT OFFENSES	15
Purse-sna	tching	1
Shoplifting	9	10
Theft Fron	n Building	2
Theft Fron	n Motor Vehicle	2
ARSON		1
Arson		1
DESTRUCTION	/DAMAGE/VANDALISM OF PROPERTY	Y 4
Destructio	n/Damage/Vandalism of Property	4
DRUG/NARCOT	TIC OFFENSES	2
Drug/Narc	otic Violations	2
<b>WEAPON LAW</b>	VIOLATIONS	1
Weapon L	aw Violations	1

### 2004

$\sim$		TV
w	UN	I T

### AGENCY

#### OFFENSE CATEGORY

OFFENSE

oint Pleasant PD	TOTAL	540
SEX OFFENSES, FOR	CIBLE	1
Forcible Fondling		1
SEX OFFENSES, NON	FORCIBLE	1
Statutory Rape		1
ASSAULT OFFENSES		90
Aggravated Assau	lt	10
Intimidation		16
Simple Assault		64
ROBBERY		2
Robbery		2
BURGLARY/BREAKIN	G & ENTERING	59
Burglary/Breaking	& Entering	59
LARCENY/THEFT OFF	ENSES	189
All Other Larceny		56
Purse-snatching		1
Shoplifting		19
Theft From Buildir	ng	56
Theft From Coin C	perated Machine or Device	4
Theft From Motor	Vehicle	42
Theft of Motor Veh	nicle Parts/Accessories	11
MOTOR VEHICLE THE	FT	13
Motor Vehicle The	ft	13
COUNTERFEITING/FO	RGERY	17
Counterfeiting/For	gery	17
DESTRUCTION/DAMA	GE/VANDALISM OF PROPERTY	121
Destruction/Dama	ge/Vandalism of Property	121
FRAUD OFFENSES		19
Credit Card/Auton	natic Teller Fraud	3
False Pretenses/S	windle/Confidence Game	16
STOLEN PROPERTY O	OFFENSES	2
Stolen Property O	ffenses	2
DRUG/NARCOTIC OFF	ENSES	21
Drug Equipment V	iolations	1
Drug/Narcotic Viol	ations	21
WEAPON LAW VIOLA	TIONS	4
Weapon Law Viola	ntions	4

### 2004

$\sim$		TV
w	UN	I T

### AGENCY

### OFFENSE CATEGORY

OFFENSE

Point Ple	easant SP	TOTAL	167
	SEX OFFENSES, FOR	RCIBLE	1
	Forcible Rape		1
	SEX OFFENSES, NO	NFORCIBLE	1
	Statutory Rape		1
	ASSAULT OFFENSES	5	22
	Aggravated Assa	ult	7
	Intimidation		3
	Simple Assault		12
	BURGLARY/BREAKIN	NG & ENTERING	18
	Burglary/Breakin	g & Entering	18
	LARCENY/THEFT OF	FENSES	49
	All Other Larceny	/	11
	Shoplifting		1
	Theft From Build	ing	7
	Theft From Motor	r Vehicle	8
	Theft of Motor Ve	ehicle Parts/Accessories	22
	MOTOR VEHICLE TH	EFT	5
	Motor Vehicle Th	eft	5
	ARSON		2
	Arson		2
	COUNTERFEITING/FO	ORGERY	5
	Counterfeiting/Fo	orgery	5
	DESTRUCTION/DAMA	AGE/VANDALISM OF PROPERTY	12
	Destruction/Dam	age/Vandalism of Property	12
EMBEZZLEMENT		1	
	Embezzlement		1
FRAUD OFFENSES		7	
	False Pretenses/	Swindle/Confidence Game	7
	DRUG/NARCOTIC OF	FENSES	44
	Drug/Narcotic Vic	olations	44
well Co	unty TOTAL		734

# 2004

#### COUNTY

AGENCY

#### OFFENSE CATEGORY

OFFENSE

		# OF OFFE	NSES
Bradshaw PD	TOTAL	4	
ASSAULT OFFENSES			1
Aggravated Assault			1
LARCENY/THEFT OFFENS	ES		1
All Other Larceny			1
ARSON			1
Arson			1
COUNTERFEITING/FORGE	RY		1
Counterfeiting/Forgery			1
DNR - 4 - McDowell	TOTAL	2	
DRUG/NARCOTIC OFFENS	ES		2
Drug/Narcotic Violation	s		2
FIRE MARSHAL - McDOWELL	TOTAL	8	
ARSON			8
Arson			8
Keystone PD	TOTAL	2	
ASSAULT OFFENSES			2
Simple Assault			2

# 2004

~	AL LA	ITV
w	JUJN	1 I T

#### AGENCY

#### OFFENSE CATEGORY

OFFENSE

Mc Dowell Co SO	TOTAL	322
HOMICIDE OFFENSES		1
Murder and Nonnegli	gent Manslaughter	1
SEX OFFENSES, FORCIE	BLE	4
Forcible Fondling		2
Forcible Rape		2
SEX OFFENSES, NONFO	RCIBLE	1
Statutory Rape		1
ASSAULT OFFENSES		100
Aggravated Assault		6
Intimidation		37
Simple Assault		57
KIDNAPING/ABDUCTION		1
Kidnaping/Abduction		1
ROBBERY		1
Robbery		1
BURGLARY/BREAKING 8	& ENTERING	34
Burglary/Breaking &	Entering	34
LARCENY/THEFT OFFEN	ISES	77
All Other Larceny		14
Theft From Building		38
Theft From Motor Vel	nicle	13
Theft of Motor Vehicle	e Parts/Accessories	12
MOTOR VEHICLE THEFT		10
Motor Vehicle Theft		10
COUNTERFEITING/FORG	ERY	5
Counterfeiting/Forge	ry	5
DESTRUCTION/DAMAGE	/VANDALISM OF PROPERTY	40
Destruction/Damage/	Vandalism of Property	40
FRAUD OFFENSES		7
False Pretenses/Swir	ndle/Confidence Game	7
STOLEN PROPERTY OF	ENSES	2
Stolen Property Offer	nses	2
DRUG/NARCOTIC OFFEN	ISES	28
Drug/Narcotic Violation	ons	28
WEAPON LAW VIOLATION	NS	11
Weapon Law Violatio	ns	11

# 2004

~	AL LA	ITV
w	JUJN	1 I T

#### AGENCY

#### OFFENSE CATEGORY

OFFENSE

elch PD	TOTAL	339
ASSAULT O	FFENSES	133
Aggrav	vated Assault	14
Intimid	dation	14
Simple	e Assault	105
ROBBERY		1
Robbe	ery	1
BURGLARY	BREAKING & ENTERING	33
Burgla	ary/Breaking & Entering	33
LARCENY/T	HEFT OFFENSES	94
All Oth	ner Larceny	7
Purse-	-snatching	4
Shopli	ifting	22
Theft F	From Building	42
Theft F	From Coin Operated Machine or Device	1
Theft F	From Motor Vehicle	g
Theft o	of Motor Vehicle Parts/Accessories	g
MOTOR VEH	HICLE THEFT	2
Motor	Vehicle Theft	2
ARSON		1
Arson		1
COUNTERF	EITING/FORGERY	3
Counte	erfeiting/Forgery	3
DESTRUCTI	ION/DAMAGE/VANDALISM OF PROPERT	Y 46
Destru	uction/Damage/Vandalism of Property	46
FRAUD OFF	FENSES	5
Credit	Card/Automatic Teller Fraud	1
False I	Pretenses/Swindle/Confidence Game	4
STOLEN PR	OPERTY OFFENSES	1
Stolen	Property Offenses	1
DRUG/NAR(	COTIC OFFENSES	15
Drug/N	Narcotic Violations	15
	AW VIOLATIONS	5
Weand	an Law Violations	

# 2004

	CO	UNTY
--	----	------

AGENCY

#### OFFENSE CATEGORY

		OFFENSE			
			<u> </u>	# OF OFFE	NSES
V	Velch SP		TOTAL	57	
	SEX (	OFFENSES, FORCIBLE	<del></del>		1
		Forcible Rape			1
	ASSA	ULT OFFENSES			17
		Aggravated Assault			3
		Intimidation			3
		Simple Assault			11
	BURG	SLARY/BREAKING & EN	ITERING		12
		Burglary/Breaking & Enter	ring		12
	LARC	ENY/THEFT OFFENSES	8		14
		All Other Larceny			3
		Theft From Building			4
		Theft From Motor Vehicle			3
		Theft of Motor Vehicle Par	rts/Accessories		4
	мото	OR VEHICLE THEFT			2
		Motor Vehicle Theft			2
	DEST	RUCTION/DAMAGE/VAI	NDALISM OF PROPE	RTY	10
		Destruction/Damage/Vand	dalism of Property		10
	FRAU	D OFFENSES			1
		False Pretenses/Swindle/	Confidence Game		1
Mercer	County	TOTAL			5088
A	thens PD		TOTAL	1	
	DEST	RUCTION/DAMAGE/VAI	NDALISM OF PROPE	RTY	1
		Destruction/Damage/Vand	dalism of Property		1

1	々	1
-	J	

# 2004

~	AL LA	ITV
w	JUJN	1 I T

#### AGENCY

#### OFFENSE CATEGORY

OFFENSE

luefield PD	TOTAL	822
SEX OFFENSE	ES, FORCIBLE	6
Forcible	Fondling	1
Forcible	Rape	4
Forcible :	Sodomy	1
ASSAULT OFF	FENSES	156
Aggravat	ed Assault	21
Intimidati	ion	12
Simple A	ssault	125
KIDNAPING/AI	BDUCTION	2
Kidnapin	g/Abduction	2
ROBBERY		13
Robbery		13
BURGLARY/B	REAKING & ENTERING	114
Burglary/	/Breaking & Entering	114
LARCENY/THE	EFT OFFENSES	227
All Other	Larceny	93
Shopliftir	ng	17
Theft Fro	m Building	7
Theft Fro	m Coin Operated Machine or Device	1
Theft Fro	m Motor Vehicle	105
Theft of M	Motor Vehicle Parts/Accessories	4
MOTOR VEHIC	CLE THEFT	24
Motor Ve	hicle Theft	24
ARSON		2
Arson		2
COUNTERFEIT	TING/FORGERY	18
Counterfo	eiting/Forgery	18
DESTRUCTION	N/DAMAGE/VANDALISM OF PROPERTY	188
Destructi	ion/Damage/Vandalism of Property	188
EMBEZZLEME	NT	1
Embezzle	ement	1
FRAUD OFFER		10
	etenses/Swindle/Confidence Game	9
Impersor	nation	1
	PERTY OFFENSES	1
Stolen Pr	roperty Offenses	1

# 2004

$\sim$		VIT.	v
UU	וטי	VI	1

#### AGENCY

#### OFFENSE CATEGORY

OFFENSE

		# OF OFFENSES
DRUG/NARCOTIC	C OFFENSES	44
Drug/Narco	tic Violations	44
<b>WEAPON LAW V</b>	IOLATIONS	14
Weapon Lav	w Violations	14
Bramwell PD	TOTAL	1
DESTRUCTION/D	DAMAGE/VANDALISM OF PROPE	RTY 1
Destruction	/Damage/Vandalism of Property	1
Concord College Securi	ty TOTAL	37
ASSAULT OFFER	NSES	3
Aggravated	Assault	1
Simple Assa	ault	2
BURGLARY/BRE	AKING & ENTERING	2
Burglary/Br	eaking & Entering	2
LARCENY/THEF	T OFFENSES	23
Theft From	Building	22
Theft From	Motor Vehicle	1
COUNTERFEITIN		1
Counterfeiti		1
	DAMAGE/VANDALISM OF PROPE	RTY 2
	/Damage/Vandalism of Property	2
DRUG/NARCOTI		5
•	tic Violations	5
WEAPON LAW V		1
-	w Violations	1
DNR - 4 - Mercer	TOTAL	1
WEAPON LAW V		1
Weapon Lav	w Violations	1
FIRE MARSHAL - MERC	ER TOTAL	8
ARSON	<del></del>	8
Arson		8

# 2004

		м	_	~
	u	N		T.

AGENCY

#### OFFENSE CATEGORY

OFFENSE

Matoaka PD	TOTAL	16
ASSAULT OFFEN	SES	4
Intimidation		1
Simple Assa	ult	3
LARCENY/THEFT	OFFENSES	5
All Other Lar	ceny	3
Shoplifting		2
STOLEN PROPER	RTY OFFENSES	1
Stolen Prope	rty Offenses	1
DRUG/NARCOTIC	OFFENSES	5
Drug/Narcoti	c Violations	5
<b>WEAPON LAW VI</b>	OLATIONS	1
Weapon Law	Violations	1

# 2004

~	AL LA	ITV
w	JUJN	1 I T

#### AGENCY

#### OFFENSE CATEGORY

OFFENSE

Mercer Co SO	TOTAL	2,049
HOMICIDE OFFEN	SES	1
Murder and N	onnegligent Manslaughter	1
SEX OFFENSES, F	ORCIBLE	29
Forcible Fond	ling	11
Forcible Rape		5
Forcible Sodo	my	7
Sexual Assau	lt With An Object	6
SEX OFFENSES, N	IONFORCIBLE	1
Statutory Rap	e	1
ASSAULT OFFENS	SES	535
Aggravated As	ssault	92
Intimidation		94
Simple Assau	lt	353
KIDNAPING/ABDU	CTION	4
Kidnaping/Ab	duction	4
ROBBERY		15
Robbery		15
BURGLARY/BREA	KING & ENTERING	282
Burglary/Brea	king & Entering	282
LARCENY/THEFT	OFFENSES	458
All Other Larc	eny	109
Shoplifting		67
Theft From Bu	ıilding	132
Theft From Co	oin Operated Machine or Device	7
Theft From Mo	otor Vehicle	103
Theft of Motor	Vehicle Parts/Accessories	40
MOTOR VEHICLE	THEFT	83
Motor Vehicle	Theft	83
ARSON		12
Arson		12
COUNTERFEITING	/FORGERY	55
Counterfeiting	g/Forgery	55
	MAGE/VANDALISM OF PROPERTY	294
Destruction/D	amage/Vandalism of Property	294
<b>EMBEZZLEMENT</b>		6
Embezzlemen	t	6

#### 2004

~	$\overline{}$	П	N	T	V
U	v	u	IN		I

**AGENCY** 

#### OFFENSE CATEGORY

OFFENSE

#### # OF OFFENSES **EXTORTION/BLACKMAIL** 1 Extortion/Blackmail 1 **FRAUD OFFENSES** 85 **Credit Card/Automatic Teller Fraud** 1 False Pretenses/Swindle/Confidence Game 76 Impersonation 7 **Welfare Fraud** 1 **STOLEN PROPERTY OFFENSES** 15 **Stolen Property Offenses** 15 **DRUG/NARCOTIC OFFENSES** 144 **Drug/Narcotic Violations** 144 PORNOGRAPHY/OBSCENE MATERIAL Pornography/Obscene Material **PROSTITUTION OFFENSES** 1 **Assisting or Promoting Prostitution WEAPON LAW VIOLATIONS** 23 **Weapon Law Violations** 23

# 2004

~	AL LA	ITV
w	JUJN	1 I T

#### AGENCY

#### OFFENSE CATEGORY

OFFENSE

rinceton PD	TOTAL	1,129
HOMICIDE	OFFENSES	1
Murd	ler and Nonnegligent Manslaughter	1
SEX OFFE	NSES, FORCIBLE	10
Forci	ible Fondling	4
Forci	ible Rape	5
Forci	ible Sodomy	1
ASSAULT	OFFENSES	249
Aggr	avated Assault	39
Intim	idation	73
Simp	ole Assault	142
ROBBERY		18
Robb	pery	18
BURGLAR	Y/BREAKING & ENTERING	96
Burg	lary/Breaking & Entering	96
LARCENY/	THEFT OFFENSES	338
All O	ther Larceny	173
Shop	olifting	48
Theft	From Building	44
Theft	From Coin Operated Machine or Device	8
Theft	From Motor Vehicle	46
Theft	of Motor Vehicle Parts/Accessories	19
MOTOR VE	HICLE THEFT	19
Moto	r Vehicle Theft	19
ARSON		3
Arso	n	3
COUNTER	FEITING/FORGERY	63
Cour	nterfeiting/Forgery	63
DESTRUC	TION/DAMAGE/VANDALISM OF PROPERT	Y 208
Desti	ruction/Damage/Vandalism of Property	208
EMBEZZLE	EMENT	4
Embe	ezzlement	4
FRAUD OF	FENSES	24
Cred	it Card/Automatic Teller Fraud	3
False	Pretenses/Swindle/Confidence Game	18
Imne	rsonation	2

# 2004

COUN	ΤY	
,	AG	ENCY

#### OFFENSE CATEGORY

OFFENSE

	# OF OFFENSES	
Wire Fraud	1	
STOLEN PROPERTY OFFENSES	1	
Stolen Property Offenses	1	
DRUG/NARCOTIC OFFENSES	58	
<b>Drug Equipment Violations</b>	19	
<b>Drug/Narcotic Violations</b>	56	
PROSTITUTION OFFENSES	2	
Prostitution	2	
WEAPON LAW VIOLATIONS	13	
Weapon Law Violations	13	

# 2004

~	AL LA	ITV
w	JUJN	1 I T

#### AGENCY

#### OFFENSE CATEGORY

#### OFFENSE

rinceton SP	TOTAL	873
HOMICIDE OFFEN	SES	2
Murder and N	onnegligent Manslaughter	2
SEX OFFENSES, F	FORCIBLE	8
Forcible Fond	lling	1
Forcible Rape	•	3
Forcible Sodo	omy	2
Sexual Assau	lt With An Object	2
SEX OFFENSES, N	IONFORCIBLE	1
Statutory Rap	e	1
ASSAULT OFFENS	SES	201
Aggravated A	ssault	35
Intimidation		45
Simple Assau	lt	122
KIDNAPING/ABDU	CTION	2
Kidnaping/Ab	duction	2
ROBBERY		3
Robbery		3
BURGLARY/BREA	KING & ENTERING	110
Burglary/Brea	iking & Entering	110
LARCENY/THEFT	OFFENSES	297
All Other Lard	eeny	139
Purse-snatch	ing	3
Shoplifting		41
Theft From Bo	uilding	8
Theft From M	otor Vehicle	7
Theft of Moto	r Vehicle Parts/Accessories	99
MOTOR VEHICLE	THEFT	45
Motor Vehicle	Theft	45
ARSON		2
Arson		2
COUNTERFEITING	G/FORGERY	32
Counterfeiting	g/Forgery	32
DESTRUCTION/DA	AMAGE/VANDALISM OF PROPERTY	87
Destruction/D	amage/Vandalism of Property	87
<b>EMBEZZLEMENT</b>		8
Embezzlemer	nt	S

# 2004

~	AL LA	ITV
w	JUJN	1 I T

#### AGENCY

#### OFFENSE CATEGORY

#### OFFENSE

	# OF OFFENSES
FRAUD OFFENSES	35
Credit Card/Automatic Teller Fraud	1
False Pretenses/Swindle/Confidence Game	27
Impersonation	9
STOLEN PROPERTY OFFENSES	9
Stolen Property Offenses	9
DRUG/NARCOTIC OFFENSES	21
Drug/Narcotic Violations	21
WEAPON LAW VIOLATIONS	7
Weapon Law Violations	7
tf So Regional Drug & Vio Crime TOTAL	129
DRUG/NARCOTIC OFFENSES	124
Drug/Narcotic Violations	124
PROSTITUTION OFFENSES	4
Assisting or Promoting Prostitution	4
WEAPON LAW VIOLATIONS	1
Weapon Law Violations	1
Turnpike - Mercer TOTAL	22
ASSAULT OFFENSES	2
Simple Assault	2
DESTRUCTION/DAMAGE/VANDALISM OF PR	OPERTY 11
Destruction/Damage/Vandalism of Property	11
STOLEN PROPERTY OFFENSES	2
Stolen Property Offenses	2
DRUG/NARCOTIC OFFENSES	5
Drug/Narcotic Violations	5
WEAPON LAW VIOLATIONS Weapon Law Violations	2
Mineral County TOTAL	1144
minoral County TOTAL	1144
DNR - 2 - Mineral TOTAL	1
FRAUD OFFENSES	1
False Pretenses/Swindle/Confidence Game	1
FIRE MARSHAL - MINERAL TOTAL	1
ARSON	1
Arson	1

# 2004

~	AL LA	ITV
w	JUJN	1 I T


#### AGENCY

#### OFFENSE CATEGORY

OFFENSE

Keyser PD	TOTAL	414	
SEX	OFFENSES, FORCIBLE	8	
	Forcible Fondling	5	
	Forcible Rape	1	
	Sexual Assault With An Object	2	
ASS	AULT OFFENSES	93	
	Aggravated Assault	22	
	Intimidation	4	
	Simple Assault	68	
KIDN	APING/ABDUCTION	1	
	Kidnaping/Abduction	1	
ROB	BERY	3	
	Robbery	3	
BUR	GLARY/BREAKING & ENTERING	38	
	Burglary/Breaking & Entering	38	
LAR	CENY/THEFT OFFENSES	108	
	All Other Larceny	50	
	Purse-snatching	1	
	Shoplifting	10	
	Theft From Building	22	
	Theft From Motor Vehicle	23	
	Theft of Motor Vehicle Parts/Accessories	2	
МОТ	OR VEHICLE THEFT	5	
	Motor Vehicle Theft	5	
COU	NTERFEITING/FORGERY	7	
	Counterfeiting/Forgery	7	
DES	TRUCTION/DAMAGE/VANDALISM OF F	PROPERTY 91	
	Destruction/Damage/Vandalism of Proper	rty 91	
EXT	ORTION/BLACKMAIL	1	
	Extortion/Blackmail	1	
FRAI	JD OFFENSES	18	
	Credit Card/Automatic Teller Fraud	1	
	False Pretenses/Swindle/Confidence Gan	ne 17	
STO	EN PROPERTY OFFENSES	2	
	Stolen Property Offenses	2	
DRU	G/NARCOTIC OFFENSES	38	
	Drug Equipment Violations	3	

## 



# 2004

$\boldsymbol{\sim}$	$\hat{}$		NI	$\tau$	•
U	U	u	IN		r

#### AGENCY

#### OFFENSE CATEGORY

OFFENSE

Keyser SP	TOTAL	<b>536</b>
SEX	OFFENSES, FORCIBLE	4
	Forcible Fondling	3
	Forcible Rape	1
SEX	OFFENSES, NONFORCIBLE	1
	Statutory Rape	1
ASSA	AULT OFFENSES	99
	Aggravated Assault	20
	Intimidation	6
	Simple Assault	76
KIDN	APING/ABDUCTION	2
	Kidnaping/Abduction	2
ROBI	BERY	4
	Robbery	4
BURG	GLARY/BREAKING & ENTERING	54
	Burglary/Breaking & Entering	54
LARC	CENY/THEFT OFFENSES	123
	All Other Larceny	49
	Shoplifting	33
	Theft From Coin Operated Machine or Device	1
	Theft From Motor Vehicle	14
	Theft of Motor Vehicle Parts/Accessories	27
MOT	OR VEHICLE THEFT	12
	Motor Vehicle Theft	12
ARSO	ON	4
	Arson	4
COU	NTERFEITING/FORGERY	9
	Counterfeiting/Forgery	9
DES1	TRUCTION/DAMAGE/VANDALISM OF PROPERTY	143
	Destruction/Damage/Vandalism of Property	143
EXTO	ORTION/BLACKMAIL	1
	Extortion/Blackmail	1
FRAU	JD OFFENSES	38
	Credit Card/Automatic Teller Fraud	1
	False Pretenses/Swindle/Confidence Game	35
	Impersonation	2
STOL	LEN PROPERTY OFFENSES	6

# 2004

# AGENCY OFFENSE CATEGORY OFFENSE

	# OF OFFENSES	
Stolen Property Offenses	6	•
DRUG/NARCOTIC OFFENSES	25	
<b>Drug Equipment Violations</b>	1	
<b>Drug/Narcotic Violations</b>	25	
WEAPON LAW VIOLATIONS	6	
Weapon Law Violations	6	

# 2004

~	AL LA	ITV
w	JUJN	1 I T

#### AGENCY

#### OFFENSE CATEGORY

OFFENSE

ineral Co SO	TOTAL	144
SEX OFFENSES, FO	RCIBLE	2
Forcible Fondlin	g	1
Forcible Rape		1
ASSAULT OFFENSE	S	63
Aggravated Assa	ault	8
Intimidation		7
Simple Assault		48
KIDNAPING/ABDUCT	<b>TION</b>	1
Kidnaping/Abdu	ction	1
ROBBERY		1
Robbery		1
BURGLARY/BREAKI	NG & ENTERING	9
Burglary/Breakir	ng & Entering	9
LARCENY/THEFT OF	FENSES	26
All Other Larcen	у	11
Pocket-picking		1
Theft From Build	ding	3
Theft From Moto	or Vehicle	7
Theft of Motor V	ehicle Parts/Accessories	5
MOTOR VEHICLE TH	IEFT	3
Motor Vehicle Th	neft	3
ARSON		1
Arson		1
COUNTERFEITING/F	ORGERY	1
Counterfeiting/F	orgery	1
DESTRUCTION/DAM	AGE/VANDALISM OF PROPERTY	15
Destruction/Dam	nage/Vandalism of Property	15
<b>EMBEZZLEMENT</b>		1
Embezzlement		1
FRAUD OFFENSES		9
Credit Card/Auto	omatic Teller Fraud	1
False Pretenses	/Swindle/Confidence Game	8
STOLEN PROPERTY	OFFENSES	1
Stolen Property		1
DRUG/NARCOTIC OF		9
Drug/Narcotic Vi	iolations	9

# 2004

|--|

AGENCY

#### OFFENSE CATEGORY

OFFENSE

		#	OF OFFEN	ISES
	WEAPON LAW VIOLATIONS	<u> </u>		1
	Weapon Law Violations			1
Po	otomac State College Police	TOTAL	48	
	ASSAULT OFFENSES			5
	Intimidation			2
	Simple Assault			3
	KIDNAPING/ABDUCTION			1
	Kidnaping/Abduction			1
	<b>BURGLARY/BREAKING &amp; E</b>	NTERING		5
	Burglary/Breaking & En	tering		5
	LARCENY/THEFT OFFENSE	ES		12
	Theft From Building			12
	ARSON			1
	Arson			1
	DESTRUCTION/DAMAGE/V	ANDALISM OF PROPER	ΓY	14
	Destruction/Damage/Val	ndalism of Property		14
	FRAUD OFFENSES			1
	False Pretenses/Swindle	e/Confidence Game		1
	STOLEN PROPERTY OFFEI	NSES		2
	Stolen Property Offense	s		2
	DRUG/NARCOTIC OFFENSI	ES		7
	Drug/Narcotic Violations	3		7
MINGO	County TOTAL			756
FI	RE MARSHAL - MINGO	TOTAL	9	
	ARSON			9
	Arson			9

# 2004

~	AL LA	ITV
w	JUJN	1 I T

#### AGENCY

#### OFFENSE CATEGORY

OFFENSE

Gilbert SP	TOTAL	166	
HOM	ICIDE OFFENSES		1
	Murder and Nonnegligent Manslaughter		1
ASS	AULT OFFENSES		47
	Aggravated Assault		13
	Intimidation		3
	Simple Assault		31
ROB	BERY		1
	Robbery		1
BUR	GLARY/BREAKING & ENTERING		12
	Burglary/Breaking & Entering		12
LAR	CENY/THEFT OFFENSES		49
	All Other Larceny		29
	Shoplifting		1
	Theft From Building		4
	Theft From Motor Vehicle		8
	Theft of Motor Vehicle Parts/Accessories		7
MOT	OR VEHICLE THEFT		16
	Motor Vehicle Theft		16
COU	NTERFEITING/FORGERY		2
	Counterfeiting/Forgery		2
DES.	TRUCTION/DAMAGE/VANDALISM OF PROPERTY		17
	Destruction/Damage/Vandalism of Property		17
DRU	G/NARCOTIC OFFENSES		21
	Drug/Narcotic Violations		21
Mingo Co SO	TOTAL	43	
ASS	AULT OFFENSES		43
	Intimidation		4
	Simple Assault		39

# 2004

~	AL LA	ITV
w	JUJN	1 I T

#### AGENCY

#### OFFENSE CATEGORY

OFFENSE

Williamson PD	TOTAL	221
SEX OFFENSES, F	ORCIBLE	1
Forcible Fond	ling	1
SEX OFFENSES, N	ONFORCIBLE	1
Statutory Rape	9	1
ASSAULT OFFENS	ES	62
Aggravated As	ssault	14
Intimidation		1
Simple Assaul	t	48
ROBBERY		3
Robbery		3
BURGLARY/BREA	KING & ENTERING	25
Burglary/Breal	king & Entering	25
LARCENY/THEFT (	OFFENSES	51
All Other Larce	eny	44
Purse-snatchi	ng	1
Shoplifting		1
Theft From Bu	ilding	2
Theft From Mo	otor Vehicle	1
Theft of Motor	Vehicle Parts/Accessories	2
MOTOR VEHICLE	THEFT	8
Motor Vehicle	Theft	8
COUNTERFEITING	/FORGERY	9
Counterfeiting	/Forgery	9
DESTRUCTION/DA	MAGE/VANDALISM OF PROPERTY	46
Destruction/Da	amage/Vandalism of Property	46
FRAUD OFFENSES	6	3
False Pretense	es/Swindle/Confidence Game	3
DRUG/NARCOTIC	OFFENSES	7
Drug/Narcotic	Violations	7
<b>WEAPON LAW VIO</b>	LATIONS	4
Weapon Law \	/iolations	4

# 2004

#### COUNTY

#### AGENCY

#### OFFENSE CATEGORY

OFFENSE

Villiamson SP	TOTAL	317
HOMICIDE OFFENSES	<u> </u>	1
Murder and Nonne	egligent Manslaughter	1
SEX OFFENSES, FOR	CIBLE	2
Forcible Fondling		1
Forcible Sodomy		1
SEX OFFENSES, NON	FORCIBLE	1
Statutory Rape		1
ASSAULT OFFENSES		85
Aggravated Assau	ılt	20
Intimidation		25
Simple Assault		44
ROBBERY		1
Robbery		1
BURGLARY/BREAKIN	G & ENTERING	33
Burglary/Breaking	g & Entering	33
LARCENY/THEFT OFF	ENSES	83
All Other Larceny		38
Shoplifting		1
Theft From Buildi	ng	1
Theft From Motor	Vehicle	11
Theft of Motor Vel	hicle Parts/Accessories	32
MOTOR VEHICLE THE	FT	21
Motor Vehicle The	eft	21
ARSON		2
Arson		2
COUNTERFEITING/FO	RGERY	8
Counterfeiting/Fo	rgery	8
DESTRUCTION/DAMA	GE/VANDALISM OF PROPERTY	39
Destruction/Dama	ge/Vandalism of Property	39
FRAUD OFFENSES		8
False Pretenses/S	Swindle/Confidence Game	€
Impersonation		2
STOLEN PROPERTY		1
Stolen Property O	ffenses	1
DRUG/NARCOTIC OF	FENSES	25
Drug/Narcotic Vio	lations	25

# 

COUNTY	
AGEN	CY
	OFFENSE CATEGORY
	OFFENSE

		# OF OFFENS	SES
WEAPON LAW VIOLATION	NS		3
Weapon Law Violation	s		3
Monongalia County TOTAL		5	017
DNR - 1 - Monongalia	TOTAL	4	
WEAPON LAW VIOLATION	NS		4
Weapon Law Violation	s		4
FIRE MARSHAL - Monongalia	TOTAL	4	
ARSON			4
Arson			4
Granville PD	TOTAL	2	
ASSAULT OFFENSES			1
Simple Assault			1
BURGLARY/BREAKING &	ENTERING		1
Burglary/Breaking & E	ntering		1

# 2004

~	AL LA	ITV
w	JUJN	1 I T

#### AGENCY

#### OFFENSE CATEGORY

OFFENSE

lonongalia Co SO	TOTAL	1,034
SEX OFFENSES, FOR	CIBLE	5
Forcible Fondling		5
SEX OFFENSES, NON	FORCIBLE	1
Statutory Rape		1
ASSAULT OFFENSES		231
Aggravated Assau	lt	38
Intimidation		85
Simple Assault		113
KIDNAPING/ABDUCTION	ON	1
Kidnaping/Abduct	ion	1
ROBBERY		7
Robbery		7
BURGLARY/BREAKING	G & ENTERING	71
Burglary/Breaking	& Entering	71
LARCENY/THEFT OFF	ENSES	323
All Other Larceny		145
Purse-snatching		1
Shoplifting		15
Theft From Buildin	g	27
Theft From Coin O	perated Machine or Device	8
Theft From Motor	Vehicle	124
Theft of Motor Veh	icle Parts/Accessories	3
MOTOR VEHICLE THE	FT	30
Motor Vehicle The	ft	30
ARSON		2
Arson		2
COUNTERFEITING/FO	RGERY	16
Counterfeiting/For	gery	16
DESTRUCTION/DAMA	GE/VANDALISM OF PROPERTY	255
Destruction/Dama	ge/Vandalism of Property	255
<b>EMBEZZLEMENT</b>		5
Embezzlement		5
FRAUD OFFENSES		41
Credit Card/Autom	atic Teller Fraud	19
False Pretenses/S	windle/Confidence Game	20
Impersonation		2

# 2004

COUNTY	
AGEN	ICY
	OFFENSE CATEGORY

OFFENSE

		# OF OFFENSES	
ST	OLEN PROPERTY OFFENSES	2	
0.	Stolen Property Offenses	2	
DR	UG/NARCOTIC OFFENSES	21	
	Drug/Narcotic Violations	21	
PO	RNOGRAPHY/OBSCENE MATERIAL	1	
	Pornography/Obscene Material	1	
PR	OSTITUTION OFFENSES	1	
	Assisting or Promoting Prostitution	1	
WE	EAPON LAW VIOLATIONS	16	
	Weapon Law Violations	16	

## 2004

~	AL LA	ITV
w	JUJN	1 I T

#### AGENCY

#### OFFENSE CATEGORY

OFFENSE

Morgantown PD	TOTAL	1,945
SEX OFFENSES, F	ORCIBLE	27
Forcible Fond	ling	8
Forcible Rape		13
Forcible Sodo	my	2
Sexual Assaul	t With An Object	4
ASSAULT OFFENS	ES	235
Aggravated As	ssault	83
Intimidation		15
Simple Assaul	t	138
KIDNAPING/ABDU	CTION	1
Kidnaping/Abo	duction	1
ROBBERY		12
Robbery		12
BURGLARY/BREA	KING & ENTERING	164
Burglary/Brea	king & Entering	164
LARCENY/THEFT (	OFFENSES	608
All Other Larce	eny	251
Purse-snatchi	ng	2
Shoplifting		71
Theft From Bu	ilding	82
Theft From Co	in Operated Machine or Device	3
Theft From Mo	otor Vehicle	161
Theft of Motor	Vehicle Parts/Accessories	41
MOTOR VEHICLE	THEFT	28
Motor Vehicle		28
ARSON		5
Arson		5
COUNTERFEITING	/FORGERY	42
Counterfeiting	/Forgery	42
DESTRUCTION/DA	MAGE/VANDALISM OF PROPERTY	687
Destruction/Da	amage/Vandalism of Property	687
<b>EMBEZZLEMENT</b>		3
Embezzlemen	t	3
FRAUD OFFENSES	8	58
Credit Card/Au	utomatic Teller Fraud	26

# 

COUNTY
AGENCY
OFFENSE CATEGORY
OFFENSE

	# OF OFFENSES	
False Pretenses/Swindle/Confidence Game	29	
Impersonation	3	
STOLEN PROPERTY OFFENSES	13	
Stolen Property Offenses	13	
DRUG/NARCOTIC OFFENSES	43	
Drug Equipment Violations	1	
Drug/Narcotic Violations	42	
PORNOGRAPHY/OBSCENE MATERIAL	1	
Pornography/Obscene Material	1	
WEAPON LAW VIOLATIONS	14	
Weapon Law Violations	14	

## 2004

~	AL LA	ITV
w	JUJN	1 I T

#### AGENCY

#### OFFENSE CATEGORY

OFFENSE

Morgantown SP	TOTAL	1,205
SEX OFFENSES, FO	RCIBLE	18
Forcible Fondlir	ng	13
Forcible Rape		3
Sexual Assault \	With An Object	2
SEX OFFENSES, NO	NFORCIBLE	5
Incest		1
Statutory Rape		4
ASSAULT OFFENSE	S	255
Aggravated Ass	ault	21
Intimidation		55
Simple Assault		181
KIDNAPING/ABDUC	TION	2
Kidnaping/Abdu	iction	2
ROBBERY		15
Robbery		15
BURGLARY/BREAKI	ING & ENTERING	78
Burglary/Breaki	ng & Entering	78
LARCENY/THEFT OF	FFENSES	339
All Other Larcer	ny	204
Shoplifting		34
Theft From Build	ding	24
Theft From Moto	or Vehicle	60
Theft of Motor V	ehicle Parts/Accessories	18
MOTOR VEHICLE TH	IEFT	41
Motor Vehicle T	heft	41
ARSON		3
Arson		3
COUNTERFEITING/F	FORGERY	18
Counterfeiting/F	Forgery	18
DESTRUCTION/DAM	IAGE/VANDALISM OF PROPERTY	235
Destruction/Dan	nage/Vandalism of Property	235
<b>EMBEZZLEMENT</b>		9
Embezzlement		9
FRAUD OFFENSES		141
Credit Card/Auto	omatic Teller Fraud	7
False Pretenses	/Swindle/Confidence Game	128

# 2004

$\overline{}$	$\overline{}$	П	N	_	v
U	U	u	IN		T

AGENCY

#### OFFENSE CATEGORY

OFFENSE

#	OF OFFENSES	
Impersonation	6	
STOLEN PROPERTY OFFENSES	4	
Stolen Property Offenses	4	
DRUG/NARCOTIC OFFENSES	29	
Drug/Narcotic Violations	29	
PORNOGRAPHY/OBSCENE MATERIAL	1	
Pornography/Obscene Material	1	
WEAPON LAW VIOLATIONS	9	
Weapon Law Violations	9	
Star City PD TOTAL	42	
ASSAULT OFFENSES	9	
Aggravated Assault	2	
Simple Assault	7	
BURGLARY/BREAKING & ENTERING	4	
Burglary/Breaking & Entering	4	
LARCENY/THEFT OFFENSES	18	
All Other Larceny	4	
Shoplifting	2	
Theft From Building	5	
Theft From Coin Operated Machine or Device	2	
Theft From Motor Vehicle	3	
Theft of Motor Vehicle Parts/Accessories	3	
DESTRUCTION/DAMAGE/VANDALISM OF PROPER	RTY 6	
Destruction/Damage/Vandalism of Property	6	
FRAUD OFFENSES	1	
Credit Card/Automatic Teller Fraud	1	
DRUG/NARCOTIC OFFENSES	3	
Drug/Narcotic Violations	3	

# 2004

$\overline{}$	$\overline{}$	П	N	_	v
U	U	u	IN		T

#### AGENCY

#### OFFENSE CATEGORY

OFFENSE

Vest Virginia University -Police TOTAL	582
SEX OFFENSES, FORCIBLE	3
Forcible Fondling	1
Forcible Rape	2
ASSAULT OFFENSES	61
Aggravated Assault	3
Intimidation	21
Simple Assault	37
<b>BURGLARY/BREAKING &amp; ENTERING</b>	33
Burglary/Breaking & Entering	33
LARCENY/THEFT OFFENSES	208
All Other Larceny	30
Purse-snatching	1
Theft From Building	147
Theft From Coin Operated Machine or Device	1
Theft From Motor Vehicle	19
Theft of Motor Vehicle Parts/Accessories	10
MOTOR VEHICLE THEFT	1
Motor Vehicle Theft	1
ARSON	3
Arson	3
COUNTERFEITING/FORGERY	4
Counterfeiting/Forgery	4
DESTRUCTION/DAMAGE/VANDALISM OF PROPERTY	197
Destruction/Damage/Vandalism of Property	197
FRAUD OFFENSES	5
Credit Card/Automatic Teller Fraud	3
False Pretenses/Swindle/Confidence Game	2
DRUG/NARCOTIC OFFENSES	49
Drug Equipment Violations	16
Drug/Narcotic Violations	49
WEAPON LAW VIOLATIONS	2
Weapon Law Violations	2

## 2004

$\boldsymbol{\sim}$	$\hat{}$		NI	$\tau$	•
U	U	u	IN		r

#### AGENCY

#### OFFENSE CATEGORY

OFFENSE

estover PD	TOTAL	199
SEX OFFENSES, FO	ORCIBLE	2
Forcible Fondl	ing	2
ASSAULT OFFENS	ES	28
Aggravated As	sault	8
Intimidation		1
Simple Assault	t	19
ROBBERY		5
Robbery		5
BURGLARY/BREAK	KING & ENTERING	21
Burglary/Break	king & Entering	21
LARCENY/THEFT C	OFFENSES	76
All Other Larce	eny	31
Shoplifting		9
Theft From Bui	ilding	4
Theft From Coi	in Operated Machine or Device	2
Theft From Mo	tor Vehicle	22
Theft of Motor	Vehicle Parts/Accessories	8
MOTOR VEHICLE T	HEFT	4
Motor Vehicle	Theft	4
ARSON		1
Arson		1
COUNTERFEITING/	FORGERY	7
Counterfeiting/	/Forgery	7
DESTRUCTION/DAI	MAGE/VANDALISM OF PROPERTY	36
Destruction/Da	mage/Vandalism of Property	36
<b>EMBEZZLEMENT</b>		1
Embezzlement		1
FRAUD OFFENSES	•	4
False Pretense	es/Swindle/Confidence Game	4
STOLEN PROPERT	Y OFFENSES	2
Stolen Propert	y Offenses	2
DRUG/NARCOTIC (	OFFENSES	9
Drug Equipme	nt Violations	2
Drug/Narcotic	Violations	8
<b>WEAPON LAW VIO</b>	LATIONS	2
Weapon Law V	/iolations	2

# 2004

$\overline{}$			-	
C	O)	Uľ	VI	Υ
_	_	•	• •	•

AGENCY

#### OFFENSE CATEGORY

OFFENSE

nroe	County	TOTAL			282
Al	derson PD		TOTAL	32	
	ASSA	AULT OFFENSES	<u> </u>		3
		Simple Assault			3
	ROB	BERY			1
		Robbery			1
	BUR	GLARY/BREAKIN	IG & ENTERING		3
		Burglary/Breaking	g & Entering		3
	LAR	CENY/THEFT OF	FENSES		10
		All Other Larceny	,		3
		Shoplifting			7
	MOT	OR VEHICLE THE	EFT		3
		Motor Vehicle The	eft		3
	COU	NTERFEITING/FO	DRGERY		2
		Counterfeiting/Fo	orgery		2
	DEST	TRUCTION/DAMA	AGE/VANDALISM OF PROPERTY		3
		Destruction/Dama	age/Vandalism of Property		3
	FRAU	JD OFFENSES			1
		False Pretenses/S	Swindle/Confidence Game		1
	DRU	G/NARCOTIC OF	FENSES		6
		Drug/Narcotic Vic	plations		6
DI	NR - 4 - Mon	roe	TOTAL	1	
	DRU	G/NARCOTIC OF	FENSES		1
		Drug/Narcotic Vic	plations		1
FI	RE MARSH	AL - MONROE	TOTAL	1	
	ARSO	NC			1
		Arson			1

#### 2004

#### COUNTY

#### **AGENCY**

#### OFFENSE CATEGORY

**OFFENSE** 

Theft From Building

#### # OF OFFENSES 105 **Monroe Co SO TOTAL SEX OFFENSES, FORCIBLE** 1 Forcible Rape 1 **ASSAULT OFFENSES 73 Aggravated Assault** Intimidation 8 Simple Assault KIDNAPING/ABDUCTION Kidnaping/Abduction **BURGLARY/BREAKING & ENTERING Burglary/Breaking & Entering** LARCENY/THEFT OFFENSES **All Other Larceny** Theft From Building **Theft From Motor Vehicle MOTOR VEHICLE THEFT** 2 **Motor Vehicle Theft COUNTERFEITING/FORGERY** Counterfeiting/Forgery **DESTRUCTION/DAMAGE/VANDALISM OF PROPERTY** 12 **Destruction/Damage/Vandalism of Property** 12 **FRAUD OFFENSES** False Pretenses/Swindle/Confidence Game **Peterstown PD TOTAL** 2 **BURGLARY/BREAKING & ENTERING Burglary/Breaking & Entering** 1 LARCENY/THEFT OFFENSES

# 2004

$\overline{}$	$\overline{}$	П	N	_	v
U	U	u	IN		T

#### AGENCY

#### OFFENSE CATEGORY

OFFENSE

41	TOTAL	Union SP
	S	HOMICIDE (
	negligent Manslaughter	Murde
;	RCIBLE	SEX OFFEN
	9	Forcib
		Forcib
	NFORCIBLE	SEX OFFEN
		Statut
3	5	ASSAULT C
1	ult	Aggra
		Intimi
2		Simple
2	NG & ENTERING	BURGLARY
2	g & Entering	Burgla
3	FENSES	LARCENY/T
	<i>(</i>	All Oth
1	ing	Theft I
1	r Vehicle	Theft I
	ehicle Parts/Accessories	Theft
	EFT	MOTOR VE
	eft	Motor
	ORGERY	COUNTERF
	orgery	Count
1	AGE/VANDALISM OF PROPERTY	DESTRUCT
1	age/Vandalism of Property	Destru
		FRAUD OFF
	matic Teller Fraud	Credit
	Swindle/Confidence Game	False
	OFFENSES	STOLEN PR
	Offenses	Stolen
	FENSES	DRUG/NAR
	olations	Drug/I
	ATIONS	WEAPON L
	lations	Weapo
429		County TOTA
	lations	County TOT

# 2004

$\sim$		TV
w	UN	I T

#### AGENCY

#### OFFENSE CATEGORY

OFFENSE

Berkeley Springs SP	TOTAL	267
ASSAULT OFFENSES		48
Aggravated Assaul	t	7
Intimidation		11
Simple Assault		31
ROBBERY		1
Robbery		1
BURGLARY/BREAKING	8 & ENTERING	40
Burglary/Breaking	& Entering	40
LARCENY/THEFT OFFI	ENSES	77
All Other Larceny		29
Shoplifting		3
Theft From Buildin	g	12
Theft From Coin O	perated Machine or Device	1
Theft From Motor \	/ehicle	15
Theft of Motor Veh	icle Parts/Accessories	17
MOTOR VEHICLE THE	FT	11
Motor Vehicle Thef	t	11
COUNTERFEITING/FOI	RGERY	12
Counterfeiting/For	gery	12
DESTRUCTION/DAMAG	SE/VANDALISM OF PROPERTY	56
Destruction/Damag	ge/Vandalism of Property	56
FRAUD OFFENSES		7
False Pretenses/Sv	windle/Confidence Game	6
Impersonation		1
DRUG/NARCOTIC OFF	ENSES	7
Drug/Narcotic Viol	7	
PORNOGRAPHY/OBSO		1
Pornography/Obso		1
WEAPON LAW VIOLAT	TONS	6
Weapon Law Viola	tions	6

# 2004

$\sim$		TV
w	UN	I T

AGENCY

#### OFFENSE CATEGORY

OFFENSE

Morg	gan Co SO	TOTAL	162
	ASSAULT C	OFFENSES	55
	Aggra	vated Assault	5
	Intimi	dation	13
	Simple	e Assault	37
	ROBBERY		1
	Robbe	ery	1
	BURGLARY	/BREAKING & ENTERING	17
	Burgla	ary/Breaking & Entering	17
	LARCENY/T	THEFT OFFENSES	28
	All Oth	her Larceny	22
	Purse	-snatching	1
	Shopl	ifting	1
	Theft I	From Motor Vehicle	4
	MOTOR VE	HICLE THEFT	4
	Motor	Vehicle Theft	4
	COUNTERF	EITING/FORGERY	2
_	Count	erfeiting/Forgery	2
	DESTRUCT	ION/DAMAGE/VANDALISM OF PROPERTY	40
	Destru	uction/Damage/Vandalism of Property	40
	FRAUD OFF	FENSES	1
	False	Pretenses/Swindle/Confidence Game	1
	STOLEN PROPERTY OFFENSES		2
	Stolen	Property Offenses	2
		COTIC OFFENSES	9
	Drug/i	Narcotic Violations	9
		AW VIOLATIONS	3
	Weapo	on Law Violations	3
CHOLAS	County TOTA	AL	1446

## 2004

20	VTIALL
CU	UNIT

AGENCY

### OFFENSE CATEGORY

		# OF OFFENSE	S
Central WV Drug	TOTAL	16	
SEX OFFENSES, FORCIBL	LE		1
Forcible Rape			1
FRAUD OFFENSES			1
False Pretenses/Swindle/Confidence Game			1
DRUG/NARCOTIC OFFENSES			12
Drug Equipment Violations			1
Drug/Narcotic Violation	ns		12
WEAPON LAW VIOLATIONS			1
Weapon Law Violation	is		1
FIRE MARSHAL - NICHOLAS	TOTAL	2	
ARSON			2
Arson			2

### 2004

~	AL LA	ITV
w	JUJN	1 I T

### AGENCY

### OFFENSE CATEGORY

OFFENSE

Nicholas Co SO	TOTAL	901
SEX OFFENSES, FORCIBL	E	7
Forcible Fondling		2
Forcible Rape		4
Sexual Assault With An	Object	1
SEX OFFENSES, NONFOR	CIBLE	1
Statutory Rape		1
ASSAULT OFFENSES		209
Aggravated Assault		19
Intimidation		54
Simple Assault		139
KIDNAPING/ABDUCTION		4
Kidnaping/Abduction		4
ROBBERY		2
Robbery		2
BURGLARY/BREAKING & E	ENTERING	92
Burglary/Breaking & En	tering	92
LARCENY/THEFT OFFENS	ES	250
All Other Larceny		97
Pocket-picking		3
Shoplifting		28
Theft From Building		63
Theft From Coin Operat	ed Machine or Device	3
Theft From Motor Vehic	le	42
Theft of Motor Vehicle F	Parts/Accessories	15
MOTOR VEHICLE THEFT		43
Motor Vehicle Theft		43
ARSON		5
Arson		5
COUNTERFEITING/FORGE	RY	20
Counterfeiting/Forgery		20
DESTRUCTION/DAMAGE/V	ANDALISM OF PROPERTY	177
Destruction/Damage/Va	ndalism of Property	177
<b>EMBEZZLEMENT</b>		1
Embezzlement		1
FRAUD OFFENSES		15
Credit Card/Automatic	Teller Fraud	4

## 2004

COUNTY	
AG	ENCY
<u></u>	0555105

### OFFENSE CATEGORY

	# OF OFFENSES	
False Pretenses/Swindle/Confidence Game	9	
Impersonation	5	
STOLEN PROPERTY OFFENSES	3	
Stolen Property Offenses	3	
DRUG/NARCOTIC OFFENSES	51	
Drug Equipment Violations	7	
Drug/Narcotic Violations	50	
PROSTITUTION OFFENSES	1	
Assisting or Promoting Prostitution	1	
WEAPON LAW VIOLATIONS	7	
Weapon Law Violations	7	

## 2004

### COUNTY

### AGENCY

### OFFENSE CATEGORY

OFFENSE

Richwood SP	TOTAL	42
SEX OFFENSES, I	FORCIBLE	1
Forcible Fond	dling	1
ASSAULT OFFEN	SES	4
Aggravated A	assault	1
Intimidation		1
Simple Assau	ult	2
BURGLARY/BREA	AKING & ENTERING	5
Burglary/Brea	aking & Entering	5
LARCENY/THEFT	OFFENSES	17
All Other Lar	ceny	2
Shoplifting		3
Theft From B	uilding	5
Theft From M	otor Vehicle	4
Theft of Moto	r Vehicle Parts/Accessories	3
MOTOR VEHICLE	THEFT	1
Motor Vehicle	e Theft	1
COUNTERFEITING	G/FORGERY	2
Counterfeitin	g/Forgery	2
DESTRUCTION/DA	AMAGE/VANDALISM OF PROPERTY	5
Destruction/I	Damage/Vandalism of Property	5
EXTORTION/BLAG	CKMAIL	1
Extortion/Bla	ckmail	1
STOLEN PROPER	TY OFFENSES	1
Stolen Prope	rty Offenses	1
DRUG/NARCOTIC	· · · = · · · · ·	5
Drug/Narcoti	c Violations	5

## 2004

~	AL LA	ITV
w	JUJN	1 I T

### AGENCY

### OFFENSE CATEGORY

OFFENSE

Summersville PD	TOTAL	360
ASSAULT OFFENSES		59
Aggravated Assaul	t	7
Intimidation		10
Simple Assault		44
ROBBERY		1
Robbery		1
BURGLARY/BREAKING	8 & ENTERING	17
Burglary/Breaking	& Entering	17
LARCENY/THEFT OFF	ENSES	153
All Other Larceny		61
Purse-snatching		5
Shoplifting		63
Theft From Buildin	g	4
Theft From Coin O	perated Machine or Device	2
Theft From Motor \	/ehicle	18
MOTOR VEHICLE THEFT		10
Motor Vehicle Theft		10
COUNTERFEITING/FOR	RGERY	11
Counterfeiting/Forg	gery	11
DESTRUCTION/DAMAG	SE/VANDALISM OF PROPERTY	42
Destruction/Damag	ge/Vandalism of Property	42
<b>EMBEZZLEMENT</b>		1
Embezzlement		1
FRAUD OFFENSES		17
Credit Card/Autom		1
False Pretenses/Sv	vindle/Confidence Game	14
Impersonation		2
STOLEN PROPERTY O		3
Stolen Property Of		3
DRUG/NARCOTIC OFF		41
Drug/Narcotic Viola		41
WEAPON LAW VIOLAT		3
Waanan Law Viala	tions	

## 2004

### COUNTY

### AGENCY

### OFFENSE CATEGORY

OFFENSE

ummersville SP	TOTAL	125
SEX OFFENSES, FOI	RCIBLE	5
Forcible Fondlin	g	1
Forcible Rape		1
Sexual Assault V	Vith An Object	3
ASSAULT OFFENSES	S	16
Aggravated Assa	ault	3
Intimidation		3
Simple Assault		10
KIDNAPING/ABDUCT	TION	1
Kidnaping/Abdu	ction	1
ROBBERY		1
Robbery		1
BURGLARY/BREAKI	NG & ENTERING	13
Burglary/Breakir	ng & Entering	13
LARCENY/THEFT OF	FENSES	50
All Other Larcen	у	26
Shoplifting		1
Theft From Build	ling	3
Theft From Coin	Operated Machine or Device	1
Theft From Moto	r Vehicle	4
Theft of Motor V	ehicle Parts/Accessories	15
MOTOR VEHICLE TH	EFT	3
Motor Vehicle Th	neft	3
ARSON		1
Arson		1
COUNTERFEITING/F	ORGERY	3
Counterfeiting/F	orgery	3
DESTRUCTION/DAM	AGE/VANDALISM OF PROPERTY	19
Destruction/Dam	nage/Vandalism of Property	19
<b>EMBEZZLEMENT</b>		1
Embezzlement		1
FRAUD OFFENSES		6
Credit Card/Auto	omatic Teller Fraud	2
False Pretenses/	Swindle/Confidence Game	3
Impersonation		

## 

COUNTY	GENCY	E CATEGORY	1		
		OFFENSE	<u>,                                      </u>		
		OFFEROL		# OF OFFEN	NSES
	DRUG	G/NARCOTIC OF Drug/Narcotic Vic			<b>6</b> 6
Ohio	County	TOTAL			522
	Bethlehem PD		TOTAL	19	
	BURG	GLARY/BREAKIN	IG & ENTERING		2
		Burglary/Breaking	g & Entering		2
	LARC	ENY/THEFT OF	FENSES		7
		All Other Larceny			4
		Theft From Buildi	ng		2
		Theft From Motor	Vehicle		1
	DEST	RUCTION/DAMA	GE/VANDALISM OF PROF	PERTY	7
		Destruction/Dama	age/Vandalism of Property		7
	FRAL	JD OFFENSES			2
		Credit Card/Autor	matic Teller Fraud		2
	STOL	EN PROPERTY	OFFENSES		1
		Stolen Property C	Offenses		1

## 2004

### COUNTY

### AGENCY

### OFFENSE CATEGORY

OFFENSE

hio Co SO	TOTAL	262
HOMIC	IDE OFFENSES	1
ı	Nurder and Nonnegligent Manslaughter	1
SEX O	FFENSES, FORCIBLE	1
ı	Forcible Fondling	1
SEX O	FFENSES, NONFORCIBLE	1
•	Statutory Rape	1
	ILT OFFENSES	101
	Aggravated Assault	31
ı	ntimidation	17
•	Simple Assault	55
ROBBI	ERY	1
i	Robbery	1
	ARY/BREAKING & ENTERING	19
	Burglary/Breaking & Entering	19
	NY/THEFT OFFENSES	29
	All Other Larceny	10
	Shoplifting	Ş
7	heft From Building	3
٦	heft From Motor Vehicle	6
7	Theft of Motor Vehicle Parts/Accessorie	es 1
MOTO	R VEHICLE THEFT	4
ı	Notor Vehicle Theft	4
ARSO	-	2
-	Arson	2
	FERFEITING/FORGERY	7
	Counterfeiting/Forgery	7
	UCTION/DAMAGE/VANDALISM OF	
	Destruction/Damage/Vandalism of Prop	
	OFFENSES Credit Card/Automatic Teller Fraud	9
		2
	False Pretenses/Swindle/Confidence Ga	
	mpersonation	1
	N PROPERTY OFFENSES	3
	Stolen Property Offenses	3
	NARCOTIC OFFENSES	18
	Orug/Narcotic Violations	1

## 2004

~	$\overline{}$	П	N	T	V
U	v	u	IN		I

AGENCY

### OFFENSE CATEGORY

	# OF OFFENSES	
WEAPON LAW VIOLATIONS Weapon Law Violations	<b>7</b>	
tf Ohio Valley Drug & Vio Crime TOTAL	19	
DRUG/NARCOTIC OFFENSES	19	
Drug/Narcotic Violations	19	
West Liberty College TOTAL	39	
SEX OFFENSES, FORCIBLE	1	
Forcible Rape	1	
ASSAULT OFFENSES	2	
Aggravated Assault	1	
Simple Assault	1	
<b>BURGLARY/BREAKING &amp; ENTERING</b>	4	
Burglary/Breaking & Entering	4	
LARCENY/THEFT OFFENSES	18	
Pocket-picking	2	
Purse-snatching	2	
Theft From Building	9	
Theft From Motor Vehicle	5	
DESTRUCTION/DAMAGE/VANDALISM OF PROPI	ERTY 12	
Destruction/Damage/Vandalism of Property	12	
DRUG/NARCOTIC OFFENSES	2	
Drug/Narcotic Violations	2	

### 2004

$\boldsymbol{\sim}$	$\hat{}$		NI	$\tau$	•
U	U	u	IN		r

### AGENCY

### OFFENSE CATEGORY

		# OF	OFFENSES
Whe	eeling SP	TOTAL	183
	ASSAULT OFFENSES		34
	Aggravated Assaul	lt	3
	Intimidation		3
	Simple Assault		28
	KIDNAPING/ABDUCTIO	ON	1
	Kidnaping/Abducti	on	1
	ROBBERY		2
	Robbery		2
	BURGLARY/BREAKING	3 & ENTERING	6
	Burglary/Breaking	& Entering	6
	LARCENY/THEFT OFF	ENSES	33
	All Other Larceny		16
	Purse-snatching		1
	Theft From Buildin	g	3
	Theft From Motor \	/ehicle	4
	Theft of Motor Veh	icle Parts/Accessories	9
	MOTOR VEHICLE THE	FT	8
	Motor Vehicle Thef	ft	8
	COUNTERFEITING/FOI	RGERY	2
	Counterfeiting/For	gery	2
	DESTRUCTION/DAMAG	GE/VANDALISM OF PROPERTY	27
	Destruction/Damag	ge/Vandalism of Property	27
	FRAUD OFFENSES		7
	Credit Card/Autom	atic Teller Fraud	1
	False Pretenses/Sv	windle/Confidence Game	5
	Impersonation		1
	DRUG/NARCOTIC OFF	ENSES	60
	Drug Equipment Vi	iolations	2
	Drug/Narcotic Viola	ations	58
	<b>WEAPON LAW VIOLAT</b>	TIONS	3
	Weapon Law Viola	tions	3
Pendleton	County TOTAL		153
DNF	R - 2 - Pendleton	TOTAL	2
	FRAUD OFFENSES		2
	False Pretenses/Sv	windle/Confidence Game	2

## 2004

$\sim$		м.	T\	,
		N	ΙY	
-	v			

### AGENCY

### OFFENSE CATEGORY

OFFENSE

ranklin SP	TOTAL	148
HOMICIDE OF	FENSES	1
Murder a	nd Nonnegligent Manslaughter	1
SEX OFFENSE	ES, FORCIBLE	1
Forcible	Rape	1
SEX OFFENSE	ES, NONFORCIBLE	1
Statutory	Rape	1
ASSAULT OFF	FENSES	33
Aggravat	ed Assault	1
Intimidati	ion	8
Simple A	ssault	24
BURGLARY/B	REAKING & ENTERING	17
Burglary/	Breaking & Entering	17
LARCENY/THE	EFT OFFENSES	41
All Other	Larceny	24
Theft Fro	m Building	7
Theft Fro	m Coin Operated Machine or Device	2
Theft Fro	m Motor Vehicle	1
Theft of M	Motor Vehicle Parts/Accessories	7
MOTOR VEHIC	CLE THEFT	7
Motor Ve	hicle Theft	7
COUNTERFEIT	TING/FORGERY	3
Counterf	eiting/Forgery	3
DESTRUCTION	N/DAMAGE/VANDALISM OF PROPERTY	29
Destructi	on/Damage/Vandalism of Property	29
FRAUD OFFEN	NSES	4
Credit Ca	rd/Automatic Teller Fraud	1
False Pre	etenses/Swindle/Confidence Game	2
Welfare F	Fraud	1
STOLEN PRO	PERTY OFFENSES	1
Stolen Pr	operty Offenses	1
DRUG/NARCO	TIC OFFENSES	7
Drug/Nar	cotic Violations	7
PORNOGRAPI	HY/OBSCENE MATERIAL	1
Pornogra	phy/Obscene Material	1
<b>WEAPON LAW</b>	/ VIOLATIONS	2
Weapon	Law Violations	2

## 

COUNTY	
AGENCY	
OFFENSE CATEGORY	
OFFENSE	
	# OF OFFENSES
Pendleton Co SO TOTAL	3
ASSAULT OFFENSES	1
Aggravated Assault	1
FRAUD OFFENSES	1
False Pretenses/Swindle/Confidence Game	1
WEAPON LAW VIOLATIONS	1
Weapon Law Violations	1
Pleasants County TOTAL	93
Pleasants Co SO TOTAL	25
ASSAULT OFFENSES	17
Aggravated Assault	2
Intimidation	3
Simple Assault	12
<b>BURGLARY/BREAKING &amp; ENTERING</b>	5
Burglary/Breaking & Entering	5
LARCENY/THEFT OFFENSES	1
Theft From Building	1
DESTRUCTION/DAMAGE/VANDALISM OF PROPE	RTY 2
Destruction/Damage/Vandalism of Property	2

## 2004

~	$\overline{}$	П	N	T	V
U	v	u	IN		I

AGENCY

### OFFENSE CATEGORY

OFFENSE

St Marys PD	TOTAL	30
ASSAULT OFFEN	SES	9
Aggravated A	Assault	4
Intimidation		3
Simple Assau	ult	2
ROBBERY		1
Robbery		1
BURGLARY/BREA	AKING & ENTERING	2
Burglary/Bre	aking & Entering	2
LARCENY/THEFT	OFFENSES	3
All Other Lar	ceny	1
Theft From M	lotor Vehicle	2
COUNTERFEITING	G/FORGERY	1
Counterfeitin	g/Forgery	1
FRAUD OFFENSE	S	1
Impersonation	on	1
STOLEN PROPER	TY OFFENSES	1
Stolen Prope	rty Offenses	1
DRUG/NARCOTIC	OFFENSES	12
Drug/Narcoti	c Violations	12

## 2004

$\overline{}$	$\overline{}$	П	N	_	v
U	U	u	IN		T

AGENCY

### OFFENSE CATEGORY

OFFENSE	
	# OF OFFENSES
St Marys SP TO	ΓAL 38
SEX OFFENSES, FORCIBLE	3
Forcible Fondling	2
Sexual Assault With An Object	1
ASSAULT OFFENSES	7
Aggravated Assault	1
Intimidation	1
Simple Assault	5
BURGLARY/BREAKING & ENTERI	NG 2
Burglary/Breaking & Entering	2
LARCENY/THEFT OFFENSES	12
All Other Larceny	3
Purse-snatching	1
Shoplifting	1
Theft From Building	5
Theft From Coin Operated Mach	nine or Device 1
Theft of Motor Vehicle Parts/Acc	cessories 1
ARSON	1
Arson	1
DESTRUCTION/DAMAGE/VANDAL	ISM OF PROPERTY 7
Destruction/Damage/Vandalism	of Property 7
DRUG/NARCOTIC OFFENSES	5
Drug/Narcotic Violations	5
PORNOGRAPHY/OBSCENE MATE	RIAL 1
Pornography/Obscene Material	1
Pocahontas County TOTAL	439
DNR - 3 - Pocahontas TO	<u>ΓΑL</u> 1
ASSAULT OFFENSES	1
Intimidation	1

## 2004

~	$\overline{}$	П	N	T	V
U	v	u	IN		I

### AGENCY

### OFFENSE CATEGORY

OFFENSE

Marlinton PD	TOTAL	55
ASSAULT OFFEN	SES	16
Aggravated A	Assault	1
Intimidation		2
Simple Assau	ult	13
BURGLARY/BREA	AKING & ENTERING	6
Burglary/Bre	aking & Entering	6
LARCENY/THEFT	OFFENSES	7
Theft From B	uilding	5
Theft From M	lotor Vehicle	2
MOTOR VEHICLE	THEFT	1
Motor Vehicle	e Theft	1
COUNTERFEITING	G/FORGERY	4
Counterfeitin	g/Forgery	4
DESTRUCTION/DA	AMAGE/VANDALISM OF PROPERTY	17
Destruction/D	Damage/Vandalism of Property	17
DRUG/NARCOTIC	OFFENSES	4
Drug Equipm	ent Violations	1
Drug/Narcotic	c Violations	3

## 2004

~	AL LA	ITV
w	JUJN	1 I T

### AGENCY

### OFFENSE CATEGORY

OFFENSE

arlinton SP	TOTAL	233
HOMICIDE OFFEN	ISES	1
Murder and N	lonnegligent Manslaughter	1
SEX OFFENSES,	FORCIBLE	1
Forcible Sod	omy	1
SEX OFFENSES,	NONFORCIBLE	2
Statutory Ra	oe e	2
ASSAULT OFFEN	SES	55
Aggravated A	Assault	13
Intimidation		8
Simple Assa	ult	34
BURGLARY/BREA	AKING & ENTERING	22
Burglary/Bre	aking & Entering	22
LARCENY/THEFT	OFFENSES	35
All Other Lar	ceny	26
Shoplifting		2
Theft From B	uilding	1
Theft From C	oin Operated Machine or Device	1
Theft From N	lotor Vehicle	
MOTOR VEHICLE	THEFT	6
Motor Vehicle	e Theft	ē
ARSON		1
Arson		1
COUNTERFEITING	G/FORGERY	5
Counterfeitin	g/Forgery	Ę
DESTRUCTION/D	AMAGE/VANDALISM OF PROPERTY	53
Destruction/I	Damage/Vandalism of Property	53
<b>EMBEZZLEMENT</b>		1
Embezzleme	nt	1
FRAUD OFFENSE	S	9
Credit Card/A	Automatic Teller Fraud	2
False Pretens	ses/Swindle/Confidence Game	7
DRUG/NARCOTIC	OFFENSES	39
Drug/Narcoti	c Violations	39
<b>WEAPON LAW VI</b>	OLATIONS	3
Weapon Law	Violations	•

## 2004

### AGENCY

### OFFENSE CATEGORY

	# OF OFFENSES
Pocahontas Co SO TOTAL	150
SEX OFFENSES, FORCIBLE	1
Forcible Sodomy	1
ASSAULT OFFENSES	37
Aggravated Assault	5
Intimidation	6
Simple Assault	27
<b>BURGLARY/BREAKING &amp; ENTERING</b>	26
Burglary/Breaking & Entering	26
LARCENY/THEFT OFFENSES	19
All Other Larceny	4
Shoplifting	1
Theft From Building	8
Theft From Motor Vehicle	5
Theft of Motor Vehicle Parts/Accessories	1
MOTOR VEHICLE THEFT	1
Motor Vehicle Theft	1
ARSON	1
Arson	1
COUNTERFEITING/FORGERY	3
Counterfeiting/Forgery	3
DESTRUCTION/DAMAGE/VANDALISM OF PR	ROPERTY 33
Destruction/Damage/Vandalism of Property	33
FRAUD OFFENSES	4
Credit Card/Automatic Teller Fraud	1
False Pretenses/Swindle/Confidence Game	3
DRUG/NARCOTIC OFFENSES	21
Drug Equipment Violations	2
Drug/Narcotic Violations	20
WEAPON LAW VIOLATIONS	2
Weapon Law Violations	2
Preston County TOTAL	645
DNR - 1 - Preston TOTAL	7
WEAPON LAW VIOLATIONS	7
Weapon Law Violations	7

## 2004

COUN	T	Y	
	_	_	

### AGENCY

### OFFENSE CATEGORY

	#	OF OFFENSE	ES
FIRE MARSHAL - PRESTON	TOTAL	2	
ARSON			2
Arson			2
Kingwood PD	TOTAL	12	
ASSAULT OFFENSES			4
Aggravated Assault			4
<b>BURGLARY/BREAKING &amp;</b>	ENTERING		2
Burglary/Breaking & E	ntering		2
LARCENY/THEFT OFFENS	SES		2
All Other Larceny			1
Theft From Motor Vehi	cle		1
COUNTERFEITING/FORGE	RY		2
Counterfeiting/Forgery			2
DESTRUCTION/DAMAGE/\	ANDALISM OF PROPER	TY	1
Destruction/Damage/V	andalism of Property		1
FRAUD OFFENSES			1
False Pretenses/Swind	le/Confidence Game		1

## 2004

~	AL LA	ITV
w	JUJN	1 I T

### AGENCY

### OFFENSE CATEGORY

OFFENSE

ingwood SP	TOTAL	299
SEX OFFENSES, FOI	RCIBLE	20
Forcible Fondlin	g	18
Forcible Rape		1
Forcible Sodomy	y	1
ASSAULT OFFENSE	S	49
Aggravated Assa	ault	9
Intimidation		5
Simple Assault		35
BURGLARY/BREAKI	NG & ENTERING	48
Burglary/Breakir	ng & Entering	48
LARCENY/THEFT OF	FENSES	68
All Other Larcen	у	53
Pocket-picking		1
Shoplifting		2
Theft From Build	ling	1
Theft From Coin	Operated Machine or Device	2
Theft From Moto	or Vehicle	6
Theft of Motor V	ehicle Parts/Accessories	3
MOTOR VEHICLE TH	IEFT	14
Motor Vehicle Th	neft	14
ARSON		1
Arson		1
COUNTERFEITING/F	ORGERY	18
Counterfeiting/F	orgery	18
DESTRUCTION/DAM	AGE/VANDALISM OF PROPERTY	56
Destruction/Dam	nage/Vandalism of Property	56
<b>EMBEZZLEMENT</b>		2
Embezzlement		2
FRAUD OFFENSES		12
Credit Card/Auto	omatic Teller Fraud	1
False Pretenses	/Swindle/Confidence Game	11
STOLEN PROPERTY		1
Stolen Property	Offenses	1
DRUG/NARCOTIC OF		9
Drug/Narcotic Vi	olations	۵

## 

AGENCY OFFENSE CATEGORY		
OFFENSE	<del>-</del>	
		# OF OFFENSES
WEAPON LAW VIOL	ATIONS	1
Weapon Law Vi	olations	1
Masontown PD	TOTAL	1
ASSAULT OFFENSE	S	<u></u> 1
Simple Assault		1

## 2004

~	AL LA	ITV
w	JUJN	1 I T

### AGENCY

### OFFENSE CATEGORY

OFFENSE

Preston Co SO	TOTAL	259
SEX OFFENSES, N	IONFORCIBLE	1
Incest		1
Statutory Rap	e	1
ASSAULT OFFENS	SES	62
Aggravated A	ssault	9
Intimidation		7
Simple Assau	lt	46
ROBBERY		1
Robbery		1
BURGLARY/BREA	KING & ENTERING	46
Burglary/Brea	iking & Entering	46
LARCENY/THEFT	OFFENSES	56
All Other Lard	eny	24
Pocket-pickin	g	1
Theft From Bu	uilding	10
Theft From Co	oin Operated Machine or Device	1
Theft From Me	otor Vehicle	13
Theft of Motor	r Vehicle Parts/Accessories	7
MOTOR VEHICLE	THEFT	10
Motor Vehicle	Theft	10
ARSON		1
Arson		1
COUNTERFEITING	S/FORGERY	8
Counterfeiting	g/Forgery	8
DESTRUCTION/DA	AMAGE/VANDALISM OF PROPERTY	42
Destruction/D	amage/Vandalism of Property	42
<b>EMBEZZLEMENT</b>		3
Embezzlemen	nt	3
FRAUD OFFENSES	S	14
False Pretens	es/Swindle/Confidence Game	14
DRUG/NARCOTIC	OFFENSES	10
Drug/Narcotic	: Violations	10
WEAPON LAW VIO	DLATIONS	4
Weapon Law	Violations	1

## 2004

COUN	ΤY	
	AG	ENC'

#### OFFENSE CATEGORY

	#	OF OFFENSES
Reedsville PD	TOTAL	1
LARCENY/THEFT OF	FENSES	1
Theft From Moto	r Vehicle	1
Rowlesburg PD	TOTAL	17
ASSAULT OFFENSES	<u> </u>	1
Simple Assault		1
BURGLARY/BREAKII	NG & ENTERING	1
Burglary/Breakin	g & Entering	1
LARCENY/THEFT OF	FENSES	4
Theft From Build	ing	1
Theft From Coin	Operated Machine or Device	1
Theft From Moto	r Vehicle	2
COUNTERFEITING/F	ORGERY	1
Counterfeiting/Fo	orgery	1
DESTRUCTION/DAM	AGE/VANDALISM OF PROPER	TY 2
Destruction/Dam	age/Vandalism of Property	2
DRUG/NARCOTIC OF	FENSES	8
Drug/Narcotic Vi	olations	8

## 2004

~	AL LA	ITV
w	JUJN	1 I T

AGENCY

### OFFENSE CATEGORY

011 2102		# OF OFFENSES	
Terra Alta PD	TOTAL	47	
SEX OFFENSES, FORCIBI	.E	1	
Forcible Fondling		1	
ASSAULT OFFENSES		11	
Aggravated Assault		1	
Simple Assault		10	
ROBBERY		1	
Robbery		1	
BURGLARY/BREAKING &	ENTERING	5	
Burglary/Breaking & E	ntering	5	
LARCENY/THEFT OFFENS	SES	13	
All Other Larceny		6	
Purse-snatching		1	
Shoplifting		2	
Theft From Coin Opera	ted Machine or Device	2	
Theft From Motor Vehi	cle	2	
MOTOR VEHICLE THEFT		1	
Motor Vehicle Theft		1	
COUNTERFEITING/FORGE	ERY	2	
Counterfeiting/Forgery	•	2	
DESTRUCTION/DAMAGE/	ANDALISM OF PROPE	ERTY 10	
Destruction/Damage/V	andalism of Property	10	
DRUG/NARCOTIC OFFENS	SES	2	
Drug Equipment Violat	ions	1	
Drug/Narcotic Violation	ns	1	
WEAPON LAW VIOLATION	IS	1	
Weapon Law Violation	s	1	
Putnam County TOTAL		2884	
DNR - 5 - Putnam	TOTAL	1	
WEAPON LAW VIOLATION	IS	1	
Weapon Law Violation	s	1	
FIRE MARSHAL - PUTNAM	TOTAL	3	
ARSON	_	3	
Arson		3	

## 2004

~	$\overline{}$	П	N	T	V
U	v	u	IN		I

### AGENCY

### OFFENSE CATEGORY

OFFENSE

Hurricane PD	TOTAL	326
SEX OFFENSES, FO	DRCIBLE	1
Forcible Fondli	ing	1
ASSAULT OFFENSI	ES	71
Aggravated As	sault	ç
Intimidation		29
Simple Assault		33
BURGLARY/BREAK	KING & ENTERING	4
Burglary/Break	ing & Entering	4
LARCENY/THEFT O	FFENSES	139
All Other Larce	ny	32
Purse-snatchin	g	1
Shoplifting		7
Theft From Bui	lding	42
Theft From Coi	n Operated Machine or Device	6
Theft From Mo	tor Vehicle	47
Theft of Motor	Vehicle Parts/Accessories	4
MOTOR VEHICLE T	HEFT	14
Motor Vehicle	Γheft	14
ARSON		1
Arson		1
COUNTERFEITING/	FORGERY	3
Counterfeiting/	Forgery	3
DESTRUCTION/DAI	MAGE/VANDALISM OF PROPERTY	83
Destruction/Da	mage/Vandalism of Property	83
<b>EMBEZZLEMENT</b>		1
Embezzlement		1
FRAUD OFFENSES		4
False Pretense	s/Swindle/Confidence Game	2
Impersonation		2
DRUG/NARCOTIC (		3
Drug/Narcotic \		3
WEAPON LAW VIOI		2
Waanan Law V	iolatione	

## 2004

COUN	ΤY	
	AG	ENCY

### OFFENSE CATEGORY

OFFENSE

Poca PD	TOTAL	15
ASSAULT OFFENSE	S	2
Aggravated Ass	ault	1
Simple Assault		1
BURGLARY/BREAKI	NG & ENTERING	1
Burglary/Breaki	ng & Entering	1
LARCENY/THEFT OF	FFENSES	7
All Other Larcen	у	5
Shoplifting		1
Theft From Moto	or Vehicle	1
DESTRUCTION/DAM	AGE/VANDALISM OF PROPERTY	5
Destruction/Dan	nage/Vandalism of Property	5

## 2004

~	AL LA	ITV
w	JUJN	1 I T

### AGENCY

### OFFENSE CATEGORY

OFFENSE

Putnam Co SO	TOTAL	1,999
HOMICIDE OFFENSI	ES	1
Murder and Nor	nnegligent Manslaughter	1
SEX OFFENSES, FO	RCIBLE	14
Forcible Fondlin	ng	2
Forcible Rape		6
Sexual Assault	With An Object	6
SEX OFFENSES, NO	NFORCIBLE	4
Incest		1
Statutory Rape		3
ASSAULT OFFENSE	:S	676
Aggravated Ass	ault	28
Intimidation		119
Simple Assault		529
KIDNAPING/ABDUC	TION	1
Kidnaping/Abdu	uction	1
ROBBERY		3
Robbery		3
BURGLARY/BREAK	ING & ENTERING	222
Burglary/Breaki	ng & Entering	222
LARCENY/THEFT O	FFENSES	588
All Other Larcer	пу	465
Pocket-picking		1
Shoplifting		22
Theft From Buil	ding	5
Theft From Coir	n Operated Machine or Device	1
Theft From Moto	or Vehicle	84
Theft of Motor V	/ehicle Parts/Accessories	11
MOTOR VEHICLE TH	HEFT	80
Motor Vehicle T		80
ARSON		12
Arson		12
COUNTERFEITING/F	FORGERY	54
Counterfeiting/F	Forgery	54
DESTRUCTION/DAN	IAGE/VANDALISM OF PROPERTY	261
Destruction/Dar	mage/Vandalism of Property	261

### 2004

~	AL LA	ITV
w	JUJN	1 I T

AGENCY

#### OFFENSE CATEGORY

OFFENSE

#### # OF OFFENSES **EMBEZZLEMENT** 13 **Embezzlement** 13 **EXTORTION/BLACKMAIL** 1 Extortion/Blackmail 1 **FRAUD OFFENSES** 29 **Credit Card/Automatic Teller Fraud** 6 False Pretenses/Swindle/Confidence Game 13 Impersonation 10 **STOLEN PROPERTY OFFENSES** 2 **Stolen Property Offenses** 2 **DRUG/NARCOTIC OFFENSES** 30 **Drug Equipment Violations** 1 **Drug/Narcotic Violations** 29 PORNOGRAPHY/OBSCENE MATERIAL 1 Pornography/Obscene Material 1 **WEAPON LAW VIOLATIONS** 6 **Weapon Law Violations**

### 2004

### COUNTY

#### AGENCY

### OFFENSE CATEGORY

OFFENSE

eays Valley SP	TOTAL	205
SEX OFFENSES, FO	DRCIBLE	2
Forcible Fondli	ing	1
Sexual Assault	With An Object	1
SEX OFFENSES, NO	ONFORCIBLE	1
Statutory Rape		1
ASSAULT OFFENSI	ES	52
Aggravated As	sault	2
Intimidation		16
Simple Assault	:	34
ROBBERY		1
Robbery		1
BURGLARY/BREAK	(ING & ENTERING	9
Burglary/Break	ing & Entering	9
LARCENY/THEFT O	FFENSES	69
All Other Larce	ny	37
Shoplifting		9
Theft From Bui	lding	1
Theft From Mo	tor Vehicle	12
Theft of Motor	Vehicle Parts/Accessories	12
MOTOR VEHICLE T	HEFT	6
Motor Vehicle	Γheft	6
COUNTERFEITING/	FORGERY	10
Counterfeiting/	Forgery	10
DESTRUCTION/DAI	MAGE/VANDALISM OF PROPERTY	21
Destruction/Da	mage/Vandalism of Property	21
<b>EMBEZZLEMENT</b>		7
Embezzlement		7
FRAUD OFFENSES		12
Credit Card/Au	tomatic Teller Fraud	1
False Pretense	s/Swindle/Confidence Game	10
Impersonation		1
DRUG/NARCOTIC C	OFFENSES	13
Drug/Narcotic \	Violations	13

## 2004

00	<u> </u>	NIT.	ΓV
CU	טי	I	IT

AGENCY

### OFFENSE CATEGORY

OFFENSE

Winfield PD	TOTAL	36
ASSAULT OFFENSE	S	12
Aggravated Ass	sault	1
Intimidation		6
Simple Assault		5
BURGLARY/BREAK	ING & ENTERING	1
Burglary/Break	ing & Entering	1
LARCENY/THEFT O	FFENSES	20
All Other Larce	ny	13
Shoplifting		1
Theft From Bui	lding	1
Theft From Mot	or Vehicle	5
DESTRUCTION/DAM	MAGE/VANDALISM OF PROPERTY	3
Destruction/Da	mage/Vandalism of Property	3

### 2004

~	AL LA	ITV
w	JUJN	1 I T

### AGENCY

### OFFENSE CATEGORY

OFFENSE

Vinfield SP		TOTAL	299
SEX OFF	ENSES, FORCIBLE		5
For	cible Fondling		2
For	cible Rape		1
Sex	tual Assault With An Ob	ject	2
SEX OFF	ENSES, NONFORCIB	LE	1
Sta	tutory Rape		1
ASSAUL1	OFFENSES		79
Agg	gravated Assault		10
Inti	midation		22
Sim	ple Assault		47
KIDNAPIN	NG/ABDUCTION		1
Kid	naping/Abduction		1
ROBBER	Υ		3
Rob	obery		3
	RY/BREAKING & ENT		12
Bur	glary/Breaking & Enteri	ing	12
_	Y/THEFT OFFENSES		87
All	Other Larceny		52
Pur	se-snatching		1
Sho	pplifting		3
The	ft From Building		4
The	eft From Motor Vehicle		6
The	eft of Motor Vehicle Part	s/Accessories	21
MOTOR V	EHICLE THEFT		14
Mot	tor Vehicle Theft		14
ARSON			1
Ars	on		1
COUNTE	RFEITING/FORGERY		8
Cou	unterfeiting/Forgery		8
		DALISM OF PROPERTY	40
Des	struction/Damage/Vanda	alism of Property	40
EMBEZZI			5
	bezzlement		5
	FFENSES		25
	dit Card/Automatic Tell		1
Fals	se Pretenses/Swindle/C	onfidence Game	23

## 2004

COUNTY			
AGEI	NCY		
	OFFENSE CATEGORY	1	
	OFFENSE	<u>-</u>	
	OFFENSE		
			# OF OFFENSES
	Impersonation		2
	STOLEN PROPERTY	OFFENSES	2
	Stolen Property C	Offenses	2
	DRUG/NARCOTIC OF	FENSES	13
	Drug Equipment \	Violations	2
	Drug/Narcotic Vic	olations	11
	<b>WEAPON LAW VIOLA</b>	TIONS	2
	Weapon Law Viol	ations	2
RALEIGH	County TOTAL		7619
ВС	I - Beckley	TOTAL	50
	EXTORTION/BLACKM	IAIL	1
	Extortion/Blackm	ail	1
	DRUG/NARCOTIC OF	FENSES	48
	Drug/Narcotic Vic	olations	48

**WEAPON LAW VIOLATIONS** 

**Weapon Law Violations** 

1

## 2004

~	AL LA	ITV
w	JUJN	1 I T

### AGENCY

### OFFENSE CATEGORY

OFFENSE

eckley PD	TOTAL	3,405
HOMICIDE OFFE	ENSES	1
Murder and	Nonnegligent Manslaughter	1
SEX OFFENSES	, FORCIBLE	18
Forcible Fo	ndling	3
Forcible Ra	pe	13
Sexual Ass	ault With An Object	2
SEX OFFENSES	, NONFORCIBLE	5
Statutory R	аре	5
ASSAULT OFFE	NSES	529
Aggravated	Assault	85
Intimidation	า	62
Simple Ass	ault	394
KIDNAPING/ABE	DUCTION	4
Kidnaping/	Abduction	4
ROBBERY		13
Robbery		13
BURGLARY/BRE	EAKING & ENTERING	135
Burglary/Br	eaking & Entering	135
LARCENY/THEF	T OFFENSES	1,520
All Other La	arceny	849
Pocket-pick	king	1
Shoplifting		388
Theft From	Building	45
Theft From	Coin Operated Machine or Device	8
Theft From	Motor Vehicle	182
Theft of Mo	tor Vehicle Parts/Accessories	52
MOTOR VEHICL	E THEFT	57
Motor Vehic	cle Theft	57
ARSON		7
Arson		7
COUNTERFEITIN	NG/FORGERY	129
Counterfeit	ing/Forgery	129
DESTRUCTION/I	DAMAGE/VANDALISM OF PROPERTY	548
Destruction	n/Damage/Vandalism of Property	548
<b>EMBEZZLEMEN</b>	Т	13
Embezzlem	ent	13

### 2004

$\overline{}$	$\overline{}$	П	N	_	v
U	U	u	IN		T

AGENCY

#### OFFENSE CATEGORY

OFFENSE

#### # OF OFFENSES **FRAUD OFFENSES** 177 **Credit Card/Automatic Teller Fraud** 26 False Pretenses/Swindle/Confidence Game 148 Impersonation 11 **Welfare Fraud** 2 **STOLEN PROPERTY OFFENSES** 14 **Stolen Property Offenses** 14 **DRUG/NARCOTIC OFFENSES** 179 **Drug Equipment Violations** 3 **Drug/Narcotic Violations** 179 **PROSTITUTION OFFENSES** 2 Prostitution 2 **WEAPON LAW VIOLATIONS** 24 **Weapon Law Violations** 24

## 2004

~	AL LA	ITV
w	JUJN	1 I T

### AGENCY

### OFFENSE CATEGORY

OFFENSE

eckley SP	TOTAL	750
SEX	OFFENSES, FORCIBLE	7
	Forcible Fondling	1
	Forcible Rape	4
	Forcible Sodomy	1
	Sexual Assault With An Object	1
SEX	OFFENSES, NONFORCIBLE	3
	Statutory Rape	3
ASSA	AULT OFFENSES	118
	Aggravated Assault	14
	Intimidation	38
	Simple Assault	67
KIDN	IAPING/ABDUCTION	2
	Kidnaping/Abduction	2
ROB	BERY	1
	Robbery	1
BUR	GLARY/BREAKING & ENTERING	48
	Burglary/Breaking & Entering	48
LAR	CENY/THEFT OFFENSES	236
	All Other Larceny	73
	Shoplifting	13
	Theft From Building	15
	Theft From Motor Vehicle	28
	Theft of Motor Vehicle Parts/Accessories	111
MOT	OR VEHICLE THEFT	49
	Motor Vehicle Theft	49
ARSO	ON	1
	Arson	1
COU	NTERFEITING/FORGERY	35
	Counterfeiting/Forgery	35
DEST	TRUCTION/DAMAGE/VANDALISM OF PROPERTY	′ 114
	Destruction/Damage/Vandalism of Property	114
EMB	EZZLEMENT	4
	Embezzlement	4
FRAU	JD OFFENSES	38
	Credit Card/Automatic Teller Fraud	6
	False Pretenses/Swindle/Confidence Game	32

## 2004

$\sim$		TV
		1 T
-	011	

### AGENCY

### OFFENSE CATEGORY

	# OF OFFENSES	
Wire Fraud	1	
STOLEN PROPERTY OFFENSES	6	
Stolen Property Offenses	6	
DRUG/NARCOTIC OFFENSES	63	
Drug Equipment Violations	9	
Drug/Narcotic Violations	62	
PORNOGRAPHY/OBSCENE MATERIAL	1	
Pornography/Obscene Material	1	
WEAPON LAW VIOLATIONS	10	
Weapon Law Violations	10	
DNR - 4 - Raleigh TOTAL	4	
WEAPON LAW VIOLATIONS	4	
Weapon Law Violations	4	
FIRE MARSHAL - Raleigh TOTAL	12	
ARSON	12	
Arson	12	
Mabscott PD TOTAL	32	
ASSAULT OFFENSES	9	
Aggravated Assault	1	
Intimidation	1	
Simple Assault	7	
LARCENY/THEFT OFFENSES	2	
Theft From Building	1	
Theft From Motor Vehicle	1	
MOTOR VEHICLE THEFT	2	
Motor Vehicle Theft	2	
ARSON	1	
Arson	1	
DESTRUCTION/DAMAGE/VANDALISM OF PROP	ERTY 4	
Destruction/Damage/Vandalism of Property	4	
DRUG/NARCOTIC OFFENSES	11	
Drug Equipment Violations	3	
Drug/Narcotic Violations	11	

## 2004

$\sim$		TV
w	UN	I T

### AGENCY

### OFFENSE CATEGORY

OFFENSE

Raleigh Co SO	TOTAL	3,264
HOMICIDE OFFENSE	s —	1
Murder and Nonn	egligent Manslaughter	1
SEX OFFENSES, FORCIBLE		11
Forcible Fondling	1	5
Forcible Rape		6
SEX OFFENSES, NONFORCIBLE		7
Statutory Rape		7
ASSAULT OFFENSES	<b>5</b>	1,029
Aggravated Assa	ult	87
Intimidation		436
Simple Assault		520
KIDNAPING/ABDUCT	ION	7
Kidnaping/Abdud	tion	7
ROBBERY		12
Robbery		12
BURGLARY/BREAKIN	IG & ENTERING	270
Burglary/Breakin	g & Entering	270
LARCENY/THEFT OF		1,018
All Other Larceny	•	749
Pocket-picking		1
Purse-snatching		4
Shoplifting		106
Theft From Build	ing	47
Theft From Coin	Operated Machine or Device	6
Theft From Motor	· Vehicle	78
Theft of Motor Ve	hicle Parts/Accessories	30
MOTOR VEHICLE TH	EFT	119
Motor Vehicle Th	eft	119
ARSON		20
Arson		20
COUNTERFEITING/FO	DRGERY	76
Counterfeiting/Fo	orgery	76
DESTRUCTION/DAMA	AGE/VANDALISM OF PROPERTY	509
Destruction/Dama	age/Vandalism of Property	509
<b>EMBEZZLEMENT</b>		7
Embezzlement		7

## 2004

$\sim$	$\sim$			~
	m	ш		v
v	•	_	<b>4</b> I	

### AGENCY

### OFFENSE CATEGORY

OFFENSE

	# OF OFFENSES
FRAUD OFFENSES	71
Credit Card/Automatic Teller Fraud	15
False Pretenses/Swindle/Confidence Game	51
Impersonation	5
STOLEN PROPERTY OFFENSES	12
Stolen Property Offenses	12
DRUG/NARCOTIC OFFENSES	36
Drug Equipment Violations	1
Drug/Narcotic Violations	36
WEAPON LAW VIOLATIONS	41
Weapon Law Violations	41
Sophia PD TOTAL	9
ASSAULT OFFENSES	4
Intimidation	1
Simple Assault	3
ROBBERY	1
Robbery	1
<b>BURGLARY/BREAKING &amp; ENTERING</b>	1
Burglary/Breaking & Entering	1
LARCENY/THEFT OFFENSES	1
Theft From Motor Vehicle	1
DESTRUCTION/DAMAGE/VANDALISM OF PROPE	RTY 2
Destruction/Damage/Vandalism of Property	2
tf Tri-Lateral Drug Network Team TOTAL	62
DRUG/NARCOTIC OFFENSES	62
Drug/Narcotic Violations	62

### 2004

1

1

1501

COUNTY	
AGENCY	
OFFENSE CATEGORY	
OFFENSE	
# OF	OFFENSES
Turnpike - Raleigh TOTAL	31
ASSAULT OFFENSES	1
Intimidation	1
ROBBERY	1
Robbery	1
COUNTERFEITING/FORGERY	4
Counterfeiting/Forgery	4
DESTRUCTION/DAMAGE/VANDALISM OF PROPERTY	3
Destruction/Damage/Vandalism of Property	3
STOLEN PROPERTY OFFENSES	5
Stolen Property Offenses	5
DRUG/NARCOTIC OFFENSES	16
Drug/Narcotic Violations	16

DNR - 3 - Randolph	TOTAL	2
WEAPON LAW VIOLATIONS		2
Weapon Law Violations		2

**WEAPON LAW VIOLATIONS** 

**County TOTAL** 

Randolph

**Weapon Law Violations** 

## 2004

~	AL LA	ITV
w	JUJN	1 I T

### AGENCY

#### OFFENSE CATEGORY

OFFENSE

Elkins PD	TOTAL	749
SEX O	FFENSES, FORCIBLE	12
	Forcible Fondling	5
	Forcible Rape	6
	Sexual Assault With An Object	1
ASSAU	JLT OFFENSES	153
	Aggravated Assault	33
	Intimidation	13
	Simple Assault	107
KIDNA	PING/ABDUCTION	1
	Kidnaping/Abduction	1
ROBB	ERY	6
	Robbery	6
BURG	LARY/BREAKING & ENTERING	48
	Burglary/Breaking & Entering	48
_	ENY/THEFT OFFENSES	202
	All Other Larceny	35
	Purse-snatching	2
	Shoplifting	37
	Theft From Building	48
,	Theft From Coin Operated Machine or Device	2
	Theft From Motor Vehicle	57
	Theft of Motor Vehicle Parts/Accessories	35
мото	R VEHICLE THEFT	9
	Motor Vehicle Theft	9
ARSO	N	8
	Arson	8
COUN	TERFEITING/FORGERY	15
	Counterfeiting/Forgery	15
DEST	RUCTION/DAMAGE/VANDALISM OF PROPERTY	<b>20</b> 3
	Destruction/Damage/Vandalism of Property	203
	OOFFENSES	18
	Credit Card/Automatic Teller Fraud	2
	False Pretenses/Swindle/Confidence Game	15
	Impersonation	1
STOLE	IN DDODEDTY OFFENSES	2

# 

COUNTY	
AG	BENCY
	OFFENSE CATEGORY
	OFFENSE

	# OF OFFENSES	
Stolen Property Offenses	2	•
DRUG/NARCOTIC OFFENSES	50	
<b>Drug Equipment Violations</b>	2	
<b>Drug/Narcotic Violations</b>	49	
WEAPON LAW VIOLATIONS	7	
Weapon Law Violations	7	

## 2004

~	AL LA	ITV
w	JUJN	1 I T

### AGENCY

#### OFFENSE CATEGORY

OFFENSE

Elkins SP	TOTAL	701
SEX	OFFENSES, FORCIBLE	9
	Forcible Fondling	7
	Forcible Rape	1
	Sexual Assault With An Object	1
SEX	OFFENSES, NONFORCIBLE	1
	Statutory Rape	1
ASS	AULT OFFENSES	133
	Aggravated Assault	16
	Intimidation	33
	Simple Assault	85
ROB	BERY	1
	Robbery	1
BUR	GLARY/BREAKING & ENTERING	81
	Burglary/Breaking & Entering	81
LAR	CENY/THEFT OFFENSES	209
	All Other Larceny	159
	Shoplifting	34
	Theft From Building	4
	Theft From Motor Vehicle	13
	Theft of Motor Vehicle Parts/Accessories	1
МОТ	OR VEHICLE THEFT	11
	Motor Vehicle Theft	11
ARS	ON	3
	Arson	3
cou	NTERFEITING/FORGERY	35
	Counterfeiting/Forgery	35
DES	TRUCTION/DAMAGE/VANDALISM OF PROPERT	ΓY 127
	Destruction/Damage/Vandalism of Property	127
EMB	EZZLEMENT	12
	Embezzlement	12
FRA	UD OFFENSES	25
	Credit Card/Automatic Teller Fraud	2
	False Pretenses/Swindle/Confidence Game	22
	Impersonation	1
STO	LEN PROPERTY OFFENSES	2
	Stolen Property Offenses	2

# 2004

~	AL LA	ITV
w	JUJN	1 I T

AGENCY

### OFFENSE CATEGORY

OFFENSE

OFFENSE	
	# OF OFFENSES
DRUG/NARCOTIC OFFENSES	46
Drug/Narcotic Violations	46
WEAPON LAW VIOLATIONS	3
Weapon Law Violations	3
FIRE MARSHAL - RANDOLPH TOTAL	4
ARSON	4
Arson	4
Randolph Co SO TOTAL	45
ASSAULT OFFENSES	13
Aggravated Assault	2
Intimidation	1
Simple Assault	10
<b>BURGLARY/BREAKING &amp; ENTERING</b>	6
Burglary/Breaking & Entering	6
LARCENY/THEFT OFFENSES	11
All Other Larceny	6
Theft From Building	2
Theft From Motor Vehicle	3
MOTOR VEHICLE THEFT	1
Motor Vehicle Theft	1
COUNTERFEITING/FORGERY	1
Counterfeiting/Forgery	1
DESTRUCTION/DAMAGE/VANDALISM OF PRO	PERTY 10
Destruction/Damage/Vandalism of Property	10
STOLEN PROPERTY OFFENSES	1
Stolen Property Offenses	1
DRUG/NARCOTIC OFFENSES	1
Drug/Narcotic Violations	1
WEAPON LAW VIOLATIONS	1
Weapon Law Violations	1
Ritchie County TOTAL	382

## 2004

$\sim$		VIT.	v
UU	וטי	VI	1

### AGENCY

#### OFFENSE CATEGORY

OFFENSE

Harrisville SP	TOTAL	233
HOMICIDE OFFEN	ISES	1
Murder and N	lonnegligent Manslaughter	1
SEX OFFENSES, I	FORCIBLE	4
Forcible Fond	dling	4
ASSAULT OFFEN	SES	60
Aggravated A	assault	13
Intimidation		4
Simple Assau	ult	43
BURGLARY/BREA	AKING & ENTERING	28
Burglary/Brea	aking & Entering	28
LARCENY/THEFT	OFFENSES	42
All Other Lare	ceny	28
Theft From B	uilding	7
Theft From M	otor Vehicle	4
Theft of Moto	r Vehicle Parts/Accessories	3
MOTOR VEHICLE	THEFT	6
Motor Vehicle	e Theft	6
COUNTERFEITING	G/FORGERY	8
Counterfeitin	g/Forgery	8
DESTRUCTION/D/	AMAGE/VANDALISM OF PROPERTY	34
Destruction/E	Damage/Vandalism of Property	34
<b>EMBEZZLEMENT</b>		2
Embezzlemei	nt	2
FRAUD OFFENSE	S	12
False Pretens	ses/Swindle/Confidence Game	12
DRUG/NARCOTIC	OFFENSES	36
Drug Equipm	ent Violations	1
Drug/Narcotic	c Violations	35

## 2004

AGENCY

### OFFENSE CATEGORY

OFFENSE

			# OF OFFENSES
	Ritchie Co SO	TOTAL	149
	SEX OFFENSES, FO	RCIBLE	4
	Forcible Fondlin	g	1
	Forcible Rape		2
	Sexual Assault V	Vith An Object	1
	SEX OFFENSES, NO	NFORCIBLE	2
	Statutory Rape		2
	ASSAULT OFFENSE	S	19
	Aggravated Assa	ault	2
	Intimidation		2
	Simple Assault		15
	ROBBERY		2
	Robbery		2
	<b>BURGLARY/BREAKI</b>	NG & ENTERING	34
	Burglary/Breakir	ng & Entering	34
	LARCENY/THEFT OF	FENSES	29
	All Other Larcen	у	10
	Shoplifting		1
	Theft From Build	ling	6
	Theft From Coin	Operated Machine or Device	2
	Theft From Moto	r Vehicle	10
	ARSON		4
	Arson		4
	DESTRUCTION/DAM	AGE/VANDALISM OF PROPE	RTY 15
	Destruction/Dam	nage/Vandalism of Property	15
	FRAUD OFFENSES		4
	False Pretenses	/Swindle/Confidence Game	4
	STOLEN PROPERTY	OFFENSES	3
	Stolen Property	Offenses	3
	DRUG/NARCOTIC OF		33
	Drug/Narcotic Vi	olations	33
Roane	County TOTAL		596
	DNR - 6 - Roane	TOTAL	1
	DRUG/NARCOTIC OF	FFENSES	1
	Drug/Narcotic Vi	olations	1

### 2004

~	AL LA	ITV
w	JUJN	1 I T

### AGENCY

#### OFFENSE CATEGORY

OFFENSE

Roane Co SO	TOTAL	227
HOMICIDE OFFE	NSES	2
Murder and	Nonnegligent Manslaughter	2
ASSAULT OFFER	NSES	45
Aggravated	Assault	11
Intimidation	ı	3
Simple Assa	ault	31
BURGLARY/BRE	AKING & ENTERING	22
Burglary/Br	eaking & Entering	22
LARCENY/THEF	T OFFENSES	61
All Other La	rceny	42
Theft From	Building	13
Theft From	Motor Vehicle	6
MOTOR VEHICLI	E THEFT	12
Motor Vehic	ele Theft	12
ARSON		4
Arson		4
COUNTERFEITIN	IG/FORGERY	3
Counterfeiti	ng/Forgery	3
DESTRUCTION/I	DAMAGE/VANDALISM OF PROPERTY	50
Destruction	/Damage/Vandalism of Property	50
FRAUD OFFENS	ES	7
False Preter	nses/Swindle/Confidence Game	7
STOLEN PROPE	RTY OFFENSES	1
Stolen Prop	erty Offenses	1
DRUG/NARCOTI	C OFFENSES	18
Drug/Narco	tic Violations	18
WEAPON LAW V	IOLATIONS	2
Wasserla	Violetiene	_

## 2004

#### COUNTY

### AGENCY

#### OFFENSE CATEGORY

OFFENSE

Spencer PD		TOTAL	222
SEX OFFI	ENSES, FORCIBLE		1
For	cible Fondling		1
ASSAULT	OFFENSES		43
Agg	ravated Assault		8
Sim	ple Assault		35
BURGLAI	RY/BREAKING & ENT	ERING	13
Bur	glary/Breaking & Enterii	ng	13
LARCEN	//THEFT OFFENSES		95
All	Other Larceny		13
Pur	se-snatching		4
Sho	plifting		30
The	ft From Building		17
The	ft From Coin Operated I	Machine or Device	3
The	ft From Motor Vehicle		25
The	ft of Motor Vehicle Parts	s/Accessories	3
MOTOR V	EHICLE THEFT		2
Mot	or Vehicle Theft		2
ARSON			1
Ars	on		1
COUNTE	RFEITING/FORGERY		8
Cou	interfeiting/Forgery		8
DESTRUC	CTION/DAMAGE/VANI	DALISM OF PROPERTY	51
Des	truction/Damage/Vanda	lism of Property	51
FRAUD O	FFENSES		3
Fals	se Pretenses/Swindle/Co	onfidence Game	3
DRUG/NA	RCOTIC OFFENSES		5
Dru	g/Narcotic Violations		5

## 2004

$\sim$	ITV
	1 T T
$\overline{}$	 

### AGENCY

#### OFFENSE CATEGORY

OFFENSE

pencer SP	TOTAL	146
SEX OFFENSES, I	FORCIBLE	1
Forcible Fond	dling	1
ASSAULT OFFEN	SES	30
Aggravated A	Assault	5
Intimidation		5
Simple Assau	ult	20
KIDNAPING/ABDU	JCTION	1
Kidnaping/Ab	oduction	1
BURGLARY/BREA	KING & ENTERING	18
Burglary/Brea	aking & Entering	18
LARCENY/THEFT	OFFENSES	26
All Other Lard	ceny	15
Purse-snatch	ing	1
Theft From B	uilding	1
Theft From M	otor Vehicle	4
Theft of Moto	r Vehicle Parts/Accessories	6
MOTOR VEHICLE	THEFT	9
Motor Vehicle	e Theft	9
ARSON		1
Arson		1
BRIBERY		1
Bribery		1
COUNTERFEITING	G/FORGERY	3
Counterfeitin	g/Forgery	3
DESTRUCTION/D/	AMAGE/VANDALISM OF PROPERTY	19
Destruction/E	Damage/Vandalism of Property	19
FRAUD OFFENSE	S	3
False Pretens	ses/Swindle/Confidence Game	3
STOLEN PROPER	TY OFFENSES	1
Stolen Prope	rty Offenses	1
DRUG/NARCOTIC	OFFENSES	25
Drug Equipm	ent Violations	2
Drug/Narcotic	c Violations	24
<b>WEAPON LAW VIO</b>	OLATIONS	6
Weapon Law	Violations	

## 2004

~	AL LA	ITV
w	JUJN	1 I T

AGENCY

#### OFFENSE CATEGORY

OFFENSE

	# OF OFFENSES
ummers County TOTAL	284
DNR - 4 - Summers TOTAL	3
SEX OFFENSES, FORCIBLE	1
Forcible Fondling	1
WEAPON LAW VIOLATIONS	2
Weapon Law Violations	2
Hinton PD TOTAL	93
SEX OFFENSES, FORCIBLE	3
Forcible Fondling	1
Forcible Rape	1
Forcible Sodomy	1
SEX OFFENSES, NONFORCIBLE	1
Statutory Rape	1
ASSAULT OFFENSES	34
Aggravated Assault	7
Intimidation	3
Simple Assault	25
ROBBERY	1
Robbery	1
BURGLARY/BREAKING & ENTERING	5
Burglary/Breaking & Entering	5
LARCENY/THEFT OFFENSES	18
All Other Larceny	4
Shoplifting	4
Theft From Building	5
Theft From Motor Vehicle	5
MOTOR VEHICLE THEFT	2
Motor Vehicle Theft	2
DESTRUCTION/DAMAGE/VANDALISM OF PROP	
Destruction/Damage/Vandalism of Property	19
DRUG/NARCOTIC OFFENSES	9
Drug Equipment Violations	3
Drug/Narcotic Violations	6

## 2004

		м	_	~
	u	N		T.

AGENCY

#### OFFENSE CATEGORY

OFFENSE

Hinton SP	TOTAL	72
ASSAULT OFFENS	SES	6
Aggravated As	ssault	2
Intimidation		3
Simple Assau	lt	1
BURGLARY/BREA	KING & ENTERING	20
Burglary/Brea	king & Entering	20
LARCENY/THEFT	OFFENSES	30
All Other Larc	eny	16
Theft From Bu	uilding	1
Theft From Co	oin Operated Machine or Device	1
Theft From Mo	otor Vehicle	11
Theft of Motor	Vehicle Parts/Accessories	1
MOTOR VEHICLE	THEFT	2
Motor Vehicle	Theft	2
DESTRUCTION/DA	MAGE/VANDALISM OF PROPERTY	13
Destruction/Da	amage/Vandalism of Property	13
FRAUD OFFENSES	8	1
False Pretense	as/Swindle/Confidence Game	4

## 2004

$\sim$	ITV
	1 T T
$\overline{}$	 

### AGENCY

#### OFFENSE CATEGORY

OFFENSE

	OF OFFENSES	
Summers Co SO TOTAL	116	
SEX OFFENSES, FORCIBLE	1	
Forcible Fondling	1	
ASSAULT OFFENSES	43	
Aggravated Assault	12	
Intimidation	7	
Simple Assault	24	
KIDNAPING/ABDUCTION	1	
Kidnaping/Abduction	1	
<b>BURGLARY/BREAKING &amp; ENTERING</b>	16	
Burglary/Breaking & Entering	16	
LARCENY/THEFT OFFENSES	26	
All Other Larceny	24	
Theft From Building	2	
MOTOR VEHICLE THEFT	3	
Motor Vehicle Theft	3	
COUNTERFEITING/FORGERY	3	
Counterfeiting/Forgery	3	
DESTRUCTION/DAMAGE/VANDALISM OF PROPER	RTY 14	
Destruction/Damage/Vandalism of Property	14	
FRAUD OFFENSES	5	
False Pretenses/Swindle/Confidence Game	4	
Impersonation	1	
DRUG/NARCOTIC OFFENSES	3	
Drug/Narcotic Violations	3	
WEAPON LAW VIOLATIONS	1	
Weapon Law Violations	1	
Taylor County TOTAL	117	

## 2004

^^	INT
CO	UNIY

AGENCY

#### OFFENSE CATEGORY

OFFENSE

Grafton PD	TOTAL	47
SEX OFFENSES,	FORCIBLE	1
Forcible Fon	dling	1
ASSAULT OFFEN	SES	16
Aggravated A	Assault	2
Intimidation		1
Simple Assa	ult	13
BURGLARY/BRE	AKING & ENTERING	15
Burglary/Bre	aking & Entering	15
LARCENY/THEFT	OFFENSES	12
All Other Lar	ceny	2
Shoplifting		1
Theft From E	uilding	4
Theft From M	lotor Vehicle	5
MOTOR VEHICLE	THEFT	2
Motor Vehicl	e Theft	2
DRUG/NARCOTIC	OFFENSES	1
Drug/Narcoti	c Violations	1

## 2004

~	AL LA	ITV
w	JUJN	1 I T

### AGENCY

### OFFENSE CATEGORY

OFFENSE

	#	OF OFFENSES
Grafton SP	TOTAL	47
SEX OFFENSES, FORCE	BLE	1
Forcible Sodomy		1
ASSAULT OFFENSES		18
Aggravated Assault		3
Simple Assault		15
BURGLARY/BREAKING	& ENTERING	3
Burglary/Breaking 8	Entering	3
LARCENY/THEFT OFFE	NSES	5
All Other Larceny		2
Theft From Building		2
Theft From Motor Vo	ehicle	1
MOTOR VEHICLE THEF	Т	3
Motor Vehicle Theft		3
DESTRUCTION/DAMAG	E/VANDALISM OF PROPER	TY 9
Destruction/Damage	e/Vandalism of Property	9
<b>EMBEZZLEMENT</b>		1
Embezzlement		1
FRAUD OFFENSES		7
False Pretenses/Sw	indle/Confidence Game	7
Taylor Co SO	TOTAL	23
ASSAULT OFFENSES		5
Aggravated Assault		2
Simple Assault		3
BURGLARY/BREAKING	& ENTERING	4
Burglary/Breaking 8	Entering	4
LARCENY/THEFT OFFE	NSES	8
All Other Larceny		1
Theft From Building		3
Theft From Coin Op	erated Machine or Device	1
Theft From Motor Vo	ehicle	3
MOTOR VEHICLE THEF	Т	2
Motor Vehicle Theft		2
DESTRUCTION/DAMAG	E/VANDALISM OF PROPER	TY 4
Destruction/Damage	e/Vandalism of Property	4
ker County TOTAL		346

# 

COUNTY AGENCY	
OFFENSE CATEGORY	
OFFENSE	

		# OF OFFENSES	
DNR - 1 - Tucker	TOTAL	9	
DRUG/NARCOTIC OFFENSES			6
Drug/Narcotic Violati	ons		6
<b>WEAPON LAW VIOLATIO</b>	NS		3
Weapon Law Violations			3
FIRE MARSHAL - TUCKER	TOTAL	3	
ARSON			3
Arson			3

## 2004

$\sim$		VIT.	v
UU	וטי	VI	1

### AGENCY

#### OFFENSE CATEGORY

OFFENSE

Parsons SP	тс	TAL	285
SEX	OFFENSES, FORCIBLE		2
	Forcible Fondling		2
ASS	AULT OFFENSES		63
	Aggravated Assault		7
	Intimidation		13
	Simple Assault		43
KID	NAPING/ABDUCTION		1
	Kidnaping/Abduction		1
BUF	GLARY/BREAKING & ENTER	ING	35
	Burglary/Breaking & Entering		35
LAR	CENY/THEFT OFFENSES		49
	All Other Larceny		33
	Theft From Building		4
	Theft From Motor Vehicle		11
	Theft of Motor Vehicle Parts/A	ccessories	2
MO	OR VEHICLE THEFT		1
	Motor Vehicle Theft		1
ARS	ON		2
	Arson		2
COL	INTERFEITING/FORGERY		8
	Counterfeiting/Forgery		8
DES	TRUCTION/DAMAGE/VANDA	LISM OF PROPERTY	58
	Destruction/Damage/Vandalisr	n of Property	58
FRA	UD OFFENSES		6
	False Pretenses/Swindle/Confi	dence Game	6
STC	LEN PROPERTY OFFENSES		1
	Stolen Property Offenses		1
DRU	IG/NARCOTIC OFFENSES		53
	Drug/Narcotic Violations		53
WE	APON LAW VIOLATIONS		5
	Weapon Law Violations		5

## 2004

		-\/
CO	UN	ΙY

AGENCY

#### OFFENSE CATEGORY

	OFFENSE			
		# OF	OFFEN	SES
	Tucker Co SO	TOTAL	49	
	SEX OFFENSES, FORCIBLE			2
	Forcible Fondling			1
	Forcible Rape			1
	ASSAULT OFFENSES			11
	Aggravated Assault			4
	Intimidation			1
	Simple Assault			6
	<b>BURGLARY/BREAKING &amp; EN</b>	TERING		8
	Burglary/Breaking & Enter	ring		8
	LARCENY/THEFT OFFENSES	<b>;</b>		15
	All Other Larceny			13
	Theft From Building			1
	Theft From Motor Vehicle			1
	DESTRUCTION/DAMAGE/VAI	NDALISM OF PROPERTY		13
	Destruction/Damage/Vand	lalism of Property		13
TYLER	County TOTAL			47
	FIRE MARSHAL - TYLER	TOTAL	1	
	ARSON			1
	Arson			1
	Paden City PD	TOTAL	12	
	ASSAULT OFFENSES			6
	Aggravated Assault			1
	Simple Assault			5
	LARCENY/THEFT OFFENSES			2
	Theft From Building			2
	DESTRUCTION/DAMAGE/VAI			3
	Destruction/Damage/Vand			3
	DRUG/NARCOTIC OFFENSES	3		1
	Drug/Narcotic Violations			1

# 2004

COUNTY	
AGI	ENCY
	OFFENSE CATEGORY
	OFFENSE

Ту	ler Co SO	TOTAL	34
	ASSA	ULT OFFENSES	11
		Aggravated Assault	1
		Intimidation	1
		Simple Assault	9
	BURG	LARY/BREAKING & ENTERING	18
		Burglary/Breaking & Entering	18
	COUN	ITERFEITING/FORGERY	1
		Counterfeiting/Forgery	1
	DEST	RUCTION/DAMAGE/VANDALISM OF PROPERT	Y 4
		Destruction/Damage/Vandalism of Property	4
Jpshur	County	TOTAL	758

### 2004

~	AL LA	ITV
w	JUJN	1 I T

### AGENCY

#### OFFENSE CATEGORY

OFFENSE

Buckhannon PD	TOTAL	239
SEX OFFENSES, FOR	CIBLE	1
Forcible Rape		1
ASSAULT OFFENSES		84
Aggravated Assau	ılt	3
Intimidation		3
Simple Assault		78
BURGLARY/BREAKIN	G & ENTERING	13
Burglary/Breaking	g & Entering	13
LARCENY/THEFT OFF	ENSES	67
All Other Larceny		19
Purse-snatching		1
Shoplifting		14
Theft From Buildi	ng	22
Theft From Coin C	Operated Machine or Device	1
Theft From Motor	Vehicle	12
MOTOR VEHICLE THE	FT	8
Motor Vehicle The	eft	8
COUNTERFEITING/FO	RGERY	2
Counterfeiting/Fo	rgery	2
DESTRUCTION/DAMA	GE/VANDALISM OF PROPERTY	30
Destruction/Dama	ge/Vandalism of Property	30
FRAUD OFFENSES		10
Credit Card/Auton	natic Teller Fraud	3
False Pretenses/S	windle/Confidence Game	7
STOLEN PROPERTY	OFFENSES	3
Stolen Property O	ffenses	3
DRUG/NARCOTIC OF	FENSES	18
Drug/Narcotic Vio	lations	18
WEAPON LAW VIOLA	TIONS	1
Weapon Law Viola	ations	1

## 2004

~	AL LA	ITV
w	JUJN	1 I T


### AGENCY

#### OFFENSE CATEGORY

OFFENSE

uckhannon SP	TOTAL	295
SEX OFFENSES, FO	RCIBLE	11
Forcible Rape		9
Forcible Sodom	пу	1
Sexual Assault	With An Object	1
ASSAULT OFFENSE	:S	73
Aggravated Ass	ault	6
Intimidation		17
Simple Assault		51
BURGLARY/BREAK	ING & ENTERING	22
Burglary/Breaki	ng & Entering	22
LARCENY/THEFT O	FFENSES	83
All Other Larcer	ny	35
Purse-snatching	g	1
Shoplifting		1
Theft From Buil	ding	2
Theft From Coir	n Operated Machine or Device	2
Theft From Mot	or Vehicle	17
Theft of Motor \	/ehicle Parts/Accessories	25
MOTOR VEHICLE TI	HEFT	4
Motor Vehicle T	heft	4
COUNTERFEITING/F	FORGERY	7
Counterfeiting/F	Forgery	7
DESTRUCTION/DAN	MAGE/VANDALISM OF PROPERTY	52
Destruction/Dar	nage/Vandalism of Property	52
FRAUD OFFENSES		20
Credit Card/Aut	omatic Teller Fraud	3
False Pretenses	s/Swindle/Confidence Game	11
Impersonation		6
STOLEN PROPERTY	Y OFFENSES	1
Stolen Property	Offenses	1
DRUG/NARCOTIC O		14
Drug/Narcotic V		14
WEAPON LAW VIOL		7
Weapon Law Vi	olations	7

### 



## 2004

~	AL LA	ITV
w	JUJN	1 I T

### AGENCY

#### OFFENSE CATEGORY

OFFENSE

pshur Co SO	TOTAL	223
SEX OFFENSES, FOI	RCIBLE	4
Forcible Fondlin	g	2
Forcible Rape		1
Forcible Sodomy	1	1
SEX OFFENSES, NO	NFORCIBLE	2
Statutory Rape		2
ASSAULT OFFENSES	3	50
Aggravated Assa	nult	3
Intimidation		1
Simple Assault		46
BURGLARY/BREAKI	NG & ENTERING	15
Burglary/Breakir	g & Entering	15
LARCENY/THEFT OF	FENSES	57
All Other Larcen	y	21
Purse-snatching		1
Theft From Build	ling	18
Theft From Coin	Operated Machine or Device	1
Theft From Moto	r Vehicle	12
Theft of Motor Ve	ehicle Parts/Accessories	4
MOTOR VEHICLE TH	EFT	7
Motor Vehicle Th	neft	7
ARSON		1
Arson		1
COUNTERFEITING/F	ORGERY	8
Counterfeiting/F	orgery	8
DESTRUCTION/DAM	AGE/VANDALISM OF PROPERTY	55
Destruction/Dam	age/Vandalism of Property	55
<b>EMBEZZLEMENT</b>		1
Embezzlement		1
FRAUD OFFENSES		18
Credit Card/Auto	matic Teller Fraud	1
False Pretenses/	Swindle/Confidence Game	17
STOLEN PROPERTY	OFFENSES	1
Stolen Property	Offenses	1
DRUG/NARCOTIC OF		3
Drug/Narcotic Vi	olations	3

# 

COUNTY					
A	GENCY				
	OFFENS	E CATEGORY			
	0112110				
		OFFENSE			
				# OF OFFE	NSES
	WEA	PON LAW VIOLATI	ONS		1
		Weapon Law Violati	ons		1
Vayne	County	TOTAL			1680
	Ceredo PD		TOTAL	24	
		AULT OFFENSES			2
		Simple Assault			2
	BURG	GLARY/BREAKING	& ENTERING		2
		Burglary/Breaking &	k Entering		2
	LARC	ENY/THEFT OFFE	NSES		8
		All Other Larceny			2
		Theft From Building	I		2
		Theft From Coin Op	erated Machine or Device		2
		Theft From Motor V	ehicle		2
	МОТ	OR VEHICLE THEF	т		2
		Motor Vehicle Theft			2
	ARSO	ON			1
		Arson			1
	COU	NTERFEITING/FOR	GERY		1
		Counterfeiting/Forg	ery		1
	DEST	RUCTION/DAMAG	E/VANDALISM OF PROF	PERTY	3
		Destruction/Damage	e/Vandalism of Property		3
	DRUG	G/NARCOTIC OFFE	NSES		4
		Drug/Narcotic Viola	tions		4
	WEA	PON LAW VIOLATI	ONS		1
		Weapon Law Violati	ons		1
	DNR - 5 - Way	ne	TOTAL	2	
	DRU	G/NARCOTIC OFFE	NSES		2
		Drug/Narcotic Viola	tions		2
	FIRE MARSH	AL - Wayne	TOTAL	13	
	ARSO	ON			13
		Arson			13

## 2004

~	AL LA	ITV
w	JUJN	1 I T

### AGENCY

#### OFFENSE CATEGORY

OFFENSE

Kenova PD	TOTAL	370
SEX OFFENSES, F	ORCIBLE	4
Forcible Fond	ling	2
Forcible Rape		1
Sexual Assaul	t With An Object	1
ASSAULT OFFENS	ES	104
Aggravated As	ssault	20
Intimidation		23
Simple Assaul	t	61
ROBBERY		1
Robbery		1
BURGLARY/BREA	KING & ENTERING	19
Burglary/Brea	king & Entering	19
LARCENY/THEFT (	OFFENSES	135
All Other Larce	eny	96
Purse-snatchi	ng	1
Shoplifting		3
Theft From Bu	ilding	3
Theft From Co	in Operated Machine or Device	3
Theft From Mo	otor Vehicle	24
Theft of Motor	Vehicle Parts/Accessories	5
MOTOR VEHICLE	THEFT	13
Motor Vehicle	Theft	13
COUNTERFEITING	/FORGERY	3
Counterfeiting	/Forgery	3
DESTRUCTION/DA	MAGE/VANDALISM OF PROPER	TY 78
Destruction/Da	amage/Vandalism of Property	78
<b>EMBEZZLEMENT</b>		1
Embezzlemen	t	1
FRAUD OFFENSES	6	3
Credit Card/Au	itomatic Teller Fraud	1
False Pretense	es/Swindle/Confidence Game	2
STOLEN PROPERT	TY OFFENSES	2
Stolen Propert	y Offenses	2
DRUG/NARCOTIC	OFFENSES	6
Drug/Narcotic	Violations	6

## 2004

~	AL LA	ITV
w	JUJN	1 I T

AGENCY

### OFFENSE CATEGORY

OFFENSE

#	OF OFFENSES
WEAPON LAW VIOLATIONS Weapon Law Violations	1 1
Wayne Co SO TOTAL	572
SEX OFFENSES, FORCIBLE Forcible Fondling	4 3
Forcible Sodomy	1
ASSAULT OFFENSES Aggravated Assault	<b>314</b> 3
Intimidation	61
Simple Assault	250
ROBBERY	1
Robbery	1
BURGLARY/BREAKING & ENTERING  Burglary/Breaking & Entering	100 100
LARCENY/THEFT OFFENSES	101
All Other Larceny	54
Shoplifting	1
Theft From Building	3
Theft From Motor Vehicle	43
MOTOR VEHICLE THEFT	41
Motor Vehicle Theft	41
COUNTERFEITING/FORGERY	1
Counterfeiting/Forgery	1
DESTRUCTION/DAMAGE/VANDALISM OF PROPER	TY 5
Destruction/Damage/Vandalism of Property	5
FRAUD OFFENSES	1
False Pretenses/Swindle/Confidence Game	1
DRUG/NARCOTIC OFFENSES	4
Drug Equipment Violations	1
Drug/Narcotic Violations	3

### 2004

# OF OFFENSES

COUNTY	
AGENCY	
OFF	ENSE CATEGOR

**OFFENSE** 

#### **Wayne PD TOTAL** 28 ASSAULT OFFENSES 10 Simple Assault 10 **BURGLARY/BREAKING & ENTERING** 8 **Burglary/Breaking & Entering** 8 LARCENY/THEFT OFFENSES 7 **All Other Larceny** 6 **Theft From Motor Vehicle** 1 **MOTOR VEHICLE THEFT** 2 **Motor Vehicle Theft DESTRUCTION/DAMAGE/VANDALISM OF PROPERTY** 1 **Destruction/Damage/Vandalism of Property**

## 2004

~	AL LA	ITV
w	JUJN	1 I T

### AGENCY

#### OFFENSE CATEGORY

OFFENSE

Wayne SP	TOTAL	671
HOMICIDE OFF	ENSES	1
Murder an	d Nonnegligent Manslaughter	1
SEX OFFENSE	S, FORCIBLE	6
Forcible F	ondling	2
Forcible S	odomy	2
Sexual As	sault With An Object	2
SEX OFFENSE	S, NONFORCIBLE	1
Statutory	Rape	1
ASSAULT OFFI	ENSES	156
Aggravate	ed Assault	27
Intimidation	on	19
Simple As	sault	111
KIDNAPING/AB	DUCTION	1
Kidnaping	/Abduction	1
ROBBERY		1
Robbery		1
BURGLARY/BR	REAKING & ENTERING	77
Burglary/E	Breaking & Entering	77
LARCENY/THE	FT OFFENSES	192
All Other I	arceny	87
Shoplifting	g	4
Theft From	n Building	10
Theft Fron	n Motor Vehicle	80
Theft of M	otor Vehicle Parts/Accessories	11
MOTOR VEHIC	LE THEFT	45
Motor Veh	icle Theft	45
ARSON		1
Arson		1
COUNTERFEIT	ING/FORGERY	21
Counterfe	iting/Forgery	21
DESTRUCTION	/DAMAGE/VANDALISM OF PROPERTY	84
Destruction	on/Damage/Vandalism of Property	84
FRAUD OFFEN	SES	18
Credit Car	d/Automatic Teller Fraud	3
False Pret	enses/Swindle/Confidence Game	14
Impersona	ation	1

# 

COUNTY	
AGEN	CY
	OFFENSE CATEGORY
	OFFENSE

	# OF OFFENSES
STOLEN PROPERTY OFFENSES	3
Stolen Property Offenses	3
DRUG/NARCOTIC OFFENSES	59
Drug Equipment Violations	1
Drug/Narcotic Violations	58
<b>WEAPON LAW VIOLATIONS</b>	4
Weapon Law Violations	4
Webster County TOTAL	324
DNR - 3 - Webster TOTAL	. 3
DRUG/NARCOTIC OFFENSES	3
Drug/Narcotic Violations	3
FIRE MARSHAL - WEBSTER TOTAL	<b>.</b> 2
ARSON	2
Arson	2

## 2004

~	AL LA	ITV
w	JUJN	1 I T

### AGENCY

#### OFFENSE CATEGORY

OFFENSE

Upp	erglade SP TOTAL	319
	HOMICIDE OFFENSES	1
	Murder and Nonnegligent Manslaughter	1
	SEX OFFENSES, FORCIBLE	1
	Sexual Assault With An Object	1
	SEX OFFENSES, NONFORCIBLE	2
	Statutory Rape	2
	ASSAULT OFFENSES	63
	Aggravated Assault	10
	Intimidation	8
	Simple Assault	46
	BURGLARY/BREAKING & ENTERING	41
	Burglary/Breaking & Entering	41
	LARCENY/THEFT OFFENSES	80
	All Other Larceny	41
	Shoplifting	2
	Theft From Building	16
	Theft From Motor Vehicle	7
	Theft of Motor Vehicle Parts/Accessories	14
	MOTOR VEHICLE THEFT	13
	Motor Vehicle Theft	13
	ARSON	1
	Arson	
	COUNTERFEITING/FORGERY	8
	Counterfeiting/Forgery	8
	DESTRUCTION/DAMAGE/VANDALISM OF PROPERTY	71
	Destruction/Damage/Vandalism of Property	71
	FRAUD OFFENSES	8
	False Pretenses/Swindle/Confidence Game	6
	Impersonation	2
	STOLEN PROPERTY OFFENSES	1
	Stolen Property Offenses	1
	DRUG/NARCOTIC OFFENSES	25
	Drug Equipment Violations	3
	Drug/Narcotic Violations	25
'EL	County TOTAL	416

## 2004

$\sim$		VIT.	v
UU	וטי	VI	1

AGENCY

### OFFENSE CATEGORY

OFFENSE

OFFENSE		
	# (	OF OFFENSES
FIRE MARSHAL - WETZEL	TOTAL	1
ARSON		1
Arson		1
Hundred SP	TOTAL	90
SEX OFFENSES, FORCIB	LE	5
Forcible Fondling		2
Forcible Rape		2
Sexual Assault With A	n Object	1
ASSAULT OFFENSES		21
Aggravated Assault		6
Intimidation		1
Simple Assault		14
BURGLARY/BREAKING &	ENTERING	4
Burglary/Breaking & E	Entering	4
LARCENY/THEFT OFFEN	SES	10
All Other Larceny		7
Theft From Building		1
Theft From Motor Veh	icle	1
Theft of Motor Vehicle	Parts/Accessories	1
MOTOR VEHICLE THEFT		2
Motor Vehicle Theft		2
COUNTERFEITING/FORG	ERY	5
Counterfeiting/Forger	у	5
DESTRUCTION/DAMAGE/	VANDALISM OF PROPERT	ΓY 25
Destruction/Damage/\	/andalism of Property	25
FRAUD OFFENSES		8
False Pretenses/Swin	dle/Confidence Game	7
Impersonation		1
DRUG/NARCOTIC OFFEN		8
Drug/Narcotic Violatio		8
WEAPON LAW VIOLATION		2
Weapon Law Violation	าร	2

## 2004

~	$\overline{}$	П	N	T	V
U	v	u	IN		I

### AGENCY

#### OFFENSE CATEGORY

OFFENSE

New Martinsville PD	TOTAL	189
SEX OFFENSES, FOR	CIBLE	3
Forcible Fondling		2
Forcible Rape		1
ASSAULT OFFENSES		29
Aggravated Assau	lt	5
Simple Assault		24
ROBBERY		1
Robbery		1
BURGLARY/BREAKING	G & ENTERING	38
Burglary/Breaking	& Entering	38
LARCENY/THEFT OFF	ENSES	57
All Other Larceny		31
Shoplifting		3
Theft From Buildin	g	4
Theft From Coin O	perated Machine or Device	2
Theft From Motor	Vehicle	18
MOTOR VEHICLE THE	FT	5
Motor Vehicle The	ft	5
ARSON		4
Arson		4
COUNTERFEITING/FO	RGERY	7
Counterfeiting/For	gery	7
DESTRUCTION/DAMA	GE/VANDALISM OF PROPERTY	36
Destruction/Dama	ge/Vandalism of Property	36
FRAUD OFFENSES		3
Credit Card/Autom	atic Teller Fraud	3
DRUG/NARCOTIC OFF	ENSES	4
Drug/Narcotic Viol	ations	4
PROSTITUTION OFFER		1
Assisting or Prome	otina Prostitution	1

## 2004

$\sim$	$\sim$			~
	M	ш		v
v	•	91	<b>4</b> I	

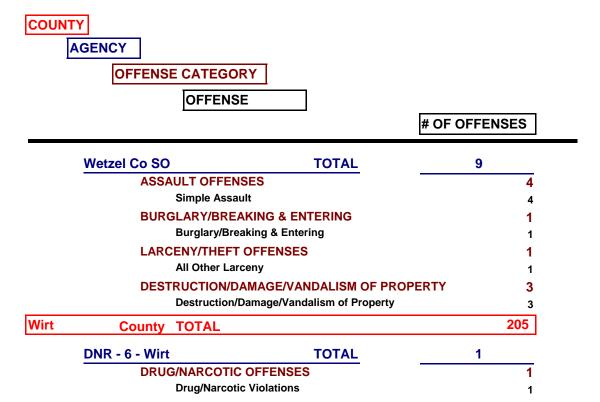
### AGENCY

#### OFFENSE CATEGORY

OFFENSE

Paden City SP	TOTAL	127
SEX OFFENSES, I	FORCIBLE	4
Forcible Rape	9	1
Sexual Assau	ılt With An Object	3
ASSAULT OFFEN	SES	27
Aggravated A	assault	2
Intimidation		5
Simple Assau	ult	20
ROBBERY		1
Robbery		1
BURGLARY/BREA	AKING & ENTERING	9
Burglary/Brea	aking & Entering	9
LARCENY/THEFT	OFFENSES	27
All Other Lare	ceny	8
Theft From B	uilding	7
Theft From M	otor Vehicle	12
MOTOR VEHICLE	THEFT	3
Motor Vehicle	e Theft	3
COUNTERFEITING	G/FORGERY	1
Counterfeitin	g/Forgery	1
DESTRUCTION/DA	AMAGE/VANDALISM OF PROPERTY	14
Destruction/I	Damage/Vandalism of Property	14
FRAUD OFFENSE	S	3
Credit Card/A	automatic Teller Fraud	1
False Pretens	ses/Swindle/Confidence Game	2
DRUG/NARCOTIC	OFFENSES	32
Drug/Narcotic	c Violations	32
PORNOGRAPHY/0	OBSCENE MATERIAL	1
Pornography	/Obscene Material	1
WEAPON LAW VI	OLATIONS	5
Weapon Law	Violations	<b>E</b>

### 



#### 2004

$\sim$	AI IN	ITV
UU	יוטי	1 I F

#### **AGENCY**

#### OFFENSE CATEGORY

ARSON

Arson

**OFFENSE** 

#### # OF OFFENSES 147 Elizabeth SP **TOTAL SEX OFFENSES, FORCIBLE** 3 Forcible Fondling 2 Sexual Assault With An Object 1 **ASSAULT OFFENSES** 27 **Aggravated Assault** 7 Intimidation 4 Simple Assault 18 **BURGLARY/BREAKING & ENTERING** 25 **Burglary/Breaking & Entering** 25 LARCENY/THEFT OFFENSES 37 **All Other Larceny** 31 **Shoplifting** 2 **Theft From Motor Vehicle** 5 **MOTOR VEHICLE THEFT Motor Vehicle Theft** 6 **ARSON** 2 Arson 2 **COUNTERFEITING/FORGERY** 2 Counterfeiting/Forgery 2 **DESTRUCTION/DAMAGE/VANDALISM OF PROPERTY 32** Destruction/Damage/Vandalism of Property 32 **FRAUD OFFENSES** 3 False Pretenses/Swindle/Confidence Game 3 **STOLEN PROPERTY OFFENSES Stolen Property Offenses DRUG/NARCOTIC OFFENSES Drug/Narcotic Violations WEAPON LAW VIOLATIONS Weapon Law Violations FIRE MARSHAL - Wirt TOTAL** 1

## 2004

		м	_	~
	u	N		T.

AGENCY

### OFFENSE CATEGORY

OFFENSE

				# OF OFFENSES
Wirt Co SO			TOTAL	56
	ASSAULT OFFENSE			12
		Intimidation		2
		Simple Assault		10
	KIDN	APING/ABDUCTI	ON	1
		Kidnaping/Abduct	tion	1
	BURG	SLARY/BREAKIN	IG & ENTERING	16
		Burglary/Breaking	g & Entering	16
	LARC	ENY/THEFT OFF	FENSES	8
		All Other Larceny		5
		Theft From Motor	Vehicle	3
MOTOR VEHICLE T Motor Vehicle 1		OR VEHICLE THE	FT	4
		Motor Vehicle The	eft	4
	DESTRUCTION/DAM	RUCTION/DAMA	GE/VANDALISM OF PRO	PERTY 9
		Destruction/Dama	age/Vandalism of Property	9
	FRAL	ID OFFENSES		2
		Credit Card/Auton	natic Teller Fraud	1
		False Pretenses/S	Swindle/Confidence Game	1
	STOL	EN PROPERTY (	OFFENSES	3
		Stolen Property O	offenses	3
	WEA	ON LAW VIOLA	TIONS	1
		Weapon Law Viola	ations	1
VOOD	County	TOTAL		5488
	FIRE MARSH	AL - WOOD	TOTAL	2
	ARSO	ON		2
		Arson		2

## 2004

~	AL LA	ITV
w	JUJN	1 I T

### AGENCY

#### OFFENSE CATEGORY

#### OFFENSE

arkersburg PD	TOTAL	2,870
SEX OFFENSES, FOR	RCIBLE	35
Forcible Fondlin	g	9
Forcible Rape		17
Forcible Sodomy	<i>(</i>	6
Sexual Assault V	Vith An Object	3
SEX OFFENSES, NO	NFORCIBLE	17
Statutory Rape		17
ASSAULT OFFENSES	8	603
Aggravated Assa	ault	39
Intimidation		100
Simple Assault		469
KIDNAPING/ABDUCT	TON	10
Kidnaping/Abdu	ction	10
ROBBERY		23
Robbery		23
BURGLARY/BREAKII	NG & ENTERING	311
Burglary/Breakin	ng & Entering	311
LARCENY/THEFT OF	FENSES	841
All Other Larcen	у	256
Shoplifting		83
Theft From Build	ling	181
Theft From Coin	Operated Machine or Device	4
Theft From Moto	r Vehicle	309
Theft of Motor Ve	ehicle Parts/Accessories	8
MOTOR VEHICLE TH	EFT	82
Motor Vehicle Th	neft	82
ARSON		20
Arson		20
COUNTERFEITING/F	ORGERY	89
Counterfeiting/F	orgery	89
DESTRUCTION/DAM	AGE/VANDALISM OF PROPERTY	495
Destruction/Dam	age/Vandalism of Property	495
<b>EMBEZZLEMENT</b>		21
Embezzlement		21
EXTORTION/BLACK	MAIL	1
Extortion/Blackn	nail	1

### 2004

COUN	TY
	AGENCY

#### OFFENSE CATEGORY

OFFENSE

#### # OF OFFENSES **FRAUD OFFENSES** 100 **Credit Card/Automatic Teller Fraud** 12 False Pretenses/Swindle/Confidence Game 88 **STOLEN PROPERTY OFFENSES** 2 **Stolen Property Offenses** 2 **DRUG/NARCOTIC OFFENSES** 204 **Drug/Narcotic Violations** 204 PORNOGRAPHY/OBSCENE MATERIAL 1 Pornography/Obscene Material 1 **WEAPON LAW VIOLATIONS** 10 **Weapon Law Violations** 10

## 2004

~	AL LA	ITV
w	JUJN	1 I T

### AGENCY

#### OFFENSE CATEGORY

OFFENSE

Parkersburg SP	TOTAL	491
SEX OFFENSES, FOR	CIBLE	2
Forcible Fondling		1
Forcible Rape		1
ASSAULT OFFENSES		70
Aggravated Assau	ılt	10
Intimidation		12
Simple Assault		48
<b>BURGLARY/BREAKIN</b>	G & ENTERING	51
Burglary/Breaking	& Entering	51
LARCENY/THEFT OFF	ENSES	171
All Other Larceny		150
Shoplifting		2
Theft From Buildin	ng	8
Theft From Motor	Vehicle	11
MOTOR VEHICLE THE	FT	17
Motor Vehicle The	ft	17
ARSON		4
Arson		4
COUNTERFEITING/FO		3
Counterfeiting/Fo	rgery	3
	GE/VANDALISM OF PROPERTY	99
	ge/Vandalism of Property	99
FRAUD OFFENSES		59
Credit Card/Auton		6
False Pretenses/S	windle/Confidence Game	51
Impersonation		2
STOLEN PROPERTY (		1
Stolen Property O		1
DRUG/NARCOTIC OFF		13
Drug/Narcotic Vio		13
PORNOGRAPHY/OBS		1
Pornography/Obs	cene Material	1

## 2004

$\sim$	ITV
	1 T T
$\overline{}$	 

### AGENCY

#### OFFENSE CATEGORY

OFFENSE

ienna PD	TOTA	<u>\L</u>	501
SEX (	OFFENSES, FORCIBLE		3
	Forcible Fondling		2
	Sexual Assault With An Object		1
ASSA	ULT OFFENSES		80
	Aggravated Assault		6
	Intimidation		15
	Simple Assault		61
KIDN	APING/ABDUCTION		1
	Kidnaping/Abduction		1
BURG	BLARY/BREAKING & ENTERING	3	18
	Burglary/Breaking & Entering		18
LARC	ENY/THEFT OFFENSES		264
	All Other Larceny		70
	Purse-snatching		1
	Shoplifting		130
	Theft From Building		5
	Theft From Motor Vehicle		57
	Theft of Motor Vehicle Parts/Acce	ssories	2
МОТО	OR VEHICLE THEFT		7
	Motor Vehicle Theft		7
COU	NTERFEITING/FORGERY		20
	Counterfeiting/Forgery		20
DEST	RUCTION/DAMAGE/VANDALIS	M OF PROPERTY	44
	Destruction/Damage/Vandalism of	Property	44
EMBE	ZZLEMENT		11
	Embezzlement		11
FRAU	ID OFFENSES		18
	Credit Card/Automatic Teller Frau		11
	False Pretenses/Swindle/Confider	ice Game	5
	Impersonation		2
STOL	EN PROPERTY OFFENSES		5
	Stolen Property Offenses		5
DRUG	S/NARCOTIC OFFENSES		22
	Drug/Narcotic Violations		22
PORM	OGRAPHY/OBSCENE MATERI	AL	2
	Pornography/Obscene Material		2

## 2004

$\sim$	$\sim$			~
	m	ш		v
v	•	_	<b>4</b> I	

### AGENCY

#### OFFENSE CATEGORY

OFFENSE

# OI	FOFFENSES	
WEAPON LAW VIOLATIONS	3	
Weapon Law Violations	3	
Williamstown PD TOTAL	111	
SEX OFFENSES, FORCIBLE	1	
Forcible Rape	1	
ASSAULT OFFENSES	31	
Aggravated Assault	2	
Intimidation	10	
Simple Assault	19	
ROBBERY	2	
Robbery	2	
BURGLARY/BREAKING & ENTERING	11	
Burglary/Breaking & Entering	11	
LARCENY/THEFT OFFENSES	29	
All Other Larceny	16	
Theft From Building	8	
Theft From Motor Vehicle	5	
MOTOR VEHICLE THEFT	2	
Motor Vehicle Theft	2	
COUNTERFEITING/FORGERY	2	
Counterfeiting/Forgery	2	
DESTRUCTION/DAMAGE/VANDALISM OF PROPERTY	25	
Destruction/Damage/Vandalism of Property	25	
EMBEZZLEMENT	1	
Embezzlement	1	
FRAUD OFFENSES	3	
False Pretenses/Swindle/Confidence Game	1	
Impersonation	2	
STOLEN PROPERTY OFFENSES	1	
Stolen Property Offenses	1	
DRUG/NARCOTIC OFFENSES	3	
Drug/Narcotic Violations	3	

## 2004

~	AL LA	ITV
w	JUJN	1 I T

### AGENCY

### OFFENSE CATEGORY

### OFFENSE

Wood Co SO TOTAL	1,513
SEX OFFENSES, FORCIBLE	25
Forcible Fondling	9
Forcible Rape	6
Forcible Sodomy	1
Sexual Assault With An Object	9
SEX OFFENSES, NONFORCIBLE	3
Statutory Rape	3
ASSAULT OFFENSES	454
Aggravated Assault	181
Intimidation	25
Simple Assault	250
KIDNAPING/ABDUCTION	7
Kidnaping/Abduction	7
ROBBERY	5
Robbery	5
<b>BURGLARY/BREAKING &amp; ENTERING</b>	176
Burglary/Breaking & Entering	176
LARCENY/THEFT OFFENSES	311
All Other Larceny	190
Shoplifting	2
Theft From Building	1
Theft From Motor Vehicle	103
Theft of Motor Vehicle Parts/Accessories	20
MOTOR VEHICLE THEFT	31
Motor Vehicle Theft	31
ARSON	3
Arson	3
COUNTERFEITING/FORGERY	26
Counterfeiting/Forgery	26
DESTRUCTION/DAMAGE/VANDALISM OF PROPERTY	355
Destruction/Damage/Vandalism of Property	355
EMBEZZLEMENT	3
Embezzlement	3
EXTORTION/BLACKMAIL	1
Extortion/Blackmail	1
FRAUD OFFENSES	28

## 2004

COU	INTY

### AGENCY

### OFFENSE CATEGORY

OFFENSE

		# OF OFFEN	ISES
Credit Card/Automati	c Teller Fraud		10
False Pretenses/Swir	ndle/Confidence Game		18
STOLEN PROPERTY OF	FENSES		5
Stolen Property Offer	nses		5
DRUG/NARCOTIC OFFEN	NSES		61
Drug/Narcotic Violati	ons		61
PORNOGRAPHY/OBSCE	NE MATERIAL		3
Pornography/Obscen	ne Material		3
WEAPON LAW VIOLATION	NS		9
Weapon Law Violatio	ns		9
Wyoming County TOTAL			513
DNR - 4 - Wyoming	TOTAL	2	
DRUG/NARCOTIC OFFEN	NSES		1
Drug/Narcotic Violati	ons		1
WEAPON LAW VIOLATION	NS		1
Weapon Law Violatio	ns		1
FIRE MARSHAL - Wyoming	TOTAL	4	
ARSON			4
Arson			4

## 2004

$\sim$		VIT.	v
UU	וטי	VI	1

### AGENCY

#### OFFENSE CATEGORY

OFFENSE

Jesse SP	TOTA	AL	96
SEX	OFFENSES, FORCIBLE		3
	Forcible Fondling		2
	Forcible Rape		1
SEX	OFFENSES, NONFORCIBLE		1
	Statutory Rape		1
ASS	AULT OFFENSES		11
	Aggravated Assault		5
	Intimidation		1
	Simple Assault		5
BUR	GLARY/BREAKING & ENTERIN	G	12
	Burglary/Breaking & Entering		12
LAR	CENY/THEFT OFFENSES		30
	All Other Larceny		8
	Theft From Building		2
	Theft From Motor Vehicle		9
	Theft of Motor Vehicle Parts/Acce	ssories	11
МОТ	OR VEHICLE THEFT		2
	Motor Vehicle Theft		2
COL	INTERFEITING/FORGERY		3
	Counterfeiting/Forgery		3
DES	TRUCTION/DAMAGE/VANDALIS	M OF PROPERTY	15
	Destruction/Damage/Vandalism o	f Property	15
FRA	UD OFFENSES		11
	False Pretenses/Swindle/Confident	nce Game	10
	Wire Fraud		1
STO	LEN PROPERTY OFFENSES		2
	Stolen Property Offenses		2
DRU	G/NARCOTIC OFFENSES		5
	Drug/Narcotic Violations		5
WEA	PON LAW VIOLATIONS		1
	Weapon Law Violations		4

### 2004

# OF OFFENSES

9

CO	IINTY
$\mathbf{c}$	O1111

AGENCY

#### OFFENSE CATEGORY

OFFENSE

#### **Mullens PD TOTAL** 33 **ASSAULT OFFENSES** 8 **Aggravated Assault** 2 Intimidation 1 Simple Assault 5 **BURGLARY/BREAKING & ENTERING** 11 **Burglary/Breaking & Entering** 11 LARCENY/THEFT OFFENSES 5 **All Other Larceny** 3 **Theft From Building** 2

**DESTRUCTION/DAMAGE/VANDALISM OF PROPERTY** 

**Destruction/Damage/Vandalism of Property** 

## 2004

~	AL LA	ITV
w	JUJN	1 I T

### AGENCY

#### OFFENSE CATEGORY

OFFENSE

Oceana PD	TOTAL		142
HOMICI	DE OFFENSES		1
M	urder and Nonnegligent Manslaugh	nter	1
ASSAU	_T OFFENSES		64
Α	ggravated Assault		15
In	timidation		5
s	mple Assault		44
BURGL	ARY/BREAKING & ENTERING		9
В	urglary/Breaking & Entering		9
LARCE	NY/THEFT OFFENSES		44
Α	l Other Larceny		5
P	urse-snatching		1
s	noplifting		27
T	neft From Building		1
T	neft From Coin Operated Machine o	or Device	1
T	neft From Motor Vehicle		9
MOTOR	VEHICLE THEFT		1
M	otor Vehicle Theft		1
COUNT	ERFEITING/FORGERY		6
С	ounterfeiting/Forgery		6
DESTR	JCTION/DAMAGE/VANDALISM	OF PROPERTY	6
D	estruction/Damage/Vandalism of P	roperty	6
FRAUD	OFFENSES		2
С	redit Card/Automatic Teller Fraud		1
F	alse Pretenses/Swindle/Confidence	Game	1
STOLE	PROPERTY OFFENSES		1
S	olen Property Offenses		1
DRUG/N	IARCOTIC OFFENSES		5
D	rug/Narcotic Violations		5
WEAPO	N LAW VIOLATIONS		3
W	eanon I aw Violations		2

## 2004

20	HIN	Υ
CO	UN	HT

AGENCY

#### OFFENSE CATEGORY

OFFENSE

Pineville PD	TOTAL	34
ASSAULT OFFEN	ISES	6
Aggravated A	Assault	1
Simple Assa	ult	5
BURGLARY/BRE	AKING & ENTERING	5
Burglary/Bre	eaking & Entering	5
LARCENY/THEFT	OFFENSES	14
All Other La	ceny	2
Shoplifting		6
Theft From E	Building	1
Theft From N	Notor Vehicle	5
COUNTERFEITIN	G/FORGERY	1
Counterfeitin	ng/Forgery	1
DESTRUCTION/D	AMAGE/VANDALISM OF PROPERTY	Y 7
Destruction/	Damage/Vandalism of Property	7
FRAUD OFFENSE	ES .	1
False Preten	ses/Swindle/Confidence Game	1

## 2004

#### COUNTY

#### AGENCY

#### OFFENSE CATEGORY

OFFENSE

oming Co SO	TOTAL	202
SEX OFFENSES, N	IONFORCIBLE	1
Statutory Rap	e	1
ASSAULT OFFENS	SES	46
Aggravated A	ssault	5
Simple Assau	It	41
KIDNAPING/ABDU	CTION	1
Kidnaping/Ab	duction	1
ROBBERY		1
Robbery		1
BURGLARY/BREA	KING & ENTERING	113
Burglary/Brea	king & Entering	113
LARCENY/THEFT	OFFENSES	26
All Other Lard	eny	2
Purse-snatch	ing	1
Theft From B	uilding	12
Theft From M	otor Vehicle	8
Theft of Moto	r Vehicle Parts/Accessories	3
<b>MOTOR VEHICLE</b>	THEFT	9
Motor Vehicle	Theft	9
DESTRUCTION/DA	MAGE/VANDALISM OF PROPERTY	4
Destruction/D	amage/Vandalism of Property	4
DRUG/NARCOTIC	OFFENSES	1
Drug/Narcotic	Violations	1
WEST VIRGINIA TOT	Δ1	85,523

		# of ARRESTS	Adult Arrests	Juvenile Arrests
Barbour Coul	nty			
Barbour Co SO				
Simple Assault		8	8	0
Burglary/Breaking & Ent	ering	1	1	0
Destruction/Damage/Va		1	1	0
Drug/Narcotic Violations		2	2	0
Weapon Law Violations		2	2	0
Bad Checks		4	4	0
Driving Under The Influe	ence	3	3	0
Drunkenness		4	4	0
All Other Offenses		5	5	0
Others		1	1	0
Barbour Co SO	TOTAL	31	31	0
<b>Belington PD</b>				
Driving Under The Influe	ence	2	2	0
Belington PD	TOTAL	2	2	0
DNR - 1 - Barbour				
Weapon Law Violations		1	1	0
All Other Offenses		25	23	2
DNR - 1 - Barbour	TOTAL	26	24	2
Philippi PD				
Aggravated Assault		5	4	1
Simple Assault		34	32	2
Intimidation		3	2	1
Burglary/Breaking & Ent	ering	2	2	0
Destruction/Damage/Va	ndalism of Property	3	2	1
Shoplifting		10	9	1
Theft From Building		3	1	2
Theft From Motor Vehicle	le	1	0	1
Stolen Property Offense	s	1	1	0
Drug/Narcotic Violations	i	11	11	0
Disorderly Conduct		17	17	0
Driving Under The Influe	ence	8	8	0
Drunkenness		2	2	0
Liquor Law Violations		21	17	4
Trespass of Real Proper	rty	6	5	1
All Other Offenses		10	10	0
Philippi PD	TOTAL	137	123	14

	# of ARRESTS	Adult Arrests	Juvenile Arrest
Philippi SP			
Forcible Rape	1	1	0
Aggravated Assault	5	4	1
Simple Assault	28	27	1
Intimidation	1	1	0
Burglary/Breaking & Entering	7	1	6
Counterfeiting/Forgery	1	1	0
Destruction/Damage/Vandalism of Property	5	5	0
Welfare Fraud	1	1	0
Theft From Building	3	3	0
Motor Vehicle Theft	3	3	0
Stolen Property Offenses	1	1	0
Drug/Narcotic Violations	18	16	2
Drug Equipment Violations	1	1	0
Weapon Law Violations	2	2	0
Bad Checks	3	3	0
Driving Under The Influence	19	19	0
Family Offenses (Nonviolent)	1	1	0
Liquor Law Violations	7	6	1
Trespass of Real Property	1	1	0
All Other Offenses	13	13	0
Others	1	1	0
nilippi SP TOTAL	122	111	11
arbour County TOTAL	318	291	27

		# of ARRESTS	Adult Arrests	Juvenile Arrests
Berkeley Co SO		<b>_</b>		
Aggravated Assault		16	13	3
Simple Assault		1	1	0
Intimidation		2	1	1
Kidnaping/Abduction		1	1	0
Robbery		1	1	0
Counterfeiting/Forgery		1	1	0
Destruction/Damage/Vandalisr	n of Property	1	1	0
False Pretenses/Swindle/Confi		1	1	0
Shoplifting		4	4	0
Motor Vehicle Theft		1	1	0
Stolen Property Offenses		7	7	0
Drug/Narcotic Violations		3	3	0
Disorderly Conduct		1	1	0
Driving Under The Influence		10	9	1
Drunkenness		1	1	0
All Other Offenses		9	9	0
Others		1	1	0
Berkeley Co SO	TOTAL	61	<b>56</b>	5
DNR - 2 - Berkeley				
Drug/Narcotic Violations		6	6	0
Weapon Law Violations		1	1	0
Trespass of Real Property		1	1	0
All Other Offenses		133	127	6
DNR - 2 - Berkeley	TOTAL	141	135	6

	# of ARRESTS	Adult Arrests	Juvenile Arrests
Martinsburg PD			
Forcible Sodomy	1	1	0
Sexual Assault With An Object	3	2	1
Aggravated Assault	36	30	6
Simple Assault	160	141	19
Intimidation	9	9	0
Robbery	11	11	0
Arson	3	2	1
Burglary/Breaking & Entering	22	15	7
Counterfeiting/Forgery	35	34	1
Destruction/Damage/Vandalism of Property	44	29	15
False Pretenses/Swindle/Confidence Game	11	11	0
Credit Card/Automatic Teller Fraud	3	3	0
Impersonation	1	1	0
Shoplifting	316	199	117
Motor Vehicle Theft	3	3	0
Stolen Property Offenses	13	13	0
Drug/Narcotic Violations	138	126	12
Drug Equipment Violations	1	0	1
Prostitution	4	4	0
Assisting or Promoting Prostitution	2	2	0
Weapon Law Violations	12	7	5
Bad Checks	2	2	0
Curfew/Loitering/Vagrancy Violations	27	9	18
Disorderly Conduct	112	103	9
Driving Under The Influence	98	98	0
Drunkenness	343	341	2
Family Offenses (Nonviolent)	5	5	0
Liquor Law Violations	137	132	5
Runaway	9	0	9
Trespass of Real Property	37	30	7
All Other Offenses	522	486	36
Others	49	40	9
lartinsburg PD TOTAL	2,169	1,889	280

	# of ARRESTS	Adult Arrests	Juvenile Arrests
Martinsburg SP	_		
Murder and Nonnegligent Manslaughter	4	4	0
Forcible Sodomy	2	1	1
Sexual Assault With An Object	4	4	0
Forcible Fondling	6	6	0
Statutory Rape	2	2	0
Aggravated Assault	46	42	4
Simple Assault	85	82	3
Intimidation	29	25	4
Kidnaping/Abduction	3	3	0
Robbery	2	2	0
Arson	1	1	0
Burglary/Breaking & Entering	29	26	3
Counterfeiting/Forgery	18	18	0
Destruction/Damage/Vandalism of Property	21	18	3
False Pretenses/Swindle/Confidence Game	5	4	1
Impersonation	1	1	0
Shoplifting	4	3	1
Theft From Building	15	12	3
Theft From Motor Vehicle	8	8	0
Motor Vehicle Theft	11	8	3
Stolen Property Offenses	25	25	0
Drug/Narcotic Violations	198	184	14
Drug Equipment Violations	6	5	1
Weapon Law Violations	8	7	1
Bad Checks	1	1	0
Disorderly Conduct	8	7	1
Driving Under The Influence	364	361	3
Drunkenness	28	26	2
Family Offenses (Nonviolent)	2	2	0
Liquor Law Violations	66	46	20
Trespass of Real Property	4	4	0
All Other Offenses	89	81	8
Others	9	8	1
Martinsburg SP TOTAL	1,104	1,027	77
tf Eastern Panhandle Dru			
Drug/Narcotic Violations	17	17	0
Pornography/Obscene Material	1	1	0
All Other Offenses	1	1	0
f Eastern Panhandle Drug & VTOTAL	19	19	0
BERKELEY County TOTAL	3,494	3,126	368
Boone County			

		# of ARRESTS	Adult Arrests	Juvenile Arrests
Boone Co SO				
Aggravated Assault		2	2	0
Simple Assault		5	5	0
Intimidation		1	1	0
Shoplifting		1	1	0
Drug/Narcotic Violation	ns .	1	1	0
Weapon Law Violations	S	1	1	0
Bad Checks		5	5	0
Driving Under The Influ	ience	5	5	0
All Other Offenses		2	2	0
Others		1	1	0
Boone Co SO	TOTAL	24	24	0
Danville SP				
Forcible Fondling		1	1	0
Incest		2	2	0
Aggravated Assault		7	7	0
Simple Assault		49	46	3
Intimidation		10	9	1
Kidnaping/Abduction		1	1	0
Robbery		1	1	0
Arson		1	1	0
Burglary/Breaking & Er	ntering	4	4	0
Counterfeiting/Forgery	-	13	12	1
Destruction/Damage/V	andalism of Property	8	6	2
False Pretenses/Swind	lle/Confidence Game	6	6	0
Impersonation		1	1	0
Wire Fraud		3	3	0
Shoplifting		11	11	0
Theft From Building		3	3	0
Theft From Motor Vehi	cle	3	3	0
Theft of Motor Vehicle	Parts/Accessories	1	1	0
Motor Vehicle Theft		2	2	0
Stolen Property Offens	es	2	2	0
Drug/Narcotic Violation	ns .	44	44	0
Weapon Law Violations	S	1	1	0
Driving Under The Influ	ience	35	34	1
Drunkenness		2	2	0
Family Offenses (Nonv	riolent)	2	2	0
Liquor Law Violations		1	0	1
Trespass of Real Prop	erty	4	4	0
All Other Offenses		39	36	3
Others		10	10	0
Danville SP	TOTAL	267	255	12

## 

		# of ARRESTS	Adult Arrests	Juvenile Arrests
DNR - 4 - Boone		<u> </u>		
Weapon Law Violations		7	7	0
All Other Offenses		77	68	8
DNR - 4 - Boone	TOTAL	84	75	8
Madison PD				
Statutory Rape		1	1	0
Simple Assault		4	4	0
False Pretenses/Swindle	/Confidence Game	3	3	0
Driving Under The Influer	nce	5	5	0
Madison PD	TOTAL	13	13	0
Whitesville SP				
Aggravated Assault		10	10	0
Simple Assault		14	13	1
Robbery		2	2	0
Burglary/Breaking & Ente	ering	2	2	0
Destruction/Damage/Vandalism of Property		4	2	2
Shoplifting		3	3	0
Motor Vehicle Theft		1	1	0
Drug/Narcotic Violations		45	42	3
Drug Equipment Violation	าร	4	4	0
Weapon Law Violations		5	5	0
Disorderly Conduct		5	5	0
Driving Under The Influer	nce	7	7	0
Drunkenness		4	4	0
Family Offenses (Nonviol	lent)	2	2	0
Liquor Law Violations		8	8	0
All Other Offenses		13	9	4
Others		6	5	1
Whitesville SP	TOTAL	135	124	11
Boone County	TOTAL	523	491	31

		# of ARRESTS	Adult Arrests	Juvenile Arrests
<b>Braxton Co SO</b>				
Forcible Rape		2	2	0
Aggravated Assault		10	10	0
Simple Assault		17	17	0
Intimidation		4	4	0
Burglary/Breaking & En	tering	1	1	0
Counterfeiting/Forgery		1	1	0
Destruction/Damage/Va	indalism of Property	7	7	0
False Pretenses/Swindle	e/Confidence Game	2	2	0
Motor Vehicle Theft		1	1	0
Drug/Narcotic Violations	3	10	10	0
Drug Equipment Violation	ons	5	5	0
Weapon Law Violations		1	1	0
Disorderly Conduct		1	1	0
Driving Under The Influence	ence	28	28	0
Drunkenness		2	2	0
Liquor Law Violations		1	1	0
Trespass of Real Prope	rty	1	1	0
All Other Offenses		8	8	0
Others		4	4	0
<b>Braxton Co SO</b>	TOTAL	106	106	0
DNR - 3 - Braxton				
Destruction/Damage/Vandalism of Property		1	1	0
Weapon Law Violations		1	1	0
All Other Offenses		69	63	5
DNR - 3 - Braxton	TOTAL	71	65	5

			# of ARRESTS	Adult Arrests	Juvenile Arrests
Sutton S	P				
Incest			1	1	0
Aggravate	ed Assault		2	2	0
Simple As	ssault		13	13	0
Intimidation	on		1	1	0
Kidnaping	g/Abduction		1	1	0
Burglary/E	Breaking & Enteri	ng	5	5	0
Destruction	on/Damage/Vand	alism of Property	4	4	0
False Pre	tenses/Swindle/C	Confidence Game	2	2	0
Shoplifting	g		3	3	0
Theft From	m Building		1	1	0
Theft From Motor Vehicle			2	2	0
Drug/Narcotic Violations		31	30	1	
Driving Under The Influence Drunkenness		e	20	19	1
		3	3	0	
Liquor La	w Violations		2	0	2
Trespass	of Real Property		1	1	0
All Other	Offenses		22	21	1
Others			2	2	0
Sutton SP		TOTAL	116	111	5
Braxton	County	TOTAL	293	282	10
Brooke	Count	У			
Bethany	PD				
Driving U	nder The Influenc	ee	4	4	0
<b>Bethany PD</b>	)	TOTAL	4	4	0

		# of ARRESTS	Adult Arrests	Juvenile Arrests
Brooke Co SO				
Forcible Rape		1	1	0
Forcible Fondling		1	1	0
Statutory Rape		1	1	0
Aggravated Assault		3	3	0
Simple Assault		25	25	0
Intimidation		1	1	0
Arson		1	1	0
Burglary/Breaking & En	tering	4	4	0
Counterfeiting/Forgery	-	5	5	0
Destruction/Damage/Va	andalism of Property	6	6	0
False Pretenses/Swindl	e/Confidence Game	1	1	0
Credit Card/Automatic	Teller Fraud	1	1	0
Drug/Narcotic Violations	3	26	26	0
Weapon Law Violations		1	1	0
Bad Checks		8	8	0
Driving Under The Influ	ence	64	64	0
Liquor Law Violations		4	4	0
Trespass of Real Prope	erty	1	1	0
All Other Offenses		49	49	0
Others		7	7	0
<b>Brooke Co SO</b>	TOTAL	210	210	0
DNR - 1 - Brooke				
Drug/Narcotic Violations	3	2	2	0
Weapon Law Violations		5	5	0
All Other Offenses		46	41	3
DNR - 1 - Brooke	TOTAL	53	48	3
Follansbee PD				
Aggravated Assault		2	2	0
Simple Assault		12	12	0
Intimidation		1	1	0
Burglary/Breaking & Entering		1	1	0
False Pretenses/Swindle/Confidence Game		1	1	0
Motor Vehicle Theft		1	1	0
Stolen Property Offenses		2	2	0
Driving Under The Influ	ence	1	1	0
Drunkenness		1	1	0
All Other Offenses		2	2	0
Follansbee PD	TOTAL	24	24	0

		# of ARRESTS	Adult Arrests	Juvenile Arrests
Wellsburg PD		_		
Disorderly Conduct		2	2	0
Driving Under The Influer	nce	13	13	0
All Other Offenses		8	8	0
Wellsburg PD	TOTAL	23	23	0
Wellsburg SP				
Aggravated Assault		3	2	1
Simple Assault		5	4	1
Intimidation		3	2	1
Counterfeiting/Forgery		1	1	0
False Pretenses/Swindle	/Confidence Game	2	2	0
Drug/Narcotic Violations		5	5	0
Weapon Law Violations		1	0	1
Driving Under The Influer		18	17	1
Family Offenses (Nonviol		2	2	0
Trespass of Real Propert	У	1	1	0
All Other Offenses		3	3	0
Others		1	1	0
Wellsburg SP	TOTAL	45	40	5
Brooke County	TOTAL	359	349	8
Cabell Coun	ntv			
Barboursville PD				
Aggravated Assault		1	1	0
Simple Assault		15	12	3
Intimidation		1	1	0
Burglary/Breaking & Ente	ering	4	3	1
Destruction/Damage/Van	dalism of Property	5	3	2
False Pretenses/Swindle	/Confidence Game	2	2	0
Credit Card/Automatic Te	eller Fraud	2	2	0
Shoplifting		134	101	33
Theft From Motor Vehicle	)	1	0	1
Motor Vehicle Theft		1	0	1
Drug/Narcotic Violations		29	26	3
Weapon Law Violations		2	2	0
Disorderly Conduct		1	1	0
Driving Under The Influer	nce	29	29	0
Drunkenness		9	9	0
Liquor Law Violations		2	2	0
All Other Offenses		54	54	0
Others  Barboursville PD	TOTAL	203	1 249	0 44
Darboursville PD	IUIAL	293	249	44

		# of ARRESTS	Adult Arrests	Juvenile Arrests
Cabell Co SO			<u> </u>	
Simple Assault		1	1	0
Shoplifting		2	2	0
Drug/Narcotic Violations		7	7	0
Disorderly Conduct		2	2	0
Driving Under The Influence	e	24	24	0
Drunkenness		27	27	0
All Other Offenses		1,130	1,071	36
Others		1	1	0
Cabell Co SO	TOTAL	1,194	1,135	36
DNR - 5 - Cabell				
	llism of Property	1	1	0
Drug/Narcotic Violations		1	1	0
Weapon Law Violations		2	2	0
All Other Offenses		58	56	1
DNR - 5 - Cabell	TOTAL	62	60	1
FIRE MARSHAL - Cal	pell			
Arson		1	1	0
FIRE MARSHAL - Cabell	TOTAL	1	1	0

		# of ARRESTS	Adult Arrests	Juvenile Arrests
<b>Huntington PD</b>				
Murder and Nonneglig	ent Manslaughter	2	1	1
Forcible Rape		2	2	0
Aggravated Assault		22	19	3
Simple Assault		266	235	31
Intimidation		1	1	0
Kidnaping/Abduction		4	4	0
Robbery		24	20	4
Arson		1	1	0
Burglary/Breaking & E	ntering	41	39	2
Counterfeiting/Forgery	•	29	29	0
Destruction/Damage/V	andalism of Property	15	12	3
False Pretenses/Swind	dle/Confidence Game	2	2	0
Credit Card/Automatic	Teller Fraud	2	2	0
Shoplifting		40	35	5
Motor Vehicle Theft		21	20	1
Stolen Property Offens	ses	23	23	0
Drug/Narcotic Violation	ns	269	255	14
Drug Equipment Violat	tions	6	6	0
Prostitution		43	43	0
Weapon Law Violation	S	26	26	0
Bad Checks		53	53	0
Disorderly Conduct		104	96	7
Driving Under The Influ	uence	261	259	1
Drunkenness		183	177	5
Liquor Law Violations		136	131	5
Peeping Tom		1	0	1
Runaway		2	0	2
Trespass of Real Prop	erty	14	11	3
All Other Offenses		511	488	23
Others		38	27	11
Huntington PD	TOTAL	2,142	2,017	122

		# of ARRESTS	Adult Arrests	Juvenile Arrests
<b>Huntington SP</b>		_		
Forcible Sodomy		1	0	1
Sexual Assault With A	An Object	1	0	1
Statutory Rape		1	0	1
Aggravated Assault		4	4	0
Simple Assault		66	63	3
Intimidation		6	6	0
Kidnaping/Abduction		1	1	0
Burglary/Breaking & E	Entering	4	4	0
Counterfeiting/Forger	y	11	11	0
Destruction/Damage/	Vandalism of Property	4	4	0
False Pretenses/Swin	dle/Confidence Game	9	9	0
Credit Card/Automatic	c Teller Fraud	3	3	0
Impersonation		1	1	0
Wire Fraud		1	1	0
Shoplifting		171	124	47
Theft of Motor Vehicle	e Parts/Accessories	1	1	0
Motor Vehicle Theft		3	3	0
Stolen Property Offen	ses	12	12	0
Drug/Narcotic Violatic	ons	150	143	7
Assisting or Promoting	g Prostitution	1	1	0
Weapon Law Violation	ns	6	6	0
<b>Disorderly Conduct</b>		1	1	0
Driving Under The Inf	luence	79	76	3
Drunkenness		3	3	0
Liquor Law Violations		11	10	1
Runaway		1	0	1
All Other Offenses		41	39	2
Others		14	13	1
Huntington SP	TOTAL	607	539	68

	# of ARRESTS	Adult Arrests	Juvenile Arrests
Marshall Univ Police	_		
Aggravated Assault	1	1	0
Simple Assault	4	3	1
Burglary/Breaking & Entering	2	2	0
Destruction/Damage/Vandalism of Property	1	1	0
False Pretenses/Swindle/Confidence Game	1	1	0
Shoplifting	2	2	0
Theft From Motor Vehicle	1	1	0
Stolen Property Offenses	2	2	0
Drug/Narcotic Violations	73	73	0
Weapon Law Violations	1	1	0
Disorderly Conduct	2	2	0
Driving Under The Influence	8	8	0
Drunkenness	11	11	0
Liquor Law Violations	166	161	5
All Other Offenses	2	2	0
Others	1	1	0
Marshall Univ Police TOTAL	278	272	6
Milton PD			
Simple Assault	5	5	0
Shoplifting	1	0	1
Theft From Building	1	1	0
Drug/Narcotic Violations	2	2	0
Driving Under The Influence	14	14	0
Drunkenness	6	6	0
All Other Offenses	2	2	0
Milton PD TOTAL	31	30	1
tf Huntington Drug & Vio			
Stolen Property Offenses	1	1	0
Drug/Narcotic Violations	23	23	0
All Other Offenses	1	1	0
tf Huntington Drug & Vio CrimTOTAL	25	25	0
CABELL County TOTAL	4,633	4,328	278
Calhoun County			
DNR - 6 - Calhoun			
Driving Under The Influence	1	1	0
Drunkenness	1	1	0
Trespass of Real Property	6	6	0
All Other Offenses	37	36	1
DNR - 6 - Calhoun TOTAL	45	44	1

			# of ARRESTS	Adult Arrests	Juvenile Arrests
Grantsville SP	)		_		
Forcible Rape			1	1	0
Aggravated Assa	ult		1	1	0
Simple Assault			6	6	0
Burglary/Breaking	a & Enterin	g	1	1	0
Destruction/Dama			3	3	0
Shoplifting	Ū		4	4	0
Drug/Narcotic Vic	lations		4	2	2
Bad Checks			2	2	0
Driving Under The	e Influence	<b>;</b>	9	9	0
Trespass of Real	Property		2	2	0
All Other Offense	s		2	1	1
Grantsville SP		TOTAL	35	32	3
Calhoun Co	unty	TOTAL	80	76	4
Clay	County	<u> </u>			
Clay Co SO					
Forcible Fondling			1	1	0
Aggravated Assa			2	2	0
Drug/Narcotic Vic			3	3	0
Clay Co SO		TOTAL	6	6	0
Clay SP					
Murder and Nonn	egligent M	lanslaughter	1	1	0
Aggravated Assa			11	10	1
Simple Assault			10	9	1
Arson			1	1	0
Burglary/Breaking	3 & Enterin	g	9	7	2
Counterfeiting/Fo	rgery		4	4	0
Destruction/Dama	age/Vanda	lism of Property	5	5	0
Shoplifting			1	1	0
Theft From Motor	Vehicle		1	1	0
Motor Vehicle The	eft		2	1	1
Drug/Narcotic Vic	lations		42	40	2
Weapon Law Viol	ations		2	2	0
Driving Under The	e Influence	<del>)</del>	23	23	0
Drunkenness			1	1	0
All Other Offense	s		18	18	0
Others			6	6	0
Clay SP		TOTAL	137	130	7

2	N	N	1
	•	•	_

		# of ARRESTS	Adult Arrests	Juvenile Arrests
DNR - 3 - Clay		_		
Drug/Narcotic Violations		1	1	0
All Other Offenses		36	34	2
DNR - 3 - Clay	TOTAL	37	35	2
Clay County	TOTAL	180	171	9
<b>Doddridge County</b>	1			
DNR - 6 - Doddridge				
All Other Offenses		14	14	0
DNR - 6 - Doddridge	TOTAL	14	14	0
West Union PD				
Aggravated Assault		1	1	0
Simple Assault		3	3	0
Intimidation		1	1	0
Driving Under The Influence		1	1	0
All Other Offenses		1	1	0
West Union PD	TOTAL	7	7	0
West Union SP				
Sexual Assault With An Obj	ect	1	1	0
Incest		1	1	0
Aggravated Assault		3	3	0
Simple Assault		15	15	0
Intimidation		1	1	0
Robbery	~	2 4	2 1	0
Burglary/Breaking & Enterin Destruction/Damage/Vanda		2	2	3 0
Motor Vehicle Theft	isin of Property	2	2	0
Drug/Narcotic Violations		4	3	1
Weapon Law Violations		1	1	0
Driving Under The Influence		10	9	1
Drunkenness		2	2	0
All Other Offenses		7	7	0
Others		1	1	0
West Union SP	TOTAL	<b>56</b>	51	5
Doddridge County	TOTAL	77	72	5
Fayette County	1			
Ansted PD				
Simple Assault		1	1	0
Driving Under The Influence		1	1	0
Ansted PD	TOTAL	2	2	0

		# of ARRESTS	Adult Arrests	Juvenile Arrests
DNR - 4 - Fayette		<u> </u>		
Stolen Property Offenses		1	1	0
All Other Offenses		58	55	2
Others		1	1	0
DNR - 4 - Fayette	TOTAL	60	57	2
Fayette Co SO				
Forcible Rape		1	1	0
Aggravated Assault		10	10	0
Simple Assault		40	40	0
Intimidation		6	6	0
Robbery		2	2	0
Arson		1	1	0
Burglary/Breaking & Entering		7	7	0
Counterfeiting/Forgery		1	1	0
Destruction/Damage/Vandalis	sm of Property	1	1	0
Theft From Motor Vehicle		2	2	0
Motor Vehicle Theft		2	2	0
Stolen Property Offenses		1	1	0
Drug/Narcotic Violations		1	1	0
Weapon Law Violations		1	1	0
Driving Under The Influence		5	5	0
Drunkenness		2	2	0
Trespass of Real Property		1	1	0
Others		1	1	0
Fayette Co SO	TOTAL	85	85	0
Fayetteville PD				
Simple Assault		1	1	0
Driving Under The Influence		4	4	0
Fayetteville PD	TOTAL	5	5	0
Gauley Bridge SP				
Simple Assault		7	7	0
Shoplifting		1	1	0
Drug/Narcotic Violations		5	5	0
Weapon Law Violations		1	1	0
Driving Under The Influence		3	3	0
All Other Offenses		9	9	0
Others		1	1	0
Gauley Bridge SP	TOTAL	27	27	0

	# of ARRESTS	Adult Arrests	Juvenile Arrests
Montgomery PD			
Aggravated Assault	2	2	0
Simple Assault	14	12	2
Intimidation	3	3	0
Robbery	1	1	0
Destruction/Damage/Vandalism of Property	5	4	1
Shoplifting	3	3	0
Theft From Coin Operated Machine or Device	1	1	0
Drug/Narcotic Violations	1	1	0
Weapon Law Violations	1	0	1
Curfew/Loitering/Vagrancy Violations	5	3	2
Disorderly Conduct	20	20	0
Driving Under The Influence	2	2	0
Drunkenness	14	14	0
Liquor Law Violations	5	5	0
Trespass of Real Property	1	1	0
All Other Offenses	2	2	0
Others	1	1	0
ontgomery PD TOTAL	81	75	6
Oak Hill SP			
Aggravated Assault	1	1	0
Simple Assault	10	10	0
Robbery	2	1	1
Burglary/Breaking & Entering	1	1	0
Counterfeiting/Forgery	1	1	0
Destruction/Damage/Vandalism of Property	5	5	0
Motor Vehicle Theft	2	2	0
Stolen Property Offenses	1	1	0
Drug/Narcotic Violations	1	1	0
Weapon Law Violations	1	1	0
Disorderly Conduct	2	2	0
Driving Under The Influence	42	42	0
Trespass of Real Property	1	1	0
All Other Offenses	9	9	0
ak Hill SP TOTAL	79	78	1

		# of ARRESTS	Adult Arrests	Juvenile Arrests
Smithers PD				
Aggravated Assault		2	2	0
Simple Assault		7	7	0
Intimidation		1	0	1
Robbery		1	1	0
Burglary/Breaking & Enteri	ng	3	3	0
Counterfeiting/Forgery		1	1	0
Destruction/Damage/Vand	alism of Property	6	2	4
Shoplifting		4	4	0
Drug/Narcotic Violations		1	1	0
Disorderly Conduct		2	2	0
Driving Under The Influence	e	2	2	0
Drunkenness		3	3	0
Smithers PD	TOTAL	33	28	5
Turnpike - Fayette				
Drug/Narcotic Violations		6	6	0
Driving Under The Influence	e	4	4	0
All Other Offenses		3	3	0
Turnpike - Fayette	TOTAL	13	13	0
Fayette County	TOTAL	385	370	14
Gilmer Count	У			
DNR - 6 - Gilmer				
All Other Offenses		26	24	2
DNR - 6 - Gilmer	TOTAL	26	24	2
Gilmer Co SO				
Simple Assault		1	1	0
Destruction/Damage/Vandalism of Property		1	1	0
Theft From Building		1	1	0
Driving Under The Influence	e	3	3	0
Others		1	1	0
Gilmer Co SO	TOTAL	7	7	0

		# of ARRESTS	Adult Arrests	Juvenile Arrests
Glenville PD		<u> </u>		
Aggravated Assault		1	1	0
Simple Assault		4	4	0
Burglary/Breaking & Enterio	na	4	4	0
Destruction/Damage/Vanda		1	1	0
Shoplifting	anom or reporty	1	1	0
Theft From Building		2	2	0
Theft of Motor Vehicle Part	s/Accessories	1	1	0
Disorderly Conduct		2	2	0
Driving Under The Influenc	e	5	<u>-</u> 5	0
Drunkenness		2	2	0
Liquor Law Violations		_ 5	3	2
All Other Offenses		1	1	0
Others		1	1	0
Glenville PD	TOTAL	-	-	2
	IOIAL	30	28	2
Glenville SP		4	4	•
Forcible Fondling		1	1	0
Aggravated Assault		1	1	0
Simple Assault		2	2	0
Intimidation		1	1	0
Robbery		2	2	0
Theft From Building		1	1	0
Motor Vehicle Theft		1	1	0
Drug/Narcotic Violations		10	10	0
Weapon Law Violations		1	1	0
Driving Under The Influenc		2	2	0
Family Offenses (Nonvioler	nt)	2	2	0
Liquor Law Violations		3	1	2
All Other Offenses		6	5	1
Others		1	1	0
Glenville SP	TOTAL	34	31	3
Glenville State College	ge			
Simple Assault		2	2	0
Weapon Law Violations		1	1	0
Glenville State College	TOTAL	3	3	0
Gilmer County	TOTAL	100	93	7
<b>Grant</b> Count	У			
DNR - 2 - Grant				
Drug/Narcotic Violations		1	1	0
All Other Offenses		51	46	4
DNR - 2 - Grant	TOTAL	52	47	4
2 2 0	I O I AL	<b>02</b>	71	7

		# of ARRESTS	Adult Arrests	Juvenile Arrests
Grant Co SO				
Statutory Rape		1	1	0
Aggravated Assault		3	3	0
Simple Assault		16	16	0
Intimidation		2	2	0
Burglary/Breaking & Ente	ering	9	9	0
Destruction/Damage/Var	ndalism of Property	3	3	0
Theft From Motor Vehicle	е	1	1	0
Drug/Narcotic Violations		1	1	0
Weapon Law Violations		1	1	0
Driving Under The Influe	nce	4	3	1
Family Offenses (Nonvio	lent)	1	1	0
All Other Offenses		6	6	0
Others		3	3	0
rant Co SO	TOTAL	51	50	1
Petersburg SP				
Forcible Fondling		1	1	0
Incest		2	2	0
Aggravated Assault		1	1	0
Simple Assault		9	9	0
Burglary/Breaking & Ente	ering	10	10	0
Counterfeiting/Forgery		1	1	0
Drug/Narcotic Violations		3	3	0
Weapon Law Violations		2	2	0
Bad Checks		2	2	0
Driving Under The Influe	nce	9	9	0
Family Offenses (Nonvio	lent)	5	5	0
Liquor Law Violations		1	1	0
Trespass of Real Proper	ty	1	1	0
All Other Offenses		6	5	1
Others		3	3	0
etersburg SP	TOTAL	56	55	1
f Potomac Highlan	d Druç			
Murder and Nonnegligen	t Manslaughter	1	1	0
Drug/Narcotic Violations		1	1	0
Drug/Narcotic violations	· · · · · · · · · · · · · · · · · · ·	2	2	0
Potomac Highland Dru	Ig & VIIOTAL			

		# of ARRESTS	Adult Arrests	Juvenile Arrests
DNR - 4 - Greenbrie	r	<u> </u>		
Burglary/Breaking & Ente		1	1	0
Drug/Narcotic Violations	·····g	5	5	0
Weapon Law Violations		4	4	0
All Other Offenses		187	169	14
DNR - 4 - Greenbrier	TOTAL	197	179	14
Greenbrier Co SO				
Aggravated Assault		17	17	0
Simple Assault		13	13	0
Intimidation		1	1	0
Burglary/Breaking & Ente	ring	2	2	0
Counterfeiting/Forgery		2	2	0
Destruction/Damage/Van	dalism of Property	1	1	0
Credit Card/Automatic Te	ller Fraud	1	1	0
Shoplifting		1	1	0
Theft From Building		4	4	0
Theft From Motor Vehicle	<b>!</b>	1	1	0
Motor Vehicle Theft		2	2	0
Drug/Narcotic Violations		4	4	0
Weapon Law Violations		1	1	0
Driving Under The Influen	ice	20	20	0
All Other Offenses		7	7	0
Greenbrier Co SO	TOTAL	77	77	0
Lewisburg PD				
Forcible Fondling		1	1	0
Aggravated Assault		1	1	0
Simple Assault		10	10	0
Burglary/Breaking & Ente	ring	4	4	0
Counterfeiting/Forgery		1	1	0
Destruction/Damage/Van	dalism of Property	1	1	0
False Pretenses/Swindle/	Confidence Game	1	1	0
Purse-snatching		1	1	0
Shoplifting		1	1	0
Theft From Building		1	1	0
Drug/Narcotic Violations		1	1	0
Weapon Law Violations		1	1	0
Bad Checks		1	1	0
Disorderly Conduct		1	1	0
Driving Under The Influen	ice	14	14	0
Drunkenness		1	1	0
Liquor Law Violations		3	3	0
All Other Offenses		5	5	0
Lewisburg PD	TOTAL	49	49	0

		# of ARRESTS	Adult Arrests	Juvenile Arrests
Lewisburg SP		<u>_</u>		
Aggravated Assault		5	5	0
Simple Assault		4	4	0
Intimidation		3	3	0
Counterfeiting/Forgery		1	1	0
Destruction/Damage/Va	andalism of Property	1	1	0
Shoplifting	-12	2	2	0
Motor Vehicle Theft		1	1	0
Drug/Narcotic Violations	3	5	5	0
Disorderly Conduct		1	1	0
Driving Under The Influe	ence	28	28	0
All Other Offenses		7	7	0
Others		4	4	0
Lewisburg SP	TOTAL	<b>62</b>	62	0
Rainelle PD	- <del></del>			-
Forcible Rape		1	1	0
Simple Assault		3	3	0
Driving Under The Influe	ence	5	5	0
Rainelle PD	TOTAL	9	9	0
Rainelle SP				
Simple Assault		8	7	1
Counterfeiting/Forgery		1	1	0
False Pretenses/Swindle	e/Confidence Game	1	0	1
Shoplifting		1	0	1
Motor Vehicle Theft		1	1	0
All Other Offenses		1	1	0
Rainelle SP	TOTAL	13	10	3
Ronceverte PD				
Forcible Fondling		1	1	0
Simple Assault		3	3	0
Intimidation		1	1	0
Counterfeiting/Forgery		1	1	0
Destruction/Damage/Va		1	1	0
Theft From Motor Vehic		1	1	0
Drug/Narcotic Violations	5	1	1	0
Disorderly Conduct		1	1	0
Driving Under The Influence	ence	1	1	0
Liquor Law Violations		2	2	0
All Other Offenses		8	8	0
Ronceverte PD	TOTAL	21	21	0

		# of ARRESTS	Adult Arrests	Juvenile Arrests
tf Greenbrier Co Drug	1			
Drug/Narcotic Violations	<u></u>	39	39	0
Greenbrier Co Drug	TOTAL	39	39	0
White Sulphur Spring	s PI			
Aggravated Assault		2	2	0
Simple Assault		9	9	0
Robbery		1	1	0
Burglary/Breaking & Entering	9	1	1	0
Destruction/Damage/Vandal	ism of Property	1	1	0
Drug/Narcotic Violations		1	1	0
Driving Under The Influence		18	18	0
Drunkenness		1	1	0
All Other Offenses		2	2	0
White Sulphur Springs PD	TOTAL	36	36	0
Greenbrier County	TOTAL	503	482	17
lampshire County	,			
Capon Bridge PD				
Simple Assault		2	2	0
Driving Under The Influence		2	2	0
apon Bridge PD	TOTAL	4	4	0
DNR - 2 - Hampshire				
Simple Assault		1	1	0
Drug/Narcotic Violations		1	1	0
All Other Offenses		127	125	2
NR - 2 - Hampshire	TOTAL	129	127	2

	# of ARRESTS	Adult Arrests	Juvenile Arrests
Hampshire Co SO			
Murder and Nonnegligent Manslaughter	1	1	0
Aggravated Assault	15	15	0
Simple Assault	17	17	0
Intimidation	2	1	1
Burglary/Breaking & Entering	2	2	0
Counterfeiting/Forgery	1	1	0
Destruction/Damage/Vandalism of Property	4	4	0
False Pretenses/Swindle/Confidence Game	1	1	0
Motor Vehicle Theft	4	4	0
Stolen Property Offenses	1	1	0
Drug/Narcotic Violations	28	28	0
Drug Equipment Violations	1	1	0
Bad Checks	2	2	0
Driving Under The Influence	54	54	0
Drunkenness	6	6	0
Family Offenses (Nonviolent)	1	1	0
Liquor Law Violations	6	2	4
All Other Offenses	23	17	6
Others	3	3	0
Hampshire Co SO TOTAL	172	161	11
Romney PD			
Aggravated Assault	8	8	0
Simple Assault	5	5	0
Burglary/Breaking & Entering	1	1	0
Destruction/Damage/Vandalism of Property	2	2	0
Theft From Building	1	1	0
Theft From Motor Vehicle	3	0	3
Drug/Narcotic Violations	2	2	0
Disorderly Conduct	11	11	0
Driving Under The Influence	6	6	0
Drunkenness	5	5	0
Liquor Law Violations	3	2	1
All Other Offenses	2	2	0
Others	2	2	0
Romney PD TOTAL	51	47	4

		<del></del>		
		# of ARRESTS	Adult Arrests	Juvenile Arrests
Romney SP				
Murder and Nonnegligent Man	slaughter	1	1	0
Forcible Rape		1	1	0
Forcible Sodomy		1	1	0
Forcible Fondling		2	2	0
Statutory Rape		1	1	0
Aggravated Assault		10	10	0
Simple Assault		72	72	0
Intimidation		10	10	0
Arson		1	1	0
Burglary/Breaking & Entering		6	6	0
Counterfeiting/Forgery		5	5	0
Destruction/Damage/Vandalisr	m of Property	4	4	0
False Pretenses/Swindle/Confi		5	5	0
Shoplifting		2	2	0
Motor Vehicle Theft		3	3	0
Stolen Property Offenses		2	2	0
Drug/Narcotic Violations		32	32	0
Weapon Law Violations		4	4	0
Disorderly Conduct		1	1	0
Driving Under The Influence		64	64	0
Drunkenness		6	6	0
Family Offenses (Nonviolent)		4	4	0
Liquor Law Violations		19	18	1
Trespass of Real Property		1	1	0
All Other Offenses		40	38	2
Others		7	7	0
Romney SP	TOTAL	304	301	3
-				-
Hampshire County	TOTAL	660	640	20
Hancock County				
Chester PD				
Simple Assault		7	6	1
Drug/Narcotic Violations		1	1	0
Disorderly Conduct		3	3	0
Driving Under The Influence		3	3	0
Drunkenness		1	1	0
All Other Offenses		7	7	0
Chester PD	TOTAL	22	21	1
DNR - 1 - Hancock				
Weapon Law Violations		2	2	0
All Other Offenses		23	21	2
	TOTAL			
DNR - 1 - Hancock	TOTAL	25	23	2

		# of ARRESTS	Adult Arrests	Juvenile Arrests
Hancock Co SO				
Aggravated Assault		4	4	0
Simple Assault		24	23	1
Intimidation		1	1	0
Robbery		1	1	0
Burglary/Breaking & Entering	J	2	2	0
Destruction/Damage/Vandali	sm of Property	1	1	0
Theft From Motor Vehicle		2	2	0
Drug/Narcotic Violations		4	4	0
Disorderly Conduct		4	4	0
Driving Under The Influence		81	81	0
Drunkenness		5	4	1
Liquor Law Violations		3	1	2
Trespass of Real Property		4	4	0
All Other Offenses		5	5	0
Others		2	2	0
Hancock Co SO	TOTAL	143	139	4
New Cumberland PD				
Sexual Assault With An Obje	ect	1	1	0
Simple Assault		5	4	1
Stolen Property Offenses		1	1	0
Drug/Narcotic Violations		17	16	0
Weapon Law Violations		1	1	0
Disorderly Conduct		3	3	0
Driving Under The Influence		51	50	1
Liquor Law Violations		1	1	0
All Other Offenses		1	1	0
New Cumberland PD	TOTAL	81	78	2
New Cumberland SP				
Aggravated Assault		2	2	0
Simple Assault		1	1	0
Destruction/Damage/Vandali	sm of Property	1	1	0
False Pretenses/Swindle/Con	nfidence Game	1	1	0
Disorderly Conduct		1	1	0
Driving Under The Influence		65	65	0
Drunkenness		1	1	0
All Other Offenses		5	5	0
New Cumberland SP	TOTAL	77	77	0
tf Hancock-Brooke D	rug			
Counterfeiting/Forgery		1	1	0
Drug/Narcotic Violations		27	27	0
tf Hancock-Brooke Drug	TOTAL	28	28	0
•				

			# of ARRESTS	Adult Arrests	Juvenile Arrests
Weirton P	D				L
Bad Check	S		4	4	0
Disorderly (	Conduct		18	18	0
Driving Und	der The Influence		64	64	0
Drunkenne	ss		38	38	0
Liquor Law	Violations		1	1	0
-	of Real Property		3	3	0
All Other O	ffenses		35	34	0
Weirton PD		TOTAL	163	162	0
Hancock	County	TOTAL	539	528	9
Hardy	County	1			
DNR - 2 -	Hardy				
Drug/Narco	otic Violations		3	3	0
Driving Und	der The Influence		1	1	0
All Other O	ffenses		114	110	1
Others			1	1	0
DNR - 2 - Har	dy	TOTAL	119	115	1
Hardy Co	SO				
Aggravated	d Assault		7	7	0
Simple Ass			4	4	0
Intimidation	า		2	2	0
Burglary/Br	reaking & Entering	g	2	2	0
Drug/Narco	otic Violations		1	1	0
Drug Equip	ment Violations		3	3	0
Driving Und	der The Influence		23	23	0
All Other O	ffenses		4	4	0
Hardy Co SO	)	TOTAL	46	46	0

# of ARRESTS	Adult Arrests	Juvenile Arrests
6	6	0
15	15	0
3	3	0
4	4	0
3	3	0
8	7	1
1	1	0
4	4	0
1	1	0
1	1	0
1	1	0
37	37	0
1	1	0
1	1	0
3	3	0
2	2	0
91	90	1
3	3	0
8	8	0
29	28	1
5	5	0
1	1	0
1	1	0
10	10	0
2	2	0
2	2	0
4	4	0
4	4	0
4	4	0
3	3	0
4	4	0
15	15	0
2	2	0
12	12	0
1	1	0
6	5	1
17	17	0
2	2	0
135	133	2
	6 15 3 4 3 8 1 4 1 1 1 37 1 1 3 2 91 3 8 29 5 1 1 10 2 2 4 4 4 3 4 15 2 12 1 6 17 2	6 6 15 15 3 4 4 4 4 4 4 4 4 4 4 4 4 4 4 4 4 4 4

Mardensville PD				# of ARRESTS	Adult Arrests	Juvenile Arrests
Simple Assault	Warden	sville PD		<u> </u>		
Simple Assault				1	1	0
Burglary/Breaking & Entering   1				1	1	
Impersonation	· ·		ng	1	1	0
Hardy   County   TOTAL   7   7   7   0     Hardy   County   TOTAL   398   391   4     Harrison   County				1	1	0
Hardy   County   TOTAL   398   391   4			e	3	3	0
Bridgeport PD	Wardensvi	lle PD	TOTAL	7	7	0
Murder and Nonnegligent Manslaughter	Hardy	County	TOTAL	398	391	4
Murder and Nonnegligent Manslaughter         1         1         0           Aggravated Assault         4         4         4           Simple Assault         24         23         1           Intrimidation         2         2         2           Kidnaping/Abduction         1         1         1         0           Robbery         1         1         1         0           Burglary/Breaking & Entering         4         1         3         0           Counterfeiting/Forgery         8         8         0         0           Destruction/Damage/Vandalism of Property         4         4         0         0         1         1         3         0	Harriso	n Count	у			
Aggravated Assault       4       4       0         Simple Assault       24       23       1         Intimidation       2       2       0         Kidnaping/Abduction       1       1       1       0         Robbery       1       1       1       0         Burglary/Breaking & Entering       4       1       3         Counterfeiting/Forgery       8       8       0         Destruction/Damage/Vandalism of Property       4       4       0         False Pretenses/Swindle/Confidence Game       6       6       0         Credit Card/Automatic Teller Fraud       6       6       0         Credit Card/Automatic Teller Fraud       6       6       0         Purse-snatching       2       0       2         Shoplifting       50       33       17         Theft From Motor Vehicle       2       2       0         Theft of Motor Vehicle Parts/Accessories       2       0       2         Motor Vehicle Theft       3       1       2         Drug/Narcotic Violations       2       1       1         Weapon Law Violations       2       1       1         Disorde	Bridgep	ort PD				
Simple Assault         24         23         1           Intimidation         2         2         0           Kidnaping/Abduction         1         1         1         0           Robbery         1         1         1         0           Burglary/Breaking & Entering         4         1         3           Counterfeiting/Forgery         8         8         0           Destruction/Damage/Vandalism of Property         4         4         0           False Pretenses/Swindle/Confidence Game         6         6         0           Credit Card/Automatic Teller Fraud         6         6         0           Purse-snatching         2         0         2           Shoplifting         50         33         17           Theft From Motor Vehicle         2         2         0           Theft of Motor Vehicle Parts/Accessories         2         0         2           Motor Vehicle Theft         3         1         2           Drug/Narcotic Violations         2         1         1           Weapon Law Violations         2         1         1           Disorderly Conduct         1         1         1	Murder a	and Nonnegligent N	Manslaughter	1	1	0
Intimidation         2         2         0           Kidnaping/Abduction         1         1         0           Robbery         1         1         1         0           Burglary/Breaking & Entering         4         1         3           Counterfeiting/Forgery         8         8         0           Destruction/Damage/Vandalism of Property         4         4         0           False Pretenses/Swindle/Confidence Game         6         6         0           Credit Card/Automatic Teller Fraud         6         6         0           Credit Card/Automatic Teller Fraud         6         6         0           Purse-snatching         2         0         2           Shoplifting         50         33         17           Theft From Motor Vehicle         2         2         0           Theft of Motor Vehicle Parts/Accessories         2         0         2           Motor Vehicle Theft         3         1         2           Drug/Narcotic Violations         20         19         1           Weapon Law Violations         2         1         1           Disorderly Conduct         1         1         1	Aggrava	ted Assault		4	4	0
Kidnaping/Abduction       1       1       0         Robbery       1       1       0         Burglary/Breaking & Entering       4       1       3         Counterfeiting/Forgery       8       8       0         Destruction/Damage/Vandalism of Property       4       4       0         False Pretenses/Swindle/Confidence Game       6       6       0         Credit Card/Automatic Teller Fraud       6       6       0         Purse-snatching       2       0       2         Shoplifting       50       33       17         Theft From Motor Vehicle       2       2       0         Theft of Motor Vehicle Parts/Accessories       2       0       2         Motor Vehicle Theft       3       1       2         Drug/Narcotic Violations       20       19       1         Weapon Law Violations       2       1       1         Disorderly Conduct       1       1       1         Driving Under The Influence       35       34       1         Drunkenness       11       1       0         Driving Under The Influence       35       34       1         Driving Under The Influence <td>Simple A</td> <td>Assault</td> <td></td> <td>24</td> <td>23</td> <td>1</td>	Simple A	Assault		24	23	1
Robbery         1         1         0           Burglary/Breaking & Entering         4         1         3           Counterfeiting/Forgery         8         8         0           Destruction/Damage/Vandalism of Property         4         4         0           False Pretenses/Swindle/Confidence Game         6         6         0           Credit Card/Automatic Teller Fraud         6         6         0           Purse-snatching         2         0         2           Shoplifting         50         33         17           Theft From Motor Vehicle         2         2         0           Theft of Motor Vehicle Parts/Accessories         2         0         2           Motor Vehicle Theft         3         1         2           Drug/Narcotic Violations         20         19         1           Weapon Law Violations         2         1         1           Disorderly Conduct         1         1         1           Driving Under The Influence         35         34         1           Driving Under The Influence         35         34         1           Driving Under The Influence         35         34         1	Intimidat	ion		2	2	0
Burglary/Breaking & Entering       4       1       3         Counterfeiting/Forgery       8       8       0         Destruction/Damage/Vandalism of Property       4       4       0         False Pretenses/Swindle/Confidence Game       6       6       0         Credit Card/Automatic Teller Fraud       6       6       0         Purse-snatching       2       0       2         Shoplifting       50       33       17         Theft From Motor Vehicle       2       2       0         Theft of Motor Vehicle Parts/Accessories       2       0       2         Motor Vehicle Theft       3       1       2         Drug/Narcotic Violations       20       19       1         Weapon Law Violations       2       1       1         Disorderly Conduct       1       1       0         Driving Under The Influence       35       34       1         Drunkenness       11       10       1         Family Offenses (Nonviolent)       1       1       0         Liquor Law Violations       10       8       2         All Other Offenses       97       85       12         Others	Kidnapin	g/Abduction		1	1	0
Counterfeiting/Forgery         8         8         0           Destruction/Damage/Vandalism of Property         4         4         0           False Pretenses/Swindle/Confidence Game         6         6         0           Credit Card/Automatic Teller Fraud         6         6         0           Purse-snatching         2         0         2           Shoplifting         50         33         17           Theft From Motor Vehicle         2         2         0           Theft of Motor Vehicle Parts/Accessories         2         0         2           Motor Vehicle Theft         3         1         2           Drug/Narcotic Violations         20         19         1           Weapon Law Violations         2         1         1           Disorderly Conduct         1         1         0           Driving Under The Influence         35         34         1           Drunkenness         11         1         0           1 Family Offenses (Nonviolent)         1         1         0           Liquor Law Violations         10         8         2           All Other Offenses         97         85         12 <td< td=""><td>Robbery</td><td></td><td></td><td>1</td><td>1</td><td>0</td></td<>	Robbery			1	1	0
Destruction/Damage/Vandalism of Property         4         4         0           False Pretenses/Swindle/Confidence Game         6         6         0           Credit Card/Automatic Teller Fraud         6         6         0           Purse-snatching         2         0         2           Shoplifting         50         33         17           Theft From Motor Vehicle         2         2         0           Theft of Motor Vehicle Parts/Accessories         2         0         2           Motor Vehicle Theft         3         1         2           Drug/Narcotic Violations         20         19         1           Weapon Law Violations         2         1         1           Disorderly Conduct         1         1         0           Driving Under The Influence         35         34         1           Drunkenness         11         10         1           Family Offenses (Nonviolent)         1         1         0           Liquor Law Violations         10         8         2           All Other Offenses         97         85         12           Others         100         62         38	Burglary	/Breaking & Enteri	ng	4	1	3
False Pretenses/Swindle/Confidence Game       6       6       0         Credit Card/Automatic Teller Fraud       6       6       0         Purse-snatching       2       0       2         Shoplifting       50       33       17         Theft From Motor Vehicle       2       2       0         Theft of Motor Vehicle Parts/Accessories       2       0       2         Motor Vehicle Theft       3       1       2         Drug/Narcotic Violations       20       19       1         Weapon Law Violations       2       1       1         Disorderly Conduct       1       1       0         Driving Under The Influence       35       34       1         Drunkenness       11       10       1         Family Offenses (Nonviolent)       1       1       0         Liquor Law Violations       10       8       2         All Other Offenses       97       85       12         Others       100       62       38	Counterf	feiting/Forgery		8	8	0
Credit Card/Automatic Teller Fraud       6       6       0         Purse-snatching       2       0       2         Shoplifting       50       33       17         Theft From Motor Vehicle       2       2       0         Theft of Motor Vehicle Parts/Accessories       2       0       2         Motor Vehicle Theft       3       1       2         Drug/Narcotic Violations       20       19       1         Weapon Law Violations       2       1       1         Disorderly Conduct       1       1       0         Driving Under The Influence       35       34       1         Drunkenness       11       10       1         Family Offenses (Nonviolent)       1       1       0         Liquor Law Violations       10       8       2         All Other Offenses       97       85       12         Others       100       62       38	Destruct	ion/Damage/Vanda	alism of Property	4	4	0
Purse-snatching       2       0       2         Shoplifting       50       33       17         Theft From Motor Vehicle       2       2       0         Theft of Motor Vehicle Parts/Accessories       2       0       2         Motor Vehicle Theft       3       1       2         Drug/Narcotic Violations       20       19       1         Weapon Law Violations       2       1       1         Disorderly Conduct       1       1       0         Driving Under The Influence       35       34       1         Drunkenness       11       10       1         Family Offenses (Nonviolent)       1       1       0         Liquor Law Violations       10       8       2         All Other Offenses       97       85       12         Others       100       62       38	False Pr	etenses/Swindle/C	onfidence Game	6	6	0
Shoplifting       50       33       17         Theft From Motor Vehicle       2       2       0         Theft of Motor Vehicle Parts/Accessories       2       0       2         Motor Vehicle Theft       3       1       2         Drug/Narcotic Violations       20       19       1         Weapon Law Violations       2       1       1         Disorderly Conduct       1       1       0         Driving Under The Influence       35       34       1         Drunkenness       11       10       1         Family Offenses (Nonviolent)       1       1       0         Liquor Law Violations       10       8       2         All Other Offenses       97       85       12         Others       100       62       38	Credit Ca	ard/Automatic Tell	er Fraud	6	6	0
Theft From Motor Vehicle       2       2       0         Theft of Motor Vehicle Parts/Accessories       2       0       2         Motor Vehicle Theft       3       1       2         Drug/Narcotic Violations       20       19       1         Weapon Law Violations       2       1       1         Disorderly Conduct       1       1       0         Driving Under The Influence       35       34       1         Drunkenness       11       10       1         Family Offenses (Nonviolent)       1       1       0         Liquor Law Violations       10       8       2         All Other Offenses       97       85       12         Others       100       62       38	Purse-sr	natching		2	0	2
Theft of Motor Vehicle Parts/Accessories       2       0       2         Motor Vehicle Theft       3       1       2         Drug/Narcotic Violations       20       19       1         Weapon Law Violations       2       1       1         Disorderly Conduct       1       1       0         Driving Under The Influence       35       34       1         Drunkenness       11       10       1         Family Offenses (Nonviolent)       1       1       0         Liquor Law Violations       10       8       2         All Other Offenses       97       85       12         Others       100       62       38	Shopliftir	ng		50	33	17
Motor Vehicle Theft       3       1       2         Drug/Narcotic Violations       20       19       1         Weapon Law Violations       2       1       1         Disorderly Conduct       1       1       0         Driving Under The Influence       35       34       1         Drunkenness       11       10       1         Family Offenses (Nonviolent)       1       1       0         Liquor Law Violations       10       8       2         All Other Offenses       97       85       12         Others       100       62       38	Theft Fro	om Motor Vehicle		2	2	0
Drug/Narcotic Violations       20       19       1         Weapon Law Violations       2       1       1         Disorderly Conduct       1       1       0         Driving Under The Influence       35       34       1         Drunkenness       11       10       1         Family Offenses (Nonviolent)       1       1       0         Liquor Law Violations       10       8       2         All Other Offenses       97       85       12         Others       100       62       38	Theft of I	Motor Vehicle Part	s/Accessories	2	0	2
Weapon Law Violations       2       1       1         Disorderly Conduct       1       1       0         Driving Under The Influence       35       34       1         Drunkenness       11       10       1         Family Offenses (Nonviolent)       1       1       0         Liquor Law Violations       10       8       2         All Other Offenses       97       85       12         Others       100       62       38	Motor Ve	ehicle Theft		3	1	2
Disorderly Conduct       1       1       0         Driving Under The Influence       35       34       1         Drunkenness       11       10       1         Family Offenses (Nonviolent)       1       1       0         Liquor Law Violations       10       8       2         All Other Offenses       97       85       12         Others       100       62       38	Drug/Na	rcotic Violations		20	19	1
Driving Under The Influence       35       34       1         Drunkenness       11       10       1         Family Offenses (Nonviolent)       1       1       0         Liquor Law Violations       10       8       2         All Other Offenses       97       85       12         Others       100       62       38	Weapon	Law Violations		2	1	1
Driving Under The Influence       35       34       1         Drunkenness       11       10       1         Family Offenses (Nonviolent)       1       1       0         Liquor Law Violations       10       8       2         All Other Offenses       97       85       12         Others       100       62       38	Disorder	ly Conduct		1	1	0
Drunkenness       11       10       1         Family Offenses (Nonviolent)       1       1       0         Liquor Law Violations       10       8       2         All Other Offenses       97       85       12         Others       100       62       38	Driving U	Jnder The Influence	e	35	34	1
Liquor Law Violations       10       8       2         All Other Offenses       97       85       12         Others       100       62       38				11	10	1
Liquor Law Violations       10       8       2         All Other Offenses       97       85       12         Others       100       62       38	Family C	Offenses (Nonviole	nt)	1	1	0
All Other Offenses 97 85 12 Others 100 62 38	-	•		10	8	
Others 100 62 38	•			97	85	
				100		
		PD	TOTAL	397	314	

		# of ARRESTS	Adult Arrests	Juvenile Arrests
ridgeport SP		_		
Murder and Nonneglige	nt Manslaughter	2	2	0
Negligent Manslaughter	·	1	1	0
Sexual Assault With An	Object	2	2	0
Aggravated Assault		9	9	0
Simple Assault		36	36	0
Intimidation		1	1	0
Burglary/Breaking & En	tering	1	1	0
Counterfeiting/Forgery		2	2	0
Destruction/Damage/Va	andalism of Property	11	11	0
False Pretenses/Swindl	e/Confidence Game	6	6	0
Purse-snatching		1	1	0
Theft From Building		3	3	0
Theft From Motor Vehic	cle	1	1	0
Theft of Motor Vehicle F	Parts/Accessories	1	1	0
Motor Vehicle Theft		8	7	1
Stolen Property Offense	es	2	2	0
Drug/Narcotic Violations	3	7	7	0
Weapon Law Violations		1	1	0
Driving Under The Influ	ence	39	39	0
Family Offenses (Nonvi	olent)	14	14	0
Liquor Law Violations		2	2	0
Trespass of Real Prope	erty	1	1	0
All Other Offenses		26	25	1
Others		8	7	1
dgeport SP	TOTAL	185	182	3

		# of ARRESTS	Adult Arrests	Juvenile Arrests
Clarksburg PD		<u> </u>		
Murder and Nonnegligent M	 lanslaughter	1	1	0
Forcible Fondling		1	1	0
Aggravated Assault		26	26	0
Simple Assault		148	145	3
Intimidation		5	5	0
Robbery		5	5	0
Burglary/Breaking & Enterir	ng	7	7	0
Counterfeiting/Forgery		13	12	1
Destruction/Damage/Vanda	lism of Property	13	13	0
False Pretenses/Swindle/Co	onfidence Game	19	19	0
Credit Card/Automatic Telle	er Fraud	5	5	0
Shoplifting		92	72	20
Theft From Motor Vehicle		2	2	0
Motor Vehicle Theft		5	5	0
Stolen Property Offenses		1	0	1
Drug/Narcotic Violations		18	18	0
Weapon Law Violations		2	2	0
Bad Checks		1	1	0
Disorderly Conduct		14	14	0
Driving Under The Influence	e	52	52	0
Drunkenness		71	71	0
Family Offenses (Nonvioler	nt)	1	1	0
Trespass of Real Property		4	4	0
All Other Offenses		237	232	5
Others		35	32	3
Clarksburg PD	TOTAL	778	745	33
DNR - 1 - Harrison				
Weapon Law Violations		6	6	0
Trespass of Real Property		1	1	0
All Other Offenses		145	137	8
DNR - 1 - Harrison	TOTAL	152	144	8

		# of ARRESTS	Adult Arrests	Juvenile Arrests
Harrison Co SO				
Forcible Fondling		1	1	0
Incest		1	1	0
Aggravated Assault		17	13	4
Simple Assault		79	74	5
Intimidation		2	2	0
Arson		2	1	1
Burglary/Breaking & Er	ntering	23	20	3
Counterfeiting/Forgery		4	4	0
Destruction/Damage/V	andalism of Property	7	7	0
False Pretenses/Swind	le/Confidence Game	6	6	0
Shoplifting		7	7	0
Theft From Motor Vehi	cle	1	1	0
Motor Vehicle Theft		9	4	5
Stolen Property Offens	es	2	2	0
Drug/Narcotic Violation	S	37	37	0
Drug Equipment Violati	ions	1	1	0
Weapon Law Violations	3	2	2	0
Bad Checks		3	3	0
Driving Under The Influ	ience	32	32	0
Drunkenness		16	16	0
Family Offenses (Nonv	iolent)	1	1	0
Trespass of Real Prope	erty	2	2	0
All Other Offenses		94	91	3
Others		11	11	0
Harrison Co SO	TOTAL	360	339	21
Lumberport PD				
Driving Under The Influ	ience	1	1	0
Lumberport PD	TOTAL	1	1	0
Nutter Fort PD				
Aggravated Assault		2	1	1
Simple Assault		8	8	0
Intimidation		2	2	0
Counterfeiting/Forgery		1	1	0
Destruction/Damage/V	andalism of Property	1	1	0
False Pretenses/Swind	le/Confidence Game	1	1	0
Shoplifting		10	9	1
Motor Vehicle Theft		2	2	0
Drug/Narcotic Violation	S	1	0	1
Driving Under The Influ	ience	8	8	0
Drunkenness		6	6	0
All Other Offenses		2	2	0
Others		2	2	0
Nutter Fort PD	TOTAL	46	43	3

Shinnston PD  Sexual Assault With An Object 1 1 1 Aggravated Assault 4 4 Simple Assault 9 8 Intimidation 2 1 False Pretenses/Swindle/Confidence Game 1 1	0 0 1 1 0
Aggravated Assault 4 4 Simple Assault 9 8 Intimidation 2 1	0 1 1
Aggravated Assault 4 4 Simple Assault 9 8 Intimidation 2 1	1 1
Intimidation 2 1	1
	•
Falsa Protongas/Swindle/Confidence Came	0
raise Frederises/Swindle/Confiderice Game	
Shoplifting 1 1	0
Drug/Narcotic Violations 23 22	1
Weapon Law Violations 2 2	0
Disorderly Conduct 2 2	0
Driving Under The Influence 15 15	0
Drunkenness 17 17	0
Liquor Law Violations 5 5	0
All Other Offenses 7 7	0
Others 1 1	0
Shinnston PD TOTAL 90 87	3
tf Harrison Co Drug & Vio	
Aggravated Assault 1 1	0
False Pretenses/Swindle/Confidence Game 1 1	0
Drug/Narcotic Violations 74 73	1
Prostitution 4 4	0
Weapon Law Violations 1 1	0
All Other Offenses 6 6	0
tf Harrison Co Drug & Vio CrinTOTAL 87 86	1
West Milford PD	
Driving Under The Influence 3 3	0
West Milford PD TOTAL 3 3	0
Harrison County TOTAL 2,099 1,944	155
Jackson County	
DNR - 6 - Jackson	
Drug/Narcotic Violations 2 2	0
Driving Under The Influence 2 2	0
Liquor Law Violations 1 1	0
All Other Offenses 80 76	4
DNR - 6 - Jackson TOTAL 85 81	4

	# of ARRESTS	Adult Arrests	Juvenile Arrests
Jackson Co SO	<b>_</b>		
Aggravated Assault	6	6	0
Simple Assault	33	32	1
Robbery	2	2	0
Burglary/Breaking & Entering	3	3	0
Destruction/Damage/Vandalism of Property	1	1	0
Shoplifting	1	1	0
Stolen Property Offenses	1	1	0
Drug/Narcotic Violations	3	3	0
Weapon Law Violations	1	1	0
Driving Under The Influence	28	28	0
All Other Offenses	8	8	0
Others	4	4	0
Jackson Co SO TOTAL	91	90	1
Ravenswood PD			
Aggravated Assault	3	3	0
Simple Assault	21	18	3
Intimidation	1	1	0
Robbery	1	0	1
Burglary/Breaking & Entering	1	0	1
Destruction/Damage/Vandalism of Property	3	1	2
False Pretenses/Swindle/Confidence Game	1	1	0
Shoplifting	6	2	4
Theft From Motor Vehicle	1	0	1
Motor Vehicle Theft	2	2	0
Curfew/Loitering/Vagrancy Violations	2	0	2
Driving Under The Influence	8	8	0
Drunkenness	2	2	0
Trespass of Real Property	3	2	1
All Other Offenses	3	2	1
Ravenswood PD TOTAL	58	42	16

### 2004

		# of ARRESTS	Adult Arrests	Juvenile Arrests
Ripley PD		<u> </u>		
Aggravated Assault		2	2	0
Simple Assault		9	9	0
Burglary/Breaking & E	intering	1	1	0
Counterfeiting/Forgery	/	5	5	0
Destruction/Damage/	/andalism of Property	2	2	0
Motor Vehicle Theft		1	1	0
Drug/Narcotic Violatio	ns	1	1	0
Drug Equipment Viola	tions	3	3	0
Driving Under The Inf	uence	15	15	0
Drunkenness		1	1	0
All Other Offenses		2	2	0
Others		1	1	0
Ripley PD	TOTAL	43	43	0
Ripley SP				
Incest		1	1	0
Simple Assault		16	15	1
Intimidation		2	2	0
Burglary/Breaking & E	intering	1	1	0
Counterfeiting/Forgery	/	3	3	0
False Pretenses/Swin	dle/Confidence Game	1	1	0
Shoplifting		2	0	2
Motor Vehicle Theft		1	1	0
Drug/Narcotic Violatio	ns	5	5	0
Driving Under The Inf	uence	20	20	0
Drunkenness		1	1	0
	perty	1	1	0
Trespass of Real Prop	,			
Trespass of Real Prop All Other Offenses	,	2	2	0
	,	2 2	2 2	0 0
All Other Offenses	TOTAL			•

<u>Jefferson County</u>

		# of ARRESTS	Adult Arrests	Juvenile Arrests
Charles Town PD				
Aggravated Assault		2	2	0
Simple Assault		16	13	3
Intimidation		2	2	0
Robbery		2	2	0
Counterfeiting/Forgery		1	1	0
Destruction/Damage/Vandalis	sm of Property	1	1	0
Shoplifting		1	0	1
Theft From Building		1	1	0
Drug/Narcotic Violations		16	15	1
Weapon Law Violations		2	2	0
Disorderly Conduct		7	6	0
Driving Under The Influence		36	25	0
Drunkenness		1	1	0
Liquor Law Violations		3	1	0
All Other Offenses		6	4	0
Others		1	1	0
Charles Town PD	TOTAL	98	77	5
DNR - 2 - Jefferson				
Drug/Narcotic Violations		1	1	0
All Other Offenses		145	143	1
DNR - 2 - Jefferson	TOTAL	146	144	1
Harpers Ferry PD				
Simple Assault		2	2	0
Burglary/Breaking & Entering		2	0	2
Drug/Narcotic Violations		3	3	0
Disorderly Conduct		1	1	0
Driving Under The Influence		6	6	0
Liquor Law Violations		3	3	0
All Other Offenses		7	7	0
Others		1	1	0
Harpers Ferry PD	TOTAL	25	23	2

		# of ARRESTS	Adult Arrests	Juvenile Arrests
Jefferson Co SO				
Murder and Nonnegligent	Manslaughter	1	1	0
Forcible Fondling	-	1	1	0
Simple Assault		16	15	1
Robbery		1	1	0
Burglary/Breaking & Ente	ring	2	2	0
Shoplifting	•	1	0	1
Stolen Property Offenses	i	2	2	0
Drug/Narcotic Violations		1	1	0
Disorderly Conduct		1	1	0
Driving Under The Influer	nce	8	8	0
All Other Offenses		5	5	0
Jefferson Co SO	TOTAL	39	37	2
Kearneysville SP				
Forcible Fondling		1	1	0
Statutory Rape		1	1	0
Aggravated Assault		6	6	0
Simple Assault		50	47	3
Intimidation		8	8	0
Robbery		1	1	0
Burglary/Breaking & Ente	ring	17	15	2
Counterfeiting/Forgery	•	7	7	0
Destruction/Damage/Van	dalism of Property	8	8	0
False Pretenses/Swindle		3	3	0
Purse-snatching		1	1	0
Shoplifting		31	25	6
Theft From Building		1	1	0
Theft From Motor Vehicle	)	1	1	0
Motor Vehicle Theft		9	4	5
Stolen Property Offenses	i	4	4	0
Drug/Narcotic Violations		48	43	5
Weapon Law Violations		10	8	2
Driving Under The Influer	nce	137	136	1
Drunkenness		15	15	0
Family Offenses (Nonviol	ent)	1	1	0
Liquor Law Violations	•	43	38	5
Trespass of Real Propert	У	5	5	0
All Other Offenses	•	56	54	2
Others		16	16	0
Kearneysville SP	TOTAL	480	449	31

			# of ARRESTS	Adult Arrests	Juvenile Arrests
Ranson	PD				_
Aggravate	d Assault		3	3	0
Simple As	sault		16	14	2
Intimidatio	n		1	1	0
Counterfei	ting/Forgery		1	1	0
	otic Violations		9	9	0
Disorderly	Conduct		8	8	0
Driving Un	der The Influenc	е	5	5	0
Drunkenne			3	3	0
	v Violations		1	0	1
-	of Real Property		2	2	0
All Other C	Offenses		10	9	1
Others			1	1	0
Ranson PD		TOTAL	60	56	4
Shephero	d College				
Simple As	sault		1	1	0
Intimidatio	n		1	1	0
Drug/Narc	otic Violations		3	3	0
Disorderly			1	0	0
_	der The Influenc	e	1	1	0
Drunkenne			3	3	0
•	v Violations		30	29	0
All Other C	Offenses		2	2	0
Shepherd Co	ollege	TOTAL	42	40	0
Jefferson	County	TOTAL	890	826	45
KANAWI	IA Count	У			
BCI - SO	Charleston				
Simple As	sault		1	1	0
Counterfeiting/Forgery		1	1	0	
False Pretenses/Swindle/Confidence Game		1	1	0	
	perty Offenses		1	1	0
-	otic Violations		5	5	0
-	aw Violations		1	1	0
All Other C	Offenses		3	3	0
BCI - SO Cha	arleston	TOTAL	13	13	0

		# of ARRESTS	Adult Arrests	Juvenile Arrests
Charleston PD		_		
Murder and Nonneglige	ent Manslaughter	4	4	0
Forcible Rape	•	1	1	0
Forcible Sodomy		2	2	0
Forcible Fondling		1	1	0
Statutory Rape		1	1	0
Aggravated Assault		149	141	8
Simple Assault		485	459	26
Intimidation		70	67	3
Kidnaping/Abduction		3	2	1
Robbery		22	18	4
Arson		2	2	0
Burglary/Breaking & Er	tering	25	20	5
Counterfeiting/Forgery	•	24	23	1
Destruction/Damage/Va	andalism of Property	29	26	3
False Pretenses/Swindle/Confidence Game		8	7	1
Credit Card/Automatic Teller Fraud		5	4	1
Impersonation		1	1	0
Shoplifting		290	260	30
Theft From Motor Vehic	cle	21	19	2
Theft of Motor Vehicle	Parts/Accessories	2	0	2
Motor Vehicle Theft		22	13	9
Stolen Property Offens	es	72	63	9
Drug/Narcotic Violation	S	374	345	29
Drug Equipment Violati		9	8	1
Prostitution		17	17	0
Assisting or Promoting	Prostitution	28	28	0
Weapon Law Violations		59	54	5
Bad Checks		4	4	0
Disorderly Conduct		25	24	1
Driving Under The Influ	ence	134	133	1
Drunkenness		918	918	0
Liquor Law Violations		6	5	1
Trespass of Real Prope	erty	26	22	4
All Other Offenses	•	1,527	1,479	48
Others		41	40	1
narleston PD	TOTAL	4,407	4,211	196
Chesapeake PD				
Driving Under The Influ	ence	1	1	0
hesapeake PD	TOTAL	1	1	0

		# of ARRESTS	Adult Arrests	Juvenile Arrests
DNR - 5 - Kanawha				
Counterfeiting/Forgery		1	1	0
Drug/Narcotic Violations		6	6	0
Peeping Tom		1	1	0
All Other Offenses		130	122	6
DNR - 5 - Kanawha	TOTAL	138	130	6
Dunbar PD				
Sexual Assault With An C	Object	1	1	0
Aggravated Assault		10	10	0
Simple Assault		51	49	2
Intimidation		1	1	0
Kidnaping/Abduction		3	2	1
Robbery		3	1	2
Burglary/Breaking & Ente	ering	9	9	0
Counterfeiting/Forgery		6	6	0
Destruction/Damage/Van	•	9	9	0
False Pretenses/Swindle	/Confidence Game	3	3	0
Shoplifting		12	12	0
Theft From Building		1	1	0
Theft From Motor Vehicle	9	1	1	0
Motor Vehicle Theft		4	4	0
Drug/Narcotic Violations		17	14	3
Drug Equipment Violation	ns	2	2	0
Weapon Law Violations		1	1	0
Driving Under The Influer	nce	2	2	0
All Other Offenses		3	3	0
Others		1	1	0
Dunbar PD	TOTAL	140	132	8
Glasgow PD				
Theft From Building		1	1	0
Glasgow PD	TOTAL	1	1	0
Kanawha Co Parks				
Simple Assault		1	1	0
Kanawha Co Parks	TOTAL	1	1	0

	# of ARRESTS	Adult Arrests	Juvenile Arrests
Kanawha Co SO			
Murder and Nonnegligent Manslaughter	3	3	0
Forcible Rape	1	1	0
Forcible Fondling	2	2	0
Aggravated Assault	36	35	1
Simple Assault	454	422	32
Intimidation	10	10	0
Kidnaping/Abduction	4	4	0
Robbery	5	5	0
Arson	5	5	0
Burglary/Breaking & Entering	60	44	16
Counterfeiting/Forgery	17	17	0
Destruction/Damage/Vandalism of Property	60	50	10
False Pretenses/Swindle/Confidence Game	2	2	0
Purse-snatching	2	2	0
Shoplifting	32	28	4
Theft From Building	1	1	0
Theft From Motor Vehicle	12	7	5
Motor Vehicle Theft	22	17	5
Stolen Property Offenses	17	12	5
Drug/Narcotic Violations	152	145	7
Drug Equipment Violations	11	10	1
Prostitution	1	1	0
Weapon Law Violations	27	25	2
Bad Checks	6	6	0
Disorderly Conduct	4	4	0
Driving Under The Influence	87	86	1
Drunkenness	95	94	1
Family Offenses (Nonviolent)	1	1	0
Liquor Law Violations	15	13	2
Runaway	1	0	1
Trespass of Real Property	15	10	5
All Other Offenses	803	777	26
Others	62	57	5
Kanawha Co SO TOTAL	2,025	1,896	129
Protective Services-Capit			
Simple Assault	1	1	0
Drug Equipment Violations	1	1	0
Protective Services-Capitol TOTAL	2	2	0

	# of ARRESTS	Adult Arrests	Juvenile Arrests
uincy SP			
Sexual Assault With An Object	1	1	0
Aggravated Assault	7	4	3
Simple Assault	41	40	1
Arson	1	0	1
Burglary/Breaking & Entering	4	4	0
Counterfeiting/Forgery	3	3	0
Destruction/Damage/Vandalism of Property	3	3	0
False Pretenses/Swindle/Confidence Game	3	3	0
Shoplifting	7	6	1
Motor Vehicle Theft	6	5	1
Stolen Property Offenses	3	3	0
Drug/Narcotic Violations	29	25	4
Drug Equipment Violations	1	1	0
Driving Under The Influence	24	24	0
Drunkenness	20	20	0
Liquor Law Violations	5	5	0
All Other Offenses	26	25	1
Others	9	9	0
incy SP TOTAL	193	181	12

	# of ARRESTS	Adult Arrests	Juvenile Arrests
o Charleston SP	<u>_</u>		
Forcible Rape	1	1	0
Forcible Sodomy	1	1	0
Forcible Fondling	1	0	1
Aggravated Assault	26	26	0
Simple Assault	113	110	3
Intimidation	6	6	0
Kidnaping/Abduction	1	1	0
Burglary/Breaking & Entering	5	5	0
Counterfeiting/Forgery	8	8	0
Destruction/Damage/Vandalism of Property	14	13	1
False Pretenses/Swindle/Confidence Game	7	7	0
Shoplifting	1	0	1
Theft From Motor Vehicle	4	4	0
Motor Vehicle Theft	4	3	1
Stolen Property Offenses	4	4	0
Drug/Narcotic Violations	116	109	7
Weapon Law Violations	9	8	1
Driving Under The Influence	85	83	2
Drunkenness	2	2	0
Family Offenses (Nonviolent)	1	1	0
Liquor Law Violations	3	3	0
Trespass of Real Property	2	2	0
All Other Offenses	45	45	0
Others	16	14	2
Charleston SP TOTAL	475	456	19

	# of ARRESTS	Adult Arrests	Juvenile Arrests
South Charleston PD			
Forcible Fondling	1	1	0
Aggravated Assault	26	22	4
Simple Assault	54	51	3
Intimidation	7	7	0
Kidnaping/Abduction	1	1	0
Robbery	6	4	2
Arson	1	1	0
Burglary/Breaking & Entering	7	7	0
Counterfeiting/Forgery	11	11	0
Destruction/Damage/Vandalism of Property	13	13	0
False Pretenses/Swindle/Confidence Game	6	6	0
Credit Card/Automatic Teller Fraud	2	2	0
Shoplifting	229	229	0
Theft From Building	1	1	0
Theft From Motor Vehicle	6	5	1
Motor Vehicle Theft	2	2	0
Stolen Property Offenses	6	3	3
Drug/Narcotic Violations	93	87	6
Drug Equipment Violations	1	1	0
Weapon Law Violations	7	7	0
Curfew/Loitering/Vagrancy Violations	19	0	19
Disorderly Conduct	9	8	1
Driving Under The Influence	12	11	1
Drunkenness	17	17	0
Liquor Law Violations	6	6	0
Trespass of Real Property	7	6	1
All Other Offenses	51	48	3
Others	6	6	0
South Charleston PD TOTAL	607	563	44

		# of ARRESTS	Adult Arrests	Juvenile Arrests
St Albans PD				
Forcible Sodomy		1	1	0
Forcible Fondling		1	0	1
Simple Assault		17	16	1
Intimidation		1	0	1
Arson		1	0	1
Burglary/Breaking & Entering	g	3	3	0
Counterfeiting/Forgery		2	2	0
Destruction/Damage/Vandal	lism of Property	1	1	0
False Pretenses/Swindle/Co	nfidence Game	1	1	0
Purse-snatching		1	1	0
Shoplifting		4	4	0
Theft From Coin Operated N	Machine or Device	2	2	0
Theft From Motor Vehicle		4	4	0
Theft of Motor Vehicle Parts	/Accessories	2	2	0
Motor Vehicle Theft		4	4	0
All Other Offenses		2	2	0
Others		3	1	2
St Albans PD	TOTAL	50	44	6
tf Metro Drug Enforce	eme			
	<del></del>	146	143	•
Drug/Narcotic Violations		49	_	3
Drug Equipment Violations		_	49	0
tf Metro Drug Enforcement	TOTAL	195	192	3
Turnpike - Kanawha				
Simple Assault		2	2	0
Drug/Narcotic Violations		17	16	1
Driving Under The Influence		9	9	0
All Other Offenses		1	1	0
Turnpike - Kanawha	TOTAL	29	28	1
WVSC Security				
Forcible Rape		1	1	0
Aggravated Assault		2	2	0
Simple Assault		4	4	0
Intimidation		3	3	0
Drug/Narcotic Violations		3	3	0
Disorderly Conduct		1	1	0
Driving Under The Influence		1	1	0
Drunkenness		2	2	0
Liquor Law Violations		1	0	1
WVSC Security	TOTAL	18	17	1
Kanawha County	TOTAL	8,295	7,868	425
-		•	•	

		# of ARRESTS	Adult Arrests	Juvenile Arrests
Lewis Count	У			
DNR - 3 - Lewis				
Drug/Narcotic Violations		2	2	0
All Other Offenses		74	72	2
DNR - 3 - Lewis	TOTAL	<b>76</b>	74	2
Lewis Co SO				
Aggravated Assault		1	1	0
Simple Assault		21	21	0
Intimidation		2	2	0
Drug/Narcotic Violations		2	1	1
Driving Under The Influence	е	12	11	1
Liquor Law Violations		1	1	0
Trespass of Real Property		1	1	0
All Other Offenses		2	2	0
Others		2	2	0
Lewis Co SO	TOTAL	44	42	2
Weston PD				
Aggravated Assault		2	2	0
Simple Assault		16	15	1
Intimidation		2	2	0
Destruction/Damage/Vanda	alism of Property	5	5	0
False Pretenses/Swindle/C	onfidence Game	1	0	1
Shoplifting		4	3	1
Theft From Motor Vehicle		1	1	0
Motor Vehicle Theft		1	1	0
Drug/Narcotic Violations		11	8	3
Disorderly Conduct		1	1	0
Driving Under The Influence	е	34	34	0
Drunkenness		2	2	0
Liquor Law Violations		2	0	2
All Other Offenses		3	3	0
Others		3	3	0
Weston PD	TOTAL	88	80	8

			# of ARRESTS	Adult Arrests	Juvenile Arrests
Weston	SP		-		
Murder a	nd Nonnegligent I	Manslaughter	1	1	0
Forcible I		· ·	1	1	0
Aggravat	ed Assault		1	1	0
Simple A	ssault		10	10	0
Burglary/	Breaking & Enteri	ng	3	3	0
Counterfe	eiting/Forgery	_	5	5	0
Destructi	on/Damage/Vand	alism of Property	9	9	0
False Pre	etenses/Swindle/C	Confidence Game	3	3	0
Shopliftin	ıg		6	2	4
Theft of N	Motor Vehicle Par	ts/Accessories	1	1	0
Motor Ve	hicle Theft		2	2	0
Drug/Nar	cotic Violations		21	19	2
Driving Under The Influence		12	12	0	
Drunkenness		4	4	0	
Family O	ffenses (Nonviole	nt)	3	3	0
Liquor La	w Violations	•	4	4	0
Trespass	of Real Property		1	1	0
All Other	Offenses		17	16	1
Others			7	7	0
Weston SP		TOTAL	111	104	7
Lewis	County	TOTAL	319	300	19
incoln	Count	у			
DNR - 5	- Lincoln				
All Other	Offenses		46	45	1
ONR - 5 - Li	ncoln	TOTAL	46	45	1
		TOTAL		-	1 1

Adult Arrests	Juvenile Arrests
1	0
1	1
1	0
1	0
2	0
25	0
135	6
10	1
1	0
13	3
2	0
12	0
5	0
2	0
4	0
3	4
2	0
64	1
3	0
1	0
71	1
18	0
7	2
0	1
2	1
32	2
12	6
430	29
475	30

		# of ARRESTS	Adult Arrests	Juvenile Arrests
Chapmanville PD		-		
Aggravated Assault		8	8	0
Simple Assault		6	6	0
Intimidation		1	1	0
Robbery		1	1	0
Burglary/Breaking & Enterir	ng	3	3	0
Counterfeiting/Forgery		8	8	0
Impersonation		1	1	0
Shoplifting		3	3	0
Drug/Narcotic Violations		10	10	0
Prostitution		1	1	0
Driving Under The Influence	е	9	9	0
Drunkenness		2	2	0
All Other Offenses		4	4	0
Chapmanville PD	TOTAL	57	57	0
DNR - 5 - Logan				
Drug/Narcotic Violations		1	1	0
Driving Under The Influence	е	1	1	0
All Other Offenses		106	99	6
DNR - 5 - Logan	TOTAL	108	101	6
Logan Co SO				
Aggravated Assault		4	4	0
Simple Assault		28	27	1
Intimidation		3	3	0
Robbery		1	1	0
Destruction/Damage/Vanda	alism of Property	2	2	0
Theft From Building		2	2	0
Drug/Narcotic Violations		9	8	1
Weapon Law Violations		1	1	0
Disorderly Conduct		2	2	0
Driving Under The Influence	е	21	21	0
Drunkenness		14	14	0
Trespass of Real Property		1	1	0
All Other Offenses		10	10	0
Logan Co SO	TOTAL	98	96	2

	# of ARRESTS	Adult Arrests	Juvenile Arrests
Logan PD			
Aggravated Assault	7	7	0
Simple Assault	25	24	1
Intimidation	3	3	0
Robbery	2	2	0
Burglary/Breaking & Entering	3	3	0
Counterfeiting/Forgery	1	1	0
Destruction/Damage/Vandalism of Property	2	2	0
Shoplifting	166	134	32
Theft From Building	2	2	0
Theft From Motor Vehicle	2	2	0
Theft of Motor Vehicle Parts/Accessories	1	1	0
Motor Vehicle Theft	1	1	0
Stolen Property Offenses	1	1	0
Drug/Narcotic Violations	9	8	1
Weapon Law Violations	2	1	1
Disorderly Conduct	3	2	1
Driving Under The Influence	10	10	0
Drunkenness	14	11	3
Liquor Law Violations	4	4	0
Trespass of Real Property	6	5	1
All Other Offenses	7	6	1
ogan PD TOTAL	271	230	41

		# of ARRESTS	Adult Arrests	Juvenile Arrests
Logan SP	•			
Forcible Rape		1	1	0
Forcible Sodomy		2	0	2
Sexual Assault With An Object	:t	2	2	0
Forcible Fondling		2	2	0
Statutory Rape		1	1	0
Aggravated Assault		72	68	4
Simple Assault		186	182	4
Intimidation		34	34	0
Robbery		6	5	1
Arson		5	5	0
Burglary/Breaking & Entering		30	25	5
Counterfeiting/Forgery		18	17	1
Destruction/Damage/Vandalis	m of Property	47	47	0
False Pretenses/Swindle/Conf	fidence Game	5	5	0
Impersonation		2	2	0
Shoplifting		15	15	0
Theft From Building		28	28	0
Theft From Motor Vehicle		11	11	0
Theft of Motor Vehicle Parts/A	ccessories	5	5	0
Motor Vehicle Theft		12	10	2
Stolen Property Offenses		11	11	0
Drug/Narcotic Violations		183	181	2
Drug Equipment Violations		2	2	0
Prostitution		2	2	0
Assisting or Promoting Prostit	ution	3	3	0
Weapon Law Violations		15	15	0
Bad Checks		2	2	0
Disorderly Conduct		1	1	0
Driving Under The Influence		64	64	0
Drunkenness		40	40	0
Liquor Law Violations		11	9	2
Trespass of Real Property		7	6	1
All Other Offenses		124	120	4
Others		30	30	0
ogan SP	TOTAL	979	951	28

		# of ARRESTS	Adult Arrests	Juvenile Arrests
Man PD				
Aggravated Assault		2	2	0
Simple Assault		4	4	0
Intimidation		1	1	0
Robbery		2	2	0
Arson		1	1	0
Burglary/Breaking & Enterir	ng	1	1	0
Counterfeiting/Forgery		2	2	0
Theft From Motor Vehicle		1	1	0
Drug/Narcotic Violations		6	6	0
Weapon Law Violations		1	1	0
Disorderly Conduct		1	1	0
Driving Under The Influence	е	38	38	0
Drunkenness		6	6	0
Liquor Law Violations		1	1	0
All Other Offenses		3	3	0
Man PD	TOTAL	70	70	0
tf US 119 Task Ford	e			
Drug/Narcotic Violations		56	56	0
tf US 119 Task Force	TOTAL	56	56	0
West Logan PD				
Driving Under The Influence	<del></del>	1	1	0
West Logan PD	TOTAL	1	1	0
Logan County	TOTAL	1,640	1,562	77
MARION Count	У			
BCI - Fairmont				
Drug/Narcotic Violations		97	97	0
All Other Offenses		1	1	0
Others		2	2	0
BCI - Fairmont	TOTAL	100	100	0
DNR - 1 - Marion				
Drug/Narcotic Violations		3	2	1
Weapon Law Violations		5	4	1
All Other Offenses		114	100	14
DNR - 1 - Marion	TOTAL	122	106	16

	# of ARRESTS	Adult Arrests	Juvenile Arrests
Fairmont Campus Police			
Burglary/Breaking & Entering	1	1	0
Destruction/Damage/Vandalism of Prope	erty 1	1	0
Purse-snatching	1	1	0
Driving Under The Influence	2	2	0
Drunkenness	1	1	0
All Other Offenses	1	1	0
Fairmont Campus Police TOTAL	. <b>7</b>	7	0
Fairmont PD			
Murder and Nonnegligent Manslaughter	2	2	0
Forcible Rape	4	4	0
Forcible Fondling	1	1	0
Statutory Rape	1	1	0
Aggravated Assault	23	21	2
Simple Assault	101	93	7
Intimidation	12	10	2
Arson	1	1	0
Burglary/Breaking & Entering	16	15	1
Counterfeiting/Forgery	5	5	0
Destruction/Damage/Vandalism of Prope	erty <b>17</b>	13	4
False Pretenses/Swindle/Confidence Ga	me <b>7</b>	7	0
Credit Card/Automatic Teller Fraud	3	3	0
Shoplifting	44	38	6
Theft From Building	11	10	0
Theft From Motor Vehicle	5	4	1
Theft of Motor Vehicle Parts/Accessories	3 1	1	0
Motor Vehicle Theft	7	2	5
Stolen Property Offenses	1	1	0
Drug/Narcotic Violations	28	26	2
Weapon Law Violations	3	3	0
Bad Checks	1	1	0
Disorderly Conduct	14	13	1
Driving Under The Influence	133	130	3
Liquor Law Violations	11	10	1
Peeping Tom	2	1	1
Runaway	4	0	4
Trespass of Real Property	1	1	0
All Other Offenses	164	160	4
Others	9	9	0
Fairmont PD TOTAL	. 632	586	44

	# of ARRESTS	Adult Arrests	Juvenile Arrests
Fairmont SP			
Negligent Manslaughter	1	1	0
Forcible Fondling	3	3	0
Aggravated Assault	6	6	0
Simple Assault	17	16	1
Intimidation	1	1	0
Burglary/Breaking & Entering	3	3	0
Counterfeiting/Forgery	1	1	0
False Pretenses/Swindle/Confidence Gar	me <b>7</b>	7	0
Credit Card/Automatic Teller Fraud	2	2	0
Shoplifting	9	9	0
Theft From Building	1	1	0
Theft of Motor Vehicle Parts/Accessories	1	1	0
Motor Vehicle Theft	1	1	0
Drug/Narcotic Violations	5	4	1
Driving Under The Influence	22	22	0
Liquor Law Violations	1	0	1
Trespass of Real Property	1	1	0
All Other Offenses	19	19	0
Others	9	8	1
Fairmont SP TOTAL	110	106	4
Mannington PD			
Statutory Rape	2	2	0
Aggravated Assault	1	1	0
Simple Assault	6	6	0
Intimidation	1	1	0
Destruction/Damage/Vandalism of Prope	rty <b>2</b>	2	0
Drug/Narcotic Violations	2	2	0
Disorderly Conduct	3	3	0
Driving Under The Influence	10	10	0
Drunkenness	1	1	0
All Other Offenses	1	0	1
Mannington PD TOTAL	29	28	1

	# of ARRESTS	Adult Arrests	Juvenile Arrests
Marion Co SO			
Forcible Rape	2	2	0
Aggravated Assault	8	8	0
Simple Assault	67	59	8
Burglary/Breaking & Entering	5	5	0
Counterfeiting/Forgery	2	2	0
Destruction/Damage/Vandalism of Pro	erty 22	19	3
False Pretenses/Swindle/Confidence C	me 4	4	0
Credit Card/Automatic Teller Fraud	3	3	0
Shoplifting	1	0	1
Theft From Building	3	3	0
Motor Vehicle Theft	2	0	2
Drug/Narcotic Violations	8	7	1
Weapon Law Violations	3	3	0
Disorderly Conduct	1	1	0
Driving Under The Influence	79	79	0
Liquor Law Violations	1	1	0
Trespass of Real Property	4	4	0
All Other Offenses	26	24	2
Others	6	6	0
Marion Co SO TOTA	247	230	17
Monongah PD			
Simple Assault	4	4	0
Intimidation	1	1	0
Counterfeiting/Forgery	1	1	0
Destruction/Damage/Vandalism of Pro	erty 2	2	0
Credit Card/Automatic Teller Fraud	2	2	0
Motor Vehicle Theft	1	0	1
Drug/Narcotic Violations	1	1	0
Driving Under The Influence	2	2	0
All Other Offenses	3	3	0
Others	1	1	0
Monongah PD TOTA	18	17	1
Rivesville PD			
Simple Assault	1	1	0
Rivesville PD TOTA	. 1	1	0
TF3 RIVERS			
Drug/Narcotic Violations	10	10	0
TF3 RIVERS TOTA	10	10	0
MARION County TOTA	1,276	1,191	83
Marshall County			

		# of ARRESTS	Adult Arrests	Juvenile Arrests
Benwood PD				_
Simple Assault		8	8	0
Intimidation		1	1	0
Burglary/Breaking & Enterir	ng	1	1	0
Shoplifting		1	1	0
Theft From Motor Vehicle		3	3	0
Benwood PD	TOTAL	14	14	0
Cameron PD				
Aggravated Assault		7	7	0
Simple Assault		3	3	0
Burglary/Breaking & Enterir	ng	1	1	0
Destruction/Damage/Vanda	alism of Property	1	1	0
False Pretenses/Swindle/Co	onfidence Game	1	1	0
Drug/Narcotic Violations		1	1	0
Disorderly Conduct		4	4	0
Driving Under The Influence	е	3	3	0
Drunkenness		7	7	0
Trespass of Real Property		1	1	0
All Other Offenses		4	4	0
Cameron PD	TOTAL	33	33	0
DNR - 1 - Marshall				
False Pretenses/Swindle/Co	onfidence Game	1	1	0
Weapon Law Violations		3	3	0
All Other Offenses		79	71	8
DNR - 1 - Marshall	TOTAL	83	75	8
Glen Dale PD				
Simple Assault		3	3	0
Destruction/Damage/Vanda	lism of Property	1	1	0
False Pretenses/Swindle/Co	onfidence Game	2	2	0
Drug/Narcotic Violations		4	4	0
Driving Under The Influence	е	26	24	2
Liquor Law Violations		3	2	1
All Other Offenses		10	10	0
Others		1	1	0
Glen Dale PD	TOTAL	<b>50</b>	47	3

		# of ARRESTS	Adult Arrests	Juvenile Arrests
Marshall Co SO				
Forcible Sodomy		1	1	0
Forcible Fondling		2	2	0
Incest		1	1	0
Statutory Rape		1	1	0
Aggravated Assault		11	11	0
Simple Assault		77	77	0
Intimidation		4	4	0
Burglary/Breaking & Entering	l	6	6	0
Counterfeiting/Forgery		3	3	0
Destruction/Damage/Vandali	sm of Property	3	3	0
False Pretenses/Swindle/Cor	nfidence Game	4	4	0
Theft From Building		1	1	0
Theft From Coin Operated M	achine or Device	3	3	0
Motor Vehicle Theft		1	1	0
Stolen Property Offenses		1	1	0
Drug/Narcotic Violations		15	15	0
Weapon Law Violations		6	6	0
Bad Checks		4	4	0
Driving Under The Influence		32	32	0
Drunkenness		3	2	1
Trespass of Real Property		1	1	0
All Other Offenses		95	84	11
Others		1	1	0
Marshall Co SO	TOTAL	276	264	12
Mc Mechen PD				
Simple Assault		3	3	0
Driving Under The Influence		1	1	0
All Other Offenses		1	1	0
Mc Mechen PD	TOTAL	5	5	0

	# of ARRESTS	Adult Arrests	Juvenile Arrests
Moundsville PD			
Forcible Sodomy	1	0	1
Aggravated Assault	5	5	0
Simple Assault	57	53	4
Intimidation	1	1	0
Robbery	1	1	0
Burglary/Breaking & Entering	8	5	3
Destruction/Damage/Vandalism of Proper		3	0
False Pretenses/Swindle/Confidence Gan	-	2	0
Shoplifting	9	8	1
Theft From Building	1	1	0
Theft From Motor Vehicle	2	2	0
Motor Vehicle Theft	3	2	1
Drug/Narcotic Violations	10	9	1
Weapon Law Violations	2	2	0
Bad Checks	18	18	0
Disorderly Conduct	49	49	0
Driving Under The Influence	23	23	0
Drunkenness	5	5	0
Family Offenses (Nonviolent)	1	1	0
Liquor Law Violations	1	1	0
All Other Offenses	37	36	_
Others	4	4	1
oundsville PD TOTAL	243	231	0 12
Moundsville SP			
Forcible Rape	1	1	0
Forcible Sodomy	1	1	0
Aggravated Assault	4	4	0
Simple Assault	9	9	0
Intimidation	3	3	0
Counterfeiting/Forgery	1	1	0
False Pretenses/Swindle/Confidence Gan	ne <b>2</b>	2	0
Drug/Narcotic Violations	12	_ 12	0
Driving Under The Influence	19	19	0
Drunkenness	3	3	0
Liquor Law Violations	1	0	1
All Other Offenses	10	9	1
Others	1	1	0
oundsville SP TOTAL	67	65	2
			37
larshall County TOTAL  Mason County	771	734	37

		# of ARRESTS	Adult Arrests	Juvenile Arrests
DNR - 5 - Mason		-		
Weapon Law Violations		1	1	0
All Other Offenses		78	78	0
DNR - 5 - Mason	TOTAL	79	79	0
Mason Co SO				
Aggravated Assault		3	3	0
Simple Assault		13	13	0
Intimidation		1	1	0
Burglary/Breaking & Entering	9	1	1	0
Destruction/Damage/Vandal	ism of Property	1	1	0
Motor Vehicle Theft		1	1	0
Drug/Narcotic Violations		7	6	1
Trespass of Real Property		1	1	0
Mason Co SO	TOTAL	28	<b>27</b>	1
Mason PD				
Forcible Fondling		1	1	0
Simple Assault		1	1	0
Burglary/Breaking & Entering	3	1	1	0
Weapon Law Violations		1	1	0
Driving Under The Influence		15	15	0
All Other Offenses		4	4	0
Mason PD	TOTAL	23	23	0

	# of ARRESTS	Adult Arrests	Juvenile Arrests
Point Pleasant PD	_		
Aggravated Assault	6	6	0
Simple Assault	32	32	0
Intimidation	2	2	0
Burglary/Breaking & Entering	12	10	2
Counterfeiting/Forgery	10	10	0
Destruction/Damage/Vandalism of Property	4	4	0
False Pretenses/Swindle/Confidence Game	4	4	0
Shoplifting	11	11	0
Theft From Building	1	1	0
Motor Vehicle Theft	3	3	0
Stolen Property Offenses	2	2	0
Drug/Narcotic Violations	13	- 13	0
Weapon Law Violations	4	4	0
Bad Checks	3	3	0
Driving Under The Influence	20	19	1
Drunkenness	1	1	0
Liquor Law Violations	12	10	2
Trespass of Real Property	7	7	0
All Other Offenses	10	10	0
Others	3	2	1
Point Pleasant PD TOTAL	160	<u>-</u> 154	6
Point Pleasant SP	100	134	· ·
Murder and Nonnegligent Manslaughter	1	1	0
Forcible Fondling	3	3	0
Incest	1	1	0
Statutory Rape	1	1	0
Aggravated Assault	4	3	1
Simple Assault	12	12	0
Intimidation	3	3	0
Burglary/Breaking & Entering	9	9	0
Counterfeiting/Forgery	3	3	0
Destruction/Damage/Vandalism of Property	1	1	0
False Pretenses/Swindle/Confidence Game	1	1	0
Shoplifting	2	2	0
Motor Vehicle Theft	2	_ 1	1
Drug/Narcotic Violations	45	45	0
Bad Checks	5	5	0
Driving Under The Influence	2	2	0
Drunkenness	3	3	0
Liquor Law Violations	2	2	0
All Other Offenses	_ 18	_ 18	0
Others	1	1	0
Point Pleasant SP TOTAL	119	117	2

Mason   County   TOTAL   409   400   9				# of ARRESTS	Adult Arrests	Juvenile Arrests
DNR - 4 - McDowell	Mason	County	TOTAL	409	400	9
DNR - 4 - McDowell	McDow	ell Count	V			
All Other Offenses   77						
No.   No.	Drug/Na	rcotic Violations		2	2	0
New Stone PD	-			77	68	8
Driving Under The Influence   2	DNR - 4 - N	lcDowell	TOTAL	79	70	8
Driving Under The Influence   2	Keyston	e PD				
Mc Dowell Co SO         Murder and Nonnegligent Manslaughter         1         1         0           Forcible Fondling         1         1         1         0           Aggravated Assault         3         3         3         0           Simple Assault         43         43         43         0           Intimidation         19         19         0         0           Robbery         1         1         0			<del></del>	2	2	0
Murder and Nonnegligent Manslaughter         1         1         0           Forcible Fondling         1         1         0           Aggravated Assault         3         3         0           Simple Assault         43         43         0           Intimidation         19         19         0           Robbery         1         1         0           Burglary/Breaking & Entering         9         9         0           Counterfeiting/Forgery         3         3         0           Destruction/Damage/Vandalism of Property         10         10         0           False Pretenses/Swindle/Confidence Game         2         2         0           Theft From Building         19         19         0           Theft From Motor Vehicle         1         1         0           Motor Vehicle Theft         3         3         3         0           Stolen Property Offenses         1         1         1         0           Drug/Narcotic Violations         26         26         0         0           Weapon Law Violations         5         5         0           Bad Checks         41         41         0	_			2	2	0
Forcible Fondling         1         1         0           Aggravated Assault         3         3         0           Simple Assault         43         43         0           Intimidation         19         19         0           Robbery         1         1         1         0           Burglary/Breaking & Entering         9         9         0         0           Counterfeiting/Forgery         3         3         3         0           Destruction/Damage/Vandalism of Property         10         10         0         0           False Pretenses/Swindle/Confidence Game         2         2         0 <td>Mc Dow</td> <td>ell Co SO</td> <td></td> <td></td> <td></td> <td></td>	Mc Dow	ell Co SO				
Forcible Fondling         1         1         0           Aggravated Assault         3         3         0           Simple Assault         43         43         0           Intimidation         19         19         0           Robbery         1         1         1         0           Burglary/Breaking & Entering         9         9         0         0           Counterfeiting/Forgery         3         3         3         0           Destruction/Damage/Vandalism of Property         10         10         0         0           False Pretenses/Swindle/Confidence Game         2         2         0 <td>Murder a</td> <td>and Nonnegligent I</td> <td>Manslaughter</td> <td>1</td> <td>1</td> <td>0</td>	Murder a	and Nonnegligent I	Manslaughter	1	1	0
Aggravated Assault       3       3       0         Simple Assault       43       43       0         Intimidation       19       19       0         Robbery       1       1       0         Burglary/Breaking & Entering       9       9       0         Counterfeiting/Forgery       3       3       0         Destruction/Damage/Vandalism of Property       10       10       0         False Pretenses/Swindle/Confidence Game       2       2       2       0         Theft From Building       19       19       0       0       0         Theft From Motor Vehicle       1       1       0			Ū	1	1	0
Simple Assault       43       43       0         Intimidation       19       19       0         Robbery       1       1       0         Burglary/Breaking & Entering       9       9       0         Counterfeiting/Forgery       3       3       0         Destruction/Damage/Vandalism of Property       10       10       0         False Pretenses/Swindle/Confidence Game       2       2       0         Theft From Building       19       19       0         Theft From Motor Vehicle       1       1       0         Motor Vehicle Theft       3       3       0         Stolen Property Offenses       1       1       0         Drug/Narcotic Violations       26       26       0         Weapon Law Violations       5       5       0         Bad Checks       41       41       0         Disorderly Conduct       3       3       0         Driving Under The Influence       54       54       0         Liquor Law Violations       1       1       0         Trespass of Real Property       2       2       0         All Other Offenses       118       118 <td></td> <td>-</td> <td></td> <td>3</td> <td>3</td> <td>0</td>		-		3	3	0
Intimidation         19         19         0           Robbery         1         1         0           Burglary/Breaking & Entering         9         9         0           Counterfeiting/Forgery         3         3         0           Destruction/Damage/Vandalism of Property         10         10         0           False Pretenses/Swindle/Confidence Game         2         2         0           Theft From Building         19         19         0           Theft From Motor Vehicle         1         1         0           Motor Vehicle Theft         3         3         3         0           Stolen Property Offenses         1         1         0           Drug/Narcotic Violations         26         26         0           Weapon Law Violations         5         5         0           Bad Checks         41         41         0           Disorderly Conduct         3         3         0           Driving Under The Influence         54         54         0           Liquor Law Violations         1         1         0           Trespass of Real Property         2         2         0           All Other Offe				43	43	0
Burglary/Breaking & Entering   9				19	19	0
Counterfeiting/Forgery       3       3       0         Destruction/Damage/Vandalism of Property       10       10       0         False Pretenses/Swindle/Confidence Game       2       2       0         Theft From Building       19       19       0         Theft From Motor Vehicle       1       1       1       0         Motor Vehicle Theft       3       3       3       0         Stolen Property Offenses       1       1       1       0         Drug/Narcotic Violations       26       26       0         Weapon Law Violations       5       5       0         Bad Checks       41       41       0         Disorderly Conduct       3       3       0         Driving Under The Influence       54       54       0         Liquor Law Violations       1       1       0         Trespass of Real Property       2       2       2         All Other Offenses       118       118       0         Others       5       5       0	Robbery			1	1	0
Destruction/Damage/Vandalism of Property         10         10         0           False Pretenses/Swindle/Confidence Game         2         2         0           Theft From Building         19         19         0           Theft From Motor Vehicle         1         1         0           Motor Vehicle Theft         3         3         3         0           Stolen Property Offenses         1         1         0         0           Drug/Narcotic Violations         26         26         0         0           Weapon Law Violations         5         5         0         0           Bad Checks         41         41         0         0           Disorderly Conduct         3         3         3         0           Driving Under The Influence         54         54         0           Liquor Law Violations         1         1         1         0           Trespass of Real Property         2         2         0           All Other Offenses         118         118         0           Others         5         5         0	Burglary	/Breaking & Enteri	ng	9	9	0
False Pretenses/Swindle/Confidence Game       2       2       0         Theft From Building       19       19       0         Theft From Motor Vehicle       1       1       0         Motor Vehicle Theft       3       3       0         Stolen Property Offenses       1       1       0         Drug/Narcotic Violations       26       26       0         Weapon Law Violations       5       5       0         Bad Checks       41       41       0         Bad Checks       41       41       0         Disorderly Conduct       3       3       0         Driving Under The Influence       54       54       0         Liquor Law Violations       1       1       0         Trespass of Real Property       2       2       0         All Other Offenses       118       118       0         Others       5       5       0	Counterf	eiting/Forgery		3	3	0
False Pretenses/Swindle/Confidence Game       2       2       0         Theft From Building       19       19       0         Theft From Motor Vehicle       1       1       0         Motor Vehicle Theft       3       3       0         Stolen Property Offenses       1       1       0         Drug/Narcotic Violations       26       26       0         Weapon Law Violations       5       5       0         Bad Checks       41       41       0         Bad Checks       41       41       0         Disorderly Conduct       3       3       0         Driving Under The Influence       54       54       0         Liquor Law Violations       1       1       0         Trespass of Real Property       2       2       0         All Other Offenses       118       118       0         Others       5       5       0			alism of Property	10	10	0
Theft From Motor Vehicle       1       1       0         Motor Vehicle Theft       3       3       0         Stolen Property Offenses       1       1       0         Drug/Narcotic Violations       26       26       0         Weapon Law Violations       5       5       0         Bad Checks       41       41       0         Disorderly Conduct       3       3       0         Driving Under The Influence       54       54       0         Liquor Law Violations       1       1       0         Trespass of Real Property       2       2       0         All Other Offenses       118       118       0         Others       5       5       0				2	2	0
Motor Vehicle Theft       3       3       0         Stolen Property Offenses       1       1       0         Drug/Narcotic Violations       26       26       0         Weapon Law Violations       5       5       0         Bad Checks       41       41       0         Disorderly Conduct       3       3       0         Driving Under The Influence       54       54       0         Liquor Law Violations       1       1       0         Trespass of Real Property       2       2       0         All Other Offenses       118       118       0         Others       5       5       0	Theft Fro	om Building		19	19	0
Stolen Property Offenses       1       1       0         Drug/Narcotic Violations       26       26       0         Weapon Law Violations       5       5       0         Bad Checks       41       41       0         Disorderly Conduct       3       3       0         Driving Under The Influence       54       54       0         Liquor Law Violations       1       1       0         Trespass of Real Property       2       2       0         All Other Offenses       118       118       0         Others       5       5       0	Theft Fro	om Motor Vehicle		1	1	0
Drug/Narcotic Violations       26       26       0         Weapon Law Violations       5       5       0         Bad Checks       41       41       0         Disorderly Conduct       3       3       0         Driving Under The Influence       54       54       0         Liquor Law Violations       1       1       0         Trespass of Real Property       2       2       0         All Other Offenses       118       118       0         Others       5       5       0	Motor Ve	ehicle Theft		3	3	0
Drug/Narcotic Violations       26       26       0         Weapon Law Violations       5       5       0         Bad Checks       41       41       0         Disorderly Conduct       3       3       0         Driving Under The Influence       54       54       0         Liquor Law Violations       1       1       0         Trespass of Real Property       2       2       0         All Other Offenses       118       118       0         Others       5       5       0	Stolen P	roperty Offenses		1	1	0
Weapon Law Violations       5       5       0         Bad Checks       41       41       0         Disorderly Conduct       3       3       0         Driving Under The Influence       54       54       0         Liquor Law Violations       1       1       0         Trespass of Real Property       2       2       0         All Other Offenses       118       118       0         Others       5       5       0				26	26	0
Disorderly Conduct       3       3       0         Driving Under The Influence       54       54       0         Liquor Law Violations       1       1       0         Trespass of Real Property       2       2       0         All Other Offenses       118       118       0         Others       5       5       0				5	5	0
Driving Under The Influence       54       54       0         Liquor Law Violations       1       1       0         Trespass of Real Property       2       2       0         All Other Offenses       118       118       0         Others       5       5       0	Bad Che	ecks		41	41	0
Driving Under The Influence         54         54         0           Liquor Law Violations         1         1         0           Trespass of Real Property         2         2         0           All Other Offenses         118         118         0           Others         5         5         0	Disorder	ly Conduct		3	3	0
Liquor Law Violations       1       1       0         Trespass of Real Property       2       2       0         All Other Offenses       118       118       0         Others       5       5       0		-	ce	54	54	0
Trespass of Real Property       2       2       0         All Other Offenses       118       118       0         Others       5       5       0	_			1	1	0
All Other Offenses         118         118         0           Others         5         5         0	•			2	2	0
	-	•		118	118	0
Mc Dowell Co SO TOTAL 371 371 0	Others			5	5	0
	Mc Dowell	Co SO	TOTAL	371	371	0

	# of ARRESTS	Adult Arrests	Juvenile Arrests
Welch PD			
Aggravated Assault	16	16	0
Simple Assault	105	105	0
Intimidation	13	13	0
Burglary/Breaking & Entering	7	7	0
Counterfeiting/Forgery	2	2	0
Destruction/Damage/Vandalism of Property	3	3	0
False Pretenses/Swindle/Confidence Game	4	4	0
Credit Card/Automatic Teller Fraud	1	1	0
Purse-snatching	1	0	1
Shoplifting	20	17	3
Theft From Building	17	17	0
Stolen Property Offenses	1	1	0
Drug/Narcotic Violations	15	15	0
Weapon Law Violations	5	5	0
Bad Checks	13	13	0
Disorderly Conduct	6	6	0
Driving Under The Influence	20	20	0
Drunkenness	63	63	0
Liquor Law Violations	3	3	0
All Other Offenses	12	12	0
Others	3	3	0
Welch PD TOTAL	330	326	4
Welch SP			
Aggravated Assault	3	3	0
Simple Assault	8	8	0
Intimidation	2	2	0
Burglary/Breaking & Entering	6	6	0
Destruction/Damage/Vandalism of Property	3	3	0
False Pretenses/Swindle/Confidence Game	1	1	0
Theft From Building	1	1	0
Driving Under The Influence	1	1	0
All Other Offenses	4	4	0
Welch SP TOTAL	29	29	0
McDowell County TOTAL	811	798	12
Mercer County			

		# of ARRESTS	Adult Arrests	Juvenile Arrests
Bluefield PD		<u>.                                    </u>		
Aggravated Assault		12	10	2
Simple Assault		84	82	2
Intimidation		4	4	0
Robbery		5	3	2
Burglary/Breaking & Entering		7	5	2
Counterfeiting/Forgery		2	2	0
Destruction/Damage/Vandalis	m of Property	21	18	3
False Pretenses/Swindle/Con	fidence Game	2	2	0
Shoplifting		17	17	0
Theft From Motor Vehicle		2	2	0
Motor Vehicle Theft		4	3	1
Drug/Narcotic Violations		43	38	5
Weapon Law Violations		7	7	0
Bad Checks		1	1	0
Curfew/Loitering/Vagrancy Vid	olations	3	0	3
Disorderly Conduct		57	54	3
Driving Under The Influence		23	23	0
Drunkenness		21	21	0
Family Offenses (Nonviolent)		1	1	0
Liquor Law Violations		15	14	1
Runaway		1	0	1
Trespass of Real Property		6	6	0
All Other Offenses		75	74	1
Others		10	9	1
Bluefield PD	TOTAL	423	396	27
Bramwell PD				
All Other Offenses		1	1	0
Bramwell PD	TOTAL	1	1	0
Concord College Secu	rity			
Aggravated Assault		1	1	0
Simple Assault		1	1	0
Drug/Narcotic Violations		1	1	0
Driving Under The Influence		1	1	0
Concord College Security	TOTAL	4	4	0
DNR - 4 - Mercer				
Weapon Law Violations	<del></del>	1	1	0
All Other Offenses		42	40	2
DNR - 4 - Mercer	TOTAL	43	41	2
· · · · · · · · · · · · · · · · · · ·			• •	<del>-</del>

		# of ARRESTS	Adult Arrests	Juvenile Arrests
Matoaka PD				
Simple Assault		3	3	0
Intimidation		1	1	0
Shoplifting		2	2	0
Stolen Property Offenses		1	1	0
Drug/Narcotic Violations		2	2	0
Weapon Law Violations		1	1	0
Disorderly Conduct		1	1	0
Driving Under The Influence		6	6	0
Drunkenness		1	1	0
Liquor Law Violations		1	1	0
All Other Offenses		8	8	0
Others		3	3	0
Matoaka PD	TOTAL	30	30	0

		# of ARRESTS	Adult Arrests	Juvenile Arrests
Mercer Co SO	•	_		•
Murder and Nonnegligent Manslaugh	iter	1	0	1
Forcible Rape		1	1	0
Forcible Sodomy		2	1	1
Sexual Assault With An Object		2	2	0
Forcible Fondling		5	5	0
Statutory Rape		1	1	0
Aggravated Assault		51	49	2
Simple Assault		222	220	2
Intimidation		29	29	0
Kidnaping/Abduction		1	1	0
Robbery		4	4	0
Burglary/Breaking & Entering		29	24	5
Counterfeiting/Forgery		18	18	0
Destruction/Damage/Vandalism of Pr	roperty	26	26	0
False Pretenses/Swindle/Confidence	Game	36	36	0
Impersonation		3	3	0
Welfare Fraud		1	1	0
Shoplifting		56	48	8
Theft From Building		21	21	0
Theft From Motor Vehicle		3	3	0
Theft of Motor Vehicle Parts/Accessor	ories	2	2	0
Motor Vehicle Theft		13	11	2
Stolen Property Offenses		11	11	0
Drug/Narcotic Violations		135	131	4
Weapon Law Violations		12	12	0
Bad Checks		276	276	0
Disorderly Conduct		28	28	0
Driving Under The Influence		115	114	1
Drunkenness		18	18	0
Family Offenses (Nonviolent)		7	7	0
Liquor Law Violations		27	23	4
Runaway		5	0	5
Trespass of Real Property		12	11	1
All Other Offenses		296	285	11
Others		12	12	0
lercer Co SO TOT	AL	1,481	1,434	47

	# of ARRESTS	Adult Arrests	Juvenile Arrests
Princeton PD		<del>-</del>	
Murder and Nonnegligent Manslaughter	2	2	0
Forcible Rape	2	2	0
Forcible Fondling	1	1	0
Aggravated Assault	16	16	0
Simple Assault	52	51	1
Intimidation	16	16	0
Robbery	6	6	0
Burglary/Breaking & Entering	8	7	1
Counterfeiting/Forgery	16	16	0
Destruction/Damage/Vandalism of Property	3	3	0
False Pretenses/Swindle/Confidence Game		8	0
Shoplifting	31	31	0
Theft From Building	10	10	0
Stolen Property Offenses	2	2	0
Drug/Narcotic Violations	53	47	6
Prostitution	1	1	0
Weapon Law Violations	7	7	0
Bad Checks	1	1	0
Curfew/Loitering/Vagrancy Violations	15	3	12
Disorderly Conduct	66	64	2
Driving Under The Influence	50	50	0
Family Offenses (Nonviolent)	1	1	0
Liquor Law Violations	45	37	8
Trespass of Real Property	2	2	0
All Other Offenses	128	93	35
Others	7	5	2
rinceton PD TOTAL	549	482	67

		# of ARRESTS	Adult Arrests	Juvenile Arrests
Princeton SP		<b></b>		
Murder and Nonnegligent Mans	slaughter	2	2	0
Aggravated Assault	· ·	24	24	0
Simple Assault		79	78	1
Intimidation		32	32	0
Kidnaping/Abduction		1	1	0
Burglary/Breaking & Entering		3	3	0
Counterfeiting/Forgery		7	7	0
Destruction/Damage/Vandalisn	n of Property	4	4	0
False Pretenses/Swindle/Confi	dence Game	5	5	0
Impersonation		1	1	0
Purse-snatching		1	1	0
Shoplifting		40	38	2
Motor Vehicle Theft		6	5	1
Drug/Narcotic Violations		20	19	1
Weapon Law Violations		3	3	0
Disorderly Conduct		1	1	0
Driving Under The Influence		83	82	1
Drunkenness		2	2	0
Trespass of Real Property		7	7	0
All Other Offenses		52	52	0
Others		16	16	0
rinceton SP	TOTAL	389	383	6
tf So Regional Drug & \	/ic			
Drug/Narcotic Violations		7	7	0
Weapon Law Violations		1	1	0
So Regional Drug & Vio Cri	rTOTAL	8	8	0
Turnpike - Mercer				
Simple Assault		2	2	0
Stolen Property Offenses		2	2	0
Drug/Narcotic Violations		5	5	0
Weapon Law Violations		1	1	0
Driving Under The Influence		3	3	0
Drunkenness		1	1	0
All Other Offenses		2	2	0
urnpike - Mercer	TOTAL	16	16	0
Mercer County	TOTAL	2,944	2,795	149
Mineral County				

		" (ADDECTS		
		# of ARRESTS	Adult Arrests	Juvenile Arrests
DNR - 2 - Mineral				
False Pretenses/Swindle	e/Confidence Game	1	1	0
All Other Offenses		47	47	0
DNR - 2 - Mineral	TOTAL	48	48	0
Keyser PD				
Forcible Fondling		1	1	0
Aggravated Assault		13	12	1
Simple Assault		29	26	3
Robbery		1	1	0
Burglary/Breaking & Ent	tering	1	1	0
Destruction/Damage/Va	ndalism of Property	3	2	1
False Pretenses/Swindle/Confidence Game		1	1	0
Purse-snatching		1	1	0
Shoplifting		7	6	1
Theft From Building		1	1	0
Stolen Property Offense	es	3	3	0
Drug/Narcotic Violations	3	41	35	6
Drug Equipment Violation	ons	3	1	2
Disorderly Conduct		5	5	0
Driving Under The Influe	ence	53	51	2
Drunkenness		16	15	1
Liquor Law Violations		52	33	19
All Other Offenses		5	5	0
Others		1	0	1
Keyser PD	TOTAL	237	200	37

		# of ARRESTS	Adult Arrests	Juvenile Arrests
Keyser SP				
Forcible Fondling		3	3	0
Aggravated Assault		13	13	0
Simple Assault		48	47	1
Intimidation		4	4	0
Kidnaping/Abduction		1	1	0
Arson		2	2	0
Burglary/Breaking & E	ntering	8	8	0
Counterfeiting/Forgery		3	3	0
Destruction/Damage/V		9	9	0
False Pretenses/Swind		12	12	0
Shoplifting		25	25	0
Motor Vehicle Theft		2	2	0
Stolen Property Offens	ses	8	8	0
Drug/Narcotic Violation		20	18	2
Weapon Law Violation		6	4	2
Bad Checks	-	2	2	0
Disorderly Conduct		2	2	0
Driving Under The Influ	uence	40	40	0
Drunkenness		6	6	0
Family Offenses (Nonv	violent)	3	3	0
Liquor Law Violations		19	18	1
Trespass of Real Prop	ertv	2	2	0
All Other Offenses	···,	26	26	0
Others		9	9	0
Keyser SP	TOTAL	273	267	6
Mineral Co SO				
Forcible Fondling		1	1	0
		4	4	_
Aggravated Assault		40	40	0
Simple Assault Intimidation		4	40	0
	ntorina	3	3	0
Burglary/Breaking & El False Pretenses/Swind		3	3	0
Pocket-picking	ne/Connidence Game	1	1	0
Theft of Motor Vehicle	Parta/Accessories	1	1	0
Motor Vehicle Theft	Parts/Accessories	1	1	0
	200	1	1	-
Stolen Property Offens		5	5	0
Drug/Narcotic Violation	15	3	3	0
Disorderly Conduct	longo	58	5 58	0
Driving Under The Influ	uence	4	4	0
Drunkenness	orty	1		0
Trespass of Real Prop All Other Offenses	<del>C</del> I (y	7	1 7	0
	TOTAL		-	0
Mineral Co SO	TOTAL	137	137	0

			# of ARRESTS	Adult Arrests	Juvenile Arrests
Potomac St	ate Colle	ge Pc			
Simple Assau		<u>-</u>	2	2	0
		alism of Property	5	5	0
	-	onfidence Game	1	1	0
Theft From Bu	uilding		2	2	0
Stolen Proper	rty Offenses		1	1	0
Drug/Narcotic	Violations		7	7	0
Drunkenness			13	12	1
Liquor Law Vi	iolations		27	27	0
All Other Offe	enses		1	1	0
Potomac State	College Po	lice TOTAL	59	58	1
Mineral	County	TOTAL	754	710	44
Mingo	Count	У			
DNR - 5 - M					
All Other Offe			108	95	13
DNR - 5 - Mingo	0	TOTAL	108	95	13
Gilbert SP					
Murder and Nonnegligent Manslaughter		1	1	0	
Aggravated A			11	11	0
Simple Assau	ılt		21	20	1
Intimidation			2	2	0
Robbery			2	2	0
Burglary/Brea			1	1	0
	amage/Vanda	alism of Property	1	1	0
Shoplifting			1	1	0
Drug/Narcotic			21	21	0
Driving Under		е	5	5	0
Drunkenness			6	6	0
Liquor Law Vi			1	1	0
Trespass of R			1	1	0
All Other Offe	enses		4	4	0
Others			2	2	0
Gilbert SP		TOTAL	80	79	1
Mingo Co S					
Simple Assau	ılt		40	40	0
Intimidation			4	4	0
Driving Under	The Influenc		38	38	0
Mingo Co SO		TOTAL	82	82	0

		# of ARRESTS	Adult Arrests	Juvenile Arrests
Williamson PD				
Statutory Rape		2	2	0
Aggravated Assault		9	9	0
Simple Assault		28	28	0
Intimidation		1	1	0
Robbery		2	2	0
Burglary/Breaking & E	Entering	7	7	0
Counterfeiting/Forgery	У	2	2	0
Destruction/Damage/	Vandalism of Property	2	2	0
False Pretenses/Swindle/Confidence Game		2	2	0
Shoplifting		1	1	0
Theft From Building		1	1	0
Theft of Motor Vehicle	Parts/Accessories	1	1	0
Drug/Narcotic Violatio	ns	5	5	0
Weapon Law Violation	าร	4	4	0
Bad Checks		1	1	0
Driving Under The Influence		14	14	0
Drunkenness		8	8	0
Runaway		2	0	2
All Other Offenses		16	16	0
Others		4	4	0
Williamson PD	TOTAL	112	110	2

			# of ARRESTS	Adult Arrests	Juvenile Arrests
Williams	son SP				
Forcible	Sodomy		1	1	0
	Fondling		1	1	0
Incest	_		1	1	0
Aggrava	ted Assault		22	19	3
Simple A	Assault		37	37	0
Intimidat	tion		10	10	0
Burglary	/Breaking & Enteri	ng	2	2	0
Counter	feiting/Forgery		2	2	0
Destruct	ion/Damage/Vanda	alism of Property	3	3	0
Imperso	nation		1	1	0
Theft Fro	om Motor Vehicle		3	3	0
Theft of	Motor Vehicle Part	s/Accessories	4	4 4	0 0
Motor Ve	ehicle Theft		4		
Stolen Property Offenses Drug/Narcotic Violations Weapon Law Violations Driving Under The Influence		1 21	1 21	0 0	
					3
		12	12	0	
		Drunkenness		12	12
Liquor Law Violations		5	5	0	
All Other	r Offenses		17	16	1
Others			6	6	0
Williamsor	n SP	TOTAL	168	164	4
Mingo	County	TOTAL	550	530	20
Monong	galia Count	У			
<b>DNR - 1</b>	- Monongalia	1			
Weapon Law Violations		4	3	1	
All Other Offenses		110	106	4	
ONR - 1 - N	lonongalia	TOTAL	114	109	5
Granvill	e PD				
Simple A	Assault	<del></del>	1	0	1
Granville P	סי	TOTAL	1	0	1

	# of ARRESTS	Adult Arrests	Juvenile Arrests
Monongalia Co SO	_		
Forcible Fondling	2	1	1
Aggravated Assault	24	21	3
Simple Assault	49	41	8
Intimidation	5	5	0
Kidnaping/Abduction	1	1	0
Robbery	2	2	0
Burglary/Breaking & Entering	14	8	6
Counterfeiting/Forgery	1	1	0
Destruction/Damage/Vandalism of Property	13	10	3
False Pretenses/Swindle/Confidence Game	4	4	0
Credit Card/Automatic Teller Fraud	1	1	0
Shoplifting	7	6	1
Theft From Building	4	1	3
Theft From Motor Vehicle	1	1	0
Motor Vehicle Theft	6	4	2
Stolen Property Offenses	1	1	0
Drug/Narcotic Violations	17	16	1
Weapon Law Violations	12	11	1
Bad Checks	1	1	0
Disorderly Conduct	3	3	0
Driving Under The Influence	188	182	6
Drunkenness	1	1	0
Liquor Law Violations	7	5	2
Runaway	2	0	2
Trespass of Real Property	2	1	1
All Other Offenses	52	49	3
Others	5	4	1
Monongalia Co SO TOTAL	425	381	44

	# of ARRESTS	Adult Arrests	Juvenile Arrests
Morgantown PD			
Murder and Nonnegligent Manslaughter	3	2	1
Forcible Rape	1	1	0
Forcible Sodomy	2	2	0
Forcible Fondling	1	1	0
Aggravated Assault	43	35	8
Simple Assault	79	68	11
Intimidation	2	1	1
Kidnaping/Abduction	1	1	0
Robbery	4	4	0
Burglary/Breaking & Entering	8	6	2
Counterfeiting/Forgery	13	13	0
Destruction/Damage/Vandalism of Property	24	17	7
False Pretenses/Swindle/Confidence Game	11	11	0
Shoplifting	77	60	17
Theft From Building	5	5	0
Theft of Motor Vehicle Parts/Accessories	1	0	1
Motor Vehicle Theft	5	4	1
Stolen Property Offenses	4	3	1
Drug/Narcotic Violations	43	32	11
Drug Equipment Violations	1	0	1
Weapon Law Violations	7	7	0
Bad Checks	1	1	0
Curfew/Loitering/Vagrancy Violations	9	0	9
Disorderly Conduct	78	77	1
Driving Under The Influence	183	182	1
Drunkenness	33	33	0
Family Offenses (Nonviolent)	1	1	0
Liquor Law Violations	10	10	0
Runaway	10	0	10
Trespass of Real Property	12	11	1
All Other Offenses	66	65	1
Others	12	11	1
organtown PD TOTAL	<b>750</b>	664	86

		# of ARRESTS	Adult Arrests	Juvenile Arrests
Morgantown SP		_		
Forcible Rape		1	1	0
Forcible Fondling		2	2	0
Aggravated Assault		9	7	2
Simple Assault		89	78	11
Intimidation		17	16	1
Robbery		10	10	0
Burglary/Breaking & E	ntering	10	9	1
Counterfeiting/Forgery		4	4	0
Destruction/Damage/V		10	9	1
False Pretenses/Swind		18	16	2
Credit Card/Automatic		1	1	0
Shoplifting		36	28	8
Theft From Building		3	3	0
Motor Vehicle Theft		8	5	3
Stolen Property Offens	ses	1	1	0
Drug/Narcotic Violation	าร	27	25	2
Weapon Law Violation	S	1	1	0
Disorderly Conduct		2	2	0
Driving Under The Influ	uence	64	63	1
Drunkenness		1	1	0
Liquor Law Violations		2	2	0
Runaway		2	0	2
Trespass of Real Prop	erty	1	1	0
All Other Offenses		38	35	3
Others		16	14	2
Morgantown SP	TOTAL	373	334	39
Star City PD				
Aggravated Assault	<u> </u>	2	2	0
Simple Assault		3	3	0
Burglary/Breaking & Entering		1	1	0
Destruction/Damage/Vandalism of Property		3	1	2
False Pretenses/Swindle/Confidence Game		2	2	0
Shoplifting		2	2	0
Theft From Building		1	1	0
Drug/Narcotic Violations		4	3	1
Driving Under The Influence		14	14	0
Drunkenness		13	12	1
All Other Offenses		2	2	0
Star City PD	TOTAL	47	43	4

	# of ARRESTS	Adult Arrests	Juvenile Arrests
West Virginia University -			•
Aggravated Assault	3	3	0
Simple Assault	13	12	1
Intimidation	2	2	0
Burglary/Breaking & Entering	2	2	0
Counterfeiting/Forgery	1	1	0
Destruction/Damage/Vandalism of Property	22	13	9
False Pretenses/Swindle/Confidence Game	1	1	0
Theft From Building	3	3	0
Theft From Motor Vehicle	1	1	0
Drug/Narcotic Violations	61	61	0
Disorderly Conduct	7	7	0
Driving Under The Influence	7	7	0
Drunkenness	10	10	0
Liquor Law Violations	274	273	1
Trespass of Real Property	1	1	0
All Other Offenses	6	6	0
Others	2	2	0
lest Virginia University -PolicTOTAL	416	405	11

		# of ARRESTS	Adult Arrests	Juvenile Arrests
Westover PD		<u> </u>		
Forcible Fondling		1	0	1
Aggravated Assault		6	5	1
Simple Assault		13	11	2
Intimidation		1	1	0
Robbery		1	1	0
Arson		1	1	0
Burglary/Breaking & E	Entering	3	3	0
Counterfeiting/Forgery	1	1	1	0
Destruction/Damage/	/andalism of Property	4	4	0
Shoplifting		5	3	2
Theft From Building		1	1	0
Theft From Motor Veh	nicle	3	2	1
Theft of Motor Vehicle	Parts/Accessories	1	1	0
Motor Vehicle Theft		5	1	4
Stolen Property Offen	ses	2	2	0
Drug/Narcotic Violatio		11	10	1
Drug Equipment Viola		1	0	1
Weapon Law Violation		1	1	0
Bad Checks		1	1	0
Disorderly Conduct		3	3	0
Driving Under The Inf	luence	11	11	0
Drunkenness		2	2	0
Family Offenses (Non	violent)	1	1	0
Liquor Law Violations		2	2	0
Runaway		1	0	1
All Other Offenses		4	4	0
Others		2	2	0
Westover PD	TOTAL	88	74	14
Monongalia County	y TOTAL	2,214	2,010	204
Monroe Co	u <b>nty</b>			
Alderson PD				
Simple Assault		2	2	0
Burglary/Breaking & Entering		1	1	0
Destruction/Damage/	/andalism of Property	3	3	0
False Pretenses/Swin	dle/Confidence Game	1	1	0
Shoplifting		6	6	0
Drug/Narcotic Violatio	ns	5	5	0
Disorderly Conduct		1	1	0
Driving Under The Inf	luence	1	1	0
Others		2	2	0
Alderson PD	TOTAL	22	22	0

		# of ARRESTS	Adult Arrests	Juvenile Arrests
DNR - 4 - Monroe		<u> </u>		
Drug/Narcotic Violations		1	1	0
All Other Offenses		38	36	2
ONR - 4 - Monroe	TOTAL	39	37	2
Monroe Co SO				
Forcible Rape		1	1	0
Aggravated Assault		2	2	0
Simple Assault		14	14	0
Kidnaping/Abduction		1	1	0
Counterfeiting/Forgery		2	2	0
Destruction/Damage/Vandalism of Property		2	2	0
Driving Under The Influence		3	3	0
All Other Offenses		1	1	0
Monroe Co SO	TOTAL	<b>26</b>	26	0
Union SP				
Murder and Nonnegligent Manslaughter		1	1	0
Aggravated Assault		1	1	0
Simple Assault		2	2	0
Intimidation		1	1	0
Drug/Narcotic Violations		2	2	0
Bad Checks		1	1	0
Driving Under The Influence		4	4	0
Jnion SP	TOTAL	12	12	0
Monroe County	TOTAL	99	97	2

#### 2004

1 3 9 1	1 3	0
3 9	3	_
3 9	3	_
9	_	0
	9	0
	1	0
-	3	1
-		0
-		0
·	-	0
		0
		0
-		0
_		0
		0
-	-	0
_		0
-	-	1
	-	0
		0
		_
11	75	2
37	35	1
37	35	1
5	5	0
21		0
2	1	1
4	4	0
1	1	0
2	2	0
1	1	0
2	2	0
		1
1	1	0
77	76	1
2	2	0
1	1	0
8	8	0
133	130	3
247	240	6
	5 21 2 4 1 2 1 2 6 1 77 2 1 8 133	4       4         4       4         4       4         2       2         7       7         5       5         6       6         1       1         10       10         4       4         2       2         77       75            37       35         37       35         37       35         5       5         21       21         2       1         4       4         4       4         4       4         4       4         1       1         2       2         1       1         77       76         2       2         1       1         8       8         133       130

NICHOLAS County

False Pretenses/Swindle/Confidence Game	Arrests
Drug/Narcotic Violations	
DNR - 3 - Nicholas	
DNR - 3 - Nicholas	
Nicholas	
DNR - 3 - Nicholas         TOTAL         119         112         7           Nicholas Co SO         Forcible Rape         1         1         0 <td></td>	
Nicholas Co SO	
Forcible Rape         1         1         0           Sexual Assault With An Object         1         1         1         0           Aggravated Assault         7         7         7         0           Simple Assault         62         62         0         0           Intimidation         8         8         0         0           Kidnaping/Abduction         1         1         1         0           Arson         1         1         1         0           Burglary/Breaking & Entering         23         23         23         0           Counterfeiting/Forgery         10         10         0         0           Destruction/Damage/Vandalism of Property         14         14         0         0           False Pretenses/Swindle/Confidence Game         4         4         0         0           Credit Card/Automatic Teller Fraud         1         1         1         0           Shoplifting         16         16         0         0           Theft From Building         6         6         0         0           Theft From Motor Vehicle         1         1         1         0           Theft of	
Sexual Assault With An Object         1         1         0           Aggravated Assault         7         7         0           Simple Assault         62         62         0           Intimidation         8         8         0           Kidnaping/Abduction         1         1         1           Arson         1         1         1         0           Burglary/Breaking & Entering         23         23         23         0           Counterfeiting/Forgery         10         10         0         0           Destruction/Damage/Vandalism of Property         14         14         0           False Pretenses/Swindle/Confidence Game         4         4         0           Credit Card/Automatic Teller Fraud         1         1         0           Shoplifting         16         16         0           Theft From Building         6         6         0           Theft From Motor Vehicle         1         1         0           Theft of Motor Vehicle Parts/Accessories         1         1         0           Motor Vehicle Theft         2         2         2         0           Stolen Property Offenses         2 <t< td=""><td></td></t<>	
Aggravated Assault       7       7       0         Simple Assault       62       62       0         Intimidation       8       8       0         Kidnaping/Abduction       1       1       1       0         Arson       1       1       1       0         Burglary/Breaking & Entering       23       23       0         Counterfeiting/Forgery       10       10       0         Counterfeiting/Forgery       10       10       0         Destruction/Damage/Vandalism of Property       14       14       0         False Pretenses/Swindle/Confidence Game       4       4       0         Credit Card/Automatic Teller Fraud       1       1       1         Shoplifting       16       16       0         Theft From Building       6       6       6       0         Theft From Motor Vehicle       1       1       0         Theft of Motor Vehicle Parts/Accessories       1       1       0         Motor Vehicle Theft       2       2       2       0         Stolen Property Offenses       2       2       2       0         Drug/Narcotic Violations       1       1	
Simple Assault         62         62         0           Intimidation         8         8         0           Kidnaping/Abduction         1         1         1           Arson         1         1         1           Burglary/Breaking & Entering         23         23         0           Counterfeiting/Forgery         10         10         0           Destruction/Damage/Vandalism of Property         14         14         0           False Pretenses/Swindle/Confidence Game         4         4         0           Credit Card/Automatic Teller Fraud         1         1         0           Shoplifting         16         16         0           Theft From Building         6         6         0           Theft From Motor Vehicle         1         1         1           Theft of Motor Vehicle Parts/Accessories         1         1         0           Motor Vehicle Theft         2         2         2           Stolen Property Offenses         2         2         2           Drug/Narcotic Violations         52         51         1           Drug Equipment Violations         1         1         1         0	
Intimidation         8         8         0           Kidnaping/Abduction         1         1         1         0           Arson         1         1         1         0           Burglary/Breaking & Entering         23         23         23         0           Counterfeiting/Forgery         10         10         0         0           Destruction/Damage/Vandalism of Property         14         14         0	
Kidnaping/Abduction       1       1       0         Arson       1       1       0         Burglary/Breaking & Entering       23       23       0         Counterfeiting/Forgery       10       10       0         Destruction/Damage/Vandalism of Property       14       14       0         False Pretenses/Swindle/Confidence Game       4       4       0         Credit Card/Automatic Teller Fraud       1       1       0         Shoplifting       16       16       0         Theft From Building       6       6       0         Theft From Motor Vehicle       1       1       0         Theft of Motor Vehicle Parts/Accessories       1       1       0         Motor Vehicle Theft       2       2       2       0         Stolen Property Offenses       2       2       2       0         Drug/Narcotic Violations       52       51       1         Drug Equipment Violations       1       1       1       0         Assisting or Promoting Prostitution       1       1       1       0	
Arson       1       1       0         Burglary/Breaking & Entering       23       23       0         Counterfeiting/Forgery       10       10       0         Destruction/Damage/Vandalism of Property       14       14       0         False Pretenses/Swindle/Confidence Game       4       4       0         Credit Card/Automatic Teller Fraud       1       1       0         Shoplifting       16       16       0         Theft From Building       6       6       0         Theft From Motor Vehicle       1       1       0         Theft of Motor Vehicle Parts/Accessories       1       1       0         Motor Vehicle Theft       2       2       0         Stolen Property Offenses       2       2       0         Drug/Narcotic Violations       52       51       1         Drug Equipment Violations       1       1       0         Assisting or Promoting Prostitution       1       1       0	
Burglary/Breaking & Entering       23       23       0         Counterfeiting/Forgery       10       10       0         Destruction/Damage/Vandalism of Property       14       14       0         False Pretenses/Swindle/Confidence Game       4       4       0         Credit Card/Automatic Teller Fraud       1       1       0         Shoplifting       16       16       0         Theft From Building       6       6       0         Theft From Motor Vehicle       1       1       0         Theft of Motor Vehicle Parts/Accessories       1       1       0         Motor Vehicle Theft       2       2       2       0         Stolen Property Offenses       2       2       0         Drug/Narcotic Violations       52       51       1         Drug Equipment Violations       1       1       0         Assisting or Promoting Prostitution       1       1       0	
Counterfeiting/Forgery         10         10         0           Destruction/Damage/Vandalism of Property         14         14         0           False Pretenses/Swindle/Confidence Game         4         4         0           Credit Card/Automatic Teller Fraud         1         1         1         0           Shoplifting         16         16         0         0           Theft From Building         6         6         0         0           Theft From Motor Vehicle         1         1         0           Theft of Motor Vehicle Parts/Accessories         1         1         0           Motor Vehicle Theft         2         2         2         0           Stolen Property Offenses         2         2         0           Drug/Narcotic Violations         52         51         1           Drug Equipment Violations         1         1         1         0           Assisting or Promoting Prostitution         1         1         1         0	
Destruction/Damage/Vandalism of Property         14         14         0           False Pretenses/Swindle/Confidence Game         4         4         0           Credit Card/Automatic Teller Fraud         1         1         1         0           Shoplifting         16         16         0           Theft From Building         6         6         0           Theft From Motor Vehicle         1         1         0           Theft of Motor Vehicle Parts/Accessories         1         1         0           Motor Vehicle Theft         2         2         2         0           Stolen Property Offenses         2         2         2         0           Drug/Narcotic Violations         52         51         1           Drug Equipment Violations         1         1         0           Assisting or Promoting Prostitution         1         1         0	
False Pretenses/Swindle/Confidence Game       4       4       0         Credit Card/Automatic Teller Fraud       1       1       0         Shoplifting       16       16       0         Theft From Building       6       6       0         Theft From Motor Vehicle       1       1       0         Theft of Motor Vehicle Parts/Accessories       1       1       0         Motor Vehicle Theft       2       2       0         Stolen Property Offenses       2       2       0         Drug/Narcotic Violations       52       51       1         Drug Equipment Violations       1       1       0         Assisting or Promoting Prostitution       1       1       0	
Credit Card/Automatic Teller Fraud       1       1       0         Shoplifting       16       16       0         Theft From Building       6       6       0         Theft From Motor Vehicle       1       1       0         Theft of Motor Vehicle Parts/Accessories       1       1       0         Motor Vehicle Theft       2       2       0         Stolen Property Offenses       2       2       0         Drug/Narcotic Violations       52       51       1         Drug Equipment Violations       1       1       0         Assisting or Promoting Prostitution       1       1       0	
Shoplifting       16       16       0         Theft From Building       6       6       0         Theft From Motor Vehicle       1       1       0         Theft of Motor Vehicle Parts/Accessories       1       1       0         Motor Vehicle Theft       2       2       2       0         Stolen Property Offenses       2       2       0         Drug/Narcotic Violations       52       51       1         Drug Equipment Violations       1       1       0         Assisting or Promoting Prostitution       1       1       0	
Theft From Building       6       6       0         Theft From Motor Vehicle       1       1       0         Theft of Motor Vehicle Parts/Accessories       1       1       0         Motor Vehicle Theft       2       2       2         Stolen Property Offenses       2       2       0         Drug/Narcotic Violations       52       51       1         Drug Equipment Violations       1       1       0         Assisting or Promoting Prostitution       1       1       0	
Theft From Motor Vehicle       1       1       0         Theft of Motor Vehicle Parts/Accessories       1       1       0         Motor Vehicle Theft       2       2       0         Stolen Property Offenses       2       2       2         Drug/Narcotic Violations       52       51       1         Drug Equipment Violations       1       1       0         Assisting or Promoting Prostitution       1       1       0	
Theft of Motor Vehicle Parts/Accessories       1       1       0         Motor Vehicle Theft       2       2       0         Stolen Property Offenses       2       2       0         Drug/Narcotic Violations       52       51       1         Drug Equipment Violations       1       1       0         Assisting or Promoting Prostitution       1       1       0	
Motor Vehicle Theft       2       2       0         Stolen Property Offenses       2       2       0         Drug/Narcotic Violations       52       51       1         Drug Equipment Violations       1       1       0         Assisting or Promoting Prostitution       1       1       0	
Stolen Property Offenses  2 Drug/Narcotic Violations 52 Drug Equipment Violations 1 1 0 Assisting or Promoting Prostitution 1 1 0	
Drug/Narcotic Violations 52 51 1 Drug Equipment Violations 1 1 0 Assisting or Promoting Prostitution 1 1 0	
Drug Equipment Violations 1 1 0 Assisting or Promoting Prostitution 1 1 0	
Assisting or Promoting Prostitution 1 1 0	
vicapon Law violations	
Bad Checks 80 80 0	
Driving Under The Influence 56 56 0	
Drunkenness 14 14 0	
Family Offenses (Nonviolent) 1 1 0	
Liquor Law Violations 6 1 5	
Runaway 1 0 1	
Trespass of Real Property 14 14 0	
All Other Offenses 130 128 2	
Others 10 10 0	
Nicholas Co SO TOTAL 530 521 9	

		# of ARRESTS	Adult Arrests	Juvenile Arrests
Richwood SP				
Simple Assault		1	1	0
Counterfeiting/Forgery		1	1	0
Destruction/Damage/V	andalism of Property	1	1	0
False Pretenses/Swind	lle/Confidence Game	1	1	0
Shoplifting		3	3	0
Theft From Building		1	1	0
Drug/Narcotic Violation	าร	6	6	0
Disorderly Conduct		1	1	0
Driving Under The Influ	uence	2	2	0
Drunkenness		1	1	0
Richwood SP	TOTAL	18	18	0
Summersville PD				
Forcible Fondling		1	1	0
Aggravated Assault		5	5	0
Simple Assault		23	22	1
Intimidation		4	3	1
Robbery		1	1	0
Burglary/Breaking & Er	ntering	4	2	2
Counterfeiting/Forgery	-	7	7	0
Destruction/Damage/V		6	3	3
False Pretenses/Swind	lle/Confidence Game	7	7	0
Shoplifting		72	45	27
Motor Vehicle Theft		3	1	2
Stolen Property Offens	ses	2	2	0
Drug/Narcotic Violations		43	41	2
Weapon Law Violations		1	1	0
Bad Checks		1	1	0
Driving Under The Influ	uence	45	45	0
Drunkenness		37	37	0
Liquor Law Violations		16	12	4
Trespass of Real Prop	erty	1	1	0
All Other Offenses	-	11	11	0
Others		16	13	3
Summersville PD	TOTAL	306	261	45

		# of ARRESTS	Adult Arrests	Juvenile Arrests
Summersville SI	P			
Aggravated Assault		1	1	0
Simple Assault		1	1	0
Kidnaping/Abduction	1	1	1	0
Burglary/Breaking &		1	1	0
Counterfeiting/Forge	ery	2	2	0
Drug/Narcotic Violati	ions	4	4	0
Driving Under The Ir	nfluence	4	4	0
Drunkenness		2	2	0
Liquor Law Violation	S	3	3	0
All Other Offenses		12	11	1
Others		11	11	0
Summersville SP	TOTAL	42	41	1
Nicholas Coun	ty TOTAL	1,026	964	62
Ohio Co	ounty			
Bethlehem PD				
Theft From Building		1	1	0
Driving Under The Ir	nfluence	6	6	0
All Other Offenses		3	3	0
Bethlehem PD	TOTAL	10	10	0
DNR - 1 - Ohio				
All Other Offenses		31	30	1
DNR - 1 - Ohio	TOTAL	31	30	1
Ohio Co SO				
Murder and Nonnegl	ligent Manslaughter	2	2	0
Aggravated Assault		24	23	1
Simple Assault		22	19	3
Intimidation		4	4	0
Burglary/Breaking &	Entering	5	5	0
Shoplifting		6	5	1
Stolen Property Offe		2	2	0
Drug/Narcotic Violati		14	9	5
Weapon Law Violation		3	3	0
Driving Under The Ir	nfluence	60	60	0
Drunkenness		2	2	0
Liquor Law Violation	S	10	8	2
All Other Offenses		86	85	1
Others		2	2	0
Ohio Co SO	TOTAL	242	229	13

		# of ARRESTS	Adult Arrests	Juvenile Arrests
tf Ohio Valley Drug	ι & Vio	_		
Drug/Narcotic Violation	<u> </u>	40	40	0
tf Ohio Valley Drug & V	o CrimTOTAL	40	40	0
Wheeling SP				
Forcible Sodomy		1	0	1
Aggravated Assault		1	1	0
Simple Assault		5	4	1
Intimidation		2	2	0
Destruction/Damage/Va	indalism of Property	1	1	0
False Pretenses/Swindle	e/Confidence Game	2	2	0
Motor Vehicle Theft		2	2	0
Drug/Narcotic Violations		61	54	7
Drug Equipment Violations		1	1	0
Weapon Law Violations		1	1	0
Disorderly Conduct		1	1	0
Driving Under The Influ	ence	27	27	0
Drunkenness		9	9	0
Liquor Law Violations		8	5	3
All Other Offenses		24	23	1
Wheeling SP	TOTAL	146	133	13
Ohio County	TOTAL	469	442	27
Pendleton Cou	nty			
DNR - 2 - Pendleto	n			
False Pretenses/Swindl	e/Confidence Game	2	2	0
All Other Offenses		79	71	3
DNR - 2 - Pendleton	TOTAL	81	73	3

		# of ARRESTS	Adult Arrests	Juvenile Arrests
Franklin SP		_		
Aggravated Assault		1	1	0
Simple Assault		9	8	1
Intimidation		2	2	0
Burglary/Breaking & Entering		7	7	0
Destruction/Damage/Vandalisi	m of Property	1	1	0
False Pretenses/Swindle/Conf	idence Game	1	1	0
Credit Card/Automatic Teller F	raud	1	1	0
Theft From Building		1	1	0
Theft of Motor Vehicle Parts/A	ccessories	3	3	0
Motor Vehicle Theft		4	4	0
Drug/Narcotic Violations		9	9	0
Weapon Law Violations		2	2	0
Driving Under The Influence		24	23	1
Family Offenses (Nonviolent)		2	2	0
Liquor Law Violations		16	11	5
Runaway		1	0	1
Trespass of Real Property		1	1	0
All Other Offenses		15	9	6
Others		6	6	0
ranklin SP	TOTAL	106	92	14
Pendleton Co SO				
Forcible Fondling		1	1	0
Aggravated Assault		1	1	0
False Pretenses/Swindle/Conf	idence Game	1	1	0
Weapon Law Violations		1	1	0
Bad Checks		2	2	0
Trespass of Real Property		1	1	0
Pendleton Co SO	TOTAL	7	7	0
Pendleton County	TOTAL	194	172	17
Pleasants County				
DNR - 6 - Pleasants				
All Other Offenses		8	7	1
ONR - 6 - Pleasants	TOTAL	8	7	1

		# of ARRESTS	Adult Arrests	Juvenile Arrests
Pleasants Co SO		_		
Aggravated Assault		2	2	0
Simple Assault		10	10	0
Intimidation		3	3	0
Burglary/Breaking & Enterin	ıg	2	2	0
Destruction/Damage/Vanda	lism of Property	1	1	0
Driving Under The Influence	9	7	7	0
All Other Offenses		1	1	0
Pleasants Co SO	TOTAL	26	26	0
St Marys PD				
Aggravated Assault		4	4	0
Simple Assault		1	1	0
Intimidation		3	3	0
Counterfeiting/Forgery		1	1	0
Impersonation		1	1	0
Theft From Motor Vehicle		1	0	1
Stolen Property Offenses		1	1	0
Drug/Narcotic Violations		13	13	0
Driving Under The Influence	9	10	10	0
All Other Offenses		2	2	0
St Marys PD	TOTAL	37	36	1
St Marys SP				
Aggravated Assault		1	1	0
Simple Assault		3	2	1
Arson		1	1	0
Counterfeiting/Forgery		1	1	0
Shoplifting		1	1	0
Theft From Building		2	2	0
Drug/Narcotic Violations		4	4	0
Driving Under The Influence	9	6	6	0
Liquor Law Violations		8	6	2
All Other Offenses		4	4	0
St Marys SP	TOTAL	31	28	3
Pleasants County	TOTAL	102	97	5
Pocahontas County	/			
DNR - 3 - Pocahontas	;			
Intimidation		1	1	0
All Other Offenses		71	66	5
DNR - 3 - Pocahontas	TOTAL	72	67	5

		# of ARRESTS	Adult Arrests	Juvenile Arrests
Marlinton PD				
Aggravated Assault		2	2	0
Simple Assault		8	8	0
Destruction/Damage/	Vandalism of Property	3	3	0
Theft From Building		1	1	0
Motor Vehicle Theft		1	1	0
Drug/Narcotic Violatio	ons	2	2	0
Drug Equipment Viola	ations	1	1	0
<b>Disorderly Conduct</b>		2	2	0
Driving Under The Inf	luence	2	2	0
Trespass of Real Prop	perty	1	1	0
All Other Offenses		6	6	0
<b>Marlinton PD</b>	TOTAL	29	29	0
Marlinton SP				
Murder and Nonneglig	gent Manslaughter	1	1	0
Statutory Rape		1	1	0
Aggravated Assault		10	10	0
Simple Assault		25	25	0
Intimidation		5	5	0
Burglary/Breaking & E	Entering	8	8	0
Counterfeiting/Forger	y	1	1	0
Destruction/Damage/	Vandalism of Property	12	12	0
False Pretenses/Swin	dle/Confidence Game	2	2	0
Shoplifting		2	2	0
Motor Vehicle Theft		1	1	0
Drug/Narcotic Violatio	ons	46	43	3
Weapon Law Violation	าร	1	1	0
Bad Checks		9	9	0
Disorderly Conduct		1	1	0
Driving Under The Influence		23	22	1
Drunkenness		4	2	2
Liquor Law Violations		2	0	2
All Other Offenses		11	11	0
Others		1	1	0
Marlinton SP	TOTAL	166	158	8

		# of ARRESTS	Adult Arrests	Juvenile Arrests
Pocahontas Co SO				
Forcible Sodomy	<u> </u>	1	1	0
Aggravated Assault		5	5	0
Simple Assault		31	31	0
Intimidation		2	2	0
Burglary/Breaking & Entering		23	23	0
Counterfeiting/Forgery		2	2	0
Destruction/Damage/Vandalis	sm of Property	4	4	0
False Pretenses/Swindle/Con	fidence Game	1	1	0
Credit Card/Automatic Teller	Fraud	1	1	0
Shoplifting		1	0	1
Theft From Building		1	1	0
Theft From Motor Vehicle		3	3	0
Drug/Narcotic Violations		23	23	0
Drug Equipment Violations		4	4	0
Driving Under The Influence		29	29	0
Liquor Law Violations		3	3	0
All Other Offenses		5	5	0
Others		1	1	0
Pocahontas Co SO	TOTAL	140	139	1
Pocahontas County	TOTAL	407	393	14
Preston County				
DNR - 1 - Preston				
Weapon Law Violations		7	7	0
All Other Offenses		146	133	13
DNR - 1 - Preston	TOTAL	153	140	13
Kingwood PD				
Aggravated Assault		3	3	0
Theft From Motor Vehicle		1	1	0
Driving Under The Influence		1	1	0
Kingwood PD	TOTAL	5	5	0

		# of ARRESTS	Adult Arrests	Juvenile Arrests
Kingwood SP				
Aggravated Assault		3	3	0
Simple Assault		17	17	0
Intimidation		3	3	0
Arson		1	1	0
Burglary/Breaking & En	itering	3	3	0
Destruction/Damage/Va	andalism of Property	12	10	2
False Pretenses/Swind	le/Confidence Game	1	1	0
Theft From Coin Opera	ted Machine or Device	8	6	2
Motor Vehicle Theft		1	1	0
Drug/Narcotic Violation	S	2	2	0
Weapon Law Violations	3	1	1	0
Bad Checks		1	1	0
Driving Under The Influ	ence	37	37	0
Drunkenness		1	1	0
All Other Offenses		6	6	0
Others		2	2	0
Kingwood SP	TOTAL	99	95	4
Masontown PD				
Simple Assault		1	1	0
Driving Under The Influ	ence	2	2	0
Masontown PD	TOTAL	3	3	0

		# of ARRESTS	Adult Arrests	Juvenile Arrests
Preston Co SO		_		
Forcible Rape		1	1	0
Incest		1	1	0
Aggravated Assault		4	4	0
Simple Assault		38	38	0
Intimidation		6	6	0
Robbery		1	1	0
Arson		1	1	0
Burglary/Breaking & Entering		13	12	1
Counterfeiting/Forgery		1	1	0
Destruction/Damage/Vandali	sm of Property	5	5	0
False Pretenses/Swindle/Cor	nfidence Game	16	16	0
Theft From Building		1	1	0
Motor Vehicle Theft		3	3	0
Stolen Property Offenses		2	2	0
Drug/Narcotic Violations		7	7	0
Weapon Law Violations		3	2	1
Bad Checks		29	29	0
Driving Under The Influence		56	56	0
Drunkenness		1	1	0
Family Offenses (Nonviolent)	1	1	1	0
Runaway		2	0	2
Trespass of Real Property		6	5	1
All Other Offenses		54	51	3
Others		3	3	0
Preston Co SO	TOTAL	255	247	8
Rowlesburg PD				
Drug/Narcotic Violations		7	3	4
Driving Under The Influence		5	5	0
All Other Offenses		1	1	0
Rowlesburg PD	TOTAL	13	9	4
Terra Alta PD				•
		4	•	_
Aggravated Assault		1 2	1	0
Simple Assault		2	2 1	0
Burglary/Breaking & Entering		1	1	1
Shoplifting		1	0	0
Weapon Law Violations All Other Offenses		1		1
Others		1	1 1	0 0
	T0T41	•	-	•
Terra Alta PD	TOTAL	9	7	2
Preston County	TOTAL	537	506	31
Putnam County				

# of ARRESTS	Adult Arrests	Juvenile Arrests
1	1	0
76	72	4
77	73	4
5	5	0
10	10	0
1	1	0
2	2	0
3	3	0
1	1	0
2	2	0
19	19	0
5	5	0
1	1	0
7	7	0
56	56	0
	77 5 10 1 2 3 1 2 19 5 1 7	77 73  5 5 10 10 1 1 2 2 3 3 1 1 2 2 19 19 5 5 1 1 7 7

		# of ARRESTS	Adult Arrests	Juvenile Arrests
Putnam Co SO		_		
Murder and Nonneglig	gent Manslaughter	1	1	0
Sexual Assault With A		1	1	0
Incest		1	1	0
Aggravated Assault		5	5	0
Simple Assault		164	164	0
Intimidation		15	15	0
Arson		1	1	0
Burglary/Breaking & E	intering	34	34	0
Counterfeiting/Forgery	/	5	5	0
Destruction/Damage/\	/andalism of Property	20	20	0
Extortion/Blackmail		1	1	0
False Pretenses/Swin	dle/Confidence Game	4	4	0
Credit Card/Automatic	Teller Fraud	2	2	0
Shoplifting		2	2	0
Theft From Motor Veh	icle	3	3	0
Motor Vehicle Theft		7	4	3
Stolen Property Offens	ses	1	1	0
Drug/Narcotic Violatio	ns	23	23	0
Drug Equipment Viola	tions	1	1	0
Weapon Law Violation	ns	3	3	0
Bad Checks		18	18	0
Disorderly Conduct		3	3	0
Driving Under The Infl	uence	116	116	0
Drunkenness		5	5	0
Family Offenses (Non	violent)	1	1	0
Trespass of Real Prop	perty	3	3	0
All Other Offenses		78	78	0
Others		18	18	0
Putnam Co SO	TOTAL	536	533	3

			# of ARRESTS	Adult Arrests	Juvenile Arrests
Teays Va	lley SP				
Sexual As	sault With An Ob	pject	1	1	0
Simple As	sault		7	7	0
Intimidatio	n		2	2	0
Counterfe	iting/Forgery		2	2	0
	_	alism of Property	2	2	0
		onfidence Game	4	4	0
Shoplifting			3	2	1
	cotic Violations		9	7	2
	nder The Influenc	е	6	6	0
Drunkenn			1	1	0
All Other (	w Violations		1 13	1 12	0
Others	Juenses		6	4	1
	· CD	TOTAL	_	-	2
Teays Valley		TOTAL	57	51	6
Winfield					
Simple As	sault		2	1	1
Winfield PD		TOTAL	2	1	1
Winfield	SP				
Sexual As	sault With An Ob	ject	1	1	0
	Aggravated Assault		5	5	0
Simple As			23	19	4
Intimidatio			3	2	1
	/Abduction		1	1	0
Robbery			2	2	0
	Breaking & Enteri	ng	3	0	3
	iting/Forgery	aliana of Duamouts	4 3	4	0
	-	alism of Property confidence Game	2	3 2	0
Impersona		office Game	2	2	0
Purse-sna			1	1	0
	lotor Vehicle Part	s/Accessories	1	1	0
Motor Veh			3	3	0
	perty Offenses		1	1	0
	cotic Violations		10	9	1
_	pment Violations		1	1	0
Driving Under The Influence		18	18	0	
Drunkenn	ess		1	1	0
Liquor Lav	w Violations		1	1	0
All Other (	Offenses		9	9	0
Others			7	6	1
Winfield SP		TOTAL	102	92	10
Putnam	County	TOTAL	830	806	24

	# of ARRESTS	Adult Arrests	Juvenile Arrests
RALEIGH County			
BCI - Beckley			
Extortion/Blackmail	2	2	0
Drug/Narcotic Violations	9	7	2
BCI - Beckley TOTA	L 11	9	2
Beckley PD			
Forcible Rape	3	3	0
Sexual Assault With An Object	1	0	1
Forcible Fondling	1	1	0
Aggravated Assault	49	45	4
Simple Assault	242	194	48
Intimidation	14	13	1
Robbery	11	9	2
Arson	3	1	2
Burglary/Breaking & Entering	31	19	- 12
Counterfeiting/Forgery	34	34	0
Destruction/Damage/Vandalism of Pro	perty 56	29	27
False Pretenses/Swindle/Confidence G	•	53	0
Credit Card/Automatic Teller Fraud	8	8	0
Impersonation	2	2	0
Shoplifting	361	287	74
Theft From Building	5	4	0
Theft From Coin Operated Machine or		1	0
Theft From Motor Vehicle	16	11	5
Theft of Motor Vehicle Parts/Accessori	es 1	1	0
Motor Vehicle Theft	14	13	1
Stolen Property Offenses	9	6	3
Drug/Narcotic Violations	173	153	20
Prostitution	1	1	0
Weapon Law Violations	10	9	1
Curfew/Loitering/Vagrancy Violations	12	2	10
Disorderly Conduct	48	46	2
Driving Under The Influence	267	265	2
Drunkenness	714	714	0
Liquor Law Violations	60	51	9
Peeping Tom	1	1	0
Runaway	2	0	2
Trespass of Real Property	21	19	2
All Other Offenses	264	217	47
Others	61	56	5
Beckley PD TOTA	L 2,549	2,268	280

		# of ARRESTS	Adult Arrests	Juvenile Arrests
Beckley SP				
Forcible Fondling		1	1	0
Incest		3	3	0
Statutory Rape		1	1	0
Aggravated Assault		11	11	0
Simple Assault		35	33	2
Intimidation		25	24	1
Kidnaping/Abduction		5	5	0
Burglary/Breaking & Ente	ering	4	4	0
Counterfeiting/Forgery		9	9	0
Destruction/Damage/Var	• •	10	5	5
False Pretenses/Swindle	/Confidence Game	4	4	0
Shoplifting		11	11	0
Theft From Building		1	1	0
Theft From Motor Vehicle	е	3	3	0
Motor Vehicle Theft		8	8	0
Stolen Property Offenses	3	2	2	0
Drug/Narcotic Violations		55	53	2
Drug Equipment Violation	ns	1	1	0
Weapon Law Violations		6	6	0
Driving Under The Influe	nce	43	41	2
Drunkenness		22	22	0
Liquor Law Violations		3	3	0
Trespass of Real Proper	ty	3	3	0
All Other Offenses		13	11	2
Others		6	6	0
Beckley SP	TOTAL	285	271	14
DNR - 4 - Raleigh				
Weapon Law Violations		4	4	0
All Other Offenses		57	56	0
DNR - 4 - Raleigh	TOTAL	61	60	0
Mabscott PD				
Aggravated Assault		1	0	1
Simple Assault		3	3	0
Intimidation		1	1	0
Arson		3	3	0
Destruction/Damage/Var	ndalism of Property	1	1	0
Motor Vehicle Theft		1	1	0
Drug/Narcotic Violations		10	10	0
Disorderly Conduct		3	3	0
Driving Under The Influe	nce	5	5	0
Liquor Law Violations		1	1	0
All Other Offenses		8	8	0
Mabscott PD	TOTAL	37	36	1

		# of ARRESTS	Adult Arrests	Juvenile Arrests
Raleigh Co SO				
Murder and Nonneglig	gent Manslaughter	2	2	0
Forcible Rape		2	2	0
Statutory Rape		4	4	0
Aggravated Assault		19	19	0
Simple Assault		169	167	1
Intimidation		27	27	0
Kidnaping/Abduction		1	1	0
Arson		5	5	0
Burglary/Breaking & E	Entering	20	17	3
Counterfeiting/Forgery	y	8	8	0
Destruction/Damage/	Vandalism of Property	20	20	0
False Pretenses/Swin	dle/Confidence Game	14	14	0
Impersonation		1	1	0
Shoplifting		34	31	3
Theft From Building		1	1	0
Theft From Motor Veh	nicle	2	2	0
Motor Vehicle Theft		14	11	3
Stolen Property Offen	ses	7	6	1
Drug/Narcotic Violatio	ns	18	17	1
Weapon Law Violation	าร	9	9	0
Bad Checks		133	133	0
Disorderly Conduct		11	11	0
Driving Under The Inf	luence	82	82	0
Drunkenness		102	101	1
Family Offenses (Non	violent)	16	16	0
Liquor Law Violations		13	12	1
Runaway		3	0	3
Trespass of Real Prop	perty	2	2	0
All Other Offenses		239	235	4
Others		40	40	0
Raleigh Co SO	TOTAL	1,018	996	21
Sophia PD				
Driving Under The Inf	luence	2	2	0
Sophia PD	TOTAL	2	2	0
tf Tri-Lateral Drug	g Networ			
Drug/Narcotic Violatio	ns	86	86	0
Weapon Law Violation		1	1	0
tf Tri-Lateral Drug Net		87	87	0

			2004		
			# of ARRESTS	Adult Arrests	Juvenile Arrests
Turnpike	e - Raleigh		_		
Stolen Pr	operty Offenses		2	2	0
Drug/Nar	cotic Violations		15	15	0
Driving U	nder The Influence		25	25	0
Trespass	of Real Property		1	1	0
All Other	Offenses		3	3	0
Turnpike - F	Raleigh	TOTAL	46	46	0
Raleigh	County	TOTAL	4,096	3,775	318
Randolp	h County				
DNR - 3 -	- Randolph				
Weapon I	Law Violations		2	2	0
All Other	Offenses		57	57	0

**59** 

**59** 

0

**TOTAL** 

DNR - 3 - Randolph

		# of ARRESTS	Adult Arrests	Juvenile Arrests
Ikins PD			•	
Forcible Rape		1	1	0
Forcible Fondling		2	2	0
Aggravated Assault		25	24	1
Simple Assault		68	67	1
Intimidation		7	7	0
Robbery		2	2	0
Arson		3	2	1
Burglary/Breaking 8	Entering	7	7	0
Counterfeiting/Forge		9	9	0
	e/Vandalism of Property	34	32	2
-	vindle/Confidence Game	8	8	0
Credit Card/Automa	itic Teller Fraud	1	1	0
Shoplifting		39	31	8
Theft From Building		13	13	0
Theft From Motor V		3	3	0
Theft of Motor Vehic	cle Parts/Accessories	1	1	0
Motor Vehicle Theft		4	4	0
Drug/Narcotic Viola	tions	47	39	8
Drug Equipment Vic	olations	1	1	0
Weapon Law Violati	ions	5	5	0
Curfew/Loitering/Va	grancy Violations	6	0	6
Disorderly Conduct		35	34	1
Driving Under The I	nfluence	35	35	0
Drunkenness		49	49	0
Liquor Law Violation	าร	8	3	5
Runaway		22	0	22
Trespass of Real Pr	roperty	4	4	0
All Other Offenses		47	43	4
Others		10	9	1
kins PD	TOTAL	496	436	60

	# of ARRESTS	Adult Arrests	Juvenile Arrests
Elkins SP			
Forcible Fondling	3	3	0
Statutory Rape	1	1	0
Aggravated Assault	13	13	0
Simple Assault	44	44	0
Intimidation	19	19	0
Robbery	3	3	0
Burglary/Breaking & Entering	2	2	0
Counterfeiting/Forgery	14	14	0
Destruction/Damage/Vandalism of Property	9	9	0
False Pretenses/Swindle/Confidence Game		3	0
Shoplifting	33	32	1
Theft From Building	1	1	0
Stolen Property Offenses	1	1	0
Drug/Narcotic Violations	46	42	_
_	1	1	4
Pornography/Obscene Material	2		0
Weapon Law Violations		2	0
Driving Under The Influence	69	69	0
Drunkenness	15	15	0
Liquor Law Violations	21	12	9
Trespass of Real Property	7	7	0
All Other Offenses	33	26	7
Others	18	18	0
Ikins SP TOTAL	358	337	21
Randolph Co SO			
Aggravated Assault	2	2	0
Simple Assault	5	5	0
Destruction/Damage/Vandalism of Property	1	1	0
Motor Vehicle Theft	1	1	0
Stolen Property Offenses	1	1	0
Weapon Law Violations	1	1	0
Driving Under The Influence	8	8	0
Drunkenness	2	2	0
Trespass of Real Property	1	1	0
All Other Offenses	18	15	3
andolph Co SO TOTAL	40	37	3
andolph County TOTAL	953	869	84
Ritchie County			
DNR - 6 - Ritchie			
All Other Offenses	39	36	3
NR - 6 - Ritchie TOTAL	39	36	3

		# of ARRESTS	Adult Arrests	Juvenile Arrests
Harrisville SP				
Murder and Nonnegligent Ma	anslaughter	1	1	0
Forcible Fondling		1	1	0
Aggravated Assault		12	7	5
Simple Assault		19	18	1
Burglary/Breaking & Entering	9	10	10	0
Counterfeiting/Forgery		10	10	0
Destruction/Damage/Vandal	ism of Property	4	4	0
False Pretenses/Swindle/Co	nfidence Game	3	3	0
Drug/Narcotic Violations		33	32	1
Drug Equipment Violations		1	1	0
Driving Under The Influence		33	33	0
Drunkenness		10	10	0
Liquor Law Violations		17	14	3
Trespass of Real Property		1	1	0
All Other Offenses		7	6	1
Others		4	4	0
Harrisville SP	TOTAL	166	155	11
Ritchie Co SO				
Bad Checks		19	19	0
Driving Under The Influence		12	12	0
Family Offenses (Nonviolent	)	6	6	0
All Other Offenses		6	6	0
Ritchie Co SO	TOTAL	43	43	0
Ritchie County	TOTAL	248	234	14
Roane County	,			
DNR - 6 - Roane				
Drug/Narcotic Violations		1	1	0
Driving Under The Influence		1	1	0
All Other Offenses		67	66	1
DNR - 6 - Roane	TOTAL	69	68	1

		# of ARRESTS	Adult Arrests	Juvenile Arrests
Roane Co SO				
Murder and Nonneg	ligent Manslaughter	2	2	0
Aggravated Assault		9	9	0
Simple Assault		18	17	1
Intimidation		3	3	0
Burglary/Breaking &	Entering	2	2	0
Counterfeiting/Forge		4	4	0
	/Vandalism of Property	3	3	0
	indle/Confidence Game	4	4	0
Motor Vehicle Theft		5	5	0
Stolen Property Offe	enses	1	1	0
Drug/Narcotic Violat		30	30	0
Weapon Law Violation		2	2	0
Bad Checks		43	43	0
Driving Under The Ir	nfluence	23	23	0
Drunkenness		12	12	0
Liquor Law Violation	S	8	8	0
Trespass of Real Pr	operty	1	1	0
All Other Offenses		44	44	0
Others		1	1	0
Roane Co SO	TOTAL	215	214	1
Spencer PD				
Aggravated Assault		5	5	0
Simple Assault		18	18	0
Burglary/Breaking &	Entering	3	3	0
Destruction/Damage	e/Vandalism of Property	3	3	0
False Pretenses/Sw	indle/Confidence Game	1	1	0
Shoplifting		26	16	10
Theft From Building		1	1	0
Theft From Coin Op	erated Machine or Device	2	1	1
Drug/Narcotic Violat		1	1	0
Driving Under The Ir	nfluence	4	4	0
Drunkenness		26	26	0
Liquor Law Violation	S	7	7	0
Runaway		1	0	1
Trespass of Real Pr	operty	8	3	5
All Other Offenses		21	4	17
Spencer PD	TOTAL	127	93	34

		# of ARRESTS	Adult Arrests	Juvenile Arrests
Spencer SP				
Aggravated Assault		6	6	0
Simple Assault		13	12	1
Intimidation		1	1	0
Kidnaping/Abduction		1	1	0
Burglary/Breaking & Enteri	ing	1	1	0
Bribery		1	1	0
Destruction/Damage/Vand	alism of Property	1	1	0
False Pretenses/Swindle/C	Confidence Game	2	2	0
Stolen Property Offenses		1	0	1
Drug/Narcotic Violations		16	15	1
Drug Equipment Violations	3	1	1	0
Weapon Law Violations		5	5	0
Disorderly Conduct		1	1	0
Driving Under The Influence	ce	25	25	0
Liquor Law Violations		1	1	0
Trespass of Real Property		1	1	0
All Other Offenses		13	13	0
Others		4	4	0
Spencer SP	TOTAL	94	91	3
Roane County	TOTAL	505	466	39
Summers Count	:y			
DNR - 4 - Summers				
Forcible Fondling		1	1	0
Weapon Law Violations		2	2	0
All Other Offenses		61	57	3
DNR - 4 - Summers	TOTAL	64	60	3
Hinton PD				
Forcible Fondling		1	1	0
Aggravated Assault		4	4	0
Simple Assault		18	18	0
Intimidation		1	1	0
Burglary/Breaking & Enter		1	1	0
Destruction/Damage/Vand	alism of Property	2	2	0
Drug/Narcotic Violations		4	4	0
Drug Equipment Violations		1	1	0
Driving Under The Influence	ce	17	17	0
All Other Offenses		3	3	0
Others		2	2	0
Hinton PD	TOTAL	54	54	0

		# of ARRESTS	Adult Arrests	Juvenile Arrests
Hinton SP				
Aggravated Assault		2	2	0
Simple Assault		1	1	0
Intimidation		2	2	0
Burglary/Breaking & Enteri	ng	2	2	0
Destruction/Damage/Vanda		2	2	0
False Pretenses/Swindle/C	onfidence Game	1	1	0
All Other Offenses		2	2	0
Others		2	2	0
Hinton SP	TOTAL	14	14	0
Summers Co SO				
Aggravated Assault		6	6	0
Simple Assault		10	10	0
Intimidation		2	2	0
Kidnaping/Abduction		1	1	0
False Pretenses/Swindle/C	onfidence Game	1	1	0
Drug/Narcotic Violations		3	3	0
Driving Under The Influenc	е	17	17	0
Others		2	2	0
Summers Co SO	TOTAL	42	42	0
Summers County	TOTAL	174	170	3
Taylor Count	у			
DNR - 1 - Taylor				
All Other Offenses		32	30	2
DNR - 1 - Taylor	TOTAL	32	30	2
<b>Grafton PD</b>				
Simple Assault		8	8	0
Drug/Narcotic Violations		1	1	0
Driving Under The Influence	е	13	13	0
Drunkenness		3	3	0
All Other Offenses		3	3	0
Others		1	1	0
<b>Grafton PD</b>	TOTAL	29	29	0

		# of ARRESTS	Adult Arrests	Juvenile Arrests
Grafton SP				
Aggravated Assault		2	2	0
Simple Assault		8	8	0
Motor Vehicle Theft		1	1	0
Driving Under The In	fluence	9	9	0
Drunkenness		1	1	0
All Other Offenses		4	4	0
Grafton SP	TOTAL	25	25	0
Taylor Coun	ty TOTAL	86	84	2
Tucker Co	ounty			
DNR - 1 - Tucker				
Drug/Narcotic Violati	ons	6	5	1
Weapon Law Violation	ons	3	2	1
All Other Offenses		86	80	6
DNR - 1 - Tucker	TOTAL	95	87	8
Parsons SP				
Aggravated Assault		6	6	0
Simple Assault		19	18	1
Intimidation		4	4	0
Kidnaping/Abduction		1	1	0
Burglary/Breaking &	Entering	3	1	2
Counterfeiting/Forge	ry	2	2	0
Destruction/Damage	/Vandalism of Property	6	4	2
False Pretenses/Swi	ndle/Confidence Game	4	4	0
Theft From Building		3	3	0
Motor Vehicle Theft		3	1	2
Drug/Narcotic Violati	ons	58	56	2
Weapon Law Violation	ons	4	4	0
Bad Checks		24	24	0
Driving Under The In	fluence	18	18	0
Drunkenness		3	3	0
Liquor Law Violations	3	12	7	5
Trespass of Real Pro		9	9	0
All Other Offenses	. ,	19	17	2
Others		5	3	2
				=

2	N	N	1
	•	•	_

Forcible Rape Aggravated Assault Simple Assault Intimidation Destruction/Damage/Vandalism of Property All Other Offenses ucker Co SO TOTAL  Tyler County  TOTAL	1 2 4 1 1 1 10 308	1 2 2 1 1 0 7 279	0 0 2 0 0 1 3 29
Aggravated Assault Simple Assault Intimidation Destruction/Damage/Vandalism of Property All Other Offenses ucker Co SO TOTAL ucker County TOTAL	2 4 1 1 1 10 308	2 2 1 1 0 7 279	0 2 0 0 1 3
Simple Assault Intimidation Destruction/Damage/Vandalism of Property All Other Offenses ucker Co SO TOTAL ucker County TOTAL	4 1 1 1 10 308	2 1 1 0 7 279	2 0 0 1 3
Intimidation Destruction/Damage/Vandalism of Property All Other Offenses ucker Co SO TOTAL ucker County TOTAL	1 1 1 10 308	1 1 0 7 279	0 0 1 3
Destruction/Damage/Vandalism of Property All Other Offenses  ucker Co SO TOTAL  ucker County TOTAL  yler County	1 1 10 308	0 7 279	0 1 3
All Other Offenses  ucker Co SO TOTAL  ucker County TOTAL  yler County	1 10 308	0 7 279	1 3
ucker Co SO TOTAL ucker County TOTAL yler County	10 308	7 279	3
ucker County TOTAL  yler County	308	279	_
yler County	1		29
DND C Tolon		4	
DNR - 6 - Tyler		_	
Trespass of Real Property	17	1	0
All Other Offenses	17	13	4
NR - 6 - Tyler TOTAL	18	14	4
Paden City PD			
Aggravated Assault	1	1	0
Simple Assault	5	5	0
Destruction/Damage/Vandalism of Property	3	0	3
Theft From Building	2	0	2
Drug/Narcotic Violations	1	1	0
Driving Under The Influence	6	6	0
Liquor Law Violations	3	3	0
aden City PD TOTAL	21	16	5
Tyler Co SO	_		
Aggravated Assault	1	1	0
Simple Assault	5	5	0
Intimidation	1	1	0
Burglary/Breaking & Entering	1	1	0
Counterfeiting/Forgery Driving Under The Influence	1 18	1 18	0
Driving Under The Influence Drunkenness	2	2	0
All Other Offenses	3	3	0 0
yler Co SO TOTAL	32	32	0
yler County TOTAL	71	62	9
Ipshur County			

		# of ARRESTS	Adult Arrests	Juvenile Arrests
Buckhannon PD				
Aggravated Assault		3	3	0
Simple Assault		66	54	12
Intimidation		4	4	0
Burglary/Breaking & Enter	ing	16	2	14
Counterfeiting/Forgery		1	1	0
Destruction/Damage/Vand		22	12	10
False Pretenses/Swindle/0	Confidence Game	3	3	0
Shoplifting		19	7	12
Theft From Building		15	10	5
Theft From Motor Vehicle		3	3	0
Stolen Property Offenses		4	4	0
Drug/Narcotic Violations		21	17	4
Weapon Law Violations		1 87	0 85	1
Driving Under The Influence Drunkenness	ce	12	12	2 0
Liquor Law Violations		99	88	11
Trespass of Real Property	,	9	3	6
All Other Offenses		16	11	5
Others		7	6	1
Buckhannon PD	TOTAL	408	325	83
	TOTAL	400	323	03
Buckhannon SP				
Forcible Rape		3	3	0
Forcible Sodomy		1	1	0
Aggravated Assault		3	2	1
Simple Assault		23	22	1
Intimidation		1	1	0
Arson	L.P (D )	2	2	0
Destruction/Damage/Vand	alism of Property	7 1	6 1	1
Theft From Motor Vehicle		12	1 10	0
Drug/Narcotic Violations Weapon Law Violations		3	3	2 0
Bad Checks		1	1	0
Driving Under The Influence	re	17	15	2
Drunkenness		7	7	0
Liquor Law Violations		3	1	2
Runaway		1	0	- 1
Trespass of Real Property	,	3	3	0
All Other Offenses		32	24	8
Others		4	4	0
Buckhannon SP	TOTAL	124	106	18
DNR - 3 - Upshur Co				
All Other Offenses		37	33	3
DNR - 3 - Upshur Co	TOTAL	37	33	3

		# of ARRESTS	Adult Arrests	Juvenile Arrests
Upshur Co SO				
Aggravated Assault		3	3	0
Simple Assault		25	22	3
Intimidation		1	1	0
Counterfeiting/Forgery		2	2	0
Destruction/Damage/Vandali	ism of Property	9	8	1
False Pretenses/Swindle/Con		6	6	0
Theft From Building		4	4	0
Theft From Motor Vehicle		1	1	0
Motor Vehicle Theft		3	3	0
Drug/Narcotic Violations		2	2	0
Bad Checks		3	3	0
Driving Under The Influence		24	24	0
Trespass of Real Property		4	4	0
All Other Offenses		10	10	0
Others		1	1	0
Upshur Co SO	TOTAL	98	94	4
Upshur County	TOTAL	667	558	108
Wayne County				
Ceredo PD				
Arson		1	1	0
Counterfeiting/Forgery		1	1	0
Theft From Coin Operated M	lachine or Device	3	3	0
Drug/Narcotic Violations		5	5	0
Disorderly Conduct		2	2	0
Driving Under The Influence		9	9	0
All Other Offenses		3	3	0
Ceredo PD	TOTAL	24	24	0
DNR - 5 - Wayne				
Drug/Narcotic Violations		2	2	0
Liquor Law Violations		1	1	0
All Other Offenses		25	24	0
DNR - 5 - Wayne	TOTAL	28	27	0
FIRE MARSHAL - Way	ne			
Arson		1	1	0
FIRE MARSHAL - Wayne	TOTAL	1	1	0

	# of ARRESTS	Adult Arrests	Juvenile Arrests
Kenova PD	-		
Aggravated Assault	7	7	0
Simple Assault	23	23	0
Intimidation	2	2	0
Burglary/Breaking & Entering	1	1	0
Destruction/Damage/Vandalism of Property	4	2	2
Shoplifting	2	2	0
Theft From Coin Operated Machine or Device	1	1	0
Stolen Property Offenses	1	1	0
Drug/Narcotic Violations	6	4	2
Weapon Law Violations	1	1	0
Bad Checks	1	1	0
Disorderly Conduct	1	1	0
Driving Under The Influence	39	39	0
Drunkenness	8	7	1
Trespass of Real Property	2	2	0
All Other Offenses	35	34	1
Kenova PD TOTAL	134	128	6
Wayne Co SO			
Forcible Fondling	1	1	0
Aggravated Assault	1	1	0
Simple Assault	100	100	0
Intimidation	5	5	0
Robbery	1	1	0
Counterfeiting/Forgery	1	1	0
Motor Vehicle Theft	3	3	0
Drug/Narcotic Violations	3	3	0
Drug Equipment Violations	1	1	0
Disorderly Conduct	1	1	0
Driving Under The Influence	46	46	0
Drunkenness	3	3	0
Trespass of Real Property	2	2	0
All Other Offenses	30	30	0
Others	2	2	0
Wayne Co SO TOTAL	200	200	0
Wayne PD			
Simple Assault	2	2	0
Wayne PD TOTAL	2	2	0

			# of ARRESTS	Adult Arrests	Juvenile Arrests
Wayne S	SP				L
Forcible	Forcible Sodomy			0	1
Sexual A	ssault With An Ob	ject	1	1	0
Forcible I	Fondling		1	1	0
Aggravat	ed Assault		7	7	0
Simple A	ssault		42	41	1
Intimidati	on		1	1	0
Kidnaping	g/Abduction		1	1	0
Robbery			2	2	0
Burglary/	Breaking & Enteri	ng	5	3	2
Counterfe	eiting/Forgery		2	2	0
Destruction	on/Damage/Vanda	alism of Property	4	4	0
Shopliftin	ıg		3	1	2
Theft Fro	m Motor Vehicle		1	1	0
Motor Ve	hicle Theft		5	5	0
Stolen Pr	roperty Offenses		1	1	0
Drug/Nar	cotic Violations		55	54	1
Drug Equ	uipment Violations		1	1	0
Weapon	Law Violations		1	1	0
Driving U	Inder The Influence	е	28	28	0
Drunkenr	ness		13	13	0
Liquor La	aw Violations		4	3	1
Trespass	of Real Property		1	1	0
All Other	Offenses		22	22	0
Others			4	4	0
Wayne SP		TOTAL	206	198	8
Wayne	County	TOTAL	595	580	14
Webster	Count	у			
DNR - 3	- Webster				
Drug/Nar	cotic Violations		3	3	0
All Other Offenses		118	112	5	
DNR - 3 - W	lebster	TOTAL	121	115	5

		# of ARRESTS	Adult Arrests	Juvenile Arrests
Upperglade SP				
Forcible Sodomy		1	1	0
Sexual Assault With An Ob	oject	1	1	0
Statutory Rape		2	2	0
Aggravated Assault		5	5	0
Simple Assault		28	28	0
Intimidation		3	3	0
Burglary/Breaking & Enteri	ng	6	6	0
Counterfeiting/Forgery		1	1	0
Destruction/Damage/Vand	alism of Property	3	3	0
False Pretenses/Swindle/C	Confidence Game	1	1	0
Shoplifting		2	1	1
Theft From Building		1	1	0
Stolen Property Offenses		1	1	0
Drug/Narcotic Violations		22	20	2
Disorderly Conduct		1	1	0
Driving Under The Influence	ce	14	14	0
Drunkenness		3	3	0
Liquor Law Violations		3	3	0
All Other Offenses		14	14	0
Others		3	3	0
Upperglade SP	TOTAL	115	112	3
Webster County	TOTAL	236	227	8
Wetzel Count	.y			
DNR - 1 - Wetzel				
All Other Offenses		27	23	4
DNR - 1 - Wetzel TOTAL		27	23	4

		# of ARRESTS	Adult Arrests	Juvenile Arrests
Hundred SP		_		
Forcible Rape		1	1	0
Sexual Assault With A	n Object	1	1	0
Forcible Fondling		1	1	0
Incest		1	1	0
Aggravated Assault		4	4	0
Simple Assault		9	6	3
Destruction/Damage/\	/andalism of Property	6	5	1
Motor Vehicle Theft		1	0	1
Drug/Narcotic Violatio	ns	6	5	1
Weapon Law Violation	ns	2	1	1
Driving Under The Infl	uence	5	4	1
Runaway		1	0	1
Trespass of Real Prop	perty	3	3	0
All Other Offenses		3	3	0
undred SP	TOTAL	44	35	9
New Martinsville	PD			
Forcible Rape		1	1	0
Sexual Assault With A	n Object	1	1	0
Forcible Fondling		1	1	0
Aggravated Assault		1	1	0
Simple Assault		5	5	0
Burglary/Breaking & E	intering	1	1	0
Counterfeiting/Forgery	/	4	4	0
Credit Card/Automatic	: Teller Fraud	1	1	0
Shoplifting		3	2	1
Drug/Narcotic Violatio	ns	4	3	1
Assisting or Promoting Prostitution		1	1	0
Disorderly Conduct		1	1	0
Driving Under The Influence		5	5	0
Liquor Law Violations		1	1	0
All Other Offenses		2	1	1
Others		3	2	1
ew Martinsville PD	TOTAL	35	31	4

			# of ARRESTS	Adult Arrests	Juvenile Arrests
Paden C	ity SP				
Sexual A	ssault With An Ob	ject	1	1	0
Aggravat	ed Assault		2	2	0
Simple A	ssault		14	13	1
Intimidati	ion		1	1	0
Robbery			2	2	0
Destructi	on/Damage/Vanda	alism of Property	2	2	0
False Pre	etenses/Swindle/C	onfidence Game	1	1	0
Drug/Nar	cotic Violations		14	13	1
Weapon	Law Violations		7	7	0
Driving U	Inder The Influenc	е	9	9	0
Drunkeni	ness		3	3	0
Liquor La	aw Violations		7	7	0
Trespass	of Real Property		1	1	0
All Other	Offenses		6	6	0
aden City	SP	TOTAL	70	68	2
Wetzel C	Co SO				
Simple A	ssault		4	4	0
Burglary/	Breaking & Enteri	ng	1	1	0
Driving U	Inder The Influenc	e	2	2	0
Vetzel Co	SO	TOTAL	7	7	0
Vetzel	County	TOTAL	183	164	19
Virt	Count	у			
DNR - 6					
Drug/Narcotic Violations		1	1	0	
-	Inder The Influenc	e	1	0	1
_	of Real Property		2	2	0
All Other Offenses		37	36	1	
DNR - 6 - Wirt TOTAL		41	39	2	

		# of ARRESTS	Adult Arrests	Juvenile Arrests
Elizabeth SP				
Forcible Fondling		1	1	0
Aggravated Assaul	t	3	3	0
Simple Assault		4	4	0
Burglary/Breaking	& Entering	11	11	0
Counterfeiting/Forg	gery	1	1	0
False Pretenses/S	windle/Confidence Game	1	1	0
Shoplifting		1	1	0
Motor Vehicle Thet	ft	3	3	0
Stolen Property Of	fenses	1	1	0
Drug/Narcotic Viola	ations	4	3	1
Weapon Law Viola	tions	1	1	0
Driving Under The	Influence	8	8	0
Liquor Law Violation	ons	1	1	0
All Other Offenses		1	1	0
Others		4	4	0
lizabeth SP	TOTAL	45	44	1
Wirt Co SO				
Simple Assault		2	2	0
Intimidation		1	1	0
Burglary/Breaking	& Entering	1	1	0
Destruction/Damag	ge/Vandalism of Property	2	2	0
Stolen Property Of	fenses	2	2	0
Bad Checks		16	16	0
Driving Under The	Influence	5	5	0
Drunkenness		2	2	0
Liquor Law Violation	ons	3	3	0
All Other Offenses		7	7	0
Virt Co SO	TOTAL	41	41	0
Virt Cou	nty TOTAL	127	124	3
Nood C	ounty			
DNR - 6 - Wood				
Driving Under The Influence		1	1	0
Drunkenness		1	1	0
All Other Offenses		162	148	14
DNR - 6 - Wood	TOTAL	164	150	14

		# of ARRESTS	Adult Arrests	Juvenile Arrests
Parkersburg PD				
Sexual Assault With A	n Object	2	1	1
Statutory Rape		4	3	1
Aggravated Assault		8	4	4
Simple Assault		137	74	63
Intimidation		16	5	11
Robbery		5	4	1
Arson		2	1	1
Burglary/Breaking & E	ntering	15	9	6
Counterfeiting/Forgery		9	7	2
Destruction/Damage/V	andalism of Property	28	4	24
Extortion/Blackmail		1	0	1
False Pretenses/Swind	dle/Confidence Game	9	9	0
Shoplifting		45	8	37
Theft From Building		17	11	6
Theft From Coin Opera	ated Machine or Device	2	2	0
Theft From Motor Vehi		3	2	1
Theft of Motor Vehicle	Parts/Accessories	1	0	1
Motor Vehicle Theft		8	1	7
Stolen Property Offens	ses	3	2	1
Drug/Narcotic Violation	ns	110	77	33
Weapon Law Violation	S	10	7	3
Bad Checks		11	11	0
Curfew/Loitering/Vagra	ancy Violations	1	1	0
Disorderly Conduct		39	39	0
Driving Under The Influ	uence	260	260	0
Drunkenness		390	389	1
Family Offenses (Nonv	violent)	5	5	0
Liquor Law Violations		160	160	0
Trespass of Real Prop	erty	14	14	0
All Other Offenses		243	239	4
Others		9	5	4
Parkersburg PD	TOTAL	1,567	1,354	213

	# of ARRESTS	Adult Arrests	Juvenile Arrests
Parkersburg SP	_		
Aggravated Assault	1	1	0
Simple Assault	14	14	0
Intimidation	3	3	0
Burglary/Breaking & Entering	3	3	0
Destruction/Damage/Vandalism of Property	7	6	1
False Pretenses/Swindle/Confidence Game	2	2	0
Credit Card/Automatic Teller Fraud	1	1	0
Shoplifting	1	1	0
Theft From Building	1	1	0
Motor Vehicle Theft	4	3	1
Drug/Narcotic Violations	12	10	2
Driving Under The Influence	17	17	0
Liquor Law Violations	14	13	1
Trespass of Real Property	1	1	0
All Other Offenses	14	14	0
Others	6	6	0
Parkersburg SP TOTAL	101	96	5
Vienna PD			
Simple Assault	40	40	0
Intimidation	5	5	0
Burglary/Breaking & Entering	8	8	0
Counterfeiting/Forgery	5	5	0
Destruction/Damage/Vandalism of Property	1	1	0
False Pretenses/Swindle/Confidence Game	1	1	0
Credit Card/Automatic Teller Fraud	3	3	0
Purse-snatching	1	1	0
Shoplifting	91	91	0
Theft From Building	1	1	0
Theft From Motor Vehicle	2	2	0
Motor Vehicle Theft	2	2	0
Stolen Property Offenses	3	3	0
Drug/Narcotic Violations	6	6	0
Weapon Law Violations	1	1	0
Bad Checks	3	3	0
Disorderly Conduct	2	2	0
Driving Under The Influence	51	51	0
Drunkenness	1	1	0
Liquor Law Violations	4	4	0
All Other Offenses	7	7	0
Others	21	21	0
Vienna PD TOTAL	259	259	0

			# of ARRESTS	Adult Arrests	Juvenile Arrests
William	stown PD				
Aggrava	ated Assault		1	1	0
	Assault		6	6	0
Intimida			1	1	0
Burglar	y/Breaking & Enteri	ng	1	1	0
	retenses/Swindle/C		1	1	0
Theft F	rom Building		1	1	0
Drug/Na	arcotic Violations		3	3	0
Disorde	erly Conduct		1	1	0
Driving	Under The Influence	е	8	8	0
Drunke			1	1	0
All Othe	er Offenses		2	2	0
Williamsto	own PD	TOTAL	<b>26</b>	<b>26</b>	0
Wood (	Co SO				
Murder	and Nonnegligent N	Manslaughter	1	1	0
Forcible	e Rape		3	3	0
Sexual	Assault With An Ob	ject	1	1	0
Statuto	ry Rape		2	2	0
	ated Assault		17	15	2
-	Assault		92	91	1
Intimida			6	6	0
	ing/Abduction		1	1	0
Robber	У		3	3	0
Arson			1	1	0
	y/Breaking & Enteri	ng	18	13	5
	rfeiting/Forgery	alle and Comment	8	8	0
	ction/Damage/Vanda		14	12	2
	retenses/Swindle/C	ontidence Game	7	7	0
	rom Motor Vehicle		2 5	2	0
	/ehicle Theft		4	4 4	1
	Property Offenses arcotic Violations		53	4 45	0 8
_	n Law Violations		6	6	0
Bad Ch			13	13	0
			27	27	0
	Disorderly Conduct Driving Under The Influence		182	179	3
Drunke		C	59	59	0
	Family Offenses (Nonviolent)		11	11	0
	Liquor Law Violations		85	48	37
Trespass of Real Property		5	5	0	
	All Other Offenses		61	60	1
Others			19	18	1
Wood Co	SO	TOTAL	706	645	61
Wood	County	TOTAL	2,823	2,530	293

DNR - 4 - Wyoming			# of ARRESTS	Adult Arrests	Juvenile Arrests
DNR - 4 - Wyoming	Wyoming Count	у			
Weapon Law Violations		-			
All Other Offenses	Drug/Narcotic Violations		1	1	0
DNR - 4 - Wyoming	Weapon Law Violations		1	1	0
Forcible Rape	All Other Offenses		112	100	12
Forcible Rape	DNR - 4 - Wyoming	TOTAL	114	102	12
Statutory Rape	Jesse SP				
Aggravated Assault 1 1 1 0 Simple Assault 1 1 1 0 Drug/Narcotic Violations 1 1 1 0 Weapon Law Violations 1 1 1 0 Driving Under The Influence 1 1 1 0 All Other Offenses 4 4 4 0  Jesse SP TOTAL 12 12 12 0  Mullens PD  Aggravated Assault 1 1 1 0 Simple Assault 3 3 3 0 Burglary/Breaking & Entering 1 1 0 Others 1 1 1 0 Mullens PD TOTAL 6 6 6 0  Oceana PD  Murder and Nonnegligent Manslaughter 1 1 0 Aggravated Assault 8 8 8 0 Simple Assault 8 8 8 0 Simple Assault 1 1 8 8 3 Intimidation 2 2 2 0 Burglary/Breaking & Entering 3 3 3 0 Destruction/Damage/Vandalism of Property 1 1 1 0 Shoplifting 21 19 2 Motor Vehicle Theft 1 1 0 Drug/Narcotic Violations 4 2 2 Weapon Law Violations 3 3 3 0 Driving Under The Influence 15 15 15 0 Drunkenness 2 2 2 0 Liquor Law Violations 9 8 8 1 All Other Offenses	Forcible Rape		1	1	0
Aggravated Assault Simple Assault 1 Simple Assault 1 Drug/Narcotic Violations 1 Weapon Law Violations Driving Under The Influence All Other Offenses 4 4 4 0 Jesse SP TOTAL 12 12 0  Mullens PD  Aggravated Assault 1 1 1 0 Simple Assault 3 3 3 0 Burglary/Breaking & Entering Others 1 1 1 0 Mullens PD  TOTAL 6 6 6 0  Oceana PD  Murder and Nonnegligent Manslaughter Aggravated Assault 1 1 1 0 Aggravated Assault 1 1 0 Mullens PD  TOTAL 6 6 6 0  Oceana PD  Murder and Nonnegligent Manslaughter 1 1 1 0 Aggravated Assault 8 8 0 Simple Assault 1 1 8 3 Intimidation 2 2 2 0 Burglary/Breaking & Entering 3 1 Intimidation 2 Burglary/Breaking & Entering 3 Destruction/Damage/Vandalism of Property 1 Shoplifting 2 Motor Vehicle Theft 1 Drug/Narcotic Violations 4 2 2 2 Weapon Law Violations 3 3 0 Driving Under The Influence 15 Drunkenness 2 2 2 0 Liquor Law Violations 9 8 1 All Other Offenses	Statutory Rape		2	2	0
Drug/Narcotic Violations			1	1	0
Weapon Law Violations         1         1         0           Driving Under The Influence         1         1         1         0           All Other Offenses         4         4         0         0           Jesse SP         TOTAL         12         12         0           Mullens PD         Aggravated Assault         1         1         1         0           Simple Assault         3         3         3         0           Burglary/Breaking & Entering         1         1         1         0           Others         1         1         1         0           Mullens PD         TOTAL         6         6         0         0           Oceana PD         Murder and Nonnegligent Manslaughter         1         1         1         0         0           Aggravated Assault         8         8         8         0         0         0           Murder and Nonnegligent Manslaughter         1         1         1         0         0           Aggravated Assault         8         8         8         0         0         0           Burglary/Breaking & Entering         3         3         3			1	1	0
Driving Under The Influence         1         1         0           All Other Offenses         4         4         0           Jesse SP         TOTAL         12         12         0           Mullens PD         Aggravated Assault         1         1         1         0           Simple Assault         3         3         3         0           Burglary/Breaking & Entering         1         1         1         0           Others         1         1         1         0           Mullens PD         TOTAL         6         6         0         0           Oceana PD         Murder and Nonnegligent Manslaughter         1         1         1         0	Drug/Narcotic Violations		1	1	0
Driving Under The Influence         1         1         0           All Other Offenses         4         4         0           Jesse SP         TOTAL         12         12         0           Mullens PD         Aggravated Assault         1         1         1         0           Simple Assault         3         3         3         0           Burglary/Breaking & Entering         1         1         1         0           Others         1         1         1         0           Mullens PD         TOTAL         6         6         0         0           Oceana PD         Murder and Nonnegligent Manslaughter         1         1         1         0	Weapon Law Violations		1	1	0
All Other Offenses	Driving Under The Influence	е	1	1	0
Mullens PD           Aggravated Assault         1         1         0           Simple Assault         3         3         0           Burglary/Breaking & Entering         1         1         0           Others         1         1         0           Mullens PD         TOTAL         6         6         0           Oceana PD         TOTAL         6         6         0           Murder and Nonnegligent Manslaughter         1         1         1         0           Aggravated Assault         8         8         8         0           Simple Assault         11         8         3         1           Intimidation         2         2         2         0           Burglary/Breaking & Entering         3         3         3         0           Destruction/Damage/Vandalism of Property         1         1         0           Shoplifting         21         19         2           Motor Vehicle Theft         1         1         0           Drug/Narcotic Violations         3         3         0           Driving Under The Influence         15         15         0	All Other Offenses		4	4	0
Aggravated Assault       1       1       0         Simple Assault       3       3       0         Burglary/Breaking & Entering       1       1       0         Others       1       1       0         Mullens PD       TOTAL       6       6       0         Murder and Nonnegligent Manslaughter       1       1       0         Aggravated Assault       8       8       0         Simple Assault       11       8       3         Intimidation       2       2       2         Burglary/Breaking & Entering       3       3       0         Destruction/Damage/Vandalism of Property       1       1       1         Shoplifting       21       19       2         Motor Vehicle Theft       1       1       1         Drug/Narcotic Violations       4       2       2         Weapon Law Violations       3       3       3         Driving Under The Influence       15       15       0         Drunkenness       2       2       2         Liquor Law Violations       9       8       1         All Other Offenses       3       0       3 </td <td>Jesse SP</td> <td>TOTAL</td> <td>12</td> <td>12</td> <td>0</td>	Jesse SP	TOTAL	12	12	0
Simple Assault         3         3         0           Burglary/Breaking & Entering         1         1         0           Others         1         1         0           Mullens PD         TOTAL         6         6         0           Oceana PD <ul> <li>Murder and Nonnegligent Manslaughter</li> <li>1             1             1             0               Aggravated Assault             8             8             0               Simple Assault             11             8             3               Simple Assault             11             8              3               Burglary/Breaking &amp; Entering             3             3             3               Destruction/Damage/Vandalism of Property             1             1             1             0               Shoplifting             21             19             2               Motor Vehicle Theft             1</li></ul>	Mullens PD				
Simple Assault         3         3         0           Burglary/Breaking & Entering         1         1         0           Others         1         1         0           Mullens PD         TOTAL         6         6         0           Oceana PD <ul> <li>Murder and Nonnegligent Manslaughter</li> <li>1             1             1             0               Aggravated Assault             8             8             0               Simple Assault             11             8             3               Simple Assault             11             8              3               Burglary/Breaking &amp; Entering             3             3             3               Destruction/Damage/Vandalism of Property             1             1             1             0               Shoplifting             21             19             2               Motor Vehicle Theft             1</li></ul>	Aggravated Assault		1	1	0
Burglary/Breaking & Entering Others			3	3	0
Others         1         1         0           Mullens PD         TOTAL         6         6         0           Oceana PD           Murder and Nonnegligent Manslaughter         1         1         0           Aggravated Assault         8         8         0           Simple Assault         11         8         3           Intimidation         2         2         2           Burglary/Breaking & Entering         3         3         0           Destruction/Damage/Vandalism of Property         1         1         0           Shoplifting         21         19         2           Motor Vehicle Theft         1         1         1         0           Drug/Narcotic Violations         4         2         2           Weapon Law Violations         3         3         0           Driving Under The Influence         15         15         0           Drunkenness         2         2         0           Liquor Law Violations         9         8         1           All Other Offenses         3         0         3	Burglary/Breaking & Enterio	ng	1	1	0
Oceana PD           Murder and Nonnegligent Manslaughter         1         1         0           Aggravated Assault         8         8         0           Simple Assault         11         8         3           Intimidation         2         2         0           Burglary/Breaking & Entering         3         3         0           Destruction/Damage/Vandalism of Property         1         1         0           Shoplifting         21         19         2           Motor Vehicle Theft         1         1         0           Drug/Narcotic Violations         4         2         2           Weapon Law Violations         3         3         3           Driving Under The Influence         15         15         0           Drunkenness         2         2         2           Liquor Law Violations         9         8         1           All Other Offenses         3         0         3			1	1	0
Murder and Nonnegligent Manslaughter       1       1       0         Aggravated Assault       8       8       0         Simple Assault       11       8       3         Intimidation       2       2       0         Burglary/Breaking & Entering       3       3       0         Destruction/Damage/Vandalism of Property       1       1       0         Shoplifting       21       19       2         Motor Vehicle Theft       1       1       0         Drug/Narcotic Violations       4       2       2         Weapon Law Violations       3       3       0         Driving Under The Influence       15       15       0         Drunkenness       2       2       0         Liquor Law Violations       9       8       1         All Other Offenses       3       0       3	Mullens PD	TOTAL	6	6	0
Aggravated Assault       8       8       0         Simple Assault       11       8       3         Intimidation       2       2       0         Burglary/Breaking & Entering       3       3       0         Destruction/Damage/Vandalism of Property       1       1       0         Shoplifting       21       19       2         Motor Vehicle Theft       1       1       1       0         Drug/Narcotic Violations       4       2       2         Weapon Law Violations       3       3       0         Driving Under The Influence       15       15       0         Drunkenness       2       2       0         Liquor Law Violations       9       8       1         All Other Offenses       3       0       3	Oceana PD				
Simple Assault       11       8       3         Intimidation       2       2       0         Burglary/Breaking & Entering       3       3       0         Destruction/Damage/Vandalism of Property       1       1       0         Shoplifting       21       19       2         Motor Vehicle Theft       1       1       0         Drug/Narcotic Violations       4       2       2         Weapon Law Violations       3       3       0         Driving Under The Influence       15       15       0         Drunkenness       2       2       0         Liquor Law Violations       9       8       1         All Other Offenses       3       0       3	Murder and Nonnegligent N	//anslaughter	1	1	0
Intimidation       2       2       0         Burglary/Breaking & Entering       3       3       0         Destruction/Damage/Vandalism of Property       1       1       0         Shoplifting       21       19       2         Motor Vehicle Theft       1       1       0         Drug/Narcotic Violations       4       2       2         Weapon Law Violations       3       3       0         Driving Under The Influence       15       15       0         Drunkenness       2       2       2         Liquor Law Violations       9       8       1         All Other Offenses       3       0       3	Aggravated Assault		8	8	0
Burglary/Breaking & Entering       3       3       0         Destruction/Damage/Vandalism of Property       1       1       0         Shoplifting       21       19       2         Motor Vehicle Theft       1       1       0         Drug/Narcotic Violations       4       2       2         Weapon Law Violations       3       3       0         Driving Under The Influence       15       15       0         Drunkenness       2       2       2         Liquor Law Violations       9       8       1         All Other Offenses       3       0       3	Simple Assault		11	8	3
Destruction/Damage/Vandalism of Property       1       1       0         Shoplifting       21       19       2         Motor Vehicle Theft       1       1       0         Drug/Narcotic Violations       4       2       2         Weapon Law Violations       3       3       0         Driving Under The Influence       15       15       0         Drunkenness       2       2       0         Liquor Law Violations       9       8       1         All Other Offenses       3       0       3	Intimidation		2	2	0
Destruction/Damage/Vandalism of Property       1       1       0         Shoplifting       21       19       2         Motor Vehicle Theft       1       1       0         Drug/Narcotic Violations       4       2       2         Weapon Law Violations       3       3       0         Driving Under The Influence       15       15       0         Drunkenness       2       2       0         Liquor Law Violations       9       8       1         All Other Offenses       3       0       3	Burglary/Breaking & Enteri	ng	3	3	0
Motor Vehicle Theft       1       1       0         Drug/Narcotic Violations       4       2       2         Weapon Law Violations       3       3       0         Driving Under The Influence       15       15       0         Drunkenness       2       2       0         Liquor Law Violations       9       8       1         All Other Offenses       3       0       3			1	1	0
Motor Vehicle Theft       1       1       0         Drug/Narcotic Violations       4       2       2         Weapon Law Violations       3       3       0         Driving Under The Influence       15       15       0         Drunkenness       2       2       0         Liquor Law Violations       9       8       1         All Other Offenses       3       0       3	Shoplifting		21	19	2
Weapon Law Violations       3       3       0         Driving Under The Influence       15       15       0         Drunkenness       2       2       0         Liquor Law Violations       9       8       1         All Other Offenses       3       0       3			1	1	0
Driving Under The Influence       15       15       0         Drunkenness       2       2       0         Liquor Law Violations       9       8       1         All Other Offenses       3       0       3	Drug/Narcotic Violations		4	2	2
Drunkenness220Liquor Law Violations981All Other Offenses303	-		3	3	0
Liquor Law Violations 9 8 1 All Other Offenses 3 0 3			15	15	0
All Other Offenses 3 0 3	Drunkenness		2	2	0
	Liquor Law Violations		9	8	1
Oceana PD TOTAL 84 73 11	All Other Offenses		3	0	3
	Oceana PD	TOTAL	84	73	11

#### 2004

			# of ARRESTS	Adult Arrests	Juvenile Arrests
Pineville	PD				L
Destruction	n/Damage/Vanda	alism of Property	1	1	0
False Pret	enses/Swindle/C	onfidence Game	1	1	0
Theft From	n Motor Vehicle		1	1	0
Pineville PD		TOTAL	3	3	0
Wyoming	Co SO				
Aggravate	d Assault		2	2	0
Simple As	sault		16	16	0
Drug/Narc	otic Violations		1	1	0
Wyoming Co	SO	TOTAL	19	19	0
Wyoming	County	TOTAL	238	215	23
WEST VI	RGINIA	TOTAL	51,736	48,352	3,304

#### NOTE

Some arrests did not report an age, so they could not be counted in either the juvenile or adult category. This explains why sometimes the two columns do NOT add to the total in the # ofArrests column.

This report only counts the one arrest listed in the incident for the person arrested. It does not include additional offenses in the incident that were cleared by the arrest.

# Section III Special Topics

# **Seized Drug Report Summary**

"Crack" Cocaine		
	Drug Type Measure	Quantity
	Dose Units/Items Gallon	10,406.50 21.00
	Gram	4,555.08
	Milliliter Not Reported	2.00 11.00
	Ounce	35.86
Amphetamines/Methamphetamines		
	Drug Type Measure	Quantity
	Dose Units/Items	11,186.62
	Fluid Ounce Gallon	1.00 1.00
	Gram	1,704.63
	Liter	2.00
	Not Reported Ounce	13.00 19.63
Barbituates		
Darbitaatoo	Drug Type Measure	Quantity
	Dose Units/Items	1,406.54
	Gram	17.00
Cocaine		
	Drug Type Measure	Quantity
	Dose Units/Items Fluid Ounce	49.78 1.00
	Gram	2,482.26
	Kilogram	522.00
	Not Reported Ounce	3.00 25.55
	Pound	2.50
Hashish		
	Drug Type Measure	Quantity
	Dose Units/Items Gram	1.00 4.60
	Giaili	4.00
Heroin		
	Drug Type Measure  Dose Units/Items	Quantity 295.00
	Gallon	1.00
	Gram	140.78
	Ounce	3.00
Marijuana		
	Drug Type Measure	Quantity
	Dose Units/Items Gallon	610.32 3.50
	Gram	204,387.69
	Kilogram	13.00
	Not Reported	50.00
	Number of Plants Ounce	7,915.21 493.02
	Pound	30,128.60

# **Seized Drug Report Summary**

Morphine		
-	Drug Type Measure	Quantity
	Dose Units/Items	102.01
	Fluid Ounce Gram	1.00 176.50
	Not Reported	2.00
O.:		
Opium	Drug Type Measure	Quantity
	Dose Units/Items	219.00
	Gram	15.00
	Milliliter	75.00
Other Depressants (Glutethimide, Q	uaaludes etc.)	
Other Depressants (Olutetininae, &	Drug Type Measure	Quantity
	Dose Units/Items	610.00
	Gram	14.50
Other Drugs (Antidepressants, Trans	auilizers, etc.)	
<u></u>	Drug Type Measure	Quantity
	Dose Units/Items	3,579.01
	Fluid Ounce	2.00
	Gallon Gram	1.00 180.52
	Not Reported	6.00
Other Hallusinegens (RMDA DMT N	Accoline Boyeta etc.)	
Other Hallucinogens (BMDA, DMT, N	Drug Type Measure	Quantity
	Dose Units/Items	4.00
	Gram	37.00
	Not Reported	2.00
	Ounce Pound	3.00 1.00
	Found	1.00
Other Narcotics (Codeine, Demerol,	Dilaudid, Methadone, etc.)	
	Drug Type Measure	Quantity
	Dose Units/Items	7,911.58
	Gallon	3.00
	Gram Milliliter	193.60 90.00
	Not Reported	3.00
	Ounce	1.50
Other Stimulants (Adipex, Fastine, B	Renzadrine etc )	
other other dame, i dother, i	Drug Type Measure	Quantity
	Dose Units/Items	517.00
	Fluid Ounce	1.00
	Gram	74.40
	Not Reported	1.00

## **Seized Drug Report Summary**

## 2004

#### Unknown Type Drug

Drug Type Measure	Quantity
Dose Units/Items	6,576.52
Fluid Ounce	3.00
Gram	70.32
Not Reported	20.00
Ounce	4.50
Pound	3.00

#### **DOMESTIC VIOLENCE**

#### 2004

Domestic violence is a phenomenon that erodes the infrastructure of our families; our social makeup and our culture as well threaten the integrity of our future. Because the West Virginia legislature has recognized the importance of addressing this issue, the WV code (§ 48-27-101) expresses that:

"Every person has a right to be safe and secure in his or her home and family and to be free from domestic violence.

Children are often physically assaulted or witness violence against one of their parents or other family or household members, violence which too often untimely results in death. These children may suffer deep and lasting emotional harm from victimization and exposure from domestic violence.

Domestic violence is a major health and law enforcement problem with enormous costs to the state in both dollars and human lives. It affects people of all racial and ethnic backgrounds and all socioeconomic classes; and

Domestic violence can be deterred, prevented or reduced by legal intervention that treats this problem with the seriousness that it deserves."

"Domestic violence "or "abuse" in West Virginia is defined by §48-27-202 as the occurrence of one or more of the following acts between family or household members:

"Attempting to cause or intentionally knowingly or recklessly causing physical harm to another with or without dangerous or deadly weapons;

Placing another in reasonable apprehension of physical harm; Creating fear of physical harm by harassment, psychological abuse or threatening acts;

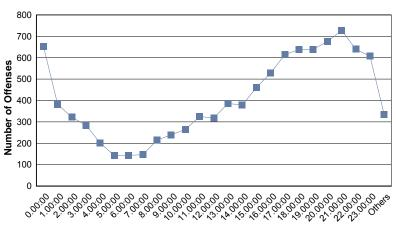
Committing either sexual assault or sexual abuse...;
Holding, confining detaining or abducting another person against that person's will."

The following reports summarize the information on Domestic Violence in West Virginia as reported to law enforcement during 2004.

## **Domestic Violence**

## 2004 Offenses and Time of Day

#### Offenses by Time of Day



Time Of Day

	0.00:00	1.00:00	2.00:00	3.00:00	4.00:00	5.00:00	6.00:00	7.00:00	8.00:00	9.00:00	10.00:00	11.00:00	12.00:00	13.00:00	14.00:00	15.00:00	16.00:00	17.00:00	18.00:00	19.00:00	20.00:00	21.00:00	22.00:00	23.00:00	Others	Total
Aggravated Assault	76	46	38	31	17	9	13	11	18	17	31	31	35	32	32	48	39	78	81	74	84	72	69	62	43	1,087
Forcible Fondling	19	4	1	0	3	0	2	0	2	5	3	6	4	1	4	2	5	2	2	0	4	1	3	3	20	96
Forcible Rape	8	1	1	1	0	1	1	0	1	1	1	0	0	0	2	5	0	1	1	0	3	2	2	2	8	42
Forcible Sodomy	6	1	0	1	0	0	1	1	0	4	0	1	1	0	0	0	0	1	1	1	0	1	3	2	6	31
Incest	2	0	0	0	0	0	0	0	0	0	1	0	4	0	1	0	0	0	1	0	0	0	0	2	4	15
Intimidation	99	41	22	34	14	17	17	20	40	40	45	56	55	60	52	66	85	69	89	74	104	100	78	76	60	1,413
Kidnaping/Abduction	2	2	3	1	0	0	1	1	2	2	3	2	6	1	5	1	3	4	3	3	0	2	0	0	4	51
Murder and Nonnegligent	0	1	0	0	0	1	1	2	3	0	0	0	0	2	1	0	0	1	1	1	0	2	0	0	2	18
Sexual Assault With An Object	5	0	0	0	1	0	0	1	1	2	0	4	0	1	1	0	0	3	0	1	0	1	0	1	8	30
Simple Assault	425	286	257	216	166	114	108	111	147	168	179	223	213	289	280	338	396	454	457	483	477	546	485	459	175	7,452
Statutory Rape	11	0	0	0	0	0	0	0	1	1	2	2	1	0	1	0	1	1	2	2	3	1	0	0	5	34
Total	653	382	322	284	201	142	144	147	215	240	265	325	319	386	379	460	529	614	638	639	675	728	640	607	335	10.269

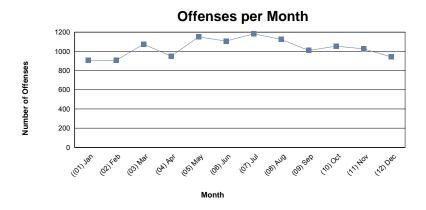
#### NOTE

An INCIDENT (or investigation) may involve more than one offense. This explains why domestic violence totals vary in different reports.

Times are listed in military time. Offenses that did not have a time reported were not included in this report.

#### **Offenses** and Incident Month

#### **2004 Domestic Violence**



	((01) Jan	(02) Feb	(03) Mar	(04) Apr	(05) May	(06) Jun	(07) Jul	(08) Aug	(09) Sep	(10) Oct	(11) Nov	(12) Dec	Total
Aggravated Assault	117	104	152	114	149	133	123	137	109	129	114	91	1,472
Forcible Fondling	24	9	12	10	11	11	14	13	10	16	13	12	155
Forcible Rape	3	2	2	4	6	4	3	9	5	8	2	3	51
Forcible Sodomy	3	1	4	1	2	3	3	6	2	5	1	3	34
Incest	1	1	2	2	2	6	1	1	2	4	1	3	26
Intimidation	107	126	158	136	155	145	164	128	122	141	115	125	1,622
Kidnaping/Abduction	4	5	8	5	9	10	6	13	7	2	5	7	81
Murder and Nonnegligent Manslaughter	1	2	0	2	4	4	1	5	3	0	1	1	24
Sexual Assault With An Object	1	5	2	5	5	6	7	4	1	3	2	6	47
Simple Assault	641	648	732	666	806	777	858	803	746	744	769	686	8,876
Statutory Rape	5	3	3	4	1	9	3	6	2	2	3	5	46
Total	907	906	1,075	949	1,150	1,108	1,183	1,125	1,009	1,054	1,026	942	12,434

#### NOTE

An INCIDENT (or investigation) may involve more than one offense. This explains the difference in domestic violence totals in different reports.

## Offenses and Victim to Offender Relationships

#### 2004 Domestic Violence

	Child of Intimate Partner	Estrange d Spouse	Homose xual Relations hip	Intimate Partner	Other Househo Id Member	Victim was Boyfrien d/Girlfrie nd	Victim was Child	Victim was Common -Law Spouse	Victim was Ex-Spou se	Victim was Grandchi Id	Victim was Grandpa rent	Victim was Inlaw	Victim was Other Family Member	Victim was Parent	Victim was Sibling (Brother or Sister)	Victim was Spouse	Victim was Stepchild	Victim was Steppare nt	Victim was Stepsibli ng (Stepbrot her or Stepsiste	Total
Aggravated Assault	18	23	20	212	29	79	290	71	24	14	5	34	65	105	76	264	34	18	9	1,390
Forcible Fondling	5	0	0	4	6	5	51	0	0	7	0	1	31	0	8	2	14	6	3	143
Forcible Rape	1	0	0	15	2	6	2	4	1	2	0	1	5	0	2	4	1	1	1	48
Forcible Sodomy	0	3	0	6	3	1	2	2	1	1	0	0	8	0	1	0	2	0	2	32
Incest	0	0	0	0	1	0	10	0	0	0	0	0	6	0	7	0	1	0	0	25
Intimidation	1	75	11	242	17	141	61	131	67	0	12	35	43	146	74	479	12	24	1	1,572
Kidnaping/ Abduction	1	6	0	14	0	4	26	4	6	5	0	0	2	1	2	8	0	0	0	79
Murder and Nonneglige nt Manslaugh	0	2	0	1	0	1	3	4	1	0	0	0	1	1	0	4	2	0	0	20

	Child of Intimate Partner	Estrange d Spouse	Homose xual Relations hip	Intimate Partner	Other Househo Id Member	Victim was Boyfrien d/Girlfrie nd	Victim was Child	Victim was Common -Law Spouse	Victim was Ex-Spou se	Victim was Grandchi Id	Victim was Grandpa rent	Victim was Inlaw	Victim was Other Family Member	Victim was Parent	Victim was Sibling (Brother or Sister)	Victim was Spouse	Victim was Stepchild	Victim was Steppare nt	Victim was Stepsibli ng (Stepbrot her or Stepsiste	Total
Sexual Assault With An Object	1	0	0	3	0	2	14	1	1	1	0	0	10	0	3	3	4	0	0	43
Simple Assault	37	223	70	1,747	104	942	450	746	212	15	35	174	332	664	558	2,190	100	113	14	8,726
Statutory Rape	0	0	0	11	1	4	6	0	0	5	0	0	13	0	2	0	0	0	1	43
Total	64	332	101	2,255	163	1,185	915	963	313	50	52	245	516	917	733	2,954	170	162	31	12,121

#### NOTE

This report lists offenses. An INCIDENT may contain more than one offense. This explains differences in domestic violence totals in various reports.

## Victim/Offender Relationship and Weapon Used During Offense

## **2004 Domestic Violence**

	Blunt Object (Club, Hammer,	Drugs/Na rcotics/SI eeping Pills	Explosive s	Firearm (Type Not Stated)	Handgun	Handgun - Automatic	Knife/Cutt ing Instrumen t (Icepick,	Motor Vehicle (When Used as	None	Other	Other Firearm	Personal Weapons (Hands, Feet,	Poison	Rifle	Shotgun	Unknown	Total
Child of Intimate Partner	2	0	0	0	1	0	1	1	8	4	0	47	0	0	0	1	65
Estranged Spouse	0	0	0	2	2	0	8	1	56	5	1	178	0	0	1	6	260
Homosexual Relationship	4	0	0	0	1	0	6	1	10	4	0	71	0	0	0	2	99
Intimate Partner	29	0	1	4	23	1	39	10	207	75	0	1,625	1	3	4	30	2,052
Other Household Member	2	0	0	0	2	0	6	1	12	10	0	106	0	1	0	11	151
Victim was Boyfriend/Girl friend	5	0	0	0	9	0	20	3	141	21	0	847	0	2	0	18	1,066
Victim was Child	13	1	0	2	5	0	12	2	184	58	1	553	0	6	1	30	868
Victim was Common-La w Spouse	2	1	0	3	13	0	21	3	107	33	0	651	0	1	2	14	851

	Blunt Object (Club, Hammer,	Drugs/Na rcotics/SI eeping Pills	Explosive s	Firearm (Type Not Stated)	Handgun	Handgun - Automatic	Knife/Cutt ing Instrumen t (Icepick,	Motor Vehicle (When Used as	None	Other	Other Firearm	Personal Weapons (Hands, Feet,	Poison	Rifle	Shotgun	Unknown	Total
Victim was Ex-Spouse	1	0	0	1	3	0	3	2	40	8	0	182	0	0	1	6	247
Victim was Grandchild	0	0	0	0	1	1	0	1	10	5	0	27	0	0	0	1	46
Victim was Grandparent	0	0	0	0	0	0	2	0	9	1	0	26	0	1	0	2	41
Victim was Inlaw	7	0	1	1	7	0	5	2	24	4	0	164	0	0	1	2	218
Victim was Other Family Member	5	0	1	2	7	1	7	3	42	34	0	348	0	2	8	8	468
Victim was Parent	12	0	0	1	11	0	25	0	122	27	0	586	0	1	2	12	799
Victim was Sibling (Brother or Sister)	7	0	0	1	9	1	22	3	66	29	0	520	0	0	2	17	677
Victim was Spouse	20	0	0	11	26	2	43	3	408	79	1	1,890	0	5	8	37	2,533
Victim was Stepchild	3	0	0	0	2	1	0	0	15	16	0	121	0	1	0	6	165
Victim was Stepparent	1	0	0	0	2	0	2	0	12	10	0	111	0	0	0	4	142
Victim was Stepsibling (Stepbrother or Stepsister)	1	0	0	0	0	0	3	0	5	4	0	13	0	1	0	3	30
Total	114	2	3	28	124	7	225	36	1478	427	3	8066	1	24	30	210	10,778

			Victim Se	x	_		Victim Rac	•		Vi	ictim Ethnic	ity	Vict	im Resident Sta	atus
Offense	Age Group	Male	Female	Unk	White	Black	Asian	Indian	Unk	Hispanic	NonHisp.	Unk	Resident	NonResident	Unk
Aggravated Assault															
	'00' - Unknown	8	18	1	23	0	0	0	4	0	18	9	24	0	2
	10 and Under	138	111	0	210	28	0	4	7	3	212	34	213	31	3
	11 - 12	21	19	0	31	6	0	2	1	0	37	3	37	3	0
	13 - 14	16	15	0	26	2	0	2	1	1	25	5	30	1	0
	15	3	16	0	16	3	0	0	0	0	17	2	14	1	1
	16	10	12	0	18	4	0	0	0	0	21	1	20	1	0
	17	12	13	0	23	2	0	0	0	0	22	3	23	2	0
	18	4	14	0	16	2	0	0	0	0	16	2	14	2	0
	19	9	29	0	37	1	0	0	0	0	35	3	31	7	0
	20	8	25	0	29	4	0	0	0	0	28	5	27	4	0
	21	6	24	0	28	2	0	0	0	0	27	3	26	0	1
	22	11	25	0	33	2	0	0	1	0	31	5	31	3	0
	23	8	18	0	23	2	0	1	0	0	23	3	23	3	0
	24	9	24	0	30	3	0	0	0	0	27	6	26	5	2
	25 - 29	47	120	0	151	14	0	0	2	0	153	14	145	15	1
	30 - 34	36	111	0	131	15	1	0	0	0	135	12	124	15	0
	35 - 39	44	84	0	113	14	0	0	1	0	117	11	113	8	3
	40 - 44	55	90	0	131	11	1	0	2	0	130	15	123	14	3
	45 - 49	42	43	0	72	12	0	0	1	0	76	9	75	5	1
	50 - 54	29	24	0	49	4	0	0	0	0	49	4	45	5	1
	55 - 59	17	11	0	28	0	0	0	0	0	23	5	22	4	2
	60 - 64	4	3	Ō	6	1	0	0	0	0	5	2	6	1	0
	65 and Over	8	7	0	14	1	0	0	0	0	15	0	14	0	0
Forcible Fondling		_	•	-		•				-		-		-	
	'00' - Unknown	0	3	0	3	0	0	0	0	0	2	1	3	0	0
	10 and Under	23	65	0	85	1	0	0	2	0	80	8	75	8	0
	11 - 12	1	18	0	19	0	0	0	0	0	17	2	18	1	0
	13 - 14	3	14	0	17	0	0	0	0	0	13	4	12	3	0
	15	1	4	0	5	0	0	0	0	0	5	0	4	0	0
	16	1	4	0	5	0	0	0	0	0	5	0	4	0	1
	17	0	1	0	1	0	0	0	0	0	1	0	1	0	0
	18	0	2	0	2	0	0	0	0	0	2	0	2	0	0
	19	0	1	0	1	0	0	0	0	0	0	1	0	1	0
	20	0	1	0	1	0	0	0	0	0	1	0	1	0	0
	25 - 29	0	3	0	2	0	0	1	0	0	3	0	2	1	0
	30 - 34	0	4	0	4	0	0	0	0	0	4	0	4	0	0

			Victim Se	x	_		Victim Race	Э		v	ictim Ethnic	ity	Vict	im Resident Sta	itus
Offense	Age Group	Male	Female	Unk	White	Black	Asian	Indian	Unk	Hispanic	NonHisp.	Unk	Resident	NonResident	Unk
	35 - 39	0	1	0	1	0	0	0	0	0	1	0	1	0	0
	40 - 44	0	2	0	2	0	0	0	0	0	2	0	2	0	0
	45 - 49	0	1	0	1	0	0	0	0	0	0	1	1	0	0
Forcible Rape															
	10 and Under	0	8	0	8	0	0	0	0	0	4	4	7	1	0
	11 - 12	0	2	0	2	0	0	0	0	0	2	0	0	1	0
	13 - 14	0	12	0	12	0	0	0	0	0	11	1	9	2	1
	15	1	3	0	4	0	0	0	0	0	4	0	4	0	0
	16	1	4	0	5	0	0	0	0	0	4	1	4	1	0
	17	0	1	0	1	0	0	0	0	0	1	0			
	18	0	1	0	1	0	0	0	0	0	1	0	1	0	0
	19	0	1	0	1	0	0	0	0	0	1	0			
	21	0	2	0	2	0	0	0	0	0	2	0	2	0	0
	22	0	1	0	1	0	0	0	0	0	1	0	1	0	0
	25 - 29	0	3	0	3	0	0	0	0	0	2	1	2	1	0
	30 - 34	0	2	0	2	0	0	0	0	0	2	0	2	0	0
	35 - 39	0	2	0	2	0	0	0	0	0	2	0	2	0	0
	40 - 44	0	4	0	4	0	0	0	0	0	4	0	4	0	0
	45 - 49	0	1	0	1	0	0	0	0	0	1	0	1	0	0
Forcible Sodomy															
	'00' - Unknown	2	0	0	1	0	0	0	1	0	1	1	0	0	2
	10 and Under	11	4	0	11	4	0	0	0	0	12	3	13	2	0
	11 - 12	0	1	0	1	0	0	0	0	0	1	0			
	13 - 14	1	0	0	0	1	0	0	0	0	1	0	1	0	0
	16	0	2	0	2	0	0	0	0	0	1	1	2	0	0
	17	1	0	0	1	0	0	0	0	0	1	0	1	0	0
	21	0	1	0	1	0	0	0	0	0	1	0	1	0	0
	22	0	1	0	1	0	0	0	0	0	1	0	0	1	0
	24	0	3	0	3	0	0	0	0	0	3	0	3	0	0
	25 - 29	0	3	0	3	0	0	0	0	0	3	0	3	0	0
	30 - 34	0	1	0	1	0	0	0	0	0	1	0	1	0	0
	40 - 44	0	3	0	2	1	0	0	0	0	3	0	3	0	0
Incest															
	10 and Under	4	4	0	8	0	0	0	0	0	6	2	3	1	2
	13 - 14	1	3	0	4	0	0	0	0	0	3	1	3	0	0
	15	1	0	0	1	0	0	0	0	0	1	0	1	0	0
	16	0	2	0	2	0	0	0	0	0	2	0	1	0	0

			Victim Se	x	_		Victim Rac	Э		v	ictim Ethnic	ity	Vict	im Resident Sta	itus
Offense	Age Group	Male	Female	Unk	White	Black	Asian	Indian	Unk	Hispanic	NonHisp.	Unk	Resident	NonResident	Unk
	18	0	1	0	1	0	0	0	0	0	1	0			
	20	0	1	0	0	1	0	0	0	0	1	0			
	22	0	1	0	1	0	0	0	0	0	1	0	1	0	0
	24	0	2	0	2	0	0	0	0	0	2	0	0	2	0
	30 - 34	1	0	0	1	0	0	0	0	0	1	0	0	1	0
	35 - 39	1	0	0	1	0	0	0	0	0	1	0	1	0	0
	40 - 44	2	0	0	2	0	0	0	0	0	2	0	2	0	0
	45 - 49	0	2	0	2	0	0	0	0	0	2	0	2	0	0
Intimidation															
	'00' - Unknown	11	32	2	34	6	0	0	5	0	30	15	38	1	0
	10 and Under	2	6	0	6	1	0	0	1	0	6	2	8	0	0
	11 - 12	2	1	0	3	0	0	0	0	0	2	1	2	0	1
	13 - 14	1	10	0	10	1	0	0	0	0	11	0	9	0	0
	15	3	3	0	6	0	0	0	0	0	6	0	5	0	0
	16	2	20	0	19	1	0	0	2	0	16	6	17	1	0
	17	4	19	0	21	2	0	0	0	0	20	3	19	2	0
	18	6	24	0	29	1	0	0	0	0	27	3	24	4	0
	19	8	38	0	42	2	0	0	2	0	36	10	39	5	0
	20	6	39	0	40	2	0	0	3	0	36	9	41	4	0
	21	4	42	0	42	1	2	0	1	0	38	8	41	5	0
	22	9	38	0	40	3	0	0	4	0	41	6	41	5	0
	23	7	46	0	53	0	0	0	0	0	45	8	46	5	0
	24	8	39	0	43	3	0	0	1	0	37	10	40	6	0
	25 - 29	44	214	0	231	17	0	0	10	0	221	37	221	31	1
	30 - 34	34	177	0	192	10	0	1	8	1	172	38	184	19	2
	35 - 39	36	146	0	171	6	0	0	5	1	156	25	158	14	0
	40 - 44	45	120	0	147	12	0	0	6	0	135	30	147	10	2
	45 - 49	38	97	0	124	10	0	0	1	0	119	16	125	7	0
	50 - 54	23	55	0	76	2	0	0	0	0	70	8	72	5	0
	55 - 59	15	37	0	45	4	0	0	3	0	45	7	37	8	0
	60 - 64	6	16	0	19	3	0	0	0	0	19	3	20	2	0
	65 and Over	14	27	0	39	2	0	0	0	0	39	2	35	0	0
Kidnaping/Abduction	IOOL Limbon coor		•	0	0	•	•	0	4	•	0	,	,	0	0
	'00' - Unknown	2	2	0	3	0	0	0	1	0	3	1	4	0	0
	10 and Under	16	8	0	17	5	0	2	0	0	23	1	17	7	0
	11 - 12	1	0	0	1	0	0	0	0	0	1	0	1	0	0
	13 - 14	3	2	0	5	0	0	0	0	0	4	1	5	0	0

			Victim Se	x	_	,	Victim Race	e		Vi	ctim Ethnic	ity	Vict	im Resident Sta	atus
Offense	Age Group	Male	Female	Unk	White	Black	Asian	Indian	Unk	Hispanic	NonHisp.	Unk	Resident	NonResident	Unk
	15	0	1	0	1	0	0	0	0	0	1	0	1	0	0
	16	0	3	0	3	0	0	0	0	0	3	0	2	1	0
	18	0	1	0	1	0	0	0	0	0	1	0	1	0	0
	19	0	3	0	3	0	0	0	0	0	3	0	1	2	0
	20	1	0	0	1	0	0	0	0	0	1	0	1	0	0
	21	0	1	0	1	0	0	0	0	0	1	0			
	22	0	3	0	3	0	0	0	0	0	3	0	1	2	0
	23	2	1	0	3	0	0	0	0	0	3	0	2	1	0
	24	0	2	0	2	0	0	0	0	0	2	0	1	1	0
	25 - 29	1	10	0	10	1	0	0	0	0	11	0	8	3	0
	30 - 34	4	3	0	7	0	0	0	0	0	7	0	5	1	0
	35 - 39	1	5	0	5	0	0	1	0	0	4	2	4	1	1
	40 - 44	1	1	0	2	0	0	0	0	0	2	0	2	0	0
	45 - 49	0	1	0	1	0	0	0	0	0	1	0	1	0	0
	50 - 54	0	1	0	1	0	0	0	0	0	1	0	1	0	0
Murder and Nonneglige															
	10 and Under	2	3	0	5	0	0	0	0	0	5	0	5	0	0
	19	0	1	0	0	1	0	0	0	0	1	0	1	0	0
	20	0	1	0	1	0	0	0	0	0	0	1	1	0	0
	25 - 29	0	1	0	1	0	0	0	0	0	1	0	1	0	0
	30 - 34	1	2	0	3	0	0	0	0	0	3	0	1	0	0
	35 - 39	0	2	0	2	0	0	0	0	0	2	0	2	0	0
	40 - 44	0	1	0	1	0	0	0	0	0	1	0	0	1	0
	45 - 49	1	2	0	3	0	0	0	0	0	3	0	3	0	0
	50 - 54	1	1	0	2	0	0	0	0	0	2	0	2	0	0
0 1 4 11 14 17 11 4	65 and Over	0	1	0	1	0	0	0	0	0	1	0	0	1	0
Sexual Assault With Ar															
	10 and Under	7	11	0	17	1	0	0	0	0	17	1	10	1	1
	11 - 12	1	4	0	5	0	0	0	0	0	4	1	4	1	0
	13 - 14	0	7	0	6	1	0	0	0	0	7	0	6	1	0
	15	1	2	0	3	0	0	0	0	0	2	1	3	0	0
	16	0	1	0	1	0	0	0	0	0	1	0	1	0	0
	17	0	1	0	1	0	0	0	0	0	1	0	1	0	0
	18	0	2	0	0	2	0	0	0	0	2	0	2	0	0
	19	2	0	0	2	0	0	0	0	0	0	2	2	0	0
	23	0	1	0	1	0	0	0	0	0	1	0	1	0	0
	24	0	1	0	1	0	0	0	0	0	1	0	0	1	0

			Victim Sex	K	_	,	Victim Race	е		Vi	ctim Ethnic	city	Vict	im Resident Sta	atus
Offense	Age Group	Male	Female	Unk	White	Black	Asian	Indian	Unk	Hispanic	NonHisp.	Unk	Resident	NonResident	Unk
	25 - 29	0	1	0	1	0	0	0	0	0	1	0	1	0	0
	30 - 34	0	1	0	1	0	0	0	0	0	1	0	1	0	0
	40 - 44	0	1	0	1	0	0	0	0	0	1	0	1	0	0
Simple Assault															
·	'00' - Unknown	48	144	4	147	6	0	0	43	0	94	102	165	10	13
	10 and Under	70	55	0	106	14	0	0	5	0	104	21	103	6	1
	11 - 12	26	35	0	52	8	0	0	1	0	52	9	51	2	1
	13 - 14	59	77	0	117	14	0	0	5	0	116	20	125	3	0
	15	41	62	0	89	13	0	1	0	1	88	14	89	2	1
	16	41	89	0	116	9	0	0	5	0	110	20	112	6	1
	17	41	127	0	155	13	0	0	0	0	145	23	131	22	1
	18	38	184	0	201	19	0	0	2	0	190	32	181	16	2
	19	42	231	1	249	14	0	2	9	2	241	31	220	21	1
	20	47	251	0	261	31	0	0	6	2	246	49	232	24	3
	21	56	245	1	270	26	0	0	6	2	249	51	227	48	4
	22	66	261	0	307	15	0	0	5	1	276	50	259	34	3
	23	59	205	2	240	24	0	0	2	1	230	35	206	28	5
	24	62	274	0	308	23	0	0	5	2	283	51	277	28	3
	25 - 29	255	1,148	0	1,251	117	2	2	31	4	1,185	214	1,153	118	8
	30 - 34	240	919	1	1,053	79	3	1	24	2	967	191	956	91	8
	35 - 39	238	848	0	994	74	0	1	17	2	944	140	891	84	11
	40 - 44	234	678	0	822	69	1	1	19	0	775	137	761	64	6
	45 - 49	168	404	0	510	43	0	0	19	1	465	106	475	52	3
	50 - 54	110	223	0	305	20	1	0	7	0	274	57	288	17	0
	55 - 59	65	87	0	143	6	0	0	3	0	121	31	124	12	0
	60 - 64	34	52	0	84	0	0	0	2	1	76	9	76	6	0
_	65 and Over	50	76	0	119	6	0	0	1	0	108	18	109	5	0
Statutory Rape															
	'00' - Unknown	0	1	0	1	0	0	0	0	0	1	0	0	0	1
	10 and Under	4	17	0	21	0	0	0	0	0	19	2	15	6	0
	11 - 12	0	1	0	1	0	0	0	0	0	1	0	1	0	0
	13 - 14	1	14	0	15	0	0	0	0	0	11	4	12	2	1
	15	0	7	0	6	1	0	0	0	0	7	0	6	0	1
	16	0	11	0	_ 1	0	0	0	0	0	1	0	1	0	0
	Total	3,072	9,120	12	10,993	885	11	22	293	27	10,311	1,863	10,139	1,023	112

## 2004 Domestic Violence

		Victim Sex	Victim Race	Victim Ethnicity	Victim Resident Status
Offense	Age Group	Male Female Unk	White Black Asian Indian Unk	Hispanic NonHisp. Unk	Resident NonResident Unk

NOTE

This report lists offenses. An INCIDENT may contain more than one offense. This explains difference in domestic violence totals in various reports.

#### **Domestic Violence**

						Exter Abus			Ac	tion Taken			
	Total Investi- gations	Is the Complainant the Victim?	Repeat Complainants	How many previous calls?	Simple Assaults	Aggra- vated Assaults	Homicides	Other	Arrest	Refferal	Other	Average Response Time in minutes	Total Time Involved in hours
Barbour County													
Barbour Co SO	1	0	0	0	1	0	0	0	0	0	1	15	1
Philippi PD	58	45	23	75	46	4	0	11	22	25	14	4	120
Philippi SP	32	31	19	52	31	2	1	10	15	16	15	23	130
TOTAL for Barbour County	91	76	42	127	78	6	1	21	37	41	30	11	251
Berkeley County	ì												
Berkeley Co SO	102	85	14	119	6	12	0	84	9	64	29	2	744
Martinsburg PD	128	109	54	130	127	15	0	28	93	17	60	4	251
Martinsburg SP	204	210	72	179	149	55	0	41	111	99	43	15	424
TOTAL for Berkeley County	434	404	140	428	282	82	0	153	213	180	132	9	1,419
Boone County	]												
Boone Co SO	41	35	10	40	18	15	0	14	6	27	14	17	79
Madison PD	3	4	0	0	3	0	0	1	4	0	0	4	8

						Exten Abus			Ad	ction Taken			
	Total Investi- gations	Is the Complainant the Victim?	Repeat Complainants	How many previous calls?	Simple Assaults	Aggra- vated Assaults	Homicides	Other	Arrest	Refferal	Other	Average Response Time in minutes	Total Time Involved in hours
Danville SP	88	87	21	95	65	8	0	32	60	29	18	13	494
Whitesville SP	31	41	8	20	25	7	0	15	13	26	8	33	1,043
TOTAL for Boone County	163	167	39	155	111	30	o	62	83	82	40	18	1,624
Braxton County	ì												
Braxton Co SO	31	22	2	2	18	9	0	6	24	5	6	12	36
Sutton SP	16	14	5	11	16	1	0	8	18	4	3	19	115
TOTAL for Braxton County	47	36	7	13	34	10	o	14	42	9	9	14	151
<b>Brooke County</b>	ì .												
Brooke Co SO	34	25	1	1	37	0	0	3	21	0	19	11	1,391
Follansbee PD	21	26	15	37	20	1	0	6	14	7	6	6	45
Wellsburg SP	9	6	2	10	4	2	0	3	8	0	1	1	18
TOTAL for Brooke County	64	57	18	48	61	3	0	12	43	7	26	8	1,454
Cabell County	ì I												
Cabell Co SO	31	33	1	1	26	1	1	6	3	0	31	63	75
Barboursville PD	22	30	11	47	30	0	0	2	12	19	1	6	40
Huntington PD	490	489	20	47	474	10	2	20	172	62	274	17	926
Milton PD	12	12	1	9	10	1	0	1	5	5	2	5	227
Marshall Univ Police	3	6	1	91	6	0	0	1	6	0	1	625	55

						Exter Abus			Ac	tion Taken			
	Total Investi- gations	Is the Complainant the Victim?	Repeat Complainants	How many previous calls?	Simple Assaults	Aggra- vated Assaults	Homicides	Other	Arrest	Refferal	Other	Average Response Time in minutes	Total Time Involved in hours
Huntington SP	112	108	68	354	101	1	0	26	39	64	25	12	144
TOTAL for Cabell County	668	678	102	549	647	13	3	56	237	150	334	20	1,467
Calhoun County													
Grantsville SP	8	9	1	1	8	1	0	0	7	2	0	26	27
TOTAL for Calhoun County	8	9	1	1	8	1	o	0	7	2	o	26	27
Clay County	]												
Clay Co SO	2	1	0	0	0	1	0	1	2	0	0	13	3
Clay SP	29	25	12	55	21	8	1	3	15	4	16	21	118
TOTAL for Clay County	31	26	12	55	21	9	1	4	17	4	16	20	121
Doddridge County	]												
West Union PD	5	5	3	5	4	0	0	1	3	0	2	11	121
West Union SP	17	18	7	13	16	1	0	1	14	4	0	1	58
TOTAL for Doddridge County	22	23	10	18	20	1	o	2	17	4	2	3	179
Fayette County	]												
Fayette Co SO	104	106	2	3	91	13	0	34	59	8	71	25	310
Fayetteville PD	1	1	0	0	1	0	0	0	1	0	0	5	2
Montgomery PD	8	8	1	6	4	0	0	4	6	0	2	7	140
Smithers PD	7	7	2	7	7	1	0	0	6	0	2	324	234
Gauley Bridge PD	1	1	0	0	1	0	0	0	1	0	0	1	4

						Exter Abus			Ac	ction Taken			
	Total Investi- gations	Is the Complainant the Victim?	Repeat Complainants	How many previous calls?	Simple Assaults	Aggra- vated Assaults	Homicides	Other	Arrest	Refferal	Other	Average Response Time in minutes	Total Time Involved in hours
Gauley Bridge SP	10	11	8	24	7	0	0	4	4	4	3	14	19
Oak Hill SP	20	16	7	21	17	1	0	4	7	6	9	10	70
TOTAL for Fayette County	151	150	20	61	128	15	o	46	84	18	87	35	779
Gilmer County													
Gilmer Co SO	7	7	0	0	8	0	0	3	1	1	9	89	672
Glenville PD	2	1	1	1	2	0	0	0	2	0	0	153	10
Glenville SP	8	6	1	9	5	1	0	2	2	4	4	14	16
TOTAL for Gilmer County	17	14	2	10	15	1	o	5	5	5	13	61	698
Grant County	i i												
Grant Co SO	14	11	2	2	11	1	0	3	15	0	0	22	665
Petersburg SP	10	19	11	12	11	2	0	8	7	2	12	58	59
TOTAL for Grant County	24	30	13	14	22	3	o	11	22	2	12	37	724
Greenbrier County	1												
Greenbrier Co SO	23	27	8	14	7	21	0	4	26	1	5	16	5,013
Lewisburg PD	8	8	1	6	7	0	0	2	5	2	2	2	656
Rainelle PD	1	1	0	0	0	0	0	1	0	1	0	1	2
Ronceverte PD	6	3	5	28	4	0	0	2	5	0	1	5	78
White Sulphur Springs PD	4	7	3	10	7	0	0	0	6	0	1	8	20

						Exten Abus			Ac	tion Taken			
	Total Investi- gations	Is the Complainant the Victim?	Repeat Complainants	How many previous calls?	Simple Assaults	Aggra- vated Assaults	Homicides	Other	Arrest	Refferal	Other	Average Response Time in minutes	Total Time Involved in hours
Lewisburg SP	13	11	2	2	3	4	0	6	6	5	4	10	205
Rainelle SP	14	13	3	19	10	2	0	3	4	6	5	14	31
TOTAL for Greenbrier County	69	70	22	79	38	27	0	18	52	15	18	11	6,005
Hampshire County													
Hampshire Co SO	23	23	9	12	16	18	1	9	42	1	1	21	368
Romney PD	10	10	1	5	4	6	0	0	6	4	4	4	22
Capon Bridge PD	2	2	2	2	2	0	0	0	1	0	1	3	4
Romney SP	102	151	51	141	123	26	1	37	77	79	31	40	477
TOTAL for Hampshire County	137	186	63	160	145	50	2	46	126	84	37	34	871
Hancock County													
Hancock Co SO	23	13	1	3	20	2	0	1	23	0	0	9	51
Chester PD	11	10	6	19	11	0	0	0	4	4	3	3	585
Weirton PD	53	50	9	0	46	0	0	8	4	12	38	4	61
New Cumberland PD	5	5	1	2	5	0	0	0	3	1	1	4	130
New Cumberland SP	6	5	3	12	1	5	0	0	2	1	3	8	45
TOTAL for Hancock County	96	83	20	36	83	7	0	9	36	18	45	6	872
Hardy County													
Hardy Co SO	8	8	2	2	2	5	0	2	7	2	0	12	17

						Exter Abus			A	ction Taken			
	Total Investi- gations	Is the Complainan the Victim?	t Repeat Complainants	How many previous calls?	Simple Assaults	Aggra- vated Assaults	Homicides	Other	Arrest	Refferal	Other	Average Response Time in minutes	Total Time Involved in hours
Moorefield PD	13	19	8	10	13	4	0	3	14	5	1	7	631
Wardensville PD	2	1	1	1	1	1	0	1	2	1	0	3	12
Moorefield SP	35	51	9	17	46	9	0	11	40	14	16	34	197
TOTAL for Hardy County	57	79	20	30	62	19	0	17	63	22	17	24	857
Harrison County													
Harrison Co SO	104	87	45	98	99	22	0	11	68	38	28	18	256
Bridgeport PD	28	37	12	12	31	2	0	6	23	0	16	8	203
Clarksburg PD	217	221	117	246	236	35	0	37	161	22	125	8	607
Shinnston PD	11	10	4	7	5	2	0	4	8	2	1	216	1,503
Stonewood PD	13	13	5	17	5	6	0	2	0	13	0	6	222
Nutter Fort PD	14	10	8	18	12	2	0	3	11	2	6	5	577
Bridgeport SP	38	38	21	57	38	10	0	14	31	9	22	75	425
TOTAL for Harrison County	425	416	212	455	426	79	0	77	302	86	198	22	3,793
Jackson County	]												
Jackson Co SO	68	61	23	76	59	8	0	7	37	15	22	9	111
Ravenswood PD	16	16	4	9	15	1	0	1	15	0	2	2	56
Ripley PD	12	12	1	9	8	1	0	3	4	0	8	2	9
Ripley SP	23	20	8	21	17	1	1	5	11	2	13	14	2,464

						Exter Abus			A	ction Taken			
	Total Investi- gations	Is the Complainant the Victim?	Repeat Complainants	How many previous calls?	Simple Assaults	Aggra- vated Assaults	Homicides	Other	Arrest	Refferal	Other	Average Response Time in minutes	Total Time Involved in hours
TOTAL for Jackson County	119	109	36	115	99	11	1	16	67	17	45	8	2,640
Jefferson County													
Jefferson Co SO	36	30	4	23	31	3	1	3	13	0	25	1,387	37
Charles Town PD	14	13	1	1	12	4	0	2	12	12	14	840	15
Ranson PD	20	21	7	27	16	2	0	4	18	3	1	9	33
Harpers Ferry PD	3	3	2	3	2	1	0	0	2	0	1	3	12
Kearneysville SP	91	94	37	79	77	7	0	29	51	54	10	38	206
TOTAL for Jefferson County	164	161	51	133	138	17	1	38	96	69	51	399	303
Kanawha County													
Kanawha Co SO	698	731	102	333	809	92	6	113	275	408	357	19	4,791
Charleston PD	927	1,326	716	3,200	885	249	1	323	517	706	239	22	145,513
Dunbar PD	98	85	31	66	99	4	0	17	44	58	18	5	124
Nitro PD	53	56	3	8	44	11	0	7	12	47	3	5	103
St Albans PD	46	41	7	41	38	3	0	7	17	3	28	3	0
South Charleston PD	148	146	60	149	131	25	0	31	49	117	23	5	168
Chesapeake PD	5	5	0	3	3	1	0	1	0	2	3	4	83
WVSC Security	4	7	1	3	2	0	0	6	2	2	4	3	8

Quincy SP

						Exten Abus			Ac	tion Taken			
	Total Investi- gations	Is the Complainant the Victim?	Repeat Complainants	How many previous calls?	Simple Assaults	Aggra- vated Assaults	Homicides	Other	Arrest	Refferal	Other	Average Response Time in minutes	Total Time Involved in hours
So Charleston SP	178	158	35	194	155	19	0	22	88	13	95	12	1,132
Turnpike - Kanawha	1	1	0	0	1	0	0	0	1	0	0	1	2
TOTAL for Kanawha County	2,213	2,615	996	4,138	2,233	407	7	533	1,038	1,370	806	17	152,089
Lewis County	ì												
Lewis Co SO	24	23	4	36	21	1	0	2	19	1	4	25	55
Weston PD	14	1	1	1	11	1	0	2	14	0	0	5	862
Weston SP	8	9	1	15	6	1	0	2	2	3	4	17	17
TOTAL for Lewis County	46	33	6	52	38	3	0	6	35	4	8	18	934
Lincoln County	ì												
Hamlin SP	211	192	93	263	193	15	0	31	119	76	54	14	388
TOTAL for Lincoln County	211	192	93	263	193	15	0	31	119	76	54	14	388
Logan County	ì												
Logan Co SO	30	32	6	23	28	1	0	3	25	4	3	19	409
Logan PD	22	23	1	2	17	2	0	5	17	3	4	5	25
Man PD	2	1	1	1	0	1	0	1	1	0	1	3	5
Chapmanville PD	11	10	3	15	3	5	0	3	9	0	2	13	323
Logan SP	327	294	118	310	195	59	0	122	202	68	116	13	584
TOTAL for Logan County	391	360	129	351	243	68	0	134	254	75	126	13	1,346

						Exter Abus			Ad	tion Taken			
	Total Investi- gations	Is the Complainant the Victim?	Repeat Complainants	How many previous calls?	Simple Assaults	Aggra- vated Assaults	Homicides	Other	Arrest	Refferal	Other	Average Response Time in minutes	Total Time Involved in hours
Marion County													
Marion Co SO	56	65	0	0	57	3	0	5	56	1	10	1	8,769
Fairmont PD	99	163	45	11	114	7	0	42	103	82	142	52	330
Mannington PD	4	3	0	2	3	1	0	0	2	0	2	3	58
Rivesville PD	1	1	0	0	1	0	0	0	1	0	0	5	10
Monongah PD	3	4	0	0	3	0	0	1	3	2	3	16	6
Fairmont Campus Police	5	3	0	0	1	1	0	4	0	5	1	1	766
Fairmont SP	32	30	8	23	27	4	0	4	16	4	15	85	89
TOTAL for Marion County	199	269	53	36	206	16	o	56	181	94	173	40	10,028
Marshall County													
Marshall Co SO	123	112	45	103	151	13	0	30	101	54	39	14	223
Benwood PD	7	14	2	4	14	0	0	0	14	0	0	5	62
Cameron PD	3	3	0	1	2	1	0	0	2	0	1	2	184
Mc Mechen PD	2	1	0	0	2	0	0	0	1	0	1	3	57
Moundsville PD	49	59	18	29	62	5	0	4	63	5	3	2	101
Moundsville SP	8	4	1	1	5	0	0	3	4	0	4	9	39
TOTAL for Marshall County	192	193	66	138	236	19	0	37	185	59	48	10	666
Mason County	1												
Mason Co SO	60	51	20	48	46	6	0	13	13	1	51	12	76

						Exten Abus			Ad	ction Taken			
	Total Investi- gations	Is the Complainant the Victim?	Repeat Complainants	How many previous calls?	Simple Assaults	Aggra- vated Assaults	Homicides	Other	Arrest	Refferal	Other	Average Response Time in minutes	Total Time Involved in hours
Point Pleasant PD	39	40	3	5	52	4	0	6	39	20	3	5	30
Mason PD	2	2	0	0	2	0	0	0	0	0	2	1	4
Point Pleasant SP	14	11	4	9	15	2	0	6	20	1	4	23	668
TOTAL for Mason County	115	104	27	62	115	12	o	25	72	22	60	11	778
McDowell County	ì i												
Mc Dowell Co SO	47	51	3	11	37	0	0	19	28	5	23	22	3,945
Keystone PD	1	1	1	3	1	0	0	0	1	0	0	1	2
Welch PD	64	64	32	130	53	9	0	2	64	0	0	5	1,965
Welch SP	14	14	9	27	9	2	0	3	11	0	3	25	89
TOTAL for McDowell County	126	130	45	171	100	11	0	24	104	5	26	13	6,001
Mercer County													
Mercer Co SO	329	353	102	275	303	43	1	101	219	196	33	14	557
Bluefield PD	93	95	26	75	112	8	0	24	100	23	23	4	355
Princeton PD	137	203	80	417	139	55	0	73	120	81	70	5	1,143
Matoaka PD	1	1	0	0	1	0	0	0	1	0	0	10	2
Princeton SP	92	89	30	102	56	29	0	22	81	19	13	14	233
TOTAL for Mercer County	652	741	238	869	611	135	1	220	521	319	139	11	2,290
Mineral County													

						Exten Abus			Ac	ction Taken			
	Total Investi- gations	Is the Complainant the Victim?	Repeat Complainants	How many previous calls?	Simple Assaults	Aggra- vated Assaults	Homicides	Other	Arrest	Refferal	Other	Average Response Time in minutes	Total Time Involved in hours
Mineral Co SO	38	28	7	20	31	19	0	6	45	0	11	10	100
Keyser PD	42	31	4	55	44	6	0	5	30	16	9	4	3,255
Keyser SP	57	68	28	84	52	15	0	12	45	11	31	32	220
TOTAL for Mineral County	137	127	39	159	127	40	o	23	120	27	51	17	3,575
Mingo County													
Mingo Co SO	39	40	24	101	36	0	0	4	40	0	0	25	124
Williamson PD	28	33	11	100	26	3	0	7	24	3	9	13	2,010
Williamson SP	41	42	10	29	36	5	1	10	38	1	13	20	167
Gilbert SP	31	30	6	15	21	10	0	2	26	6	1	23	6,321
TOTAL for Mingo County	139	145	51	245	119	18	1	23	128	10	23	21	8,622
Monongalia County													
Monongalia Co SO	118	119	40	103	82	31	0	46	77	38	60	13	3,828
Morgantown PD	79	133	6	12	82	52	0	37	79	2	82	10	324
Star City PD	3	2	1	2	1	2	0	0	2	0	1	4	204
Westover PD	13	17	6	48	14	7	0	1	17	1	4	8	886
West Virginia University -Pol	i <sup>2</sup>	1	0	2	1	0	0	1	0	1	1	8	262
Granville PD	1	3	0	0	3	0	0	0	0	3	0	15	6
Morgantown SP	137	139	84	221	136	3	0	42	52	51	78	18	392

Extent of Abuse

**Action Taken** 

						Abus	е		,	tion raken			
	Total Investi- gations	Is the Complainant the Victim?	Repeat Complainants	How many previous calls?	Simple Assaults	Aggra- vated Assaults	Homicides	Other	Arrest	Refferal	Other	Average Response Time in minutes	Total Time Involved in hours
TOTAL for Monongalia County	353	414	137	388	319	95	0	127	227	96	226	14	5,902
Monroe County	ì												
Monroe Co SO	52	50	22	33	47	2	0	4	8	5	44	20	158
Alderson PD	1	1	0	0	1	0	0	0	1	0	0	0	0
Union SP	23	20	3	3	11	5	0	7	3	0	20	2	40
TOTAL for Monroe County	76	71	25	36	59	7	o	11	12	5	64	14	198
Morgan County	ī												
Morgan Co SO	34	32	6	15	29	0	0	6	16	0	19	7	45
Berkeley Springs SP	19	15	14	75	18	3	0	3	5	5	14	17	33
TOTAL for Morgan County	53	47	20	90	47	3	0	9	21	5	33	10	78
Nicholas County	ī												
Nicholas Co SO	98	115	39	88	97	24	0	36	69	36	52	35	325
Summersville PD	27	22	9	24	25	5	0	2	26	4	2	4	63
Richwood SP	1	0	0	1	0	0	0	1	0	0	1	0	7
Summersville SP	13	7	3	10	7	3	0	3	2	10	3	17	30
TOTAL for Nicholas County	139	144	51	123	129	32	0	42	97	50	58	27	425
Ohio County	ì												
Ohio Co SO	40	36	5	31	55	16	0	14	23	14	48	27	3,945
Wheeling SP	16	11	2	5	23	1	0	1	4	5	16	12	96

						Exter Abus			Ac	ction Taken			
	Total Investi- gations	Is the Complainant the Victim?	Repeat Complainants	How many previous calls?	Simple Assaults	Aggra- vated Assaults	Homicides	Other	Arrest	Refferal	Other	Average Response Time in minutes	Total Time Involved in hours
TOTAL for Ohio County	56	47	7	36	78	17	0	15	27	19	64	22	4,041
Pendleton County	]												
Franklin SP	25	20	2	3	21	0	1	10	11	9	12	24	125
TOTAL for Pendleton County	25	20	2	3	21	0	1	10	11	9	12	24	125
Pleasants County	]												
Pleasants Co SO	12	13	2	2	11	1	0	2	12	1	1	14	292
St Marys PD	6	4	1	2	2	6	0	2	7	0	3	4	698
St Marys SP	7	3	0	0	3	1	0	3	3	2	2	9	235
TOTAL for Pleasants County	25	20	3	4	16	8	o	7	22	3	6	10	1,225
Pocahontas County													
Pocahontas Co SO	16	19	1	1	16	5	0	4	25	0	0	42	106
Marlinton PD	7	7	2	3	7	0	0	0	6	1	0	9	14
Marlinton SP	35	35	19	34	38	5	1	4	37	2	9	28	167
TOTAL for Pocahontas County	58	61	22	38	61	10	1	8	68	3	9	30	287
Preston County	j .												
Preston Co SO	41	30	15	44	34	6	0	5	35	2	8	20	117
Kingwood PD	3	2	1	2	0	3	0	0	2	0	1	1	42

Terra Alta PD

						Exten Abus			Ac	tion Taken			
	Total Investi- gations	Is the Complainant the Victim?	Repeat Complainants	How many previous calls?	Simple Assaults	Aggra- vated Assaults	Homicides	Other	Arrest	Refferal	Other	Average Response Time in minutes	Total Time Involved in hours
Masontown PD	1	1	0	0	1	0	0	0	1	0	0	10	1
Kingwood SP	44	31	6	6	29	14	0	30	16	24	39	41	208
TOTAL for Preston County	94	68	23	57	69	23	0	35	55	27	51	28	409
Putnam County	ì .												
Putnam Co SO	351	333	139	938	328	13	0	41	92	260	30	6	473
Hurricane PD	24	23	5	24	12	1	0	11	5	14	5	113	653
Winfield PD	7	7	2	9	2	0	0	5	1	1	5	1	118
Poca PD	1	1	1	10	1	0	0	0	0	0	1	5	1
Winfield SP	38	26	10	18	26	6	0	9	18	12	13	10	239
Teays Valley SP	33	25	10	42	28	1	0	5	9	19	6	5	106
TOTAL for Putnam County	454	415	167	1,041	397	21	0	71	125	306	60	12	1,590
Raleigh County													
Raleigh Co SO	634	854	283	103	424	23	1	406	96	656	112	38	1,887
Beckley PD	219	377	108	86	236	54	0	87	129	65	183	15	846
Mabscott PD	4	8	0	0	8	0	0	0	3	1	4	9	8
Sophia PD	3	2	1	2	3	0	0	0	0	0	3	2	7
Beckley SP	52	46	26	89	31	8	0	22	30	6	25	17	273
Turnpike - Raleigh	1	0	0	0	0	0	0	1	0	0	1	5	10

Extent of Abuse

**Action Taken** 

						Abus	е						
	Total Investi- gations	Is the Complainant the Victim?	Repeat Complainants	How many previous calls?	Simple Assaults	Aggra- vated Assaults	Homicides	Other	Arrest	Refferal	Other	Average Response Time in minutes	Total Time Involved in hours
TOTAL for Raleigh County	913	1,287	418	280	702	85	1	516	258	728	328	31	3,031
Randolph County	ì												
Randolph Co SO	8	8	3	16	5	2	0	1	5	0	3	16	414
Elkins PD	44	49	19	31	36	13	0	5	16	35	3	5	67
Elkins SP	57	48	29	101	39	6	0	13	29	9	22	13	101
TOTAL for Randolph County	109	105	51	148	80	21	0	19	50	44	28	10	582
Ritchie County													
Ritchie Co SO	14	12	2	5	9	1	0	5	7	7	1	14	32
Harrisville SP	30	27	10	28	22	7	0	2	14	11	12	17	65
TOTAL for Ritchie County	44	39	12	33	31	8	o	7	21	18	13	16	97
Roane County	i												
Roane Co SO	13	9	2	3	8	4	1	0	2	0	11	14	62
Spencer PD	10	14	10	17	11	4	0	0	2	1	12	7	2,020
Spencer SP	19	19	6	25	17	5	0	4	17	4	5	14	78
TOTAL for Roane County	42	42	18	45	36	13	1	4	21	5	28	12	2,160
Summers County	ì .												
Summers Co SO	27	27	6	12	14	7	0	8	11	3	15	14	56
Hinton PD	17	15	2	4	14	4	0	2	18	0	2	4	79
Hinton SP	3	3	1	3	1	0	0	2	3	0	0	10	10

						Exter Abus			Ad	ction Taken			
	Total Investi- gations	Is the Complainant the Victim?	Repeat Complainants	How many previous calls?	Simple Assaults	Aggra- vated Assaults	Homicides	Other	Arrest	Refferal	Other	Average Response Time in minutes	Total Time Involved in hours
TOTAL for Summers County	47	45	9	19	29	11	0	12	32	3	17	10	145
Taylor County	1												
Taylor Co SO	2	2	0	2	0	2	0	0	0	2	0	5	30
Grafton PD	11	11	2	9	10	0	0	1	7	1	3	6	188
Grafton SP	15	10	4	14	12	2	0	1	8	2	5	15	27
TOTAL for Taylor County	28	23	6	25	22	4	0	2	15	5	8	11	245
Tucker County													
Tucker Co SO	7	6	2	4	3	3	0	1	3	3	1	12	20
Parsons SP	33	21	8	11	25	3	0	9	12	0	25	14	119
TOTAL for Tucker County	40	27	10	15	28	6	o	10	15	3	26	14	139
Tyler County	1												
Tyler Co SO	4	3	0	0	4	0	0	0	2	0	2	30	9
Paden City PD	3	3	0	0	3	0	0	0	2	0	1	0	4
TOTAL for Tyler County	7	6	o	0	7	0	0	0	4	0	3	17	13
Upshur County													
Upshur Co SO	30	24	4	33	22	3	0	5	17	3	10	9	90
Buckhannon PD	24	22	10	20	26	0	0	0	23	2	1	4	74

**Buckhannon SP** 

Extent of Abuse

Action Taken

						Abus	е						
	Total Investi- gations	Is the Complainant the Victim?	Repeat Complainants	How many previous calls?	Simple Assaults	Aggra- vated Assaults	Homicides	Other	Arrest	Refferal	Other	Average Response Time in minutes	Total Time Involved in hours
TOTAL for Upshur County	110	125	47	125	117	6	o	46	62	25	82	18	381
Wayne County	ì												
Wayne Co SO	243	251	89	483	192	0	0	59	93	151	7	22	12,986
Ceredo PD	1	1	0	1	1	0	0	0	0	1	0	4	31
Kenova PD	43	40	25	80	30	5	0	8	20	14	9	2	1,055
Wayne PD	4	4	2	6	4	0	0	0	2	2	0	4	160
Wayne SP	85	84	25	112	68	15	1	8	31	43	18	17	176
TOTAL for Wayne County	372	380	141	682	295	20	1	75	146	211	34	18	14,408
Webster County	ì												
Upperglade SP	38	47	21	48	38	3	1	11	42	0	11	21	155
TOTAL for Webster County	38	47	21	48	38	3	1	11	42	0	11	21	155
Wetzel County													
Wetzel Co SO	3	3	1	20	3	0	0	0	3	0	0	30	24
New Martinsville PD	11	6	2	7	8	2	0	1	5	1	5	5	13
Paden City SP	16	14	5	13	12	1	0	4	10	4	3	25	35
Hundred SP	9	9	2	4	7	2	0	0	6	0	3	15	48
TOTAL for Wetzel County	39	32	10	44	30	5	0	5	24	5	11	17	120
Wirt County													
Wirt Co SO	7	6	2	1	6	0	0	1	4	3	0	11	25

					Extent of Abuse				Ac	tion Taken			
	Total Investi- gations	Is the Complainant the Victim?	Repeat Complainants	How many previous calls?	Simple Assaults	Aggra- vated Assaults	Homicides	Other	Arrest	Refferal	Other	Average Response Time in minutes	Total Time Involved in hours
Elizabeth SP	14	15	10	14	7	4	0	9	11	14	17	16	62
TOTAL for Wirt County	21	21	12	15	13	4	0	10	15	17	17	15	87
Wood County	ī												
Wood Co SO	308	279	75	150	171	160	0	49	65	246	69	12	15,047
Parkersburg PD	307	275	92	117	260	5	0	75	99	218	23	8	581
Vienna PD	37	28	12	24	31	1	0	13	28	14	3	3	55
Williamstown PD	14	13	3	12	12	0	0	3	5	7	3	3	455
Parkersburg SP	52	44	1	10	34	9	0	9	9	39	8	18	382
TOTAL for Wood County	718	639	183	313	508	175	0	149	206	524	106	10	16,520
Wyoming County	1												
Wyoming Co SO	29	34	3	13	33	2	0	2	18	1	18	23	1,757
Mullens PD	1	1	0	0	1	0	0	0	0	0	1	1	2
Pineville PD	3	2	0	0	3	0	0	0	1	0	2	1	64
Oceana PD	19	18	4	15	17	1	0	4	9	7	6	6	62
Jesse SP	4	2	3	6	1	1	0	4	1	4	1	6	36
TOTAL for Wyoming County	56	57	10	34	55	4	0	10	29	12	28	14	1,921

					Extent of Abuse				Action Taken				
	Total Investi- gations	Is the Complainant the Victim?	Repeat Complainants	How many previous calls?	Simple Assaults	Aggra- vated Assaults	Homicides	Other	Arrest	Refferal	Other	Average Response Time in minutes	Total Time Involved in hours
Total for West Virginia	11.009	11.865	3,978	12,613	9.826	1,709	24	2,930	5.911	4.999	3.949	23	265,236

NOTE

Total Investigations is the DISTINCT COUNT of incidents. Other categories count the number of Offenses, so the total may be larger than the number of investigations.


#### **SEXUAL ASSAULTS**

#### 2004

Sexual offenses in Incident Based Reporting are Forcible (Forcible Rape, Forcible Sodomy, Sexual Assault with an Object and Forcible Fondling) and Nonforcible (Statutory Rape and Incest). These offenses are crimes, not acts of uncontrolled sexual lust. The victims may be of either sex and of any age. The offense of Forcible Rape requires that the victim and offender to be of opposite sexes, while the other offenses may have both the victim and offender of the same sex.

	<u>VICTIMS</u>	<u>OFFENDERS</u>
Gender	86% were female 14% were male	5% were female 92% were male
Race	94% were white 4% were black 2% were other or unknown	79% were white 14% were black 6% were other or unknown
Age	Average age was 17.0 Most common age was 14 65% were juveniles	Average age was 30.8 Most common age was 18 16% were juveniles

OFFENSE	ADULT OFFENDERS	JUVENILE OFFENDERS
Forcible Rape	29 %	20 %
Forcible Sodomy	8 %	16 %
Sexual Assault With An Object	13 %	17 %
Forcible Fondling	35 %	36 %
Statutory Rape	12 %	9 %
Incest	3 %	1 %



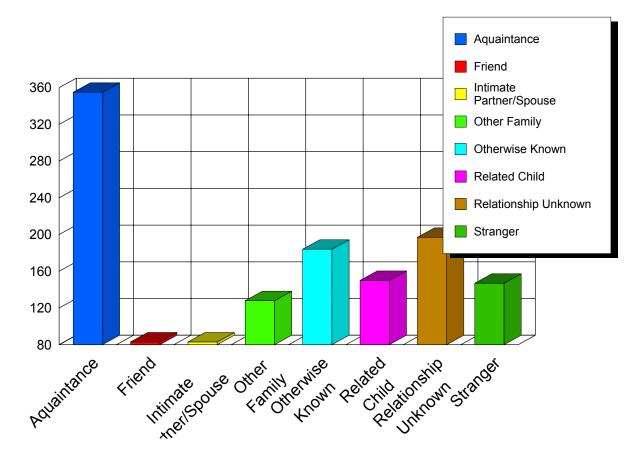
## Sexual Assaults - Adult vs. Juvenile Victims

OFFENSE	ADULT VICTIMS	JUVENILE VICTIMS
Forcible Fondling	25 %	42 %
Forcible Rape	48 %	18 %
Forcible Sodomy	10 %	8 %
Incest	2 %	2 %
Sexual Assault With An Object	14 %	13 %
Statutory Rape	0 %	17 %

OFFENDER WAS	ADULT VICTIMS	JUVENILE VICTIMS
NOT RELATED to Victim	90%	74%
RELATED to Victim	10%	26%

#### Sexual Assault - Victim's Relationship to Offender

2004



#### **NOTE**

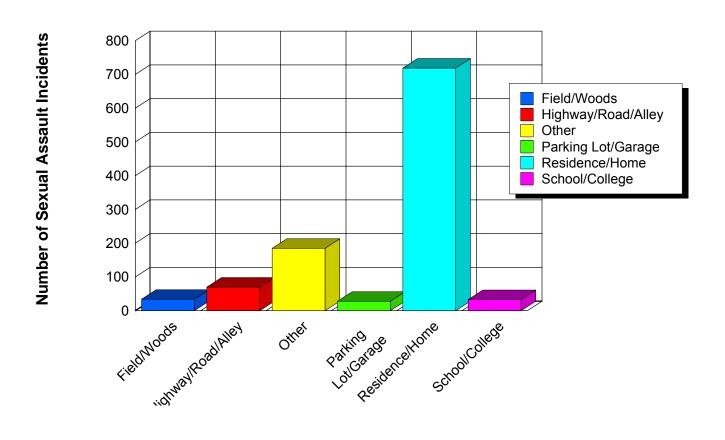
**Number of Victims** 

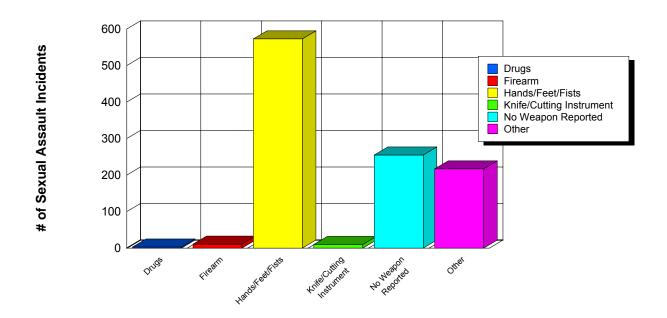
Related Child includes child, grandchild, stepchild, child of boyfriend/girlfriend and child of intimate partner. Intimate Partner/Spouse includes spouse, ex-spouse, cohabitating partner, boyfriend/girlfriend, estranged spouse, intimate partner and homosexual partner.

Other Family includes parent, in-law, sibling, grandparent, stepparent, stepsibling and parent.

Otherwise Known includes employer, employee, babysittee, other household member, neighbor and otherwise known.

#### **Sexual Asault - Location**





#### **Hate/Bias Crimes**

#### 2004

Bias incidents having a racial, religious, ethnic, sexual or gender component as well as crimes against individuals with a handicap, manifest themselves in a wide spectrum of criminal activities. These bias incidents jeopardize the active and open pursuit of freedom and opportunity. They attack our citizens based on their race, religion, ethnic heritage sexual orientation, handicap, political affiliation or gender. Closely linked to such heritage are individual values, beliefs and identities which are constitutionally protected and are challenged by bias motivated crimes. Not only is the person who is personally touched by these offenses victimized, but the entire class of individual residing in the community is affected, as well as damaging the basic fabric of society.

In response to a growing concern about such crimes, the President, on April 23, 1990 signed into law the "Hate Crime Statistics Act of 1990", which required the Attorney General to establish guidelines and collect, as part of the UCR program, data "...about crimes that manifest evidence of prejudice based on race, religion, sexual orientation or ethnicity..." Disability was added to the act in 1997.

West Virginia also recognizes the right for its citizens to be "... free from any violence, or intimidation by threat of violence committed against their persons or property because of their race, color religion, ancestry, national origin, political affiliation or sex."§61-6-2 also states that "if any person does by force or threat of force, willfully injure, intimidate or interfere with or attempt to injure, intimidate or interfere with, or oppress or threaten any other person in the free exercise or enjoyment of any right or privilege secured to him or her... or ... if any person conspires with another person conspires with another person or persons to willfully injure, oppress threaten or intimidate or interfere with any citizen... and in willful furtherance thereof to assemble with one or more persons for the purpose of teaching any technique or means capable of causing property damage, bodily injury or death when such person or persons intend to employ such techniques or means to violate... they shall be guilty of a felony."

Hate crimes are not separate distinct crimes, but rather "traditional" offenses motivated by an offender's bias. For example, an offender may commit an assault because of his/her bias against the victim's race, religion, sexual orientation, ethnicity/national origin, disability, gender or political affiliation. So it's not necessary to list these offenses in a new crime category. Hate crime data is obtained by collecting additional information about crimes currently being reported to the UCR program, with the bias motivations being specifically addressed. Because of the difficulty in determining an offender's subjective motivation in the commission of a crime, bias is to be reported only after law enforcement investigation revealed sufficient evidence that offender's actions were motivated, in whole or in part, in bias.

These reports summarize the hate/bias incidents in West Virginia <u>as reported to law enforcement</u>.

## Agencies Reporting Hate Crimes By Bias Motivation

	Disability Bias	Ethnicity/ National Origin	Gender Bias	Political Affiliation Bias	Racial Bias	Religious Bias	Sexual Orientatio n Bias	Total
Beckley PD	1				14			15
Charleston PD				1				1
Fairmont Campus					3			3
Fairmont PD		1			4			5
Harpers Ferry PD							1	1
Huntington PD					5	1	2	8
Kanawha Co SO				1	2			3
Marshall Univ Police					2			2
Mercer Co SO					1			1
Nitro PD						1		1
Princeton PD							1	1
Raleigh Co SO					7		1	8
South Charleston			1					1
Total	1	1	1	2	38	2	5	50

## Location of Hate Crime Incidents By Bias Motivation

	Disability Bias	Ethnicity/ National	Gender Bias	Political Affiliation	Racial Bias	Religious Bias	Sexual Orientati
Bar/Night Club					1		
Commericial/Office Building					1		
Convenience Store					1		
Department/Discount Store	1				3		
Field/Woods		1					
Grocery/Supermarket				1			
Highway/Road/Alley			1		8	1	1
Hotel/Motel/Etc.							1
Other/Unknown				1	2	1	
Parking Lot/Garage					3		

	Disability Bias	Ethnicity/ National	Gender Bias	Political Affiliation	Racial Bias	Religious Bias	Sexual Orientati
Residence/Home					10		3
School/College					6		
Service/Gas Station					2		
Specialty store (TV, Fur, Etc.)					1		
Total	1	1	1	2	38	2	5

Total	
	13
	6
	0
	2
	1
	50

### Number of Incidents by Bias Motivation and Type of Offense

### 

		Crimes Against Persons				Crimes Against Property									Crimes A Society
		Aggravated Assault	Intimidation	Simple Assault	Total	All Other Larceny	Burglary/Bre aking & Entering	Counterfeitin g/Forgery	Destruction/ Damage/Van dalism of Property	Motor Vehicle Theft	Shoplifting	Theft From Motor Vehicle	Theft of Motor Vehicle Parts/Access ories	Total	Drug/Narcoti c Violations
Disability Bias	Anti-Mental Handicap		1		1										
	Total		1		1										
Ethnicity/N ational Origin Bias	Anti-Hispani c	1			1										
	Total	1			1										
Gender Bias	Sexual Bias	1			1										
	Total	1			1										

Crime Socie	Total
Total	
	1
	1
	1
	1
	1
	1

		Crimes Ag Persons	gainst			Crimes Against Property									Crimes A Society
		Aggravated Assault	Intimidation	Simple Assault	Total	All Other Larceny	Burglary/Bre aking & Entering	Counterfeitin g/Forgery	Destruction/ Damage/Van dalism of Property	Motor Vehicle Theft	Shoplifting	Theft From Motor Vehicle	Theft of Motor Vehicle Parts/Access ories	Total	Drug/Narcoti c Violations
Political Affiliation Bias	Political Affiliation Bias							1	1					2	
	Total							1	1					2	
Racial Bias	Anti-Black	1	4	2	7	4	1		8		1	1		15	
	Anti-White	2		4	6	4		1		2	1		1	9	1
	Total	3	4	6	13	8	1	1	8	2	2	1	1	24	1
Religious Bias	Anti-Multi-R eligious Group										1			1	
	Anti-Other Religion		1		1										
	Total		1		1						1			1	
Sexual Orientatio n Bias	Anti-Female Homosexua I (Lesbian)			2	2		1					1		2	

Crime Socie	Total
Total	
	2
	2
	22
1	16
1	38
	1
	1
	2
	4

		Crimes Against Persons				Crimes Against Property									Crimes A Society
		Aggravated Assault	Intimidation	Simple Assault	Total	All Other Larceny	Burglary/Bre aking & Entering	Counterfeitin g/Forgery	Destruction/ Damage/Van dalism of Property	Motor Vehicle Theft	Shoplifting	Theft From Motor Vehicle	Theft of Motor Vehicle Parts/Access ories	Total	Drug/Narcoti c Violations
Sexual Orientatio n Bias	Anti-Male Homosexua I (Gay)			1	1										
	Total			3	3		1					1		2	
Total		5	6	9	20	8	2	2	9	2	3	2	1	29	1

Crime Socie	Total
Total	
	1
	5
1	50

# Incidents, Offenses, Known Offenders and Victims by Bias Motivation

### 

BIAS MOTIVATION	INCIDENTS	OFFENSES	KNOWN OFFENDERS	VICTIMS
Disability	1	1	1	1
Anti-Mental Handicap	1	1	1	1
Ethnicity/National Origin	1	1	1	1
Anti-Hispanic	1	1	1	1
Gender	1	4	4	4
Sexual Bias	1	4	4	4
Political Affiliation	2	7	7	7
Political Affiliation Bias	2	7	7	7
Race	36	65	60	65
Anti-Black	20	44	39	44
Anti-White	16	21	21	21
Religion	2	2	2	2
Anti-Multi-Religious Grou	ıp 1	1	1	1
Anti-Other Religion	1	1	1	1
Sexual Orientation	5	6	4	6
Anti-Female Homosexual	(Lesbian) 4	5	3	5
Anti-Male Homosexual (G	Say) 1	1	1	1
TOTAL	48	86	79	86

### APPENDIX Offense Definitions

The national UCR Program collects and reports crime incident data for the Nation, states, counties, and cities, through NIBRS and the state programs such as WVIBR. Essential to the maintenance of uniform and consistent data is the utilization of standard definitions of the offenses which are set forth and explained on the following pages.

The definitions, which were developed for NIBRS and WVIBR, are not meant to be used for charging persons with crimes. To the contrary, they are meant to be "receptacles" or "pigeonholes" for reporting crimes that are committed throughout the United States. The purpose for UCR, as developed by law enforcement, is to provide a "common denominator" language which transcends varying local and state laws. State statutes and local ordinances must be very specific in defining crimes so that persons facing prosecution will know the exact charges being placed against them. On the other hand, the definitions used in the NIBRS and WVIBR are generic in order not to exclude varying state and Federal statutes relating to the same type of crime.

Accordingly, the offense definitions in NIBRS are based on the common law definitions found in *Black's Law Dictionary*, as well as those used in the *Uniform Crime Reporting Handbook* and the NCIC Uniform Offense Classifications. Since most state statutes are also based on the common law definitions, even though they may vary as to specifics, most should fit into the corresponding NIBRS and WVIBR offense classifications.

State statute definitions may cross the NIBRS definitions and vice versa. In these cases, the non-conforming offenses should be reported according to their NIBRS offense classifications. For example, some states have "larceny" statutes which are so broadly worded they include the crime of embezzlement. If an embezzlement, as defined in NIBRS, is perpetuated within such a state, it should be reported to the FBI as Embezzlement, not Larceny/Theft, even though the offender is charged locally with larceny.

There are 22 Group "A" crime categories made up of 46 Group "A" offenses. The crime categories are listed below in alphabetical order. Immediately following the name of each category is an indication of whether it involves a "Crime Against Person", "Crime Against Property" or "Crime Against Society." For purposes of this report, violent crimes are murder and nonnegligent manslaughter, forcible sex offenses, assault offenses, kidnapping/abduction and robbery.

#### NIBRS/WVIBR GROUP A OFFENSE DEFINITIONS

**1. Arson** (Crime Against Property)

**Definition:** To unlawfully and intentionally damage, or attempt to damage, any real or

personal property by fire or incendiary device.

2. Assault Offense (Crime Against Person)

**Definition:** An unlawful attack by one person upon another.

[Note: By definition, there can be no "attempted" assaults, only "completed" assaults.]

(a) Aggravated Assault

**Definition:** An unlawful attack by one person upon another wherein the offender uses a

weapon or displays it in a threatening manner, or the victim suffers obvious severe or aggravated bodily injury involving apparent broken bones, loss of teeth, possible internal injury, severe laceration, or loss of consciousness.

[Note: For purposes of Aggravated Assault reporting, a "weapon" is a commonly known weapon (a gun, knife, club, etc.) or any other item which, although not usually thought of as a weapon,

becomes one when used in a manner that could cause the types of severe bodily injury described in the above definition.

A "severe laceration" is one which should receive medical attention.

A "loss of consciousness" must be the direct result of force inflicted on the victim by the offender.]

#### (b) Simple Assault

**Definition:** An unlawful physical attack by one person upon another where neither the

offender displays a weapon, nor the victim suffers obvious severe or aggravated bodily injury involving apparent broken bones, loss of teeth, possible internal

injury, severe laceration, or loss of consciousness.

#### (c) Intimidation

**Definition:** To unlawfully place another person in reasonable fear of bodily harm through

the use of threatening words and/or other conduct, but without displaying a

weapon or subjecting the victim to actual physical attack.

[Note: This offense includes stalking]

#### **3. Bribery** (Except "Sports Bribery") (Crime Against Property)

**Definition:** The offering, giving, receiving, or soliciting of anything of value (i.e., a bribe,

gratuity, or kickback) to sway the judgment or action of a person in a position of

trust or influence.

[Note: If the bribery involves changing the outcome of a sporting contest or event, it is reported under Gambling Offenses as Sports Tampering, not Bribery.]

#### **4. Burglary/Breaking and Entering** (Crime Against Property)

**Definition:** The unlawful entry into a building or other structure with intent to commit a

felony or theft.

[Note: An unlawful entry can be made with or without force. Forced entry is where force of any degree or a mechanical contrivance of any kind (e.g., passkey or skeleton key is used to unlawfully enter a building or other structure. An unforced entry is one where the unlawful entry is achieved through an unlocked door or window.]

#### **5. Counterfeiting/Forgery** (Crime Against Property)

**Definition:** The altering, copying, or imitation of something without authority or right, with

the intent to deceive or defraud by passing the copy or thing altered or imitated as that which is original or genuine: or the selling, buying, or possession of an altered, copied, or imitated thing with the intent to deceive or defraud.

#### **6. Destruction/Damage/Vandalism of Property** (Except "Arson") (Crime Against Property)

**Definition:** To willfully or maliciously destroy, damage, deface, or otherwise injure real or

personal property without the consent of the owner or the person having

custody or control of it.

[Note: This offense is reported <u>only if</u> the reporting agency deems that substantial injury to property has occurred. This offense includes a broad range of injury to property, i.e., from deliberate, extensive destruction at one extreme to mischievous, less extensive damage to the other extreme. It does not include destruction or damage to property caused by the crime of Arson. Incidental damage (e.g., a forced door, broken window, dynamited safe, etc. resulting from another offense (e.g., Burglary, Assault, Homicide, Larceny, Robbery, etc.) is also reported

in this offense category if the reporting agency deems the amount of damage to be <u>substantial</u>. However, for the crime of Arson, incidental damage resulting from fighting the fire is included as part of the loss caused by burning.]

# **7. Drug/Narcotic Offenses** (Except "Driving Under the Influence") (Crimes Against Society)

**Definition:** The violation of the laws prohibiting the production, distribution, and/or use of

certain controlled substances and the equipment or devices utilized in their

preparation and/or use.

#### (a) Drug/Narcotic Violation

**Definition:** The unlawful cultivation, manufacture, distribution, sale, purchase, use,

possession, transportation, or importation of any controlled drug or narcotic

substance.

#### (b) Drug Equipment Violation

**Definition:** The unlawful manufacture, sale, purchase, possession, or transportation of

equipment or devices utilized in preparing and/or using drugs or narcotics.

#### **8.** Embezzlement (Crime Against Property)

**Definition:** The unlawful misappropriation by an offender to his/her own use or purpose, of

money, property, or some other thing of value entrusted to his/her care, custody,

or control.

#### **9. Extortion/Blackmail** (Crime Against Property)

**Definition:** To unlawfully obtain money, property, or any other thing of value, either tangible

or intangible, through the use or threat of force, misuse of authority, threat of criminal prosecution, threat of destruction of reputation or social standing, or

through other coercive means.

## **10. Fraud Offenses** (Except "Counterfeiting/Forgery" and "Bad Checks") (Crimes Against Property)

**Definition:** The intentional perversion of the truth for the purpose of inducing another

person or other entity in reliance upon it to part with some thing of value or to

surrender a legal right.

#### (a) False Pretenses/Swindle/Confidence Game

**Definition:** The intentional misrepresentation of existing fact or condition, or the use of

some other deceptive scheme or device, to obtain money, goods, or other

things of value.

#### (b) Credit Card/Automatic Teller Machine Fraud

**Definition:** The unlawful use of a credit (or debit) card or automatic teller machine for

fraudulent purposes.

#### (c) Impersonation

**Definition:** Falsely representing one's identity or position and acting in the character or

position thus unlawfully assumed, to deceive others and thereby gain profit or

advantage, enjoy some right or privilege, or subject another person or entity to an expense, charge, or liability which would not have otherwise been incurred.

#### (d) Welfare Fraud

**Definition:** The use of deceitful statements, practices, or devices to unlawfully obtain

welfare benefits.

#### (e) Wire Fraud

**Definition:** The use of an electric or electronic communications facility to intentionally

transmit a false and/or deceptive message in furtherance of a fraudulent activity.

#### 11. Gambling Offenses (Crimes Against Society)

**Definition:** To unlawfully bet or wager money or something else of value; assist, promote,

or operate a game of chance for money or some other stake; possess or transmit wagering information; manufacture, sell, purchase, possess, or

transport gambling equipment, devices, or goods; or tamper with the outcome of

a sporting event or contest to win a gambling advantage.

#### (a) Betting/Wagering

**Definition:** To unlawfully stake money or something else of value on the happening of an

uncertain event or on the ascertainment of a fact in dispute.

#### (b) Operating/Promoting/Assisting Gambling

**Definition:** To unlawfully operate, promote, or assist in the operation of a game of chance,

lottery, or other gambling activity.

[Note: This offense includes bookmaking, numbers running, transmitting wagering information,

etc.]

#### (c) Gambling Equipment Violations

**Definition:** To unlawfully manufacture, sell, buy, possess, or transport equipment, devices,

and/or goods, used for gambling purposes.

#### (d) Sports Tampering

**Definition:** To unlawfully alter, meddle in, or otherwise interfere with a sporting contest or

event for the purpose of gaining a gambling advantage.

[Note: This offense includes engaging in bribery for gambling purposes. For example, if a jockey was bribed to lose a horse race, it would be reported as Sports Tampering, not Bribery.]

#### **12. Homicide Offenses** (Crimes Against Persons)

**Definition:** The killing of one human being by another.

#### (a) Murder and Nonnegligent Manslaughter

**Definition:** The willful (nonnegligent) killing of one human being by another.

[Note: "Assault to Murder" and "Attempted Murder" are reported as Aggravated Assault.]

#### (b) Negligent Manslaughter

**Definition:** The killing of another person through negligence.

#### (c) Justifiable Homicide (not a crime)

**Definition:** The killing of a perpetrator of a serious criminal offense by a peace officer in the

line of duty; or the killing, during the commission of a serious criminal offense, of

the perpetrator by a private individual.

[Note: A "serious criminal offense" is a felony or high misdemeanor. The crime that was being committed when the justifiable homicide took place must be reported as a separate incident, therefore, justifiable homicide cases involve two incidents rather than one.]

#### **13. Kidnaping/Abduction** (Crime Against Person)

**Definition:** The unlawful seizure, transport, and/or detention of a person against his/her will,

or of a minor without the consent of his/her custodial parent(s) or legal guardian.

[Note: Kidnaping/Abduction includes hostage-taking.]

#### 14. Larceny/Theft (Crime Against Property)

**Definition:** The unlawful taking, carrying, leading, or riding away of property from the

possession, or constructive possession, of another person.

#### (a) Pocket-picking

**Definition:** The theft of articles from another person's physical possession by stealth where

the victim usually does not become immediately aware of the theft.

#### (b) Purse-snatching

**Definition:** The grabbing or snatching of a purse, handbag, etc., from the physical

possession of another person.

[Note: If more force is used than is actually necessary to snatch the purse form the grasp of the person, or if the victim resists the theft in any way, then a strong-arm Robbery occurred, rather than Purse-snatching.]

#### (c) Shoplifting

**Definition:** The theft, by someone other than an employee of the victim, of goods or

merchandise exposed for sale.

#### (d) Theft From Building

**Definition:** A theft from within a building which is either open to the general public or where

the offender has legal access.

#### (e) Theft From Coin-Operated Machine or Device

**Definition:** A theft from a machine or device which is operated or activated by the use of

coins.

#### (f) Theft From Motor Vehicle

**Definition:** The theft of articles from a motor vehicle, whether locked or unlocked.

#### (g) Theft of Motor Vehicle Part or Accessories

**Definition:** The theft of any part or accessory affixed to the interior or exterior of a motor

vehicle in a manner in which would make the item an attachment of the vehicle

or necessary for its operation.

#### (h) All Other Larceny

**Definition:** All thefts which do not fit in any of the definition of the specific subcategories of

Larceny/Theft listed above.

[Note: This subcategory includes thefts from fenced enclosures, boats and airplanes. Thefts of animals, lawn mowers, lawn furniture, hand tools and farm and construction equipment are also included where no break-in of a structure was involved.]

#### **15. Motor Vehicle Theft** (Crime Against Property)

**Definition:** The theft of a motor vehicle.

[Note: A "motor vehicle" is defined for UCR purposes as a self-propelled vehicle that runs on land surface and not on rails and which fits in one of the following property descriptions: One offense is counted for each vehicle stolen.]

- Automobiles-Sedans, coupes, station wagons, convertibles, taxicabs, or other similar motor vehicles which serve the primary purpose of transporting people.
- **Buses**-Motor vehicles which are specifically designed (but not necessarily used) to transport groups of people on a commercial basis.
- Recreational Vehicles-Motor vehicles which are specifically designed (but not necessarily used) to transport people and also provide them temporary lodging for recreational purposes.
- Trucks-Motor vehicles which are specifically designed (but not necessarily used) to transport cargo on a commercial basis.
- Other Motor Vehicles-Any other motor vehicles (e.g., motorcycles, motor scooters, trail bikes, ATV's, mopeds, snowmobiles, golf carts) whose primary purpose is to transport people.

#### 16. Pornography/Obscene Material (Crime Against Society)

**Definition:** The violation of laws or ordinances prohibiting the manufacture, publishing,

sale, purchase, or possession of sexually explicit material, e.g., literature,

photographs, etc.

#### 17. Prostitution Offenses (Crimes Against Society)

**Definition:** To unlawfully engage in or promote sexual activities for profit.

#### (a) Prostitution

**Definition:** To unlawfully engage in sexual relations for profit.

[Note: This offense includes prostitution by both males and females.]

#### (b) Assisting or Promoting Prostitution

**Definition:** To solicit customers or transport persons for prostitution purposes; to own,

manufacture, or operate a dwelling or other establishment for the purpose of providing a place where prostitution is performed; or to otherwise assist or

promote prostitution.

#### **18. Robbery** (Crime Against Property)

**Definition:** 

The taking or attempting to take, anything of value under confrontational circumstances from the control, custody, or care of another person by force or threat of force or violence and/or by putting the victim in fear of immediate harm.

[Note: Because some type of assault is an element of the crime of Robbery, an assault is not reported as a separate crime as long as it was performed in furtherance of the robbery. However, if the injury results in death, a Homicide Offense is reported. The "victims" of a robbery include not only the persons or other entities (businesses, financial institutions, etc.) from whom the property was taken (or attempted to be taken), but also those persons toward whom the robber(s) directed force or threat of force in perpetrating the offense. Therefore, although the primary victim in a bank robbery would be the "Financial Institution", the teller toward whom the robber pointed a gun and made a demand is also reported as a victim.

#### 19. Sex Offenses, Forcible (Crimes Against Persons)

**Definition:** Any sexual act directed against another person, either male or female, forcibly

and/or against that person's will; or not forcibly or against that person's will

where the victim is incapable of giving consent.

#### (a) Forcible Rape (Except "Statutory Rape")

**Definition:** The carnal knowledge of a person forcibly, either male or female and/or against

that person's will; or not forcibly or against that person's will where the victim is incapable of giving consent because of his/her temporary or permanent mental

or physical incapacity.

[Note: If force was used or threatened, the crime is classified as Forcible Rape regardless of the age of the victim or the relationship to the offender. If force was used or threatened and the victim was under the statutory age of consent or related to the offender within the degrees where marriage is prohibited, the crime is classified as Statutory Rape or Incest, respectively. Temporary mental or physical incapacity includes drug facilitated sexual assaults.]

#### (b) Forcible Sodomy

**Definition:** Oral or anal sexual intercourse with another person, either male or female,

forcibly and/or against that person's will; or not forcibly and/or against that person's will where the victim is incapable of giving his/her consent because of his/her youth or because of his/her temporary or permanent mental or physical

incapacity.

#### (c) Sexual Assault With An Object

**Definition:** To use an object or instrument to unlawfully, penetrate, however slightly, the

genital or anal opening of the body of another person (either male or female) forcibly and/or against his/her will; or not forcibly and/or against his/her will where the victim is incapable of giving his/her consent because of his/her youth or because of his/her temporary or permanent mental or physical incapacity.

[Note: An "object" or "instrument" is anything used by the offender other than the offender's genitalia. Examples are a finger, bottle, handgun, stick, etc.]

#### (d) Forcible Fondling

**Definition:** The touching of the private body parts of another person, either male or female,

for the purpose of sexual gratification, forcibly and/or against that person's will; or not forcibly and/or against that person's will where the victim is incapable of giving consent because of his/her youth or because of his/her temporary or

permanent mental or physical incapacity.

[Note: Forcible fondling includes "indecent liberties" and "child molesting". Because Forcible Fondling is an element of Forcible Rape, Forcible Sodomy, and Sexual Assault With An Object, it should be reported only if it is the **sole** forcible sex offense committed against the victim.]

#### **20. Sex Offenses, Nonforcible** (Except "Prostitution Offenses")

(Crimes Against Persons)

**Definition:** Unlawful, nonforcible sexual intercourse.

(a) Incest

**Definition:** Nonforcible sexual intercourse between persons who are related to each other

within the degrees wherein marriage is prohibited by law.

(b) Statutory Rape

**Definition:** Nonforcible sexual intercourse with a person who is under the statutory age of

consent.

[Note: If force was used or threatened or the victim was incapable of giving consent because of his/her youth or mental impairment, either temporary or permanent, the offense should be classified as Forcible Rape, not Statutory Rape.]

#### **21. Stolen Property Offenses** (Crimes Against Property)

**Definition:** Receiving, buying, selling, possessing, concealing, or transporting any property

with the knowledge that it has been unlawfully taken, as by burglary,

embezzlement, fraud, larceny, robbery, etc. Examples include Areceiving or transferring stolen goods, receiving or dispensing of property stolen in another

state.@

#### 22. Weapon Law Violations (Crimes Against Society)

**Definition:** The violation of laws or ordinances prohibiting the manufacture, sale, purchase,

transportation, possession, concealment, or use of firearms, cutting instruments,

explosives, incendiary devices, or other deadly weapons.

#### **GROUP B OFFENSES**

There are 11 Group B offense categories and they encompass all of the crimes which are not Group A offenses, with the exception of most traffic offenses. Only arrestee data (or Group B Arrest Reports) need to be reported for Group B Crimes.

#### **Bad Checks**

**Definition:** Knowingly and intentionally writing and/or negotiating checks drawn against

insufficient or nonexistent funds.

#### **Curfew/Loitering/Vagrancy Violations**

**Definition:** The violation of a court order, regulation, ordinance, or law requiring the

withdrawal of persons from the streets or other specified areas; prohibiting persons from remaining in an area or place in an idle or aimless manner; or prohibiting persons from going from place to place without visible means of

support.

#### **Disorderly Conduct**

**Definition:** Any behavior that tends to disturb the public peace or decorum, scandalize the

community, or shock the public sense of morality.

#### **Diving Under the Influence**

**Definition:** Driving or operating a motor vehicle or common carrier while mentally or

physically impaired as the result of consuming an alcoholic beverage or using a

drug or narcotic.

#### **Drunkenness**

**Definition:** To drink alcoholic beverages to the extent that one's mental faculties and

physical coordination are subsequently impaired.

#### **Family Offenses**

**Definition:** Unlawful, nonviolent acts by a family member (or legal guardian) which threaten

the physical, mental, or economic well-being or morals of another family

member and which are not classified as other offenses, such as Assault, Incest, Statutory Rape, etc.

Otatatory rtape

#### **Liquor Law Violations**

**Definition:** The violation of laws or ordinances prohibiting the manufacture, sale, purchase,

transportation, possession, or use of alcoholic beverages.

#### **Peeping Tom**

**Definition:** To secretly look through a window, doorway, keyhole, or other aperture for the

purpose of voveurism.

#### Runaway

**Definition:** A person under the age of 18 years of age who has left home without the

permission of his/her parent(s) or legal guardian.

#### Trespass of Real Property

**Definition:** To unlawfully enter land, a dwelling, or other real property.

#### **All Other Offenses**

**Definition:** All crimes which are not Group A offenses and not included in one of the

specifically named Group B crime categories listed above.