Crime in West Virginia 2003



32nd Edition

JOE MANCHIN III
Governor

COLONEL D. L. LEMMON Superintendent



Office of the Governor State Capitol 1900 Kanawha Blvd., East Charleston, WV 25305

State of West Virginia Joe Manchin III Governor

Telephone: (304) 558-2000

Toll Free: 1-888-438-2731 FAX: (304) 342-7025

www.wvgov.org

Greetings from the Governor

The citizens of West Virginia are truly blessed by many things. Beautiful scenery, natural resources, sense of community, cohesiveness of family and the strong work ethic of our people, are but a few of the many wonderful aspects of life in our State. While our crime rate remains one of the lowest in the nation, this thirty-second edition of Crime in West Virginia reminds us that we must remain diligent in working with law enforcement to help maintain law and order. This publication gives us a "snapshot" of the type of crime and the areas of our State where it affects us most.

With recent technological advances, West Virginia was able to implement the National Incident Based Reporting System (NIBRS) in 1999 for all its crime reporting. This enabled us to have an enhanced view of not only what crime was occurring, but also when, where and how it was happening. Complete descriptions of victims and the accused are now collected to give us a better understanding of who is being victimized, and who is committing our crime. Crime in West Virginia, if utilized to its fullest potential, can now be used as one more tool in the fight against crime in our State.

I would like to take this opportunity to express my great appreciation to our state law enforcement agencies. It is through their dedication to our citizens that we are able to maintain our low crime rate and showcase West Virginia as a wonderful place to live.

Viu warmest regards,

Joe Manchin III

Governor



Mest Birginia State Police 725 Jefferson Road South Charleston, West Birginia 25309-1698 Executibe Office

Joe Manchin III Cobernor

Colonel B. L. Hemmon Superintendent

The Honorable Joe Manchin III Governor of West Virginia State Capitol Building Charleston, West Virginia 25305

Dear Governor Manchin:

Pursuant to Chapter 15, Article 2, Section 24 of the code of West Virginia, I am very pleased to submit to you the thirty-second annual report on Crime in West Virginia.

This report is the fourth to have been submitted in the new NIBRS format. We are only beginning to realize the full scope of information this format allows us to analyze and disseminate. For example, three sections of the report deal exclusively with domestic violence, sexual assaults and hate/bias crimes. The ability to look at specific crimes in great detail was not possible prior to the implementation of NIBRS in 1999. We realize that statistics alone may not tell the whole story, but used in their proper context, they allow us to make better decisions in such areas as identifying trends and allocating resources.

West Virginia's law enforcement agencies and our staff have worked extremely hard to provide the best and the most accurate statistics available. Without their participation and dedication this publication would not be possible.

Finally, we hope this publication will encourage the citizens of West Virginia to remain active in public safety and help establish effective communication between law enforcement officials and the populace that they serve.

Sincerely,

COLONEL D. L. LEMMON SUPERINTENDENT

TABLE OF CONTENTS (2003)

	ctory Letter	
Letter o	f Transmittal	
	f Contents	
	rd	
Introduc	ction	2
	Collection Design	
	Implementation	
	Participation	
Method	ology	6
Crime R	Rate	7
Section		
	Number of Incidents, Offenses, Persons Victimized and Known Offenders.	136
	Number of Incidents, Offenses, Persons Victimized and Known Offenders	
	(Crime against Persons) (Table)	158
	Number of Incidents, Offenses, Persons Victimized and Known Offenders	
	(Crime against Property) (Table)	159
	Number of Incidents, Offenses, Persons Victimized and Known Offenders	
	(Crime against Society) (Table)	
	Incidents	
	Number of Incidents by Time of Day (Chart)	
	Number of Incidents by Time of Day (Table)	
	Offenses by Exceptional Clearance	
	Exceptional Clearance Basis (Chart)	
	Offenses by Exceptional Clearance (Table)	
	Offenses	
	Number and Percent of Offenses Completed and Attempted (Table)	
	Percent Distribution of Location by Type of Crime (Table)	
	Number of Offenses by Weapons, Selected Offenses (Table)	
	Victims	
	Number of Victims by Type (Table)	
	Number of Violent Crime Victims by Age, Sex and Race (Table)	
	Number of Persons Victimized by Offenses and Resident Status (Table)	
	Property	
	Value of Property Loss Due to Criminal Action, Property Type (Table)	176
	Value of Property Recovered or Seized by Law Enforcement Agencies,	
	Property Type (Table)	
	Offenders	
	Number of Known Offenders per Incident (Table)	
	Offender Race versus Victim Race, Violent Crime (Table)	180
	Number of Persons Arrested: Types of Weapons Possessed,	
	Offenses (Table)	
	Group "B" Arrestee Count and Offenses (Table)	184
	W 1 1 W 2 1 1 1 1 1 1 1 1 1 1 1 1 1 1 1	
Section	II – Jurisdictional Reporting	185
	Age and Sex of Victims Known to Law Enforcement, Crimes Against	400
	Persons and Property (Table)	186
	Age and Sex of Offenders Known to Law Enforcement, Crimes Against	
	Persons and Property (Table)	
	Offenses (Group "A") by Agency (Table)	283

	Arrests (Group "A" and "B") by Agency (Table)535
Se	ction III – Special Reports650 Seized Drug Report Summary (Table)651
	Domestic Violence Domestic Violence
	Sexual Assault Sexual Assault 684 Adult versus Juvenile Offenders 685 Offenders Reported and Arrested (Chart) 686 Adult versus Juvenile Victims (Table) 687 Offender Relationship – Adult vs. Juvenile (Table) 687 Victim's Relationship to Offender (Chart) 688 Location (Chart) 689 Weapons Used (Chart) 690
	Hate/Bias Crimes Hate/Bias Crimes
Ар	pendix
	Offense Definitions699

FOREWORD

Over a decade ago, the National Incident-Based Reporting System (NIBRS) was developed as the "new" Uniform Crime Reporting (UCR) Program. Since that time, the agencies whose data appear in this publication have made the transition to the "new" system, leading the way to more relevant, flexible and reliable criminal justice statistics for the state as well as the nation. In many instances, the transitions were difficult and placed a strain on already tight information management resources. The presentations in this document represent the results of that extraordinary effort.

NIBRS and its state equivalent, West Virginia Incident-Based Reporting (WV-IBR), were developed to provide more and better information about crime. The presentations in this document illustrate only the barest potential of the system. As participation grows throughout the law enforcement community, so will the utility of the data and the ability to do complex analysis on a wide array of criminal justice issues. That ability will bring with it an understanding of crime never before possible. For taking the first steps toward making NIBRS and WV-IBR a reality, the chiefs, sheriffs, superintendents and directors of the law enforcement agencies are to be commended. They are leaders not only with vision, but with the commitment to continue law enforcement's advancement in all areas of information technology. Field officers that had to adapt to new reporting forms and procedures are also to be commended, as they are the true source of the information contained in this annual report.

INTRODUCTION

The National Incident-Based Reporting System, or NIBRS, was developed in response to law enforcement's call for more and better crime statistics. The Uniform Crime Reporting (UCR) Program had served law enforcement well since 1930, but the advent of computers, coupled with the evolution in the nature of criminality in the Nation and State, resulted in a need for modernization. The FBI, with support and funding from the Bureau of Justice Statistics, undertook the redesign process, and in 1989 after years of study and testing, launched NIBRS or the new UCR. States soon began implementing the new system that collects incident-based data as opposed to summary counts and addresses a wide array of offenses and details about crime and its nature.

West Virginia responded to need to modernize crime reporting by converting from the summary based collection system to an incident-based reporting (IBR) system. The state program is known as West Virginia Incident-Based Reporting (WV-IBR). This effort was greatly aided by funding from the US Bureau of Justice Statistics and the WV Division of Criminal Justice Services (WVDCJS). In September of 1998, West Virginia became the sixteenth state to receive NIBRS certification by the FBI. Currently, only 18 states have achieved this certification. As of January 1, 1999, West Virginia fully committed to IBR by only accepting data in the WV-IBR format. Full conversion and adjustment to the new system is still ongoing.

Collection Design

NIBRS and WV-IBR collects information on each single incident and arrest within 22 crime categories composed of 46 offense types (known as Group A offenses). For each occurrence known to the police within these categories, incident, offense, victim property, offender and arrestee information is sent first to the state UCR program, where it is reviewed before being forwarded to the FBI and the WV Statistical Analysis Center (SAC).

Most of the general concepts for collecting, scoring and reporting UCR data are retained in NIBRS. Unlike the historical UCR system under which data were summarized monthly, NIBRS data are sent incident by incident, or disaggregated, lending great flexibility in terms of data compilation and analysis. The design of NIBRS allows extraction of information formerly collected through the summarized system to maintain the integrity of summary UCR's long-running statistical series on crime.

Implementation

NIBRS is designed to be a byproduct of a modern automated law enforcement law enforcement information system. It is incident-based, as are law enforcement records. Because NIBRS solicits considerably more detail about each criminal incident than did summary UCR, it is necessary, however that automated records systems be established or modified to extract the needed information from police records at the local level. These local agency systems must meet both NIBRS and the state-specific requirements (WV-IBR) that address state-level criminal justice issues.

Before a local agency begins submitting data to WV-IBR and the FBI, the agency must demonstrate its ability to meet NIBRS and WV-IBR reporting requirements. All agencies whose data appear in this document have successfully demonstrated that their record systems are capable of producing reliable crime information in the NIBRS and WV-IBR format.

Participation

For various reasons, not all agencies were able or willing to submit any data in 2003. Those agencies are as follows:

Sheriff Departments:

Doddridge County Lincoln County Webster County

Police Departments:

Anawalt PD

Bayard PD Berkeley Springs PD

Bethany PD
Bluefield College
Bradshaw PD
Bramwell PD
Burnsville PD

Clay PD Clearview PD

Chester PD

Davy PD
Delbarton PD
Durbin PD

Eleanor PD Fairview PD Farmington PD Fort Gay PD

Gary PD

Gassaway PD Gilbert PD Grantsville PD Handley PD Henderson PD Hundred PD laegar PD

Kanawha Co Parks PD

Kermit PD Mabscott PD Matewan PD

Mitchell Heights PD

Mulens PD

Oak Hill PD St. Albans PD Parsons PD Sylvester PD Paw Paw PD Thomas PD Pennsboro PD Triadelphia PD Webster Springs PD Poca PD Pratt PD West Liberty PD Quinwood PD West Milford PD Ranson PD Wheeling PD Reedsville PD Whitesville PD Ridgeley PD Worthington PD Sistersville PD

Several agencies reported only 6 months of data or less. Those agencies are as follows:

Sheriff Departments:

Brooke County
Calhoun County
Jefferson County
Lewis County
Logan County
Wyoming County

Police Departments:

Albright PD Harrisville PD Alderson PD Hartford PD Keystone PD Anmoore PD Ansted PD Kimball PD Barrackville PD Kingwood PD Belington PD Logan PD Belle PD Lumberport PD Capon Bridge PD Madison PD Cedar Grove PD Masontown PD Ceredo PD McMechen PD Clarksburg PD North Fork PD Clendenin PD Petersburg PD Danville PD Peteretown PD East Bank PD Piedmont PD Rhodell PD Gauley Bridge PD Glasgow PD Rivesville PD Glenville State College Rowlesburg PD Grant Town PD Shepherdstown PD

Granville PD Smithers PD Hamlin PD Sophia PD Harpers Ferry PD Sutton PD

Terra Alta PD War PD West Logan PD West Union PD Winfield PD

METHODOLOGY

Tables and narrative comments addressing the volume and types of criminal incidents reported to WV-IBR and the FBI in 2003 are presented throughout this document.

Criminal incidents in NIBRS are classified as crimes against persons, crimes against property and crimes against society. Incidents can involve more than one offense, victim or offender. For counting purposes, one offense is counted for each victim of *crimes against persons* (assault offenses, homicide offenses, kidnapping/abduction, and sex offenses, forcible and non-forcible). Regardless of the number of victims, one offense is counted for each distinct incident of *crimes against property* (bribery, burglary/breaking and entering, counterfeiting/forgery, destruction/damage/vandalism of property, embezzlement, extortion/blackmail, fraud offenses, larceny/theft offenses, motor vehicle theft, robbery, stolen property offenses) and *crimes against society* (drug/narcotic offenses, gambling offenses, pornography/obscene material, prostitution offenses and weapon law violations). Violent crimes are murder, forcible sex offenses, assault offenses, kidnapping/abduction and robbery. Robbery is a violent crime against property as it involves force or threat of force but its objective is to obtain money or property.

While "counting" in summary UCR was for the most part straight forward, NIBRS introduces a myriad of data aggregation or "counting" possibilities. In this document, the principles outlined in "Methods for Understanding and Analyzing NIBRS Data²" were followed. The "unit of count" varies from table to table, or even by column within tables. Explanatory notes accompany each table to clarify the method of aggregation.

IBR data are collected for 22 crime categories composed of 46 specific offenses (known as Group A offenses). For each offense known to police within these categories, incident, victim, property, offender and arrest information is gathered.

-

¹ See Appendix 1 for offense definitions.

² Yoshio Akiyama and James Nolan, "Methods for Understanding and Analyzing NIBRS Data," *Journal of Quantitative Criminology*, June 1999

Crime Rate

2003

Barbour

Barbour Co SO				
Offense	Offense	Crime Rate	e (per 1,000 per	rsons)
Aggravated Assault	2	0.	18	
All Other Larceny	5	0.	46	
Burglary/Breaking & Entering	11	1.	01	
Destruction/Damage/Vandalis	22	2.	01	
Simple Assault	4	0.	37	
Theft From Building	2	0.	18	
Theft From Motor Vehicle	2	0.	18	
Barbour Co SO	Index Offer 22		Crime Rate 2.01	Population 10,935
DNR - 1 - Barbour				
Offense	Offense	Crime Rate	e (per 1,000 per	sons)
Weapon Law Violations	1	N	/A	
	Index Offer	nsa Count	Crime Rate	Population
DNR - 1 - Barbour	0	ise Count	Offine Nate	<u>i opulation</u>
FIRE MARSHAL - Barb	our			
	-			
Offense	Offense	Crime Rate	e (per 1,000 per	sons)
			e (per 1,000 per /A	sons)
Offense	Offense 1	N	/A	<u></u>
Offense	Offense	N		Population
Offense Arson FIRE MARSHAL - Barbour	Offense 1 Index Offer	N	/A	<u></u>
Offense Arson	Offense 1 Index Offer	N nse Count	/A	Population
Offense Arson FIRE MARSHAL - Barbour Philippi PD	Offense 1 Index Offer 0	nse Count Crime Rate	/A Crime Rate	Population
Offense Arson FIRE MARSHAL - Barbour Philippi PD Offense	Offense 1 Index Offer 0 Offense	Nnse Count Crime Rate 4	/A Crime Rate e (per 1,000 per	Population
Offense Arson FIRE MARSHAL - Barbour Philippi PD Offense Aggravated Assault	Offense 1 Index Offer 0 Offense 12	Nese Count Crime Rate 4.	/A Crime Rate e (per 1,000 per	Population
Offense Arson FIRE MARSHAL - Barbour Philippi PD Offense Aggravated Assault All Other Larceny	Offense 1 Index Offer 0 Offense 12 1	Nese Count Crime Rate 4.	Crime Rate c (per 1,000 per 21 35	Population
Offense Arson FIRE MARSHAL - Barbour Philippi PD Offense Aggravated Assault All Other Larceny Arson	Offense 1 Index Offer 0 Offense 12 1 1	Crime Rate 4. 0. 14.	Crime Rate c (per 1,000 per 21 35	Population
Offense Arson FIRE MARSHAL - Barbour Philippi PD Offense Aggravated Assault All Other Larceny Arson Burglary/Breaking & Entering	Offense 1 Index Offer 0 Offense 12 1 1 40	Crime Rate 4. 0. 14.	Crime Rate (per 1,000 per 21 35 35 04 11	Population
Offense Arson FIRE MARSHAL - Barbour Philippi PD Offense Aggravated Assault All Other Larceny Arson Burglary/Breaking & Entering Counterfeiting/Forgery	Offense 1 Index Offel 0 Offense 12 1 1 40 6	Crime Rate 4. 0. 14. 2.	Crime Rate (per 1,000 per 21 35 35 04 11	Population
Offense Arson FIRE MARSHAL - Barbour Philippi PD Offense Aggravated Assault All Other Larceny Arson Burglary/Breaking & Entering Counterfeiting/Forgery Destruction/Damage/Vandalis	Offense 1 Index Offen 0 Offense 12 1 1 40 6 43	Crime Rate 4. 0. 14. 2. 15.	/A Crime Rate e (per 1,000 per 21 35 35 04 11	Population
Offense Arson FIRE MARSHAL - Barbour Philippi PD Offense Aggravated Assault All Other Larceny Arson Burglary/Breaking & Entering Counterfeiting/Forgery Destruction/Damage/Vandalis Drug/Narcotic Violations	Offense 1 Index Offel 0 Offense 12 1 1 40 6 43 5	Crime Rate 4. 0. 14. 2. 15.	Crime Rate e (per 1,000 per 21 35 35 04 11 09	Population
Offense Arson FIRE MARSHAL - Barbour Philippi PD Offense Aggravated Assault All Other Larceny Arson Burglary/Breaking & Entering Counterfeiting/Forgery Destruction/Damage/Vandalis Drug/Narcotic Violations False Pretenses/Swindle/Conf	Offense 1 Index Offel 0 Offense 12 1 1 40 6 43 5 2	Crime Rate 4. 0. 14. 2. 15. 1. 0. 5.	Crime Rate (per 1,000 per 21 35 35 04 11 09 75	Population

Simple Assault	40	14.04
Theft From Building	25	8.77
Theft From Motor Vehicle	31	10.88
Weapon Law Violations	2	0.70

Philippi PD 126 Count Crime Rate Population 2,850

Philippi SP

Offense	Offense	Crime Rate (per 1,000 persons)
Aggravated Assault	7	N/A
All Other Larceny	12	N/A
Arson	2	N/A
Burglary/Breaking & Entering	19	N/A
Counterfeiting/Forgery	3	N/A
Destruction/Damage/Vandalis	39	N/A
Drug/Narcotic Violations	4	N/A
Embezzlement	1	N/A
False Pretenses/Swindle/Conf	2	N/A
Forcible Fondling	3	N/A
Forcible Rape	3	N/A
Intimidation	9	N/A
Motor Vehicle Theft	4	N/A
Simple Assault	21	N/A
Statutory Rape	1	N/A
Theft From Building	11	N/A
Theft From Coin Operated Ma	1	N/A
Theft From Motor Vehicle	6	N/A
Theft of Motor Vehicle Parts/A	17	N/A
Weapon Law Violations	4	N/A
Wire Fraud	1	N/A
	Indox Offe	nas Caunt Crima Bata Banu

Philippi SP 80 Crime Rate Population

Barbour 228 16.54 13,785

Berkeley

Berkeley Co SO

Offense	Offense	Crime Rate (per 1,000 persons)
Aggravated Assault	21	0.32
All Other Larceny	449	6.76
Arson	2	0.03
Burglary/Breaking & Entering	146	2.20
Counterfeiting/Forgery	10	0.15
Credit Card/Automatic Teller I	3	0.05
Destruction/Damage/Vandalis	92	1.38

Drug/Narcotic Violations	4	0.00
<u> </u>	1	0.02
Embezzlement	1	0.02
False Pretenses/Swindle/Conf	8	0.12
Forcible Fondling	7	0.11
Forcible Rape	2	0.03
Forcible Sodomy	1	0.02
Intimidation	21	0.32
Motor Vehicle Theft	37	0.56
Robbery	5	0.08
Sexual Assault With An Objec	1	0.02
Shoplifting	11	0.17
Simple Assault	14	0.21
Statutory Rape	1	0.02
Stolen Property Offenses	1	0.02
Theft From Building	2	0.03
Theft From Motor Vehicle	13	0.20
Theft of Motor Vehicle Parts/A	4	0.06
Weapon Law Violations	1	0.02

Berkeley Co SO Index Offense Count Crime Rate Population 690 10.38 66,454

DNR - 2 - Berkeley

Offense	Offense	Crime Rate (per 1,000 persons)
Drug/Narcotic Violations	2	N/A
Weapon Law Violations	1	N/A

DNR - 2 - Berkeley 0 Crime Rate Population

Martinsburg PD

Offense	Offense	Crime Rate (per 1,000 persons)
Aggravated Assault	61	4.02
All Other Larceny	392	25.81
Arson	3	0.20
Burglary/Breaking & Entering	141	9.28
Counterfeiting/Forgery	90	5.92
Credit Card/Automatic Teller I	11	0.72
Destruction/Damage/Vandalis	146	9.61
Drug Equipment Violations	1	0.07
Drug/Narcotic Violations	104	6.85
Embezzlement	15	0.99
False Pretenses/Swindle/Conf	46	3.03
Forcible Fondling	10	0.66
Forcible Rape	5	0.33
Forcible Sodomy	5	0.33
Intimidation	42	2.76
Kidnaping/Abduction	4	0.26
Motor Vehicle Theft	54	3.55

Robbery	33	2.17
Sexual Assault With An Objec	1	0.07
Shoplifting	288	18.96
Simple Assault	271	17.84
Statutory Rape	2	0.13
Stolen Property Offenses	32	2.11
Theft From Motor Vehicle	253	16.66
Weapon Law Violations	26	1.71

Index Offense CountCrime RatePopulationMartinsburg PD1,22780.7815,190

Martinsburg SP

Offense	Offense	Crime Rate (per 1,000 persons)
Aggravated Assault	73	N/A
All Other Larceny	62	N/A
Arson	3	N/A
Burglary/Breaking & Entering	199	N/A
Counterfeiting/Forgery	58	N/A
Credit Card/Automatic Teller I	7	N/A
Destruction/Damage/Vandalis	213	N/A
Drug Equipment Violations	16	N/A
Drug/Narcotic Violations	101	N/A
Embezzlement	3	N/A
False Pretenses/Swindle/Conf	31	N/A
Forcible Fondling	10	N/A
Forcible Rape	1	N/A
Forcible Sodomy	4	N/A
Impersonation	2	N/A
Incest	1	N/A
Intimidation	52	N/A
Kidnaping/Abduction	2	N/A
Motor Vehicle Theft	99	N/A
Murder and Nonnegligent Mar	2	N/A
Pornography/Obscene Materia	1	N/A
Purse-snatching	1	N/A
Robbery	10	N/A
Shoplifting	20	N/A
Simple Assault	207	N/A
Statutory Rape	2	N/A
Stolen Property Offenses	20	N/A
Theft From Building	123	N/A
Theft From Coin Operated Ma	1	N/A
Theft From Motor Vehicle	92	N/A
Theft of Motor Vehicle Parts/A	197	N/A
Weapon Law Violations	14	N/A

	Index Offe		Crime Rate	<u>Population</u>
Martinsburg SP	880	0		
tf Eastern Panhandle Dr	rug & Vid			
Offense	Offense	Crime Rate	e (per 1,000 per	sons)
Drug/Narcotic Violations	12	N/	'A	
Weapon Law Violations	1	N/	Ά	
	Index Offer	nsa Count	Crime Rate	Population
tf Eastern Panhandle Drug & Vio	0	nisc Count	<u>Orimic reacc</u>	<u>i opulation</u>
_	Ind	lex Offense	Crime Rate	Population
BERKELEY		2,797	34.26	81,644
		_,ı Jı	57.20	01,044
Boone				
Boone Co SO				
Offense	Offense	Crime Rate	(per 1,000 per	sons)
Aggravated Assault	7	0.	32	
All Other Larceny	23	1.0	06	
Arson	2	0.0	09	
Burglary/Breaking & Entering	18	0.	83	
Destruction/Damage/Vandalis	29	1.3	33	
Intimidation	21	0.9	97	
Motor Vehicle Theft	7	0.3	32	
Shoplifting	1	0.0	05	
Simple Assault	30	1.3	38	
Theft From Building	7	0.3	32	
Theft From Motor Vehicle	2	0.0	09	
	Index Offe	nse Count	Crime Rate	Population
Boone Co SO	65	;	2.99	21,747
Danville PD				
Offense	Offense	Crime Rate	(per 1,000 per	sons)
All Other Larceny	1	1.3	82	
Burglary/Breaking & Entering	1	1.3	82	
Drug/Narcotic Violations	2	3.0	65	
Motor Vehicle Theft	1	1.3	82	
Purse-snatching	1	1.3	82	
Simple Assault	4	7.3	30	
Theft From Building	3	5.	47	
Theft of Motor Vehicle Parts/A	1	1.3	82	
Weapon Law Violations	1	1.8	82	
Danville PD	Index Offer	nse Count	Crime Rate 14.60	Population 548

Offense Crime Rate (per 1,000 persons)

Offense

Danville SP

Aggravated Assault	13	N/	' A	
All Other Larceny	67	N/	' A	
Arson	1	N/	' A	
Burglary/Breaking & Entering	30	N/	' A	
Counterfeiting/Forgery	7	N/	' A	
Destruction/Damage/Vandalis	52	N/	' A	
Drug/Narcotic Violations	42	N/	' A	
False Pretenses/Swindle/Conf	2	N/	' A	
Forcible Fondling	1	N/	' A	
Impersonation	1	N/	' A	
Intimidation	7	N/	' A	
Kidnaping/Abduction	1	N/	' A	
Motor Vehicle Theft	13	N/	' A	
Shoplifting	2	N/	' A	
Simple Assault	56	N/	' A	
Stolen Property Offenses	2	N/	' A	
Theft From Building	3	N/	Ά	
Theft From Coin Operated Ma	1	N/	' A	
Theft From Motor Vehicle	7	N/	' A	
Theft of Motor Vehicle Parts/A	44	N/	' A	
Weapon Law Violations	6	N/	' A	
	Inday Offer	noo Count	Crime Rate	Population
Danville SP	Index Offer 180		Crime Nate	<u>r opulation</u>
DNR - 4 - Boone				
Offense	Offense	Crimo Bata	/nor 1 000 nor	reane)
Drug/Narcotic Violations			e (per 1,000 per	30113)
Drug/Narcotte Violations	2	N/	A	
	Index Offer	nse Count	Crime Rate	Population
DNR - 4 - Boone	0			
FIRE MARSHAL - Boor	ne			
Offense	Offense	Crime Rate	e (per 1,000 per	sons)
Arson	15	N/	'A	
	Inday Offa	noo Count	Crimo Boto	Donulation
FIRE MARSHAL - Boone	Index Offer 0	ise Count	Crime Rate	<u>Population</u>
Madison PD				
Offense	Offense	Crime Rate	e (per 1,000 per	sons)
Aggravated Assault	1	0.	38	
Arson	1	0.	38	
Burglary/Breaking & Entering	1	0.	38	
Destruction/Damage/Vandalis	3	1.	13	
Drug/Narcotic Violations	1	0.3	38	
False Pretenses/Swindle/Conf	1	0.	38	
Intimidation	2	0.	75	
Motor Vehicle Theft	1	0.	38	
Simple Assault	9	3.:	38	
	•	•		

Theft From Building	1 0.	.38	
	Index Offense Count	Crime Rate	Population

4

2,664

1.50

Whitesville SP

Madison PD

Offense	Offense	Crime Rate (per 1,000 persons)
Aggravated Assault	4	
All Other Larceny	22	N/A
Arson	1	N/A
Burglary/Breaking & Entering	15	N/A
Counterfeiting/Forgery	1	N/A
Destruction/Damage/Vandalis	21	N/A
Drug Equipment Violations	2	N/A
Drug/Narcotic Violations	17	N/A
False Pretenses/Swindle/Conf	1	N/A
Forcible Fondling	1	N/A
Intimidation	8	N/A
Motor Vehicle Theft	2	N/A
Robbery	1	N/A
Sexual Assault With An Objec	1	N/A
Simple Assault	20	N/A
Stolen Property Offenses	1	N/A
Theft From Motor Vehicle	2	N/A
Theft of Motor Vehicle Parts/A	8	N/A
Weapon Law Violations	2	N/A

Braxton

Braxton Co SO

Offense	Crime Rate (per 1,000 persons)
10	0.80
37	2.96
26	2.08
1	0.08
23	1.84
3	0.24
3	0.24
1	0.08
1	0.08
1	0.08
10	0.80
10	0.80
	10 37 26 1 23 3 3 1 1 1

Ch a mliftin a				
Shoplifting	2		16	
Simple Assault	20		60	
Statutory Rape	1		08	
Theft From Coin Operated Ma	1	-	08	
Theft From Motor Vehicle	3		24	
Theft of Motor Vehicle Parts/A	2	_	16	
Weapon Law Violations	7	0.	56	
Braxton Co SO	Index Offe 92	ense Count 2	Crime Rate 7.36	Population 12,498
FIRE MARSHAL - Braxe	ton			
Offense	Offense	Crime Rate	e (per 1,000 per	sons)
Arson	6	N/		<u> </u>
	U	IN/	A	
FIRE MARSHAL - Braxton	Index Offe 0	ense Count	Crime Rate	<u>Population</u>
Sutton SP				
Offense	Offense	Crime Rate	e (per 1,000 per	sons)
Aggravated Assault	7	N		
All Other Larceny	23	N/		
Arson	1	N/		
Burglary/Breaking & Entering	8	N/		
Counterfeiting/Forgery	1	N/		
Credit Card/Automatic Teller I	1	N/		
Destruction/Damage/Vandalis	28	N/		
Drug/Narcotic Violations	26	N/		
Embezzlement	1	N/		
False Pretenses/Swindle/Conf	6	N/		
Forcible Fondling	1	N/		
Incest	1	N/		
Intimidation	2	N/		
Motor Vehicle Theft	10	N/		
Robbery	2	N/		
Shoplifting	7	N/		
Simple Assault	23	N/	Ά	
Stolen Property Offenses	1	N/	Ά	
Theft From Building	10	N/		
Theft From Coin Operated Ma	1	N/		
Theft From Motor Vehicle	17	N/		
Theft of Motor Vehicle Parts/A	2	N/		
Weapon Law Violations	3	N/		
	Inday Offa	nea Count	Crima Pata	Population
Sutton SP	87		Crime Rate	<u>Population</u>
Braxton	<u>Inc</u>	dex Offense	Crime Rate	<u>Population</u>
Βιαλιστι		179	14.32	12,498

Brooke

Brooke Co SO				
Offense	Offense	Crime Rat	e (per 1,000 per	sons)
Aggravated Assault	7	0	.48	
All Other Larceny	18	1	.24	
Burglary/Breaking & Entering	34	2	.35	
Counterfeiting/Forgery	7	0	.48	
Credit Card/Automatic Teller I	1	0	.07	
Destruction/Damage/Vandalis	34	2	.35	
Drug/Narcotic Violations	11	0	.76	
Embezzlement	1	0	.07	
False Pretenses/Swindle/Conf	3	0	.21	
Forcible Fondling	1	0	.07	
Intimidation	1	0	.07	
Motor Vehicle Theft	7	0	.48	
Simple Assault	40	2	.76	
Theft From Motor Vehicle	14	0	.97	
Weapon Law Violations	7	0	.48	
	Index Offe	nse Count	Crime Rate	Population
Brooke Co SO	80)	5.52	14,496
DNR - 1 - Brooke				
Offense	Offense	Crime Rat	e (per 1,000 per	rsons)
Drug/Narcotic Violations	4	N	I/A	
Weapon Law Violations	1	N	I/A	
	Index Offe	nse Count	Crime Rate	Population
DNR - 1 - Brooke	0			
FIRE MARSHAL - Broo	ke			
Offense	Offense	Crime Rat	e (per 1,000 per	sons)
Arson	1	N	I/A	
	Index Offe	nse Count	Crime Rate	Population
FIRE MARSHAL - Brooke	0			
Follansbee PD				
Offense	Offense	Crime Rat	e (per 1,000 per	rsons)
Aggravated Assault	3	0	.98	
All Other Larceny	1	0	.33	
Burglary/Breaking & Entering	10	3	.28	
Counterfeiting/Forgery	2	0	.66	
Destruction/Damage/Vandalis	33	10	.81	
Drug/Narcotic Violations	1	0	.33	
False Pretenses/Swindle/Conf	2	0	.66	
Forcible Fondling	2	0	.66	
Intimidation	4	1	.31	
Kidnaping/Abduction	1	0	.33	

Motor Vehicle Theft Murder and Nonnegligent Mar Robbery Simple Assault Theft From Building Theft From Coin Operated Ma Theft From Motor Vehicle Theft of Motor Vehicle Parts/A	3 1 1 27 8 1 9	0.9 0.3 8.8 2.0 0.3 0.3	33 33 34 62 33 95	Donulation
Follansbee PD	index Offe	nse Count 3	Crime Rate 12.45	Population 3,053
Wellsburg PD				
Offense	Offense	Crime Rate	(per 1,000 per	sons)
Aggravated Assault	3	1.0		<u> </u>
All Other Larceny	3	1.0	_	
Burglary/Breaking & Entering	2	0.0	-	
Destruction/Damage/Vandalis	13	4.		
Simple Assault	2	0.0	-	
Theft From Building	1	0.3	35	
Theft From Motor Vehicle	4	1.3		
	l., l., 0%			Damulation
Wellsburg PD	index Offe	nse Count	Crime Rate 4.52	Population 2,878
_				•
Wellsburg SP Offense	Offense	Crimo Bato	(per 1,000 per	eone)
Aggravated Assault				<u> </u>
All Other Larceny	7 8	N/ N/		
Burglary/Breaking & Entering	3	N/		
	-	_	A	
Counterfeiting/Forgery	2	N/	Λ	
Counterfeiting/Forgery Credit Card/Automatic Teller I	2 1	N/		
Credit Card/Automatic Teller I	1	N/	A	
	1 10	N/ N/	A A	
Credit Card/Automatic Teller I Destruction/Damage/Vandalis	1	N/ N/ N/	A A A	
Credit Card/Automatic Teller I Destruction/Damage/Vandalis Drug/Narcotic Violations	1 10 5	N/ N/	A A A	
Credit Card/Automatic Teller I Destruction/Damage/Vandalis Drug/Narcotic Violations Embezzlement	1 10 5 1	N/ N/ N/ N/	A A A A	
Credit Card/Automatic Teller I Destruction/Damage/Vandalis Drug/Narcotic Violations Embezzlement False Pretenses/Swindle/Conf	1 10 5 1 6	N/ N/ N/ N/	A A A A	
Credit Card/Automatic Teller I Destruction/Damage/Vandalis Drug/Narcotic Violations Embezzlement False Pretenses/Swindle/Confilmpersonation	1 10 5 1 6	N/ N/ N/ N/ N/	A A A A A	
Credit Card/Automatic Teller I Destruction/Damage/Vandalis Drug/Narcotic Violations Embezzlement False Pretenses/Swindle/Conf Impersonation Intimidation	1 10 5 1 6 1 8	N/ N/ N/ N/ N/ N/	A A A A A	
Credit Card/Automatic Teller I Destruction/Damage/Vandalis Drug/Narcotic Violations Embezzlement False Pretenses/Swindle/Conf Impersonation Intimidation Motor Vehicle Theft	1 10 5 1 6 1 8	N/ N/ N/ N/ N/ N/	A A A A A A	
Credit Card/Automatic Teller I Destruction/Damage/Vandalis Drug/Narcotic Violations Embezzlement False Pretenses/Swindle/Conf Impersonation Intimidation Motor Vehicle Theft Pornography/Obscene Materia	1 10 5 1 6 1 8 3	N/ N/ N/ N/ N/ N/ N/	A A A A A A A	
Credit Card/Automatic Teller I Destruction/Damage/Vandalis Drug/Narcotic Violations Embezzlement False Pretenses/Swindle/Conf Impersonation Intimidation Motor Vehicle Theft Pornography/Obscene Materia Simple Assault Theft From Building Theft of Motor Vehicle Parts/A	1 10 5 1 6 1 8 3 1	N/ N/ N/ N/ N/ N/ N/	A A A A A A A	
Credit Card/Automatic Teller I Destruction/Damage/Vandalis Drug/Narcotic Violations Embezzlement False Pretenses/Swindle/Conf Impersonation Intimidation Motor Vehicle Theft Pornography/Obscene Materia Simple Assault Theft From Building	1 10 5 1 6 1 8 3 1 9	N/ N/ N/ N/ N/ N/ N/ N/	A A A A A A A A	
Credit Card/Automatic Teller I Destruction/Damage/Vandalis Drug/Narcotic Violations Embezzlement False Pretenses/Swindle/Conf Impersonation Intimidation Motor Vehicle Theft Pornography/Obscene Materia Simple Assault Theft From Building Theft of Motor Vehicle Parts/A	1 10 5 1 6 1 8 3 1 9 1 2	N/ N/ N/ N/ N/ N/ N/ N/ N/	A A A A A A A A	Population
Credit Card/Automatic Teller I Destruction/Damage/Vandalis Drug/Narcotic Violations Embezzlement False Pretenses/Swindle/Conf Impersonation Intimidation Motor Vehicle Theft Pornography/Obscene Materia Simple Assault Theft From Building Theft of Motor Vehicle Parts/A Weapon Law Violations	1 10 5 1 6 1 8 3 1 9 1 2 2 Index Offee	N/ N/ N/ N/ N/ N/ N/ N/ N/	A A A A A A A A A	Population Population 20,427

Cabell

Barboursville PD		
Offense	Offense	Crime Rate (per 1,000 persons)
All Other Larceny	52	16.33
Arson	2	0.63
Burglary/Breaking & Entering	33	10.36
Counterfeiting/Forgery	14	4.40
Credit Card/Automatic Teller I	8	2.51
Destruction/Damage/Vandalis	71	22.30
Drug Equipment Violations	2	0.63
Drug/Narcotic Violations	27	8.48
Embezzlement	11	3.45
False Pretenses/Swindle/Conf	13	4.08
Intimidation	1	0.31
Motor Vehicle Theft	15	4.71
Purse-snatching	2	0.63
Robbery	2	0.63
Shoplifting	146	45.85
Simple Assault	47	14.76
Theft From Building	5	1.57
Theft From Coin Operated Ma	3	0.94
Theft From Motor Vehicle	47	14.76
Theft of Motor Vehicle Parts/A	23	7.22
Weapon Law Violations	2	0.63
Weapon Law Violations	_	
Weapon Law Violations Barboursville PD	2 Index Offer 328	nse Count Crime Rate Population
·	Index Offer	nse Count Crime Rate Population
Barboursville PD	Index Offer	nse Count Crime Rate Population
Barboursville PD Cabell Co SO	Index Offer 328	S Count Crime Rate Population 3,184
Barboursville PD Cabell Co SO Offense	Index Offer 328 Offense	Crime Rate (per 1,000 persons)
Barboursville PD Cabell Co SO Offense Aggravated Assault	Index Offer 328 Offense 2	Crime Rate (per 1,000 persons) 0.05
Barboursville PD Cabell Co SO Offense Aggravated Assault All Other Larceny	Offense 2 559	Crime Rate Population 3,184
Barboursville PD Cabell Co SO Offense Aggravated Assault All Other Larceny Arson	Offense 2 559 2	Crime Rate (per 1,000 persons)
Barboursville PD Cabell Co SO Offense Aggravated Assault All Other Larceny Arson Burglary/Breaking & Entering	Offense 2 559 2 88	Crime Rate (per 1,000 persons)
Barboursville PD Cabell Co SO Offense Aggravated Assault All Other Larceny Arson Burglary/Breaking & Entering Counterfeiting/Forgery	Offense 2 559 2 88 25	Crime Rate (per 1,000 persons)
Barboursville PD Cabell Co SO Offense Aggravated Assault All Other Larceny Arson Burglary/Breaking & Entering Counterfeiting/Forgery Destruction/Damage/Vandalis	Offense 2 559 2 88 25 526	Crime Rate (per 1,000 persons) 0.05 12.66 0.05 1.99 0.57 11.92
Barboursville PD Cabell Co SO Offense Aggravated Assault All Other Larceny Arson Burglary/Breaking & Entering Counterfeiting/Forgery Destruction/Damage/Vandalis Drug/Narcotic Violations	1ndex Offer 328 Offense 2 559 2 88 25 526 1	Crime Rate (per 1,000 persons)
Barboursville PD Cabell Co SO Offense Aggravated Assault All Other Larceny Arson Burglary/Breaking & Entering Counterfeiting/Forgery Destruction/Damage/Vandalis Drug/Narcotic Violations Embezzlement	Index Offer 328 Offense 2 559 2 88 25 526 1 6	Crime Rate (per 1,000 persons)
Barboursville PD Cabell Co SO Offense Aggravated Assault All Other Larceny Arson Burglary/Breaking & Entering Counterfeiting/Forgery Destruction/Damage/Vandalis Drug/Narcotic Violations Embezzlement False Pretenses/Swindle/Conf	Index Offer 328 Offense 2 559 2 88 25 526 1 6 1	Crime Rate (per 1,000 persons) 0.05 12.66 0.05 1.99 0.57 11.92 0.02 0.14 0.02
Barboursville PD Cabell Co SO Offense Aggravated Assault All Other Larceny Arson Burglary/Breaking & Entering Counterfeiting/Forgery Destruction/Damage/Vandalis Drug/Narcotic Violations Embezzlement False Pretenses/Swindle/Conf Forcible Fondling Motor Vehicle Theft Murder and Nonnegligent Mar	Index Offer 328 Offense 2 559 2 88 25 526 1 6 1	Crime Rate (per 1,000 persons) 0.05 12.66 0.05 1.99 0.57 11.92 0.02 0.14 0.02 0.02
Barboursville PD Cabell Co SO Offense Aggravated Assault All Other Larceny Arson Burglary/Breaking & Entering Counterfeiting/Forgery Destruction/Damage/Vandalis Drug/Narcotic Violations Embezzlement False Pretenses/Swindle/Confercible Fondling Motor Vehicle Theft Murder and Nonnegligent Mar Purse-snatching	Index Offer 328 Offense 2 559 2 88 25 526 1 6 1 1 49	Crime Rate (per 1,000 persons) 0.05 12.66 0.05 1.99 0.57 11.92 0.02 0.14 0.02 0.02 1.11
Barboursville PD Cabell Co SO Offense Aggravated Assault All Other Larceny Arson Burglary/Breaking & Entering Counterfeiting/Forgery Destruction/Damage/Vandalis Drug/Narcotic Violations Embezzlement False Pretenses/Swindle/Conf Forcible Fondling Motor Vehicle Theft Murder and Nonnegligent Mar Purse-snatching Robbery	Index Offer 328 Offense 2 559 2 88 25 526 1 6 1 49 1	Crime Rate (per 1,000 persons)
Barboursville PD Cabell Co SO Offense Aggravated Assault All Other Larceny Arson Burglary/Breaking & Entering Counterfeiting/Forgery Destruction/Damage/Vandalis Drug/Narcotic Violations Embezzlement False Pretenses/Swindle/Confercible Fondling Motor Vehicle Theft Murder and Nonnegligent Mar Purse-snatching	Index Offer 328 Offense 2 559 2 88 25 526 1 6 1 1 49 1 2	Crime Rate (per 1,000 persons) 0.05 12.66 0.05 1.99 0.57 11.92 0.02 0.14 0.02 0.02 1.11 0.02 0.05

Theft From Building	3	0.	07	
Theft From Motor Vehicle	171	3.	87	
Theft of Motor Vehicle Parts/A	3	0.	07	
	Index Offe	nse Count	Crime Rate	Population
Cabell Co SO	93		21.07	44,146
DNR - 5 - Cabell				
Offense	Offense	Crime Rate	e (per 1,000 per	rsons)
Drug/Narcotic Violations	4	N/		
_	-			
DNR - 5 - Cabell	Index Offe 0	nse Count	Crime Rate	<u>Population</u>
	•			
FIRE MARSHAL - Cabe	· 			
Offense	Offense	_ Crime Rate	e (per 1,000 per	sons)
Arson	8	N	/ A	
	Index Offe	nse Count	Crime Rate	Population
FIRE MARSHAL - Cabell	0			
Huntington PD				
Offense	Offense	Crime Rate	e (per 1,000 per	sons)
Aggravated Assault	109	_	17	<u> </u>
All Other Larceny	1,294	25.	81	
Arson	22	0.	44	
Bribery	1	0.	02	
Burglary/Breaking & Entering	1,014	20.	22	
Counterfeiting/Forgery	191	3.	81	
Credit Card/Automatic Teller I	5	0.	10	
Destruction/Damage/Vandalis	1,207	24.	07	
Drug Equipment Violations	37	0.	74	
Drug/Narcotic Violations	319	6.	36	
Embezzlement	14	0.	28	
False Pretenses/Swindle/Conf	74	1.	48	
Forcible Fondling	18	0.	36	
Forcible Rape	38	0.	76	
Forcible Sodomy	1	0.	02	
Incest	1	0.	02	
Intimidation	33	0.	66	
Kidnaping/Abduction	9	0.	18	
Motor Vehicle Theft	305	6.	08	
Murder and Nonnegligent Mar	4	0.	08	
Negligent Manslaughter	1	0.	02	
Pocket-picking	1	0.	02	
Prostitution	45	0.	90	
Purse-snatching	8	0.	16	
Robbery	135	2.	69	
Sexual Assault With An Objec	5	0.	10	
Shoplifting	172	3.	43	

Simple Assault	859	17.13
Statutory Rape	4	0.08
Stolen Property Offenses	4	0.08
Theft From Building	12	0.24
Theft From Motor Vehicle	842	16.79
Theft of Motor Vehicle Parts/A	10	0.20
Weapon Law Violations	21	0.42

Index Offense CountCrime RatePopulationHuntington PD3,94478.6550,145

Huntington SP

Offense	Offense	Crime Rate (per 1,000 persons)
Aggravated Assault	9	N/A
All Other Larceny	91	N/A
Burglary/Breaking & Entering	69	N/A
Counterfeiting/Forgery	46	N/A
Credit Card/Automatic Teller I	6	N/A
Destruction/Damage/Vandalis	67	N/A
Drug Equipment Violations	1	N/A
Drug/Narcotic Violations	68	N/A
Embezzlement	7	N/A
False Pretenses/Swindle/Conf	43	N/A
Forcible Fondling	6	N/A
Impersonation	6	N/A
Incest	1	N/A
Intimidation	25	N/A
Kidnaping/Abduction	1	N/A
Motor Vehicle Theft	28	N/A
Purse-snatching	18	N/A
Robbery	1	N/A
Sexual Assault With An Objec	2	N/A
Shoplifting	134	N/A
Simple Assault	73	N/A
Stolen Property Offenses	8	N/A
Theft From Building	1	N/A
Theft From Motor Vehicle	37	N/A
Theft of Motor Vehicle Parts/A	107	N/A
Weapon Law Violations	6	N/A
Wire Fraud	1	N/A

Huntington SP

<u>Index Offense Count</u> <u>Crime Rate</u> <u>Population</u> 495

Marshall Univ Police

Offense	Offense	Crime Rate (per 1,000 persons)
Aggravated Assault	1	N/A
All Other Larceny	8	N/A
Arson	3	N/A

Burglary/Breaking & Entering	12	N/	Ά	
Counterfeiting/Forgery	2	N/	Ά	
Destruction/Damage/Vandalis	40	N/	Ά	
Drug/Narcotic Violations	45	N/	Ά	
False Pretenses/Swindle/Conf	3	N/	Ά	
Intimidation	12	N/	Ά	
Motor Vehicle Theft	2	N/	Ά	
Robbery	1	N/	Ά	
Shoplifting	2	N/	Ά	
Simple Assault	5	N/	Ά	
Stolen Property Offenses	5	N/	Ά	
Theft From Building	69	N/	Ά	
Theft From Coin Operated Ma	1	N/	Ά	
Theft From Motor Vehicle	16	N/		
Weapon Law Violations	1	N/		
		_		
Marshall Univ Police	Index Offer		Crime Rate	<u>Population</u>
Marshall Only Police	112	4		
Milton PD				
Offense	Offense	Crime Rate	(per 1,000 per	sons)
Aggravated Assault	9	3.9	96	
All Other Larceny	9	3.9	96	
Burglary/Breaking & Entering	7	3.0	08	
Counterfeiting/Forgery	6	2.0	64	
Destruction/Damage/Vandalis	8	3.	52	
Drug/Narcotic Violations	3	1.3	32	
Intimidation	2	0.8	88	
Motor Vehicle Theft	6	2.0	64	
Pocket-picking	1	0.4	44	
Simple Assault	11	4.8	84	
Statutory Rape	1	0.4	44	
Theft From Building	16	7.0	05	
Theft From Coin Operated Ma	7	3.0	08	
Theft From Motor Vehicle	17	7.4	49	
			0: 5:	5 14
Milton PD	Index Offer 72		<u>Crime Rate</u> 31.70	Population 2,271
	_		31.70	2,271
tf Huntington Drug & V	io Crime			
Offense	Offense	Crime Rate	(per 1,000 per	sons)
Drug/Narcotic Violations	23	N/	Ά	
	Index Offer	se Count	Crime Rate	<u>Population</u>
tf Huntington Drug & Vio Crime	index Onei	i se soulit	Stille Nate	1 Opulation
3	Ind	ex Offense	Crime Rate	Population
CABELL				Population 246
~ <i>'</i> · ~ ~ ~ ~ ~		5,881	58.96	99,746

Calhoun

Calhoun Co SO

Offense	Offense	Crime Rat	e (per 1,000 per	sons)
Aggravated Assault	1	0	.14	
Destruction/Damage/Vandalis	2	0	.29	
Calhoun Co SO	Index Offe	ense Count	Crime Rate	Population 6 933

FIRE MARSHAL - Calhoun

Offense	Offense	Crime Rate (per 1,000 persons)
Arson	1	N/A

FIRE MARSHAL - Calhoun

Index Offense Count Crime Rate

Population

Grantsville SP

Offense	Offense	Crime Rate (per 1,000 persons)
Aggravated Assault	3	
All Other Larceny	21	N/A
Arson	1	N/A
Burglary/Breaking & Entering	16	N/A
Counterfeiting/Forgery	2	N/A
Destruction/Damage/Vandalis	20	N/A
Drug/Narcotic Violations	15	N/A
False Pretenses/Swindle/Conf	1	N/A
Forcible Fondling	3	N/A
Forcible Rape	1	N/A
Motor Vehicle Theft	3	N/A
Murder and Nonnegligent Mar	1	N/A
Robbery	1	N/A
Shoplifting	1	N/A
Simple Assault	16	N/A
Theft From Building	3	N/A
Theft From Coin Operated Ma	2	N/A
Theft From Motor Vehicle	3	N/A
Theft of Motor Vehicle Parts/A	5	N/A

Clay

Clay Co SO

Offense	Offense	Crime Rate (per 1,000 persons)
Aggravated Assault	2	0.19
All Other Larceny	2	0.19
Burglary/Breaking & Entering	1	0.10

Day(
Destruction/Damage/Vandalis	3	0.2		
Shoplifting	1	0.		
Simple Assault	3	0.2	29	
Theft From Building	1	0.	10	
	Index Offe	nse Count	Crime Rate	<u>Population</u>
Clay Co SO	7		0.67	10,406
Clay SP				
Offense	Offense	Crime Rate	(per 1,000 per	sons)
Aggravated Assault	8	N/	Ά	
All Other Larceny	14	N/	Ά	
Arson	3	N/	Ά	
Burglary/Breaking & Entering	29	N/	Ά	
Counterfeiting/Forgery	6	N/	Ά	
Credit Card/Automatic Teller I	1	N/	Ά	
Destruction/Damage/Vandalis	21	N/	Ά	
Drug/Narcotic Violations	13	N/	Ά	
False Pretenses/Swindle/Conf	3	N/	Ά	
Forcible Fondling	3	N/	Ά	
Impersonation	1	N/	Ά	
Intimidation	1	N/	Ά	
Kidnaping/Abduction	1	N/	Ά	
Motor Vehicle Theft	17	N/	Ά	
Murder and Nonnegligent Mar	1	N/		
Robbery	1	N/		
Sexual Assault With An Objec	4	N/		
Simple Assault	19	N/		
Statutory Rape	2	N/		
Stolen Property Offenses	3	N/		
Theft From Building	1	N/		
Theft From Motor Vehicle	8	N/		
Theft of Motor Vehicle Parts/A	3	N/		
Weapon Law Violations	2	N/		
	_			5
Clay SP	Index Offe 82		Crime Rate	<u>Population</u>
FIRE MARSHAL - Clay				
Offense	Offense	Crime Rate	(per 1,000 per	sons)
Arson	3	N/		
				Danielatta
FIRE MARSHAL - Clay	Index Offe 0	nse Count	Crime Rate	<u>Population</u>
	Inc	lex Offense	Crime Rate	Population
Clay		89	8.55	10,406

Doddridge

West Union PD

Offense	Offense	Crime Rate (per 1,000 persons)
Aggravated Assault	2	2.48
All Other Larceny	3	3.72
Burglary/Breaking & Entering	9	11.17
Destruction/Damage/Vandalis	5	6.20
Drug/Narcotic Violations	1	1.24
False Pretenses/Swindle/Conf	1	1.24
Intimidation	1	1.24
Motor Vehicle Theft	1	1.24
Simple Assault	3	3.72
Theft From Coin Operated Ma	1	1.24
Weapon Law Violations	2	2.48

West Union PD 16 Crime Rate Population 19.85 806

West Union SP

Offense	Offense	_ Crime Rate (per 1,000 persons)
Aggravated Assault	7	N/A
All Other Larceny	13	N/A
Arson	1	N/A
Burglary/Breaking & Entering	11	N/A
Counterfeiting/Forgery	2	N/A
Destruction/Damage/Vandalis	30	N/A
Drug/Narcotic Violations	21	N/A
False Pretenses/Swindle/Conf	2	N/A
Forcible Fondling	3	N/A
Forcible Rape	3	N/A
Intimidation	5	N/A
Motor Vehicle Theft	4	N/A
Shoplifting	2	N/A
Simple Assault	19	N/A
Theft From Motor Vehicle	1	N/A
Weapon Law Violations	7	N/A

Fayette

Ansted PD

Offense	Offense	Crime Rate (per 1,000 persons)
All Other Larceny	1	0.64
Burglary/Breaking & Entering	1	0.64

Counterfeiting/Forgery	1	0	64	
Destruction/Damage/Vandalis	1		64	
Impersonation	1		64	
Intimidation	1		64	
Simple Assault	1		64	
•	-			
Ansted PD	Index Offe	nse Count	Crime Rate 1.28	Population
	2		1.20	1,562
DNR - 4 - Fayette				
Offense	Offense	Crime Rate	e (per 1,000 per	sons)
Stolen Property Offenses	2	N	/A	
	Index Offe	nse Count	Crime Rate	<u>Population</u>
DNR - 4 - Fayette	0	noo oount	<u> </u>	· opulation
Fayette Co SO				
Offense	Offense	Crime Rate	e (per 1,000 per	sons)
Aggravated Assault	34		09	<u> </u>
All Other Larceny	157		03	
Arson	6		19	
Burglary/Breaking & Entering	137		39	
Counterfeiting/Forgery	21		67	
Credit Card/Automatic Teller I	1		03	
Destruction/Damage/Vandalis	203		50	
Drug/Narcotic Violations	7		22	
False Pretenses/Swindle/Conf	13	0.	42	
Forcible Fondling	5	0.	16	
Forcible Rape	5	0.	16	
Intimidation	15	0.	48	
Kidnaping/Abduction	3	0.	10	
Motor Vehicle Theft	23	0.	74	
Murder and Nonnegligent Mar	2	0.	06	
Purse-snatching	1	0.	03	
Robbery	2	0.	06	
Shoplifting	2	0.	06	
Simple Assault	139	4.	45	
Stolen Property Offenses	6	0.	19	
Theft From Building	1	0.	03	
Theft From Coin Operated Ma	3	0.	10	
Theft From Motor Vehicle	17	0.	54	
Theft of Motor Vehicle Parts/A	2	0.	06	
Weapon Law Violations	6	0.	19	
	Index Offe	nse Count	Crime Rate	<u>Population</u>
Fayette Co SO	38		12.37	31,212
Fayetteville PD				
Offense	Offense	Crime Rate	e (per 1,000 per	sons)
All Other Larceny	30	11.		<u>-</u>

Destruction/Damage/Vandalis	7	2.	57	
Drug/Narcotic Violations	1	0.	37	
Intimidation	3	1.	10	
Simple Assault	4	1.	47	
Stolen Property Offenses	1	0.	37	
Theft From Building	6	2.	21	
Theft From Motor Vehicle	1	0.	37	
Theft of Motor Vehicle Parts/A	2	0.	74	
Fayetteville PD	Index Offer 39		Crime Rate 14.34	Population 2,719
FIRE MARSHAL - Faye	tto			
Offense	Offense	Crime Rate	e (per 1,000 per	reone)
Arson				30113)
711.0011	10	N.	/A	
FIRE MARSHAL - Fayette	Index Offer 0	nse Count	Crime Rate	<u>Population</u>
Gauley Bridge PD				
Offense	Offense	Crime Rate	e (per 1,000 per	sons)
Burglary/Breaking & Entering	1		37	
Destruction/Damage/Vandalis	7		62	
Intimidation	1	1.	37	
Simple Assault	1	1.	37	
Theft From Building	1	1.	37	
	Inday Offar	nco Count	Crime Rate	Population
Gauley Bridge PD	Index Offer 2	ise Count	2.75	728
Gauley Bridge SP				
Offense	Offense	Crime Rate	e (per 1,000 per	rsons)
Aggravated Assault	1	N	/A	
All Other Larceny	15	N	/A	
Arson	1	N	/A	
Burglary/Breaking & Entering	13	N.	/A	
Destruction/Damage/Vandalis	21	N.	/A	
Drug/Narcotic Violations	4	N.	/A	
False Pretenses/Swindle/Conf	1	N.	/A	
Forcible Fondling	1	N.	/A	
Intimidation	1	N	/A	
Motor Vehicle Theft	5	N.	/A	
Simple Assault	20	N.	/A	
Theft From Building	1	N	/A	
Theft From Motor Vehicle	12	N	/A	
Theft of Motor Vehicle Parts/A	2	N	/A	
Weapon Law Violations	2	N.	/A	
October Del Inc. OD	Index Offer	nse Count	Crime Rate	Population

Gauley Bridge SP

Montgomery	PD
------------	----

False Pretenses/Swindle/Conf

Montgomery PD			
Offense	Offense	Crime Rate (per 1,000 pers	sons)
Aggravated Assault	1	0.50	
All Other Larceny	21	10.44	
Arson	1	0.50	
Burglary/Breaking & Entering	9	4.47	
Destruction/Damage/Vandalis	37	18.39	
Intimidation	6	2.98	
Motor Vehicle Theft	3	1.49	
Shoplifting	6	2.98	
Simple Assault	10	4.97	
Theft From Building	5	2.49	
Theft From Coin Operated Ma	1	0.50	
Theft From Motor Vehicle	11	5.47	
Theft of Motor Vehicle Parts/A	2	0.99	
Weapon Law Violations	2	0.99	
Montgomery PD	Index Offe 59		Population 2,012
Mount Hope PD			
Offense	Offense	Crime Rate (per 1,000 pers	sons)
Aggravated Assault	2	1.39	<u> </u>
All Other Larceny	10	6.93	
Burglary/Breaking & Entering	4	2.77	
Counterfeiting/Forgery	1	0.69	
Destruction/Damage/Vandalis	15	10.39	
Drug/Narcotic Violations	18	12.47	
Forcible Rape	1	0.69	
Intimidation	10	6.93	
Motor Vehicle Theft	2	1.39	
Shoplifting	- 1	0.69	
Simple Assault	10	6.93	
Stolen Property Offenses	1	0.69	
Theft From Building	1	0.69	
Mount Hope PD	Index Offe 21		Population 1,444
Oak Hill SP			
Offense	Offense	Crime Rate (per 1,000 pers	sons)
Aggravated Assault	3	N/A	<u>-</u> _
All Other Larceny	28	N/A	
Burglary/Breaking & Entering	41	N/A	
Counterfeiting/Forgery	9	N/A	
Destruction/Damage/Vandalis	31	N/A	
Drug/Narcotic Violations	5	N/A	
Folio Protonogo/Swindle/Cont		1 1/1 1	

N/A

Forcible Fondling	2	N/A
Forcible Rape	2	N/A
Impersonation	1	N/A
Intimidation	4	N/A
Kidnaping/Abduction	1	N/A
Motor Vehicle Theft	12	N/A
Shoplifting	1	N/A
Simple Assault	37	N/A
Stolen Property Offenses	1	N/A
Theft From Building	5	N/A
Theft From Coin Operated Ma	1	N/A
Theft From Motor Vehicle	45	N/A
Weapon Law Violations	3	N/A
	Index Offense Count	<u>t C</u>
Oak Hill SP	138	

Crime Rate Population

Smithers PD

Offense	Offense	Crime Rate (per 1,000 persons)
Aggravated Assault	3	3.41
All Other Larceny	16	18.18
Burglary/Breaking & Entering	8	9.09
Destruction/Damage/Vandalis	15	17.05
Drug Equipment Violations	1	1.14
Intimidation	6	6.82
Motor Vehicle Theft	3	3.41
Purse-snatching	2	2.27
Shoplifting	5	5.68
Simple Assault	7	7.95
Theft From Building	2	2.27
Theft From Coin Operated Ma	1	1.14
Theft From Motor Vehicle	6	6.82
Theft of Motor Vehicle Parts/A	1	1.14

Crime Rate Population **Index Offense Count Smithers PD** 53.41 880

Turnpike - Fayette

Offense	Offense	Crime Rate (per 1,000 persons)
All Other Larceny	1	N/A
Destruction/Damage/Vandalis	1	N/A
Drug/Narcotic Violations	6	N/A
Shoplifting	1	N/A
Simple Assault	1	N/A
Stolen Property Offenses	1	N/A
Theft From Motor Vehicle	2	N/A

Index Offense Count **Crime Rate Population** Turnpike - Fayette

WVU Tech-Security

Offense	Offense	Crime Rate	e (per 1,000 per	rsons)
All Other Larceny	3			
Burglary/Breaking & Entering	1	N/	' A	
Destruction/Damage/Vandalis	2	N/	' A	
Drug/Narcotic Violations	5	N/	' A	
False Pretenses/Swindle/Conf	1	N/	' A	
Intimidation	1	N/	' A	
Simple Assault	1	N/	' A	
Theft From Building	2	N/	' A	
Theft From Motor Vehicle	2	N/	Ά	
	Index Offe	ense Count	Crime Rate	Population
WVU Tech-Security	8	3		
F	<u>In</u>	dex Offense	Crime Rate	Population
Fayette		755	18.62	40,557

Gilmer

Offense	Offense	Crime Rate	e (per 1,000 per	rsons)
Weapon Law Violations	1	N	/A	
DNR - 6 - Gilmer	Index Offe	ense Count	Crime Rate	<u>Population</u>

FIRE MARSHAL - Gilmer

Offense

Arson	2	N/A	
	Index Offense Count	Crime Rate	Population
FIRE MARSHAL - Gilmer	0		

Offense Crime Rate (per 1,000 persons)

Gilmer Co SO

Offense	Offense	Crime Rate (per 1,000 persons)
Aggravated Assault	4	0.73
All Other Larceny	18	3.26
Arson	3	0.54
Burglary/Breaking & Entering	27	4.90
Counterfeiting/Forgery	3	0.54
Destruction/Damage/Vandalis	29	5.26
Drug/Narcotic Violations	1	0.18
False Pretenses/Swindle/Conf	2	0.36
Intimidation	5	0.91
Kidnaping/Abduction	1	0.18
Motor Vehicle Theft	7	1.27
Pocket-picking	1	0.18
Simple Assault	21	3.81
Stolen Property Offenses	2	0.36

Theft From Building	3	0	54	
Theft From Coin Operated Ma	1		18	
Theft From Motor Vehicle	13	2.3		
Theft of Motor Vehicle Parts/A	2	0.:		
	2	U.	30	
Cilmar Ca SO	Index Offer		Crime Rate	Population 5 5 5 4 4
Gilmer Co SO	76		13.78	5,514
Glenville PD				
Offense	Offense	Crime Rate	(per 1,000 per	sons)
Aggravated Assault	2	1.3	33	
All Other Larceny	13	8.	64	
Arson	1	0.0	66	
Burglary/Breaking & Entering	3	1.9	99	
Counterfeiting/Forgery	1	0.0	66	
Credit Card/Automatic Teller I	1	0.0	66	
Destruction/Damage/Vandalis	6	3.9	99	
Intimidation	2	1.3	33	
Motor Vehicle Theft	1	0.0	66	
Pocket-picking	1	0.0	66	
Shoplifting	1	0.0	66	
Simple Assault	7	4.0	65	
Theft From Building	4	2.0	66	
Theft From Motor Vehicle	4	2.0	66	
Theft of Motor Vehicle Parts/A	1	0.0	66	
Glenville PD	Index Offer 30		Crime Rate 19.93	Population 1,505
Glenville SP				
Offense	Offense	Crime Rate	e (per 1,000 per	sons)
Aggravated Assault	3	N/		
All Other Larceny	2	N/		
Arson	_ 1	N/		
Burglary/Breaking & Entering	11	N/		
Destruction/Damage/Vandalis	7	N/		
Drug/Narcotic Violations	2	N/		
False Pretenses/Swindle/Conf	1	N/		
Forcible Fondling	1	N/		
Intimidation	1	N/		
Motor Vehicle Theft	2	N/		
Simple Assault	11	N/		
Theft From Building	1	N/		
Thaft From Motor Vahiola		. •/		

Glenville SP Index Offense Count Crime Rate Population 25

2

Glenville State College

Theft From Motor Vehicle

Theft of Motor Vehicle Parts/A

N/A

N/A

Offense	Offense	Crime Rate	(per 1,000 per	sons)	
Drug/Narcotic Violations	6	N/	Ά		
Simple Assault	1	N/	Ά		
Glenville State College	Index Offer 0	nse Count ex Offense	Crime Rate	Population Population	
Gilmer	<u>inu</u>	131	Crime Rate	Population 7 040	
		131	18.66	7,019	
Grant					
DNR - 2 - Grant					
Offense	Offense	Crime Rate	(per 1,000 per	sons)	
Drug/Narcotic Violations	1	N/	Ά		
DNR - 2 - Grant	Index Offer 0	nse Count	Crime Rate	<u>Population</u>	
FIRE MARSHAL - GRA	NT				
Offense	Offense	Crime Rate	(per 1,000 per	sons)	
Arson	2	N/	Ά		
FIRE MARSHAL - GRANT	Index Offer 0	nse Count	Crime Rate	<u>Population</u>	
Grant Co SO					
Offense	Offense	Crime Rate	(per 1,000 per	sons)	
Aggravated Assault	1	0.			
All Other Larceny	2	0.3			
Arson	1	0.			
Burglary/Breaking & Entering	20	2.	34		
Destruction/Damage/Vandalis	22	2.	57		
False Pretenses/Swindle/Conf	2	0.:	23		
Forcible Fondling	1	0.	12		
Forcible Rape	1	0.	12		
Forcible Sodomy	2	0.:	23		
Intimidation	1	0.	12		
Motor Vehicle Theft	1	0.	12		
Robbery	1	0.	12		
Sexual Assault With An Objec	2	0.2	23		
Shoplifting	1	0.	12		
Simple Assault	20	2.3			
Theft From Building	1	0.			
Theft From Motor Vehicle	29	3.			
Weapon Law Violations	3	0.3	35		
Grant Co SO	Index Offer 57		Crime Rate 6.67	Population 8,546	
Petersburg SP					
Offense	Offense	Crimo Bata	(nor 1 000	cons)	
Olielize	Offense	Crime Rate	(per 1,000 per	30113 <u>)</u>	

Aggravated Assault	3	N/A
All Other Larceny	18	N/A
Arson	1	N/A
Burglary/Breaking & Entering	8	N/A
Counterfeiting/Forgery	1	N/A
Credit Card/Automatic Teller I	1	N/A
Destruction/Damage/Vandalis	12	N/A
Drug/Narcotic Violations	2	N/A
Embezzlement	1	N/A
False Pretenses/Swindle/Conf	3	N/A
Forcible Fondling	3	N/A
Impersonation	1	N/A
Incest	1	N/A
Motor Vehicle Theft	3	N/A
Sexual Assault With An Objec	1	N/A
Simple Assault	12	N/A
Theft From Motor Vehicle	8	N/A
Theft of Motor Vehicle Parts/A	4	N/A
Weapon Law Violations	3	N/A

Petersburg SP

Index Offense Count
44

Index Offense Crime Rate Population

Population

Grant 101 11.82 8,546

Greenbrier

DNR - 4 - Greenbrier

Offense	Offense	Crime Rate (per 1,000 persons)
Arson	1	N/A
Burglary/Breaking & Entering	2	N/A
Drug/Narcotic Violations	2	N/A
Stolen Property Offenses	1	N/A

DNR - 4 - Greenbrier 2 Crime Rate Population

FIRE MARSHAL - Greenbrier

OffenseOffenseCrime Rate (per 1,000 persons)Arson5N/A

FIRE MARSHAL - Greenbrier 0 Crime Rate Population

Greenbrier Co SO

Offense	Offense	Crime Rate (per 1,000 persons)
Aggravated Assault	<u></u>	1.01
All Other Larceny	3	0.12
Arson	2	0.08

Burglary/Breaking & Entering	12	0.49
Counterfeiting/Forgery	2	0.08
Destruction/Damage/Vandalis	26	1.05
Drug Equipment Violations	1	0.04
Drug/Narcotic Violations	6	0.24
Forcible Sodomy	2	0.08
Impersonation	1	0.04
Intimidation	3	0.12
Kidnaping/Abduction	3	0.12
Motor Vehicle Theft	3	0.12
Murder and Nonnegligent Mar	1	0.04
Sexual Assault With An Objec	1	0.04
Shoplifting	2	0.08
Simple Assault	30	1.22
Theft From Building	22	0.89
Theft From Coin Operated Ma	1	0.04
Theft From Motor Vehicle	16	0.65
Weapon Law Violations	8	0.32
Wire Fraud	1	0.04

Index Offense CountCrime RatePopulationGreenbrier Co SO853.4524,670

Lewisburg PD

Offense	Offense	Crime Rate (per 1,000 persons)
Aggravated Assault	6	1.67
All Other Larceny	9	2.51
Burglary/Breaking & Entering	1	0.28
Counterfeiting/Forgery	3	0.84
Destruction/Damage/Vandalis	8	2.23
Drug/Narcotic Violations	24	6.69
False Pretenses/Swindle/Conf	2	0.56
Forcible Sodomy	1	0.28
Motor Vehicle Theft	6	1.67
Shoplifting	39	10.88
Simple Assault	28	7.81
Stolen Property Offenses	1	0.28
Theft From Building	13	3.63
Theft From Motor Vehicle	8	2.23
Theft of Motor Vehicle Parts/A	1	0.28
Weapon Law Violations	1	0.28

Lewisburg PDIndex Offense Count
83Crime Rate
23.15Population
3,586

Lewisburg SP

Offense	Offense	Crime Rate (per 1,000 persons)
Aggravated Assault	13	N/A
All Other Larceny	35	N/A

Arson	1	N/	Ά	
Burglary/Breaking & Entering	16	N/	Ά	
Counterfeiting/Forgery	9	N/	Ά	
Destruction/Damage/Vandalis	31	N/	Ά	
Drug/Narcotic Violations	7	N/	Ά	
Embezzlement	1	N/	Ά	
False Pretenses/Swindle/Conf	6	N/	Ά	
Forcible Fondling	4	N/	Ά	
Forcible Sodomy	2	N/	Ά	
Impersonation	2	N/	Ά	
Intimidation	9	N/	Ά	
Motor Vehicle Theft	5	N/	Ά	
Murder and Nonnegligent Mar	1	N/	Ά	
Purse-snatching	8	N/	Ά	
Robbery	1	N/	Ά	
Sexual Assault With An Objec	2	N/	Ά	
Shoplifting	2	N/	Ά	
Simple Assault	27	N/	Ά	
Statutory Rape	5	N/	Ά	
Stolen Property Offenses	2	N/	Ά	
Theft From Building	11	N/	Ά	
Theft From Coin Operated Ma	1	N/	Ά	
Theft From Motor Vehicle	4	N/	Ά	
Theft of Motor Vehicle Parts/A	21	N/	Ά	
Weapon Law Violations	1	N/	Ά	
	Index Offe	nse Count	Crime Rate	<u>Population</u>
Lewisburg SP	11		<u>Ormio reaco</u>	<u>r opalation</u>
Rainelle PD				
Offense	Offense	Orima Bata		
			(nor 1 000 nor	concl
			(per 1,000 per	sons)
Drug/Narcotic Violations	4	2.0		sons)
Drug/Narcotic Violations	4		62 Crime Rate	Population
	4	2.0	62	<u> </u>
Drug/Narcotic Violations	4 Index Offe	2.0	62 Crime Rate	Population
Drug/Narcotic Violations Rainelle PD	4 Index Offe	2.0 nse Count	62 Crime Rate	Population 1,524
Drug/Narcotic Violations Rainelle PD Rainelle SP	4 Index Offe 0	2.0 nse Count	62 <u>Crime Rate</u> 0.00 e (per 1,000 per	Population 1,524
Drug/Narcotic Violations Rainelle PD Rainelle SP Offense	4 Index Offe 0 Offense	2.0 nse Count Crime Rate	62 <u>Crime Rate</u> 0.00 (per 1,000 per	Population 1,524
Drug/Narcotic Violations Rainelle PD Rainelle SP Offense Aggravated Assault	4 Index Offe 0 Offense 5	2.0 nse Count Crime Rate	62 Crime Rate 0.00 (per 1,000 per	Population 1,524
Drug/Narcotic Violations Rainelle PD Rainelle SP Offense Aggravated Assault All Other Larceny	4 Index Offe 0 Offense 5 24	2.0 nse Count Crime Rate N/	62 <u>Crime Rate</u> 0.00 (per 1,000 per A A	Population 1,524
Drug/Narcotic Violations Rainelle PD Rainelle SP Offense Aggravated Assault All Other Larceny Burglary/Breaking & Entering	4 Index Offe 0 Offense 5 24 12	2.0 nse Count Crime Rate N/ N/	Crime Rate 0.00 (per 1,000 per A A A	Population 1,524
Drug/Narcotic Violations Rainelle PD Rainelle SP Offense Aggravated Assault All Other Larceny Burglary/Breaking & Entering Destruction/Damage/Vandalis	4 Index Offe 0 Offense 5 24 12 31	2.0 nse Count Crime Rate N/ N/ N/	62 Crime Rate 0.00 (per 1,000 per A A A A	Population 1,524
Drug/Narcotic Violations Rainelle PD Rainelle SP Offense Aggravated Assault All Other Larceny Burglary/Breaking & Entering Destruction/Damage/Vandalis False Pretenses/Swindle/Conf	4 Index Offe 0 Offense 5 24 12 31 2	2.0 nse Count Crime Rate N/ N/ N/ N/	Crime Rate 0.00 (per 1,000 per A A A A A	Population 1,524
Drug/Narcotic Violations Rainelle PD Rainelle SP Offense Aggravated Assault All Other Larceny Burglary/Breaking & Entering Destruction/Damage/Vandalis False Pretenses/Swindle/Conf Intimidation Motor Vehicle Theft Pocket-picking	4 Index Offe 0 Offense 5 24 12 31 2 1	2.0 nse Count Crime Rate N/ N/ N/ N/ N/ N/	Crime Rate 0.00 (per 1,000 per A A A A A A	Population 1,524
Drug/Narcotic Violations Rainelle PD Rainelle SP Offense Aggravated Assault All Other Larceny Burglary/Breaking & Entering Destruction/Damage/Vandalis False Pretenses/Swindle/Conf Intimidation Motor Vehicle Theft Pocket-picking Simple Assault	4 Index Offe 0 Offense 5 24 12 31 2 1 4	2.0 nse Count Crime Rate N/ N/ N/ N/ N/ N/ N/	Crime Rate 0.00 (per 1,000 per A A A A A A A	Population 1,524
Drug/Narcotic Violations Rainelle PD Rainelle SP Offense Aggravated Assault All Other Larceny Burglary/Breaking & Entering Destruction/Damage/Vandalis False Pretenses/Swindle/Conf Intimidation Motor Vehicle Theft Pocket-picking	4 Index Offe 0 Offense 5 24 12 31 2 1 4 1	2.0 nse Count Crime Rate N/ N/ N/ N/ N/ N/ N/ N/ N/	Crime Rate 0.00 (per 1,000 per A A A A A A A A A A	Population 1,524

Rainelle SP Ronceverte PD Offense Aggravated Assault Arson Burglary/Breaking & Entering Credit Card/Automatic Teller I Destruction/Damage/Vandalis Drug/Narcotic Violations False Pretenses/Swindle/Conf Motor Vehicle Theft Simple Assault Theft From Building Theft From Motor Vehicle Weapon Law Violations Ronceverte PD	1 1 6 12 5 1	Crime Rate 3.3 1.3 0.0 14.3 0.0 0.1 3.3 7.3 3.3	65 65 65 90 80	Population
Aggravated Assault Arson Burglary/Breaking & Entering Credit Card/Automatic Teller I Destruction/Damage/Vandalis Drug/Narcotic Violations False Pretenses/Swindle/Conf Motor Vehicle Theft Simple Assault Theft From Building Theft From Motor Vehicle Weapon Law Violations Ronceverte PD	6 2 6 1 22 1 1 1 6 12 5	3.4 1.3 3.4 0.4 14.4 0.4 0.4 3.4 7.4 3.5	90 30 90 65 30 65 65 65 90	sons)
Aggravated Assault Arson Burglary/Breaking & Entering Credit Card/Automatic Teller I Destruction/Damage/Vandalis Drug/Narcotic Violations False Pretenses/Swindle/Conf Motor Vehicle Theft Simple Assault Theft From Building Theft From Motor Vehicle Weapon Law Violations Ronceverte PD	6 2 6 1 22 1 1 1 6 12 5	3.4 1.3 3.4 0.4 14.4 0.4 0.4 3.4 7.4 3.5	90 30 90 65 30 65 65 65 90	sons)
Arson Burglary/Breaking & Entering Credit Card/Automatic Teller I Destruction/Damage/Vandalis Drug/Narcotic Violations False Pretenses/Swindle/Conf Motor Vehicle Theft Simple Assault Theft From Building Theft From Motor Vehicle Weapon Law Violations Ronceverte PD	2 6 1 22 1 1 1 6 12 5	3.4 1.3 3.4 0.4 14.4 0.4 0.4 3.4 7.4 3.5	90 30 90 65 30 65 65 65 90	<u>,</u>
Burglary/Breaking & Entering Credit Card/Automatic Teller I Destruction/Damage/Vandalis Drug/Narcotic Violations False Pretenses/Swindle/Conf Motor Vehicle Theft Simple Assault Theft From Building Theft From Motor Vehicle Weapon Law Violations Ronceverte PD	2 6 1 22 1 1 1 6 12 5	1.: 3.: 0.: 14.: 0.: 0.: 3.: 7.:	30 90 65 30 65 65 65 90	
Credit Card/Automatic Teller I Destruction/Damage/Vandalis Drug/Narcotic Violations False Pretenses/Swindle/Conf Motor Vehicle Theft Simple Assault Theft From Building Theft From Motor Vehicle Weapon Law Violations Ronceverte PD	6 1 22 1 1 1 6 12 5	3.4 0.4 14.4 0.4 0.4 3.4 7.4 3.4	90 65 30 65 65 65 90	
Destruction/Damage/Vandalis Drug/Narcotic Violations False Pretenses/Swindle/Conf Motor Vehicle Theft Simple Assault Theft From Building Theft From Motor Vehicle Weapon Law Violations Ronceverte PD	22 1 1 1 6 12 5	0.4 14.3 0.4 0.4 3.5 7.3 3.3	65 30 65 65 65 90	
Drug/Narcotic Violations False Pretenses/Swindle/Conf Motor Vehicle Theft Simple Assault Theft From Building Theft From Motor Vehicle Weapon Law Violations Ronceverte PD	1 1 6 12 5	14.: 0.: 0.: 3.: 7.: 3.:	30 65 65 65 90 80	
False Pretenses/Swindle/Conf Motor Vehicle Theft Simple Assault Theft From Building Theft From Motor Vehicle Weapon Law Violations	1 1 6 12 5	0.4 0.4 3.5 7.4 3.5	65 65 65 90 80	
Motor Vehicle Theft Simple Assault Theft From Building Theft From Motor Vehicle Weapon Law Violations Ronceverte PD	1 1 6 12 5 1	0.: 0.: 3.: 7.: 3.:	65 65 90 80	
Simple Assault Theft From Building Theft From Motor Vehicle Weapon Law Violations Ronceverte PD	1 6 12 5	0.: 3.: 7.: 3.:	65 90 80	
Theft From Building Theft From Motor Vehicle Weapon Law Violations Ronceverte PD	6 12 5 1	3.5 7.5 3.5	90 80	
Theft From Motor Vehicle Weapon Law Violations Ronceverte PD	12 5 1	7.5 3.:	80	
Weapon Law Violations Ronceverte PD	5 1	3.2		
Ronceverte PD	1		2 5	
		U.	65	
	Index Offen 30	se Count	Crime Rate 19.51	Population 1,538
tf Greenbrier Co Drug	Offense	Crima Data	· / 1 000	
Offense Drug/Narcotic Violations	Offense		e (per 1,000 per	sons)
brug/ivarcotic violations	26	N/	A	
f Greenbrier Co Drug	Index Offen 0	se Count	Crime Rate	<u>Population</u>
White Sulfur Springs PD)			
Offense	Offense	Crime Rate	e (per 1,000 per	sons)
Aggravated Assault	2		84	<u>-</u> _
Destruction/Damage/Vandalis	3		26	
Intimidation	2		84	
Motor Vehicle Theft	- 1		42	
Robbery	1 0.42			
Simple Assault	12 5.06			
Theft From Motor Vehicle	1 0.42			
White Sulfur Springs PD	Index Offen	se Count	Crime Rate 2.11	Population 2,372
Greenbrier	<u>Ind</u>	ex Offense 379	Crime Rate 11.25	Population 33,690

Hampshire

Capon Bridge PD		
Offense	Offense	Crime Rate (per 1,000 persons)
All Other Larceny	1	4.88

Destruction/Damage/Vandalis	1	4.8	RΩ	
Drug/Narcotic Violations	1	4.8		
Intimidation	1	4.8		
Simple Assault	1	4.8		
Theft of Motor Vehicle Parts/A	1	4.8		
	-			
Capon Bridge PD	Index Offe 2	nse Count	Crime Rate 9.76	Population 205
DNR - 2 - Hampshire Offense	Offense	Crime Rate	(per 1,000 per	sons)
False Pretenses/Swindle/Conf	1	N/		30113)
Weapon Law Violations	2	N/		
	2	IN/	A	
	Index Offe	nse Count	Crime Rate	Population
DNR - 2 - Hampshire	0			
FIRE MARSHAL - Ham	pshire			
Offense	Offense	Crime Rate	(per 1,000 per	sons)
Arson	8	N/	Ά	
	Index Offe	nse Count	Crime Rate	Population
FIRE MARSHAL - Hampshire	0			
Hampshire Co SO				
Offense	Offense	Crime Rate	(per 1,000 per	sons)
Aggravated Assault	19	1.0		
All Other Larceny	23	1.3		
Arson	2	0.	- 11	
Burglary/Breaking & Entering	52	2.		
Counterfeiting/Forgery	8	0.4	42	
Credit Card/Automatic Teller I	1	0.0	05	
Destruction/Damage/Vandalis	52	2.		
Drug/Narcotic Violations	44	2.3	32	
Embezzlement	1	0.0	05	
False Pretenses/Swindle/Conf	5	0.2	26	
Forcible Fondling	1	0.0	05	
Incest	1	0.0	05	
Intimidation	5	0.2	26	
Motor Vehicle Theft	5	0.2	26	
Shoplifting	1	0.0	05	
Simple Assault	41	2.	16	
Statutory Rape	1	0.0	05	
Stolen Property Offenses	3	0.	16	
Theft From Building	16	0.0	84	
Theft From Motor Vehicle	8	0.4	42	
Weapon Law Violations	4	0.2	21	
Hampshire Co SO	Index Offe 12		Crime Rate 6.54	Population 18,949

Romney PD

Offense	Crime Rate (per 1,000 persons)
4	2.02
6	3.03
5	2.53
2	1.01
5	2.53
3	1.52
2	1.01
4	2.02
5	2.53
1	0.51
9	4.55
1	0.51
	4 6 5 2 5 3 2 4 5 1

Romney PD <u>Index Offense Count</u> <u>Crime Rate</u> <u>Population</u> 15.15 1,980

Romney SP

Offense	Offense	Crime Rate (per 1,000 persons)
Aggravated Assault	17	N/A
All Other Larceny	52	N/A
Arson	3	N/A
Burglary/Breaking & Entering	85	N/A
Counterfeiting/Forgery	6	N/A
Destruction/Damage/Vandalis	114	N/A
Drug/Narcotic Violations	16	N/A
False Pretenses/Swindle/Conf	12	N/A
Forcible Fondling	5	N/A
Forcible Rape	1	N/A
Impersonation	3	N/A
Intimidation	15	N/A
Kidnaping/Abduction	1	N/A
Motor Vehicle Theft	17	N/A
Murder and Nonnegligent Mar	2	N/A
Robbery	1	N/A
Sexual Assault With An Objec	2	N/A
Shoplifting	2	N/A
Simple Assault	128	N/A
Stolen Property Offenses	1	N/A
Theft From Motor Vehicle	10	N/A
Theft of Motor Vehicle Parts/A	24	N/A
Weapon Law Violations	4	N/A

Romney SP <u>Index Offense Count Crime Rate Population</u>

Hampshire

Index Offense	Crime Rate	Population
367	17.37	21,134

Hancock

Chester	PD
---------	----

Offense	Offense	Crime Rate (per 1,000 persons)
All Other Larceny	7	2.79
Burglary/Breaking & Entering	6	2.39
Counterfeiting/Forgery	4	1.59
Destruction/Damage/Vandalis	14	5.57
Motor Vehicle Theft	4	1.59
Robbery	1	0.40
Shoplifting	3	1.19
Simple Assault	9	3.58
Theft From Motor Vehicle	6	2.39
Theft of Motor Vehicle Parts/A	1	0.40

Index Offense CountCrime RatePopulationChester PD2811.152,512

DNR - 1 - Hancock

Offense Offense Crime Rate (per 1,000 persons)
Stolen Property Offenses 1 N/A

DNR - 1 - Hancock 0 Crime Rate Population

FIRE MARSHAL - Hancock

OffenseOffenseCrime Rate (per 1,000 persons)Arson7N/A

Index Offense Count Crime Rate Population

FIRE MARSHAL - Hancock

0

Hancock Co SO

Offense	Offense	Crime Rate (per 1,000 persons)
Aggravated Assault	12	0.97
All Other Larceny	17	1.37
Burglary/Breaking & Entering	32	2.58
Destruction/Damage/Vandalis	36	2.90
Drug/Narcotic Violations	11	0.89
False Pretenses/Swindle/Conf	1	0.08
Impersonation	1	0.08
Intimidation	3	0.24
Motor Vehicle Theft	16	1.29
Purse-snatching	1	0.08
Robbery	2	0.16
Shoplifting	2	0.16
Simple Assault	74	5.96

Stolen Property Offenses	1	0.0	08	
Theft From Building	9	0.	73	
Theft From Motor Vehicle	10	0.8	81	
Theft of Motor Vehicle Parts/A	1	0.0	08	
Weapon Law Violations	3	0.2	24	
		•	Out D. 1	Daniel d'au
Hancock Co SO	Index Offe 10		Crime Rate 8.22	Population 12,413
New Cumberland PD				
Offense	Offense	Crime Rate	(per 1,000 per	sons)
Aggravated Assault	1	0.9		
All Other Larceny	3	2.8		
Arson	1	0.9		
Burglary/Breaking & Entering	8	7.4		
Destruction/Damage/Vandalis	8	7.4		
Drug/Narcotic Violations	8	7.4		
Robbery	1	0.9		
Simple Assault	9	8.3		
Theft From Motor Vehicle	2	1.8		
Weapon Law Violations	_ 1	0.9		
New Cumberland PD	Index Offe		Crime Rate	Population
New Cullibelialiu FD	15		13.98	1,073
	15	•	13.98	1,073
New Cumberland SP				·
New Cumberland SP Offense	Offense	Crime Rate	(per 1,000 per	·
New Cumberland SP Offense Aggravated Assault	Offense 2	Crime Rate	(per 1,000 per A	·
New Cumberland SP Offense Aggravated Assault All Other Larceny	Offense 2 1	Crime Rate	(per 1,000 per A A	·
New Cumberland SP Offense Aggravated Assault All Other Larceny Burglary/Breaking & Entering	Offense 2 1 3	Crime Rate N/ N/	(per 1,000 per A A A	·
New Cumberland SP Offense Aggravated Assault All Other Larceny	Offense 2 1 3 2	Crime Rate N/ N/ N/ N/	(per 1,000 per A A A A	·
New Cumberland SP Offense Aggravated Assault All Other Larceny Burglary/Breaking & Entering Destruction/Damage/Vandalis False Pretenses/Swindle/Conf	Offense 2 1 3 2 3	Crime Rate N/ N/ N/ N/ N/	e (per 1,000 per A A A A A	·
New Cumberland SP Offense Aggravated Assault All Other Larceny Burglary/Breaking & Entering Destruction/Damage/Vandalis	Offense 2 1 3 2 3 2	Crime Rate N/ N/ N/ N/ N/ N/	e (per 1,000 per A A A A A A	·
New Cumberland SP Offense Aggravated Assault All Other Larceny Burglary/Breaking & Entering Destruction/Damage/Vandalis False Pretenses/Swindle/Conf	Offense 2 1 3 2 3 2 1	Crime Rate N/ N/ N/ N/ N/ N/ N/	e (per 1,000 per A A A A A A	·
New Cumberland SP Offense Aggravated Assault All Other Larceny Burglary/Breaking & Entering Destruction/Damage/Vandalis False Pretenses/Swindle/Conf Forcible Fondling Intimidation Motor Vehicle Theft	Offense 2 1 3 2 3 2 1 2 1	Crime Rate N/	e (per 1,000 per A A A A A A A A	·
New Cumberland SP Offense Aggravated Assault All Other Larceny Burglary/Breaking & Entering Destruction/Damage/Vandalis False Pretenses/Swindle/Conf Forcible Fondling Intimidation Motor Vehicle Theft Simple Assault	Offense 2 1 3 2 3 2 1 2 1 2 3	Crime Rate N/	e (per 1,000 per A A A A A A A	·
New Cumberland SP Offense Aggravated Assault All Other Larceny Burglary/Breaking & Entering Destruction/Damage/Vandalis False Pretenses/Swindle/Conf Forcible Fondling Intimidation Motor Vehicle Theft	Offense 2 1 3 2 3 2 1 2 3 1	Crime Rate N/	e (per 1,000 per A A A A A A A A A A	·
New Cumberland SP Offense Aggravated Assault All Other Larceny Burglary/Breaking & Entering Destruction/Damage/Vandalis False Pretenses/Swindle/Conf Forcible Fondling Intimidation Motor Vehicle Theft Simple Assault Theft From Building	Offense 2 1 3 2 3 2 1 2 3 1 1	Crime Rate N/	e (per 1,000 per A A A A A A A A A	·
New Cumberland SP Offense Aggravated Assault All Other Larceny Burglary/Breaking & Entering Destruction/Damage/Vandalis False Pretenses/Swindle/Conf Forcible Fondling Intimidation Motor Vehicle Theft Simple Assault Theft From Building Theft From Motor Vehicle	Offense 2 1 3 2 3 2 1 2 3 1 1 1	Crime Rate N/	e (per 1,000 per A A A A A A A A	sons)
New Cumberland SP Offense Aggravated Assault All Other Larceny Burglary/Breaking & Entering Destruction/Damage/Vandalis False Pretenses/Swindle/Conf Forcible Fondling Intimidation Motor Vehicle Theft Simple Assault Theft From Building Theft From Motor Vehicle	Offense 2 1 3 2 3 2 1 2 3 1 1	Crime Rate N/	e (per 1,000 per A A A A A A A A A	·
New Cumberland SP Offense Aggravated Assault All Other Larceny Burglary/Breaking & Entering Destruction/Damage/Vandalis False Pretenses/Swindle/Conf Forcible Fondling Intimidation Motor Vehicle Theft Simple Assault Theft From Building Theft From Motor Vehicle Theft of Motor Vehicle Parts/A New Cumberland SP	Offense 2 1 3 2 3 2 1 2 3 1 1 1 Index Offe	Crime Rate N/	e (per 1,000 per A A A A A A A A	sons)
New Cumberland SP Offense Aggravated Assault All Other Larceny Burglary/Breaking & Entering Destruction/Damage/Vandalis False Pretenses/Swindle/Conf Forcible Fondling Intimidation Motor Vehicle Theft Simple Assault Theft From Building Theft From Motor Vehicle Theft of Motor Vehicle Parts/A New Cumberland SP tf Hancock-Brooke Dr	Offense 2 1 3 2 3 2 1 2 3 1 1 1 Index Offe 11	Crime Rate N/ N/ N/ N/ N/ N/ N/ N	e (per 1,000 per A A A A A A A A A Crime Rate	sons)
New Cumberland SP Offense Aggravated Assault All Other Larceny Burglary/Breaking & Entering Destruction/Damage/Vandalis False Pretenses/Swindle/Conf Forcible Fondling Intimidation Motor Vehicle Theft Simple Assault Theft From Building Theft From Motor Vehicle Theft of Motor Vehicle Parts/A New Cumberland SP tf Hancock-Brooke Dr Offense	Offense 2 1 3 2 3 2 1 2 3 1 1 1 Index Offe 11 UG Offense	Crime Rate N/	e (per 1,000 per A A A A A A A A A Crime Rate	sons)
New Cumberland SP Offense Aggravated Assault All Other Larceny Burglary/Breaking & Entering Destruction/Damage/Vandalis False Pretenses/Swindle/Conf Forcible Fondling Intimidation Motor Vehicle Theft Simple Assault Theft From Building Theft From Motor Vehicle Theft of Motor Vehicle Parts/A New Cumberland SP tf Hancock-Brooke Dr	Offense 2 1 3 2 3 2 1 2 3 1 1 1 Index Offe 11	Crime Rate N/ N/ N/ N/ N/ N/ N/ N	e (per 1,000 per A A A A A A A A A Crime Rate	sons)
New Cumberland SP Offense Aggravated Assault All Other Larceny Burglary/Breaking & Entering Destruction/Damage/Vandalis False Pretenses/Swindle/Conf Forcible Fondling Intimidation Motor Vehicle Theft Simple Assault Theft From Building Theft From Motor Vehicle Theft of Motor Vehicle Parts/A New Cumberland SP tf Hancock-Brooke Dr Offense	Offense 2 1 3 2 3 2 1 2 3 1 1 1 Index Offe 11 UG Offense	Crime Rate N/	e (per 1,000 per A A A A A A A A A Crime Rate	sons)

Weirton PD

Offense	Offense	Crime Rate	e (per 1,000 per	sons)
Aggravated Assault	17	0.8	84	
All Other Larceny	133	6.0	61	
Arson	1	0.0	05	
Burglary/Breaking & Entering	68	3.3	38	
Counterfeiting/Forgery	28	1.3	39	
Credit Card/Automatic Teller I	4	0.2	20	
Destruction/Damage/Vandalis	182	9.0	05	
Drug/Narcotic Violations	2	0.	10	
Embezzlement	1	0.0	05	
False Pretenses/Swindle/Conf	41	2.0	04	
Forcible Fondling	4	0.2	20	
Forcible Rape	5	0.2	25	
Forcible Sodomy	1	0.0	05	
Intimidation	40	1.9	99	
Motor Vehicle Theft	28	1.3	39	
Pocket-picking	1	0.0	05	
Robbery	7	0.3	35	
Sexual Assault With An Objec	1	0.0	05	
Shoplifting	83	4.	13	
Simple Assault	178	8.8	85	
Statutory Rape	1	0.0	05	
Theft From Building	7	0.3	35	
Theft From Coin Operated Ma	2	0.	10	
Theft From Motor Vehicle	60	2.9	98	
Theft of Motor Vehicle Parts/A	8	0.4	40	
	Inday Of	ifanca Caunt	Crime Bate	Donulation
Weirton PD		fense Count 419	<u>Crime Rate</u> 20.82	Population 20,121
	<u> </u>	ndex Offense	Crime Rate	Population
Hancock		575	15.92	36,119

Hardy

DNR - 2 - Hardy

Offense	Offense	Crime Rat	e (per 1,000 per	rsons)
Drug/Narcotic Violations	3	N	/A	
False Pretenses/Swindle/Conf	2	N	/A	
Weapon Law Violations	2	N	/A	
DNR - 2 - Hardy	Index Offe	ense Count	Crime Rate	<u>Population</u>

DNR - 2 - Hardy **FIRE MARSHAL - Hardy**

Offense	Offense	Crime Rate (per 1,000 pe		ersons)	
Arson	3	N/A			
	Index Offe	ense Count	Crime Rate	<u>Population</u>	
FIRE MARSHAL - Hardy	0				

Hardy Co SO

Tidi dy 00 00			
Offense	Offense	Crime Rate (per 1,000 per	sons)
Aggravated Assault	7	0.69	
All Other Larceny	1	0.10	
Burglary/Breaking & Entering	11	1.08	
Counterfeiting/Forgery	1	0.10	
Credit Card/Automatic Teller I	1	0.10	
Destruction/Damage/Vandalis	11	1.08	
Drug/Narcotic Violations	1	0.10	
False Pretenses/Swindle/Conf	3	0.29	
Forcible Fondling	2	0.20	
Incest	1	0.10	
Intimidation	4	0.39	
Motor Vehicle Theft	1	0.10	
Shoplifting	1	0.10	
Simple Assault	14	1.37	
Statutory Rape	1	0.10	
Theft From Building	5	0.49	
Theft From Coin Operated Ma	1	0.10	
Theft From Motor Vehicle	2	0.20	
Theft of Motor Vehicle Parts/A	1	0.10	
Weapon Law Violations	2	0.20	
			Daniela Can
Hardy Co SO	Index Offe	ense Count Crime Rate 2.94	Population 10,218
•	3.	2.0 +	10,210
Moorefield PD			
Offense	Offense	Crime Rate (per 1,000 per	sons)
Aggravated Assault	7	2.92	
All Other Larceny	12	5.01	
Burglary/Breaking & Entering	10	4.18	
Counterfeiting/Forgery	4	1.67	
Destruction/Damage/Vandalis	21	8.77	
Drug/Narcotic Violations	4	1.67	
False Pretenses/Swindle/Conf	5	2.09	
Impersonation	1	0.42	
Intimidation	1	0.42	
Motor Vehicle Theft	4	1.67	
Purse-snatching	1	0.42	
Simple Assault	12	5.01	
Statutory Rape	1	0.42	
Theft From Building			
	2	0.84	
Theft From Motor Vehicle	2 5	0.84 2.09	
Theft From Motor Vehicle Weapon Law Violations	_		
	5 1	2.09 0.42	Population
	5 1	2.09 0.42 ense Count <u>Crime Rate</u>	Population 2,395

Moorefield SP

Offense	Offense	Crime Rate (per 1,000 persons)
Aggravated Assault	2	N/A
All Other Larceny	35	N/A
Burglary/Breaking & Entering	30	N/A
Counterfeiting/Forgery	5	N/A
Destruction/Damage/Vandalis	31	N/A
Drug/Narcotic Violations	5	N/A
False Pretenses/Swindle/Conf	5	N/A
Forcible Fondling	3	N/A
Forcible Sodomy	1	N/A
Impersonation	2	N/A
Intimidation	4	N/A
Motor Vehicle Theft	8	N/A
Robbery	1	N/A
Sexual Assault With An Objec	1	N/A
Shoplifting	2	N/A
Simple Assault	24	N/A
Statutory Rape	1	N/A
Theft From Motor Vehicle	8	N/A
Theft of Motor Vehicle Parts/A	13	N/A

Index Offense CountCrime RatePopulationMoorefield SP99

Wardensville PD

Offense	Offense	Crime Rate (per 1,000 persons)
Burglary/Breaking & Entering	2	8.26
Counterfeiting/Forgery	1	4.13
Destruction/Damage/Vandalis	1	4.13
Drug/Narcotic Violations	2	8.26
Intimidation	1	4.13
Motor Vehicle Theft	1	4.13
Simple Assault	3	12.40
Theft From Building	2	8.26

Wardensville PD 5 20.66 Population 242

Hardy 175 13.61 12,855

Harrison

Bridgeport PD

Offense	Offense	Crime Rate (per 1,000 persons)
Aggravated Assault	3	0.40
All Other Larceny	102	13.71

Burglary/Breaking & Entering	5	0.67
Counterfeiting/Forgery	14	1.88
Credit Card/Automatic Teller I	7	0.94
Destruction/Damage/Vandalis	64	8.60
Drug/Narcotic Violations	16	2.15
Embezzlement	4	0.54
False Pretenses/Swindle/Conf	5	0.67
Impersonation	1	0.13
Intimidation	9	1.21
Motor Vehicle Theft	1	0.13
Pocket-picking	1	0.13
Purse-snatching	5	0.67
Robbery	4	0.54
Shoplifting	48	6.45
Simple Assault	18	2.42
Stolen Property Offenses	1	0.13
Theft From Building	23	3.09
Theft From Coin Operated Ma	3	0.40
Theft From Motor Vehicle	13	1.75
Theft of Motor Vehicle Parts/A	1	0.13
Weapon Law Violations	1	0.13

Bridgeport PD Index Offense Count Crime Rate Population 7,438

Bridgeport SP Offense

9-		
Offense	Offense	Crime Rate (per 1,000 persons)
Aggravated Assault	14	
All Other Larceny	47	N/A
Arson	1	N/A
Burglary/Breaking & Entering	16	N/A
Counterfeiting/Forgery	9	N/A
Credit Card/Automatic Teller I	4	N/A
Destruction/Damage/Vandalis	83	N/A
Drug/Narcotic Violations	12	N/A
False Pretenses/Swindle/Conf	12	N/A
Forcible Rape	7	N/A
Forcible Sodomy	1	N/A
Impersonation	1	N/A
Incest	1	N/A
Intimidation	10	N/A
Kidnaping/Abduction	1	N/A
Motor Vehicle Theft	12	N/A
Murder and Nonnegligent Mar	1	N/A
Negligent Manslaughter	1	N/A
Operating/Promoting/Assistin	1	N/A
Pornography/Obscene Materia	2	N/A
Robbery	1	N/A

Shoplifting	2	N	′ A	
Simple Assault	67	N	' A	
Stolen Property Offenses	1	N	/ A	
Theft From Building	18	N	/ A	
Theft From Coin Operated Ma	2	N	′ A	
Theft From Motor Vehicle	20	N	′ A	
Theft of Motor Vehicle Parts/A	77	N	′ A	
Weapon Law Violations	2	N/	′ A	
Wire Fraud	1	N/	/ A	
	la dess Offe		Cuima Data	Danulation
Bridgeport SP	index Offe 21	<u>nse Count</u> 7	Crime Rate	<u>Population</u>
_	2.	•		
Clarksburg PD				
Offense	Offense	Crime Rate	e (per 1,000 per	sons)
Aggravated Assault	17	1.	03	
All Other Larceny	110	6.	64	
Burglary/Breaking & Entering	63	3.	80	
Counterfeiting/Forgery	20	1.	21	
Credit Card/Automatic Teller I	13	0.	78	
Destruction/Damage/Vandalis	69	4.	16	
Drug/Narcotic Violations	7	0.	42	
Embezzlement	2	0.	12	
Extortion/Blackmail	1	0.	06	
False Pretenses/Swindle/Conf	15	0.	90	
Forcible Fondling	5	0.	30	
Forcible Rape	3	0.	18	
Intimidation	20	1.	21	
Kidnaping/Abduction	1	0.	06	
Motor Vehicle Theft	6	0.	36	
Murder and Nonnegligent Mar	1	0.	06	
Robbery	11	0.	66	
Shoplifting	22	1.	33	
Simple Assault	175	10.	56	
Statutory Rape	1	0.	06	
Stolen Property Offenses	1	0.	06	
Theft From Building	1	0.	06	
Theft From Motor Vehicle	15	0.	90	
Weapon Law Violations	6	0.	36	
	Inday Offa	nse Count	Crime Rate	Population
Clarksburg PD	<u>111dex Offe</u> 24		15.02	16,576
_				,
DNR - 1 - Harrison	011-	0	. (4 000	
Offense Weenen Law Violetiens	Offense	_	e (per 1,000 per	sons)
Weapon Law Violations	4	N/	′ A	

Index Offense Count 0

DNR - 1 - Harrison

Crime Rate

Population

FIRE MARSHAL - Harrison

Offense	Offense	Crime Rate	e (per 1,000 per	sons)
Arson	5	N	/A	
FIRE MARSHAL - Harrison	Index Offer 0	nse Count	Crime Rate	<u>Population</u>
Harrison Co SO				
Offense	Offense	Crime Rate	e (per 1,000 per	sons)
Aggravated Assault	27		.79	
All Other Larceny	205		.98	
Arson	2		.06	
Burglary/Breaking & Entering	124	3.	.61	
Counterfeiting/Forgery	14	0.	.41	
Credit Card/Automatic Teller I	32	0.	.93	
Destruction/Damage/Vandalis	141	4.	.11	
Drug/Narcotic Violations	21	0.	.61	
False Pretenses/Swindle/Conf	30	0.	.87	
Forcible Fondling	4	0.	.12	
Forcible Rape	1	0.	.03	
Incest	1	0.	.03	
Intimidation	10	0.	.29	
Motor Vehicle Theft	19	0.	.55	
Pornography/Obscene Materia	1	0.	.03	
Robbery	3	0.	.09	
Shoplifting	6	0.	.17	
Simple Assault	194	5.	.65	
Statutory Rape	4	0.	.12	
Stolen Property Offenses	9	0.	.26	
Theft From Building	2	0.	.06	
Theft From Motor Vehicle	13	0.	.38	
Weapon Law Violations	3	0.	.09	
Harrison Co SO	Index Offer 400		Crime Rate 11.66	Population 34,308
Lumberport PD				
Offense	Offense	Crime Rate	e (per 1,000 per	sons)
Counterfeiting/Forgery	1	 1.	.06	
Intimidation	1	1.	.06	
Lumberport PD	Index Offer 0	nse Count	Crime Rate 0.00	Population 940
Nutter Fort PD				
Offense	Offense	Crime Rate	e (per 1,000 per	sons)
Aggravated Assault	1		.60	<u> </u>
All Other Larceny	6	-	.62	
Burglary/Breaking & Entering	8	-	.83	
Counterfeiting/Forgery	1		.60	
2 0 ,	•	U.	4.4	

Credit Card/Automatic Teller I	1	0	60	
Destruction/Damage/Vandalis	6		62	
Drug/Narcotic Violations	1		60	
False Pretenses/Swindle/Conf	4		42	
Intimidation	4		42	
Motor Vehicle Theft	2		21	
Sexual Assault With An Objec	1		60	
Shoplifting	2		21	
Simple Assault	6		62	
Theft From Motor Vehicle	6		62	
	· ·	0.	02	
Nutter Fort PD	Index Offer 25		<u>Crime Rate</u> 15.10	Population 1,656
Salem PD				
Offense	Offense	Crime Rate	e (per 1,000 per	sons)
Aggravated Assault	1	0.	53	
All Other Larceny	5	2.	67	
Burglary/Breaking & Entering	3	1.	60	
Destruction/Damage/Vandalis	7	3.	74	
Intimidation	3	1.	60	
Shoplifting	2	1.	07	
Simple Assault	2	1.	07	
Theft From Building	3	1.	60	
Theft From Coin Operated Ma	1	0.	53	
Theft From Motor Vehicle	4	2.	14	
		•	Outro Data	Daniela Can
Salem PD	Index Offer 19	ise Count	Crime Rate 10.15	Population 1,872
	13		10110	1,072
Shinnston PD				
Offense	Offense	Crime Rate	e (per 1,000 per	rsons)
Aggravated Assault	11	4.	89	
All Other Larceny	4	1.	78	
Burglary/Breaking & Entering	1	0.	44	
Credit Card/Automatic Teller I	1	0.	44	
Destruction/Damage/Vandalis	3	1.	33	
Drug/Narcotic Violations	23	10.	23	
False Pretenses/Swindle/Conf	9	4.	00	
Intimidation	14	6.	23	
Robbery	1	0.	44	
Shoplifting	11	4.	89	
Simple Assault	18	8.	01	
Theft From Building	1	0.	44	
Theft From Motor Vehicle	1	0.	44	
Theft of Motor Vehicle Parts/A	1	0.	44	
Washan Law Violations				

	Index Offense Count	Crime Rate	<u>Population</u>
Shinnston PD	31	13.79	2,248

Weapon Law Violations

0.44

Stonewood PD

Offense	Offense	Crime Rate (per 1,000 persons)
Aggravated Assault	2	1.10
All Other Larceny	4	2.20
Burglary/Breaking & Entering	13	7.16
Destruction/Damage/Vandalis	6	3.30
False Pretenses/Swindle/Conf	1	0.55
Intimidation	1	0.55
Simple Assault	7	3.85
Theft From Building	4	2.20
Theft From Motor Vehicle	4	2.20
	Inday Offa	ence Count Crime Pate Popula

Stonewood PD Index Offense Count Crime Rate Population 1,816

tf Harrison Co Drug & Vio Crime

Offense	Crime Rate (per 1,000 persons)
1	N/A
142	N/A
5	N/A
1	N/A
1	N/A
6	N/A
	1 142 5 1

HARRISON

Index Offense Crime Rate Population
1,179 17.64 66,854

Jackson

FIRE MARSHAL - Jackson

Offense	Offense	Crime Rat	e (per 1,000 per	rsons)
Arson	6	N	I/A	
FIRE MARSHAL - Jackson	Index Offe 0	nse Count	Crime Rate	<u>Population</u>
Jackson Co SO				
Offense	Offense	Crime Rat	e (per 1,000 per	rsons)
Aggravated Assault	14		.67	
All Other Larceny	24	1	.14	
Arson	4	0	.19	
Burglary/Breaking & Entering	47	2	.23	

Counterfeiting/Forgery 5 0.24
Credit Card/Automatic Teller I 1 0.05
Destruction/Damage/Vandalis 29 1.38
Drug/Narcotic Violations 17 0.81
False Pretenses/Swindle/Conf 1 0.05

Forcible Fondling	3	0.14
Forcible Rape	3	0.14
Impersonation	1	0.05
Intimidation	21	1.00
Motor Vehicle Theft	24	1.14
Murder and Nonnegligent Mar	1	0.05
Pocket-picking	1	0.05
Purse-snatching	1	0.05
Shoplifting	2	0.10
Simple Assault	92	4.37
Theft From Building	29	1.38
Theft From Coin Operated Ma	1	0.05
Theft From Motor Vehicle	5	0.24
Theft of Motor Vehicle Parts/A	5	0.24
Weapon Law Violations	1	0.05

Jackson Co SOIndex Offense Count
157Crime Rate
7.46Population
21,037

Ravenswood PD

Offense	Offense	Crime Rate (per 1,000 persons)
Aggravated Assault	3	0.74
All Other Larceny	13	3.23
Burglary/Breaking & Entering	13	3.23
Destruction/Damage/Vandalis	16	3.97
Drug/Narcotic Violations	1	0.25
Intimidation	1	0.25
Motor Vehicle Theft	4	0.99
Shoplifting	2	0.50
Simple Assault	23	5.71
Theft From Building	4	0.99
Theft From Coin Operated Ma	1	0.25
Theft From Motor Vehicle	15	3.72

Ravenswood PD <u>Index Offense Count</u> <u>Crime Rate</u> <u>Population</u> 4,028

Ripley PD

Offense	Offense	Crime Rate (per 1,000 persons)
Aggravated Assault	5	1.53
All Other Larceny	23	7.03
Burglary/Breaking & Entering	6	1.83
Counterfeiting/Forgery	8	2.44
Destruction/Damage/Vandalis	37	11.31
Drug Equipment Violations	2	0.61
Drug/Narcotic Violations	2	0.61
Forcible Fondling	1	0.31
Intimidation	7	2.14
Kidnaping/Abduction	1	0.31

Motor Vehicle Theft	1	0.31
Pocket-picking	2	0.61
Purse-snatching	4	1.22
Robbery	2	0.61
Shoplifting	10	3.06
Simple Assault	15	4.58
Stolen Property Offenses	2	0.61
Theft From Building	10	3.06
Theft From Coin Operated Ma	1	0.31
Theft From Motor Vehicle	9	2.75
Theft of Motor Vehicle Parts/A	6	1.83

Ripley PD Index Offense Count 79 Crime Rate Population 3,272

Ripley SP

Offense	Offense	Crime Rate (per 1,000 persons)
Aggravated Assault	4	N/A
All Other Larceny	13	N/A
Burglary/Breaking & Entering	17	N/A
Counterfeiting/Forgery	2	N/A
Destruction/Damage/Vandalis	30	N/A
Drug/Narcotic Violations	6	N/A
False Pretenses/Swindle/Conf	6	N/A
Forcible Fondling	2	N/A
Forcible Rape	4	N/A
Intimidation	3	N/A
Kidnaping/Abduction	3	N/A
Motor Vehicle Theft	10	N/A
Murder and Nonnegligent Mar	1	N/A
Purse-snatching	1	N/A
Sexual Assault With An Objec	1	N/A
Simple Assault	23	N/A
Theft From Building	4	N/A
Theft From Motor Vehicle	5	N/A
Theft of Motor Vehicle Parts/A	19	N/A
Weapon Law Violations	1	N/A
	Index Offe	nse Count Crime Rate Popula

Jefferson

Charles Town PD

Offense	Offense	Crime Rate (per 1,000 persons)
Aggravated Assault	5	1.59

All Other Larceny	23	7.	.31	
Burglary/Breaking & Entering	5	1.	.59	
Counterfeiting/Forgery	1	0.	.32	
Destruction/Damage/Vandalis	27	8.	.58	
Drug/Narcotic Violations	45	14.	.30	
Embezzlement	1	0.	.32	
False Pretenses/Swindle/Conf	3	0.	.95	
Impersonation	1	0.	.32	
Intimidation	1	0.	.32	
Motor Vehicle Theft	3	0.	.95	
Robbery	2	0.	.64	
Simple Assault	40	12.	.71	
Theft From Building	8	2.	.54	
Theft From Motor Vehicle	5	1.	.59	
			0: 5:	.
Charles Town PD	Index Offe 51	nse Count	Crime Rate 16.21	Population 3,147
	3		10.21	3,147
DNR - 2 - Jefferson				
Offense	Offense	Crime Rate	e (per 1,000 per	sons)
Drug Equipment Violations	1	N	/A	
	Inday Offa	nse Count	Crime Rate	Population
DNR - 2 - Jefferson	0		Offine Rate	<u>i opulation</u>
FIDE MADOUAL Loffe	* 0.0 to			
FIRE MARSHAL - Jeffe		Crimo Bot	n (nor 1 000 nor	cons)
Offense	Offense	_	e (per 1,000 per	sons)
		_	e (per 1,000 per /A	sons)
Offense Arson	Offense 1	_		sons) Population
Offense	Offense 1	N nse Count	/A	<u>-</u>
Offense Arson FIRE MARSHAL - Jefferson	Offense 1 Index Offe	N nse Count	/A	<u>-</u>
Offense Arson FIRE MARSHAL - Jefferson Harpers Ferry PD	Offense 1 Index Offe 0	N nse Count	/A Crime Rate	Population
Offense Arson FIRE MARSHAL - Jefferson Harpers Ferry PD Offense	Offense 1 Index Offe 0 Offense	Nnse Count Crime Rate	/A Crime Rate e (per 1,000 per	Population
Offense Arson FIRE MARSHAL - Jefferson Harpers Ferry PD Offense All Other Larceny	Offense 1 Index Offe 0 Offense 3	Nnse Count Crime Rate	/A Crime Rate e (per 1,000 per	Population
Offense Arson FIRE MARSHAL - Jefferson Harpers Ferry PD Offense All Other Larceny Destruction/Damage/Vandalis	Offense 1 Index Offe 0 Offense 3 2	Nnse Count Crime Rate 2.	/A <u>Crime Rate</u> e (per 1,000 per 17 45	Population
Offense Arson FIRE MARSHAL - Jefferson Harpers Ferry PD Offense All Other Larceny	Offense 1 Index Offe 0 Offense 3 2 1	Nnse Count Crime Rate 2.	/A Crime Rate e (per 1,000 per	<u>Population</u>
Offense Arson FIRE MARSHAL - Jefferson Harpers Ferry PD Offense All Other Larceny Destruction/Damage/Vandalis Theft From Building	Offense 1 Index Offe 0 Offense 3 2 1 Index Offe	Crime Rate 2. 1. 0. nse Count	/A <u>Crime Rate</u> e (per 1,000 per 17 45 72 <u>Crime Rate</u>	Population sons) Population
Offense Arson FIRE MARSHAL - Jefferson Harpers Ferry PD Offense All Other Larceny Destruction/Damage/Vandalis	Offense 1 Index Offe 0 Offense 3 2 1	Crime Rate 2. 1. 0. nse Count	/A <u>Crime Rate</u> e (per 1,000 per 17 45 72	Population sons)
Offense Arson FIRE MARSHAL - Jefferson Harpers Ferry PD Offense All Other Larceny Destruction/Damage/Vandalis Theft From Building	Offense 1 Index Offe 0 Offense 3 2 1 Index Offe	Crime Rate 2. 1. 0. nse Count	/A <u>Crime Rate</u> e (per 1,000 per 17 45 72 <u>Crime Rate</u>	Population sons) Population
Offense Arson FIRE MARSHAL - Jefferson Harpers Ferry PD Offense All Other Larceny Destruction/Damage/Vandalis Theft From Building Harpers Ferry PD	Offense 1 Index Offe 0 Offense 3 2 1 Index Offe	Crime Rate 2. 1. 0. nse Count	/A <u>Crime Rate</u> e (per 1,000 per 17 45 72 <u>Crime Rate</u>	Population sons) Population 1,381
Offense Arson FIRE MARSHAL - Jefferson Harpers Ferry PD Offense All Other Larceny Destruction/Damage/Vandalis Theft From Building Harpers Ferry PD Jefferson Co SO	Offense 1 Index Offe 0 Offense 3 2 1 Index Offe 4 Offense	Crime Rate Crime Rate 1. 0. nse Count Crime Rate	Crime Rate e (per 1,000 per 17 45 72 Crime Rate 2.90 e (per 1,000 per	Population sons) Population 1,381
Offense Arson FIRE MARSHAL - Jefferson Harpers Ferry PD Offense All Other Larceny Destruction/Damage/Vandalis Theft From Building Harpers Ferry PD Jefferson Co SO Offense	Offense 1 Index Offe 0 Offense 3 2 1 Index Offe 4 Offense 3	Crime Rate 2. 1. 0. nse Count Crime Rate	Crime Rate e (per 1,000 per 17 45 72 Crime Rate 2.90 e (per 1,000 per 08	Population sons) Population 1,381
Offense Arson FIRE MARSHAL - Jefferson Harpers Ferry PD Offense All Other Larceny Destruction/Damage/Vandalis Theft From Building Harpers Ferry PD Jefferson Co SO Offense Aggravated Assault	Offense 1 Index Offe 0 Offense 3 2 1 Index Offe 4 Offense	Crime Rate Crime Rate 1. 0. nse Count Crime Rate 0. 1.	/A Crime Rate e (per 1,000 per 17 45 72 Crime Rate 2.90 e (per 1,000 per 08 18	Population sons) Population 1,381
Offense Arson FIRE MARSHAL - Jefferson Harpers Ferry PD Offense All Other Larceny Destruction/Damage/Vandalis Theft From Building Harpers Ferry PD Jefferson Co SO Offense Aggravated Assault All Other Larceny	Offense 1 Index Offe 0 Offense 3 2 1 Index Offe 4 Offense 3 4 3	Crime Rate 2. 1. 0. nse Count Crime Rate 0. 1. 0. 1. 0.	Crime Rate e (per 1,000 per 17 45 72 Crime Rate 2.90 e (per 1,000 per 08 18 41	Population sons) Population 1,381
Offense Arson FIRE MARSHAL - Jefferson Harpers Ferry PD Offense All Other Larceny Destruction/Damage/Vandalis Theft From Building Harpers Ferry PD Jefferson Co SO Offense Aggravated Assault All Other Larceny Burglary/Breaking & Entering	Offense 1 Index Offe 0 Offense 3 2 1 Index Offe 4 Offense 3 43 15	Crime Rate Crime Rate 1. 0. Crime Rate 0. 1. 0. 1. 0. 0. 0. 0.	/A Crime Rate e (per 1,000 per 17 45 72 Crime Rate 2.90 e (per 1,000 per 08 18 41 85	Population sons) Population 1,381
Offense Arson FIRE MARSHAL - Jefferson Harpers Ferry PD Offense All Other Larceny Destruction/Damage/Vandalis Theft From Building Harpers Ferry PD Jefferson Co SO Offense Aggravated Assault All Other Larceny Burglary/Breaking & Entering Destruction/Damage/Vandalis	Offense 1 Index Offe 0 Offense 3 2 1 Index Offe 4 Offense 3 43 15 31	Crime Rate Crime Rate Crime Rate Crime Rate Crime Rate 0. 1. 0. 0. 0. 0. 0. 0.	Crime Rate e (per 1,000 per 17 45 72 Crime Rate 2.90 e (per 1,000 per 08 18 41 85 03	Population sons) Population 1,381
Offense Arson FIRE MARSHAL - Jefferson Harpers Ferry PD Offense All Other Larceny Destruction/Damage/Vandalis Theft From Building Harpers Ferry PD Jefferson Co SO Offense Aggravated Assault All Other Larceny Burglary/Breaking & Entering Destruction/Damage/Vandalis Drug/Narcotic Violations	Offense 1 Index Offe 0 Offense 3 2 1 Index Offe 4 Offense 3 43 15 31 1 1	Crime Rate Crime Rate 1. 0. Crime Rate 0. 1. 0. 0. 0. 0. 0. 0. 0. 0.	Crime Rate e (per 1,000 per 17 45 72 Crime Rate 2.90 e (per 1,000 per 08 18 41 85 03 03	Population sons) Population 1,381
Offense Arson FIRE MARSHAL - Jefferson Harpers Ferry PD Offense All Other Larceny Destruction/Damage/Vandalis Theft From Building Harpers Ferry PD Jefferson Co SO Offense Aggravated Assault All Other Larceny Burglary/Breaking & Entering Destruction/Damage/Vandalis Drug/Narcotic Violations Forcible Sodomy	Offense 1 Index Offe 0 Offense 3 2 1 Index Offe 4 Offense 3 43 15 31 1	Crime Rate Crime Rate Crime Rate Crime Rate Crime Rate 0. 1. 0. 0. 0. 0. 0. 0. 0. 0. 0. 0.	Crime Rate e (per 1,000 per 17 45 72 Crime Rate 2.90 e (per 1,000 per 08 18 41 85 03	Population sons) Population 1,381

Robbery	1	0.03
Shoplifting	4	0.11
Simple Assault	14	0.39
Theft From Motor Vehicle	7	0.19
Weapon Law Violations	1	0.03

Index Offense CountCrime RatePopulationJefferson Co SO742.0436,322

Kearneysville SP

Offense	Offense	Crime Rate (per 1,000 persons)
Aggravated Assault		- <u> </u>
All Other Larceny	16	N/A
•	39	N/A
Arson	1	N/A
Burglary/Breaking & Entering	74	N/A
Counterfeiting/Forgery	32	N/A
Credit Card/Automatic Teller I	5	N/A
Destruction/Damage/Vandalis	167	N/A
Drug/Narcotic Violations	26	N/A
Embezzlement	13	N/A
False Pretenses/Swindle/Conf	15	N/A
Forcible Fondling	3	N/A
Forcible Rape	1	N/A
Impersonation	3	N/A
Incest	1	N/A
Intimidation	5	N/A
Kidnaping/Abduction	2	N/A
Motor Vehicle Theft	41	N/A
Murder and Nonnegligent Mar	1	N/A
Pocket-picking	1	N/A
Purse-snatching	4	N/A
Robbery	5	N/A
Shoplifting	36	N/A
Simple Assault	115	N/A
Statutory Rape	2	N/A
Theft From Building	34	N/A
Theft From Coin Operated Ma	2	N/A
Theft From Motor Vehicle	49	N/A
Theft of Motor Vehicle Parts/A	49 72	N/A N/A
Weapon Law Violations	3	•
	3	N/A

Kearneysville SP Index Offense Count Crime Rate Population 375

Shepherd College

Offense	Offense	Crime Rate (per 1,000 persons)
All Other Larceny	10	N/A
Burglary/Breaking & Entering	2	N/A
Counterfeiting/Forgery	1	N/A

Destruction/Damage/Vandalis	15	N/A
Drug/Narcotic Violations	3	N/A
Forcible Rape	1	N/A
Simple Assault	4	N/A
Theft From Building	10	N/A
Theft From Coin Operated Ma	1	N/A
Theft From Motor Vehicle	4	N/A
Theft of Motor Vehicle Parts/A	2	N/A

Shepherd College

Index Offense Count 30 Crime Rate Population

Shepherdstown PD

Offense	Offense	Crime Rate (per 1,000 persons)
All Other Larceny	2	1.65
Burglary/Breaking & Entering	1	0.82
Drug/Narcotic Violations	3	2.47
Intimidation	1	0.82

Shepherdstown PD Index Offense Count 2.47 Population 2.47 Population 1,214

Jefferson

Index Offense Crime Rate Population
537 12.77 42,064

KANAWHA

BCI - SO Charleston

Offense	Offense	Crime Rate (per 1,000 persons)
Counterfeiting/Forgery	1	N/A
Drug Equipment Violations	1	N/A
Drug/Narcotic Violations	5	N/A
Embezzlement	1	N/A
False Pretenses/Swindle/Conf	2	N/A

BCI - SO Charleston 0 Crime Rate Population

Charleston PD

Offense	Offense	Crime Rate (per 1,000 persons)
Aggravated Assault	340	6.55
All Other Larceny	1,118	21.52
Arson	35	0.67
Assisting or Promoting Prosti	16	0.31
Burglary/Breaking & Entering	762	14.67
Counterfeiting/Forgery	277	5.33
Credit Card/Automatic Teller I	140	2.70
Destruction/Damage/Vandalis	1,068	20.56
Drug/Narcotic Violations	202	3.89
Embezzlement	34	0.65

False Pretenses/Swindle/Conf	64	1.23
Forcible Fondling	21	0.40
Forcible Rape	17	0.33
Forcible Sodomy	9	0.17
Impersonation	38	0.73
Intimidation	237	4.56
Kidnaping/Abduction	18	0.35
Motor Vehicle Theft	407	7.84
Murder and Nonnegligent Mar	7	0.13
Operating/Promoting/Assistin	1	0.02
Pocket-picking	2	0.04
Prostitution	30	0.58
Purse-snatching	4	0.08
Robbery	146	2.81
Sexual Assault With An Objec	8	0.15
Shoplifting	350	6.74
Simple Assault	1,021	19.66
Statutory Rape	3	0.06
Stolen Property Offenses	59	1.14
Theft From Building	23	0.44
Theft From Coin Operated Ma	9	0.17
Theft From Motor Vehicle	729	14.03
Theft of Motor Vehicle Parts/A	29	0.56
Weapon Law Violations	59	1.14
Charleston PD	Index Offe 3,9	ense Count Cri 43

Population rime Rate 75.91 51,945

Chesapeake PD

Offense	Offense	Crime Rate (per 1,000 persons)
Aggravated Assault	5	3.12
All Other Larceny	8	4.99
Burglary/Breaking & Entering	13	8.11
Destruction/Damage/Vandalis	2	1.25
Intimidation	7	4.37
Motor Vehicle Theft	1	0.62
Shoplifting	1	0.62
Simple Assault	13	8.11
Theft From Building	5	3.12
Theft From Motor Vehicle	1	0.62

Index Offense Count Crime Rate **Population** Chesapeake PD 34 21.22 1,602

Clendenin PD

Offense	Offense	Crime Rate (per 1,000 persons)
Burglary/Breaking & Entering	2	1.85
Simple Assault	1	0.93

Clendenin PD	Index Offense Count 2		Crime Rate 1.85	Population 1,081
DNR - 5 - Kanawha				
Offense	Offense	Crime Rate	e (per 1,000 per	sons)
Drug/Narcotic Violations	3	N		<u></u>
				Daniela Can
DNR - 5 - Kanawha	Index Offe 0	nse Count	Crime Rate	<u>Population</u>
	Ū			
Dunbar PD	011	Out	. (1 000	
Offense	Offense		e (per 1,000 per	sons)
Aggravated Assault	18 		26	
All Other Larceny Arson	75	-	43	
	1		13	
Burglary/Breaking & Entering	50		29	
Counterfeiting/Forgery Credit Card/Automatic Teller I	11		38	
	5		63	
Destruction/Damage/Vandalis	100	12.		
Drug/Narcotic Violations	4		50	
Embezzlement	2		25	
False Pretenses/Swindle/Conf	7		88	
Forcible Fondling	4		50	
Forcible Rape	1	0.	13	
Impersonation	2	0.	25	
Intimidation	2	0.	25	
Motor Vehicle Theft	32	4.	03	
Purse-snatching	1	0.	13	
Robbery	5	0.	63	
Sexual Assault With An Objec	1	0.	13	
Shoplifting	9	1.	13	
Simple Assault	109	13.	71	
Stolen Property Offenses	2	0.	25	
Theft From Building	8	1.	01	
Theft From Coin Operated Ma	1	0.	13	
Theft From Motor Vehicle	22	2.	77	
Theft of Motor Vehicle Parts/A	1	0.	13	
Weapon Law Violations	3	0.	38	
	Index Offe	nse Count	Crime Rate	Population
Dunbar PD	22		28.05	7,950
East Bank PD				
Offense	Offense	Crime Rate	e (per 1,000 per	sons)
Aggravated Assault	1	1.	10	-
Burglary/Breaking & Entering	1	1.	10	
Motor Vehicle Theft	1	1.	10	
Simple Assault	2	2.	21	
Theft From Building	2	2.	21	

East Bank PD	Index Offense Count 5		Crime Rate 5.52	Population 906	
FIRE MARSHAL - Kanawha					
Offense	Offense	Crime Rate	e (per 1,000 per	sons)	
Arson	9	N.	/A		
FIRE MARSHAL - Kanawha	Index Offe 0	ense Count	Crime Rate	<u>Population</u>	
Glasgow PD					
Offense	Offense	Crime Rate	e (per 1,000 per	rsons)	
Counterfeiting/Forgery	1		31		
Destruction/Damage/Vandalis	3		93		
Theft From Building	2		62		
Theft From Motor Vehicle	1		31		
				5	
Glasgow PD	Index Offe	nse Count	Crime Rate 3.93	Population 764	
•	3		3.93	704	
Kanawha Co SO					
Offense	Offense	Crime Rate	e (per 1,000 per	sons)	
Aggravated Assault	135	1.	39		
All Other Larceny	80	0.	82		
Arson	41	0.	42		
Burglary/Breaking & Entering	734	7.	54		
Counterfeiting/Forgery	118	1.	21		
Credit Card/Automatic Teller I	10	0.	10		
Destruction/Damage/Vandalis	723	7.	43		
Drug Equipment Violations	5	0.	05		
Drug/Narcotic Violations	13	0.	13		
Embezzlement	5	0.	05		
Extortion/Blackmail	1	0.	01		
False Pretenses/Swindle/Conf	22	0.	23		
Forcible Fondling	16	0.	16		
Forcible Rape	31	0.	32		
Forcible Sodomy	6	0.	06		
Impersonation	10	0.	10		
Intimidation	60	0.	62		
Kidnaping/Abduction	9	0.	09		
Motor Vehicle Theft	32	0.	33		
Murder and Nonnegligent Mar	9	0.	09		
Purse-snatching	7	0.	07		
Robbery	29	0.	30		
Sexual Assault With An Objec	9	0.	09		
Shoplifting	55	0.	57		
Simple Assault	1,032	10.	60		
Statutory Rape	2	0.	02		
Stolen Property Offenses	33	0.	34		

Theft From Building	24	0.	25	
Theft From Coin Operated Ma	5	0.	05	
Theft From Motor Vehicle	418		30	
Theft of Motor Vehicle Parts/A	21	0.	22	
Weapon Law Violations	8	0.	08	
	Index Offe	nse Count	Crime Rate	Population
Kanawha Co SO	1,5		16.24	97,317
Marmet PD				
Offense	Offense	Crime Rate	e (per 1,000 per	sons)
All Other Larceny	4		41	
Motor Vehicle Theft	2		20	
Theft From Building	7	·	21	
Theft From Motor Vehicle	8	4.		
Marmet PD	Index Offe	nse Count	Crime Rate 12.64	Population 1,662
	2	•	12.04	1,002
Nitro PD				
Offense	Offense	Crime Rate	e (per 1,000 per	sons)
All Other Larceny	93	13.	79	
Arson	1	0.	15	
Burglary/Breaking & Entering	16	2.	37	
Counterfeiting/Forgery	24	3.	56	
Destruction/Damage/Vandalis	107	15.	86	
Drug Equipment Violations	1	0.	15	
Drug/Narcotic Violations	26	3.	85	
Embezzlement	2		30	
Forcible Fondling	3	-	44	
Forcible Rape	1		15 	
Impersonation Intimidation	4		59	
Motor Vehicle Theft	13		93	
Robbery	9		33	
Shoplifting	2		30	
Simple Assault	36 75		34	
Stolen Property Offenses	75	11.		
Theft From Motor Vehicle	2		30 44	
Weapon Law Violations	3 7		44 04	
Woapon Law Violations	,	1.	U 4	
		nse Count	Crime Rate	<u>Population</u>
Nitro PD	16	0	23.72	6,746
Quincy SP				
Offense	Offense	Crime Rate	e (per 1,000 per	sons)
Aggravated Assault	11	N/	<u></u>	
All Other Larceny	42	N/	' A	
Arson	4	N/	' A	
Burglary/Breaking & Entering	55	N/	' A	

Counterfeiting/Forgery	23	N/A
Credit Card/Automatic Teller I	8	N/A
Destruction/Damage/Vandalis	92	N/A
Drug/Narcotic Violations	13	N/A
Embezzlement	3	N/A
False Pretenses/Swindle/Conf	11	N/A
Forcible Fondling	3	N/A
Impersonation	3	N/A
Incest	1	N/A
Intimidation	6	N/A
Motor Vehicle Theft	32	N/A
Sexual Assault With An Objec	2	N/A
Shoplifting	14	N/A
Simple Assault	38	N/A
Stolen Property Offenses	7	N/A
Theft From Building	14	N/A
Theft From Motor Vehicle	58	N/A
Theft of Motor Vehicle Parts/A	44	N/A
Weapon Law Violations	2	N/A

Quincy SP Index Offense Count Crime Rate Population
270

So Charleston SP

So Charleston SP		
Offense	Offense	Crime Rate (per 1,000 persons)
Aggravated Assault	16	N/A
All Other Larceny	134	N/A
Arson	2	N/A
Burglary/Breaking & Entering	86	N/A
Counterfeiting/Forgery	43	N/A
Credit Card/Automatic Teller I	7	N/A
Destruction/Damage/Vandalis	131	N/A
Drug/Narcotic Violations	76	N/A
Embezzlement	2	N/A
False Pretenses/Swindle/Conf	30	N/A
Forcible Fondling	5	N/A
Forcible Rape	1	N/A
Forcible Sodomy	1	N/A
Impersonation	2	N/A
Intimidation	20	N/A
Kidnaping/Abduction	1	N/A
Motor Vehicle Theft	55	N/A
Sexual Assault With An Objec	2	N/A
Shoplifting	8	N/A
Simple Assault	71	N/A
Stolen Property Offenses	5	N/A
Theft From Building	2	N/A
Theft From Motor Vehicle	414	N/A

Theft of Motor Vehicle Parts/A 253 N/A Weapon Law Violations 3 N/A

So Charleston SP

<u>Index Offense Count</u> <u>Crime Rate</u> <u>Population</u> 969

South Charleston PD

Offense	Offense	Crime Rate (per 1,000 persons)
Aggravated Assault	24	1.84
All Other Larceny	7	0.54
Arson	1	0.08
Burglary/Breaking & Entering	63	4.83
Counterfeiting/Forgery	40	3.06
Credit Card/Automatic Teller I	11	0.84
Destruction/Damage/Vandalis	198	15.17
Drug Equipment Violations	10	0.77
Drug/Narcotic Violations	2	0.15
Embezzlement	9	0.69
False Pretenses/Swindle/Conf	17	1.30
Forcible Fondling	3	0.23
Forcible Rape	2	0.15
Impersonation	3	0.23
Intimidation	36	2.76
Kidnaping/Abduction	3	0.23
Motor Vehicle Theft	1	0.08
Murder and Nonnegligent Mar	1	0.08
Pocket-picking	1	0.08
Purse-snatching	2	0.15
Robbery	7	0.54
Shoplifting	149	11.42
Simple Assault	99	7.58
Stolen Property Offenses	11	0.84
Theft From Building	17	1.30
Theft From Coin Operated Ma	2	0.15
Theft From Motor Vehicle	91	6.97
Theft of Motor Vehicle Parts/A	6	0.46

South Charleston PD Index Offense Count 28.58 Population 28.58 13,053

St Albans PD

Offense	Offense	Crime Rate (per 1,000 persons)
Aggravated Assault	6	0.53
All Other Larceny	32	2.84
Arson	2	0.18
Burglary/Breaking & Entering	48	4.26
Counterfeiting/Forgery	22	1.95
Credit Card/Automatic Teller I	2	0.18
Destruction/Damage/Vandalis	14	1.24

Drug/Narcotic Violations	1	0.09
False Pretenses/Swindle/Conf	1	0.09
Forcible Rape	1	0.09
Forcible Sodomy	1	0.09
Intimidation	4	0.35
Motor Vehicle Theft	28	2.48
Pocket-picking	1	0.09
Purse-snatching	1	0.09
Robbery	3	0.27
Sexual Assault With An Objec	1	0.09
Shoplifting	7	0.62
Simple Assault	50	4.43
Statutory Rape	1	0.09
Theft From Building	32	2.84
Theft From Coin Operated Ma	2	0.18
Theft From Motor Vehicle	50	4.43
Theft of Motor Vehicle Parts/A	9	0.80
Wire Fraud	1	0.09

St Albans PDIndex Offense Count
220Crime Rate
19.51Population
11,276

tf Metro Drug Enforcement

Offense	Offense	Crime Rat	e (per 1,000 per	rsons)
Drug Equipment Violations	19	N	I/A	
Drug/Narcotic Violations	126	N	/A	
tf Metro Drug Enforcement	Index Offe	ense Count	Crime Rate	<u>Population</u>

Turnpike - Kanawha

Offense	Offense	Crime Rate (per 1,000 persons)
Aggravated Assault	2	N/A
Destruction/Damage/Vandalis	3	N/A
Drug/Narcotic Violations	13	N/A
Motor Vehicle Theft	2	N/A
Simple Assault	1	N/A

Turnpike - Kanawha Index Offense Count 4 Crime Rate Population

WVSC Security

Offense	Offense	Crime Rate (per 1,000 persons)
Aggravated Assault	1	N/A
All Other Larceny	7	N/A
Burglary/Breaking & Entering	14	N/A
Credit Card/Automatic Teller I	1	N/A
Destruction/Damage/Vandalis	15	N/A
Drug/Narcotic Violations	1	N/A
Intimidation	10	N/A

Robbery	2	N/A
Simple Assault	8	N/A
Theft From Building	10	N/A
Theft From Motor Vehicle	3	N/A

WVSC Security Index Offense Count Crime Rate Population
37

Kanawha Index Offense Crime Rate Population 7,844 40.37 194,302

Lewis

Lewis Co SO

Offense	Offense	Crime Rate (per 1,000 persons)
Aggravated Assault	1	0.08
All Other Larceny	2	0.16
Destruction/Damage/Vandalis	1	0.08
Intimidation	2	0.16
Simple Assault	5	0.40
Theft From Building	2	0.16

Lewis Co SOIndex Offense Count
5Crime Rate
0.40Population
12,595

Weston PD

Offense	Offense	Crime Rate (per 1,000 persons)
Aggravated Assault	1	0.24
All Other Larceny	2	0.48
Burglary/Breaking & Entering	1	0.24
Destruction/Damage/Vandalis	4	0.96
Drug/Narcotic Violations	3	0.72
Intimidation	2	0.48
Motor Vehicle Theft	2	0.48
Simple Assault	24	5.75
Theft From Motor Vehicle	2	0.48
Weapon Law Violations	1	0.24

Weston PD 8 Crime Rate Population 4,174

Weston SP

Offense	Offense	Crime Rate (per 1,000 persons)
Aggravated Assault	5	N/A
All Other Larceny	26	N/A
Arson	1	N/A
Burglary/Breaking & Entering	2	N/A
Counterfeiting/Forgery	10	N/A
Credit Card/Automatic Teller I	3	N/A
Destruction/Damage/Vandalis	32	N/A

Drug/Narcotic Violations	27	N/A
Embezzlement	3	N/A
False Pretenses/Swindle/Conf	17	N/A
Impersonation	1	N/A
Intimidation	7	N/A
Motor Vehicle Theft	9	N/A
Murder and Nonnegligent Mar	1	N/A
Robbery	1	N/A
Sexual Assault With An Objec	1	N/A
Shoplifting	11	N/A
Simple Assault	22	N/A
Stolen Property Offenses	2	N/A
Theft From Building	11	N/A
Theft From Coin Operated Ma	1	N/A
Theft From Motor Vehicle	6	N/A
Theft of Motor Vehicle Parts/A	3	N/A
Weapon Law Violations	3	N/A

Weston SP Index Offense Count Crime Rate Population
76

LewisIndex OffenseCrime RatePopulation895.3116,769

LINCOLN

FIRE MARSHAL - LINCOLN

Offense	Offense	Crime Rate	e (per 1,000 per	rsons)
Arson	3	N	/A	
FIRE MARSHAL - LINCOLN	Index Offe 0	nse Count	Crime Rate	<u>Population</u>
Hamlin PD				
Offense	Offense	Crime Rate	e (per 1,000 per	rsons)
Drug/Narcotic Violations	1	0	.90	
Simple Assault	1	0	.90	
Theft From Building	1	0	.90	
	Index Offense Count		Crime Rate	Population

Hamlin SP

Hamlin PD

Offense	Offense	Crime Rate (per 1,000 persons)
Aggravated Assault	41	N/A
All Other Larceny	89	N/A
Arson	8	N/A
Burglary/Breaking & Entering	124	N/A
Counterfeiting/Forgery	20	N/A
Credit Card/Automatic Teller I	1	N/A

0.90

1,109

Destruction/Damage/Vandalis	131	N/A
Drug/Narcotic Violations	35	N/A
Embezzlement	1	N/A
False Pretenses/Swindle/Conf	8	N/A
Forcible Fondling	5	N/A
Forcible Rape	2	N/A
Intimidation	22	N/A
Kidnaping/Abduction	1	N/A
Motor Vehicle Theft	64	N/A
Pornography/Obscene Materia	1	N/A
Robbery	3	N/A
Sexual Assault With An Objec	3	N/A
Shoplifting	3	N/A
Simple Assault	241	N/A
Statutory Rape	4	N/A
Stolen Property Offenses	8	N/A
Theft From Building	31	N/A
Theft From Motor Vehicle	27	N/A
Theft of Motor Vehicle Parts/A	54	N/A
Weapon Law Violations	5	N/A

Logan

Chapmanville PD

Offense	Offense	Crime Rate (per 1,000 persons)
Aggravated Assault	10	8.45
All Other Larceny	13	10.98
Burglary/Breaking & Entering	11	9.29
Counterfeiting/Forgery	5	4.22
Destruction/Damage/Vandalis	29	24.49
Drug Equipment Violations	6	5.07
Drug/Narcotic Violations	21	17.74
False Pretenses/Swindle/Conf	1	0.84
Intimidation	7	5.91
Motor Vehicle Theft	4	3.38
Shoplifting	15	12.67
Simple Assault	9	7.60
Stolen Property Offenses	2	1.69
Theft From Building	1	0.84
Theft From Motor Vehicle	13	10.98
Weapon Law Violations	2	1.69

Chapmanville PD	Index Offense Count 67		Crime Rate 56.59	Population 1,184
•	07		30.33	1,104
DNR - 5 - Logan				
Offense	Offense	Crime Rate	e (per 1,000 per	sons)
Counterfeiting/Forgery	2	N/		
Drug/Narcotic Violations	2	N/		
Weapon Law Violations	1	N/	'A	
DNR - 5 - Logan	Index Offe 0		Crime Rate	<u>Population</u>
FIRE MARSHAL - Loga	'n			
Offense	Offense	Crimo Pate	e (per 1,000 per	eone)
Arson	3			30113)
,	3	N/	A	
FIRE MARSHAL - Logan	Index Offe 0	nse Count	Crime Rate	<u>Population</u>
Logan Co SO				
Offense	Offense	Crime Rate	e (per 1,000 per	sons)
Aggravated Assault	2		06	<u></u>
All Other Larceny	<u>-</u> 27		82	
Arson	1		03	
Burglary/Breaking & Entering	13		39	
Counterfeiting/Forgery	3		09	
Destruction/Damage/Vandalis	17		52	
Drug/Narcotic Violations	5		15	
Intimidation	20		61	
Motor Vehicle Theft	7		21	
Shoplifting	2		06	
Simple Assault	44		33	
Theft From Motor Vehicle	1		03	
	Inday Offa	naa Caunt	Crima Bata	Denulation
Logan Co SO	Index Offe 52		Crime Rate 1.58	Population 32,971
-	-	-		0_,011
Logan PD				
Offense	Offense		e (per 1,000 per	sons)
Aggravated Assault	16	10.		
All Other Larceny	10		34	
Arson	1		63	
Burglary/Breaking & Entering	30	19.		
Counterfeiting/Forgery	3		90	
Destruction/Damage/Vandalis	68	43.		
Drug/Narcotic Violations	23	14.		
Embezziement	4		54	
False Pretenses/Swindle/Conf	6		80	
Intimidation	5		17	
Motor Vehicle Theft	5	3.	17	

Purse-snatching	1	0.63
Shoplifting	124	78.63
Simple Assault	41	26.00
Stolen Property Offenses	2	1.27
Theft From Building	16	10.15
Theft From Coin Operated Ma	2	1.27
Theft From Motor Vehicle	18	11.41
Theft of Motor Vehicle Parts/A	16	10.15
Weapon Law Violations	2	1.27

Logan PDIndex Offense Count
238Crime Rate
150.92Population
1,577

Logan SP

Offense	Offense	Crime Rate (per 1,000 persons)
Aggravated Assault	89	N/A
All Other Larceny	50	N/A
Arson	13	N/A
Assisting or Promoting Prosti	1	N/A
Burglary/Breaking & Entering	187	N/A
Counterfeiting/Forgery	50	N/A
Destruction/Damage/Vandalis	281	N/A
Drug Equipment Violations	1	N/A
Drug/Narcotic Violations	153	N/A
Embezzlement	3	N/A
False Pretenses/Swindle/Conf	15	N/A
Forcible Fondling	2	N/A
Forcible Rape	2	N/A
Impersonation	4	N/A
Incest	1	N/A
Intimidation	68	N/A
Motor Vehicle Theft	123	N/A
Murder and Nonnegligent Mar	1	N/A
Pornography/Obscene Materia	1	N/A
Robbery	13	N/A
Sexual Assault With An Objec	3	N/A
Shoplifting	16	N/A
Simple Assault	276	N/A
Statutory Rape	4	N/A
Stolen Property Offenses	10	N/A
Theft From Building	138	N/A
Theft From Coin Operated Ma	4	N/A
Theft From Motor Vehicle	84	N/A
Theft of Motor Vehicle Parts/A	218	N/A
Weapon Law Violations	28	N/A
Wire Fraud	6	N/A

Loren CD	Index Offer		Crime Rate	Population	
Logan SP	92	•			
Man PD	0"	0: 5:			
Offense	Offense		(per 1,000 per	sons)	
Aggravated Assault	1		34		
All Other Larceny	2		67		
Burglary/Breaking & Entering	3	4.			
Counterfeiting/Forgery	3	4.	01		
Drug/Narcotic Violations	15	20.			
Shoplifting	2		67		
Simple Assault	3	4.	01		
Theft From Building	1		34		
Theft From Motor Vehicle	2		67		
Weapon Law Violations	4	5.	35		
	Index Offer	nse Count	Crime Rate	Population	
Man PD	11		14.71	748	
tf US 119 Task Force					
Offense	Offense	Crime Rate	(per 1,000 per	sons)	
Drug/Narcotic Violations	36	N/	Ά		
Prostitution	3	N/	Ά		
	Index Offer	nse Count	Crime Rate	<u>Population</u>	
tf US 119 Task Force	0	nisc Count	<u>Ormic Rate</u>	<u>r opulation</u>	
West Logan PD					
Offense	Offense	Crime Rate	e (per 1,000 per	sons)	
Destruction/Damage/Vandalis	1	-	46	<u> </u>	
Theft From Building	1		46		
Theft From Motor Vehicle	1		46		
	la des Offe	0	Onima a Data	Domilation	
West Logan PD	index Offer	nse Count	Crime Rate 4.91	Population 407	
rreet Logan i D	_	O#			
Logan		lex Offense	Crime Rate	<u>Population</u>	
		1,295	35.11	36,887	
MARION					
BCI - Fairmont					
Offense	Offense	Crime Rate	e (per 1,000 per	sons)	
Drug/Narcotic Violations	27	N/	Ά		
	Index Offer	nse Count	Crime Rate	<u>Population</u>	
BCI - Fairmont	0		_	_	
DNR - 1 - Marion					
Offense	Offense	Crime Rate	(per 1,000 per	sons)	
Destruction/Damage/Vandalis	1	N/	Ά		
Destruction/Damage/Vandalis Drug/Narcotic Violations	1 2	N/ N/			

Stolen Property Offenses 1 N/A Weapon Law Violations 4 N/A

<u>Index Offense Count</u> <u>Crime Rate</u> <u>Population</u>
DNR - 1 - Marion

Fairmont Campus Police

Offense	Offense	Crime Rate (per 1,000 persons)
All Other Larceny	2	N/A
Arson	1	N/A
Burglary/Breaking & Entering	12	N/A
Counterfeiting/Forgery	1	N/A
Destruction/Damage/Vandalis	46	N/A
Impersonation	1	N/A
Intimidation	13	N/A
Simple Assault	2	N/A
Theft From Building	24	N/A
Theft From Motor Vehicle	19	N/A
Theft of Motor Vehicle Parts/A	2	N/A

Fairmont Campus Police Index Offense Count 59 Crime Rate Population

Fairmont PD

Offense	Offense	Crime Rate (per 1,000 persons)
Aggravated Assault	18	0.94
All Other Larceny	85	4.45
Arson	10	0.52
Burglary/Breaking & Entering	93	4.87
Counterfeiting/Forgery	10	0.52
Credit Card/Automatic Teller I	18	0.94
Destruction/Damage/Vandalis	219	11.46
Drug Equipment Violations	1	0.05
Drug/Narcotic Violations	31	1.62
Embezzlement	4	0.21
False Pretenses/Swindle/Conf	14	0.73
Forcible Fondling	1	0.05
Forcible Rape	9	0.47
Forcible Sodomy	1	0.05
Gambling Equipment Violatio	1	0.05
Intimidation	9	0.47
Kidnaping/Abduction	3	0.16
Motor Vehicle Theft	21	1.10
Pocket-picking	1	0.05
Purse-snatching	1	0.05
Robbery	12	0.63
Shoplifting	47	2.46
Simple Assault	189	9.89
Statutory Rape	5	0.26

Stolen Property Offenses	1	0	05	
Theft From Building	82		05 29	
Theft From Coin Operated Ma	2		29 10	
Theft From Motor Vehicle	70			
Theft of Motor Vehicle Parts/A			66 34	
Weapon Law Violations	4		21	
Weapon Law Violations	3	U.	16	
	Index Offer		Crime Rate	<u>Population</u>
Fairmont PD	44	5	23.28	19,116
Fairmont SP				
Offense	Offense	Crime Rate	e (per 1,000 per	sons)
Aggravated Assault	7	N	' A	
All Other Larceny	38	N	' A	
Burglary/Breaking & Entering	18	N	'A	
Counterfeiting/Forgery	9	N/	' A	
Destruction/Damage/Vandalis	41	N/	' A	
Drug/Narcotic Violations	2	N	' A	
Embezzlement	3	N	' A	
False Pretenses/Swindle/Conf	18	N	' A	
Forcible Fondling	3	N	' A	
Impersonation	1	N/	' A	
Intimidation	6	N/	' A	
Kidnaping/Abduction	1	N/	' A	
Motor Vehicle Theft	5	N/	' A	
Shoplifting	3	N/	' A	
Simple Assault	31	N/		
Stolen Property Offenses	2	N/		
Theft From Building	1	N/		
Theft From Coin Operated Ma	3	N/		
Theft From Motor Vehicle	5	N/		
Theft of Motor Vehicle Parts/A	47	N/		
Weapon Law Violations	1	N/		
	la des Offe	0	Crima Data	Domilation
Fairmont SP	Index Offer		Crime Rate	<u>Population</u>
		_		
FIRE MARSHAL - MAR		O-1 D-1-	. (4 000	
Offense	Offense	_	e (per 1,000 per	sons)
Arson	7	N/	'A	
	Index Offe	nse Count	Crime Rate	Population
FIRE MARSHAL - MARION	0			
Grant Town PD				
Offense	Offense	Crime Rate	e (per 1,000 per	sons)
Destruction/Damage/Vandalis	1		55	<u> </u>
Drug/Narcotic Violations	1		55 55	
_				
Grant Town BD	Index Offe	nse Count	Crime Rate	Population 647
Grant Town PD	0		0.00	647
			66	

Mannington PD

Offense	Offense	Crime Rate (per 1,000 persons)
Aggravated Assault	1	0.48
Burglary/Breaking & Entering	1	0.48
Counterfeiting/Forgery	1	0.48
Drug/Narcotic Violations	4	1.90
Robbery	1	0.48
Simple Assault	6	2.85

Mannington PDIndex Offense Count
3Crime Rate
1.43Population
2,103

Marion Co SO

Offense	Offense	Crime Rate (per 1,000 persons)
Aggravated Assault	7	0.23
All Other Larceny	65	2.10
Arson	2	0.06
Burglary/Breaking & Entering	44	1.42
Counterfeiting/Forgery	5	0.16
Credit Card/Automatic Teller I	2	0.06
Destruction/Damage/Vandalis	162	5.25
Drug/Narcotic Violations	3	0.10
Embezzlement	1	0.03
False Pretenses/Swindle/Conf	6	0.19
Forcible Fondling	1	0.03
Forcible Rape	4	0.13
Intimidation	3	0.10
Motor Vehicle Theft	24	0.78
Pornography/Obscene Materia	1	0.03
Purse-snatching	5	0.16
Robbery	1	0.03
Shoplifting	14	0.45
Simple Assault	96	3.11
Statutory Rape	2	0.06
Stolen Property Offenses	1	0.03
Theft From Building	20	0.65
Theft From Coin Operated Ma	6	0.19
Theft From Motor Vehicle	17	0.55
Theft of Motor Vehicle Parts/A	17	0.55
Weapon Law Violations	4	0.13
	Index Offe	ense Count Crime Rate Popu

Index Offense CountCrime RatePopulationMarion Co SO2247.2530,885

Monongah PD

Offense	Offense	Crime Rate (per 1,000 persons)
All Other Larceny	2	2.19
Arson	1	1.10

Burglary/Breaking & Entering	1	1.10
Counterfeiting/Forgery	1	1.10
Credit Card/Automatic Teller I	1	1.10
Destruction/Damage/Vandalis	4	4.39
Drug/Narcotic Violations	1	1.10
False Pretenses/Swindle/Conf	1	1.10
Intimidation	2	2.19
Motor Vehicle Theft	1	1.10
Simple Assault	2	2.19
Stolen Property Offenses	1	1.10
Theft From Building	1	1.10
Theft From Motor Vehicle	2	2.19
Weapon Law Violations	1	1.10

	Index Offense Count	Crime Rate	<u>Population</u>
Monongah PD	7	7.68	912

Rivesville PD

Offense	Offense	Crime Rate (per 1,000 persons)
Destruction/Damage/Vandalis	1	1.08
Shoplifting	1	1.08

Rivesville PD	Index Offense Count 1	Crime Rate 1.08	Population 922
Marian	Index Offense	Crime Rate	Population
Marion	866	15 87	54 585

Marshall

Benwood PD

Offense	Offense	Crime Rate (per 1,000 persons)
Burglary/Breaking & Entering	1	0.65
Drug/Narcotic Violations	1	0.65
False Pretenses/Swindle/Conf	1	0.65
Motor Vehicle Theft	1	0.65
Shoplifting	13	8.50
Simple Assault	7	4.58

	Index Offense Count	Crime Rate	Population
Benwood PD	15	9.81	1,529

Cameron PD

Offense	Offense	Crime Rate (per 1,000 persons)
Aggravated Assault	6	5.10
All Other Larceny	1	0.85
Burglary/Breaking & Entering	10	8.50
Destruction/Damage/Vandalis	11	9.35
False Pretenses/Swindle/Conf	2	1.70
Impersonation	1	0.85

Intimidation	1	0.8	85	
Motor Vehicle Theft	2	1.7	70	
Pocket-picking	1	0.8	85	
Purse-snatching	1	0.8	85	
Sexual Assault With An Objec	1	0.8	85	
Simple Assault	8	6.8	80	
Theft From Building	1	0.8	85	
Theft From Motor Vehicle	6	5.	10	
Theft of Motor Vehicle Parts/A	1	0.8	85	
	Index Offer	nse Count	Crime Rate	Population
Cameron PD	29		24.66	1,176
DNR - 1 - Marshall				
Offense	Offense	Crime Rate	(per 1,000 per	sons)
Weapon Law Violations	1	N/	Ά	
	Index Offer	nse Count	Crime Rate	Population
DNR - 1 - Marshall	0			
Glen Dale PD				
Offense	Offense	Crime Rate	(per 1,000 per	sons)
All Other Larceny	2	1.3	32	
Burglary/Breaking & Entering	2	1.3	32	
Counterfeiting/Forgery	1	0.0	66	
Destruction/Damage/Vandalis	10	6.9	59	
Drug/Narcotic Violations	4	2.0	64	
False Pretenses/Swindle/Conf	1	0.0	66	
Intimidation	1	0.0	66	
Shoplifting	3	1.9	98	
Simple Assault	11	7.3	25	
Theft From Coin Operated Ma	2	1.3	32	
Theft From Motor Vehicle	1		66	
	Index Offer	se Count	Crime Rate	Population
Glen Dale PD	10		6.59	1,518
Marshall Co SO				
Offense	Offense	Crime Rate	(per 1,000 per	sons)
Aggravated Assault	6	0.3	32	
All Other Larceny	53	2.8	82	
Arson	1		05	
Burglary/Breaking & Entering	45	2.		
Counterfeiting/Forgery	2	0.		
Credit Card/Automatic Teller I	9		48	
Destruction/Damage/Vandalis	3 147		1 0 82	
Drug Equipment Violations	3		16	
Drug/Narcotic Violations	6		32	
False Pretenses/Swindle/Conf	20		06	
	20	1.1	00	

5

Forcible Fondling

0.27

Forcible Rape	2	0.11
Forcible Sodomy	1	0.05
Incest	3	0.16
Intimidation	77	4.10
Motor Vehicle Theft	10	0.53
Murder and Nonnegligent Mar	1	0.05
Pocket-picking	1	0.05
Sexual Assault With An Objec	1	0.05
Simple Assault	107	5.69
Statutory Rape	1	0.05
Theft From Building	18	0.96
Theft From Coin Operated Ma	3	0.16
Theft From Motor Vehicle	22	1.17
Theft of Motor Vehicle Parts/A	1	0.05
Weapon Law Violations	1	0.05

	Index Offense Count	Crime Rate	<u>Population</u>
Marshall Co SO	162	8.62	18,797

Mc Mechen PD

Offense	Offense	Crime Rate (per 1,000 persons)
Aggravated Assault	1	0.53
Simple Assault	5	2.66

	Index Offense Count	Crime Rate	<u>Population</u>
Mc Mechen PD	1	0.53	1,878

Moundsville PD

Offense	Offense	Crime Rate (per 1,000 persons)
Aggravated Assault	4	0.41
All Other Larceny	50	5.10
Arson	3	0.31
Burglary/Breaking & Entering	24	2.45
Counterfeiting/Forgery	5	0.51
Destruction/Damage/Vandalis	94	9.58
Drug/Narcotic Violations	12	1.22
Embezzlement	1	0.10
False Pretenses/Swindle/Conf	7	0.71
Forcible Rape	1	0.10
Intimidation	7	0.71
Motor Vehicle Theft	10	1.02
Robbery	2	0.20
Shoplifting	9	0.92
Simple Assault	67	6.83
Theft From Building	3	0.31
Theft From Coin Operated Ma	4	0.41
Theft From Motor Vehicle	38	3.87
Theft of Motor Vehicle Parts/A	5	0.51
Weapon Law Violations	3	0.31

Moundsville PD	Index Offe 15		Crime Rate 15.29	Population 9,810	
Moundsville SP					
Offense	Offense	Crime Rate	e (per 1,000 per	sons)	
Aggravated Assault	2	N	/A		
All Other Larceny	2	N/			
Burglary/Breaking & Entering	6	N/			
Counterfeiting/Forgery	1	N/			
Destruction/Damage/Vandalis	22	N/			
Drug/Narcotic Violations	34	N/			
Embezzlement	1	N/			
False Pretenses/Swindle/Conf	7	N/			
Forcible Fondling	3	N/			
Forcible Sodomy	1	N/			
Impersonation	1	N/			
Intimidation	7	N/			
Motor Vehicle Theft	1	N/			
Simple Assault	12	N/			
Stolen Property Offenses	1	N/			
Theft From Building	13	N/			
Theft From Motor Vehicle	1	N/			
Theft of Motor Vehicle Parts/A	10	N/			
Weapon Law Violations	1	N/			
Moundsville SP	Index Offe 35		Crime Rate	<u>Population</u>	
Manalaall	<u>Inc</u>	lex Offense	Crime Rate	<u>Population</u>	
Marshall		402	11.58	34,708	
Mason					
FIRE MARSHAL - Maso	on				
Offense	Offense	Crime Rate	e (per 1,000 per	sons)	
Arson	4	N	/ A		
FIRE MARSHAL - Mason	Index Offe 0	nse Count	Crime Rate	<u>Population</u>	
Hartford PD					
Offense	Offense	Crime Rate	e (per 1,000 per	sons)	
Burglary/Breaking & Entering	2		82		
	_	J.	V=		

1

1

Index Offense Count

3

Mason Co SO

Hartford PD

Theft From Building

Destruction/Damage/Vandalis

Crime Rate

5.74

Population

523

1.91

1.91

Offense	Offense	Crime Rate (pe	r 1,000 per	sons)
Aggravated Assault	23	1.27		
All Other Larceny	18	1.00		
Arson	1	0.06		
Burglary/Breaking & Entering	36	1.99		
Counterfeiting/Forgery	13	0.72		
Destruction/Damage/Vandalis	91	5.04		
Drug/Narcotic Violations	7	0.39		
False Pretenses/Swindle/Conf	1	0.06		
Forcible Rape	1	0.06		
Intimidation	13	0.72		
Motor Vehicle Theft	24	1.33		
Robbery	1	0.06		
Simple Assault	60	3.32		
Theft From Motor Vehicle	3	0.17		
Theft of Motor Vehicle Parts/A	1	0.06		
Weapon Law Violations	1	0.06		
Welfare Fraud	1	0.06		
	Index Offe	nse Count Cr	ime Rate	Population
Mason Co SO	10		5.92	18,071
Mason PD				
Offense	Offense	Crime Rate (pe	r 1.000 per	sons)
Aggravated Assault	4	3.74	, <u> </u>	
All Other Larceny	3	2.80		
Burglary/Breaking & Entering	2	1.87		
Counterfeiting/Forgery	1	0.93		
Credit Card/Automatic Teller I	1	0.93		
Destruction/Damage/Vandalis	8	7.48		
Drug/Narcotic Violations	6	5.61		
Motor Vehicle Theft	3	2.80		
Shoplifting	24	22.43		
Simple Assault	9	8.41		
Theft From Building	7	6.54		
Theft From Motor Vehicle	4	3.74		
Weapon Law Violations	1	0.93		
	Index Offe	nse Count Cr	ime Rate	<u>Population</u>
Mason PD	47		43.93	1,070
New Haven PD				
Offense	Offense	Crime Rate (pe	r 1,000 per	sons)
Aggravated Assault	1	0.65	•	<u>·</u> _
All Other Larceny	-	0.65		
	1			
Burglary/Breaking & Entering	-			
	1 3 1	1.94		
Burglary/Breaking & Entering	3 1	1.94 0.65		
Burglary/Breaking & Entering Destruction/Damage/Vandalis	3	1.94		

Simple Assault

Theft From Building

Theft From Building	6	3.8	89	
	Index Offense Count		Crime Rate	<u>Population</u>
New Haven PD	12	2	7.77	1,544
Point Pleasant PD				
Offense	Offense	Crime Rate	(per 1,000 per	sons)
Aggravated Assault	6	1.3	31	
All Other Larceny	43	9.3	36	
Burglary/Breaking & Entering	48	10.	45	
Counterfeiting/Forgery	10	2.	18	
Destruction/Damage/Vandalis	120	26.	12	
Drug/Narcotic Violations	12	2.	61	
False Pretenses/Swindle/Conf	7	1.	52	
Forcible Rape	2	0.4	44	
Intimidation	25	5.4	44	
Motor Vehicle Theft	18	3.9	92	
Robbery	1	0.:	22	
Sexual Assault With An Objec	1	0.:	22	
Shoplifting	9	1.9	96	
Simple Assault	81	17.	63	
Stolen Property Offenses	1	0.:	22	
Theft From Building	40	8.	71	
Theft From Coin Operated Ma	2	0.4	44	
Theft From Motor Vehicle	68	14.	80	
Theft of Motor Vehicle Parts/A	15	3.:	26	
Weapon Law Violations	3	0.0	65	
	Index Offer	nse Count	Crime Rate	<u>Population</u>
Point Pleasant PD	252		54.84	4,595
Point Pleasant SP				
Offense	Offense	Crime Rate	e (per 1,000 per	sons)
Aggravated Assault	4	N/	<u> </u>	
All Other Larceny	7	N/		
Burglary/Breaking & Entering	13	N/		
Counterfeiting/Forgery	3	N/		
Destruction/Damage/Vandalis	29	N/		
Drug/Narcotic Violations	30	N/		
False Pretenses/Swindle/Conf	12	N/		
Forcible Fondling	1	N/		
Forcible Rape	1	N/		
Forcible Sodomy	3	N/		
Intimidation	4	N/		
Motor Vehicle Theft	15	N/		
Murder and Nonnegligent Mar	1	N/		
Shoplifting	1	N/		
Simple Assault	•	14/		

23

22

N/A

N/A

Theft From Coin Operated Ma	2	N/A
Theft From Motor Vehicle	3	N/A
Theft of Motor Vehicle Parts/A	17	N/A
Weapon Law Violations	2	N/A

Point Pleasant SP 86 <u>Crime Rate Population</u>

MasonIndex OffenseCrime RatePopulation50719.6525,803

McDOWELL

FIRE MARSHAL - McDOWELL

Offense	Offense	Crime Rate (per 1,000 persons)
Arson	16	N/A

Index Offense Count Crime Rate

FIRE MARSHAL - McDOWELL

Keystone PD

Offense	Offense	Crime Rate (per 1,000 persons)
Simple Assault	1	2 33

Index Offense CountCrime RatePopulationKeystone PD00.00429

Mc Dowell Co SO

Offense	Offense	Crime Rate (per 1,000 persons)
Aggravated Assault	16	0.82
All Other Larceny	11	0.56
Arson	6	0.31
Burglary/Breaking & Entering	65	3.33
Counterfeiting/Forgery	5	0.26
Destruction/Damage/Vandalis	55	2.82
Drug/Narcotic Violations	100	5.12
False Pretenses/Swindle/Conf	7	0.36
Forcible Fondling	1	0.05
Forcible Rape	1	0.05
Intimidation	50	2.56
Kidnaping/Abduction	1	0.05
Motor Vehicle Theft	20	1.02
Murder and Nonnegligent Mar	3	0.15
Robbery	1	0.05
Shoplifting	1	0.05
Simple Assault	99	5.07
Stolen Property Offenses	10	0.51
Theft From Building	88	4.51
Theft From Motor Vehicle	16	0.82
Theft of Motor Vehicle Parts/A	6	0.31

Population

Weapon Law Violations	8	0.	41	
Mc Dowell Co SO	Index Offense Count 228		Crime Rate 11.67	Population 19,529
North Fork PD				
Offense	Offense	Crime Rate	(per 1,000 per	sons)
Counterfeiting/Forgery	1	2.0	05	
		•	Out D. 1	Develotion
North Fork PD	Index Offe 0	nse Count	Crime Rate 0.00	Population 488
War PD				
Offense	Offense	Crime Rate	(per 1,000 per	sons)
Burglary/Breaking & Entering	1		34	
Destruction/Damage/Vandalis	4	5.	35	
False Pretenses/Swindle/Conf	1	1.	34	
Intimidation	1		34	
Motor Vehicle Theft	1	1.3	34	
Simple Assault	6	8.0	02	
Theft From Building	6	8.0	02	
Theft of Motor Vehicle Parts/A	1		34	
	Index Offe	nsa Count	Crime Rate	Population
War PD	9	iise Count	12.03	748
Welch PD				
Offense	Offense	Crime Rate	(per 1,000 per	sons)
Aggravated Assault	31	12.		<u> </u>
All Other Larceny	24	9.3		
Burglary/Breaking & Entering	23	8.9	95	
Counterfeiting/Forgery	8	3.		
Destruction/Damage/Vandalis	95	36.9	95	
Drug/Narcotic Violations	12	4.	67	
False Pretenses/Swindle/Conf	4		56	
Intimidation	17	6.		
Motor Vehicle Theft	8	3.	11	
Pocket-picking	1	0.3	39	
Purse-snatching	1	0.3	39	
Shoplifting	13	5.0	06	
Simple Assault	87	33.	84	
Theft From Building	25	9.	72	
Theft From Coin Operated Ma	5	1.9	94	
Theft From Motor Vehicle	7		72	
Theft of Motor Vehicle Parts/A	9	3.	50	
Weapon Law Violations	4	1.5	56	
	Index Offe	nse Count	Crime Rate	<u>Population</u>
Welch PD	14		57.18	2,571
W I I OD				

Welch SP

Offense	Offense	Crime Rate (per 1,000 persons)
Aggravated Assault	10	N/A
All Other Larceny	29	N/A
Arson	1	N/A
Burglary/Breaking & Entering	39	N/A
Counterfeiting/Forgery	3	N/A
Destruction/Damage/Vandalis	34	N/A
False Pretenses/Swindle/Conf	2	N/A
Forcible Rape	1	N/A
Forcible Sodomy	1	N/A
Intimidation	5	N/A
Motor Vehicle Theft	12	N/A
Robbery	2	N/A
Sexual Assault With An Objec	2	N/A
Shoplifting	1	N/A
Simple Assault	29	N/A
Stolen Property Offenses	1	N/A
Theft From Building	2	N/A
Theft From Motor Vehicle	5	N/A
Theft of Motor Vehicle Parts/A	4	N/A
Weapon Law Violations	1	N/A
	Indox Offe	nos Count Crimo Boto Bonulo

Welch SP 105 Index Offense Count | Crime Rate | Population |

Index Offense | Crime Rate | Population | Population | Crime Rate | Population | Popul

McDowell 489 20.58 23,765

Mercer

Athens PD

Offense	Offense	Crime Rate (per 1,000 persons)
Burglary/Breaking & Entering	1	0.92
Destruction/Damage/Vandalis	1	0.92
Drug/Narcotic Violations	1	0.92
Simple Assault	1	0.92
Theft From Building	2	1.83

Athens PD Index Offense Count 7 Crime Rate 7 Population 2.75 1,090

Bluefield PD

Offense	Offense	Crime Rate (per 1,000 persons)
Aggravated Assault	40	3.56
All Other Larceny	190	16.90
Arson	5	0.44
Burglary/Breaking & Entering	82	7.29
Counterfeiting/Forgery	13	1.16
Credit Card/Automatic Teller I	3	0.27

Destruction/Damage/Vandalis	184	16.37
Drug Equipment Violations	1	0.09
Drug/Narcotic Violations	58	5.16
Embezzlement	1	0.09
Extortion/Blackmail	1	0.09
False Pretenses/Swindle/Conf	6	0.53
Forcible Fondling	3	0.27
Forcible Rape	1	0.09
Forcible Sodomy	2	0.18
Impersonation	2	0.18
Intimidation	33	2.94
Motor Vehicle Theft	25	2.22
Robbery	6	0.53
Shoplifting	8	0.71
Simple Assault	144	12.81
Statutory Rape	1	0.09
Stolen Property Offenses	1	0.09
Theft From Building	6	0.53
Theft From Coin Operated Ma	2	0.18
Theft From Motor Vehicle	52	4.63
Theft of Motor Vehicle Parts/A	1	0.09
Weapon Law Violations	19	1.69

Bluefield PD Index Offense Count Crime Rate Population 36.73 11,243

Concord College Security

Offense	Offense	Crime Rate (per 1,000 persons)
Aggravated Assault	3	N/A
Burglary/Breaking & Entering	2	N/A
Destruction/Damage/Vandalis	9	N/A
Drug/Narcotic Violations	6	N/A
Theft From Building	20	N/A
Theft From Motor Vehicle	4	N/A
Theft of Motor Vehicle Parts/A	2	N/A

Concord College Security Index Offense Count Crime Rate Population
31

DNR - 4 - Mercer

Offense Offense Crime Rate (per 1,000 persons)

Drug/Narcotic Violations 1 N/A

DNR - 4 - Mercer 0 Crime Rate Population

FIRE MARSHAL - MERCER

Offense Offense Crime Rate (per 1,000 persons)

Arson 5 N/A

FIRE MARSHAL - MERCER	Index Offe 0	ense Count	Crime Rate	<u>Population</u>
Matoaka PD				
Offense	Offense	Crime Rate	e (per 1,000 per	rsons)
Aggravated Assault	2		49	
All Other Larceny	1	•	25	
Counterfeiting/Forgery	1	-	25	
Destruction/Damage/Vandalis	3	-	74	
Drug Equipment Violations	1	-	25	
Drug/Narcotic Violations	5	16.		
Intimidation	4	12.		
Simple Assault	5	16.		
Weapon Law Violations	2		49	
	2	U.	43	
Matoaka PD		ense Count	Crime Rate 9.74	Population
	3	•	9.74	308
Mercer Co SO				
Offense	Offense	Crime Rate	e (per 1,000 per	rsons)
Aggravated Assault	91	2.	11	
All Other Larceny	109	2.	52	
Arson	20	0.	46	
Burglary/Breaking & Entering	333	7.	71	
Counterfeiting/Forgery	80	1.	85	
Credit Card/Automatic Teller I	2	0.	05	
Destruction/Damage/Vandalis	306	7.	09	
Drug/Narcotic Violations	82	1.	90	
Embezzlement	4	0.	09	
Extortion/Blackmail	1	0.	02	
False Pretenses/Swindle/Conf	53	1.	23	
Forcible Fondling	7	0.	16	
Forcible Rape	4	0.	09	
Forcible Sodomy	2	0.	05	
Impersonation	11	0.	25	
Intimidation	159	3.	68	
Kidnaping/Abduction	12	0.	28	
Motor Vehicle Theft	63	1.	46	
Murder and Nonnegligent Mar	2	0.	05	
Purse-snatching	1	0.	.02	
Robbery	17	0.	39	
Sexual Assault With An Objec	2	0.	05	
Shoplifting	52	1.	20	
Simple Assault	352		15	
Statutory Rape	1		02	
Stolen Property Offenses	12		28	
Theft From Building	130		01	
Theft From Coin Operated Ma	10		23	
•		0.	— -	

Theft From Motor Vehicle	91	2.11
Theft of Motor Vehicle Parts/A	35	0.81
Weapon Law Violations	19	0.44
Welfare Fraud	1	0.02

Index Offense CountCrime RatePopulationMercer Co SO93821.7243,183

Princeton PD

Offense	Offense	Crime Rate (per 1,000 persons)
Aggravated Assault	56	8.94
All Other Larceny	155	24.75
Arson	7	1.12
Burglary/Breaking & Entering	99	15.81
Counterfeiting/Forgery	75	11.98
Credit Card/Automatic Teller I	5	0.80
Destruction/Damage/Vandalis	247	39.44
Drug Equipment Violations	6	0.96
Drug/Narcotic Violations	43	6.87
Embezzlement	5	0.80
False Pretenses/Swindle/Conf	15	2.40
Forcible Fondling	6	0.96
Forcible Rape	6	0.96
Incest	1	0.16
Intimidation	102	16.29
Motor Vehicle Theft	17	2.71
Prostitution	7	1.12
Purse-snatching	1	0.16
Robbery	9	1.44
Shoplifting	70	11.18
Simple Assault	188	30.02
Stolen Property Offenses	1	0.16
Theft From Building	58	9.26
Theft From Coin Operated Ma	16	2.56
Theft From Motor Vehicle	66	10.54
Theft of Motor Vehicle Parts/A	26	4.15
Weapon Law Violations	8	1.28
Wire Fraud	1	0.16

Princeton PD Index Offense Count 579 Crime Rate 90 Population 6,262

Princeton SP

Offense	Offense	Crime Rate (per 1,000 persons)
Aggravated Assault	28	
All Other Larceny	201	N/A
Arson	4	N/A
Burglary/Breaking & Entering	131	N/A
Counterfeiting/Forgery	25	N/A

Destruction/Damage/Vandalis	132	N/A
Drug/Narcotic Violations	13	N/A
Embezzlement	5	N/A
False Pretenses/Swindle/Conf	29	N/A
Forcible Fondling	1	N/A
Impersonation	7	N/A
Intimidation	30	N/A
Kidnaping/Abduction	2	N/A
Motor Vehicle Theft	44	N/A
Murder and Nonnegligent Mar	1	N/A
Pocket-picking	1	N/A
Pornography/Obscene Materia	1	N/A
Purse-snatching	1	N/A
Robbery	7	N/A
Sexual Assault With An Objec	10	N/A
Shoplifting	39	N/A
Simple Assault	112	N/A
Statutory Rape	1	N/A
Stolen Property Offenses	3	N/A
Theft From Building	12	N/A
Theft From Motor Vehicle	28	N/A
Theft of Motor Vehicle Parts/A	111	N/A
Weapon Law Violations	10	N/A

Princeton SP Index Offense Count Crime Rate Population 604

tf So Regional Drug & Vio Crime

 Offense
 Offense
 Crime Rate (per 1,000 persons)

 Drug/Narcotic Violations
 252
 N/A

 Index Offense Count
 Crime Rate
 Population

tf So Regional Drug & Vio Crime 0

Turnpike - Mercer

Offense	Offense	Crime Rate (per 1,000 persons)
Drug/Narcotic Violations	4	N/A
Intimidation	1	N/A
Weapon Law Violations	1	N/A

Turnpike - Mercer 0 Crime Rate Population

Mercer Index Offense Crime Rate Population 2,571 41.41 62,086

Mineral

DNR - 2 - Mineral

Offense Crime Rate (per 1,000 persons)

Drug/Narcotic Violations 1 N/A
Intimidation 1 N/A

<u>Index Offense Count</u> <u>Crime Rate</u> <u>Population</u>
DNR - 2 - Mineral 0

FIRE MARSHAL - MINERAL

Offense	Offense	Crime Rate (per 1,000 persons)
Arson	10	N/A

FIRE MARSHAL - MINERAL 0 Crime Rate Population

Keyser PD

Reyser PD		
Offense	Offense	Crime Rate (per 1,000 persons)
Aggravated Assault	12	2.15
All Other Larceny	40	7.16
Burglary/Breaking & Entering	43	7.70
Counterfeiting/Forgery	5	0.89
Credit Card/Automatic Teller I	1	0.18
Destruction/Damage/Vandalis	108	19.33
Drug/Narcotic Violations	31	5.55
Embezzlement	1	0.18
False Pretenses/Swindle/Conf	15	2.68
Forcible Fondling	3	0.54
Forcible Rape	1	0.18
Impersonation	1	0.18
Intimidation	3	0.54
Kidnaping/Abduction	1	0.18
Motor Vehicle Theft	11	1.97
Pocket-picking	1	0.18
Purse-snatching	3	0.54
Robbery	7	1.25
Shoplifting	6	1.07
Simple Assault	38	6.80
Theft From Building	24	4.29
Theft From Motor Vehicle	31	5.55
Theft of Motor Vehicle Parts/A	2	0.36
Weapon Law Violations	1	0.18
	Index Offe	nse Count Crime Rate Ponu

Index Offense CountCrime RatePopulationKeyser PD18132.395,588

Keyser SP

Offense	Offense	Crime Rate (per 1,000 persons)
Aggravated Assault	17	N/A
All Other Larceny	38	N/A
Arson	2	N/A
Burglary/Breaking & Entering	77	N/A
Counterfeiting/Forgery	15	N/A

Credit Card/Automatic Teller I	1	N/A
Destruction/Damage/Vandalis	109	N/A
Drug/Narcotic Violations	13	N/A
Embezzlement	5	N/A
False Pretenses/Swindle/Conf	30	N/A
Forcible Fondling	4	N/A
Intimidation	7	N/A
Kidnaping/Abduction	1	N/A
Motor Vehicle Theft	17	N/A
Robbery	1	N/A
Sexual Assault With An Objec	1	N/A
Shoplifting	40	N/A
Simple Assault	51	N/A
Stolen Property Offenses	7	N/A
Theft From Building	1	N/A
Theft From Coin Operated Ma	2	N/A
Theft From Motor Vehicle	35	N/A
Theft of Motor Vehicle Parts/A	32	N/A
Weapon Law Violations	4	N/A

Keyser SP Index Offense Count Crime Rate Population

Mineral Co SO

minoral GG GG		
Offense	Offense	Crime Rate (per 1,000 persons)
Aggravated Assault	7	0.35
All Other Larceny	9	0.45
Arson	4	0.20
Burglary/Breaking & Entering	18	0.90
Counterfeiting/Forgery	7	0.35
Credit Card/Automatic Teller I	1	0.05
Destruction/Damage/Vandalis	14	0.70
Drug/Narcotic Violations	6	0.30
Embezzlement	1	0.05
False Pretenses/Swindle/Conf	19	0.95
Intimidation	1	0.05
Kidnaping/Abduction	1	0.05
Motor Vehicle Theft	4	0.20
Murder and Nonnegligent Mar	1	0.05
Robbery	3	0.15
Sexual Assault With An Objec	2	0.10
Shoplifting	5	0.25
Simple Assault	46	2.31
Stolen Property Offenses	3	0.15
Theft From Building	6	0.30
Theft From Motor Vehicle	11	0.55
Theft of Motor Vehicle Parts/A	1	0.05
Weapon Law Violations	3	0.15
	•	••

	la des Offes	0	Cuima Data	Demulation
Mineral Co SO	Index Offer 65		Crime Rate 3.26	Population 19,930
Piedmont PD				,
Offense	Offense	Crime Rate	(per 1,000 per	sons)
Destruction/Damage/Vandalis	2		06	<u> </u>
Intimidation	1	1.0		
Piedmont PD	Index Offer 0	nse Count	Crime Rate 0.00	Population 971
Potomac State College	Offense	Crimo Boto	/nor 1 000 nor	conc)
Offense Aggravated Assault			(per 1,000 per	sons)
Burglary/Breaking & Entering	1	N/		
	4	N/		
Counterfeiting/Forgery Credit Card/Automatic Teller I	1	N/		
	1	N/		
Destruction/Damage/Vandalis	15	N/		
Drug/Narcotic Violations False Pretenses/Swindle/Conf	8	N/		
Intimidation	3	N/		
	2	N/		
Simple Assault	4	N/		
Stolen Property Offenses	4	N/		
Theft From Building	20	N/	Α	
Theft From Motor Vehicle	3	N/	Α	
Potomac State College Police	Index Offer 28		Crime Rate	<u>Population</u>
	<u>Ind</u>	ex Offense	Crime Rate	Population
Mineral		534	20.16	26,489
Mingo				
DNR - 5 - Mingo				
Offense	Offense	Crime Rate	(per 1,000 per	sons)
Weapon Law Violations	1	N/		<u>·</u>
				D 1-1
DNR - 5 - Mingo	Index Offer 0	nse Count	Crime Rate	<u>Population</u>
_				
FIRE MARSHAL - MING	_	Outro D. 1	(m. m. 4. 000	
Offense	Offense		(per 1,000 per	sons)
Arson	13	N/	A	
	Index Offer	nse Count	Crime Rate	Population
FIRE MARSHAL - MINGO	0			
Gilbert SP				
Offense	Offense	Crime Rate	(per 1,000 per	sons)
Aggravated Assault	20	N/		<u> /</u>
	20	iN/	^	
All Other Larceny	33	N/	Δ	

Burglary/Breaking & Entering	26	N/A
Counterfeiting/Forgery	1	N/A
Destruction/Damage/Vandalis	13	N/A
Drug/Narcotic Violations	12	N/A
False Pretenses/Swindle/Conf	1	N/A
Forcible Fondling	1	N/A
Impersonation	1	N/A
Intimidation	1	N/A
Motor Vehicle Theft	17	N/A
Robbery	1	N/A
Simple Assault	21	N/A
Theft From Building	6	N/A
Theft From Motor Vehicle	6	N/A
Theft of Motor Vehicle Parts/A	9	N/A
Weapon Law Violations	1	N/A

Gilbert SP Index Offense Count Crime Rate Population

118

Mingo Co SO

Offense	Offense	Crime Rate (per 1,000 persons)
Intimidation	5	0.22
Motor Vehicle Theft	2	0.09
Simple Assault	25	1.09

Index Offense Count
Mingo Co SOCrime Rate
2Population
22,869

Williamson PD

Offense	Offense	Crime Rate (per 1,000 persons)
Aggravated Assault	8	2.46
All Other Larceny	42	12.89
Arson	1	0.31
Burglary/Breaking & Entering	34	10.44
Counterfeiting/Forgery	3	0.92
Destruction/Damage/Vandalis	56	17.19
Drug/Narcotic Violations	5	1.53
Embezzlement	1	0.31
False Pretenses/Swindle/Conf	1	0.31
Forcible Fondling	2	0.61
Forcible Rape	3	0.92
Intimidation	1	0.31
Motor Vehicle Theft	9	2.76
Murder and Nonnegligent Mar	1	0.31
Robbery	3	0.92
Simple Assault	39	11.97
Theft From Building	6	1.84
Theft From Motor Vehicle	16	4.91
Theft of Motor Vehicle Parts/A	6	1.84

Weapon Law Violations	1	0.	31	
Williamson PD	Index Offe 12	nse Count 8	Crime Rate 39.29	Population 3,258
Williamson SP				
Offense	Offense	Crime Rate	e (per 1,000 per	sons)
Aggravated Assault	9	N/	'A	
All Other Larceny	27	N/	Ά	
Arson	2	N/	Ά	
Burglary/Breaking & Entering	48	N/	Ά	
Counterfeiting/Forgery	6	N/	Ά	
Credit Card/Automatic Teller I	1	N/	Ά	
Destruction/Damage/Vandalis	20	N/	Ά	
Drug/Narcotic Violations	10	N/	Ά	
False Pretenses/Swindle/Conf	2	N/	Ά	
Forcible Fondling	4	N/	Ά	
Forcible Rape	1	N/	Ά	
Forcible Sodomy	1	N/	Ά	
Impersonation	4	N/	Ά	
Intimidation	6	N/	Ά	
Kidnaping/Abduction	1	N/	Ά	
Motor Vehicle Theft	32	N/	Ά	
Murder and Nonnegligent Mar	1	N/	Ά	
Simple Assault	27	N/	Ά	
Stolen Property Offenses	3	N/	Ά	
Theft From Building	6	N/	Ά	
Theft From Coin Operated Ma	2	N/	Ά	
Theft From Motor Vehicle	6	N/	Ά	
Theft of Motor Vehicle Parts/A	54	N/	Ά	
Weapon Law Violations	2	N/	Ά	
Williamson SP	Index Offe 18	nse Count 6	Crime Rate	<u>Population</u>
Mingo	<u>Inc</u>	dex Offense 434	Crime Rate 16.61	Population 26,127
MONOE				•

FIRE	MΔR	SHA	.I - N	MON	ROF
1 111		VOI IA			II V L

Offense	Offense	Crime Rate	e (per 1,000 per	rsons)
Arson	on 1 N/A		'A	
FIRE MARSHAL - MONROE	Index Offe	ense Count	Crime Rate	<u>Population</u>
MONOE	<u>Inc</u>	dex Offense	Crime Rate	<u>Population</u>

Monongalia

DNR - 1 - Monongalia	011	Onima Dat	. (
Offense Stelen Branaria Offenses	Offense		e (per 1,000 per	sons)
Stolen Property Offenses	1		/A	
Weapon Law Violations	5	N	/A	
DNR - 1 - Monongalia	Index Offe 0	nse Count	Crime Rate	<u>Population</u>
FIRE MARSHAL - Mond	ongalia			
Offense	Offense	Crime Rat	e (per 1,000 per	sons)
Arson	15	_	/A	
	la dess Offe			Damulatian
FIRE MARSHAL - Monongalia	index Offe	nse Count	Crime Rate	<u>Population</u>
_	·			
Granville PD				
Offense	Offense	Crime Rat	e (per 1,000 per	sons)
Aggravated Assault	1	1	.27	
All Other Larceny	2		.54	
Simple Assault	1	_	.27	
Theft From Motor Vehicle	1		.27	
Theft From Motor Vehicle	2		.54	
Theft of Motor Vehicle Parts/A	1	1	.27	
	Index Offe	nse Count	Crime Rate	Population
Granville PD	7		8.91	786
Monongalia Co SO				
Offense	Offense	Crime Rat	e (per 1,000 per	sons)
Aggravated Assault	30		.60	
All Other Larceny	158	3	.18	
Arson	3	0	.06	
Burglary/Breaking & Entering	113	2	.27	
Counterfeiting/Forgery	12	0	.24	
Credit Card/Automatic Teller I	24	0	.48	
Destruction/Damage/Vandalis	263	5	.29	
Drug/Narcotic Violations	12	0	.24	
Embezzlement	3	0	.06	
False Pretenses/Swindle/Conf	21	0	.42	
Forcible Fondling	5	0	.10	
Forcible Rape	1	0	.02	
Impersonation	2	0	.04	
Intimidation	62	1	.25	
Kidnaping/Abduction	1	0	.02	
Motor Vehicle Theft	40	0	.80	
Murder and Nonnegligent Mar	1	0	.02	
Purse-snatching	6	0	.12	
Robbery	15	0	.30	

Sexual Assault With An Objec	1	0.0	12	
Shoplifting	26	0.5		
Simple Assault	96	1.9		
Stolen Property Offenses	6	0.1		
Theft From Building	31	0.6		
Theft From Coin Operated Ma	9	0.1		
Theft From Motor Vehicle	118	2.3		
Weapon Law Violations	9	0.1		
•				
Monongalia Co SO	Index Offe 54	nse Count	Crime Rate 11.02	Population 49,721
	34	.0	11.02	73,721
Morgantown PD				
Offense	Offense	Crime Rate	(per 1,000 per	sons)
Aggravated Assault	74	2.6	69	
All Other Larceny	162	5.9	90	
Arson	4	0.1	15	
Burglary/Breaking & Entering	130	4.7	7 3	
Counterfeiting/Forgery	42	1.5	53	
Credit Card/Automatic Teller I	21	0.7	7 6	
Destruction/Damage/Vandalis	586	21.3	33	
Drug Equipment Violations	4	0.1	15	
Drug/Narcotic Violations	36	1.3	31	
Embezzlement	1	0.0)4	
False Pretenses/Swindle/Conf	41	1.4	19	
Forcible Fondling	2	0.0)7	
Forcible Rape	12	0.4	14	
Forcible Sodomy	1	0.0)4	
Impersonation	2	0.0		
Intimidation	53	1.9		
Motor Vehicle Theft	26	0.9	95	
Purse-snatching	2	0.0		
Robbery	17	0.6		
Sexual Assault With An Objec	1	0.0)4	
Shoplifting	117	4.2		
Simple Assault	132	4.8		
Statutory Rape	2	0.0		
Stolen Property Offenses	_ 18	0.6		
Theft From Building	135	4.9		
Theft From Coin Operated Ma	7	0.2		
Theft From Motor Vehicle	186	6.7		
Theft of Motor Vehicle Parts/A	57	2.0		
Weapon Law Violations	6	0.2		
•				_
Morgantown PD		nse Count	Crime Rate	Population
Morgantown PD	92	อ	33.67	27,471

Morgantown SP

Offense Offense Crime Rate (per 1,000 persons)

Aggravated Assault	15	N/A
All Other Larceny	160	N/A
Arson	6	N/A
Burglary/Breaking & Entering	134	N/A
Counterfeiting/Forgery	17	N/A
Credit Card/Automatic Teller I	8	N/A
Destruction/Damage/Vandalis	252	N/A
Drug/Narcotic Violations	22	N/A
Embezzlement	8	N/A
False Pretenses/Swindle/Conf	76	N/A
Forcible Fondling	10	N/A
Forcible Rape	7	N/A
Impersonation	6	N/A
Intimidation	38	N/A
Kidnaping/Abduction	3	N/A
Motor Vehicle Theft	60	N/A
Robbery	1	N/A
Sexual Assault With An Objec	3	N/A
Shoplifting	65	N/A
Simple Assault	207	N/A
Statutory Rape	5	N/A
Stolen Property Offenses	3	N/A
Theft From Building	19	N/A
Theft From Coin Operated Ma	4	N/A
Theft From Motor Vehicle	49	N/A
Theft of Motor Vehicle Parts/A	18	N/A
Weapon Law Violations	4	N/A

Index Offense CountCrime RatePopulationMorgantown SP532

Star City PD

Offense	Offense	Crime Rate (per 1,000 persons)
Aggravated Assault	2	1.45
All Other Larceny	4	2.91
Burglary/Breaking & Entering	3	2.18
Destruction/Damage/Vandalis	14	10.18
Drug/Narcotic Violations	2	1.45
False Pretenses/Swindle/Conf	1	0.73
Motor Vehicle Theft	2	1.45
Simple Assault	2	1.45
Stolen Property Offenses	2	1.45
Theft From Building	1	0.73
Theft From Coin Operated Ma	1	0.73
Theft From Motor Vehicle	3	2.18

Star City PD Index Offense Count Crime Rate Population 1,375

tf Monongalia Valley Drug

Offense	Offense	Crime Rate (per 1,000 persons)
Drug/Narcotic Violations	13	N/A
False Pretenses/Swindle/Conf	1	N/A

West Virginia University -Police

•	•	
Offense	Offense	Crime Rate (per 1,000 persons)
Aggravated Assault	1	N/A
All Other Larceny	22	N/A
Burglary/Breaking & Entering	5	N/A
Counterfeiting/Forgery	5	N/A
Credit Card/Automatic Teller I	2	N/A
Destruction/Damage/Vandalis	165	N/A
Drug Equipment Violations	5	N/A
Drug/Narcotic Violations	56	N/A
False Pretenses/Swindle/Conf	8	N/A
Intimidation	11	N/A
Motor Vehicle Theft	2	N/A
Purse-snatching	1	N/A
Simple Assault	12	N/A
Theft From Building	176	N/A
Theft From Coin Operated Ma	2	N/A
Theft From Motor Vehicle	26	N/A
Theft of Motor Vehicle Parts/A	10	N/A
Weapon Law Violations	1	N/A

West Virginia University -Police Index Offense Count 245 Crime Rate Population

Westover PD

Offense	Crime Rate (per 1,000 persons)
13	3.31
32	8.14
1	0.25
29	7.38
5	1.27
54	13.73
1	0.25
2	0.51
4	1.02
2	0.51
10	2.54
1	0.25
7	1.78
16	4.07
	13 32 1 29 5 54 1 2 4 2 10 1

Simple Assault	28	7.12
Theft From Building	4	1.02
Theft From Motor Vehicle	14	3.56
Theft of Motor Vehicle Parts/A	6	1.53
Weapon Law Violations	1	0.25

Index Offense Count Crime Rate Population Westover PD 33.57 3,932 **Index Offense Crime Rate Population** 2,405 28.88 83,285

Monongalia

Monroe

Alderson PD

Offense	Offense	Crime Rate	e (per 1,000 per	sons)
Motor Vehicle Theft	1	0.92		
	Inday Offer	see Count	Crimo Pato	Popul

Crime Rate **Population** Index Offense Count Alderson PD 0.92 1,085

DNR - 4 - Monroe

Offense Offense Crime Rate (per 1,000 persons) **Drug/Narcotic Violations** 3

Crime Rate Index Offense Count Population DNR - 4 - Monroe

Monroe Co SO

Offense	Offense	Crime Rate (per 1,000 persons)
Aggravated Assault	9	0.64
All Other Larceny	18	1.28
Burglary/Breaking & Entering	3	0.21
Destruction/Damage/Vandalis	10	0.71
Intimidation	6	0.43
Motor Vehicle Theft	1	0.07
Simple Assault	39	2.78
Theft From Building	4	0.29
Theft From Motor Vehicle	1	0.07
Theft of Motor Vehicle Parts/A	1	0.07
Weapon Law Violations	1	0.07

Index Offense Count Crime Rate Population Monroe Co SO 14,027 2.64

Peterstown PD

Offense	Offense	Crime Rate (per 1,000 persons)
Destruction/Damage/Vandalis	1	2.02
Drug/Narcotic Violations	1	2.02
Simple Assault	2	4.04

Peterstown PD	Index Offense Count 0		Crime Rate 0.00	Population 495
Union SP				
Offense	Offense	Crime Rate	(per 1,000 per	sons)
Aggravated Assault	10	N/	Ά	
All Other Larceny	20	N/	Ά	
Burglary/Breaking & Entering	42	N/	Ά	
Counterfeiting/Forgery	10	N/	Ά	
Destruction/Damage/Vandalis	26	N/	Ά	
Drug/Narcotic Violations	5	N/	Ά	
Embezzlement	1	N/	Ά	
False Pretenses/Swindle/Conf	2	N/	Ά	
Forcible Rape	2	N/	Ά	
Intimidation	7	N/	Ά	
Motor Vehicle Theft	5	N/	Ά	
Robbery	1	N/	Ά	
Sexual Assault With An Objec	4	N/	Ά	
Shoplifting	2	N/	Ά	
Simple Assault	29	N/	Ά	
Stolen Property Offenses	1	N/	Ά	
Theft From Building	21	N/	Ά	
Theft From Motor Vehicle	23	N/	Ά	
Theft of Motor Vehicle Parts/A	3	N/	Ά	
Weapon Law Violations	2	N/	Ά	
	Inday Offa	nco Count	Crimo Bato	Population
Union SP	Index Offe 12		<u>Crime Rate</u>	<u>r opulation</u>
Mana	<u>Inc</u>	lex Offense	Crime Rate	Population
Monroe	167		10.70	15,607

Morgan

Berkeley Springs SP

Offense	Offense	Crime Rate (per 1,000 persons)
Aggravated Assault	5	N/A
All Other Larceny	21	N/A
Arson	1	N/A
Burglary/Breaking & Entering	41	N/A
Counterfeiting/Forgery	4	N/A
Destruction/Damage/Vandalis	46	N/A
Drug/Narcotic Violations	7	N/A
False Pretenses/Swindle/Conf	3	N/A
Forcible Fondling	3	N/A
Forcible Sodomy	1	N/A
Intimidation	10	N/A
Motor Vehicle Theft	13	N/A

Sexual Assault With An Objec	1	N/	Δ	
Shoplifting	1	N/		
Simple Assault	29	N/.		
Statutory Rape	2	N/	A	
Stolen Property Offenses	3	N/	A	
Theft From Building	9	N/	A	
Theft From Motor Vehicle	11	N/	A	
Theft of Motor Vehicle Parts/A	23	N/	A	
Weapon Law Violations	3	N/	A	
Berkeley Springs SP	Index Offe 12	nse Count 4	Crime Rate	<u>Population</u>
DNR - 2 - Morgan				
Offense	Offense	Crima Rata	(per 1,000 per	eone)
False Pretenses/Swindle/Conf	3	N/		30113)
	3	IN/	A	
DNR - 2 - Morgan	Index Offe 0	nse Count	Crime Rate	<u>Population</u>
Morgan Co SO				
Offense	Offense	Crime Rate	(per 1,000 per	sons)
Aggravated Assault	9	0.6	64	
All Other Larceny	53	3.7	74	
Arson	1	0.0	07	
Burglary/Breaking & Entering	30	2.1	12	
Counterfeiting/Forgery	3	0.2	21	
Credit Card/Automatic Teller I	1	0.0	07	
Destruction/Damage/Vandalis	104	7.3	34	
Drug/Narcotic Violations	7	0.4		
False Pretenses/Swindle/Conf	2	0.1		
Forcible Rape Intimidation	4	0.2		
Kidnaping/Abduction	20	1.4		
Motor Vehicle Theft	2 12	0.1		
Purse-snatching	2	0.8 0.1		
Robbery	1	0.0		
Shoplifting	3	0.2		
Simple Assault	56	3.9		
Stolen Property Offenses	2	0.1		
Theft From Building	2	0.1		
Theft From Motor Vehicle	10	0.7	71	
Theft of Motor Vehicle Parts/A	6	0.4	12	
Weapon Law Violations	1	0.0	07	
	Index Offe	nse Count	Crime Rate	Population
Morgan Co SO	13		9.32	14,161
	Inc	dex Offense	Crime Rate	Population
Morgan		256	18.08	14,161
				•

NICHOLAS

Central WV Drug				
Offense	Offense	Crime Rate	e (per 1,000 per	sons)
Aggravated Assault	1	N	/A	
Burglary/Breaking & Entering	1	N	/A	
Counterfeiting/Forgery	1	N/A		
Drug/Narcotic Violations	6	N/A		
False Pretenses/Swindle/Conf	1	N	/A	
Impersonation	1	N	/A	
Sexual Assault With An Objec	1	N	/A	
Weapon Law Violations	1	N	/A	
Central WV Drug	Index Offe 2	nse Count	Crime Rate	<u>Population</u>
DNR - 3 - Nicholas				
Offense	Offense	Crime Rate	e (per 1,000 per	sons)
Drug/Narcotic Violations	1		/A	
	Index Offe	nse Count	Crime Rate	<u>Population</u>
DNR - 3 - Nicholas	0			
FIRE MARSHAL - NICH	IOLAS			
Offense	Offense	Crime Rate	e (per 1,000 per	sons)
Arson	6	N	/A	
FIDE MADSHAL - NICHOLAS		nse Count	Crime Rate	<u>Population</u>
FIRE MARSHAL - NICHOLAS	Index Offe 0		Crime Rate	<u>Population</u>
Nicholas Co SO	0			
Nicholas Co SO Offense			Crime Rate e (per 1,000 per	
Nicholas Co SO Offense Aggravated Assault	0	Crime Rate		
Nicholas Co SO Offense Aggravated Assault All Other Larceny	Offense	Crime Rate	e (per 1,000 per	
Nicholas Co SO Offense Aggravated Assault All Other Larceny Arson	Offense	Crime Rate	e (per 1,000 per .25	
Nicholas Co SO Offense Aggravated Assault All Other Larceny Arson Burglary/Breaking & Entering	Offense 26 77 4 93	Crime Rate 1 3 0 4	e (per 1,000 per .25 .71 .19 .48	
Nicholas Co SO Offense Aggravated Assault All Other Larceny Arson Burglary/Breaking & Entering Counterfeiting/Forgery	Offense 26 77 4 93 15	Crime Rate 1 3 0 4	e (per 1,000 per .25 .71 .19 .48	
Nicholas Co SO Offense Aggravated Assault All Other Larceny Arson Burglary/Breaking & Entering Counterfeiting/Forgery Credit Card/Automatic Teller I	Offense 26 77 4 93 15 2	Crime Rate 1 3 0 4 0 0	e (per 1,000 per .25 .71 .19 .48 .72	
Nicholas Co SO Offense Aggravated Assault All Other Larceny Arson Burglary/Breaking & Entering Counterfeiting/Forgery Credit Card/Automatic Teller I Destruction/Damage/Vandalis	Offense 26 77 4 93 15 2 187	Crime Rate 1 3 0 4 0 9	e (per 1,000 per .25 .71 .19 .48 .72 .10	
Nicholas Co SO Offense Aggravated Assault All Other Larceny Arson Burglary/Breaking & Entering Counterfeiting/Forgery Credit Card/Automatic Teller I Destruction/Damage/Vandalis Drug Equipment Violations	Offense 26 77 4 93 15 2 187 13	Crime Rate 1 3 0 4 0 9	e (per 1,000 per 25 71 .19 .48 .72 .10 .00	
Nicholas Co SO Offense Aggravated Assault All Other Larceny Arson Burglary/Breaking & Entering Counterfeiting/Forgery Credit Card/Automatic Teller I Destruction/Damage/Vandalis Drug Equipment Violations Drug/Narcotic Violations	Offense 26 77 4 93 15 2 187 13 51	Crime Rate 1 3 0 4 0 9 0 2	e (per 1,000 per .25 .71 .19 .48 .72 .10 .00 .63	
Nicholas Co SO Offense Aggravated Assault All Other Larceny Arson Burglary/Breaking & Entering Counterfeiting/Forgery Credit Card/Automatic Teller I Destruction/Damage/Vandalis Drug Equipment Violations Drug/Narcotic Violations Embezzlement	Offense 26 77 4 93 15 2 187 13 51 1	Crime Rate 1 3 0 4 0 9 0 2	e (per 1,000 per 25 .71 .19 .48 .72 .10 .00 .63 .45	
Nicholas Co SO Offense Aggravated Assault All Other Larceny Arson Burglary/Breaking & Entering Counterfeiting/Forgery Credit Card/Automatic Teller I Destruction/Damage/Vandalis Drug Equipment Violations Drug/Narcotic Violations Embezzlement False Pretenses/Swindle/Conf	Offense 26 77 4 93 15 2 187 13 51 1 22	Crime Rate 1 3 0 4 0 9 0 2 0 1	e (per 1,000 per .25 .71 .19 .48 .72 .10 .00 .63 .45 .05	
Nicholas Co SO Offense Aggravated Assault All Other Larceny Arson Burglary/Breaking & Entering Counterfeiting/Forgery Credit Card/Automatic Teller I Destruction/Damage/Vandalis Drug Equipment Violations Drug/Narcotic Violations Embezzlement False Pretenses/Swindle/Conf	Offense 26 77 4 93 15 2 187 13 51 1 22 1	Crime Rate 1. 3. 0. 4. 0. 9. 0. 2. 0. 1. 0.	e (per 1,000 per 25 .71 .19 .48 .72 .10 .00 .63 .45 .05	
Nicholas Co SO Offense Aggravated Assault All Other Larceny Arson Burglary/Breaking & Entering Counterfeiting/Forgery Credit Card/Automatic Teller I Destruction/Damage/Vandalis Drug Equipment Violations Drug/Narcotic Violations Embezzlement False Pretenses/Swindle/Conf Forcible Fondling Forcible Rape	Offense 26 77 4 93 15 2 187 13 51 1 22 1 6	Crime Rate 1 3 0 4 0 9 0 2 0 1 0 0	e (per 1,000 per 25 71 .19 .48 .72 .10 .00 .63 .45 .05 .06	
Nicholas Co SO Offense Aggravated Assault All Other Larceny Arson Burglary/Breaking & Entering Counterfeiting/Forgery Credit Card/Automatic Teller I Destruction/Damage/Vandalis Drug Equipment Violations Drug/Narcotic Violations Embezzlement False Pretenses/Swindle/Conf Forcible Fondling Forcible Sodomy	Offense 26 77 4 93 15 2 187 13 51 1 22 1 6 2	Crime Rate 1. 3. 0. 4. 0. 9. 0. 2. 0. 1. 0. 0. 0. 0. 0. 0. 0. 0. 0. 0. 0. 0. 0.	e (per 1,000 per 25 .71 .19 .48 .72 .10 .00 .63 .45 .05 .06 .05	
Nicholas Co SO Offense Aggravated Assault All Other Larceny Arson Burglary/Breaking & Entering Counterfeiting/Forgery Credit Card/Automatic Teller I Destruction/Damage/Vandalis Drug Equipment Violations Drug/Narcotic Violations Embezzlement False Pretenses/Swindle/Conf Forcible Fondling Forcible Rape Forcible Sodomy Intimidation	Offense 26 77 4 93 15 2 187 13 51 1 22 1 6 2 53	Crime Rate 1 3 0 4 0 9 0 2 0 1 0 0 0 2	e (per 1,000 per 25 71 .19 .48 .72 .10 .00 .63 .45 .05 .06 .05 .29 .10	
Nicholas Co SO Offense Aggravated Assault All Other Larceny Arson Burglary/Breaking & Entering Counterfeiting/Forgery Credit Card/Automatic Teller I Destruction/Damage/Vandalis Drug Equipment Violations Drug/Narcotic Violations Embezzlement False Pretenses/Swindle/Conf Forcible Fondling Forcible Rape Forcible Sodomy Intimidation Kidnaping/Abduction	Offense 26 77 4 93 15 2 187 13 51 1 22 1 6 2 53 1	Crime Rate 1. 3 0 4 0 9 0 1 0 0 2 0 0 2 0 0 2 0 0 0 0 0	e (per 1,000 per 25	
Nicholas Co SO Offense Aggravated Assault All Other Larceny Arson Burglary/Breaking & Entering Counterfeiting/Forgery Credit Card/Automatic Teller I Destruction/Damage/Vandalis Drug Equipment Violations Drug/Narcotic Violations Embezzlement False Pretenses/Swindle/Conf Forcible Fondling Forcible Rape Forcible Sodomy Intimidation	Offense 26 77 4 93 15 2 187 13 51 1 22 1 6 2 53	Crime Rate 1 3 0 4 0 9 0 2 0 1 0 0 2 0 1 1 0 1 1 1 1 1 1 1 1 1	e (per 1,000 per 25 71 .19 .48 .72 .10 .00 .63 .45 .05 .06 .05 .29 .10	

Pocket-picking	2	0.	.10	
Sexual Assault With An Objec	1	0.	.05	
Shoplifting	26	1.		
Simple Assault	165	7.		
Stolen Property Offenses	10	0.		
Theft From Building	63	3.03		
Theft From Coin Operated Ma	4	0.19		
Theft From Motor Vehicle	40	1.	.93	
Theft of Motor Vehicle Parts/A	21	1.	.01	
Weapon Law Violations	5	0.	.24	
Nicholas Co SO	Index Offe 39	nse Count 4	Crime Rate 18.96	Population 20,777
Richwood PD				
Offense	Offense	Crimo Bote	a (nor 1 000 nor	rans)
Destruction/Damage/Vandalis			e (per 1,000 per	50115)
Drug/Narcotic Violations	1	•	42	
Shoplifting	4	-	.66	
Simple Assault	3	-	.25	
Theft From Building	1	•	.42	
mont i fom Bananig	2	U.	.83	
Richwood PD	Index Offe 5	nse Count	Crime Rate 2.08	Population 2,406
Richwood SP				
Offense	Offense	Crime Rate	e (per 1,000 per	sons)
All Other Larceny	2	N	/A	<u> </u>
Burglary/Breaking & Entering	5	N	/A	
Counterfeiting/Forgery	2	N	/A	
Credit Card/Automatic Teller I	1	N	/A	
Destruction/Damage/Vandalis	4	N	/A	
Drug Equipment Violations	2	N	/A	
Drug/Narcotic Violations	15	N	/A	
Embezzlement	1	N	/A	
False Pretenses/Swindle/Conf	1	N	/A	
Motor Vehicle Theft	1	N	/A	
Pornography/Obscene Materia	1	N	/A	
Shoplifting	2	N	/A	
Simple Assault	2	N	/A	
Theft of Motor Vehicle Parts/A	8	N	/A	
Weapon Law Violations	1	N	/A	
Richwood SP	Index Offe 18	nse Count 3	Crime Rate	<u>Population</u>
Summersville PD				
Offense	Offense	Crime Rate	e (per 1,000 per	rsons)
All Other Larceny	24		.17	
Arson	4 4	7.	.11	

2

Arson

94

0.60

Durgland Dracking & Entaring		
Burglary/Breaking & Entering	17	5.08
Counterfeiting/Forgery	17	5.08
Credit Card/Automatic Teller I	1	0.30
Destruction/Damage/Vandalis	40	11.96
Drug Equipment Violations	1	0.30
Drug/Narcotic Violations	60	17.94
Embezzlement	1	0.30
False Pretenses/Swindle/Conf	12	3.59
Forcible Rape	1	0.30
Intimidation	16	4.78
Motor Vehicle Theft	6	1.79
Purse-snatching	1	0.30
Shoplifting	36	10.76
Simple Assault	24	7.17
Stolen Property Offenses	7	2.09
Theft From Building	3	0.90
Theft From Coin Operated Ma	2	0.60
Theft From Motor Vehicle	17	5.08
Theft of Motor Vehicle Parts/A	2	0.60
Weapon Law Violations	4	1.20

	Index Offense Count	Crime Rate	Population
Summersville PD	109	32.59	3,345

Summersville SP

Offense	Offense	Crime Rate (per 1,000 persons)
Aggravated Assault	5	N/A
All Other Larceny	14	N/A
Arson	2	N/A
Burglary/Breaking & Entering	27	N/A
Counterfeiting/Forgery	9	N/A
Credit Card/Automatic Teller I	2	N/A
Destruction/Damage/Vandalis	36	N/A
Drug/Narcotic Violations	9	N/A
Embezzlement	1	N/A
False Pretenses/Swindle/Conf	6	N/A
Forcible Sodomy	1	N/A
Impersonation	1	N/A
Intimidation	3	N/A
Kidnaping/Abduction	1	N/A
Motor Vehicle Theft	12	N/A
Purse-snatching	1	N/A
Robbery	1	N/A
Sexual Assault With An Objec	2	N/A
Shoplifting	1	N/A
Simple Assault	20	N/A
Statutory Rape	1	N/A
Stolen Property Offenses	2	N/A

Theft From Building Theft From Motor Vehicle Theft of Motor Vehicle Parts/A	2 5 17	N/ N/ N/	Ά	
Summersville SP	Index Offe 85		Crime Rate	<u>Population</u>
Nicholas	<u>Inc</u>	dex Offense 613	Crime Rate 23.11	Population 26,528

Ohio

Onio				
Bethlehem PD	0#****	Oriena Bat	- (4 000	
Offense All Other Larceny	Offense		e (per 1,000 per	sons)
•	1		.38	
Destruction/Damage/Vandalis	3	-	.14	
Simple Assault	3	-	.14	
Theft From Building Theft From Motor Vehicle	3	-	.14	
Theft of Motor Vehicle Parts/A	5		.91	
Their of Motor Vehicle Parts/A	1	0	.38	
	Index Offe	nse Count	Crime Rate	Population
Bethlehem PD	10		3.81	2,622
DNR - 1 - Ohio				
Offense	Offense	Crime Rat	e (per 1,000 per	rsons)
Weapon Law Violations	1	N	I/A	
	Index Offe	nse Count	Crime Rate	Population
DNR - 1 - Ohio	0	noc oount	<u>orme rate</u>	<u>r opulation</u>
FIRE MARSHAL - OHIO	1			
Offense	Offense	Crime Rat	e (per 1,000 per	sons)
Arson	4	N	//A	
	In day Offe	0	Crime Date	Donulation
FIRE MARSHAL - OHIO	Index Offe 0	nse Count	Crime Rate	<u>Population</u>
	Ū			
Ohio Co SO				
Offense	Offense	Crime Rat	e (per 1,000 per	rsons)
Aggravated Assault	24	2	.19	
All Other Larceny	10	0	.91	
Arson	4	0	.36	
Burglary/Breaking & Entering	33	3	.01	
Counterfeiting/Forgery	5	0	.46	
Credit Card/Automatic Teller I	2	0	.18	
Destruction/Damage/Vandalis	63	5	.74	
Drug/Narcotic Violations	20	1	.82	
Embezzlement	2	0	.18	
False Pretenses/Swindle/Conf	5	0	.46	
Forcible Fondling	1	0	.09	

Forcible Sodomy	1	0.09
Intimidation	42	3.83
Kidnaping/Abduction	2	0.18
Motor Vehicle Theft	12	1.09
Prostitution	2	0.18
Robbery	3	0.27
Sexual Assault With An Objec	3	0.27
Shoplifting	2	0.18
Simple Assault	71	6.47
Statutory Rape	2	0.18
Stolen Property Offenses	4	0.36
Theft From Building	9	0.82
Theft From Coin Operated Ma	1	0.09
Theft From Motor Vehicle	19	1.73
Theft of Motor Vehicle Parts/A	2	0.18
Weapon Law Violations	5	0.46
Ohio Co SO	Index Offense	Count Cri

Population rime Rate 10,971 10.48 Ohio Co SO 115

tf Ohio Valley Drug & Vio Crime

Offense	Offense	Crime Rate (per 1,000 persons)
Drug/Narcotic Violations	6	N/A

Index Offense Count Crime Rate Population tf Ohio Valley Drug & Vio Crime

West Liberty College

Offense	Offense	Crima Data (nor 1 000 norgana)
Offense	Offense	Crime Rate (per 1,000 persons)
Aggravated Assault	1	N/A
Burglary/Breaking & Entering	2	N/A
Counterfeiting/Forgery	1	N/A
Destruction/Damage/Vandalis	9	N/A
Drug/Narcotic Violations	1	N/A
Motor Vehicle Theft	1	N/A
Purse-snatching	2	N/A
Theft From Building	38	N/A
Theft From Motor Vehicle	4	N/A
Theft of Motor Vehicle Parts/A	1	N/A

Index Offense Count Crime Rate **Population West Liberty College** 49

Wheeling SP

Offense	Offense	Crime Rate (per 1,000 persons)
Aggravated Assault	6	N/A
All Other Larceny	17	N/A
Arson	1	N/A
Burglary/Breaking & Entering	10	N/A
Counterfeiting/Forgery	1	N/A

Credit Card/Automatic Teller I	1	N/A
Destruction/Damage/Vandalis	29	N/A
Drug Equipment Violations	1	N/A
Drug/Narcotic Violations	13	N/A
False Pretenses/Swindle/Conf	4	N/A
Forcible Fondling	1	N/A
Forcible Rape	1	N/A
Forcible Sodomy	1	N/A
Intimidation	5	N/A
Motor Vehicle Theft	4	N/A
Simple Assault	16	N/A
Stolen Property Offenses	3	N/A
Theft From Building	1	N/A
Theft From Motor Vehicle	4	N/A
Theft of Motor Vehicle Parts/A	23	N/A

Pendleton

Franklin SP

Offense	Offense	Crime Rate (per 1,000 persons)
Aggravated Assault	4	N/A
All Other Larceny	13	N/A
Arson	1	N/A
Burglary/Breaking & Entering	9	N/A
Destruction/Damage/Vandalis	36	N/A
Drug/Narcotic Violations	9	N/A
False Pretenses/Swindle/Conf	4	N/A
Forcible Rape	2	N/A
Intimidation	5	N/A
Motor Vehicle Theft	4	N/A
Purse-snatching	1	N/A
Robbery	1	N/A
Sexual Assault With An Objec	1	N/A
Shoplifting	1	N/A
Simple Assault	53	N/A
Stolen Property Offenses	1	N/A
Theft From Building	2	N/A
Theft From Motor Vehicle	2	N/A
Theft of Motor Vehicle Parts/A	4	N/A
Weapon Law Violations	3	N/A

Franklin SP Index Offense Count Crime Rate Population

Pendleton

43

PLEASANTS

FIRE	MARSHAL	- PI F	ΔΟΔ	PTM
FIRE	IVIAROHAL	. - PLC	AOA.	1 7 1 7

Offense	Offense	Crime Rate (per 1,000 persons)
Arson	1	NI/A

N/A

FIRE MARSHAL - PLEASANTS

Index Offense Count Crime Rate Population

Pleasants Co SO

Offense	Offense	Crime Rate (per 1,000 persons)
Burglary/Breaking & Entering	1	0.18
Destruction/Damage/Vandalis	1	0.18
Simple Assault	1	0.18

Index Offense Count Crime Rate **Population Pleasants Co SO** 0.18 5,608

St Marys PD

Offense	Offense	Crime Rate (per 1,000 persons)
Aggravated Assault	4	1.99
All Other Larceny	6	2.99
Burglary/Breaking & Entering	8	3.99
Counterfeiting/Forgery	3	1.49
Drug/Narcotic Violations	5	2.49
Embezzlement	1	0.50
False Pretenses/Swindle/Conf	2	1.00
Intimidation	1	0.50
Pocket-picking	1	0.50
Simple Assault	6	2.99
Theft From Building	2	1.00
Theft From Coin Operated Ma	2	1.00
Theft From Motor Vehicle	2	1.00
Weapon Law Violations	1	0.50

Index Offense Count Crime Rate Population St Marys PD 12.46 2,007

St Marys SP

Offense	Offense	Crime Rate (per 1,000 persons)
Aggravated Assault	3	N/A
All Other Larceny	1	N/A
Burglary/Breaking & Entering	1	N/A
Counterfeiting/Forgery	4	N/A
Destruction/Damage/Vandalis	6	N/A
Drug/Narcotic Violations	6	N/A
False Pretenses/Swindle/Conf	3	N/A

Forcible Fondling	2	N/A
Motor Vehicle Theft	1	N/A
Sexual Assault With An Objec	1	N/A
Simple Assault	8	N/A
Statutory Rape	2	N/A
Stolen Property Offenses	1	N/A
Theft From Building	3	N/A
Theft From Motor Vehicle	1	N/A
Weapon Law Violations	1	N/A

Index Offense Count Crime Rate **Population** St Marys SP 10

Index Offense **Crime Rate Population Pleasants** 36 4.73 7,615

POCAHONTAS

FIRE MARSHAL - POCAHONTAS

Offense	Offense	Crime Rate (per 1,000 persons)	
Arson	1	N/A	

Index Offense Count Crime Rate **Population FIRE MARSHAL - POCAHONTAS**

Marlinton PD

Offense	Crime Rate (per 1,000 persons)
2	1.70
3	2.55
7	5.95
10	8.50
8	6.80
	2 3 7 10

Index Offense Count Crime Rate Population Marlinton PD 12 10.20 1,176

Marlinton SP

Offense	Offense	Crime Rate (per 1,000 persons)
Aggravated Assault	8	N/A
All Other Larceny	21	N/A
Arson	1	N/A
Burglary/Breaking & Entering	23	N/A
Counterfeiting/Forgery	4	N/A
Destruction/Damage/Vandalis	45	N/A
Drug/Narcotic Violations	26	N/A
Embezzlement	1	N/A
False Pretenses/Swindle/Conf	5	N/A
Intimidation	12	N/A
Motor Vehicle Theft	6	N/A
Pocket-picking	1	N/A

Robbery	1	N/A
Simple Assault	36	N/A
Stolen Property Offenses	1	N/A
Theft From Building	7	N/A
Theft From Coin Operated Ma	1	N/A
Theft From Motor Vehicle	3	N/A
Theft of Motor Vehicle Parts/A	2	N/A
Weapon Law Violations	4	N/A

Marlinton SP Topulation Crime Rate Population Population

Pocahontas Co SO

Offense	Offense	Crime Rate (per 1,000 persons)
Aggravated Assault	3	0.38
All Other Larceny	12	1.53
Burglary/Breaking & Entering	26	3.32
Counterfeiting/Forgery	1	0.13
Credit Card/Automatic Teller I	1	0.13
Destruction/Damage/Vandalis	36	4.60
Drug/Narcotic Violations	12	1.53
False Pretenses/Swindle/Conf	1	0.13
Intimidation	1	0.13
Motor Vehicle Theft	2	0.26
Shoplifting	1	0.13
Simple Assault	33	4.22
Theft From Building	5	0.64
Theft From Coin Operated Ma	1	0.13
Theft From Motor Vehicle	5	0.64
Theft of Motor Vehicle Parts/A	1	0.13
Weapon Law Violations	1	0.13

Preston

DNR - 1 - Preston

Offense	Offense	Crime Rat	e (per 1,000 per	rsons)
False Pretenses/Swindle/Conf	2	N	I/A	
Weapon Law Violations	7	N	/A	
	Index Offe	ense Count	Crime Rate	Population
DNR - 1 - Preston	0)		

FIRE MARSHAL - PRESTON

Offense Crime Rate (per 1,000 persons)

Arson 4 N/A

FIRE MARSHAL - PRESTON	Index Offense Count 0		Crime Rate	<u>Population</u>
Kingwood PD				
Offense	Offense	Crime Rat	e (per 1,000 per	sons)
All Other Larceny	1		.34	
Burglary/Breaking & Entering	1		.34	
Counterfeiting/Forgery	1		.34	
Destruction/Damage/Vandalis	2		.68	
Motor Vehicle Theft	1	0	.34	
Shoplifting	1		.34	
Simple Assault	4		.37	
Theft From Motor Vehicle	1		.34	
Weapon Law Violations	1		.34	
		nse Count	Crime Rate	Population
Kingwood PD	5		1.71	2,929
Kingwood SP				
Offense	Offense	Crime Rat	e (per 1,000 per	sons)
Aggravated Assault	5	N	/A	
All Other Larceny	44	N	/A	
Arson	1	N	/A	
Burglary/Breaking & Entering	22	N	/A	
Counterfeiting/Forgery	6	N	/A	
Destruction/Damage/Vandalis	44	N	/A	
Drug Equipment Violations	1	N	/A	
Drug/Narcotic Violations	13	N	/A	
Embezzlement	1	N	/A	
False Pretenses/Swindle/Conf	9	N	/A	
Forcible Fondling	4	N	/A	
Forcible Rape	1	N	/A	
Impersonation	1	N	/A	
Intimidation	3	N	/A	
Motor Vehicle Theft	13	N	/A	
Pocket-picking	1	N	/A	
Purse-snatching	3	N	/A	
Robbery	2	N	/A	
Sexual Assault With An Objec	1	N	/A	
Simple Assault	51	N	/A	
Statutory Rape	1	N	/A	
Theft From Building	1	N	/A	
Theft From Motor Vehicle	3	N	/A	
Theft of Motor Vehicle Parts/A	3	N	/A	
Weapon Law Violations	1	N	/A	
Kingwood SP	Index Offe 98	nse Count 3	Crime Rate	<u>Population</u>

Masontown PD

Masontown PD				
Offense	Offense	Crime Rate (per 1,000 persons)		
Burglary/Breaking & Entering	1	1.55		
	Index Offe	nse Count	Crime Rate	<u>Population</u>
Masontown PD	1 1.55 644			
Preston Co SO				
Offense	Offense		e (per 1,000 per	sons)
Aggravated Assault	10	0.	43	
All Other Larceny	33	1.42		
Arson	2	0.09		
Burglary/Breaking & Entering	36	1.55		
Counterfeiting/Forgery	6	0.26		
Credit Card/Automatic Teller I	1	0.04		
Destruction/Damage/Vandalis	44	1.90		
Drug/Narcotic Violations	6	0.26		
Embezzlement	1	0.04		
False Pretenses/Swindle/Conf	13	0.56		
Intimidation	9	0.39		
Motor Vehicle Theft	10	0.43		
Simple Assault	40	1.73		
Stolen Property Offenses	3	0.13		
Theft From Building	14	0.60		
Theft From Coin Operated Ma	5	0.22		
Theft From Motor Vehicle	9	0.39		
Theft of Motor Vehicle Parts/A	3	0.13		
Weapon Law Violations	2	0.	09	
	Index Offense Co		e Count Crime Rate	
Preston Co SO	120		5.18	23,175
Rowlesburg PD				
Offense	Offense	Crime Rate (per 1,000 per		sons)
All Other Larceny	1	1.	63	
Burglary/Breaking & Entering	2	3.26		
Destruction/Damage/Vandalis	3	4.89		
Drug/Narcotic Violations	3	4.89		
Intimidation	2	3.26		
Simple Assault	2	3.26		
Weapon Law Violations	1	1.63		
	Index Offe	nse Count	Crime Rate	<u>Population</u>
Rowlesburg PD	3		4.89	614
Terra Alta PD				
Offense	Offense	Crime Rate (per 1,000 persons)		
Aggravated Assault	2	1.36		
All Other Larceny	2	1.36		
Burglary/Breaking & Entering	2	1.	36	

0.68
4.77
0.68
1.36
5.45
0.68

Terra Alta PD
7
Crime Rate 4.77
1,468

Population 1,468

Preston
234
8.12
28,830

Putnam

DNR - 5 - Putnam

Offense	Offense	Crime Rate	e (per 1,000 per	rsons)
Drug/Narcotic Violations	3	N	/A	
Simple Assault	1	N	/A	
	Index Offe	nse Count	Crime Rate	<u>Population</u>

FIRE MARSHAL - PUTNAM

Offense	Offense	Crime Rate (per 1,000 persons)
Arson	3	N/A
Weapon Law Violations	1	N/A

FIRE MARSHAL - PUTNAM 0 Crime Rate Population

Hurricane PD

DNR - 5 - Putnam

Offense	Offense	Crime Rate (per 1,000 persons)
Aggravated Assault	3	0.55
All Other Larceny	18	3.27
Arson	2	0.36
Burglary/Breaking & Entering	15	2.73
Counterfeiting/Forgery	5	0.91
Credit Card/Automatic Teller I	3	0.55
Destruction/Damage/Vandalis	92	16.72
Drug/Narcotic Violations	11	2.00
Embezzlement	1	0.18
False Pretenses/Swindle/Conf	1	0.18
Forcible Fondling	1	0.18
Intimidation	20	3.63
Kidnaping/Abduction	1	0.18
Motor Vehicle Theft	12	2.18
Shoplifting	1	0.18
Simple Assault	20	3.63
Stolen Property Offenses	2	0.36

Theft From Building	31	5.63
Theft From Coin Operated Ma	7	1.27
Theft From Motor Vehicle	35	6.36
Theft of Motor Vehicle Parts/A	1	0.18
Weapon Law Violations	3	0.55

Hurricane PD | Index Offense Count | Crime Rate | Population | 22.35 | 5,504

Putnam Co SO

i dilidili oo oo		
Offense	Offense	Crime Rate (per 1,000 persons)
Aggravated Assault	47	1.13
All Other Larceny	333	8.02
Arson	10	0.24
Assisting or Promoting Prosti	1	0.02
Burglary/Breaking & Entering	223	5.37
Counterfeiting/Forgery	61	1.47
Credit Card/Automatic Teller I	4	0.10
Destruction/Damage/Vandalis	283	6.82
Drug Equipment Violations	5	0.12
Drug/Narcotic Violations	4	0.10
Embezzlement	4	0.10
False Pretenses/Swindle/Conf	23	0.55
Forcible Fondling	16	0.39
Forcible Rape	8	0.19
Impersonation	9	0.22
Intimidation	232	5.59
Kidnaping/Abduction	1	0.02
Motor Vehicle Theft	59	1.42
Prostitution	1	0.02
Purse-snatching	2	0.05
Robbery	3	0.07
Shoplifting	27	0.65
Simple Assault	378	9.11
Stolen Property Offenses	2	0.05
Theft From Building	5	0.12
Theft From Coin Operated Ma	2	0.05
Theft From Motor Vehicle	169	4.07
Theft of Motor Vehicle Parts/A	5	0.12
Weapon Law Violations	8	0.19
	Indov Offe	and Count Crime Bate Denu

Putnam Co SO Res Count Crime Rate Population 21.28 Population 41,497

Teays Valley SP

Offense	Offense	Crime Rate (per 1,000 persons)
Aggravated Assault	9	
All Other Larceny	47	N/A
Burglary/Breaking & Entering	22	N/A

Counterfeiting/Forgery	22	N/A
Destruction/Damage/Vandalis	34	N/A
Drug/Narcotic Violations	14	N/A
Embezzlement	4	N/A
False Pretenses/Swindle/Conf	9	N/A
Forcible Fondling	2	N/A
Forcible Rape	1	N/A
Impersonation	2	N/A
Intimidation	11	N/A
Motor Vehicle Theft	11	N/A
Operating/Promoting/Assistin	1	N/A
Robbery	1	N/A
Sexual Assault With An Objec	1	N/A
Shoplifting	12	N/A
Simple Assault	30	N/A
Statutory Rape	1	N/A
Stolen Property Offenses	1	N/A
Theft From Building	4	N/A
Theft From Coin Operated Ma	1	N/A
Theft From Motor Vehicle	12	N/A
Theft of Motor Vehicle Parts/A	17	N/A N/A
in the second se	17	IN/A

Teays Valley SP Index Offense Count Crime Rate Population

137

Winfield PD

Offense	Offense	Crime Rate (per 1,000 persons)
Aggravated Assault	5	2.69
All Other Larceny	12	6.46
Burglary/Breaking & Entering	4	2.15
Destruction/Damage/Vandalis	8	4.31
Drug/Narcotic Violations	1	0.54
Intimidation	3	1.61
Motor Vehicle Theft	2	1.08
Shoplifting	2	1.08
Simple Assault	7	3.77
Theft From Building	3	1.61
Theft From Motor Vehicle	6	3.23

Winfield PD Index Offense Count Crime Rate Population 18.30 1,858

Winfield SP

Offense	Offense	Crime Rate (per 1,000 persons)
Aggravated Assault	6	
All Other Larceny	10	N/A
Burglary/Breaking & Entering	6	N/A
Counterfeiting/Forgery	5	N/A
Credit Card/Automatic Teller I	1	N/A

Destruction/Damage/Vandalis	23	N/A
Drug Equipment Violations	3	N/A
Drug/Narcotic Violations	5	N/A
Embezzlement	1	N/A
False Pretenses/Swindle/Conf	10	N/A
Forcible Fondling	1	N/A
Impersonation	2	N/A
Incest	2	N/A
Intimidation	3	N/A
Motor Vehicle Theft	8	N/A
Murder and Nonnegligent Mar	1	N/A
Pornography/Obscene Materia	1	N/A
Shoplifting	1	N/A
Simple Assault	14	N/A
Statutory Rape	1	N/A
Theft From Building	9	N/A
Theft From Coin Operated Ma	1	N/A
Theft From Motor Vehicle	8	N/A
Theft of Motor Vehicle Parts/A	16	N/A
Weapon Law Violations	1	N/A

Winfield SP 66 Index Offense Count Crime Rate Population

Index Offense Crime Rate Population

Output

Description

Putnam 1,243 25.44 48,859

RALEIGH

BCI - Beckley

Offense	Offense	Crime Rate (per 1,000 persons)
Drug/Narcotic Violations	26	N/A
Weapon Law Violations	1	N/A

BCI - Beckley 0 Crime Rate Population

Beckley PD

Offense	Offense	Crime Rate (per 1,000 persons)
Aggravated Assault	54	3.16
All Other Larceny	465	27.22
Arson	3	0.18
Assisting or Promoting Prosti	1	0.06
Burglary/Breaking & Entering	100	5.85
Counterfeiting/Forgery	70	4.10
Credit Card/Automatic Teller I	8	0.47
Destruction/Damage/Vandalis	426	24.93
Drug Equipment Violations	4	0.23
Drug/Narcotic Violations	130	7.61

Embezzlement	4	0.23
False Pretenses/Swindle/Conf	48	2.81
Forcible Fondling	3	0.18
Forcible Rape	7	0.41
Forcible Sodomy	1	0.06
Impersonation	5	0.29
Incest	3	0.18
Intimidation	16	0.94
Kidnaping/Abduction	3	0.18
Motor Vehicle Theft	49	2.87
Pocket-picking	1	0.06
Purse-snatching	9	0.53
Robbery	10	0.59
Shoplifting	223	13.05
Simple Assault	267	15.63
Statutory Rape	2	0.12
Stolen Property Offenses	6	0.35
Theft From Building	31	1.81
Theft From Coin Operated Ma	6	0.35
Theft From Motor Vehicle	104	6.09
Theft of Motor Vehicle Parts/A	16	0.94
Weapon Law Violations	29	1.70

Beckley PD Index Offense Count 1,075 Crime Rate Population 17,086

Beckley SP

Offense	Offense	Crime Rate (per 1,000 persons)
Aggravated Assault	15	N/A
All Other Larceny	54	N/A
Burglary/Breaking & Entering	57	N/A
Counterfeiting/Forgery	21	N/A
Credit Card/Automatic Teller I	6	N/A
Destruction/Damage/Vandalis	106	N/A
Drug Equipment Violations	1	N/A
Drug/Narcotic Violations	23	N/A
False Pretenses/Swindle/Conf	18	N/A
Forcible Fondling	4	N/A
Forcible Sodomy	2	N/A
Incest	2	N/A
Intimidation	22	N/A
Kidnaping/Abduction	2	N/A
Motor Vehicle Theft	37	N/A
Purse-snatching	3	N/A
Sexual Assault With An Objec	2	N/A
Shoplifting	6	N/A
Simple Assault	56	N/A
Statutory Rape	3	N/A

Stolen Property Offenses	3	N/	Ά	
Theft From Building	12	N/	Α	
Theft From Motor Vehicle	21	N/	Α	
Theft of Motor Vehicle Parts/A	104	N/	Ά	
Weapon Law Violations	4	N/	Ά	
	Index Offe	nse Count	Crime Rate	Population
Beckley SP	30			
DNR - 4 - Raleigh				
Offense	Offense	Crimo Pato	e (per 1,000 per	eone)
Stolen Property Offenses				30113)
Grotell Froperty Chemicas	1	N/	А	
	Index Offe	nse Count	Crime Rate	Population
DNR - 4 - Raleigh	0			
FIRE MARSHAL - Ralei	gh			
Offense	Offense	Crime Rate	(per 1,000 per	sons)
Arson	12	N/	A	
				Danielatian
FIRE MARSHAL - Raleigh	Index Offe 0	nse Count	Crime Rate	<u>Population</u>
	Ū			
Raleigh Co SO				
Offense	Offense	Crime Rate	(per 1,000 per	sons)
Aggravated Assault	5	0.0	08	
All Other Larceny	72	1.3	21	
Arson	3	0.0	05	
Burglary/Breaking & Entering	31	0.	52	
Counterfeiting/Forgery	5	0.0	08	
Destruction/Damage/Vandalis	36	0.0	61	
Drug/Narcotic Violations	3	0.0	05	
False Pretenses/Swindle/Conf	7	0.	12	
Intimidation	26	0.	44	
Motor Vehicle Theft	6	0.	10	
Pocket-picking	1	0.0	02	
Prostitution	1	0.0	02	
Robbery	1	0.0	02	
Shoplifting	7	0.	12	
Simple Assault	64	1.0	08	
Theft From Building	3	0.0	05	
Theft From Motor Vehicle	16	0.:	27	
Theft of Motor Vehicle Parts/A	3	0.0	05	
	Index Offe	nsa Count	Crime Rate	<u>Population</u>
Raleigh Co SO	14:		2.45	59,280
_				•
Rhodell PD	Off	0	(man 4 000	
Offense Theft From Building	Offense		(per 1,000 per	sons)
Theft From Building	1	4.:	29	

Dhadall DD	Index Offer	se Count	Crime Rate 4.29	Population
Rhodell PD	1		4.29	233
Sophia PD				
Offense	Offense	Crime Rate	(per 1,000 per	sons)
Counterfeiting/Forgery	1	0.7	78	
Simple Assault	1	0.	78	
	Index Offer	se Count	Crime Rate	Population
Sophia PD	0		0.00	1,289
tf Tri-Lateral Drug Netv	vork Team	1		
Offense	Offense		(per 1,000 per	sons)
Drug/Narcotic Violations	43	N/		<u>-</u>
Weapon Law Violations	2	N/	Ά	
tf Tri-Lateral Drug Network Tear Turnpike - Raleigh	Index Offer n 0		Crime Rate	<u>Population</u>
Offense	Offense	Crime Rate	(per 1,000 per	sons)
All Other Larceny	2	N/	Ά	
Counterfeiting/Forgery	3	N/	Ά	
Destruction/Damage/Vandalis	8	N/	Ά	
Drug/Narcotic Violations	22	N/	Ά	
Shoplifting	1	N/	Ά	
Stolen Property Offenses	1	N/	Ά	
Theft From Motor Vehicle	1	N/	Ά	
Weapon Law Violations	1	N/	Ά	
Turnpike - Raleigh	Index Offer 4	se Count	Crime Rate	<u>Population</u>
Dalaiah	<u>Ind</u>	ex Offense	Crime Rate	<u>Population</u>
Raleigh	•	1,534	19.69	77,888
Randolph				

Elkins PD Offense Offense Crime Rate (per 1,000 persons) **Aggravated Assault** 30 4.27 **All Other Larceny** 33 4.70 **Arson** 2 0.28 **Burglary/Breaking & Entering** 51 7.26 Counterfeiting/Forgery 13 1.85 **Destruction/Damage/Vandalis** 234 33.32 **Drug Equipment Violations** 1 0.14 **Drug/Narcotic Violations** 2.28 16 **Embezzlement** 1 0.14 False Pretenses/Swindle/Conf 25 3.56

Forcible Fondling	3	0.43
Forcible Rape	1	0.14
Forcible Sodomy	1	0.14
Intimidation	9	1.28
Motor Vehicle Theft	21	2.99
Pocket-picking	1	0.14
Purse-snatching	1	0.14
Robbery	4	0.57
Sexual Assault With An Objec	2	0.28
Shoplifting	33	4.70
Simple Assault	106	15.09
Stolen Property Offenses	5	0.71
Theft From Building	86	12.25
Theft From Coin Operated Ma	2	0.28
Theft From Motor Vehicle	152	21.64
Theft of Motor Vehicle Parts/A	42	5.98
Weapon Law Violations	1	0.14

Elkins PD | Index Offense Count | Crime Rate | Population | 7,023 |

Elkins SP

Offense	Offense	Crime Rate (per 1,000 persons)
Aggravated Assault	16	N/A
All Other Larceny	110	N/A
Arson	3	N/A
Burglary/Breaking & Entering	69	N/A
Counterfeiting/Forgery	44	N/A
Credit Card/Automatic Teller I	2	N/A
Destruction/Damage/Vandalis	161	N/A
Drug/Narcotic Violations	56	N/A
Embezzlement	3	N/A
False Pretenses/Swindle/Conf	15	N/A
Forcible Fondling	9	N/A
Forcible Rape	4	N/A
Forcible Sodomy	2	N/A
Intimidation	14	N/A
Motor Vehicle Theft	20	N/A
Murder and Nonnegligent Mar	1	N/A
Robbery	1	N/A
Sexual Assault With An Objec	3	N/A
Shoplifting	48	N/A
Simple Assault	166	N/A
Statutory Rape	1	N/A
Stolen Property Offenses	8	N/A
Theft From Building	30	N/A
Theft From Coin Operated Ma	1	N/A
Theft From Motor Vehicle	45	N/A

Theft of Motor Vehicle Parts/A	1	1 N/A		
Weapon Law Violations	4	N/A		
Wire Fraud	1	N/	Ά	
Elkins SP	Index Offer 340		Crime Rate	<u>Population</u>
FIRE MARSHAL - RAN	DOLPH			
Offense	Offense	Crime Rate	e (per 1,000 per	sons)
Arson	3	N/	'A	
FIRE MARSHAL - RANDOLPH	Index Offer 0	nse Count	Crime Rate	<u>Population</u>
Randolph Co SO				
Offense	Offense	Crime Rate	e (per 1,000 per	sons)
Aggravated Assault	3	0.	14	
All Other Larceny	3	0.	14	
Burglary/Breaking & Entering	15	0.	70	
Counterfeiting/Forgery	2	0.	09	
Destruction/Damage/Vandalis	15	0.	70	
Drug/Narcotic Violations	2	0.	09	
Forcible Rape	2	0.	09	
Intimidation	1	0.	05	
Kidnaping/Abduction	1	0.	05	
Motor Vehicle Theft	2	0.	09	
Shoplifting	1		05	
Simple Assault	19		89	
Theft From Building	2		09	
Theft From Motor Vehicle	4		19	
Randolph Co SO		nse Count	Crime Rate 1.50	Population 21,377
5	<u>Ind</u>	ex Offense	Crime Rate	Population
Randolph		835	29.40	28,400
Ritchie				
FIRE MARSHAL - Ritch	ie			
Offense	Offense	Crime Rate	e (per 1,000 per	sons)
Arson	3	N/		<u> </u>
FIRE MARSHAL - Ritchie	Index Offer	nse Count	Crime Rate	<u>Population</u>
	U			
Harrisville SP				

N/A N/A

Crime Rate (per 1,000 persons)

N/A

Offense

13

43

1

Offense

Arson

Aggravated Assault

All Other Larceny

Burglary/Breaking & Entering	16	N/A
Counterfeiting/Forgery	39	N/A
Destruction/Damage/Vandalis	25	N/A
Drug Equipment Violations	2	N/A
Drug/Narcotic Violations	32	N/A
Embezzlement	1	N/A
False Pretenses/Swindle/Conf	9	N/A
Forcible Fondling	2	N/A
Impersonation	2	N/A
Intimidation	1	N/A
Kidnaping/Abduction	1	N/A
Motor Vehicle Theft	10	N/A
Shoplifting	1	N/A
Simple Assault	30	N/A
Stolen Property Offenses	1	N/A
Theft From Motor Vehicle	5	N/A
Theft of Motor Vehicle Parts/A	1	N/A
Weapon Law Violations	1	N/A

Harrisville SP 89 Crime Rate Population

Ritchie Co SO

Offense	Offense	Crime Rate (per 1,000 persons)
Aggravated Assault	3	0.41
All Other Larceny	5	0.68
Arson	3	0.41
Burglary/Breaking & Entering	12	1.64
Counterfeiting/Forgery	1	0.14
Destruction/Damage/Vandalis	23	3.15
Drug/Narcotic Violations	4	0.55
False Pretenses/Swindle/Conf	1	0.14
Forcible Fondling	2	0.27
Intimidation	5	0.68
Motor Vehicle Theft	5	0.68
Pocket-picking	1	0.14
Simple Assault	13	1.78
Statutory Rape	1	0.14
Stolen Property Offenses	1	0.14
Theft From Building	10	1.37
Theft From Motor Vehicle	6	0.82

	Index Offense Count	Crime Rate	<u>Population</u>
Ritchie Co SO	42	5.75	7,303
Ditalaia	Index Offense	Crime Rate	Population
Ritchie	131	17.94	7,303

Roane

Roane Co SO

Offense	Offense	Crime Rate (per 1,000 persons)
Aggravated Assault	11	0.84
All Other Larceny	54	4.14
Arson	2	0.15
Burglary/Breaking & Entering	26	1.99
Counterfeiting/Forgery	4	0.31
Destruction/Damage/Vandalis	95	7.28
Drug Equipment Violations	1	0.08
Drug/Narcotic Violations	17	1.30
False Pretenses/Swindle/Conf	1	0.08
Forcible Fondling	2	0.15
Intimidation	4	0.31
Kidnaping/Abduction	1	0.08
Motor Vehicle Theft	10	0.77
Murder and Nonnegligent Mar	1	0.08
Robbery	2	0.15
Shoplifting	1	0.08
Simple Assault	49	3.76
Stolen Property Offenses	2	0.15
Theft From Building	29	2.22
Theft From Motor Vehicle	8	0.61
Theft of Motor Vehicle Parts/A	5	0.38
Weapon Law Violations	11	0.84

Roane Co SO Index Offense Count Crime Rate Population 11.27 13,046

Spencer PD

Offense	Offense	Crime Rate (per 1,000 persons)
Aggravated Assault	6	2.62
All Other Larceny	9	3.92
Burglary/Breaking & Entering	9	3.92
Counterfeiting/Forgery	8	3.49
Destruction/Damage/Vandalis	74	32.27
Drug/Narcotic Violations	1	0.44
Embezzlement	1	0.44
False Pretenses/Swindle/Conf	4	1.74
Intimidation	1	0.44
Motor Vehicle Theft	5	2.18
Murder and Nonnegligent Mar	1	0.44
Shoplifting	28	12.21
Simple Assault	35	15.26
Statutory Rape	1	0.44
Theft From Building	13	5.67
Theft From Coin Operated Ma	3	1.31
Theft From Motor Vehicle	22	9.59

Theft of Motor Vehicle Parts/A	4	1.74
Weapon Law Violations	1	0.44

	Index Offense Count		Population
Spencer PD	100	43.61	2,293

Spencer SP

Offense	Crime Rate (per 1,000 persons)
10	N/A
14	N/A
8	N/A
2	N/A
2	N/A
40	N/A
5	N/A
1	N/A
4	N/A
2	N/A
25	N/A
4	N/A
1	N/A
	10 14 8 2 2 40 5 1 4 2 25 4

	Index Offense Count	Crime Rate	Population
Spencer SP	39		

RoaneIndex OffenseCrime RatePopulation28618.6515,339

Summers

Hinton PD

Offense	Offense	Crime Rate (per 1,000 persons)
Aggravated Assault	8	2.89
All Other Larceny	25	9.03
Arson	2	0.72
Burglary/Breaking & Entering	4	1.44
Counterfeiting/Forgery	1	0.36
Destruction/Damage/Vandalis	13	4.69
Drug/Narcotic Violations	1	0.36
Forcible Fondling	1	0.36
Motor Vehicle Theft	3	1.08
Robbery	4	1.44
Shoplifting	3	1.08
Simple Assault	22	7.95
Theft From Building	1	0.36
Theft From Motor Vehicle	1	0.36
Theft of Motor Vehicle Parts/A	1	0.36
Weapon Law Violations	1	0.36

Hinton PD	Index Offense Count 50		Crime Rate 18.06	Population 2,769
Hinton SP				
Offense	Offense	Crime Rate	(per 1,000 per	sons)
Aggravated Assault	1	N/		
All Other Larceny	11	N/		
Arson	1	N/		
Burglary/Breaking & Entering	24	N/		
Counterfeiting/Forgery	1	N/		
Destruction/Damage/Vandalis	24	N/		
Drug/Narcotic Violations	2	N/		
Intimidation	2	N/		
Motor Vehicle Theft	- 7	N/		
Purse-snatching	1	N/		
Sexual Assault With An Objec	1	N/		
Simple Assault	7	N/		
Statutory Rape	1	N/		
Theft From Building	4	N/		
Theft From Coin Operated Ma	1	N/		
Theft From Motor Vehicle	6	N/		
Theft of Motor Vehicle Parts/A	1	N/		
Weapon Law Violations	1	N/		
	-	- 4,	<i>,</i> ,	
			0: 5:	5 14
Hinton SP		ense Count	Crime Rate	<u>Population</u>
Hinton SP	Index Offe 56		Crime Rate	<u>Population</u>
Summers Co SO	56	6		
Summers Co SO Offense		6	Crime Rate	
Summers Co SO Offense Aggravated Assault	56	Crime Rate		
Summers Co SO Offense Aggravated Assault All Other Larceny	Offense	Crime Rate	(per 1,000 per	
Summers Co SO Offense Aggravated Assault All Other Larceny Arson	Offense	Crime Rate 1.	e (per 1,000 per 22	
Summers Co SO Offense Aggravated Assault All Other Larceny Arson Burglary/Breaking & Entering	Offense 12 15	Crime Rate 1. 1.	(per 1,000 per 22 53	
Summers Co SO Offense Aggravated Assault All Other Larceny Arson Burglary/Breaking & Entering Counterfeiting/Forgery	Offense 12 15 2	Crime Rate 1. 1.	(per 1,000 per 22 53 20	
Summers Co SO Offense Aggravated Assault All Other Larceny Arson Burglary/Breaking & Entering Counterfeiting/Forgery Destruction/Damage/Vandalis	Offense 12 15 2 20	Crime Rate 1. 1. 0.	e (per 1,000 per 22 53 20 04	
Summers Co SO Offense Aggravated Assault All Other Larceny Arson Burglary/Breaking & Entering Counterfeiting/Forgery Destruction/Damage/Vandalis Drug/Narcotic Violations	Offense 12 15 2 20 4	Crime Rate 1. 1. 0. 2. 0.	e (per 1,000 per 22 53 20 04	
Summers Co SO Offense Aggravated Assault All Other Larceny Arson Burglary/Breaking & Entering Counterfeiting/Forgery Destruction/Damage/Vandalis Drug/Narcotic Violations Forcible Fondling	Offense 12 15 2 20 4 8	Crime Rate 1. 1. 0. 2. 0. 1.	e (per 1,000 per 22 53 20 04 41	
Summers Co SO Offense Aggravated Assault All Other Larceny Arson Burglary/Breaking & Entering Counterfeiting/Forgery Destruction/Damage/Vandalis Drug/Narcotic Violations Forcible Fondling Forcible Rape	0ffense 12 15 2 20 4 8 10	6 Crime Rate 1. 1. 0. 2. 0. 1.	e (per 1,000 per 22 53 20 04 41 81	
Summers Co SO Offense Aggravated Assault All Other Larceny Arson Burglary/Breaking & Entering Counterfeiting/Forgery Destruction/Damage/Vandalis Drug/Narcotic Violations Forcible Fondling Forcible Rape Intimidation	Offense 12 15 2 20 4 8 10 1	6 Crime Rate 1. 1. 0. 2. 0. 1.	(per 1,000 per 22 53 20 04 41 81 02 10	
Summers Co SO Offense Aggravated Assault All Other Larceny Arson Burglary/Breaking & Entering Counterfeiting/Forgery Destruction/Damage/Vandalis Drug/Narcotic Violations Forcible Fondling Forcible Rape Intimidation Motor Vehicle Theft	0ffense 12 15 2 20 4 8 10 1	Crime Rate 1. 1. 0. 2. 0. 1. 0. 0.	(per 1,000 per 22 53 20 04 41 81 02 10	
Summers Co SO Offense Aggravated Assault All Other Larceny Arson Burglary/Breaking & Entering Counterfeiting/Forgery Destruction/Damage/Vandalis Drug/Narcotic Violations Forcible Fondling Forcible Rape Intimidation Motor Vehicle Theft Pocket-picking	0ffense 12 15 2 20 4 8 10 1 1 4	Crime Rate 1. 1. 0. 2. 0. 1. 0. 0. 0. 0. 0.	(per 1,000 per 22 53 20 04 41 81 02 10	
Summers Co SO Offense Aggravated Assault All Other Larceny Arson Burglary/Breaking & Entering Counterfeiting/Forgery Destruction/Damage/Vandalis Drug/Narcotic Violations Forcible Fondling Forcible Rape Intimidation Motor Vehicle Theft Pocket-picking Robbery	0ffense 12 15 2 20 4 8 10 1 1 4 6	6 Crime Rate 1. 1. 0. 2. 0. 1. 0. 0. 0. 0. 0. 0. 0. 0.	(per 1,000 per 22 53 20 04 41 81 02 10 10 41	
Summers Co SO Offense Aggravated Assault All Other Larceny Arson Burglary/Breaking & Entering Counterfeiting/Forgery Destruction/Damage/Vandalis Drug/Narcotic Violations Forcible Fondling Forcible Rape Intimidation Motor Vehicle Theft Pocket-picking Robbery Shoplifting	0ffense 12 15 2 20 4 8 10 1 1 4 6 1	Crime Rate 1. 1. 0. 2. 0. 1. 0. 0. 0. 0. 0. 0. 0. 0.	(per 1,000 per 22 53 20 04 41 81 02 10 10 41 61	
Summers Co SO Offense Aggravated Assault All Other Larceny Arson Burglary/Breaking & Entering Counterfeiting/Forgery Destruction/Damage/Vandalis Drug/Narcotic Violations Forcible Fondling Forcible Rape Intimidation Motor Vehicle Theft Pocket-picking Robbery Shoplifting Simple Assault	0ffense 12 15 2 20 4 8 10 1 4 6 1 1	Crime Rate 1. 1. 0. 2. 0. 1. 0. 0. 0. 0. 0. 0. 0. 0. 0. 0.	(per 1,000 per 22 53 20 04 41 81 02 10 41 61	
Summers Co SO Offense Aggravated Assault All Other Larceny Arson Burglary/Breaking & Entering Counterfeiting/Forgery Destruction/Damage/Vandalis Drug/Narcotic Violations Forcible Fondling Forcible Rape Intimidation Motor Vehicle Theft Pocket-picking Robbery Shoplifting Simple Assault Statutory Rape	0ffense 12 15 2 20 4 8 10 1 4 6 1 1 1	Crime Rate 1. 1. 0. 2. 0. 1. 0. 0. 0. 0. 0. 4.	(per 1,000 per 22 53 20 04 41 81 02 10 10 10 10	
Summers Co SO Offense Aggravated Assault All Other Larceny Arson Burglary/Breaking & Entering Counterfeiting/Forgery Destruction/Damage/Vandalis Drug/Narcotic Violations Forcible Fondling Forcible Rape Intimidation Motor Vehicle Theft Pocket-picking Robbery Shoplifting Simple Assault	0ffense 12 15 2 20 4 8 10 1 1 4 6 1 1 1 4 3	Crime Rate 1. 1. 0. 2. 0. 1. 0. 0. 0. 0. 4. 0.	(per 1,000 per 22 53 20 04 41 81 02 10 41 61 10	

2

Weapon Law Violations

0.20

Summers Co SO	Index Offense Count 60	Crime Rate 6.11	Population 9,816	
0	Index Offense	Crime Rate	Population	
Summers	166	13.19	12,585	

Taylor

Burglary/Breaking & Entering

Grafton PD		
Offense	Offense	Crime Rate (per 1,000 persons)
Aggravated Assault	1	0.19
All Other Larceny	4	0.74
Burglary/Breaking & Entering	9	1.67
Counterfeiting/Forgery	1	0.19
Destruction/Damage/Vandalis	2	0.37
Drug/Narcotic Violations	5	0.93
Motor Vehicle Theft	2	0.37
Shoplifting	6	1.11
Simple Assault	4	0.74
Theft From Building	4	0.74
Theft From Motor Vehicle	7	1.30
Weapon Law Violations	1	0.19
Grafton PD	Index Offe 33	S Count Crime Rate Population 5,394
Grafton SP		
Offense	Offense	Crime Rate (per 1,000 persons)
Aggravated Assault	4	N/A
All Other Larceny	2	N/A
Burglary/Breaking & Entering	9	N/A
Counterfeiting/Forgery	10	N/A
Destruction/Damage/Vandalis	15	N/A
Forcible Fondling	2	N/A
Intimidation	1	N/A
Purse-snatching	1	N/A
Sexual Assault With An Objec	1	N/A
Simple Assault	8	N/A
Theft From Building	2	N/A
Theft From Motor Vehicle	4	N/A
Theft of Motor Vehicle Parts/A	5	N/A
Grafton SP	Index Offe 27	
Taylor Co SO		
Offense	Offense	Crime Rate (per 1,000 persons)
All Other Larceny	5	0.47

0.56

Destruction/Damage/Vandalis	6	0.56
Kidnaping/Abduction	1	0.09
Motor Vehicle Theft	1	0.09
Simple Assault	3	0.28
Theft From Building	13	1.21
Theft From Motor Vehicle	5	0.47

Taylor Co SO

Index Offense Count 30 2.79 Population 2.79

Index Offense Crime Rate Population 10,741

Index Offense Population Population 90 5.58 16,135

Tucker

DNR - 1 - Tucker

Offense	Offense	Crime Rat	e (per 1,000 per	rsons)
Drug/Narcotic Violations	1	N	/A	
Weapon Law Violations	1	N	/A	
DNR - 1 - Tucker	Index Offe	ense Count	Crime Rate	<u>Population</u>

FIRE MARSHAL - TUCKER

Offense	Offense Crime Rate (per 1,000 persons)		Offense Crime Rate (per 1,000 persons)	Offense Crime Rate (per 1,000 persons)	rsons)
1	N	/A			
Index Offe	ense Count	Crime Rate	<u>Population</u>		
	1		1 N/A		

Parsons SP

Offense	Offense	Crime Rate (per 1,000 persons
Aggravated Assault	2	N/A
All Other Larceny	22	N/A
Burglary/Breaking & Entering	5	N/A
Counterfeiting/Forgery	3	N/A
Destruction/Damage/Vandalis	36	N/A
Drug Equipment Violations	1	N/A
Drug/Narcotic Violations	6	N/A
False Pretenses/Swindle/Conf	4	N/A
Forcible Fondling	1	N/A
Forcible Sodomy	4	N/A
Impersonation	1	N/A
Intimidation	3	N/A
Motor Vehicle Theft	1	N/A
Simple Assault	27	N/A
Theft From Building	5	N/A
Weapon Law Violations	1	N/A
	Index Offe	ense Count Crime Rate Por

Parsons SP Index Offense Count Crime Rate Population
35

Tucker Co SO

Offense	Offense	Crime Rate (per 1,000 persons)
Aggravated Assault	8	1.39
All Other Larceny	13	2.26
Burglary/Breaking & Entering	2	0.35
Destruction/Damage/Vandalis	17	2.96
Forcible Fondling	2	0.35
Intimidation	1	0.17
Motor Vehicle Theft	1	0.17
Shoplifting	1	0.17
Simple Assault	22	3.83
Statutory Rape	1	0.17
Theft of Motor Vehicle Parts/A	1	0.17
Weapon Law Violations	1	0.17

Tucker Co SO	index Offense Count 26	4.52	5,750
Tueleen	Index Offense	Crime Rate	<u>Population</u>
Tucker	61	10.61	5 750

Tyler

Paden	City	PD
-------	------	----

Offense	Offense	_ Crime Rate (per 1,000 persons)
Drug/Narcotic Violations	1	0.36
Motor Vehicle Theft	1	0.36
Theft From Building	1	0.36

	Index Offense Count	Crime Rate	Population
Paden City PD	2	0.71	2,806

Tyler Co SO

Offense	Offense	Crime Rate (per 1,000 persons)
Aggravated Assault	2	0.29
All Other Larceny	3	0.43
Arson	2	0.29
Burglary/Breaking & Entering	14	2.00
Destruction/Damage/Vandalis	26	3.72
Drug/Narcotic Violations	3	0.43
Embezzlement	1	0.14
Intimidation	1	0.14
Simple Assault	7	1.00
Weapon Law Violations	1	0.14

	Index Offense Count	Crime Rate	<u>Population</u>
Tyler Co SO	19	2.72	6,995

Tyler

Index Offense	Crime Rate	Population
21	2.14	9,801

UPSHUR

BCI -	- Bu	ckha	nnon
-------	------	------	------

Offense	Offense	Crime Rate (per 1,000 persons)
Drug/Narcotic Violations	45	N/A

BCI - Buckhannon 0 Crime Rate Population

Buckhannon PD

Baokilailioni		
Offense	Offense	Crime Rate (per 1,000 persons)
Aggravated Assault	4	0.70
All Other Larceny	10	1.74
Burglary/Breaking & Entering	14	2.43
Counterfeiting/Forgery	7	1.22
Credit Card/Automatic Teller I	3	0.52
Destruction/Damage/Vandalis	30	5.22
Drug/Narcotic Violations	9	1.56
Embezzlement	2	0.35
False Pretenses/Swindle/Conf	6	1.04
Forcible Fondling	3	0.52
Forcible Rape	4	0.70
Forcible Sodomy	1	0.17
Impersonation	1	0.17
Intimidation	3	0.52
Motor Vehicle Theft	4	0.70
Shoplifting	11	1.91
Simple Assault	57	9.91
Stolen Property Offenses	1	0.17
Theft From Building	22	3.83
Theft From Motor Vehicle	13	2.26
Weapon Law Violations	1	0.17

Buckhannon PD 82 Crime Rate Population 5,751

Buckhannon SP

Offense	Offense	Crime Rate (per 1,000 persons)
Aggravated Assault	8	N/A
All Other Larceny	24	N/A
Arson	3	N/A
Burglary/Breaking & Entering	33	N/A
Counterfeiting/Forgery	13	N/A
Credit Card/Automatic Teller I	1	N/A
Destruction/Damage/Vandalis	57	N/A

Drug Equipment Violations	4	N/A
Drug/Narcotic Violations	14	N/A
False Pretenses/Swindle/Conf	1	N/A
Forcible Fondling	3	N/A
Forcible Rape	4	N/A
Forcible Sodomy	1	N/A
Intimidation	21	N/A
Motor Vehicle Theft	10	N/A
Murder and Nonnegligent Mar	2	N/A
Sexual Assault With An Objec	1	N/A
Shoplifting	1	N/A
Simple Assault	48	N/A
Theft From Building	2	N/A
Theft From Motor Vehicle	25	N/A
Theft of Motor Vehicle Parts/A	14	N/A
Weapon Law Violations	3	N/A

Buckhannon SP Index Offense Count Crime Rate Population
123

FIRE MARSHAL - UPSHUR

Offense	Offense	Crime Rat	e (per 1,000 per	rsons)
Arson	4	N	/A	
FIRE MARSHAL - UPSHUR	Index Offe	ense Count	Crime Rate	<u>Population</u>

Upshur Co SO

opsilui co so		
Offense	Offense	Crime Rate (per 1,000 persons)
Aggravated Assault	8	0.45
All Other Larceny	23	1.30
Arson	3	0.17
Burglary/Breaking & Entering	24	1.36
Counterfeiting/Forgery	15	0.85
Credit Card/Automatic Teller I	2	0.11
Destruction/Damage/Vandalis	53	3.00
Drug/Narcotic Violations	1	0.06
Embezzlement	1	0.06
False Pretenses/Swindle/Conf	15	0.85
Forcible Fondling	5	0.28
Forcible Sodomy	1	0.06
Impersonation	2	0.11
Intimidation	6	0.34
Kidnaping/Abduction	1	0.06
Motor Vehicle Theft	9	0.51
Murder and Nonnegligent Mar	1	0.06
Shoplifting	2	0.11
Simple Assault	62	3.51
Statutory Rape	1	0.06

Stolen Property Offenses	1	0.06
Theft From Building	7	0.40
Theft From Coin Operated Ma	2	0.11
Theft From Motor Vehicle	11	0.62
Theft of Motor Vehicle Parts/A	2	0.11
Weapon Law Violations	1	0.06

Upshur Co SOIndex Offense Count
89Crime Rate
5.03Population
17,677

UpshurIndex Offense
294Crime Rate
12.55Population
23,428

Wayne

Ceredo PD

Offense	Offense	Crime Rate (per 1,000 persons)
Aggravated Assault	6	3.65
All Other Larceny	4	2.43
Burglary/Breaking & Entering	5	3.04
Counterfeiting/Forgery	2	1.22
Destruction/Damage/Vandalis	15	9.11
Drug/Narcotic Violations	4	2.43
Forcible Fondling	1	0.61
Motor Vehicle Theft	4	2.43
Robbery	1	0.61
Shoplifting	3	1.82
Simple Assault	9	5.47
Theft From Building	16	9.72
Theft From Motor Vehicle	8	4.86
Weapon Law Violations	1	0.61
	Index Offe	anse Count Crime Rate Poni

Index Offense CountCrime RatePopulationCeredo PD4728.551,646

DNR - 5 - Wayne

Offense Offense Crime Rate (per 1,000 persons)
Drug/Narcotic Violations 3 N/A

DNR - 5 - Wayne Orime Rate Population

O

FIRE MARSHAL - Wayne

Offense	Offense	Crime Rate	e (per 1,000 per	rsons)
Arson	9	N	/A	
Weapon Law Violations	1	N	/A	
FIRE MARSHAL - Wayne	Index Offe 0	ense Count	Crime Rate	<u>Population</u>

Kenova PD

Offense	Offense	Crime Rate	(per 1,000 per	sons)
Aggravated Assault	40	11.7	8	
All Other Larceny	45	13.2	5	
Burglary/Breaking & Entering	23	6.7	7	
Credit Card/Automatic Teller I	1	0.2	9	
Destruction/Damage/Vandalis	55	16.2	0	
Drug/Narcotic Violations	5	1.4	7	
False Pretenses/Swindle/Conf	1	0.2	9	
Forcible Fondling	2	0.5	9	
Intimidation	3	0.8	8	
Motor Vehicle Theft	7	2.0	6	
Pocket-picking	1	0.2	9	
Robbery	1	0.2	9	
Sexual Assault With An Objec	1	0.2	9	
Shoplifting	3	0.8	8	
Simple Assault	17	5.0	1	
Theft From Building	32	9.4	3	
Theft From Motor Vehicle	27	7.9	5	
Theft of Motor Vehicle Parts/A	6	1.7	7	
Weapon Law Violations	1	0.2	9	
Kenova PD	Index Offe 18		Crime Rate 54.49	Population 3,395
Wayne Co SO				
Offense	Offense	Crime Rate	(per 1,000 per	sons)
Aggravated Assault	7	0.2	2	
All Other Larceny				
- · · · · · · · · · · · · · · · · · · ·	47	1.4	.9	
Burglary/Breaking & Entering	47 101	1.4 3.2	-	
•	= =		0	
Burglary/Breaking & Entering	101	3.2	0	
Burglary/Breaking & Entering Destruction/Damage/Vandalis	101 12	3.2 0.3	0 8 8	
Burglary/Breaking & Entering Destruction/Damage/Vandalis Drug/Narcotic Violations	101 12 15	3.2 0.3 0.4	0 8 8 3	
Burglary/Breaking & Entering Destruction/Damage/Vandalis Drug/Narcotic Violations Forcible Fondling	101 12 15 1	3.2 0.3 0.4 0.0	0 8 8 3 9	
Burglary/Breaking & Entering Destruction/Damage/Vandalis Drug/Narcotic Violations Forcible Fondling Intimidation	101 12 15 1	3.2 0.3 0.4 0.0 2.7	0 8 8 3 9	
Burglary/Breaking & Entering Destruction/Damage/Vandalis Drug/Narcotic Violations Forcible Fondling Intimidation Motor Vehicle Theft Robbery Simple Assault	101 12 15 1 88 52	3.2 0.3 0.4 0.0 2.7 1.6	0 8 8 3 9 5 3	
Burglary/Breaking & Entering Destruction/Damage/Vandalis Drug/Narcotic Violations Forcible Fondling Intimidation Motor Vehicle Theft Robbery Simple Assault Stolen Property Offenses	101 12 15 1 88 52	3.2 0.3 0.4 0.0 2.7 1.6 0.0	0 8 8 3 9 5 3 3	
Burglary/Breaking & Entering Destruction/Damage/Vandalis Drug/Narcotic Violations Forcible Fondling Intimidation Motor Vehicle Theft Robbery Simple Assault Stolen Property Offenses Theft From Building	101 12 15 1 88 52 1 231	3.2 0.3 0.4 0.0 2.7 1.6 0.0 7.3	0 8 8 3 9 5 3 3 3	
Burglary/Breaking & Entering Destruction/Damage/Vandalis Drug/Narcotic Violations Forcible Fondling Intimidation Motor Vehicle Theft Robbery Simple Assault Stolen Property Offenses Theft From Building Theft From Motor Vehicle	101 12 15 1 88 52 1 231	3.2 0.3 0.4 0.0 2.7 1.6 0.0 7.3	0 8 8 8 3 9 5 3 3 3 3	
Burglary/Breaking & Entering Destruction/Damage/Vandalis Drug/Narcotic Violations Forcible Fondling Intimidation Motor Vehicle Theft Robbery Simple Assault Stolen Property Offenses Theft From Building Theft From Motor Vehicle Theft of Motor Vehicle Parts/A	101 12 15 1 88 52 1 231 1	3.2 0.3 0.4 0.0 2.7 1.6 0.0 7.3 0.0 0.1	0 8 8 8 3 9 5 3 3 3 0 0	
Burglary/Breaking & Entering Destruction/Damage/Vandalis Drug/Narcotic Violations Forcible Fondling Intimidation Motor Vehicle Theft Robbery Simple Assault Stolen Property Offenses Theft From Building Theft From Motor Vehicle	101 12 15 1 88 52 1 231 1 3	3.2 0.3 0.4 0.0 2.7 1.6 0.0 7.3 0.0 0.1	0 8 8 8 3 9 5 3 3 3 0 0	
Burglary/Breaking & Entering Destruction/Damage/Vandalis Drug/Narcotic Violations Forcible Fondling Intimidation Motor Vehicle Theft Robbery Simple Assault Stolen Property Offenses Theft From Building Theft From Motor Vehicle Theft of Motor Vehicle Parts/A	101 12 15 1 88 52 1 231 1 3 44	3.2 0.3 0.4 0.0 2.7 1.6 0.0 7.3 0.0 0.1 1.4 0.0	0 8 8 8 3 9 5 3 3 3 0 0	<u>Population</u>
Burglary/Breaking & Entering Destruction/Damage/Vandalis Drug/Narcotic Violations Forcible Fondling Intimidation Motor Vehicle Theft Robbery Simple Assault Stolen Property Offenses Theft From Building Theft From Motor Vehicle Theft of Motor Vehicle Parts/A	101 12 15 1 88 52 1 231 1 3 44 2	3.2 0.3 0.4 0.0 2.7 1.6 0.0 7.3 0.0 0.1 1.4 0.0 0.0	0 8 8 8 3 9 5 3 3 3 0 0 6 3	Population 31,530
Burglary/Breaking & Entering Destruction/Damage/Vandalis Drug/Narcotic Violations Forcible Fondling Intimidation Motor Vehicle Theft Robbery Simple Assault Stolen Property Offenses Theft From Building Theft From Motor Vehicle Theft of Motor Vehicle Parts/A Weapon Law Violations	101 12 15 1 88 52 1 231 1 3 44 2 1	3.2 0.3 0.4 0.0 2.7 1.6 0.0 7.3 0.0 0.1 1.4 0.0 0.0	0 8 8 8 3 9 5 5 3 3 3 0 0 6 3	
Burglary/Breaking & Entering Destruction/Damage/Vandalis Drug/Narcotic Violations Forcible Fondling Intimidation Motor Vehicle Theft Robbery Simple Assault Stolen Property Offenses Theft From Building Theft From Motor Vehicle Theft of Motor Vehicle Parts/A Weapon Law Violations Wayne Co SO	101 12 15 1 88 52 1 231 1 3 44 2 1	3.2 0.3 0.4 0.0 2.7 1.6 0.0 7.3 0.0 0.1 1.4 0.0 0.0	0 8 8 8 3 9 5 5 3 3 3 0 0 6 3	31,530
Burglary/Breaking & Entering Destruction/Damage/Vandalis Drug/Narcotic Violations Forcible Fondling Intimidation Motor Vehicle Theft Robbery Simple Assault Stolen Property Offenses Theft From Building Theft From Motor Vehicle Theft of Motor Vehicle Parts/A Weapon Law Violations Wayne Co SO Wayne PD	101 12 15 1 88 52 1 231 1 3 44 2 1 Index Offe	3.2 0.3 0.4 0.0 2.7 1.6 0.0 7.3 0.0 0.1 1.4 0.0 0.0	0 8 8 8 3 9 5 3 3 3 0 0 6 3 <u>Crime Rate</u> 8.15	31,530

Arson

0.86

Burglary/Breaking & Entering	4	3.46
Destruction/Damage/Vandalis	9	7.78
False Pretenses/Swindle/Conf	1	0.86
Intimidation	5	4.32
Motor Vehicle Theft	4	3.46
Shoplifting	1	0.86
Simple Assault	21	18.15
Theft From Motor Vehicle	8	6.91
Theft of Motor Vehicle Parts/A	2	1.73
	Index Offer	nse Count Cr
Wayne PD	21	

rime Rate **Population** 18.15 1,157

Wayne SP

wayne SP				
Offense	Offense	Crime Rate	(per 1,000 per	sons)
Aggravated Assault	49	N/	A	
All Other Larceny	103	N/	Α	
Arson	3	N/	Α	
Burglary/Breaking & Entering	150	N/	Α	
Counterfeiting/Forgery	23	N/		
Destruction/Damage/Vandalis	122	N/		
Drug/Narcotic Violations	55	N/		
Embezzlement	2	N/		
False Pretenses/Swindle/Conf	10	N/		
Forcible Fondling	4	N/		
Impersonation	2	N/		
Intimidation	22	N/		
Motor Vehicle Theft	60	N/		
Robbery	4	N/		
Sexual Assault With An Objec	7	N/		
Shoplifting	8	N/		
Simple Assault	126	N/	· •	
Statutory Rape	3	N/		
Stolen Property Offenses	5	N/		
Theft From Building	16	N/		
Theft From Motor Vehicle	96	N/		
Theft of Motor Vehicle Parts/A	7	N/		
Weapon Law Violations	2	N/		
Wayne SP	Index Offens	se Count	Crime Rate	<u>Population</u>
	Indo	v Offansa	Crimo Pato	Population

Index Offense **Crime Rate Population** Wayne 1,003 26.59 37,728

Webster

DNR - 3 - Webster

Offense Crime Rate (per 1,000 persons) Offense

Drug/Narcotic Violations	7	N	I/A	
DNR - 3 - Webster	Index Offe 0	nse Count	Crime Rate	<u>Population</u>
FIRE MARSHAL - WEB	STER			
Offense	Offense	Crime Rat	e (per 1,000 per	rsons)
Arson	1	N	I/A	
FIRE MARSHAL - WEBSTER	Index Offe 0	nse Count	Crime Rate	<u>Population</u>
Upperglade SP				
Offense	Offense	Crime Rat	e (per 1,000 per	rsons)
Aggravated Assault	13	N	I/A	
All Other Larceny	25	N	I/A	
Arson	1	N	I/A	
Burglary/Breaking & Entering	37	N	I/A	
Counterfeiting/Forgery	6	N	I/A	
Destruction/Damage/Vandalis	55	N	I/A	
Drug Equipment Violations	2	N	/A	
Drug/Narcotic Violations	39	N	/A	
False Pretenses/Swindle/Conf	6	N	/A	
Forcible Rape	1	N	/A	
Impersonation	1	N	/A	
Intimidation	12	N	/A	
Kidnaping/Abduction	1	N	/A	
Motor Vehicle Theft	9	N	/A	
Shoplifting	3	N	/A	
Simple Assault	39	N	/A	
Statutory Rape	1	N	/A	
Stolen Property Offenses	1	N	/A	
Theft From Building	17	N	/A	
Theft From Coin Operated Ma	1	N	//A	
Theft From Motor Vehicle	11	N	//A	

Upperglade SP

Index Offense Count
131

Index Offense
Crime Rate
Population

Index Offense
Crime Rate
Population

14

3

Webster 131

Theft of Motor Vehicle Parts/A

Weapon Law Violations

Wetzel

DNR - 1 - Wetzel		
Offense	Offense	Crime Rate (per 1,000 persons)
Weapon Law Violations		N/A

N/A

N/A

Index Offense Count	Crime Rate	Population
0		

FIRE MARSHAL - WETZEL

Offense	Offense	Offense Crime Rate (per 1,000 persons)		sons)
Arson	1	N/A		
	l l O	0	Onima Data	Damidati

FIRE MARSHAL - WETZEL 0 Crime Rate Population

Hundred SP

DNR - 1 - Wetzel

Offense	Offense	Crime Rate (per 1,000 persons
Aggravated Assault	3	N/A
All Other Larceny	6	N/A
Burglary/Breaking & Entering	13	N/A
Counterfeiting/Forgery	3	N/A
Destruction/Damage/Vandalis	21	N/A
Drug/Narcotic Violations	14	N/A
False Pretenses/Swindle/Conf	2	N/A
Intimidation	5	N/A
Motor Vehicle Theft	3	N/A
Sexual Assault With An Objec	1	N/A
Shoplifting	1	N/A
Simple Assault	17	N/A
Theft From Building	5	N/A
Theft From Motor Vehicle	2	N/A
Theft of Motor Vehicle Parts/A	6	N/A
Weapon Law Violations	2	N/A

Hundred SP Index Offense Count Crime Rate Population
39

New Martinsville PD

Offense	Offense	Crime Rate (per 1,000 persons)
Aggravated Assault	7	1.19
All Other Larceny	53	8.98
Arson	1	0.17
Burglary/Breaking & Entering	20	3.39
Counterfeiting/Forgery	4	0.68
Destruction/Damage/Vandalis	86	14.58
Drug/Narcotic Violations	4	0.68
False Pretenses/Swindle/Conf	2	0.34
Forcible Rape	1	0.17
Intimidation	9	1.53
Kidnaping/Abduction	1	0.17
Motor Vehicle Theft	4	0.68
Sexual Assault With An Objec	1	0.17
Shoplifting	12	2.03
Simple Assault	39	6.61

Offense	Crime Rate	e (per 1,000 pe
_		Crime Rate 21.86
2	0	.34
27	4	.58
3	0	.51
2	0	.34
	3 27 2 Index Offe 12	3 0. 27 4. 2 0. Index Offense Count 129

Paden Ci	tv SP
----------	-------

Offense	Offense	Crime Rate (per 1,000 persons)
Aggravated Assault	3	N/A
All Other Larceny	6	N/A
Burglary/Breaking & Entering	5	N/A
Counterfeiting/Forgery	5	N/A
Destruction/Damage/Vandalis	20	N/A
Drug/Narcotic Violations	42	N/A
False Pretenses/Swindle/Conf	7	N/A
Motor Vehicle Theft	1	N/A
Purse-snatching	2	N/A
Simple Assault	10	N/A
Theft From Building	1	N/A
Theft From Motor Vehicle	14	N/A
Weapon Law Violations	3	N/A

Index Offense Count Population Crime Rate Paden City SP 32

Wetzel Co SO

Offense	Offense	Crime Rate (per 1,000 persons)
All Other Larceny	1	0.11
Burglary/Breaking & Entering	7	0.75
Destruction/Damage/Vandalis	4	0.43
Intimidation	1	0.11
Motor Vehicle Theft	1	0.11
Simple Assault	6	0.64
Theft From Coin Operated Ma	1	0.11

Index Offense Count Crime Rate Population Wetzel Co SO 9,311 Index Offense **Crime Rate Population** Wetzel 210 13.81 15,211

Wirt

DNR - 6 - Wirt

Offense	Offense	Crime Rat	e (per 1,000 per	rsons)
Drug/Narcotic Violations	2	N	I/A	
DNR - 6 - Wirt	Index Offe	ense Count	Crime Rate	<u>Population</u>

Population 5,900

_	lizal		L L I
_	11/3		11
_		VEL	

Offense	Offense	Crime Rate (per 1,000 pe	ersons)
Aggravated Assault	6	N/A	
All Other Larceny	21	N/A	
Burglary/Breaking & Entering	17	N/A	
Counterfeiting/Forgery	1	N/A	
Destruction/Damage/Vandalis	35	N/A	
Drug/Narcotic Violations	9	N/A	
False Pretenses/Swindle/Conf	2	N/A	
Forcible Fondling	3	N/A	
Intimidation	5	N/A	
Motor Vehicle Theft	7	N/A	
Sexual Assault With An Objec	1	N/A	
Simple Assault	20	N/A	
Stolen Property Offenses	2	N/A	
Theft From Building	1	N/A	
Theft From Motor Vehicle	11	N/A	
Theft of Motor Vehicle Parts/A	1	N/A	
Weapon Law Violations	2	N/A	
	Indox Offe	noo Count Crimo Boto	Population
Elizabeth SP	Index Offe 64		<u>Population</u>
FIRE MARSHAL - Wirt			
Offense	Offense	Crime Rate (per 1.000 pe	ersons)
Offense	Offense 2	Crime Rate (per 1,000 pe	ersons)
	2	N/A	
Arson	2 Index Offe	N/A	Population
Arson FIRE MARSHAL - Wirt	2	N/A	
Arson FIRE MARSHAL - Wirt Wirt Co SO	2 Index Offe 0	N/A nse Count Crime Rate	Population
Arson FIRE MARSHAL - Wirt Wirt Co SO Offense	2 Index Offe	N/A	Population
Arson FIRE MARSHAL - Wirt Wirt Co SO	2 Index Offe 0	N/A nse Count Crime Rate	<u>Population</u>
Arson FIRE MARSHAL - Wirt Wirt Co SO Offense All Other Larceny Arson	2 Index Offe 0 Offense	N/A nse Count Crime Rate Crime Rate (per 1,000 pe	<u>Population</u>
Arson FIRE MARSHAL - Wirt Wirt Co SO Offense All Other Larceny Arson Burglary/Breaking & Entering	2 Index Offe 0 Offense 2	N/A nse Count Crime Rate Crime Rate (per 1,000 per 1,0	<u>Population</u>
Arson FIRE MARSHAL - Wirt Wirt Co SO Offense All Other Larceny Arson Burglary/Breaking & Entering Counterfeiting/Forgery	2 Index Offe 0 Offense 2 2	N/A nse Count Crime Rate Crime Rate (per 1,000 per 0.34 0.34	<u>Population</u>
FIRE MARSHAL - Wirt Wirt Co SO Offense All Other Larceny Arson Burglary/Breaking & Entering Counterfeiting/Forgery Destruction/Damage/Vandalis	2 Index Offe 0 Offense 2 2 2 25	N/A nse Count Crime Rate Crime Rate (per 1,000 per 0.34 0.34 4.19	<u>Population</u>
FIRE MARSHAL - Wirt Wirt Co SO Offense All Other Larceny Arson Burglary/Breaking & Entering Counterfeiting/Forgery Destruction/Damage/Vandalis Forcible Fondling	2 Index Offe 0 Offense 2 2 25 1	N/A nse Count	<u>Population</u>
FIRE MARSHAL - Wirt Wirt Co SO Offense All Other Larceny Arson Burglary/Breaking & Entering Counterfeiting/Forgery Destruction/Damage/Vandalis Forcible Fondling Forcible Rape	2 Index Offe 0 Offense 2 2 25 1 7	N/A nse Count	<u>Population</u>
FIRE MARSHAL - Wirt Wirt Co SO Offense All Other Larceny Arson Burglary/Breaking & Entering Counterfeiting/Forgery Destruction/Damage/Vandalis Forcible Fondling	2 Index Offe 0 Offense 2 2 25 1 7 1	N/A Crime Rate Crime Rate	<u>Population</u>
FIRE MARSHAL - Wirt Wirt Co SO Offense All Other Larceny Arson Burglary/Breaking & Entering Counterfeiting/Forgery Destruction/Damage/Vandalis Forcible Fondling Forcible Rape Motor Vehicle Theft Negligent Manslaughter	2 Index Offe 0 Offense 2 2 25 1 7 1	N/A Crime Rate (per 1,000 per 0.34	<u>Population</u>
FIRE MARSHAL - Wirt Wirt Co SO Offense All Other Larceny Arson Burglary/Breaking & Entering Counterfeiting/Forgery Destruction/Damage/Vandalis Forcible Fondling Forcible Rape Motor Vehicle Theft	2 Index Offe 0 Offense 2 2 25 1 7 1 1 7	N/A nse Count Crime Rate (per 1,000 per 0.34	<u>Population</u>
FIRE MARSHAL - Wirt Wirt Co SO Offense All Other Larceny Arson Burglary/Breaking & Entering Counterfeiting/Forgery Destruction/Damage/Vandalis Forcible Fondling Forcible Rape Motor Vehicle Theft Negligent Manslaughter Simple Assault Theft From Building	2 Index Offe 0 Offense 2 2 25 1 7 1 1 7	N/A Crime Rate (per 1,000 per 0.34	<u>Population</u>
FIRE MARSHAL - Wirt Wirt Co SO Offense All Other Larceny Arson Burglary/Breaking & Entering Counterfeiting/Forgery Destruction/Damage/Vandalis Forcible Fondling Forcible Rape Motor Vehicle Theft Negligent Manslaughter Simple Assault	2 Index Offe 0 Offense 2 2 25 1 7 1 1 7 1	N/A nse Count Crime Rate (per 1,000 per 0.34	<u>Population</u>
FIRE MARSHAL - Wirt Wirt Co SO Offense All Other Larceny Arson Burglary/Breaking & Entering Counterfeiting/Forgery Destruction/Damage/Vandalis Forcible Fondling Forcible Rape Motor Vehicle Theft Negligent Manslaughter Simple Assault Theft From Building	2 Index Offe 0 Offense 2 2 25 1 7 1 1 7 1 1 2	N/A Crime Rate Crime Rate	<u>Population</u>
FIRE MARSHAL - Wirt Wirt Co SO Offense All Other Larceny Arson Burglary/Breaking & Entering Counterfeiting/Forgery Destruction/Damage/Vandalis Forcible Fondling Forcible Rape Motor Vehicle Theft Negligent Manslaughter Simple Assault Theft From Building Theft From Motor Vehicle	2 Index Offe 0 Offense 2 2 25 1 7 1 1 7 1 11 2 10	N/A Crime Rate (per 1,000 per 0.34 0.34 4.19 0.17 1.17 0.17 1.17 0.17 1.17 0.17 1.184 0.34 1.68 0.34	<u>Population</u>

Wirt

Index Offense	Crime Rate	Population
111	18.61	5,963

Wood

DNR	- 6	- V	Vo	od
------------	-----	-----	----	----

Offense	Offense	Crime Rate	e (per 1,000 per	rsons)
Drug/Narcotic Violations	1	N	/A	
Weapon Law Violations	1	N	/A	
	Index Offe	ense Count	Crime Rate	Population

DNR - 6 - Wood

FIRE MARSHAL - WOOD

Offense	Offense	Crime Rate (per 1,000 persons)
Arson	3	N/A

FIRE MARSHAL - WOOD

Index Offense Count	Crime Rate	Population

Parkersburg PD

Parkersburg PD		
Offense	Offense	Crime Rate (per 1,000 persons
Aggravated Assault	30	0.92
All Other Larceny	245	7.55
Arson	16	0.49
Burglary/Breaking & Entering	234	7.21
Counterfeiting/Forgery	77	2.37
Credit Card/Automatic Teller I	17	0.52
Destruction/Damage/Vandalis	442	13.62
Drug/Narcotic Violations	72	2.22
Embezzlement	10	0.31
Extortion/Blackmail	1	0.03
False Pretenses/Swindle/Conf	72	2.22
Forcible Fondling	11	0.34
Forcible Rape	20	0.62
Forcible Sodomy	8	0.25
Impersonation	1	0.03
Intimidation	58	1.79
Kidnaping/Abduction	4	0.12
Motor Vehicle Theft	72	2.22
Murder and Nonnegligent Mar	1	0.03
Pocket-picking	5	0.15
Purse-snatching	7	0.22
Robbery	15	0.46
Sexual Assault With An Objec	4	0.12
Shoplifting	137	4.22
Simple Assault	395	12.17
Statutory Rape	14	0.43

Stolen Property Offenses	4	0.1	2
Theft From Building	145	4.4	17
Theft From Coin Operated Ma	3	0.0	9
Theft From Motor Vehicle	307	9.4	16
Theft of Motor Vehicle Parts/A	18	0.5	55
Weapon Law Violations	13	0.4	10
	Index Offe	nse Count	Crime Rate
Parkersburg PD	1,23	39	38.18
Parkersburg SP			

Offense	Offense	Crime Rate (per 1,000 persons)
Aggravated Assault	4	N/A
All Other Larceny	105	N/A
Arson	2	N/A
Burglary/Breaking & Entering	37	N/A
Counterfeiting/Forgery	7	N/A
Credit Card/Automatic Teller I	1	N/A
Destruction/Damage/Vandalis	55	N/A
Drug/Narcotic Violations	15	N/A
Embezzlement	1	N/A
False Pretenses/Swindle/Conf	7	N/A
Impersonation	2	N/A
Intimidation	8	N/A
Motor Vehicle Theft	21	N/A
Simple Assault	15	N/A
Theft From Motor Vehicle	4	N/A
Theft of Motor Vehicle Parts/A	1	N/A

Index Offense Count Crime Rate Population Parkersburg SP 172

tf Parkersburg Vio Crime Narc Offense

Offense	Offense	Crime Rate	e (per 1,000 per	rsons)
Drug/Narcotic Violations	2	N	/A	
tf Parkersburg Vio Crime Narc	Index Offe	nse Count	Crime Rate	<u>Population</u>

Vienna PD

Offense	Offense	Crime Rate (per 1,000 persons)
Aggravated Assault	5	0.46
All Other Larceny	73	6.69
Arson	2	0.18
Burglary/Breaking & Entering	12	1.10
Counterfeiting/Forgery	16	1.47
Credit Card/Automatic Teller I	9	0.83
Destruction/Damage/Vandalis	89	8.16
Drug/Narcotic Violations	17	1.56
Embezzlement	6	0.55

Population

32,451

False Pretenses/Swindle/Conf	5	0.46
Forcible Fondling	1	0.09
Forcible Rape	2	0.18
Impersonation	2	0.18
Intimidation	27	2.48
Motor Vehicle Theft	5	0.46
Purse-snatching	4	0.37
Robbery	1	0.09
Sexual Assault With An Objec	2	0.18
Shoplifting	91	8.34
Simple Assault	48	4.40
Statutory Rape	2	0.18
Stolen Property Offenses	1	0.09
Theft From Building	2	0.18
Theft From Coin Operated Ma	2	0.18
Theft From Motor Vehicle	34	3.12
Theft of Motor Vehicle Parts/A	1	0.09
Weapon Law Violations	2	0.18
Wire Fraud	1	0.09

Vienna PD Index Offense Count Crime Rate Population 232 21.27 10,906

Williamstown PD

Offense	Offense	Crime Rate (per 1,000 persons)
Aggravated Assault	3	1.02
All Other Larceny	16	5.42
Burglary/Breaking & Entering	6	2.03
Counterfeiting/Forgery	3	1.02
Credit Card/Automatic Teller I	1	0.34
Destruction/Damage/Vandalis	24	8.12
Drug Equipment Violations	1	0.34
Drug/Narcotic Violations	2	0.68
False Pretenses/Swindle/Conf	9	3.05
Forcible Fondling	1	0.34
Forcible Rape	1	0.34
Intimidation	5	1.69
Motor Vehicle Theft	1	0.34
Pocket-picking	2	0.68
Robbery	1	0.34
Simple Assault	18	6.09
Theft From Building	6	2.03
Theft From Motor Vehicle	14	4.74
	Index Offe	ense Count

Williamstown PD Index Offense Count Crime Rate Population 2,954

Wood Co SO

Offense Offense Crime Rate (per 1,000 persons)

Aggravated Assault	235	5.68
All Other Larceny	206	4.98
Arson	13	0.31
Burglary/Breaking & Entering	133	3.21
Counterfeiting/Forgery	37	0.89
Credit Card/Automatic Teller I	7	0.17
Destruction/Damage/Vandalis	390	9.42
Drug Equipment Violations	2	0.05
Drug/Narcotic Violations	67	1.62
Embezzlement	1	0.02
False Pretenses/Swindle/Conf	25	0.60
Forcible Fondling	13	0.31
Forcible Rape	6	0.14
Intimidation	74	1.79
Kidnaping/Abduction	4	0.10
Motor Vehicle Theft	37	0.89
Pornography/Obscene Materia	2	0.05
Robbery	2	0.05
Sexual Assault With An Objec	7	0.17
Shoplifting	3	0.07
Simple Assault	101	2.44
Statutory Rape	4	0.10
Stolen Property Offenses	3	0.07
Theft From Building	30	0.72
Theft From Coin Operated Ma	2	0.05
Theft From Motor Vehicle	98	2.37
Theft of Motor Vehicle Parts/A	12	0.29
Weapon Law Violations	8	0.19
Wire Fraud	1	0.02
	Index Offen	
Wood Co SO	index Offer	

Wood Co SOIndex Offense Count
764Crime Rate
18.45Population
41,406WoodIndex Offense
2,457Crime Rate
28.01Population
87,717

Wyoming

FIRE MARSHAL - Wyoming

Offense	Offense	Crime Rate (per 1,000 persons)			ffense Crime Rate (rsons)
Arson	12	N	N/A			
FIRE MARSHAL - Wyoming	Index Offe	ense Count)	Crime Rate	<u>Population</u>		
Jesse SP						
Offense	Offense	Crime Rat	e (per 1,000 per	rsons)		
Aggravated Assault	5	N	I/A			
All Other Larceny	11	N	I/A			

Arson	2	N/A
Burglary/Breaking & Entering	11	N/A
Counterfeiting/Forgery	2	N/A
Credit Card/Automatic Teller I	2	N/A
Destruction/Damage/Vandalis	9	N/A
Drug/Narcotic Violations	4	N/A
False Pretenses/Swindle/Conf	4	N/A
Forcible Fondling	1	N/A
Forcible Rape	2	N/A
Intimidation	1	N/A
Motor Vehicle Theft	2	N/A
Robbery	1	N/A
Simple Assault	3	N/A
Stolen Property Offenses	4	N/A
Theft From Building	8	N/A
Theft From Coin Operated Ma	1	N/A
Theft From Motor Vehicle	7	N/A
Theft of Motor Vehicle Parts/A	6	N/A

Jesse SP

<u>Index Offense Count</u> <u>Crime Rate</u> <u>Population</u> 54

Mullens PD

Offense	Crime Rate (per 1,000 persons)
3	1.77
5	2.96
10	5.91
1	0.59
1	0.59
1	0.59
1	0.59
2	1.18
3	1.77
	3 5 10 1 1 1 1 2

Mullens PD

 $\begin{array}{c|c} \underline{Index\ Offense\ Count} & \underline{Crime\ Rate} & \underline{Population} \\ \hline 13 & 7.68 & 1,692 \end{array}$

Oceana PD

Offense	Offense	_ Crime Rate (per 1,000 persons)
Aggravated Assault	12	7.96
Arson	1	0.66
Burglary/Breaking & Entering	24	15.92
Counterfeiting/Forgery	13	8.62
Destruction/Damage/Vandalis	9	5.97
Drug/Narcotic Violations	26	17.24
False Pretenses/Swindle/Conf	1	0.66
Forcible Fondling	1	0.66
Intimidation	2	1.33
Motor Vehicle Theft	2	1.33

Shoplifting	22	14.	59	
Simple Assault	<u></u> 56	37.		
Statutory Rape	1		66	
Stolen Property Offenses	1	_	66	
Theft From Coin Operated Ma	3	_	99	
Theft From Motor Vehicle	8		31	
		•	Outro Data	Damalatian
Oceana PD	Index Offe 71		<u>Crime Rate</u> 47.08	Population 1,508
	•	•		1,000
Pineville PD	0"	0: 5:		
Offense	Offense		e (per 1,000 per	sons)
Aggravated Assault	1		45	
Burglary/Breaking & Entering	6		70	
Counterfeiting/Forgery	4		80	
Destruction/Damage/Vandalis	6	_	70	
Drug/Narcotic Violations	4	5.	80	
False Pretenses/Swindle/Conf	1	1.	45	
Intimidation	4	5.	80	
Motor Vehicle Theft	1	1.	45	
Simple Assault	12	17.	39	
Theft From Building	1	1.	45	
Theft of Motor Vehicle Parts/A	1	1.	45	
	Index Offe	nse Count	Crime Rate	Population
Pineville PD	10)	14.49	690
Wyoming Co SO				
Offense	Offense	Crime Rate	e (per 1,000 per	rsons)
Aggravated Assault	10	0.	47	
All Other Larceny	8	0.	38	
Burglary/Breaking & Entering	89	4.	22	
Destruction/Damage/Vandalis	6	0.	28	
Motor Vehicle Theft	5	0.	24	
Purse-snatching	2	0.	09	
Simple Assault	44	2.	09	
Theft From Motor Vehicle	6	0.	28	
Theft of Motor Vehicle Parts/A	1		05	
Wyoming Co SO	Index Offe 12		Crime Rate 5.74	Population 21,096

Crime Rate

10.77

Population

24,986

Index Offense

269

Wyoming

SECTIONI

COUNTY	AGENCY	Population	Incidents	Offenses	Victims	Offenders
<u>Barbour</u>						
	Barbour Co SO	10,935	48	48	45	9
	Philippi PD	2,850	238	267	190	169
	DNR - 1 - Barbour	0	1	1	0	1
	FIRE MARSHAL - Barbour	0	1	1	1	1
	Philippi SP	0	153	223	183	141
	_	13,785	441	540	419	321
Berkeley						
	Berkeley Co SO	66,454	828	903	661	303
	Martinsburg PD	15,190	1,869	2,694	1,553	1,875
	DNR - 2 - Berkeley	0	3	3	0	3
	tf Eastern Panhandle Drug & Vio	0	12	22	0	22
	Martinsburg SP	0	1,544	1,952	1,520	1,205
		81,644	4,256	5,574	3,734	3,408
<u>Boone</u>						
	Boone Co SO	21,747	147	157	128	99
	Madison PD	2,664	18	24	19	22
	DNR - 4 - Boone	0	2	2	0	2
	Danville PD	548	13	17	8	13
	FIRE MARSHAL - Boone	0	15	15	13	15
	Danville SP	0	334	382	280	214
	Whitesville SP	0	117	145	98	116
		24,959	646	742	546	481

COUNTY	AGENCY	Population	Incidents	Offenses	Victims	Offenders
Braxton						
	Braxton Co SO	12,498	143	192	148	192
	FIRE MARSHAL - Braxton	0	6	6	4	6
	Sutton SP	0	170	223	137	151
	_	12,498	319	421	289	349
<u>Brooke</u>						
	Brooke Co SO	14,496	182	195	156	193
	Follansbee PD	3,053	102	123	95	123
	Wellsburg PD	2,878	28	28	22	8
	DNR - 1 - Brooke	0	5	5	0	5
	FIRE MARSHAL - Brooke	0	1	1	1	1
	Wellsburg SP	0	70	77	58	61
	_	20,427	387	429	332	391
<u>Cabell</u>						
	Cabell Co SO	44,146	1,494	1,590	1,164	527
	Barboursville PD	3,184	474	634	247	401
	Huntington PD	50,145	6,793	7,316	5,533	3,288
	Milton PD	2,271	103	103	76	31
	Marshall Univ Police	0	212	483	202	470
	DNR - 5 - Cabell	0	4	4	0	4
	FIRE MARSHAL - Cabell	0	8	8	4	7
	tf Huntington Drug & Vio Crime	0	23	23	0	23
	Huntington SP	0	832	1,008	549	619
		99,746	9,808	11,169	7,775	5,370

COUNTY	AGENCY	Population	Incidents	Offenses	Victims	Offenders
<u>Calhoun</u>						
	Calhoun Co SO	6,933	3	3	2	2
	FIRE MARSHAL - Calhoun	0	1	1	1	1
	Grantsville SP	0	107	156	107	106
		6,933	111	160	110	109
<u>Clay</u>						
	Clay Co SO	10,406	13	14	12	14
	FIRE MARSHAL - Clay	0	3	5	5	5
	Clay SP	0	157	187	152	110
		10,406	173	206	169	129
<u>Doddridg</u>	<u>le</u>					
	West Union PD	806	26	50	22	47
	West Union SP	0	129	136	90	89
		806	155	186	112	136

COUNTY	AGENCY	Population	Incidents	Offenses	Victims	Offenders
<u>Fayette</u>						
	Fayette Co SO	31,212	713	925	758	502
	Ansted PD	1,562	6	8	5	8
	Fayetteville PD	2,719	55	58	21	40
	Montgomery PD	2,012	115	122	97	41
	Mount Hope PD	1,444	66	78	47	76
	Smithers PD	880	73	87	58	85
	WVU Tech-Security	0	18	59	37	48
	DNR - 4 - Fayette	0	2	2	0	2
	Gauley Bridge PD	728	10	11	8	5
	FIRE MARSHAL - Fayette	0	10	10	6	10
	Gauley Bridge SP	0	86	102	84	53
	Oak Hill SP	0	228	256	215	121
	Turnpike - Fayette	0	13	17	7	15
		40,557	1,378	1,735	1,343	1,006
<u>Gilmer</u>						
	Gilmer Co SO	5,514	134	150	124	75
	Glenville PD	1,505	47	78	62	77
	Glenville State College	0	7	7	1	7
	DNR - 6 - Gilmer	0	1	1	0	1
	FIRE MARSHAL - Gilmer	0	2	3	3	3
	Glenville SP	0	47	48	41	25
		7,019	238	287	231	188

COUNTY	AGENCY	Population	Incidents	Offenses	Victims	Offenders
<u>Grant</u>						
	Grant Co SO	8,546	109	114	100	113
	DNR - 2 - Grant	0	1	1	0	1
	FIRE MARSHAL - GRANT	0	2	3	3	3
	Petersburg SP	0	76	106	86	106
		8,546	188	224	189	223
<u>Greenbri</u>	<u>er</u>					
	Greenbrier Co SO	24,670	159	204	160	131
	Lewisburg PD	3,586	148	169	69	164
	Rainelle PD	1,524	4	4	0	4
	Ronceverte PD	1,538	54	97	65	97
	White Sulfur Springs PD	2,372	22	27	24	26
	DNR - 4 - Greenbrier	0	5	8	6	8
	FIRE MARSHAL - Greenbrier	0	5	6	5	6
	tf Greenbrier Co Drug	0	26	28	0	28
	Lewisburg SP	0	226	233	190	136
	Rainelle SP	0	85	109	83	40
		33.690	734	885	602	640

COUNTY	AGENCY	Population	Incidents	Offenses	Victims	Offenders
<u>Hampshi</u>	<u>ire</u>					
	Hampshire Co SO	18,949	240	443	328	323
	Romney PD	1,980	44	303	247	281
	DNR - 2 - Hampshire	0	3	3	0	3
	Capon Bridge PD	205	6	7	4	5
	FIRE MARSHAL - Hampshire	0	8	8	8	8
	Romney SP	0	476	720	616	709
		21,134	765	1,484	1,203	1,329
<u>Hancock</u>	, <u>.</u>					
	Hancock Co SO	12,413	226	257	212	172
	Chester PD	2,512	55	65	52	33
	Weirton PD	20,121	899	935	692	935
	New Cumberland PD	1,073	40	42	31	29
	DNR - 1 - Hancock	0	1	1	1	1
	FIRE MARSHAL - Hancock	0	7	7	6	7
	tf Hancock-Brooke Drug	0	24	30	0	30
	New Cumberland SP	0	22	24	23	23
		36,119	1,263	1,361	1,017	1,230

COUNTY	AGENCY	Population	Incidents	Offenses	Victims	Offenders
<u>Hardy</u>						
	Hardy Co SO	10,218	53	98	77	74
	Moorefield PD	2,395	80	111	88	68
	Wardensville PD	242	10	13	10	12
	DNR - 2 - Hardy	0	7	7	0	7
	FIRE MARSHAL - Hardy	0	3	3	3	3
	Moorefield SP	0	159	223	189	223
	_	12,855	308	455	367	387
<u>Harrison</u>						
	Harrison Co SO	34,308	782	1,092	821	772
	Bridgeport PD	7,438	317	479	183	322
	Clarksburg PD	16,576	535	742	556	580
	Salem PD	1,872	31	34	26	12
	Shinnston PD	2,248	100	112	59	112
	Stonewood PD	1,816	42	42	30	12
	Nutter Fort PD	1,656	42	68	45	48
	Lumberport PD	940	2	2	1	2
	DNR - 1 - Harrison	0	4	4	0	4
	FIRE MARSHAL - Harrison	0	5	6	6	6
	tf Harrison Co Drug & Vio Crime	0	152	189	5	189
	Bridgeport SP	0	418	480	387	477
		66,854	2,426	3,250	2,119	2,536

COUNTY	AGENCY	Population	Incidents	Offenses	Victims	Offenders
<u>Jackson</u>						
	Jackson Co SO	21,037	317	350	290	223
	Ravenswood PD	4,028	96	97	81	51
	Ripley PD	3,272	149	163	111	78
	FIRE MARSHAL - Jackson	0	6	7	7	7
	Ripley SP	0	138	163	136	163
		28,337	706	780	625	522
<u>Jeffersor</u>	<u>1</u>					
	Jefferson Co SO	36,322	105	134	111	134
	Charles Town PD	3,147	168	182	100	182
	Shepherdstown PD	1,214	7	8	5	8
	Harpers Ferry PD	1,381	6	6	5	4
	DNR - 2 - Jefferson	0	1	1	0	1
	Shepherd College	0	49	54	34	47
	FIRE MARSHAL - Jefferson	0	1	1	1	1
	Kearneysville SP	0	734	865	653	488
		42.064	1.071	1.251	909	865

COUNTY	AGENCY	Population	Incidents	Offenses	Victims	Offenders
<u>Kanawha</u>						
	Kanawha Co SO	97,317	3,417	4,698	3,994	3,034
	Charleston PD	51,945	6,602	10,152	7,869	7,039
	Dunbar PD	7,950	453	541	438	301
	Nitro PD	6,746	406	477	291	258
	St Albans PD	11,276	319	321	257	321
	South Charleston PD	13,053	749	1,068	679	652
	Chesapeake PD	1,602	55	55	53	26
	Marmet PD	1,662	21	21	18	0
	East Bank PD	906	7	7	7	4
	Glasgow PD	764	6	7	6	7
	Clendenin PD	1,081	3	3	2	1
	WVSC Security	0	68	85	52	43
	DNR - 5 - Kanawha	0	3	3	0	3
	FIRE MARSHAL - Kanawha	0	9	10	9	9
	tf Metro Drug Enforcement	0	144	170	0	170
	Quincy SP	0	438	531	414	220
	So Charleston SP	0	1,314	1,450	1,222	409
	Turnpike - Kanawha	0	20	23	7	21
	BCI - SO Charleston	0	7	14	0	14
		194,302	14,041	19,636	15,318	12,532

COUNTY	AGENCY	Population	Incidents	Offenses	Victims	Offenders
<u>Lewis</u>						
	Lewis Co SO	12,595	13	14	13	11
	Weston PD	4,174	41	45	38	45
	Weston SP	0	193	296	164	284
		16,769	247	355	215	340
<u>Lincoln</u>						
	Hamlin PD	1,109	2	8	4	8
	FIRE MARSHAL - LINCOLN	0	3	3	3	3
	Hamlin SP	0	879	999	839	583
		1,109	884	1,010	846	594
<u>Logan</u>						
	Logan Co SO	32,971	134	146	119	104
	Logan PD	1,577	351	423	198	423
	Man PD	748	35	39	16	39
	Chapmanville PD	1,184	126	169	95	163
	DNR - 5 - Logan	0	5	5	0	5
	West Logan PD	407	3	3	3	0
	FIRE MARSHAL - Logan	0	3	3	3	3
	tf US 119 Task Force	0	39	40	0	40
	Logan SP	0	1,683	2,153	1,669	2,153
		36,887	2,358	2,981	2,103	2,930

COUNTY	AGENCY	Population	Incidents	Offenses	Victims	Offenders
<u>McDowel</u>	<u>II</u>					
	Mc Dowell Co SO	19,529	496	652	482	651
	Keystone PD	429	1	1	1	1
	War PD	748	19	27	25	27
	Welch PD	2,571	356	375	269	199
	North Fork PD	488	1	1	0	1
	FIRE MARSHAL - McDOWELL	0	16	18	16	18
	Welch SP	0	176	191	169	99
	-	23,765	1,065	1,265	962	996
<u>Marion</u>						
	Marion Co SO	30,885	482	526	376	526
	Fairmont PD	19,116	909	1,120	859	1,062
	Mannington PD	2,103	14	14	9	13
	Rivesville PD	922	2	2	1	1
	Monongah PD	912	19	29	24	29
	Grant Town PD	647	2	2	1	1
	DNR - 1 - Marion	0	8	8	2	8
	Fairmont Campus Police	0	120	146	102	138
	FIRE MARSHAL - MARION	0	7	7	6	7
	Fairmont SP	0	240	299	249	285
	BCI - Fairmont	0	27	159	0	127
	_	54,585	1,826	2,312	1,629	2,197

COUNTY	AGENCY	Population	Incidents	Offenses	Victims	Offenders
<u>Marshall</u>						
	Marshall Co SO	18,797	493	688	583	386
	Benwood PD	1,529	23	33	15	32
	Cameron PD	1,176	50	60	51	58
	Glen Dale PD	1,518	38	52	38	34
	Mc Mechen PD	1,878	6	11	11	11
	Moundsville PD	9,810	325	406	320	406
	DNR - 1 - Marshall	0	1	1	0	1
	Moundsville SP	0	122	162	103	162
		34,708	1,058	1,413	1,121	1,090
<u>Mason</u>						
	Mason Co SO	18,071	295	305	261	172
	Point Pleasant PD	4,595	479	565	439	564
	New Haven PD	1,544	15	18	16	10
	Mason PD	1,070	67	94	43	75
	Hartford PD	523	3	4	4	2
	FIRE MARSHAL - Mason	0	4	8	7	8
	Point Pleasant SP	0	176	240	173	240
		25,803	1,037	1,234	943	1,071

COUNTY	AGENCY	Population	Incidents	Offenses	Victims	Offenders
<u>Mercer</u>						
	Mercer Co SO	43,183	1,894	2,602	2,066	2,594
	Athens PD	1,090	6	6	3	2
	Bluefield PD	11,243	833	1,088	856	1,088
	Princeton PD	6,262	1,182	1,603	1,116	1,594
	Matoaka PD	308	22	28	15	28
	Concord College Security	0	46	51	34	50
	DNR - 4 - Mercer	0	1	1	0	1
	FIRE MARSHAL - MERCER	0	5	8	7	8
	tf So Regional Drug & Vio Crime	0	252	337	0	336
	Princeton SP	0	939	1,103	883	568
	Turnpike - Mercer	0	5	8	2	8
	_	62,086	5,185	6,835	4,982	6,277
<u>Mineral</u>						
	Mineral Co SO	19,930	156	206	157	206
	Keyser PD	5,588	380	469	337	469
	Piedmont PD	971	2	2	2	2
	Potomac State College Police	0	62	85	49	53
	DNR - 2 - Mineral	0	2	2	1	2
	FIRE MARSHAL - MINERAL	0	10	10	6	10
	Keyser SP	0	455	634	426	634
	_	26,489	1,067	1,408	978	1,376

COUNTY	AGENCY	Population	Incidents	Offenses	Victims	Offenders
<u>Mingo</u>						
	Mingo Co SO	22,869	32	33	33	31
	Williamson PD	3,258	198	262	185	144
	DNR - 5 - Mingo	0	1	1	0	1
	FIRE MARSHAL - MINGO	0	13	15	14	15
	Williamson SP	0	259	307	259	307
	Gilbert SP	0	169	192	159	185
	_	26,127	672	810	650	683
<u>Mononga</u>	<u>alia</u>					
	Monongalia Co SO	49,721	954	1,348	976	920
	Morgantown PD	27,471	1,717	2,536	1,828	1,238
	Star City PD	1,375	32	46	29	41
	Westover PD	3,932	199	358	299	314
	West Virginia University -Police	0	498	586	252	194
	DNR - 1 - Monongalia	0	6	6	1	6
	Granville PD	786	8	9	9	8
	FIRE MARSHAL - Monongalia	0	15	18	11	18
	tf Monongalia Valley Drug	0	14	19	0	19
	Morgantown SP	0	1,100	1,455	1,095	796
		83.285	4,504	6,381	4.500	3.554

COUNTY	AGENCY	Population	Incidents	Offenses	Victims	Offenders
<u>Monroe</u>						
	Monroe Co SO	14,027	92	93	91	93
	Alderson PD	1,085	1	1	1	1
	Peterstown PD	495	4	4	3	4
	DNR - 4 - Monroe	0	3	3	0	3
	FIRE MARSHAL - MONROE	0	1	1	1	0
	Union SP	0	202	267	222	158
		15,607	303	369	318	259
<u>Morgan</u>						
	Morgan Co SO	14,161	291	342	305	342
	DNR - 2 - Morgan	0	3	3	0	3
	Berkeley Springs SP	0	214	267	228	267
		14,161	508	612	533	612
<u>Nicholas</u>						
	Nicholas Co SO	20,777	789	1,283	940	916
	Richwood PD	2,406	9	16	5	16
	Summersville PD	3,345	267	406	171	400
	DNR - 3 - Nicholas	0	1	1	0	1
	FIRE MARSHAL - NICHOLAS	0	6	7	6	7
	Central WV Drug	0	9	32	8	32
	Richwood SP	0	44	58	23	58
	Summersville SP	0	158	211	166	208
		26,528	1,282	2,014	1,319	1,638

COUNTY	AGENCY	Population	Incidents	Offenses	Victims	Offenders
<u>Ohio</u>						
	Ohio Co SO	10,971	330	657	533	549
	Bethlehem PD	2,622	16	16	15	5
	West Liberty College	0	57	58	55	3
	DNR - 1 - Ohio	0	1	1	0	1
	FIRE MARSHAL - OHIO	0	4	4	4	4
	tf Ohio Valley Drug & Vio Crime	0	6	9	0	9
	Wheeling SP	0	141	155	114	87
		13,593	555	900	721	658
<u>Pendleto</u>	<u>n</u>					
	Franklin SP	0	138	205	158	147
	-		138	205	158	147
<u>Pleasant</u>	<u>s</u>					
	Pleasants Co SO	5,608	2	5	3	1
	St Marys PD	2,007	44	47	24	30
	FIRE MARSHAL - PLEASANTS	0	1	1	0	1
	St Marys SP	0	44	45	30	33
		7,615	91	98	57	65
Pocahon	<u>tas</u>					
	Pocahontas Co SO	7,823	110	189	139	121
	Marlinton PD	1,176	24	36	20	19
	FIRE MARSHAL - POCAHONTAS	0	1	1	1	1
	Marlinton SP	0	189	257	173	257
		8,999	324	483	333	398

COUNTY	AGENCY	Population	Incidents	Offenses	Victims	Offenders
<u>Preston</u>						
	Preston Co SO	23,175	213	438	284	402
	Kingwood PD	2,929	12	15	6	15
	Terra Alta PD	1,468	25	33	25	29
	Rowlesburg PD	614	13	20	11	19
	Masontown PD	644	1	1	0	0
	DNR - 1 - Preston	0	9	9	2	9
	FIRE MARSHAL - PRESTON	0	4	4	4	4
	Kingwood SP	0	222	270	211	270
		28,830	499	790	543	748
<u>Putnam</u>						
	Putnam Co SO	41,497	1,881	2,077	1,756	2,077
	Hurricane PD	5,504	285	308	202	143
	Winfield PD	1,858	53	59	48	29
	DNR - 5 - Putnam	0	4	4	1	4
	FIRE MARSHAL - PUTNAM	0	3	8	6	2
	Winfield SP	0	128	171	122	96
	Teays Valley SP	0	262	291	202	157
		48.859	2.616	2.918	2.337	2.508

COUNTY	AGENCY	Population	Incidents	Offenses	Victims	Offenders
<u>Raleigh</u>						
	Raleigh Co SO	59,280	267	348	271	284
	Beckley PD	17,086	1,861	2,840	1,607	2,840
	Sophia PD	1,289	2	2	1	1
	Rhodell PD	233	1	1	1	0
	DNR - 4 - Raleigh	0	1	1	0	1
	FIRE MARSHAL - Raleigh	0	12	12	11	12
	tf Tri-Lateral Drug Network Team	0	44	59	0	59
	Beckley SP	0	506	687	531	363
	Turnpike - Raleigh	0	39	40	7	26
	BCI - Beckley	0	27	33	0	33
		77,888	2,760	4,023	2,429	3,619
<u>Randolpl</u>	<u>h</u>					
	Randolph Co SO	21,377	71	75	65	42
	Elkins PD	7,023	761	1,029	791	509
	FIRE MARSHAL - RANDOLPH	0	3	3	3	3
	Elkins SP	0	803	1,002	658	644
		28,400	1,638	2,109	1,517	1,198
<u>Ritchie</u>						
	Ritchie Co SO	7,303	90	110	92	48
	FIRE MARSHAL - Ritchie	0	3	3	2	3
	Harrisville SP	0	232	242	149	242
		7,303	325	355	243	293

COUNTY	AGENCY	Population	Incidents	Offenses	Victims	Offenders
<u>Roane</u>						
	Roane Co SO	13,046	294	346	259	189
	Spencer PD	2,293	210	251	178	134
	Spencer SP	0	116	120	99	74
		15,339	591	717	536	397
Summers	<u>5</u>					
	Summers Co SO	9,816	129	162	125	159
	Hinton PD	2,769	87	97	88	96
	Hinton SP	0	87	104	89	39
		12,585	303	363	302	294
<u>Taylor</u>						
	Taylor Co SO	10,741	38	40	35	6
	Grafton PD	5,394	45	53	33	30
	Grafton SP	0	64	69	57	36
		16,135	147	162	125	72
<u>Tucker</u>						
	Tucker Co SO	5,750	70	70	57	50
	DNR - 1 - Tucker	0	2	2	0	2
	FIRE MARSHAL - TUCKER	0	1	1	1	1
	Parsons SP	0	115	131	107	76
		5,750	188	204	165	129
<u>Tyler</u>						
	Tyler Co SO	6,995	60	69	50	48
	Paden City PD	2,806	3	3	2	3
		9,801	63	72	52	51

COUNTY	AGENCY	Population	Incidents	Offenses	Victims	Offenders
<u>Upshur</u>						
	Upshur Co SO	17,677	236	270	202	170
	Buckhannon PD	5,751	181	288	184	288
	FIRE MARSHAL - UPSHUR	0	4	7	7	7
	Buckhannon SP	0	255	380	298	267
	BCI - Buckhannon	0	45	56	0	56
		23,428	721	1,001	691	788
<u>Wayne</u>						
	Wayne Co SO	31,530	603	662	617	478
	Ceredo PD	1,646	79	86	66	46
	Kenova PD	3,395	271	274	221	133
	Wayne PD	1,157	58	62	58	43
	DNR - 5 - Wayne	0	3	3	0	3
	FIRE MARSHAL - Wayne	0	10	11	10	11
	Wayne SP	0	842	956	780	523
		37,728	1,821	2,054	1,752	1,237
<u>Webster</u>						
	DNR - 3 - Webster	0	7	7	0	7
	FIRE MARSHAL - WEBSTER	0	1	1	1	1
	Upperglade SP	0	270	344	239	343
			278	352	240	351

COUNTY	AGENCY	Population	Incidents	Offenses	Victims	Offenders
<u>Wetzel</u>						
	Wetzel Co SO	9,311	20	20	18	9
	New Martinsville PD	5,900	260	323	254	160
	DNR - 1 - Wetzel	0	3	3	0	3
	FIRE MARSHAL - WETZEL	0	1	1	1	1
	Paden City SP	0	119	154	63	140
	Hundred SP	0	100	124	90	96
	-	15,211	503	625	426	409
<u>Wirt</u>						
	Wirt Co SO	5,963	68	89	77	54
	DNR - 6 - Wirt	0	2	2	0	2
	FIRE MARSHAL - Wirt	0	2	2	2	2
	Elizabeth SP	0	134	162	128	162
	-	5,963	206	255	207	220
<u>Wood</u>						
	Wood Co SO	41,406	1,321	2,052	1,644	1,323
	Parkersburg PD	32,451	2,353	2,934	2,180	1,688
	Vienna PD	10,906	440	638	384	636
	Williamstown PD	2,954	111	125	87	66
	DNR - 6 - Wood	0	2	2	0	2
	FIRE MARSHAL - WOOD	0	3	3	2	3
	tf Parkersburg Vio Crime Narc	0	2	3	0	3
	Parkersburg SP	0	285	291	236	290
	_	87,717	4,517	6,048	4,533	4,011

2003

COUNTY	AGENCY	Population	Incidents	Offenses	Victims	Offenders
Wyoming	1					
	Wyoming Co SO	21,096	169	169	166	57
	Mullens PD	1,692	27	27	25	8
	Pineville PD	690	41	41	26	30
	Oceana PD	1,508	182	190	120	156
	FIRE MARSHAL - Wyoming	0	12	13	10	13
	Jesse SP	0	81	99	73	51
		24,986	511	539	420	315

75,703 104,047 76,295

73,677

Grand Total:

Number of Incidents, Offenses, Persons Victimized and Known Offenders (*Crimes Against Persons*)

2003

Offense Type	Number of Incidents	Number of Offenses	Number of Persons Victimized	Number of Known Offenders
CRIMES AGAINST PERSONS				
Murder and Nonnegligent Manslaughter	62	96	96	86
Aggravated Assault	2,862	3,995	3,995	4,003
Simple Assault	12,548	15,883	15,883	15,921
Intimidation	2,756	3,222	3,222	3,209
Kidnaping/Abduction	123	162	162	159
Forcible Rape	284	320	320	314
Forcible Sodomy	72	97	97	96
Sexual Assault With An Object	129	147	147	146
Forcible Fondling	356	420	420	415
Incest	23	25	25	25
Statutory Rape	105	127	127	125

NOTES

<u>Number of Incidents</u>-Incidents involving more than one offense type are included in each appropriate category.

<u>Number of Offenses</u>-Includes attempts. One offense is counted for each victim of crimes against persons and each incident of crime against society. For crimes against property, one offense is counted for each distinct operation.

<u>Number of Persons Victimized</u>-Victims of more than one offense within an incident are counted in each appropriate category. Society is always the victim in crimes against society.

<u>Number of Known Offenders</u>-Known means at least one characteristic (age, sex or race) was reported. Offenders of more than offense type are included in each appropriate category.

Number of Incidents, Offenses, Persons Victimized and Known Offenders (Crimes Against Property)

	2003			
Offense Type	Number of Incidents	Number of Offenses	Number of Persons Victimized	Number of Known Offenders
CRIMES AGAINST PROPERTY				
Arson	627	627	600	580
Bribery	1	1	1	0
Burglary/Breaking & Entering	9,173	9,173	8,586	5,709
Counterfeiting/Forgery	2,386	2,386	1,724	2,684
Destruction/Damage/Vandalism of Property	15,178	15,178	14,358	10,221
Embezzlement	251	251	21	288
Extortion/Blackmail	5	5	8	8
False Pretenses/Swindle/Confidence Game	1,551	1,551	947	1,828
Credit Card/Automatic Teller Fraud	486	486	469	419
Impersonation	165	165	176	166
Welfare Fraud	2	2	1	2
Wire Fraud	15	15	12	17
Pocket-picking	40	40	42	29
Purse-snatching	141	141	162	99
Shoplifting	3,283	3,283	83	3,967
Theft From Building	2,721	2,721	2,177	1,877
Theft From Coin Operated Machine or Device	210	210	30	138
Theft From Motor Vehicle	6,577	6,577	6,859	2,312
Theft of Motor Vehicle Parts/Accessories	2,305	2,305	2,073	911
All Other Larceny	10,862	10,862	8,524	6,961
Motor Vehicle Theft	3,088	3,088	3,065	1,960
Robbery	639	639	813	887
Stolen Property Offenses	434	434	490	712

NOTES

<u>Number of Incidents</u>-Incidents involving more than one offense type are included in each appropriate category.

<u>Number of Offenses</u>-Includes attempts. One offense is counted for each victim of crimes against persons and each incident of crime against society. For crimes against property, one offense is counted for each distinct operation.

<u>Number of Persons Victimized</u>-Victims of more than one offense within an incident are counted in each appropriate category. Society is always the victim in crimes against society.

<u>Number of Known Offenders</u>-Known means at least one characteristic (age, sex or race) was

reported. Offenders of more than offense type are included in each appropriate category.

Number of Incidents, Offenses, Persons Victimized and Known Offenders (*Crimes Against Society*)

2003												
Offense Type	Number of Incidents	Number of Offenses	Number of Persons Victimized	Number of Known Offenders								
CRIMES AGAINST SOCIETY				_								
Drug/Narcotic Violations	4,431	5,623		5,559								
Drug Equipment Violations	174	218		215								
Operating/Promoting/Assisting Gambling	2	2	_	2								
Gambling Equipment Violations	1	1		1								
Pornography/Obscene Material	13	14		14								
Prostitution	89	118		118								
Assisting or Promoting Prostitution	19	36		36								
Weapon Law Violations	630	712		690								

NOTES

<u>Number of Incidents</u>-Incidents involving more than one offense type are included in each appropriate category.

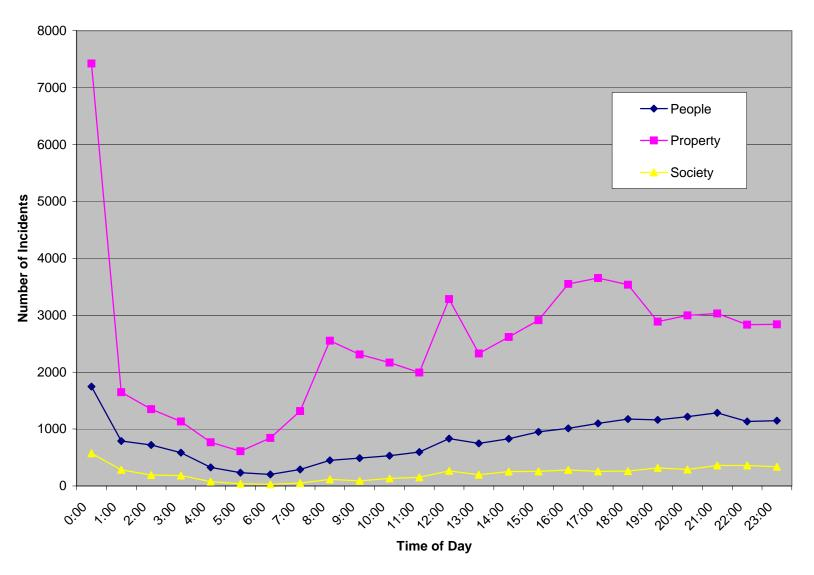
<u>Number of Offenses</u>-Includes attempts. One offense is counted for each victim of crimes against persons and each incident of crime against society. For crimes against property, one offense is counted for each distinct operation.

<u>Number of Persons Victimized</u>-Victims of more than one offense within an incident are counted in each appropriate category. Society is always the victim in crimes against society. <u>Number of Known Offenders</u>-Known means at least one characteristic (age, sex or race) was reported. Offenders of more than offense type are included in each appropriate category.

Incidents:

Criminal incidents can involve multiple offfenses, victims and offenders. Twenty three percent (23%) of all incidents involved crimes against persons, seventy one percent (71%) crimes against property and six percent (6%) crimes against society. Fifty nine percent (59%) of all crimes committed against persons, property and society for the year 2003 were committed between the hours of 15:00 and 0:00.

Number of Incidents by Time of Day 2003



Number of Incidents by Time of Day

2003

NOTE: An INCIDENT (or investigation) may involve more than one offense. This explains why totals vary in different reports. Times are listed in military time. Offenses that did not have a time reported were not included in this report.

	0.00:00	1.00:00	2.00:00	3.00:00	4.00:00	5.00:00	6.00:00	7.00:00	8.00:00	9.00:00	10.00:00	11.00:00	12.00:00	13.00:00	14.00:00	15.00:00	16.00:00	17.00:00	18.00:00	19.00:00	20.00:00	21.00:00	22.00:00	23.00:00	Others	Total
Aggravated Assault	286	145	133	114	62	43	31	43	45	51	70	62	99	104	105	116	133	14/	163	162	195	205	1/8	187	14	2,893
All Other Larceny	1,283	213	155	121	85	72	123	217	462	439	464	424	696	495	572	607	749	688	668	544	573	483	445	398	50	11,026
Arson	74	45	39	43	25	19	19	10	9	12	13	16	15	20	15	16	21	25	25	31	31	32	27	43	5	630
Assisting or Promoting Prostitution	1	1	0	1	1	0	0	0	1	0	0	0	1	1	1	1	1	0	1	0	2	1	4	1	0	19
Bribery	0	0	0	0	0	0	0	0	0	0	0	0	0	0	0	0	0	1	0	0	0	0	0	0	0	1
Burglary/Breaking & Entering	954	228	203	205	148	116	193	305	464	400	366	330	541	344	399	456	545	610	512	410	392	374	379	363	68	9,305
Counterfeiting/Forgery	606	20	19	11	4	4	20	27	156	169	123	103	178	126	142	126	115	98	87	63	51	42	40	31	50	2,411
Credit Card/Automatic Teller Fraud	121	3	11	3	3	4	2	5	23	24	34	29	39	18	26	24	16	20	22	20	10	12	5	8	8	490
Destruction/Damage/Vandalism of Property	1,655	561	523	435	264	203	208	341	565	489	477	463	688	439	495	580	794	886	898	728	857	962	928	1,041	83	15,563
Drug Equipment Violations	29	9	5	9	5	3	0	3	2	2	4	1	2	8	6	7	10	6	13	13	10	10	8	6	3	174
Drug/Narcotic Violations	470	241	160	149	54	29	18	39	80	72	108	134	238	153	220	212	231	211	207	259	239	297	307	294	48	4,470
Embezzlement	61	3	1	0	3	0	1	4	19	11	13	11	12	8	17	17	19	8	9	6	6	5	5	4	12	255
Extortion/Blackmail	2	0	0	0	1	0	0	0	0	0	0	1	0	0	0	0	0	0	0	1	0	0	0	0	0	5
False Pretenses/Swindle/Confidence Game	446	24	9	5	5	4	4	15	86	113	94	55	121	77	70	68	71	51	63	46	34	22	25	12	52	1,572
Forcible Fondling	100	7	6	9	3	4	5	8	12	10	10	11	19	11	16	14	22	13	17	8	18	17	10	12	8	370
Forcible Rape	48	21	17	15	7	3	1	4	4	9	10	6	8	3	9	9	6	7	13	13	18	11	14	24	10	290
Forcible Sodomy	22	3	1	1	0	1	1	1	4	1	1	2	4	2	0	5	6	3	3	3	5	2	6	3	0	80
Gambling Equipment Violations	0	0	0	0	0	0	0	0	0	0	0	0	0	1	0	0	0	0	0	0	0	0	0	0	0	1
Impersonation	61	3	0	0	0	0	1	1	10	10	4	4	14	7	9	4	7	4	4	5	2	4	0	2	19	175
Incest	8	1	0	0	0	1	0	0	2	2	1	1	0	0	0	2	3	1	1	0	1	0	0	0	1	25
Intimidation	284	91	68	64	31	36	31	38	98	97	90	99	171	131	109	134	133	153	163	159	138	178	119	152	11	2,778
Kidnaping/Abduction	18	4	3	2	2	3	1	3	7	4	3	0	5	2	5	7	11	7	9	7	6	4	8	2	0	123
Motor Vehicle Theft	349	144	88	74	61	48	80	81	112	90	90	77	131	96	103	102	136	162	175	131	160	194	204	205	13	3,106
Murder and Nonnegligent Manslaughter	5	2	4	4	1	3	1	0	0	1	4	3	0	0	2	1	3	4	1	4	4	3	2	8	1	61
Negligent Manslaughter	0	0	1	0	0	0	0	0	0	0	0	0	0	0	0	0	1	0	0	0	1	0	0	0	0	3
Operating/Promoting/Assisting Gambling	1	0	0	0	0	1	0	0	0	0	0	0	0	0	0	0	0	1	0	0	0	0	0	0	0	3
Pocket-picking	7	0	4	0	0	0	0	1	0	1	1	0	2	3	5	0	4	3	0	2	1	1	4	1	0	40
Pornography/Obscene Material	4	1	0	1	0	1	0	0	2	0	0	0	0	0	0	2	1	0	0	0	0	0	0	0	1	13
Prostitution	6	3	4	0	3	1	0	0	2	1	1	0	2	5	6	4	2	6	8	11	9	6	5	4	0	89
Purse-snatching	5	5	1	4	0	0	1	0	2	7	10	7	6	5	10	12	6	7	8	10	13	7	5	9	1	141
Robbery	48	35	39	31	27	14	11	10	7	22	8	22	10	21	19	23	29	22	25	36	35	55	44	47	1	641
Sexual Assault With An Object	32	2	6	3	3	3	2	3	6	4	5	6	11	1	6	4	2	1	4	6	4	6	5	4	4	133
Shoplifting	106	53	28	25	17	7	11	16	28	41	81	103	147	217	268	327	340	330	302	284	237	157	112	65	10	3,312
Simple Assault	912	516	478	371	217	136	130	190	269	305	333	402	515	492	576	656	692	759	795	796	823	855	789	751	37	12,795
Statutory Rape	36	0	3	4	1	0	1	0	4	5	5	5	2	1	3	6	2	4	5	4	5	5	2	4	4	111
Stolen Property Offenses	63	17	5	8	4	3	2	7	17	21	10	10	29	26	26	23	26	21	25	21	17	19	23	8	7	438
Theft From Building	475	44	51	38	16	21	29	47	133	118	110	93	197	148	135	129	190	169	145	105	100	110	68	92	14	2,777
Theft From Coin Operated Machine or	38	4	8	1	2	1	1	4	13	4	4	5	6	4	4	6	9	18	12	7	10	20	17	12	2	212
Theft From Motor Vehicle	713	213	150	115	89	79	103	172	264	263	200	191	307	213	230	268	333	364	403	329	369	431	416	422	25	6,662
Theft of Motor Vehicle Parts/Accessories	352	34	20	16	13	18	36	54	183	80	69	54	143	71	76	125	143	169	159	110	104	106	89	78	17	2,319
Weapon Law Violations	63	30	22	23	12	5	9	9	27	16 1	1622	17	21	30	20	30	36	32	33	35	29	45	36	34	3	637
Welfare Fraud	0	0	0	0	0	0	0	0	0	1	1	0	0	0	0	0	0	0	0	0	0	0	0	0	0	2

Number of Incidents by Time of Day

2003

NOTE: An INCIDENT (or investigation) may involve more than one offense. This explains why totals vary in different reports. Times are listed in military time. Offenses that did not have a time reported were not included in this report.

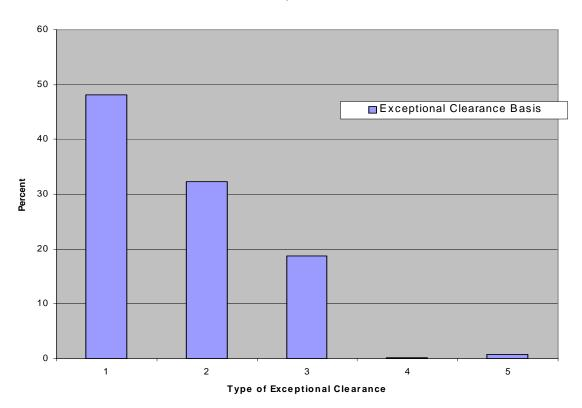
Total

		0.00:00	1.00:00	2.00:00	3.00:00	4.00:00	5.00:00	6.00:00	7.00:00	8.00:00	9.00:00	10.00:00	11.00:00	12.00:00	13.00:00	14.00:00	15.00:00	16.00:00	17.00:00	18.00:00	19.00:00	20.00:00	21.00:00	22.00:00	23.0
Wire Fraud		ь	U	U	U	U	U	U	U	3	U	U	U	2	U	2	1	U	U	U	U	U	U	1	
	Total	0.750	2 726	2 265	1 005	1 160	996	1.076	1 659	2 121	2 205	2 927	2 7/17	1 222	3 292	2 707	1 121	1 010	5.011	4 079	1 360	4 500	1 691	1 220	4 :

OFFENSES BY EXCEPTIONAL CLEARANCE 2003

Law enforcement agencies recorded clearances in 24.2% of all the criminal incidents reported under WVIBRS. Incidents are cleared by arrest (21.2% of all incidents) or exceptional means (3.0% of all incidents) when some element beyond law enforcement precludes arrest, e.g. death of the offender. The most frequent basis for clearing incidents exceptionally was "victim refusing to cooperate".

Exceptional Clearance Basis, 2003



1. Victim Refused to Cooperate (48.1%)

Death of

- 2. Prosecution Declined (32.3%)
- 3. Juvenile/No Custody (18.7%)
- 4. Extradition Denied (0.1%)

Prosecution Victim Refused

5. Death of Offender (0.8%)

Juvenile/No

	Offender	Denied	Custody	Declined	to Cooperate	
Aggravated Assault	4	0	13	49	63	129
All Other Larceny	0	0	17	57	78	152
Arson	0	0	5	0	0	5
Burglary/Breaking & Entering	1	0	19	30	31	81
Counterfeiting/Forgery	0	0	2	38	36	76
Credit Card/Automatic Teller Fraud	1	0	0	1	3	5
Destruction/Damage/Vandalism of Property	2	0	84	82	116	284
Drug Equipment Violations	0	0	2	0	0	2
Drug/Narcotic Violations	3	0	32	14	1	50
Embezzlement	0	0	1	6	4	11
Extortion/Blackmail	1	0	0	0	0	1
False Pretenses/Swindle/Confidence Game	0	0	1	38	35	74
Forcible Fondling	0	0	5	16	4	25
Forcible Rape	0	0	1	3	6	10
Forcible Sodomy	0	0	6	7	0	13
Impersonation	0	0	0	2	3	5
Incest	0	0	0	1	0	1
Intimidation	0	2	14	88	150	254
Kidnaping/Abduction	0	0	0	6	1	7
Motor Vehicle Theft	1	0	23	31	60	115
Murder and Nonnegligent Manslaughter	2	0	0	0	0	2
Pocket-picking	0	0	0	1	0	1
Purse-snatching	0	0	0	0	1	1
Robbery	1	0	2	2	1	6
Sexual Assault With An Object	0	0	2	6	8	16

Extradition

	Death of Offender	Extradition Denied	Juvenile/No Custody	Prosecution Declined	Victim Refused to Cooperate	Total
Shoplifting	0	0	47	4	4	55
Simple Assault	4	0	154	273	530	961
Statutory Rape	0	0	1	2	1	4
Stolen Property Offenses	0	0	3	3	1	7
Theft From Building	0	0	12	18	28	58
Theft From Motor Vehicle	1	0	6	11	10	28
Theft of Motor Vehicle Parts/Accessories	0	0	3	1	4	8
Weapon Law Violations	0	0	6	8	3	17
Wire Fraud	0	0	0	0	11	1
Total	21	2	461	798	1,183	2,465

Offenses

NIBRS agencies report various information relating to each of the 46 offense classes in NIBRS. As stated earlier, there can be multiple types of crimes within an incident, and offense-specific data are recorded for each.

Of the 85,581 NIBRS offenses reported 23% were crimes against persons, 71% were crimes against property and 6% were crimes against society. Larceny/theft was the most frequently reported crime, accounting for 31% of the total. Assault offenses accounted for 21% of all the offenses and destruction/damage/vandalism of property for 18%. Approximately 1% of the offenses reported were attempts.

Number and Percent of Offenses Completed and Attempted

2003

<u>CrimeAgainst</u>	<u>TOTAL</u>	% Completed	% Attempted
Crimes Against Property	60,700	98.4	1.6
Crimes Against Persons	19,497	99.8	0.2
Crimes Against Society	5,384	99.6	0.4
Grand Total:	85,581	99.6	0.4

NOTES:

If there were more than one occurrence of the same offense type within an incident and one was completed, all are considered "completed".

<u>Crimes Against Persons</u> are murder, assault offenses, Kidnaping and sex offenses (forcible and non-forcible).

<u>Crimes Against Property</u> are arson, bribery, burglary, counterfeiting/forgery, destruction/damage/vandalism, embezzlement, extortion/blackmail, fraud offenses, larceny-theft offenses, motor vehicle theft, robbery and stolen property offenses.

<u>Crimes Against Society</u> are drug /narcotic offenses, gambling offenses, pornography/obscene material, prostitution offenses and weapon law violations.

In 2003, the greatest percentage of the offenses, 44.9% occurred in/on residential properties. 19.6% occurred in/on commercial properties, 13.3% on highways/roads/alleys/streets, 9.4% in parking lots/garages, and 2.8% at schools/colleges. The remaining offenses were widely distributed among various locations. Crimes against persons and crimes against property were most frequently committed in residences and crimes against society on the streets and highways.

Percent Distribution of Location by Type of Crime

2003

<u>Locations</u>	Total	Crimes Against Persons	Crimes Against Property	Crimes Against Society
College/University	1.24%	0.45%	1.38 %	2.55%
Drug stores/Dr.'s Offices/Hospitals	1.01%	0.66%	1.16 %	0.60%
Food/Beverage/Lodging Facilities	3.83%	4.45%	3.70 %	3.09%
Government/Public Buildings	0.91%	1.16%	0.75 %	1.73%
Highway/Roads/Alleys	13.29%	13.24%	10.34 %	46.84%
Other Commercial Properties	2.53%	0.49%	3.40 %	0.22%
Other/Unknown	8.99%	5.72%	10.27 %	6.34%
Parking Lots/Garages	9.40%	4.60%	11.18 %	6.81%
Residences	44.95%	63.72%	40.68 %	25.12%
Retail Establishments	12.23%	2.94%	16.00 %	3.38%
School (other than College/University)	1.60%	2.58%	1.14 %	3.33%
Grand Total:	100.00%	100.00%	100.00%	100.00 %

NOTES:

If there were more than one occurrence of the same offense type within an incident and one was completed, all are considered "completed".

<u>Crimes Against Persons</u> are murder, assault offenses, Kidnaping and sex offenses (forcible and non-forcible).

<u>Crimes Against Property</u> are arson, bribery, burglary, counterfeiting/forgery,

destruction/damage/vandalism, embezzlement, extortion/blackmail, fraud offenses, larceny-theft offenses, motor vehicle theft, robbery and stolen property offenses.

<u>Crimes Against Society</u> are drug /narcotic offenses, gambling offenses,

pornography/obscene material, prostitution offenses and weapon law violations.

<u>Retail establishments</u> include convenience store, department/discount store, gas/service station, grocery/supermarket, liquor store and specialty store.

Food/beverage/lodging facilities include bar/night club, hotel/motel and restaurant.

<u>Other commercial properties</u> include bank/savings and loan, commercial/office building and rental storage facility.

Government/public buildings include government/public building and jail/prison.

<u>Other/unknown</u> includes air/bus/train terminal, church/temple/synagogue, construction site, field/woods, lake/waterway and other/unknown.

Number of Offenses by Weapons, Selected Offenses

2003

Weapons Used

OFFENSES Aggravated Assault	Number of Offenses 2,995	Firearms	Dangerous Weapons	Personal Weapons	Unknown Weapons 69	Other Weapons	None
Forcible Fondling	356	1 1	2	1,037	22	19	114
Forcible Rape	286	3	6	177	10	13	77
Oral or Anal Sexual Assault	72	1	2	36	2	3	28
Kidnaping/ Abduction	126	15	6	45	8	1	51
Murder	67	37	21	4	2	3	0
Robbery	654	229	70	226	42	15	72
Sexual Assault with an Object	130	4	3	81	5	2	35

Victims

In NIBRS, victims can be reported as persons, business, financial institutions, government, religious organizations or society as a whole. 75 of every 100 of the 90,109 reported crime victims were individuals (people). Following in terms of volume were businesses (17%), society/public (6%), government (1%), religious and finfinancial organizations (1%). Other or unknown victims types accounted for the remainder.

The victims of crimes against persons are always individuals, and society is always the victim in crimes against society. Victims of crimes against property can be any victim type except society. Persons (individuals), however, were the dominant victim types in all crimes against property except embezzlement.

Number of Victims by Type

		Business	Finiancial Instituation	Government	Individual	Other	Religious Organization	Society/Publi c	Unknown	Total
Crimes Against Persons	ASSAULT OFFENSES	0	0	0	19,843	0	0	0	0	19,843
. 0.000	HOMICIDE OFFENSES	0	0	0	73	0	0	0	0	73
	KIDNAPING/ABDUCTION	0	0	0	134	0	0	0	0	134
	SEX OFFENSES, FORCIBLE	0	0	0	885	0	0	0	0	885

		Business	Finiancial Instituation	Government	Individual	Other	Religious Organization	Society/Publi c	Unknown	Total
Crimes Against Persons	SEX OFFENSES, NONFORCIBLE	0	0	0	136	0	0	0	0	136
	Total	0	0	0	21,071	0	0	0	0	21,071
Crimes Against Property	ARSON	80	4	19	538	10	6	0	20	677
	BRIBERY	0	0	0	1	0	0	0	0	1
	BURGLARY/BREAKING & ENTERING	1,802	4	116	7,582	64	107	0	11	9,686
	COUNTERFEITING/FORGERY	1,081	150	64	1,492	13	3	0	7	2,810
	DESTRUCTION/DAMAGE/VANDALIS M OF PROPERTY	2,717	22	452	12,773	167	134	0	59	16,324
	EMBEZZLEMENT	229	1	6	15	4	0	0	1	256
	EXTORTION/BLACKMAIL	0	0	0	5	0	0	0	0	5
	FRAUD OFFENSES	974	38	46	1,389	15	2	0	9	2,473
	LARCENY/THEFT OFFENSES	7,968	14	286	18,682	79	45	0	26	27,100
	MOTOR VEHICLE THEFT	299	1	18	2,807	2	2	0	8	3,137

		Business	Finiancial Instituation	Government	Individual	Other	Religious Organization	Society/Publi c	Unknown	Total
Crimes Against Property	ROBBERY	125	8	1	586	0	0	0	0	720
Гюропу	STOLEN PROPERTY OFFENSES	83	2	41	322	6	2	0	9	465
	Total	15,358	244	1,049	46,192	360	301	0	150	63,654
Crimes Against Society	DRUG/NARCOTIC OFFENSES	0	0	0	0	0	0	4,628	0	4,628
Coolety	GAMBLING OFFENSES	0	0	0	0	0	0	3	0	3
	PORNOGRAPHY/OBSCENE MATERIAL	0	0	0	0	0	0	13	0	13
	PROSTITUTION OFFENSES	0	0	0	0	0	0	108	0	108
	WEAPON LAW VIOLATIONS	0	0	0	0	0	0	632	0	632
	Total	0	0	0	0	0	0	5,384	0	5,384
Total		15,358	244	1,049	67,263	360	301	5,384	150	90,109

NOTE

Victims of more than one offense type are included in each appropriate category.

According to NIBRS data reported, 32% of the persons victimized in 2003 were targets of crimes against persons and 67% victims of crimes against property.

Among all persons reported victimized, 42% were males, 20% were under the age of 18 (juveniles) and 91% were white. Fifty one percent (51%) of the victims were not injured. Three (3%) received major injury and 46% minor injury. Most persons were victimized in the localities in which they reside.

Number of Violent Crime Victims by Age, Sex and Race

			Female				Male					Unk	nown		Total
Age	Black	Other	Unknow	White	Total	Black	Other	Unknow	White	Total	Black	Unknow	White	Total	
1-12	33	3	10	459	505	38	1	18	519	576	1	1	0	2	1,083
13-17	65	2	10	1,021	1,098	61	1	9	859	930	0	0	0	0	2,028
18-20	128	2	13	1,160	1,303	76	0	7	663	746	0	0	0	0	2,049
21-25	206	6	19	2,011	2,242	96	1	15	1,272	1,384	0	6	1	7	3,633
26-35	208	5	22	2,970	3,205	181	6	17	1,741	1,945	0	2	2	4	5,154
36-44	153	5	29	1,968	2,155	116	0	5	1,362	1,483	0	0	0	0	3,638
45-54	74	7	9	1,060	1,150	70	1	12	920	1,003	0	1	0	1	2,154
55-65	15	1	1	329	346	24	0	9	388	421	0	0	0	0	767

			Female			Male					Unknown				Total
	Black	Other	Unknow	White	Total	Black	Other	Unknow	White	Total	Black	Unknow	White	Total	
Over 65	7	0	1	173	181	5	1	2	154	162	0	0	0	0	343
Under 1	3	0	0	11	14	3	0	0	9	12	0	1	0	1	27
Unknown	11	1	57	421	490	9	1	65	582	657	0	77	2	79	1,226
Total	903	32	171	11,583	12,689	679	12	159	8,469	9,319	1	88	5	94	22,102

NOTE:

<u>Violent Crimes</u> are murder, forcible sex offenses, kidnaping/abduction, assault offenses and robbery.

Number of Persons Victimized by Offenses and Resident Status

2003

NOTE:

<u>A Resident</u> is a person who maintains his/her permanent legal residence in the locality or jurisdiction where the incident took place. Victims of more than offense are counted in each appropriate category.

		NonResident	Resident	Unknown	Total
Crimes Against	ASSAULT OFFENSES	2,372	15,888	346	18,606
Persons	HOMICIDE OFFENSES	9	58	2	69
	KIDNAPING/ABDUCTION	29	94	4	127
	SEX OFFENSES, FORCIBLE	121	682	15	818
	SEX OFFENSES, NONFORCIBLE	18	107	3	128
	Total	2,549	16,829	370	19,748
Crimes Against	ARSON	84	406	26	516
Property	BURGLARY/BREAKING & ENTERING	607	6,033	79	6,719
	COUNTERFEITING/FORGERY	357	998	21	1,376
	DESTRUCTION/DAMAGE/VANDALISM OF	1,885	9,330	144	11,359
	EMBEZZLEMENT	2	14	1	17
	EXTORTION/BLACKMAIL	1	4	0	5
	FRAUD OFFENSES	360	936	56	1,352
	LARCENY/THEFT OFFENSES	3,019	12,898	163	16,080
	MOTOR VEHICLE THEFT	419	2,031	27	2,477
	ROBBERY	109	322	10	441
	STOLEN PROPERTY OFFENSES	125	210	18	353
	Total	6,968	33,182	545	40,695
Total	·	9,517	50,011	915	60,443

PROPERTY

2003

Property

In NIBRS, property is reported as burned; counterfeited or forged; damaged/destroyed or vandalized; or stolen, embezzled, defrauded, etc. Law enforcement activity in relation to property is recorded as recovered (for property stolen) or seized (as in the case of proceeds from illegal gambling operation). The type of property involved, as well as its value, is recorded for each type of loss/activity.

The state's law enforcement agencies jointly reported \$70,269,922 in total property losses with \$49,620,594 (71%) stolen; \$632,127 (0.9%) counterfeited/forgery; \$7,710,279 (11%) damaged/destroyed or vandalized; and \$12,306,922 (18%) burned. Law enforcement agencies seized property valued at \$246,516 and recovered stolen property valued at \$1,409,100. These figures do not include seizures in connection with drug/narcotic violations.

By property type, the highest dollar losses due to thefts were recorded for motor vehicles, with automobiles composing the largest portion. Burning losses were highest for structures (dwellings, commercial buildings, etc.), and counterfeiting/forgery losses highest for negotiable instruments, such as bearer bonds or endorsed checks, money orders and traveler's checks. Among all types of property, motor vehicles resulted in the greatest dollar losses due to criminal activity.

Of the \$49,620,594 dollars worth of property that was stolen, embezzled, etc., the law enforcement departments reported recovering 23% or \$11,409,100. The most successful recovery rate was for motor vehicles with \$19,193,674 stolen and \$8,788,305 (46%) recovered. Following were radios/TVs/VCR with \$1,784,968 stolen and \$24,949 (4%) recovered. In addition to the recovery of property, the agencies reported seizing money valued at \$144,630 and negotiable instruments at \$24,949.

Value of Property Loss Due to Criminal Action, Property Type

	Burned	Counterfeited/Forged	Destroyed/Damaged/ Vandalized	Stolen/Etc.	Total
Computer/Hardware /Software	\$0.00	\$0.00	\$12,006.00	\$1,292,758.00	\$1,304,764.00
Jewelry	\$0.00	\$0.00	\$751.00	\$3,424,470.00	\$3,425,221.00
Money	\$0.00	\$86,931.00	\$2,464.00	\$5,405,681.00	\$5,495,076.00
Motor Vehicle Parts or Accessories	\$15,828.00	\$256.00	\$1,983,131.00	\$755,983.00	\$2,755,198.00
Motor Vehicles	\$777,067.00	\$0.00	\$2,158,613.00	\$19,193,674.00	\$22,129,354.00
Negotiable Instruments	\$0.00	\$481,012.00	\$173.00	\$2,223,790.00	\$2,704,975.00
NonNegotiable Instruments	\$0.00	\$0.00	\$0.00	\$0.00	\$0.00
Other	\$968,316.00	\$63,928.00	\$2,781,514.00	\$12,569,890.00	\$16,383,648.00
Radios/TVs/VCR	\$0.00	\$0.00	\$51,764.00	\$1,784,968.00	\$1,836,732.00
Structures	\$10,542,461.00	\$0.00	\$702,162.00	\$41,988.00	\$11,286,611.00
Tools	\$3,250.00	\$0.00	\$17,701.00	\$2,927,392.00	\$2,948,343.00
Total	\$12,306,922.00	\$632,127.00	\$7,710,279.00	\$49,620,594.00	\$70,269,922.00

Value of Property Recovered or Seized by Law Enforcement Agencies, Property Type

	Recovered	Seized	Total
Computer/Hardware/Software	\$82,174.00	\$0.00	\$82,174.00
Jewelry	\$258,117.00	\$0.00	\$258,117.00
Money	\$778,424.00	\$144,630.00	\$923,054.00
Motor Vehicle Parts or Accessories	\$46,808.00	\$35.00	\$46,843.00
Motor Vehicles	\$8,788,305.00	\$17,603.00	\$8,805,908.00
Negotiable Instruments	\$5,420.00	\$24,949.00	\$30,369.00
NonNegotiable Instruments	\$0.00	\$0.00	\$0.00
Other	\$1,260,861.00	\$58,637.00	\$1,319,498.00
Radios/TVs/VCR	\$75,219.00	\$352.00	\$75,571.00
Tools	\$113,772.00	\$310.00	\$114,082.00
Total	\$11,409,100.00	\$246,516.00	\$11,655,616.00

Offenders

WVIBR contributors are asked to supply information known about offenders even though no arrests have ever been made. The offender data, therefore, include information about arrestees, fugitives or even persons whose identities are not known but witnesses or victims have supplied characteristics such as approximate age, sex and/or race. In a single incident, one offender may victimize several persons, several victimize one person, or several offenders may victimize several people. According to the 2003 WVIBR data, the average number of known offenders ranged from 0.32 for theft from motor vehicle to 1.89 for assisting or promoting prostitution.

Number of Known Offenders per Incident

Offense Type	Number of Incidents	Number of Known Offenders	Average Number of Known Offenders
Murder and Nonnegligent Manslaughter	62	68	1.10
Aggravated Assault	2,862	3,177	1.11
Simple Assault	12,548	13,747	1.10
Intimidation	2,756	2,838	1.03
Kidnaping/Abduction	123	135	1.10
Forcible Rape	284	305	1.07
Forcible Sodomy	72	79	1.10
Sexual Assault With An Object	129	136	1.05
Forcible Fondling	356	374	1.05
Incest	23	25	1.09
Statutory Rape	105	112	1.07
Arson	627	521	0.83
Bribery	1	0	0.00
Burglary/Breaking & Entering	9,173	5,161	0.56
Counterfeiting/Forgery	2,386	2,106	0.88
Destruction/Damage/Vandalism of Property	15,178	8,883	0.59
Embezzlement	251	274	1.09
False Pretenses/Swindle/Confidence Game	1,551	1,532	0.99
Credit Card/Automatic Teller Fraud	486	372	0.77
Impersonation	165	139	0.84
Welfare Fraud	2	2	1.00
Wire Fraud	15	14	0.93
Pocket-picking	40	25	0.63

Offense Type	Number of Incidents	Number of Known Offenders	Average Number of Known Offenders
Purse-snatching	141	88	0.62
Shoplifting	3,283	3,767	1.15
Theft From Building	2,721	1,775	0.65
Theft From Coin Operated Machine or Device	210	118	0.56
Theft From Motor Vehicle	6,577	2,091	0.32
Theft of Motor Vehicle Parts/Accessories	2,305	884	0.38
All Other Larceny	10,862	6,480	0.60
Motor Vehicle Theft	3,088	1,843	0.60
Robbery	639	717	1.12
Stolen Property Offenses	434	566	1.30
Drug/Narcotic Violations	4,431	5,559	1.25
Drug Equipment Violations	174	215	1.24
Operating/Promoting/Assisting Gambling	2	2	1.00
Gambling Equipment Violations	1	1	1.00
Pornography/Obscene Material	13	14	1.08
Prostitution	89	118	1.33
Assisting or Promoting Prostitution	19	36	1.89
Weapon Law Violations	630	690	1.10
Others	5	8	1.60

NOTES:

<u>Number of Known Offenders per Incident</u> - Known means at least one characteristic (age, sex or race) of offender was reported.

<u>Number of Known Offenders</u> - Offenders of more than one offense are included in each appropriate category.

Offender Race versus Victim Race, Violent Crime

2003

Offender Race, Percent

VICTIM'S RACE	White	Black	American Indian/ Alaskan Native	Asian/ Pacific Islander	Unknown Race	
Black	21.0	76.0	0.0	0.0	3.0	
Unknown Race	59.0	17.0	0.0	0.0	24.0	
White	73.0	19.0	0.0	0.0	8.0	
American Indian/ Alaskan Native	100.0	0.0	0.0	0.0	0.0	
Asian/ Pacific Islander	29.0	43.0	0.0	0.0	29.0	

NOTES

<u>Violent crimes</u> are murder, forcible sex offenses, assault offenses, kidnapping/abduction and robbery (a violent crime against property.)

The race of offenders victimizing more than one person is included in each appropriate category. Because of rounding percentages, this table may not add to 100.

Number of Persons Arrested: Types of Weapons Possessed, Offenses

		Club/Black-Jack/ Brass Knuckles	Firearm-Type Not Stated	Handgun	Lethal Cutting Instrument	Other Firearm	Rifle	Shotgun	Unarmed	Total
Crimes Against Persons	ASSAULT OFFENSES	54	19	80	125	11	29	20	7,069	7,407
	HOMICIDE OFFENSES	0	0	4	2	0	0	0	32	38
	KIDNAPING/ABDUCTION	0	1	0	0	0	0	0	30	31
	SEX OFFENSES, FORCIBLE	0	0	0	0	0	0	1	166	167
	SEX OFFENSES, NONFORCIBLE	0	0	0	1	0	0	0	46	47
	Total	54	20	84	128	11	29	21	7,343	7,690
Crimes Against Property	ARSON	0	0	0	0	0	0	1	54	55
	BURGLARY/BREAKING & ENTERING	0	0	3	5	0	0	0	782	790

		Club/Black-Jack/ Brass Knuckles	Firearm-Type Not Stated	Handgun	Lethal Cutting Instrument	Other Firearm	Rifle	Shotgun	Unarmed	Total
Crimes Against Property	COUNTERFEITING/FOR GERY	0	0	2	0	0	2	0	478	482
	DESTRUCTION/DAMAGE /VANDALISM OF PROPERTY	8	1	0	8	1	0	0	888	906
	EMBEZZLEMENT	0	0	0	0	0	0	0	78	78
	EXTORTION/BLACKMAIL	0	0	0	0	0	0	0	2	2
	FRAUD OFFENSES	0	0	0	0	0	1	0	506	507
	LARCENY/THEFT OFFENSES	1	3	1	15	0	0	0	3,628	3,648
	MOTOR VEHICLE THEFT	0	0	0	1	0	1	0	317	319
	ROBBERY	2	3	15	4	1	2	0	129	156
	STOLEN PROPERTY OFFENSES	0	1	3	2	0	1	0	246	253
	Total	11	8	24	35	2	7	1	7,108	7,196

		Club/Black-Jack/ Brass Knuckles	Firearm-Type Not Stated	Handgun	Lethal Cutting Instrument	Other Firearm	Rifle	Shotgun	Unarmed	Total
Crimes Against Society	DRUG/NARCOTIC OFFENSES	5	7	55	41	5	4	4	3,498	3,619
	GAMBLING OFFENSES	0	0	0	0	0	0	0	2	2
	PORNOGRAPHY/OBSCE NE MATERIAL	0	0	0	0	0	0	0	5	5
	PROSTITUTION OFFENSES	0	0	0	1	0	0	0	94	95
	WEAPON LAW VIOLATIONS	10	43	91	42	3	25	14	109	337
	Total	15	50	146	84	8	29	18	3,708	4,058
Total		80	78	254	247	21	65	40	18,159	18,944

Group "B" Arrestee Count and Offenses

Offense Description	Number of Arrests/Offense
Bad Checks	947
Curfew/Loitering/Vagrancy Violations	253
Disorderly Conduct	1,164
Driving Under The Influence	6,097
Drunkenness	4,000
Family Offenses (Nonviolent)	120
Liquor Law Violations	4,655
Runaway	100
Trespass of Real Property	417
All Other Offenses	11,153
Total C	Group "B"Arrests 28,906

SECTION II JURISDICTIONAL REPORTING

The individual jurisdictional figures are shown in subsequent tables addressing cities, counties, universities and colleges and other law enforcement agencies. There are three sets of tables: one shows the number of incidents, offenses, victims and offenders recorded for each jurisdiction; the others, the age and sex of victims and of offenders for crimes against persons and property.

Due to the many factors than can affect the volume and type of crimes to vary from place to place, care must be exercised in making any comparisons among agencies. Population size is the only crime correlate used in this publication. While other factors are of equal concern, no attempt is made to relate them to the data presented in this document.

Age and Sex of Victims Known to Law Enforcement, Crimes Against Persons and Crimes Against Property

NOTE: 2003

See Appendix for list and definitions of offenses. Larceny includes Motor Vehicle Theft

			Crimes Against Persons					Crimes Ag Property	Total			
	V	ICTIMS	Assault Offenses	Forcible Sex Offenses	Murder	Other Crimes Against Persons	Total	Burglary/ B&E	Larceny	Other Crimes Against Property	Total	
Barbour County	Barbour Co SO	Adult Female	2	0	0	0	2	6	2	5	13	15
<u>oounty</u>		Adult Male	4	0	0	0	4	2	6	17	25	29
		Total	6	0	0	0	6	8	8	22	38	44
	FIRE MARSHAL -	Adult Female	0	0	0	0	0	0	0	1	1	1
	Barbour	Total	0	0	0	0	0	0	0	1	1	1
	Philippi PD	Adult Female	35	0	0	0	35	12	18	18	48	83
		Adult Male	25	0	0	0	25	10	29	19	58	83
		Juvenile Female	4	0	0	0	4	0	0	0	0	4
		Juvenile Male	4	0	0	0	4	0	0	0	0	4
		Total	68	0	0	0	68	22	47	37	106	174
	Philippi SP	Adult Female	21	1	0	0	22	5	14	15	34	56
		Adult Male	24	0	0	0	24	16	30	29	75	99
		Juvenile Female	2	4	0	0	6	0	0	0	0	6
		Juvenile Male	0	1	0	0	1	0	0	0	0	1
		Total	47	6	0	0	53	21	44	44	109	162

			Crimes Ag Persons	ainst				Crimes Ag Property	gainst			Total
			Assault Offenses	Forcible Sex Offenses	Murder	Other Crimes Against Persons	Total	Burglary/ B&E	Larceny	Other Crimes Against Property	Total	
<u>Barbour</u>	Total		121	6	0	0	127	51	99	104	254	381
Berkeley County	Berkeley Co SO	Adult Female	25	3	0	0	28	38	138	44	220	248
<u>oounty</u>		Adult Male	26	0	0	0	26	74	204	35	313	339
		Juvenile Female	2	6	0	1	9	0	4	0	4	13
		Juvenile Male	1	0	0	0	1	0	5	0	5	6
		Total	54	9	0	1	64	112	351	79	542	606
	Martinsburg PD	Adult Female	179	5	0	1	185	49	275	105	429	614
		Adult Male	117	0	0	1	118	59	258	87	404	522
		Juvenile Female	28	18	0	2	48	0	14	3	17	65
		Juvenile Male	35	3	0	0	38	0	13	3	16	54
		Total	359	26	0	4	389	108	560	198	866	1,255
	Martinsburg SP		0	0	0	0	0	0	4	0	4	4
		Adult Female	183	2	0	1	186	70	194	143	407	593
		Adult Male	105	2	2	0	109	107	247	138	492	601
		Juvenile Female	15	10	0	3	28	2	1	1	4	32
		Juvenile Male	24	2	0	1	27	0	5	3	8	35
		Total	327	16	2	5	350	179	451	285	915	1,265
	Total		740	51	2	10	803	399	1,362	562	2,323	3,126
Boone County	Boone Co SO	Adult Female	41	0	0	0	41	1	7	12	20	61
		Adult Male	11	0	0	0	11	13	18	9	40	51

			Crimes Ag Persons	ainst				Crimes Ag Property	Total			
			Assault Offenses	Forcible Sex Offenses	Murder	Other Crimes Against Persons	Total	Burglary/ B&E	Larceny	Other Crimes Against Property	Total	
Boone County	Boone Co SO	Juvenile Female	1	0	0	0	1	0	0	0	0	1
<u>oounty</u>		Juvenile Male	2	0	0	0	2	0	0	0	0	2
		Total	55	0	0	0	55	14	25	21	60	115
	Danville PD	Adult Female	3	0	0	0	3	0	3	0	3	6
		Adult Male	1	0	0	0	1	1	0	0	1	2
		Total	4	0	0	0	4	1	3	0	4	8
	Danville SP	Adult Female	39	0	0	0	39	10	49	28	87	126
		Adult Male	27	0	0	0	27	17	49	27	93	120
		Juvenile Female	7	1	0	1	9	0	0	0	0	9
		Juvenile Male	4	0	0	0	4	0	0	0	0	4
		Total	77	1	0	1	79	27	98	55	180	259
	Madison PD	Adult Female	6	0	0	0	6	1	0	2	3	9
		Adult Male	5	0	0	0	5	0	1	2	3	8
		Juvenile Female	1	0	0	0	1	0	0	0	0	1
		Total	12	0	0	0	12	1	1	4	6	18
	Whitesville SP	Adult Female	16	1	0	0	17	2	7	3	12	29
		Adult Male	10	0	0	0	10	9	12	15	36	46
		Juvenile Female	2	0	0	0	2	0	0	0	0	2
		Juvenile Male	5	1	0	0	6	2	0	0	2	8
		Total	33	2	0	0	35	13	19	18	50	85

			Crimes Ag Persons	ainst				Crimes Ag Property	gainst			Total
			Assault Offenses	Forcible Sex Offenses	Murder	Other Crimes Against Persons	Total	Burglary/ B&E	Larceny	Other Crimes Against Property	Total	
Boone	Total		181	3	0	1	185	56	146	98	300	485
Braxton County	Braxton Co SO	Adult Female	13	0	0	0	13	6	9	7	22	35
County		Adult Male	19	0	0	0	19	13	18	4	35	54
		Juvenile Female	4	2	0	1	7	0	0	1	1	8
		Juvenile Male	0	1	0	0	1	0	0	0	0	1
-		Total	36	3	0	1	40	19	27	12	58	98
	FIRE MARSHAL -	Adult Male	0	0	0	0	0	0	0	1	1	1
	Braxton	Total	0	0	0	0	0	0	0	1	1	1
	Sutton SP	Adult Female	19	1	0	0	20	3	10	17	30	50
		Adult Male	15	0	0	0	15	5	32	13	50	65
		Juvenile Female	0	0	0	0	0	0	0	1	1	1
		Juvenile Male	0	0	0	1	1	0	1	1	2	3
		Total	34	1	0	1	36	8	43	32	83	119
	Total		70	4	0	2	76	27	70	45	142	218
Brooke County	Brooke Co SO	Adult Female	23	0	0	0	23	13	8	22	43	66
<u>oounty</u>		Adult Male	8	0	0	0	8	16	18	13	47	55
		Juvenile Female	4	1	0	0	5	0	0	0	0	5
		Juvenile Male	2	0	0	0	2	0	0	0	0	2
		Total	37	1	0	0	38	29	26	35	90	128
	FIRE	Adult Male	0	0	0	0	0	0	0	1	1	1

			Crimes Ag Persons	jainst				Crimes Aç Property	gainst			Total
			Assault Offenses	Forcible Sex Offenses	Murder	Other Crimes Against Persons	Total	Burglary/ B&E	Larceny	Other Crimes Against Property	Total	
Brooke County	FIRE	Total	0	0	0	0	0	0	0	1	1	1
<u>oounty</u>	Follansbee PD	Adult Female	14	1	1	1	17	6	5	12	23	40
		Adult Male	15	2	0	0	17	2	9	15	26	43
		Juvenile Female	2	1	0	0	3	0	0	0	0	3
		Juvenile Male	1	0	0	0	1	0	1	0	1	2
		Total	32	4	1	1	38	8	15	27	50	88
	Wellsburg PD	Adult Female	0	0	0	0	0	0	0	4	4	4
		Adult Male	5	0	0	0	5	0	4	7	11	16
		Juvenile Male	0	0	0	0	0	0	1	0	1	1
		Total	5	0	0	0	5	0	5	11	16	21
	Wellsburg SP	Adult Female	11	0	0	0	11	1	7	9	17	28
		Adult Male	9	0	0	0	9	2	3	9	14	23
		Juvenile Female	2	0	0	0	2	0	0	0	0	2
		Juvenile Male	2	0	0	0	2	0	0	0	0	2
		Total	24	0	0	0	24	3	10	18	31	55
	Total		98	5	1	1	105	40	56	92	188	293
<u>Cabell</u> <u>County</u>	Barboursvill e PD	Adult Female	22	0	0	0	22	7	52	21	80	102
		Adult Male	14	0	0	0	14	9	56	26	91	105
		Juvenile Female	4	0	0	0	4	1	2	1	4	8
		Juvenile Male	5	0	0	0	5	2	2	0	4	9

			Crimes Ag Persons	gainst				Crimes Ag Property	gainst			Total
			Assault Offenses	Forcible Sex Offenses	Murder	Other Crimes Against Persons	Total	Burglary/ B&E	Larceny	Other Crimes Against Property	Total	
<u>Cabell</u> <u>County</u>	Barboursvill	Total	45	0	0	0	45	19	112	48	179	224
	Cabell Co SO	Adult Female	2	0	1	0	3	31	237	204	472	475
		Adult Male	9	0	0	0	9	34	310	223	567	576
		Juvenile Female	1	1	0	0	2	0	11	5	16	18
		Juvenile Male	0	0	0	0	0	0	5	6	11	11
		Total	12	1	1	0	14	65	563	438	1,066	1,080
	FIRE MARSHAL -	Adult Male	0	0	0	0	0	0	0	2	2	2
	Cabell	Total	0	0	0	0	0	0	0	2	2	2
	Huntington PD		0	0	0	0	0	0	0	2	2	2
		Adult Female	547	40	0	3	590	329	948	571	1,848	2,438
		Adult Male	351	0	4	4	359	401	992	590	1,983	2,342
		Juvenile Female	50	16	0	6	72	0	15	5	20	92
		Juvenile Male	60	6	0	2	68	5	23	13	41	109
		Total	1,008	62	4	15	1,089	735	1,978	1,181	3,894	4,983
	Huntington SP	Adult Female	65	2	0	1	68	19	70	55	144	212
		Adult Male	34	0	0	0	34	40	66	57	163	197
		Juvenile Female	6	5	0	1	12	0	0	1	1	13
		Juvenile Male	7	1	0	0	8	0	0	0	0	8
		Total	112	8	0	2	122	59	136	113	308	430
	Marshall	Adult Female	17	0	0	0	17	4	31	8	43	60

			Crimes Ag Persons	ainst				Crimes Ag Property	gainst			Total
			Assault Offenses	Forcible Sex Offenses	Murder	Other Crimes Against Persons	Total	Burglary/ B&E	Larceny	Other Crimes Against Property	Total	
<u>Cabell</u> <u>County</u>	Marshall Univ Police	Adult Male	3	0	0	0	3	8	38	17	63	66
County	Offiv I office	Total	20	0	0	0	20	12	69	25	106	126
	Milton PD	Adult Female	13	0	0	0	13	1	19	5	25	38
		Adult Male	5	0	0	0	5	3	21	2	26	31
		Juvenile Female	1	0	0	1	2	0	0	0	0	2
		Juvenile Male	2	0	0	0	2	0	0	0	0	2
		Total	21	0	0	1	22	4	40	7	51	73
	Total		1,218	71	5	18	1,312	894	2,898	1,814	5,606	6,918
<u>Calhoun</u> <u>County</u>	Calhoun Co SO	Adult Male	1	0	0	0	1	0	0	1	1	2
		Total	1	0	0	0	1	0	0	1	1	2
	Grantsville SP	Adult Female	12	0	1	0	13	4	5	5	14	27
		Adult Male	7	0	1	0	8	11	19	17	47	55
		Juvenile Female	4	2	0	0	6	0	0	0	0	6
		Juvenile Male	2	2	0	0	4	0	0	0	0	4
		Total	25	4	2	0	31	15	24	22	61	92
	Total		26	4	2	0	32	15	24	23	62	94
<u>Clay</u> <u>County</u>	Clay Co SO	Adult Male	0	0	0	0	0	0	0	2	2	2
		Juvenile Male	1	0	0	0	1	0	0	0	0	1
		Total	1	0	0	0	1	0	0	2	2	3
	Clay SP	Adult Female	14	1	1	0	16	7	9	11	27	43

			Crimes Ag Persons	gainst				Crimes Ag Property	gainst			Total
			Assault Offenses	Forcible Sex Offenses	Murder	Other Crimes Against Persons	Total	Burglary/ B&E	Larceny	Other Crimes Against Property	Total	
<u>Clay</u> <u>County</u>	Clay SP	Adult Male	9	0	0	1	10	16	31	24	71	81
County		Juvenile Female	4	6	0	1	11	0	0	0	0	11
		Juvenile Male	2	0	0	0	2	0	0	0	0	2
		Total	29	7	1	2	39	23	40	35	98	137
	FIRE MARSHAL -	Adult Male	0	0	0	0	0	0	0	1	1	1
	Clay	Total	0	0	0	0	0	0	0	1	1	1
	Total		30	7	1	2	40	23	40	38	101	141
<u>Doddridge</u> <u>County</u>	West Union PD	Adult Female	4	0	0	0	4	0	2	1	3	7
		Adult Male	8	0	0	0	8	0	3	3	6	14
		Total	12	0	0	0	12	0	5	4	9	21
	West Union SP	Adult Female	19	3	0	0	22	3	6	9	18	40
		Adult Male	11	0	0	0	11	5	8	14	27	38
		Juvenile Female	1	3	0	0	4	0	0	2	2	6
		Juvenile Male	1	0	0	0	1	0	2	0	2	3
		Total	32	6	0	0	38	8	16	25	49	87
	Total		44	6	0	0	50	8	21	29	58	108
<u>Fayette</u> <u>County</u>	Ansted PD	Adult Female	1	0	0	0	1	0	0	0	0	1
	ļ.	Adult Male	1	0	0	0	1	0	1	2	3	4
		Total	2	0	0	0	2	0	1	2	3	5
	Fayette Co	Adult Female	100	3	0	2	105	54	65	87	206	311

			Crimes Ag Persons	ainst				Crimes Ag Property	gainst			Total
			Assault Offenses	Forcible Sex Offenses	Murder	Other Crimes Against Persons	Total	Burglary/ B&E	Larceny	Other Crimes Against Property	Total	
Fayette County	Fayette Co SO	Adult Male	62	0	2	0	64	66	89	102	257	321
County	30	Juvenile Female	23	9	0	2	34	0	0	0	0	34
		Juvenile Male	9	1	0	0	10	0	0	1	1	11
		Total	194	13	2	4	213	120	154	190	464	677
	Fayetteville PD	Adult Female	3	0	0	0	3	0	4	1	5	8
		Adult Male	5	0	0	0	5	0	3	1	4	9
		Juvenile Female	0	0	0	0	0	0	1	0	1	1
		Total	8	0	0	0	8	0	8	2	10	18
	Gauley Bridge PD	Adult Female	2	0	0	0	2	0	1	2	3	5
	3	Adult Male	0	0	0	0	0	0	0	3	3	3
		Total	2	0	0	0	2	0	1	5	6	8
	Gauley Bridge SP	Adult Female	17	0	0	0	17	3	13	8	24	41
	3	Adult Male	2	0	0	0	2	7	20	9	36	38
		Juvenile Female	2	1	0	0	3	0	0	0	0	3
		Total	21	1	0	0	22	10	33	17	60	82
	Montgomer y PD	Adult Female	11	0	0	0	11	2	15	14	31	42
		Adult Male	7	0	0	0	7	5	18	19	42	49
		Juvenile Female	1	0	0	0	1	0	0	0	0	1
		Total	19	0	0	0	19	7	33	33	73	92
	Mount Hope	Adult Female	16	0	0	0	16	2	4	10	16	32

			Crimes Ag Persons	ainst				Crimes Ag Property	gainst			Total
			Assault Offenses	Forcible Sex Offenses	Murder	Other Crimes Against Persons	Total	Burglary/ B&E	Larceny	Other Crimes Against Property	Total	
Fayette County	Mount Hope PD	Adult Male	5	0	0	0	5	0	4	3	7	12
County		Juvenile Female	1	0	0	0	1	0	0	0	0	1
		Juvenile Male	1	0	0	0	1	0	0	0	0	1
		Total	23	0	0	0	23	2	8	13	23	46
	Oak Hill SP	Adult Female	23	0	0	0	23	12	32	20	64	87
		Adult Male	17	0	0	0	17	22	43	20	85	102
		Juvenile Female	4	3	0	0	7	1	0	0	1	8
		Juvenile Male	1	2	0	2	5	0	2	0	2	7
		Total	45	5	0	2	52	35	77	40	152	204
	Smithers PD		0	0	0	0	0	0	1	0	1	1
		Adult Female	10	0	0	0	10	2	12	4	18	28
		Adult Male	6	0	0	0	6	1	9	5	15	21
		Total	16	0	0	0	16	3	22	9	34	50
	Turnpike - Fayette	Adult Female	0	0	0	0	0	0	1	0	1	1
	,	Adult Male	1	0	0	0	1	0	3	0	3	4
		Total	1	0	0	0	1	0	4	0	4	5
	WVU Tech-Securi	Adult Female	0	0	0	0	0	0	1	2	3	3
	ty	Adult Male	1	0	0	0	1	0	8	0	8	9
		Total	1	0	0	0	1	0	9	2	11	12
	Total		332	19	2	6	359	177	350	313	840	1,199

			Crimes Ag Persons	ainst				Crimes Ag Property	jainst			Total
			Assault Offenses	Forcible Sex Offenses	Murder	Other Crimes Against Persons	Total	Burglary/ B&E	Larceny	Other Crimes Against Property	Total	
Gilmer County	FIRE MARSHAL -	Adult Female	0	0	0	0	0	0	0	1	1	1
<u>oounty</u>	Gilmer	Total	0	0	0	0	0	0	0	1	1	1
	Gilmer Co SO	Adult Female	17	0	0	0	17	3	11	11	25	42
		Adult Male	9	0	0	1	10	18	28	16	62	72
		Juvenile Female	1	0	0	0	1	0	0	0	0	1
		Juvenile Male	3	0	0	0	3	0	0	0	0	3
		Total	30	0	0	1	31	21	39	27	87	118
	Glenville PD	Adult Female	6	0	0	0	6	1	6	3	10	16
		Adult Male	7	0	0	0	7	2	6	2	10	17
		Juvenile Male	1	0	0	0	1	0	0	0	0	1
		Total	14	0	0	0	14	3	12	5	20	34
	Glenville SP	Adult Female	8	0	0	0	8	1	3	1	5	13
		Adult Male	6	0	0	0	6	7	7	4	18	24
		Juvenile Female	0	1	0	0	1	0	0	0	0	1
		Juvenile Male	0	0	0	0	0	0	0	1	1	1
		Total	14	1	0	0	15	8	10	6	24	39
	Glenville State	Adult Male	1	0	0	0	1	0	0	0	0	1
	College Total			0	0	0	1	0	0	0	0	1
	Total		59	1	0	1	61	32	61	39	132	193
<u>Grant</u>	FIRE_	Adult Male	0	0	0	0	0	0	0	3	3	3

			Crimes Ag Persons	ainst				Crimes Ag Property	gainst			Total
			Assault Offenses	Forcible Sex Offenses	Murder	Other Crimes Against Persons	Total	Burglary/ B&E	Larceny	Other Crimes Against Property	Total	
Grant County	FIRE	Total	0	0	0	0	0	0	0	3	3	3
<u></u>	Grant Co SO	Adult Female	16	2	0	0	18	3	16	7	26	44
		Adult Male	5	0	0	0	5	16	16	13	45	50
		Juvenile Female	0	3	0	0	3	0	0	0	0	3
		Juvenile Male	2	1	0	0	3	0	0	0	0	3
		Total	23	6	0	0	29	19	32	20	71	100
	Petersburg SP	Adult Female	8	1	0	1	10	4	8	7	19	29
		Adult Male	6	0	0	0	6	2	19	12	33	39
		Juvenile Female	1	2	0	0	3	0	1	0	1	4
		Juvenile Male	0	1	0	0	1	0	0	0	0	1
		Total	15	4	0	1	20	6	28	19	53	73
	Total		38	10	0	1	49	25	60	42	127	176
<u>Greenbrier</u> <u>County</u>	DNR - 4 - Greenbrier	Adult Male	0	0	0	0	0	2	0	2	4	4
		Total	0	0	0	0	0	2	0	2	4	4
	FIRE MARSHAL -	Adult Female	0	0	0	0	0	0	0	1	1	1
	Greenbrier	Adult Male	0	0	0	0	0	0	0	1	1	1
		Total	0	0	0	0	0	0	0	2	2	2
	Greenbrier Co SO	Adult Female	34	1	1	1	37	2	14	8	24	61
		Adult Male	25	0	1	1	27	7	18	16	41	68
		Juvenile Female	1	2	0	1	4	0	1	0	1	5

			Crimes Ag Persons	ainst				Crimes Ag Property	gainst			Total
			Assault Offenses	Forcible Sex Offenses	Murder	Other Crimes Against Persons	Total	Burglary/ B&E	Larceny	Other Crimes Against Property	Total	
Greenbrier County	Greenbrier Co SO	Juvenile Male	3	0	0	0	3	0	1	0	1	4
County	00 50	Total	63	3	2	3	71	9	34	24	67	138
	Lewisburg PD	Adult Female	14	0	0	0	14	0	10	2	12	26
		Adult Male	16	0	0	0	16	0	12	4	16	32
		Juvenile Female	3	0	0	0	3	0	0	0	0	3
		Juvenile Male	1	0	0	0	1	0	0	0	0	1
		Total	34	0	0	0	34	0	22	6	28	62
	Lewisburg SP	Adult Female	23	1	1	0	25	4	33	19	56	81
		Adult Male	19	0	0	0	19	10	36	18	64	83
		Juvenile Female	3	7	0	4	14	0	1	0	1	15
		Juvenile Male	3	0	0	1	4	0	1	1	2	6
		Total	48	8	1	5	62	14	71	38	123	185
	Rainelle SP	Adult Female	5	0	0	0	5	3	15	12	30	35
		Adult Male	10	0	0	0	10	6	14	11	31	41
		Juvenile Male	3	0	0	0	3	0	2	1	3	6
		Total	18	0	0	0	18	9	31	24	64	82
	Ronceverte PD	Adult Female	9	0	0	0	9	3	7	14	24	33
		Adult Male	6	0	0	0	6	0	4	3	7	13
		Juvenile Female	1	0	0	0	1	0	0	0	0	1
		Juvenile Male	1	0	0	0	1	0	0	0	0	1

			Crimes Ag Persons	ainst				Crimes Ag Property	gainst			Total
			Assault Offenses	Forcible Sex Offenses	Murder	Other Crimes Against Persons	Total	Burglary/ B&E	Larceny	Other Crimes Against Property	Total	
Greenbrier County	Ronceverte	Total	17	0	0	0	17	3	11	17	31	48
<u></u>	White Sulfur Springs PD	Adult Female	11	0	0	0	11	0	1	2	3	14
	opinigo i B	Adult Male	5	0	0	0	5	0	1	1	2	7
		Juvenile Male	1	0	0	0	1	0	0	0	0	1
		Total	17	0	0	0	17	0	2	3	5	22
	Total		197	11	3	8	219	37	171	116	324	543
<u>Hampshire</u> County	Capon Bridge PD	Adult Female	2	0	0	0	2	0	0	0	0	2
<u>seamy</u>	Bridge (B	Adult Male	1	0	0	0	1	0	0	0	0	1
		Total	3	0	0	0	3	0	0	0	0	3
	FIRE MARSHAL -	Adult Female	0	0	0	0	0	0	0	3	3	3
	Hampshire	Adult Male	0	0	0	0	0	0	0	5	5	5
		Total	0	0	0	0	0	0	0	8	8	8
	Hampshire Co SO	Adult Female	36	0	0	0	36	16	21	22	59	95
		Adult Male	30	0	0	0	30	33	28	44	105	135
		Juvenile Female	7	1	0	2	10	0	0	0	0	10
		Juvenile Male	9	1	0	0	10	0	0	0	0	10
		Total	82	2	0	2	86	49	49	66	164	250
	Romney PD	Adult Female	2	0	0	0	2	2	21	8	31	33
		Adult Male	7	0	0	0	7	1	28	18	47	54
		Juvenile Male	2	0	0	0	2	0	0	0	0	2

			Crimes Ag Persons	ainst				Crimes Ag Property	gainst			Total
			Assault Offenses	Forcible Sex Offenses	Murder	Other Crimes Against Persons	Total	Burglary/ B&E	Larceny	Other Crimes Against Property	Total	
Hampshire County	Romney PD	Total	11	0	0	0	11	3	49	26	78	89
<u>oounty</u>	Romney SP	Adult Female	90	0	2	1	93	30	33	59	122	215
		Adult Male	71	1	1	0	73	45	55	84	184	257
		Juvenile Female	10	6	0	0	16	1	0	0	1	17
		Juvenile Male	13	2	0	0	15	0	1	3	4	19
		Total	184	9	3	1	197	76	89	146	311	508
	Total		280	11	3	3	297	128	187	246	561	858
Hancock County	Chester PD	Adult Female	1	0	0	0	1	1	4	8	13	14
		Adult Male	3	0	0	0	3	3	11	5	19	22
		Juvenile Female	3	0	0	0	3	0	1	0	1	4
		Juvenile Male	1	0	0	0	1	0	0	0	0	1
		Total	8	0	0	0	8	4	16	13	33	41
	DNR - 1 - Hancock	Adult Male	0	0	0	0	0	0	0	1	1	1
		Total	0	0	0	0	0	0	0	1	1	1
	Hancock Co SO	Adult Female	46	0	0	0	46	11	23	9	43	89
		Adult Male	31	0	0	0	31	11	22	20	53	84
		Juvenile Female	5	0	0	0	5	0	1	1	2	7
		Juvenile Male	15	0	0	0	15	0	1	0	1	16
		Total	97	0	0	0	97	22	47	30	99	196
	New	Adult Female	5	0	0	0	5	3	3	6	12	17

			Crimes Ag Persons	gainst				Crimes Ag Property	gainst			Total
			Assault Offenses	Forcible Sex Offenses	Murder	Other Crimes Against Persons	Total	Burglary/ B&E	Larceny	Other Crimes Against Property	Total	
Hancock County	New Cumberland	Adult Male	4	0	0	0	4	4	2	3	9	13
County	PD	Juvenile Male	1	0	0	0	1	0	0	0	0	1
		Total	10	0	0	0	10	7	5	9	21	31
	New Cumberland	Adult Female	2	0	0	0	2	1	2	1	4	6
	SP	Adult Male	4	0	0	0	4	1	4	3	8	12
		Juvenile Female	0	2	0	0	2	0	0	0	0	2
		Total	6	2	0	0	8	2	6	4	12	20
	Weirton PD	Adult Female	129	8	0	0	137	21	103	90	214	351
		Adult Male	64	0	0	0	64	23	82	95	200	264
		Juvenile Female	15	2	0	1	18	0	1	3	4	22
		Juvenile Male	24	1	0	0	25	1	6	1	8	33
		Total	232	11	0	1	244	45	192	189	426	670
	Total		353	13	0	1	367	80	266	246	592	959
<u>Hardy</u> <u>County</u>	Hardy Co SO	Adult Female	15	1	0	0	16	1	3	6	10	26
		Adult Male	12	0	0	0	12	11	6	9	26	38
		Juvenile Female	0	1	0	2	3	0	0	0	0	3
		Juvenile Male	3	0	0	0	3	0	0	0	0	3
		Total	30	2	0	2	34	12	9	15	36	70
	Moorefield PD	Adult Female	13	0	0	0	13	3	11	14	28	41
		Adult Male	5	0	0	0	5	7	14	11	32	37

			Crimes Ag Persons	gainst				Crimes Ag Property	gainst			Total
			Assault Offenses	Forcible Sex Offenses	Murder	Other Crimes Against Persons	Total	Burglary/ B&E	Larceny	Other Crimes Against Property	Total	
<u>Hardy</u>	Moorefield	Juvenile Female	1	0	0	1	2	0	1	0	1	3
County	PD	Juvenile Male	3	0	0	0	3	0	0	2	2	5
		Total	22	0	0	1	23	10	26	27	63	86
	Moorefield SP	Adult Female	23	1	0	0	24	9	20	18	47	71
	56	Adult Male	5	0	0	0	5	17	34	20	71	76
		Juvenile Female	2	2	0	2	6	0	1	0	1	7
		Juvenile Male	6	3	0	0	9	0	0	1	1	10
		Total	36	6	0	2	44	26	55	39	120	164
	Wardensvill e PD	Adult Female	3	0	0	0	3	0	0	0	0	3
	015	Adult Male	1	0	0	0	1	2	3	1	6	7
		Total	4	0	0	0	4	2	3	1	6	10
	Total		92	8	0	5	105	50	93	82	225	330
Harrison County	Bridgeport PD		0	0	0	0	0	0	0	1	1	1
<u>oounty</u>		Adult Female	20	0	0	0	20	0	29	32	61	81
		Adult Male	13	0	0	0	13	3	23	41	67	80
		Juvenile Female	2	0	0	0	2	0	1	2	3	5
		Juvenile Male	1	0	0	0	1	0	0	0	0	1
		Total	36	0	0	0	36	3	53	76	132	168
	Bridgeport SP	Adult Female	46	0	1	0	47	2	45	37	84	131
		Adult Male	42	0	1	1	44	8	83	63	154	198

			Crimes Ag Persons	ns Property						Total		
			Assault Offenses	Forcible Sex Offenses	Murder	Other Crimes Against Persons	Total	Burglary/ B&E	Larceny	Other Crimes Against Property	Total	
<u>Harrison</u>	Bridgeport SP	Juvenile Female	12	8	0	1	21	0	0	0	0	21
County	56	Juvenile Male	5	0	0	0	5	0	2	0	2	7
		Total	105	8	2	2	117	10	130	100	240	357
	Clarksburg PD		0	0	0	0	0	0	0	1	1	1
		Adult Female	120	2	2	0	124	22	48	47	117	241
		Adult Male	74	0	0	0	74	26	47	39	112	186
		Juvenile Female	14	5	0	2	21	0	1	2	3	24
	-	Juvenile Male	21	1	0	0	22	2	7	2	11	33
		Total	229	8	2	2	241	50	103	91	244	485
	FIRE MARSHAL -	Adult Female	0	0	0	0	0	0	0	1	1	1
	Harrison	Adult Male	0	0	0	0	0	0	0	1	1	1
		Total	0	0	0	0	0	0	0	2	2	2
	Harrison Co SO		0	0	0	0	0	0	1	0	1	1
		Adult Female	137	1	0	0	138	39	84	72	195	333
		Adult Male	87	0	0	0	87	50	85	86	221	308
		Juvenile Female	22	4	0	4	30	2	2	2	6	36
		Juvenile Male	18	1	0	1	20	1	2	0	3	23
		Total	264	6	0	5	275	92	174	160	426	701
	Lumberport PD	Adult Female	1	0	0	0	1	0	0	0	0	1
		Total	1	0	0	0	1	0	0	0	0	1

			Crimes Ag Persons	ainst				Crimes Against Property				Total
			Assault Offenses	Forcible Sex Offenses	Murder	Other Crimes Against Persons	Total	Burglary/ B&E	Larceny	Other Crimes Against Property	Total	
Harrison County	Nutter Fort PD	Adult Female	4	1	0	0	5	3	2	3	8	13
County		Adult Male	5	0	0	0	5	3	4	3	10	15
		Juvenile Male	0	0	0	0	0	0	1	0	1	1
		Total	9	1	0	0	10	6	7	6	19	29
	Salem PD	Adult Female	5	0	0	0	5	1	5	3	9	14
		Adult Male	1	0	0	0	1	0	4	1	5	6
		Juvenile Female	1	0	0	0	1	0	0	0	0	1
		Juvenile Male	1	0	0	0	1	0	0	0	0	1
		Total	8	0	0	0	8	1	9	4	14	22
	Shinnston PD	Adult Female	23	0	0	0	23	0	2	3	5	28
		Adult Male	17	0	0	0	17	0	3	2	5	22
		Juvenile Female	4	0	0	0	4	0	0	0	0	4
		Juvenile Male	1	0	0	0	1	0	0	0	0	1
		Total	45	0	0	0	45	0	5	5	10	55
	Stonewood PD	Adult Female	4	0	0	0	4	3	6	2	11	15
		Adult Male	4	0	0	0	4	3	4	1	8	12
		Juvenile Male	2	0	0	0	2	0	0	0	0	2
		Total	10	0	0	0	10	6	10	3	19	29
	tf HARRISON	Adult Female	0	0	0	0	0	0	2	0	2	2
	CO DRUG	Total	0	0	0	0	0	0	2	0	2	2

			Crimes Ag Persons	gainst				Crimes Ag Property	gainst			Total
			Assault Offenses	Forcible Sex Offenses	Murder	Other Crimes Against Persons	Total	Burglary/ B&E	Larceny	Other Crimes Against Property	Total	
<u>Harrison</u>	Total		707	23	4	9	743	168	493	447	1,108	1,851
Jackson County	Jackson Co SO	Adult Female	74	0	1	0	75	12	18	10	40	115
County		Adult Male	40	0	0	0	40	23	45	18	86	126
		Juvenile Female	9	6	0	0	15	0	0	1	1	16
		Juvenile Male	7	0	0	0	7	0	0	2	2	9
		Total	130	6	1	0	137	35	63	31	129	266
	Ravenswoo d PD	Adult Female	13	0	0	0	13	2	14	5	21	34
		Adult Male	10	0	0	0	10	7	16	8	31	41
		Juvenile Female	2	0	0	0	2	0	1	0	1	3
		Juvenile Male	2	0	0	0	2	0	0	0	0	2
		Total	27	0	0	0	27	9	31	13	53	80
	Ripley PD	Adult Female	16	0	0	1	17	2	19	15	36	53
		Adult Male	7	0	0	0	7	2	20	19	41	48
		Juvenile Female	2	0	0	0	2	0	2	0	2	4
		Juvenile Male	2	1	0	0	3	0	0	0	0	3
		Total	27	1	0	1	29	4	41	34	79	108
	Ripley SP	Adult Female	14	0	1	0	15	3	11	11	25	40
		Adult Male	7	0	0	0	7	11	20	20	51	58
		Juvenile Female	5	6	0	3	14	0	0	0	0	14
		Juvenile Male	4	0	0	0	4	0	0	0	0	4

			Crimes Ag Persons	gainst				Crimes Aç Property	gainst			Total	
			Assault Offenses	Forcible Sex Offenses	Murder	Other Crimes Against Persons	Total	Burglary/ B&E	Larceny	Other Crimes Against Property	Total		
Jackson County	Ripley SP	Total	30	6	1	3	40	14	31	31	76	116	
<u>sounty</u>	Total		214	13	2	4	233	62	166	109	337	570	
<u>Jefferson</u> <u>County</u>	Charles Town PD	Adult Female	30	0	0	0	30	1	5	10	16	46	
<u>oounty</u>	Town 1 B	Adult Male	8	0	0	0	8	2	18	12	32	40	
		Juvenile Female	1	0	0	0	1	0	0	0	0	1	
		Juvenile Male	2	0	0	0	2	0	0	0	0	2	
_		Total	41	0	0	0	41	3	23	22	48	89	
	Harpers Ferry PD	Adult Female	0	0	0	0	0	0	0	1	1	1	
		Adult Male	0	0	0	0	0	0	2	1	3	3	
		Total	0	0	0	0	0	0	2	2	4	4	
	Jefferson Co SO		0	0	0	0	0	0	0	1	1	1	
		Adult Female	11	1	0	0	12	4	20	10	34	46	
	_	_	Adult Male	6	0	0	0	6	9	20	15	44	50
				Juvenile Female	3	0	0	0	3	0	0	0	0
		Juvenile Male	1	0	0	0	1	0	1	0	1	2	
		Total	21	1	0	0	22	13	41	26	80	102	
	Kearneysvill e SP	Adult Female	69	2	0	1	72	21	68	88	177	249	
		Adult Male	47	0	1	2	50	39	107	91	237	287	
		Juvenile Female	14	1	0	1	16	0	0	1	1	17	
		Juvenile Male	16	0	0	1	17	1	3	0	4	21	

			Crimes Ag Persons	jainst				Crimes Ag Property	gainst			Total
			Assault Offenses	Forcible Sex Offenses	Murder	Other Crimes Against Persons	Total	Burglary/ B&E	Larceny	Other Crimes Against Property	Total	
<u>Jefferson</u> <u>County</u>	Kearneysvill	Total	146	3	1	5	155	61	178	180	419	574
<u>Sounty</u>	Shepherd College	Adult Female	0	1	0	0	1	2	4	5	11	12
	College	Adult Male	4	0	0	0	4	0	10	7	17	21
		Total	4	1	0	0	5	2	14	12	28	33
	Shepherdst own PD	Adult Female	2	0	0	0	2	1	1	0	2	4
	J	Adult Male	0	0	0	0	0	0	1	0	1	1
		Total	2	0	0	0	2	1	2	0	3	5
	Total		214	5	1	5	225	80	260	242	582	807
Kanawha County	Charleston PD		0	0	0	0	0	1	2	2	5	5
		Adult Female	960	34	1	14	1,009	314	1,101	772	2,187	3,196
		Adult Male	721	4	8	3	736	292	1,003	739	2,034	2,770
		Juvenile Female	78	17	0	4	99	3	14	9	26	125
		Juvenile Male	96	4	0	3	103	3	16	12	31	134
		Total	1,855	59	9	24	1,947	613	2,136	1,534	4,283	6,230
	Chesapeak e PD	Adult Female	10	0	0	0	10	8	5	0	13	23
		Adult Male	9	0	0	0	9	3	4	1	8	17
		Juvenile Female	3	0	0	0	3	0	0	0	0	3
		Juvenile Male	1	0	0	0	1	1	1	0	2	3
		Total	23	0	0	0	23	12	10	1	23	46
	Dunbar PD	Adult Female	68	0	0	0	68	16	53	56	125	193

			Crimes Against Persons					Crimes Against Property				Total
			Assault Offenses	Forcible Sex Offenses	Murder	Other Crimes Against Persons	Total	Burglary/ B&E	Larceny	Other Crimes Against Property	Total	
Kanawha County	Dunbar PD	Adult Male	49	1	0	0	50	17	48	51	116	166
County		Juvenile Female	5	4	0	0	9	0	1	0	1	10
		Juvenile Male	12	1	0	0	13	0	1	1	2	15
		Total	134	6	0	0	140	33	103	108	244	384
	East Bank PD	Adult Female	0	0	0	0	0	0	1	0	1	1
		Adult Male	1	0	0	0	1	1	1	0	2	3
		Juvenile Female	1	0	0	0	1	0	0	0	0	1
		Total	2	0	0	0	2	1	2	0	3	5
	PD	Adult Female	0	0	0	0	0	0	1	1	2	2
		Adult Male	0	0	0	0	0	0	1	0	1	1
		Total	0	0	0	0	0	0	2	1	3	3
	Kanawha Co SO	Adult Female	745	23	2	4	774	248	242	376	866	1,640
		Adult Male	408	1	7	1	417	327	275	397	999	1,416
		Juvenile Female	69	30	0	6	105	9	4	12	25	130
		Juvenile Male	72	9	1	1	83	1	4	10	15	98
_		Total	1,294	63	10	12	1,379	585	525	795	1,905	3,284
	Marmet PD	Adult Female	0	0	0	0	0	0	2	0	2	2
		Adult Male	0	0	0	0	0	0	2	0	2	2
		Total	0	0	0	0	0	0	4	0	4	4
	Nitro PD	Adult Female	50	3	0	0	53	5	29	41	75	128

			Crimes Against Persons Crimes Against Property									Total
			Assault Offenses	Forcible Sex Offenses	Murder	Other Crimes Against Persons	Total	Burglary/ B&E	Larceny	Other Crimes Against Property	Total	
Kanawha County	Nitro PD	Adult Male	24	0	0	0	24	2	35	39	76	100
County		Juvenile Female	4	1	0	0	5	0	1	1	2	7
		Juvenile Male	8	0	0	0	8	0	1	1	2	10
		Total	86	4	0	0	90	7	66	82	155	245
	Quincy SP	Adult Female	32	0	0	1	33	19	68	48	135	168
		Adult Male	18	0	0	0	18	21	87	67	175	193
		Juvenile Female	4	7	0	0	11	0	3	4	7	18
	-	Juvenile Male	4	0	0	0	4	0	0	0	0	4
		Total	58	7	0	1	66	40	158	119	317	383
	So Charleston		0	0	0	0	0	0	1	1	2	2
	SP	Adult Female	57	2	0	0	59	23	84	98	205	264
		Adult Male	36	0	0	0	36	49	106	85	240	276
		Juvenile Female	5	6	0	0	11	0	1	0	1	12
		Juvenile Male	5	2	0	1	8	0	3	0	3	11
		Total	103	10	0	1	114	72	195	184	451	565
	South Charleston		6	0	0	0	6	0	0	1	1	7
	PD	Adult Female	85	2	0	2	89	19	61	109	189	278
		Adult Male	58	0	0	0	58	29	56	101	186	244
		Juvenile Female	9	3	0	1	13	0	0	1	1	14
		Juvenile Male	3	0	0	1	4	1	0	0	1	5

			Crimes Ag Persons	ainst				Crimes Ag Property	gainst			Total
			Assault Offenses	Forcible Sex Offenses	Murder	Other Crimes Against Persons	Total	Burglary/ B&E	Larceny	Other Crimes Against Property	Total	
Kanawha County	South	Total	161	5	0	4	170	49	117	212	378	548
<u>Sourcy</u>	St Albans PD	Adult Female	20	0	0	0	20	12	29	13	54	74
		Adult Male	17	0	0	0	17	19	35	12	66	83
		Juvenile Female	1	2	0	1	4	0	2	0	2	6
		Juvenile Male	3	0	0	0	3	0	1	0	1	4
		Total	41	2	0	1	44	31	67	25	123	167
	Turnpike - Kanawha	Adult Female	0	0	0	0	0	0	0	1	1	1
	ranama	Adult Male	3	0	0	0	3	0	1	2	3	6
		Total	3	0	0	0	3	0	1	3	4	7
	WVSC Security	Adult Female	8	0	0	0	8	0	4	3	7	15
		Adult Male	9	0	0	0	9	3	8	6	17	26
		Juvenile Male	1	0	0	0	1	0	1	0	1	2
		Total	18	0	0	0	18	3	13	9	25	43
	Total		3,778	156	19	43	3,996	1,446	3,399	3,073	7,918	11,914
<u>Lewis</u> <u>County</u>	Lewis Co SO	Adult Female	6	0	0	0	6	0	0	0	0	6
<u>Journey</u>		Adult Male	1	0	0	0	1	0	3	1	4	5
		Juvenile Male	2	0	0	0	2	0	0	0	0	2
		Total	9	0	0	0	9	0	3	1	4	13
	Weston PD	Adult Female	22	0	0	0	22	0	1	2	3	25
		Adult Male	3	0	0	0	3	1	3	1	5	8

			Crimes Against Persons Crimes Against Property								Total	
			Assault Offenses	Forcible Sex Offenses	Murder	Other Crimes Against Persons	Total	Burglary/ B&E	Larceny	Other Crimes Against Property	Total	
<u>Lewis</u> <u>County</u>	Weston PD	Juvenile Female	1	0	0	0	1	0	0	0	0	1
County		Juvenile Male	1	0	0	0	1	0	1	0	1	2
		Total	27	0	0	0	27	1	5	3	9	36
	Weston SP	Adult Female	17	1	0	0	18	1	11	28	40	58
		Adult Male	14	0	1	0	15	2	18	30	50	65
		Juvenile Female	3	0	0	0	3	0	3	0	3	6
		Juvenile Male	2	0	0	0	2	0	0	0	0	2
		Total	36	1	1	0	38	3	32	58	93	131
	Total		72	1	1	0	74	4	40	62	106	180
<u>Lincoln</u> <u>County</u>	FIRE MARSHAL -	Adult Female	0	0	0	0	0	0	0	1	1	1
	LINCOLN	Total	0	0	0	0	0	0	0	1	1	1
	Hamlin PD	Juvenile Female	2	0	0	0	2	0	0	0	0	2
		Total	2	0	0	0	2	0	0	0	0	2
	Hamlin SP	Adult Female	167	1	0	0	168	43	96	71	210	378
		Adult Male	105	0	0	0	105	54	127	69	250	355
		Juvenile Female	21	8	0	5	34	0	0	1	1	35
		Juvenile Male	29	1	0	0	30	0	1	0	1	31
		Total	322	10	0	5	337	97	224	141	462	799
	Total		324	10	0	5	339	97	224	142	463	802
<u>Logan</u>	Chapmanvil		1	0	0	0	1	0	0	0	0	1

			Crimes Ag Persons	gainst				Crimes Ag Property	gainst			Total
			Assault Offenses	Forcible Sex Offenses	Murder	Other Crimes Against Persons	Total	Burglary/ B&E	Larceny	Other Crimes Against Property	Total	
<u>Logan</u> County	Chapmanvil le PD	Adult Female	13	0	0	0	13	4	8	9	21	34
County	le PD	Adult Male	10	0	0	0	10	3	12	10	25	35
		Juvenile Female	4	0	0	0	4	0	0	0	0	4
		Juvenile Male	0	0	0	0	0	0	0	2	2	2
		Total	28	0	0	0	28	7	20	21	48	76
	Logan Co SO	Adult Female	36	0	0	0	36	2	11	8	21	57
		Adult Male	29	0	0	0	29	8	10	9	27	56
		Juvenile Female	3	0	0	0	3	0	0	0	0	3
		Juvenile Male	2	0	0	0	2	0	0	0	0	2
		Total	70	0	0	0	70	10	21	17	48	118
	Logan PD	Adult Female	28	0	0	0	28	7	37	13	57	85
		Adult Male	21	0	0	0	21	9	17	29	55	76
		Juvenile Female	2	0	0	0	2	1	0	2	3	5
		Juvenile Male	4	0	0	0	4	0	0	1	1	5
		Total	55	0	0	0	55	17	54	45	116	171
	Logan SP		1	0	0	0	1	0	0	0	0	1
		Adult Female	268	2	0	0	270	66	223	169	458	728
		Adult Male	129	1	1	0	131	82	322	164	568	699
		Juvenile Female	28	5	0	4	37	0	2	2	4	41
		Juvenile Male	22	0	0	0	22	0	4	1	5	27

			Crimes Ag Persons	gainst				Crimes Aç Property	gainst			Total
			Assault Offenses	Forcible Sex Offenses	Murder	Other Crimes Against Persons	Total	Burglary/ B&E	Larceny	Other Crimes Against Property	Total	
<u>Logan</u> <u>County</u>	Logan SP	Total	448	8	1	4	461	148	551	336	1,035	1,496
County	Man PD	Adult Female	3	0	0	0	3	0	2	0	2	5
		Adult Male	1	0	0	0	1	3	1	2	6	7
		Total	4	0	0	0	4	3	3	2	8	12
	West Logan PD	Adult Male	0	0	0	0	0	0	2	1	3	3
		Total	0	0	0	0	0	0	2	1	3	3
	Total		605	8	1	4	618	185	651	422	1,258	1,876
Marion County	DNR - 1 - Marion	Juvenile Male	0	0	0	0	0	0	0	1	1	1
<u>Journy</u>	Wallon	Total	0	0	0	0	0	0	0	1	1	1
	Fairmont Campus		0	0	0	0	0	0	1	0	1	1
	Police	Adult Female	15	0	0	0	15	3	16	12	31	46
		Adult Male	3	0	0	0	3	9	16	12	37	40
		Juvenile Female	0	0	0	0	0	1	0	0	1	1
		Juvenile Male	1	0	0	0	1	0	0	0	0	1
		Total	19	0	0	0	19	13	33	24	70	89
	Fairmont PD		1	0	0	0	1	2	2	8	12	13
		Adult Female	114	5	0	3	122	28	93	109	230	352
		Adult Male	74	0	0	0	74	36	100	99	235	309
		Juvenile Female	15	5	0	7	27	0	3	2	5	32
		Juvenile Male	21	1	0	1	23	1	4	2	7	30

			Crimes Ag Persons	gainst				Crimes Ag Property	gainst			Total
			Assault Offenses	Forcible Sex Offenses	Murder	Other Crimes Against Persons	Total	Burglary/ B&E	Larceny	Other Crimes Against Property	Total	
Marion County	Fairmont	Total	225	11	0	11	247	67	202	220	489	736
	Fairmont SP	Adult Female	21	2	0	0	23	3	26	33	62	85
		Adult Male	16	0	0	1	17	12	25	24	61	78
		Juvenile Female	4	0	0	0	4	0	0	0	0	4
		Juvenile Male	3	1	0	0	4	0	1	0	1	5
		Total	44	3	0	1	48	15	52	57	124	172
	FIRE MARSHAL -	Adult Male	0	0	0	0	0	0	0	2	2	2
	MARION	Total	0	0	0	0	0	0	0	2	2	2
	Grant Town PD	Adult Female	0	0	0	0	0	0	0	1	1	1
		Total	0	0	0	0	0	0	0	1	1	1
	Mannington PD	Adult Female	5	0	0	0	5	1	0	1	2	7
		Adult Male	2	0	0	0	2	0	0	0	0	2
		Total	7	0	0	0	7	1	0	1	2	9
	Marion Co SO		0	0	0	0	0	0	1	2	3	3
		Adult Female	63	4	0	0	67	12	34	45	91	158
		Adult Male	26	0	0	0	26	18	72	64	154	180
		Juvenile Female	5	1	0	2	8	0	1	2	3	11
		Juvenile Male	11	0	0	0	11	0	1	1	2	13
		Total	105	5	0	2	112	30	109	114	253	365
	Monongah		1	0	0	0	1	0	0	0	0	1

			Crimes Ag Persons	ainst				Crimes Ag Property	gainst			Total
			Assault Offenses	Forcible Sex Offenses	Murder	Other Crimes Against Persons	Total	Burglary/ B&E	Larceny	Other Crimes Against Property	Total	
Marion County	Monongah PD	Adult Female	0	0	0	0	0	0	2	5	7	7
County		Adult Male	3	0	0	0	3	1	3	3	7	10
		Juvenile Female	0	0	0	0	0	0	0	1	1	1
		Total	4	0	0	0	4	1	5	9	15	19
	Rivesville PD	Adult Male	0	0	0	0	0	0	0	1	1	1
		Total	0	0	0	0	0	0	0	1	1	1
	Total		404	19	0	14	437	127	401	430	958	1,395
Marshall County	Benwood PD	Adult Female	4	0	0	0	4	1	1	0	2	6
<u>oounty</u>		Adult Male	6	0	0	0	6	0	0	0	0	6
		Juvenile Female	1	0	0	0	1	0	0	0	0	1
		Total	11	0	0	0	11	1	1	0	2	13
	Cameron PD	Adult Female	6	1	0	0	7	3	7	5	15	22
		Adult Male	10	0	0	0	10	5	5	6	16	26
		Juvenile Female	2	0	0	0	2	0	0	0	0	2
		Total	18	1	0	0	19	8	12	11	31	50
	Glen Dale PD	Adult Female	9	0	0	0	9	1	2	3	6	15
		Adult Male	5	0	0	0	5	1	0	5	6	11
		Juvenile Female	2	0	0	0	2	0	0	0	0	2
		Juvenile Male	0	0	0	0	0	0	1	0	1	1
		Total	16	0	0	0	16	2	3	8	13	29

			Crimes Ag Persons	ainst				Crimes Ag Property	gainst			Total
			Assault Offenses	Forcible Sex Offenses	Murder	Other Crimes Against Persons	Total	Burglary/ B&E	Larceny	Other Crimes Against Property	Total	
<u>Marshall</u>	Marshall Co SO	Adult Female	115	1	1	0	117	14	43	64	121	238
County	30	Adult Male	72	0	1	0	73	26	42	78	146	219
		Juvenile Female	10	6	1	4	21	0	2	1	3	24
		Juvenile Male	9	1	0	0	10	0	0	0	0	10
		Total	206	8	3	4	221	40	87	143	270	491
	Mc Mechen PD	Adult Female	3	0	0	0	3	0	0	0	0	3
		Adult Male	3	0	0	0	3	0	0	0	0	3
		Juvenile Male	2	0	0	0	2	0	0	0	0	2
		Total	8	0	0	0	8	0	0	0	0	8
	Moundsville PD	Adult Female	39	0	0	0	39	11	51	41	103	142
		Adult Male	22	0	0	0	22	12	48	44	104	126
		Juvenile Female	13	1	0	0	14	0	1	0	1	15
		Juvenile Male	7	0	0	0	7	1	1	0	2	9
		Total	81	1	0	0	82	24	101	85	210	292
	Moundsville SP	Adult Female	13	0	0	0	13	3	6	10	19	32
		Adult Male	9	2	0	0	11	2	18	13	33	44
	Juvenile Female			2	0	0	3	0	0	0	0	3
	Juvenile Male			0	0	0	1	0	1	0	1	2
		Total	24	4	0	0	28	5	25	23	53	81
	Total		364	14	3	4	385	80	229	270	579	964

			Crimes Ag Persons	jainst				Crimes Ag Property	gainst			Total
			Assault Offenses	Forcible Sex Offenses	Murder	Other Crimes Against Persons	Total	Burglary/ B&E	Larceny	Other Crimes Against Property	Total	
Mason County	Hartford PD	Adult Female	0	0	0	0	0	1	1	0	2	2
County		Adult Male	0	0	0	0	0	1	0	1	2	2
		Total	0	0	0	0	0	2	1	1	4	4
	Mason Co SO	Adult Female	58	1	0	0	59	7	17	23	47	106
		Adult Male	34	0	0	0	34	19	27	60	106	140
		Juvenile Female	5	0	0	0	5	0	0	1	1	6
	Juvenile Male Total		4	0	0	0	4	1	0	0	1	5
		Total	101	1	0	0	102	27	44	84	155	257
	Mason PD	Adult Female	6	0	0	0	6	0	6	4	10	16
		Adult Male	8	0	0	0	8	1	6	3	10	18
		Juvenile Female	1	0	0	0	1	0	0	0	0	1
		Total	15	0	0	0	15	1	12	7	20	35
	New Haven PD	Adult Female	1	0	0	0	1	1	0	0	1	2
		Adult Male	2	0	0	0	2	2	6	0	8	10
		Juvenile Female	1	0	0	0	1	0	0	0	0	1
		Juvenile Male	2	0	0	0	2	0	0	0	0	2
		Total	6	0	0	0	6	3	6	0	9	15
	Point Pleasant	Adult Female	54	4	0	0	58	20	77	41	138	196
F	PD	Adult Male	44	0	0	0	44	11	72	44	127	171
		Juvenile Female	6	0	0	0	6	0	5	1	6	12

			Crimes Ag Persons	ainst				Crimes Ag Property	gainst			Total
			Assault Offenses	Forcible Sex Offenses	Murder	Other Crimes Against Persons	Total	Burglary/ B&E	Larceny	Other Crimes Against Property	Total	
<u>Mason</u>	Point	Juvenile Male	15	0	0	0	15	0	6	2	8	23
County	Pleasant PD	Total	119	4	0	0	123	31	160	88	279	402
	Point Pleasant	Adult Female	14	4	0	0	18	12	15	13	40	58
	SP	Adult Male	14	0	1	0	15	9	42	12	63	78
		Juvenile Female	2	2	0	0	4	0	1	0	1	5
		Juvenile Male	3	2	0	0	5	0	0	0	0	5
		Total	33	8	1	0	42	21	58	25	104	146
	Total		274	13	1	0	288	85	281	205	571	859
McDowell County	FIRE MARSHAL -	Adult Female	0	0	0	0	0	0	0	3	3	3
	McDOWEL	Adult Male	0	0	0	0	0	0	0	1	1	1
		Total	0	0	0	0	0	0	0	4	4	4
	Mc Dowell Co SO	Adult Female	100	1	1	0	102	25	48	35	108	210
		Adult Male	58	0	2	0	60	31	75	34	140	200
		Juvenile Female	9	1	0	0	10	0	0	1	1	11
		Juvenile Male	7	0	0	1	8	1	1	1	3	11
		Total	174	2	3	1	180	57	124	71	252	432
	War PD	Adult Female	1	0	0	0	1	0	3	1	4	5
		Adult Male	6	0	0	0	6	1	5	2	8	14
		Juvenile Male	1	0	0	0	1	0	0	0	0	1
		Total	8	0	0	0	8	1	8	3	12	20

			Crimes Ag Persons	gainst				Crimes Ag Property	gainst			Total
			Assault Offenses	Forcible Sex Offenses	Murder	Other Crimes Against Persons	Total	Burglary/ B&E	Larceny	Other Crimes Against Property	Total	
McDowell County	Welch PD	Adult Female	59	0	0	0	59	7	21	29	57	116
County		Adult Male	71	0	0	0	71	11	33	24	68	139
		Juvenile Female	2	0	0	0	2	0	0	1	1	3
		Juvenile Male	3	0	0	0	3	0	0	0	0	3
		Total	135	0	0	0	135	18	54	54	126	261
	Welch SP	Adult Female	23	4	0	0	27	14	14	17	45	72
		Adult Male	15	0	0	0	15	18	31	17	66	81
		Juvenile Female	1	0	0	0	1	0	0	0	0	1
		Juvenile Male	3	0	0	0	3	0	0	1	1	4
		Total	42	4	0	0	46	32	45	35	112	158
	Total		359	6	3	1	369	108	231	167	506	875
Mercer County	Athens PD	Adult Male	1	0	0	0	1	1	0	1	2	3
<u>ocumy</u>		Total	1	0	0	0	1	1	0	1	2	3
	Bluefield PD	Adult Female	135	0	0	0	135	26	111	89	226	361
		Adult Male	76	0	0	0	76	35	124	82	241	317
		Juvenile Female	16	3	0	1	20	0	1	4	5	25
		Juvenile Male	22	2	0	0	24	1	7	2	10	34
		Total	249	5	0	1	255	62	243	177	482	737
	Concord College	Adult Female	1	0	0	0	1	1	6	2	9	10
	College	Adult Male	2	0	0	0	2	1	15	4	20	22

			Crimes Ag Persons	jainst				Crimes Ag Property	jainst			Total
			Assault Offenses	Forcible Sex Offenses	Murder	Other Crimes Against Persons	Total	Burglary/ B&E	Larceny	Other Crimes Against Property	Total	
Mercer County	Concord College	Juvenile Female	0	0	0	0	0	1	1	0	2	2
County	Security	Total	3	0	0	0	3	3	22	6	31	34
	FIRE MARSHAL -	Adult Female	0	0	0	0	0	0	0	1	1	1
	MERCER	Total	0	0	0	0	0	0	0	1	1	1
	Matoaka PD	Adult Female	3	0	0	0	3	0	0	0	0	3
		Adult Male	5	0	0	0	5	0	1	2	3	8
		Juvenile Female	2	0	0	0	2	0	0	0	0	2
		Total	10	0	0	0	10	0	1	2	3	13
	Mercer Co SO	Adult Female	343	4	1	3	351	122	145	156	423	774
		Adult Male	201	0	1	7	209	150	179	200	529	738
		Juvenile Female	12	6	0	1	19	1	3	1	5	24
		Juvenile Male	37	5	0	0	42	0	3	4	7	49
		Total	593	15	2	11	621	273	330	361	964	1,585
	Princeton PD		2	0	0	0	2	3	0	3	6	8
		Adult Female	185	7	0	1	193	37	90	95	222	415
		Adult Male	123	0	0	0	123	30	112	128	270	393
		Juvenile Female	27	4	0	0	31	2	4	2	8	39
		Juvenile Male	21	1	0	0	22	1	5	1	7	29
	Total		358	12	0	1	371	73	211	229	513	884
	Princeton		0	0	0	0	0	0	1	0	1	1

			Crimes Ag Persons	gainst				Crimes Ag Property	gainst			Total
			Assault Offenses	Forcible Sex Offenses	Murder	Other Crimes Against Persons	Total	Burglary/ B&E	Larceny	Other Crimes Against Property	Total	
Mercer	Princeton	Adult Female	102	4	1	1	108	44	126	93	263	371
County	SP	Adult Male	63	0	1	0	64	70	203	83	356	420
		Juvenile Female	6	4	0	2	12	0	1	0	1	13
		Juvenile Male	6	3	0	0	9	1	3	3	7	16
		Total	177	11	2	3	193	115	334	179	628	821
	Turnpike - Mercer	Adult Male	1	0	0	0	1	0	0	0	0	1
	Wercer	Total	1	0	0	0	1	0	0	0	0	1
	Total		1,392	43	4	16	1,455	527	1,141	956	2,624	4,079
Mineral County	DNR - 2 - Mineral	Adult Male	1	0	0	0	1	0	0	0	0	1
County	Willicial	Total	1	0	0	0	1	0	0	0	0	1
	FIRE MARSHAL -	Adult Male	0	0	0	0	0	0	0	3	3	3
	MINERAL	Total	0	0	0	0	0	0	0	3	3	3
	Keyser PD	Adult Female	27	2	0	0	29	20	27	33	80	109
		Adult Male	29	0	0	1	30	9	23	32	64	94
		Juvenile Female	2	2	0	0	4	0	1	0	1	5
		Juvenile Male	5	0	0	0	5	0	0	3	3	8
		Total	63	4	0	1	68	29	51	68	148	216
	Keyser SP	Adult Female	49	0	0	0	49	15	47	53	115	164
		Adult Male	28	0	0	1	29	35	35	63	133	162
		Juvenile Female	4	4	0	0	8	0	0	1	1	9

			Crimes Ag Persons	ainst				Crimes Ag Property	gainst			Total
			Assault Offenses	Forcible Sex Offenses	Murder	Other Crimes Against Persons	Total	Burglary/ B&E	Larceny	Other Crimes Against Property	Total	
Mineral County	Keyser SP	Juvenile Male	3	1	0	0	4	0	7	1	8	12
County		Total	84	5	0	1	90	50	89	118	257	347
	Mineral Co SO	Adult Female	35	1	0	0	36	10	10	17	37	73
		Adult Male	14	0	1	0	15	8	15	17	40	55
		Juvenile Female	7	1	0	1	9	0	0	1	1	10
		Juvenile Male	7	0	0	0	7	0	0	0	0	7
		Total	63	2	1	1	67	18	25	35	78	145
	Piedmont PD	Adult Female	1	0	0	0	1	0	0	0	0	1
		Adult Male	0	0	0	0	0	0	0	1	1	1
		Total	1	0	0	0	1	0	0	1	1	2
	Potomac State	Adult Female	3	0	0	0	3	0	9	7	16	19
	College	Adult Male	7	0	0	0	7	3	12	8	23	30
		Total	10	0	0	0	10	3	21	15	39	49
	Total		222	11	1	3	237	100	186	240	526	763
Mingo County	FIRE MARSHAL -	Adult Female	0	0	0	0	0	0	0	1	1	1
	MINGO	Adult Male	0	0	0	0	0	0	0	2	2	2
		Total	0	0	0	0	0	0	0	3	3	3
	Gilbert SP	Adult Female	28	0	0	0	28	7	15	10	32	60
		Adult Male	13	0	0	0	13	16	45	8	69	82
		Juvenile Female	2	0	0	0	2	0	0	0	0	2

			Crimes Ag Persons	ainst				Crimes Ag Property	jainst			Total
			Assault Offenses	Forcible Sex Offenses	Murder	Other Crimes Against Persons	Total	Burglary/ B&E	Larceny	Other Crimes Against Property	Total	
Mingo County	Gilbert SP	Juvenile Male	0	1	0	0	1	0	0	0	0	1
County		Total	43	1	0	0	44	23	60	18	101	145
	Mingo Co SO	Adult Female	24	0	0	0	24	0	1	0	1	25
		Adult Male	7	0	0	0	7	0	1	0	1	8
		Total	31	0	0	0	31	0	2	0	2	33
	Williamson PD	Adult Female	28	3	1	0	32	8	21	16	45	77
		Adult Male	24	0	0	0	24	7	39	25	71	95
		Juvenile Female	1	2	0	0	3	0	0	1	1	4
		Juvenile Male	1	0	0	0	1	0	1	0	1	2
		Total	54	5	1	0	60	15	61	42	118	178
	Williamson SP	Adult Female	26	0	0	1	27	19	39	9	67	94
		Adult Male	17	1	1	0	19	22	76	23	121	140
		Juvenile Female	1	7	0	0	8	0	1	0	1	9
		Juvenile Male	2	0	0	0	2	0	1	0	1	3
		Total	46	8	1	1	56	41	117	32	190	246
	Total		174	14	2	1	191	79	240	95	414	605
MONOE County	FIRE MARSHAL -	Adult Male	0	0	0	0	0	0	0	1	1	1
	MONROE	Total	0	0	0	0	0	0	0	1	1	1
	Total		0	0	0	0	0	0	0	1	1	1
<u>Monongalia</u>	DNR - 1 -	Adult Male	0	0	0	0	0	0	0	1	1	1

			Crimes Ag Persons	jainst				Crimes Ag Property	gainst			Total
			Assault Offenses	Forcible Sex Offenses	Murder	Other Crimes Against Persons	Total	Burglary/ B&E	Larceny	Other Crimes Against Property	Total	
Monongalia County	DNR - 1 -	Total	0	0	0	0	0	0	0	1	1	1
	FIRE MARSHAL -	Adult Female	0	0	0	0	0	0	0	1	1	1
	Monongalia	Adult Male	0	0	0	0	0	0	0	7	7	7
		Total	0	0	0	0	0	0	0	8	8	8
	Granville PD	Adult Female	1	0	0	0	1	0	3	0	3	4
		Adult Male	0	0	0	0	0	0	3	0	3	3
		Juvenile Female	1	0	0	0	1	0	0	0	0	1
		Juvenile Male	1	0	0	0	1	0	0	0	0	1
		Total	3	0	0	0	3	0	6	0	6	9
	Monongalia Co SO	Adult Female	98	3	1	1	103	28	102	116	246	349
		Adult Male	79	0	0	0	79	53	155	114	322	401
		Juvenile Female	7	2	0	0	9	0	3	0	3	12
		Juvenile Male	17	2	0	0	19	1	1	4	6	25
		Total	201	7	1	1	210	82	261	234	577	787
	Morgantown PD		0	0	0	0	0	0	1	0	1	1
		Adult Female	115	12	0	0	127	45	207	233	485	612
		Adult Male	164	0	0	0	164	77	214	315	606	770
		Juvenile Female	12	4	0	2	18	0	6	0	6	24
		Juvenile Male	17	2	0	0	19	2	9	0	11	30
		308	18	0	2	328	124	437	548	1,109	1,437	

			Crimes Ag Persons	ainst				Crimes Ag Property	gainst			Total
			Assault Offenses	Forcible Sex Offenses	Murder	Other Crimes Against Persons	Total	Burglary/ B&E	Larceny	Other Crimes Against Property	Total	
Monongalia County	Morgantown SP		1	0	0	0	1	0	0	0	0	1
County	Jr .	Adult Female	160	4	0	2	166	45	97	135	277	443
		Adult Male	82	0	0	1	83	60	162	166	388	471
		Juvenile Female	12	9	0	3	24	0	3	0	3	27
		Juvenile Male	13	5	0	1	19	0	4	2	6	25
		Total	268	18	0	7	293	105	266	303	674	967
	Star City PD	Adult Female	0	0	0	0	0	0	4	4	8	8
		Adult Male	2	0	0	0	2	2	4	8	14	16
		Juvenile Female	1	0	0	0	1	0	0	0	0	1
		Total	3	0	0	0	3	2	8	12	22	25
	West Virginia	Adult Female	12	0	0	0	12	0	87	18	105	117
	University	Adult Male	12	0	0	0	12	1	75	34	110	122
		Juvenile Female	0	0	0	0	0	0	1	0	1	1
		Total	24	0	0	0	24	1	163	52	216	240
	Westover PD	Adult Female	25	2	0	0	27	15	27	19	61	88
		Adult Male	17	0	0	0	17	15	22	27	64	81
		Juvenile Female	2	1	0	0	3	0	0	0	0	3
		Juvenile Male	3	0	0	0	3	0	0	0	0	3
		Total	47	3	0	0	50	30	49	46	125	175
	Total		854	46	1	10	911	344	1,190	1,204	2,738	3,649

			Crimes Ag Persons	ainst				Crimes Ag Property	ainst			Total
			Assault Offenses	Forcible Sex Offenses	Murder	Other Crimes Against Persons	Total	Burglary/ B&E	Larceny	Other Crimes Against Property	Total	
Monroe County	Alderson PD	Adult Male	0	0	0	0	0	0	1	0	1	1
<u>oounty</u>		Total	0	0	0	0	0	0	1	0	1	1
	Monroe Co SO	Adult Female	37	0	0	0	37	0	6	5	11	48
		Adult Male	12	0	0	0	12	2	17	4	23	35
		Juvenile Female	1	0	0	0	1	0	0	0	0	1
		Juvenile Male	2	0	0	0	2	0	0	0	0	2
		Total	52	0	0	0	52	2	23	9	34	86
	Peterstown PD	Adult Female	0	0	0	0	0	0	0	1	1	1
		Adult Male	2	0	0	0	2	0	0	0	0	2
		Total	2	0	0	0	2	0	0	1	1	3
	Union SP	Adult Female	24	1	0	0	25	19	30	17	66	91
		Adult Male	26	0	0	0	26	23	40	22	85	111
		Juvenile Female	0	4	0	0	4	0	0	1	1	5
		Juvenile Male	4	1	0	0	5	0	1	0	1	6
		Total	54	6	0	0	60	42	71	40	153	213
	Total		108	6	0	0	114	44	95	50	189	303
Morgan County	Berkeley Springs SP	Adult Female	23	0	0	0	23	9	26	18	53	76
	Sounty Springs SP	Adult Male	6	0	0	0	6	25	38	24	87	93
		Juvenile Female	5	3	0	2	10	0	1	0	1	11
		Juvenile Male	6	2	0	0	8	0	1	1	2	10

			Crimes Ag Persons	ainst				Crimes Ag Property	gainst			Total
			Assault Offenses	Forcible Sex Offenses	Murder	Other Crimes Against Persons	Total	Burglary/ B&E	Larceny	Other Crimes Against Property	Total	
Morgan County	Berkeley	Total	40	5	0	2	47	34	66	43	143	190
Source	Morgan Co SO	Adult Female	43	3	0	1	47	10	29	42	81	128
		Adult Male	28	0	0	0	28	17	38	57	112	140
		Juvenile Female	10	1	0	0	11	0	0	1	1	12
		Juvenile Male	3	0	0	0	3	0	0	0	0	3
		Total	84	4	0	1	89	27	67	100	194	283
	Total		124	9	0	3	136	61	133	143	337	473
Nicholas County	CENTRAL WV DRUG	Adult Female	1	1	0	0	2	1	0	0	1	3
	TF	Adult Male	0	0	0	0	0	0	0	1	1	1
		Total	1	1	0	0	2	1	0	1	2	4
	FIRE MARSHAL -	Adult Male	0	0	0	0	0	0	0	2	2	2
	NICHOLAS	Total	0	0	0	0	0	0	0	2	2	2
	Nicholas Co SO	Adult Female	145	6	0	0	151	20	57	68	145	296
		Adult Male	110	0	2	1	113	55	118	116	289	402
		Juvenile Female	14	3	0	0	17	0	2	2	4	21
		Juvenile Male	14	2	0	0	16	0	2	1	3	19
		Total	283	11	2	1	297	75	179	187	441	738
	Richwood SP	Adult Female	1	0	0	0	1	0	3	3	6	7
		Adult Male	0	0	0	0	0	3	3	3	9	9
		Juvenile Male	1	0	0	0	1	0	0	0	0	1

			Crimes Ag Persons	gainst				Crimes Ag Property	gainst			Total
			Assault Offenses	Forcible Sex Offenses	Murder	Other Crimes Against Persons	Total	Burglary/ B&E	Larceny	Other Crimes Against Property	Total	
Nicholas County	Richwood	Total	2	0	0	0	2	3	6	6	15	17
County	Summersvill e PD	Adult Female	21	1	0	0	22	4	16	23	43	65
	CIB	Adult Male	15	0	0	0	15	7	18	27	52	67
		Juvenile Female	1	0	0	0	1	0	1	0	1	2
		Juvenile Male	3	0	0	0	3	0	0	1	1	4
		Total	40	1	0	0	41	11	35	51	97	138
	Summersvill e SP	Adult Female	13	0	0	0	13	8	11	24	43	56
		Adult Male	14	0	0	0	14	12	30	26	68	82
		Juvenile Female	4	1	0	2	7	0	0	0	0	7
		Juvenile Male	0	2	0	0	2	1	0	2	3	5
		Total	31	3	0	2	36	21	41	52	114	150
	Total		357	16	2	3	378	111	261	299	671	1,049
Ohio County	Bethlehem PD	Adult Female	0	0	0	0	0	0	2	1	3	3
		Adult Male	3	0	0	0	3	0	8	1	9	12
		Total	3	0	0	0	3	0	10	2	12	15
	FIRE MARSHAL -	Adult Male	0	0	0	0	0	0	0	1	1	1
	OHIO	Total	0	0	0	0	0	0	0	1	1	1
	Ohio Co SO	Adult Female	85	3	0	1	89	7	19	36	62	151
		Adult Male	53	1	0	0	54	24	26	38	88	142
		Juvenile Female	18	2	0	2	22	1	2	1	4	26

			Crimes Ag Persons	ainst				Crimes Ag Property	gainst			Total
			Assault Offenses	Forcible Sex Offenses	Murder	Other Crimes Against Persons	Total	Burglary/ B&E	Larceny	Other Crimes Against Property	Total	
Ohio County	Ohio Co SO	Juvenile Male	18	1	0	1	20	0	3	3	6	26
County		Total	174	7	0	4	185	32	50	78	160	345
	West Liberty	Adult Female	0	0	0	0	0	1	14	6	21	21
	College	Adult Male	1	0	0	0	1	0	29	3	32	33
		Juvenile Female	0	0	0	0	0	0	1	0	1	1
		Total	1	0	0	0	1	1	44	9	54	55
	Wheeling SP	Adult Female	13	1	0	0	14	4	23	12	39	53
	o.	Adult Male	10	0	0	0	10	6	15	17	38	48
		Juvenile Female	3	1	0	0	4	0	0	0	0	4
		Juvenile Male	1	1	0	0	2	0	0	0	0	2
		Total	27	3	0	0	30	10	38	29	77	107
	Total		205	10	0	4	219	43	142	119	304	523
<u>Pendleton</u> <u>County</u>	Franklin SP	Adult Female	35	3	0	0	38	0	10	22	32	70
<u> </u>		Adult Male	25	0	0	0	25	5	8	24	37	62
		Juvenile Female	5	0	0	0	5	0	1	1	2	7
		Juvenile Male	8	0	0	0	8	0	0	0	0	8
		Total	73	3	0	0	76	5	19	47	71	147
	Total		73	3	0	0	76	5	19	47	71	147
Pleasants County	Pleasants Co SO	Adult Female	1	0	0	0	1	0	0	0	0	1
		Adult Male	0	0	0	0	0	1	0	1	2	2

			Crimes Ag Persons	ainst				Crimes Ag Property	gainst			Total
			Assault Offenses	Forcible Sex Offenses	Murder	Other Crimes Against Persons	Total	Burglary/ B&E	Larceny	Other Crimes Against Property	Total	
Pleasants County	Pleasants	Total	1	0	0	0	1	1	0	1	2	3
<u>oounty</u>	St Marys PD	Adult Female	5	0	0	0	5	3	3	0	6	11
		Adult Male	5	0	0	0	5	2	2	0	4	9
		Juvenile Female	1	0	0	0	1	0	0	0	0	1
		Juvenile Male	2	0	0	0	2	0	0	0	0	2
		Total	13	0	0	0	13	5	5	0	10	23
\$	St Marys SP	Adult Female	5	0	0	0	5	1	0	6	7	12
	0.	Adult Male	3	0	0	0	3	0	4	3	7	10
		Juvenile Female	0	3	0	2	5	0	0	0	0	5
		Juvenile Male	3	0	0	0	3	0	0	0	0	3
		Total	11	3	0	2	16	1	4	9	14	30
	Total		25	3	0	2	30	7	9	10	26	56
Pocahontas County	Marlinton PD	Adult Female	5	0	0	0	5	0	1	1	2	7
		Adult Male	3	0	0	0	3	1	1	2	4	7
		Juvenile Female	3	0	0	0	3	0	0	0	0	3
		Juvenile Male	1	0	0	0	1	0	0	0	0	1
		Total	12	0	0	0	12	1	2	3	6	18
	Marlinton SP	Adult Female	31	0	0	0	31	5	10	18	33	64
S		Adult Male	31	0	0	0	31	14	15	24	53	84
		Juvenile Female	3	0	0	0	3	0	0	0	0	3

			Crimes Ag Persons	ainst				Crimes Ag Property	gainst			Total
			Assault Offenses	Forcible Sex Offenses	Murder	Other Crimes Against Persons	Total	Burglary/ B&E	Larceny	Other Crimes Against Property	Total	
Pocahontas County	Marlinton SP	Juvenile Male	3	0	0	0	3	0	0	0	0	3
County	OI .	Total	68	0	0	0	68	19	25	42	86	154
	Pocahontas Co SO		0	0	0	0	0	0	1	0	1	1
		Adult Female	23	0	0	0	23	7	5	15	27	50
		Adult Male	15	0	0	0	15	13	16	23	52	67
		Juvenile Female	2	0	0	0	2	0	0	0	0	2
		Juvenile Male	1	0	0	0	1	0	0	0	0	1
		Total	41	0	0	0	41	20	22	38	80	121
	Total		121	0	0	0	121	40	49	83	172	293
Preston County	DNR - 1 - Preston	Adult Male	0	0	0	0	0	0	0	2	2	2
		Total	0	0	0	0	0	0	0	2	2	2
	FIRE MARSHAL -	Adult Female	0	0	0	0	0	0	0	2	2	2
	PRESTON	Adult Male	0	0	0	0	0	0	0	2	2	2
		Total	0	0	0	0	0	0	0	4	4	4
	Kingwood PD	Adult Female	2	0	0	0	2	0	0	0	0	2
		Adult Male	0	0	0	0	0	0	1	0	1	1
		Juvenile Female	0	0	0	0	0	0	0	1	1	1
		Juvenile Male	2	0	0	0	2	0	0	0	0	2
		Total	4	0	0	0	4	0	1	1	2	6
	Kingwood	Adult Female	32	1	0	0	33	7	12	26	45	78

			Crimes Ag Persons	ainst				Crimes Ag Property	gainst			Total
			Assault Offenses	Forcible Sex Offenses	Murder	Other Crimes Against Persons	Total	Burglary/ B&E	Larceny	Other Crimes Against Property	Total	
Preston County	Kingwood SP	Adult Male	23	0	0	0	23	9	34	26	69	92
County	OI .	Juvenile Female	4	6	0	2	12	0	0	0	0	12
		Juvenile Male	4	0	0	0	4	0	1	1	2	6
		Total	63	7	0	2	72	16	47	53	116	188
	Preston Co SO	Adult Female	29	0	0	0	29	3	9	13	25	54
		Adult Male	25	0	0	0	25	22	33	33	88	113
		Juvenile Female	3	0	0	0	3	1	1	0	2	5
		Juvenile Male	4	0	0	0	4	0	0	0	0	4
		Total	61	0	0	0	61	26	43	46	115	176
	Rowlesburg PD	Adult Female	2	0	0	0	2	1	0	1	2	4
		Adult Male	0	0	0	0	0	1	0	1	2	2
		Juvenile Male	3	0	0	0	3	0	0	0	0	3
		Total	5	0	0	0	5	2	0	2	4	9
	Terra Alta PD	Adult Female	3	0	0	0	3	0	1	5	6	9
		Adult Male	8	0	0	0	8	0	1	4	5	13
		Juvenile Male	0	0	0	0	0	0	0	1	1	1
		Total	11	0	0	0	11	0	2	10	12	23
	Total		144	7	0	2	153	44	93	118	255	408
Putnam County	DNR - 5 - Putnam	Adult Male	1	0	0	0	1	0	0	0	0	1
		Total	1	0	0	0	1	0	0	0	0	1

			Crimes Ag Persons	ainst				Crimes Ag Property	gainst			Total
			Assault Offenses	Forcible Sex Offenses	Murder	Other Crimes Against Persons	Total	Burglary/ B&E	Larceny	Other Crimes Against Property	Total	
Putnam County	FIRE MARSHAL -	Adult Male	0	0	0	0	0	0	0	3	3	3
County	PUTNAM	Total	0	0	0	0	0	0	0	3	3	3
	Hurricane PD	Adult Female	16	0	0	0	16	1	29	25	55	71
		Adult Male	9	0	0	0	9	1	30	24	55	64
		Juvenile Female	1	0	0	0	1	0	1	0	1	2
		Juvenile Male	8	1	0	1	10	0	2	1	3	13
		Total	34	1	0	1	36	2	62	50	114	150
	Putnam Co SO		0	0	0	0	0	1	0	0	1	1
		Adult Female	147	10	0	0	157	74	179	127	380	537
		Adult Male	132	0	0	1	133	113	227	180	520	653
		Juvenile Female	24	14	0	0	38	1	1	4	6	44
		Juvenile Male	28	2	0	0	30	2	3	2	7	37
		Total	331	26	0	1	358	191	410	313	914	1,272
	Teays Valley SP	Adult Female	27	3	0	0	30	5	29	29	63	93
		Adult Male	15	0	0	0	15	14	37	22	73	88
		Juvenile Female	4	0	0	1	5	0	1	0	1	6
		Juvenile Male	4	1	0	0	5	0	1	0	1	6
		Total	50	4	0	1	55	19	68	51	138	193
	Winfield PD	Adult Female	4	0	0	0	4	1	8	2	11	15
		Adult Male	2	0	0	0	2	3	9	2	14	16

			Crimes Ag Persons	gainst				Crimes Aç Property	gainst			Total
			Assault Offenses	Forcible Sex Offenses	Murder	Other Crimes Against Persons	Total	Burglary/ B&E	Larceny	Other Crimes Against Property	Total	
Putnam County	Winfield PD	Juvenile Female	4	0	0	0	4	0	0	0	0	4
County		Juvenile Male	7	0	0	0	7	0	2	2	4	11
		Total	17	0	0	0	17	4	19	6	29	46
	Winfield SP	Adult Female	14	0	0	0	14	1	14	14	29	43
		Adult Male	6	0	1	0	7	4	30	13	47	54
		Juvenile Female	2	1	0	3	6	0	0	0	0	6
		Juvenile Male	3	0	0	1	4	0	0	0	0	4
		Total	25	1	1	4	31	5	44	27	76	107
	Total		458	32	1	7	498	221	603	450	1,274	1,772
Raleigh County	Beckley PD		0	0	0	0	0	0	3	6	9	9
<u>oounty</u>		Adult Female	196	8	0	2	206	32	199	214	445	651
		Adult Male	145	0	0	1	146	32	210	183	425	571
		Juvenile Female	25	3	0	5	33	1	4	1	6	39
		Juvenile Male	43	0	0	0	43	0	7	7	14	57
		Total	409	11	0	8	428	65	423	411	899	1,327
	Beckley SP		1	0	0	0	1	0	0	0	0	1
		Adult Female	38	2	0	0	40	16	81	52	149	189
		Adult Male	33	2	0	0	35	31	102	70	203	238
		Juvenile Female	5	4	0	6	15	1	1	1	3	18
		Juvenile Male	5	0	0	4	9	0	2	1	3	12

			Crimes Ag Persons	ainst				Crimes Ag Property	gainst			Total
			Assault Offenses	Forcible Sex Offenses	Murder	Other Crimes Against Persons	Total	Burglary/ B&E	Larceny	Other Crimes Against Property	Total	
Raleigh County	Beckley SP	Total	82	8	0	10	100	48	186	124	358	458
	FIRE MARSHAL -	Adult Female	0	0	0	0	0	0	0	1	1	1
	Raleigh	Adult Male	0	0	0	0	0	0	0	1	1	1
		Total	0	0	0	0	0	0	0	2	2	2
	Raleigh Co SO		0	0	0	0	0	0	4	1	5	5
		Adult Female	60	0	0	0	60	10	25	21	56	116
		Adult Male	39	0	0	0	39	17	27	24	68	107
		Juvenile Female	3	0	0	0	3	0	1	0	1	4
		Juvenile Male	6	0	0	0	6	0	2	0	2	8
		Total	108	0	0	0	108	27	59	46	132	240
	Rhodell PD	Adult Female	0	0	0	0	0	0	1	0	1	1
		Total	0	0	0	0	0	0	1	0	1	1
	Sophia PD	Adult Female	1	0	0	0	1	0	0	0	0	1
		Total	1	0	0	0	1	0	0	0	0	1
	Turnpike - Raleigh	Adult Female	0	0	0	0	0	0	0	3	3	3
	, raioigii	Adult Male	0	0	0	0	0	0	0	4	4	4
		Total	0	0	0	0	0	0	0	7	7	7
	Total		600	19	0	18	637	140	669	590	1,399	2,036
Randolph County	Elkins PD	Adult Female	66	3	0	0	69	12	139	78	229	298
		Adult Male	56	0	0	0	56	23	160	110	293	349

			Crimes Ag Persons	ainst				Crimes Ag Property	gainst			Total
			Assault Offenses	Forcible Sex Offenses	Murder	Other Crimes Against Persons	Total	Burglary/ B&E	Larceny	Other Crimes Against Property	Total	
Randolph County	Elkins PD	Juvenile Female	9	2	0	0	11	0	0	1	1	12
County		Juvenile Male	25	2	0	0	27	0	3	3	6	33
		Total	156	7	0	0	163	35	302	192	529	692
	Elkins SP	Adult Female	104	2	0	0	106	21	68	78	167	273
		Adult Male	60	2	0	0	62	31	93	84	208	270
		Juvenile Female	20	11	0	1	32	0	1	0	1	33
		Juvenile Male	22	3	0	0	25	0	0	2	2	27
		Total	206	18	0	1	225	52	162	164	378	603
	FIRE MARSHAL -	Adult Male	0	0	0	0	0	0	0	1	1	1
	RANDOLP	Total	0	0	0	0	0	0	0	1	1	1
	Randolph Co SO	Adult Female	8	0	0	1	9	3	1	3	7	16
		Adult Male	10	0	0	0	10	9	6	7	22	32
		Juvenile Female	1	2	0	0	3	0	0	0	0	3
		Juvenile Male	3	0	0	0	3	0	0	0	0	3
		Total	22	2	0	1	25	12	7	10	29	54
	Total		384	27	0	2	413	99	471	367	937	1,350
Ritchie County	Harrisville SP	Adult Female	22	1	0	0	23	3	16	17	36	59
		Adult Male	14	0	0	0	14	10	24	19	53	67
		Juvenile Female	4	0	0	1	5	0	0	1	1	6
		Juvenile Male	2	0	0	0	2	1	0	0	1	3

			Crimes Ag Persons	ainst				Crimes Ag Property	gainst			Total
			Assault Offenses	Forcible Sex Offenses	Murder	Other Crimes Against Persons	Total	Burglary/ B&E	Larceny	Other Crimes Against Property	Total	
Ritchie County	Harrisville	Total	42	1	0	1	44	14	40	37	91	135
<u>oounty</u>	Ritchie Co SO	Adult Female	7	0	0	0	7	5	6	11	22	29
		Adult Male	8	0	0	0	8	3	12	10	25	33
		Juvenile Female	0	1	0	1	2	0	0	0	0	2
		Juvenile Male	1	2	0	0	3	0	0	0	0	3
		Total	16	3	0	1	20	8	18	21	47	67
	Total		58	4	0	2	64	22	58	58	138	202
Roane County	Roane Co SO	Adult Female	32	0	0	1	33	7	28	25	60	93
<u>Sourcy</u>		Adult Male	24	0	1	0	25	10	51	57	118	143
		Juvenile Female	0	2	0	0	2	0	0	0	0	2
		Juvenile Male	5	0	0	0	5	0	0	1	1	6
		Total	61	2	1	1	65	17	79	83	179	244
	Spencer PD	Adult Female	12	0	0	0	12	6	22	21	49	61
		Adult Male	28	0	1	0	29	6	23	36	65	94
		Juvenile Female	6	0	0	1	7	0	1	1	2	9
		Juvenile Male	4	0	0	0	4	0	0	1	1	5
		Total	50	0	1	1	52	12	46	59	117	169
	Spencer SP	Adult Female	20	0	0	0	20	3	6	9	18	38
		Adult Male	16	0	0	0	16	4	5	25	34	50
		Juvenile Female	2	0	0	0	2	0	0	1	1	3

			Crimes Ag Persons	ainst				Crimes Ag Property	gainst			Total
			Assault Offenses	Forcible Sex Offenses	Murder	Other Crimes Against Persons	Total	Burglary/ B&E	Larceny	Other Crimes Against Property	Total	
Roane County	Spencer SP	Juvenile Male	2	0	0	0	2	0	1	0	1	3
County		Total	40	0	0	0	40	7	12	35	54	94
	Total		151	2	2	2	157	36	137	177	350	507
Summers County	Hinton PD	Adult Female	17	0	0	0	17	3	12	6	21	38
<u>soum,</u>		Adult Male	5	0	0	0	5	1	17	12	30	35
		Juvenile Female	5	1	0	0	6	0	0	0	0	6
		Juvenile Male	3	0	0	0	3	0	0	0	0	3
		Total	30	1	0	0	31	4	29	18	51	82
	Hinton SP	Adult Female	6	1	0	0	7	8	8	9	25	32
		Adult Male	3	0	0	0	3	17	18	13	48	51
		Juvenile Female	0	0	0	1	1	0	0	0	0	1
		Total	9	1	0	1	11	25	26	22	73	84
	Summers Co SO	Adult Female	29	1	0	0	30	6	7	8	21	51
		Adult Male	15	0	0	0	15	8	13	5	26	41
		Juvenile Female	3	1	0	1	5	0	0	0	0	5
		Juvenile Male	4	0	0	0	4	0	0	1	1	5
		Total	51	2	0	1	54	14	20	14	48	102
	Total		90	4	0	2	96	43	75	54	172	268
<u>Taylor</u> <u>County</u>	Grafton PD	Adult Male	1	0	0	0	1	2	3	0	5	6
Journey		Juvenile Female	1	0	0	0	1	0	0	0	0	1

			Crimes Ag Persons	ainst				Crimes Ag Property	gainst			Total
			Assault Offenses	Forcible Sex Offenses	Murder	Other Crimes Against Persons	Total	Burglary/ B&E	Larceny	Other Crimes Against Property	Total	
<u>Taylor</u> <u>County</u>	Grafton PD	Juvenile Male	3	0	0	0	3	0	0	0	0	3
County		Total	5	0	0	0	5	2	3	0	5	10
	Grafton SP	Adult Female	8	0	0	0	8	4	4	5	13	21
		Adult Male	5	0	0	0	5	4	8	11	23	28
		Juvenile Female	2	3	0	0	5	0	0	0	0	5
		Juvenile Male	2	0	0	0	2	0	0	0	0	2
		Total	17	3	0	0	20	8	12	16	36	56
	Taylor Co SO	Adult Female	1	0	0	0	1	1	6	1	8	9
		Adult Male	2	0	0	0	2	3	3	1	7	9
		Juvenile Female	0	0	0	1	1	0	0	0	0	1
		Total	3	0	0	1	4	4	9	2	15	19
	Total		25	3	0	1	29	14	24	18	56	85
Tucker County	Parsons SP	Adult Female	13	1	0	0	14	2	7	10	19	33
<u>oounty</u>		Adult Male	19	0	0	0	19	3	11	26	40	59
		Juvenile Female	1	0	0	0	1	0	1	0	1	2
		Juvenile Male	2	4	0	0	6	0	1	0	1	7
		Total	35	5	0	0	40	5	20	36	61	101
	Tucker Co SO	Adult Female	10	0	0	0	10	1	1	5	7	17
		Adult Male	18	0	0	0	18	1	8	6	15	33
		Juvenile Female	1	0	0	1	2	0	0	0	0	2

			Crimes Ag Persons	gainst				Crimes Ag Property	gainst			Total
			Assault Offenses	Forcible Sex Offenses	Murder	Other Crimes Against Persons	Total	Burglary/ B&E	Larceny	Other Crimes Against Property	Total	
Tucker County	Tucker Co SO	Juvenile Male	2	2	0	0	4	0	1	0	1	5
County	30	Total	31	2	0	1	34	2	10	11	23	57
	Total		66	7	0	1	74	7	30	47	84	158
Tyler County	Paden City PD	Adult Male	0	0	0	0	0	0	2	0	2	2
<u>oounty</u>		Total	0	0	0	0	0	0	2	0	2	2
	Tyler Co SO	Adult Female	5	0	0	0	5	6	1	13	20	25
		Adult Male	4	0	0	0	4	6	1	13	20	24
		Juvenile Male	1	0	0	0	1	0	0	0	0	1
		Total	10	0	0	0	10	12	2	26	40	50
	Total		10	0	0	0	10	12	4	26	42	52
<u>Upshur</u> <u>County</u>	Buckhanno n PD	Adult Female	28	6	0	0	34	4	13	16	33	67
		Adult Male	32	0	0	0	32	1	8	16	25	57
		Juvenile Female	6	1	0	0	7	0	1	1	2	9
		Juvenile Male	4	0	0	0	4	0	0	1	1	5
		Total	70	7	0	0	77	5	22	34	61	138
	Buckhanno n SP	Adult Female	48	0	1	0	49	5	25	30	60	109
		Adult Male	27	0	1	0	28	20	39	35	94	122
		Juvenile Female	5	5	0	0	10	0	0	2	2	12
		Juvenile Male	6	0	0	0	6	0	0	0	0	6
		Total	86	5	2	0	93	25	64	67	156	249

			Crimes Ag Persons	gainst				Crimes Ag Property	gainst			Total
			Assault Offenses	Forcible Sex Offenses	Murder	Other Crimes Against Persons	Total	Burglary/ B&E	Larceny	Other Crimes Against Property	Total	
<u>Upshur</u> <u>County</u>	Upshur Co SO	Adult Female	34	1	0	0	35	1	17	25	43	78
County	50	Adult Male	24	0	2	1	27	13	25	30	68	95
		Juvenile Female	5	4	0	1	10	0	1	2	3	13
		Juvenile Male	13	1	0	0	14	0	0	0	0	14
		Total	76	6	2	2	86	14	43	57	114	200
	Total		232	18	4	2	256	44	129	158	331	587
<u>Wayne</u>	Ceredo PD	Adult Female	6	1	0	0	7	1	13	5	19	26
<u>County</u>		Adult Male	8	0	0	0	8	1	14	4	19	27
		Juvenile Female	0	0	0	0	0	0	1	0	1	1
		Juvenile Male	2	0	0	0	2	0	0	0	0	2
		Total	16	1	0	0	17	2	28	9	39	56
	FIRE MARSHAL -	Adult Male	0	0	0	0	0	0	0	3	3	3
	Wayne	Total	0	0	0	0	0	0	0	3	3	3
	Kenova PD	Adult Female	30	1	0	0	31	6	47	23	76	107
		Adult Male	24	0	0	0	24	7	35	21	63	87
		Juvenile Female	2	2	0	0	4	0	1	0	1	5
		Juvenile Male	4	0	0	0	4	0	6	0	6	10
		Total	60	3	0	0	63	13	89	44	146	209
	Wayne Co SO	Adult Female	187	0	0	0	187	34	40	4	78	265
		Adult Male	101	0	0	0	101	56	73	3	132	233

			Crimes Ag Persons	ainst				Crimes Ag Property	gainst			Total
			Assault Offenses	Forcible Sex Offenses	Murder	Other Crimes Against Persons	Total	Burglary/ B&E	Larceny	Other Crimes Against Property	Total	
Wayne County	Wayne Co SO	Juvenile Female	13	1	0	0	14	0	1	0	1	15
County	30	Juvenile Male	12	0	0	0	12	0	1	0	1	13
		Total	313	1	0	0	314	90	115	7	212	526
	Wayne PD	Adult Female	16	0	0	0	16	3	3	3	9	25
		Adult Male	6	0	0	0	6	0	9	3	12	18
		Juvenile Female	1	0	0	0	1	0	0	0	0	1
		Total	23	0	0	0	23	3	12	6	21	44
	Wayne SP	Adult Female	108	3	0	0	111	51	81	61	193	304
		Adult Male	84	0	0	0	84	74	161	77	312	396
		Juvenile Female	9	7	0	3	19	1	0	1	2	21
		Juvenile Male	17	1	0	1	19	0	1	1	2	21
		Total	218	11	0	4	233	126	243	140	509	742
	Total		630	16	0	4	650	234	487	209	930	1,580
WEBSTER County	FIRE MARSHAL -	Adult Male	0	0	0	0	0	0	0	1	1	1
	WEBSTER	Total	0	0	0	0	0	0	0	1	1	1
	Upperglade SP	Adult Female	35	0	0	0	35	8	27	19	54	89
		Adult Male	21	0	0	0	21	21	35	38	94	115
		Juvenile Female	3	1	0	1	5	0	1	0	1	6
		Juvenile Male	6	0	0	0	6	0	0	0	0	6
		Total	65	1	0	1	67	29	63	57	149	216

			Crimes Ag Persons	ainst				Crimes Ag Property	gainst			Total
			Assault Offenses	Forcible Sex Offenses	Murder	Other Crimes Against Persons	Total	Burglary/ B&E	Larceny	Other Crimes Against Property	Total	
WEBSTER	Total		65	1	0	1	67	29	63	58	150	217
Wetzel County	Hundred SP	Adult Female	10	0	0	0	10	4	6	10	20	30
<u>Journal</u>		Adult Male	7	0	0	0	7	7	11	11	29	36
		Juvenile Female	4	1	0	0	5	0	0	0	0	5
		Juvenile Male	5	0	0	0	5	0	0	0	0	5
		Total	26	1	0	0	27	11	17	21	49	76
	New Martinsville	Adult Female	22	0	0	1	23	7	46	36	89	112
	PD	Adult Male	25	0	0	0	25	7	34	40	81	106
		Juvenile Female	7	2	0	0	9	0	1	1	2	11
		Juvenile Male	6	0	0	0	6	0	4	0	4	10
		Total	60	2	0	1	63	14	85	77	176	239
	Paden City SP	Adult Female	6	0	0	0	6	0	7	12	19	25
		Adult Male	5	0	0	0	5	2	10	15	27	32
		Juvenile Male	2	0	0	0	2	0	0	0	0	2
		Total	13	0	0	0	13	2	17	27	46	59
	Wetzel Co SO	Adult Female	2	0	0	0	2	1	2	0	3	5
		Adult Male	3	0	0	0	3	5	1	3	9	12
		Juvenile Female	1	0	0	0	1	0	0	0	0	1
		Total	6	0	0	0	6	6	3	3	12	18
	Total		105	3	0	1	109	33	122	128	283	392

			Crimes Ag Persons	gainst				Crimes Ag Property	gainst			Total
			Assault Offenses	Forcible Sex Offenses	Murder	Other Crimes Against Persons	Total	Burglary/ B&E	Larceny	Other Crimes Against Property	Total	
Wirt County	Elizabeth	Adult Female	16	0	0	0	16	2	13	14	29	45
	SP	Adult Male	6	0	0	0	6	7	20	17	44	50
		Juvenile Female	3	3	0	0	6	0	1	0	1	7
		Juvenile Male	7	1	0	0	8	0	0	0	0	8
		Total	32	4	0	0	36	9	34	31	74	110
	FIRE MARSHAL -	Adult Female	0	0	0	0	0	0	0	1	1	1
,	Wirt	Total	0	0	0	0	0	0	0	1	1	1
	Wirt Co SO	Adult Female	3	0	0	0	3	4	2	3	9	12
		Adult Male	7	0	0	0	7	20	14	4	38	45
		Juvenile Female	3	2	0	0	5	0	0	0	0	5
		Juvenile Male	0	0	0	0	0	0	1	1	2	2
		Total	13	2	0	0	15	24	17	8	49	64
	Total		45	6	0	0	51	33	51	40	124	175
Wood County	Parkersburg PD	Adult Female	213	18	0	1	232	75	307	232	614	846
<u>oounty</u>		Adult Male	183	0	1	1	185	98	267	244	609	794
		Juvenile Female	63	18	0	14	95	5	14	3	22	117
		Juvenile Male	74	8	0	2	84	3	19	6	28	112
		Total	533	44	1	18	596	181	607	485	1,273	1,869
P	Parkersburg SP	Adult Female	17	0	0	0	17	8	15	14	37	54
		Adult Male	4	0	0	0	4	5	38	23	66	70

			Crimes Ag Persons	ainst				Crimes Ag Property	gainst			Total
			Assault Offenses	Forcible Sex Offenses	Murder	Other Crimes Against Persons	Total	Burglary/ B&E	Larceny	Other Crimes Against Property	Total	
Wood County	Parkersburg SP	Juvenile Male	4	0	0	0	4	0	0	0	0	4
County	31	Total	25	0	0	0	25	13	53	37	103	128
	Vienna PD	Adult Female	49	4	0	0	53	4	29	37	70	123
		Adult Male	24	0	0	0	24	5	52	62	119	143
		Juvenile Female	5	0	0	2	7	0	7	1	8	15
		Juvenile Male	9	0	0	0	9	0	1	1	2	11
		Total	87	4	0	2	93	9	89	101	199	292
	Williamstow n PD		0	0	0	0	0	0	0	1	1	1
		Adult Female	10	0	0	0	10	5	5	1	11	21
		Adult Male	9	0	0	0	9	1	16	15	32	41
		Juvenile Female	3	2	0	0	5	0	2	1	3	8
		Juvenile Male	3	0	0	0	3	0	2	0	2	5
		Total	25	2	0	0	27	6	25	18	49	76
	Wood Co SO	Adult Female	232	7	0	3	242	56	139	183	378	620
		Adult Male	139	0	0	1	140	68	168	231	467	607
		Juvenile Female	31	17	0	4	52	0	2	2	4	56
		Juvenile Male	32	2	0	0	34	0	5	1	6	40
		Total	434	26	0	8	468	124	314	417	855	1,323
	Total		1,104	76	1	28	1,209	333	1,088	1,058	2,479	3,688
<u>Wyoming</u>	FIRE	Adult Female	0	0	0	0	0	0	0	1	1	1

			Crimes Ag Persons	ainst				Crimes Ag Property	gainst			Total
			Assault Offenses	Forcible Sex Offenses	Murder	Other Crimes Against Persons	Total	Burglary/ B&E	Larceny	Other Crimes Against Property	Total	
Wyoming County	FIRE MARSHAL -	Adult Male	0	0	0	0	0	0	0	2	2	2
County	Wyoming	Total	0	0	0	0	0	0	0	3	3	3
	Jesse SP	Adult Female	4	0	0	0	4	4	5	6	15	19
		Adult Male	4	0	0	0	4	7	23	10	40	44
		Juvenile Female	1	4	0	0	5	0	0	0	0	5
		Juvenile Male	1	0	0	0	1	0	0	0	0	1
		Total	10	4	0	0	14	11	28	16	55	69
	Mullens PD	Adult Female	1	0	0	0	1	0	5	7	12	13
		Adult Male	1	0	0	0	1	4	2	3	9	10
		Juvenile Female	0	1	0	0	1	0	0	1	1	2
		Total	2	1	0	0	3	4	7	11	22	25
	Oceana PD	Adult Female	28	1	0	0	29	10	5	8	23	52
		Adult Male	25	0	0	0	25	11	5	5	21	46
		Juvenile Female	9	0	0	1	10	0	0	0	0	10
		Juvenile Male	8	0	0	0	8	0	0	0	0	8
		Total	70	1	0	1	72	21	10	13	44	116
	Pineville PD	Adult Female	9	0	0	0	9	2	1	3	6	15
		Adult Male	6	0	0	0	6	2	1	0	3	9
		Juvenile Female	1	0	0	0	1	0	0	0	0	1
		Juvenile Male	1	0	0	0	1	0	0	0	0	1

			Crimes Ag Persons	jainst				Crimes Ag Property	gainst			Total
			Assault Offenses	Forcible Sex Offenses	Murder	Other Crimes Against Persons	Total	Burglary/ B&E	Larceny	Other Crimes Against Property	Total	
Wyoming County	Pineville PD	Total	17	0	0	0	17	4	2	3	9	26
County	Wyoming	Adult Female	35	0	0	0	35	33	6	2	41	76
	0000	Adult Male	12	0	0	0	12	55	14	3	72	84
		Juvenile Female	2	0	0	0	2	0	1	0	1	3
		Juvenile Male	3	0	0	0	3	0	0	0	0	3
	Total			0	0	0	52	88	21	5	114	166
	Total		151	6	0	1	158	128	68	51	247	405
Total			19,167	890	72	264	20,393	7,317	19,916	16,312	43,545	63,938

Age and Sex Of Offenders Known to Law Enforcement, Crimes Against Persons and Crimes Against Property

NOTE:

2003

See Appendix for list and definitions of offenses. Larceny includes Motor Vehicle Theft

			Crimes Ag Persons	gainst				Crimes Ag Property	ainst			Total
	C	DFFENDERS	Assault Offenses	Forcible Sex Offenses	Murder	Other Crimes Against Persons	Total	Burglary/ B&E	Larceny	Other Crimes Against Property	Total	
Barbour	Philippi PD	Adult Male	5	0	0	0	5	0	1	0	1	6
County		Total	5	0	0	0	5	0	1	0	1	6
	Philippi SP	Adult Female	2	0	0	0	2	0	0	0	0	2
		Adult Male	2	0	0	0	2	0	1	1	2	4
		Total	4	0	0	0	4	0	1	1	2	6
	Total		9	0	0	0	9	0	2	1	3	12
Berkeley County	Berkeley Co SO	Adult Female	0	0	0	0	0	0	1	1	2	2
County	30	Adult Male	5	0	0	0	5	0	2	1	3	8
		Total	5	0	0	0	5	0	3	2	5	10
	Martinsburg PD	Adult Female	5	0	0	0	5	0	2	0	2	7
	FD	Adult Male	16	0	0	0	16	2	1	3	6	22
	Juvenile Female Juvenile Male	5	0	0	0	5	0	0	2	2	7	
		Juvenile Male	4	0	0	0	4	0	0	0	0	4
		Total	30	0	0	0	30	2	3	5	10	40

			Crimes Ag Persons	gainst				Crimes Ag Property	gainst			Total
			Assault Offenses	Forcible Sex Offenses	Murder	Other Crimes Against Persons	Total	Burglary/ B&E	Larceny	Other Crimes Against Property	Total	
Berkeley	Martinsburg	Adult Female	7	0	0	0	7	1	0	5	6	13
County	SP	Adult Male	13	0	0	0	13	1	1	2	4	17
		Juvenile Female	2	0	0	0	2	0	0	0	0	2
		Juvenile Male	3	0	0	0	3	0	0	0	0	3
		Total	25	0	0	0	25	2	1	7	10	35
	Total		60	0	0	0	60	4	7	14	25	85
	Boone Co SO	Adult Male	6	0	0	0	6	0	0	0	0	6
		Total	6	0	0	0	6	0	0	0	0	6
	Danville SP	Adult Female	1	0	0	0	1	0	0	0	0	1
		Adult Male	2	0	0	0	2	0	0	1	1	3
		Total	3	0	0	0	3	0	0	1	1	4
	Total		9	0	0	0	9	0	0	1	1	10
Braxton	Braxton Co SO	Adult Male	2	0	0	0	2	0	0	0	0	2
County	30	Total	2	0	0	0	2	0	0	0	0	2
	Sutton SP	Adult Female	4	0	0	0	4	0	0	0	0	4
		Adult Male	2	0	0	0	2	0	0	0	0	2
		Total	6	0	0	0	6	0	0	0	0	6
	Total		8	0	0	0	8	0	0	0	0	8
Brooke	Brooke Co	Adult Female	1	0	0	0	1	0	0	0	0	1

			Crimes Ag Persons	gainst				Crimes Ag Property	gainst			Total
			Assault Offenses	Forcible Sex Offenses	Murder	Other Crimes Against Persons	Total	Burglary/ B&E	Larceny	Other Crimes Against Property	Total	
Brooke	Brooke Co	Adult Male	1	0	0	0	1	0	0	0	0	1
County	SO	Total	2	0	0	0	2	0	0	0	0	2
	Follansbee PD	Adult Female	2	0	0	0	2	0	0	0	0	2
		Adult Male	2	0	0	1	3	1	0	2	3	6
		Total	4	0	0	1	5	1	0	2	3	8
	Wellsburg PD	Adult Male	1	0	0	0	1	0	0	0	0	1
		Total	1	0	0	0	1	0	0	0	0	1
	Total		7	0	0	1	8	1	0	2	3	11
Cabell County	Barboursville PD	Adult Female	2	0	0	0	2	1	0	0	1	3
County		Adult Male	1	0	0	0	1	0	0	0	0	1
		Juvenile Male	2	0	0	0	2	0	0	0	0	2
		Total	5	0	0	0	5	1	0	0	1	6
	Cabell Co SO	Adult Male	0	0	0	0	0	0	4	2	6	6
		Total	0	0	0	0	0	0	4	2	6	6
	FIRE MARSHAL -	Adult Male	0	0	0	0	0	0	0	1	1	1
	Cabell	Total	0	0	0	0	0	0	0	1	1	1
		Adult Female	12	0	0	0	12	2	3	5	10	22
		Adult Male	40	0	0	0	40	8	12	12	32	72
		Juvenile Female	6	0	0	0	6	0	0	0	0	6

			Crimes Ag Persons	ainst				Crimes Ag Property	gainst			Total
			Assault Offenses	Forcible Sex Offenses	Murder	Other Crimes Against Persons	Total	Burglary/ B&E	Larceny	Other Crimes Against Property	Total	
Cabell	Huntington	Juvenile Male	8	1	0	0	9	0	3	0	3	12
County	PD	Total	66	1	0	0	67	10	18	17	45	112
	Huntington SP	Adult Male	2	0	0	0	2	0	0	0	0	2
	38	Total	2	0	0	0	2	0	0	0	0	2
	Marshall Univ Police	Adult Female	1	0	0	0	1	0	0	0	0	1
	Police	Adult Male	1	0	0	0	1	0	0	1	1	2
		Total	2	0	0	0	2	0	0	1	1	3
		Adult Male	1	0	0	0	1	0	0	0	0	1
		Total	1	0	0	0	1	0	0	0	0	1
	Total	,	76	1	0	0	77	11	22	21	54	131
Calhoun	Grantsville SP	Adult Female	5	0	0	0	5	0	0	0	0	5
County	SF	Juvenile Female	1	0	0	0	1	0	0	0	0	1
		Total	6	0	0	0	6	0	0	0	0	6
	Total		6	0	0	0	6	0	0	0	0	6
Doddridge	West Union SP	Adult Female	1	0	0	0	1	0	0	0	0	1
County	SF	Adult Male	0	1	0	0	1	0	0	0	0	1
		Juvenile Female	1	0	0	0	1	0	0	0	0	1
		Total	2	1	0	0	3	0	0	0	0	3
	Total		2	1	0	0	3	0	0	0	0	3

			Crimes Ag Persons	gainst				Crimes Ag Property	gainst			Total
			Assault Offenses	Forcible Sex Offenses	Murder	Other Crimes Against Persons	Total	Burglary/ B&E	Larceny	Other Crimes Against Property	Total	
Fayette	Fayette Co	Adult Female	1	0	0	0	1	0	0	1	1	2
County	só	Adult Male	6	0	0	0	6	1	2	2	5	11
		Juvenile Male	1	0	0	0	1	0	0	0	0	1
		Total	8	0	0	0	8	1	2	3	6	14
	Gauley Bridge SP	Adult Female	1	0	0	0	1	0	0	0	0	1
	Montgomery	Total	1	0	0	0	1	0	0	0	0	1
N. F	Montgomery PD	Adult Male	4	0	0	0	4	0	0	0	0	4
		Total	4	0	0	0	4	0	0	0	0	4
	Mount Hope PD	Adult Male	1	0	0	0	1	1	0	1	2	3
		Total	1	0	0	0	1	1	0	1	2	3
	Oak Hill SP	Adult Female	1	0	0	0	1	0	0	0	0	1
		Adult Male	2	0	0	0	2	0	1	1	2	4
		Total	3	0	0	0	3	0	1	1	2	5
	Smithers PD	Adult Female	1	0	0	0	1	0	0	0	0	1
		Adult Male	1	0	0	0	1	0	0	0	0	1
		Total	2	0	0	0	2	0	0	0	0	2
	Total		19	0	0	0	19	2	3	5	10	29
	Gilmer Co SO	Adult Female	0	0	0	0	0	0	1	0	1	1
		Adult Male	1	0	0	0	1	0	1	0	1	2

			Crimes Ag Persons	gainst				Crimes Ag Property	gainst			Total
			Assault Offenses	Forcible Sex Offenses	Murder	Other Crimes Against Persons	Total	Burglary/ B&E	Larceny	Other Crimes Against Property	Total	
Gilmer	Gilmer Co SO	Total	1	0	0	0	1	0	2	0	2	3
County	Glenville PD	Adult Male	3	0	0	0	3	0	0	2	2	5
		Total	3	0	0	0	3	0	0	2	2	5
	Total		4	0	0	0	4	0	2	2	4	8
Grant County	Grant Co SO	Adult Male	1	0	0	0	1	1	0	0	1	2
County		Total	1	0	0	0	1	1	0	0	1	2
Peter SP	Petersburg	Adult Female	1	0	0	1	2	0	0	0	0	2
	Oi	Adult Male	2	0	0	0	2	0	0	0	0	2
		Total	3	0	0	1	4	0	0	0	0	4
	Total		4	0	0	1	5	1	0	0	1	6
Greenbrier County	Greenbrier Co SO	Adult Female	2	0	0	0	2	0	0	0	0	2
County		Adult Male	10	0	0	0	10	0	0	0	0	10
		Juvenile Male	1	0	0	0	1	0	0	0	0	1
		Total	13	0	0	0	13	0	0	0	0	13
	Lewisburg PD	Adult Male	1	0	0	0	1	0	0	0	0	1
		Total	1	0	0	0	1	0	0	0	0	1
	Lewisburg SP	Adult Female	0	0	0	0	0	0	2	0	2	2
		Adult Male	3	0	0	0	3	1	0	0	1	4
		Juvenile Male	1	1	0	0	2	0	0	0	0	2

			Crimes Ag Persons	gainst				Crimes Ag Property	jainst			Total
			Assault Offenses	Forcible Sex Offenses	Murder	Other Crimes Against Persons	Total	Burglary/ B&E	Larceny	Other Crimes Against Property	Total	
Greenbrier	Lewisburg SP	Total	4	1	0	0	5	1	2	0	3	8
County	Rainelle SP	Juvenile Male	1	0	0	0	1	0	0	0	0	1
		Total	1	0	0	0	1	0	0	0	0	1
	Ronceverte PD	Adult Female	0	0	0	0	0	1	1	1	3	3
	FD	Adult Male	1	0	0	0	1	0	0	0	0	1
		Total	1	0	0	0	1	1	1	1	3	4
	White Sulfur Springs PD	Adult Female	1	0	0	0	1	0	0	0	0	1
	Opinigs i D	Adult Male	1	0	0	0	1	0	0	0	0	1
		Total	2	0	0	0	2	0	0	0	0	2
	Total		22	1	0	0	23	2	3	1	6	29
Hampshire County	Hampshire Co SO	Adult Female	2	0	0	0	2	0	0	0	0	2
County	0000	Adult Male	7	0	0	0	7	0	1	0	1	8
		Total	9	0	0	0	9	0	1	0	1	10
	Romney SP	Adult Female	5	0	0	0	5	0	0	0	0	5
		Adult Male	23	0	1	0	24	0	3	4	7	31
		Juvenile Female	1	0	0	0	1	0	0	0	0	1
		Juvenile Male	2	0	0	0	2	0	0	2	2	4
		Total	31	0	1	0	32	0	3	6	9	41
	Total		40	0	1	0	41	0	4	6	10	51

			Crimes Ag Persons	jainst				Crimes Ag Property	gainst			Total
			Assault Offenses	Forcible Sex Offenses	Murder	Other Crimes Against Persons	Total	Burglary/ B&E	Larceny	Other Crimes Against Property	Total	
Hancock	DNR - 1 -	Adult Male	0	0	0	0	0	0	0	1	1	1
County	Hancock	Total	0	0	0	0	0	0	0	1	1	1
	Hancock Co SO	Adult Female	2	0	0	0	2	0	0	0	0	2
	30	Adult Male	4	0	0	0	4	0	0	0	0	4
		Juvenile Male	9	0	0	0	9	0	0	0	0	9
	New	Total	15	0	0	0	15	0	0	0	0	15
		Juvenile Male	0	1	0	0	1	0	0	0	0	1
	Cumberland	Total	0	1	0	0	1	0	0	0	0	1
	Weirton PD		0	0	0	0	0	0	1	4	5	5
		Adult Female	1	0	0	0	1	0	3	0	3	4
		Adult Male	6	0	0	0	6	0	0	2	2	8
		Juvenile Female	2	0	0	0	2	0	0	1	1	3
		Juvenile Male	3	0	0	0	3	1	0	0	1	4
		Total	12	0	0	0	12	1	4	7	12	24
	Total		27	1	0	0	28	1	4	8	13	41
Hardy		Adult Female	1	0	0	0	1	0	1	0	1	2
County		Total	1	0	0	0	1	0	1	0	1	2
	Moorefield	Adult Male	1	0	0	0	1	0	0	0	0	1
	PD	Juvenile Male	1	0	0	0	1	0	0	0	0	1

			Crimes Ag Persons	jainst				Crimes Ag Property	gainst			Total
			Assault Offenses	Forcible Sex Offenses	Murder	Other Crimes Against Persons	Total	Burglary/ B&E	Larceny	Other Crimes Against Property	Total	
Hardy	Moorefield	Total	2	0	0	0	2	0	0	0	0	2
County	Moorefield SP	Adult Female	1	0	0	0	1	1	1	0	2	3
	34	Adult Male	3	0	0	0	3	0	1	4	5	8
		Juvenile Male	0	0	0	0	0	0	0	1	1	1
		Total	4	0	0	0	4	1	2	5	8	12
	Total		7	0	0	0	7	1	3	5	9	16
Harrison County	Bridgeport PD	Adult Female	2	0	0	0	2	0	2	2	4	6
County	FD	Adult Male	2	0	0	0	2	0	0	1	1	3
		Juvenile Male	1	0	0	0	1	0	0	0	0	1
		Total	5	0	0	0	5	0	2	3	5	10
	Bridgeport SP	Adult Female	1	0	0	0	1	0	0	1	1	2
		Adult Male	4	0	0	0	4	0	0	0	0	4
		Juvenile Male	2	0	0	0	2	0	0	0	0	2
		Total	7	0	0	0	7	0	0	1	1	8
	Clarksburg PD	Adult Female	2	0	0	0	2	0	0	0	0	2
		Adult Male	10	0	0	0	10	0	2	0	2	12
		Juvenile Female	3	0	0	0	3	0	0	1	1	4
		Juvenile Male	5	0	0	0	5	0	0	0	0	5
		Total	20	0	0	0	20	0	2	1	3	23

			Crimes Ag Persons	jainst				Crimes Ag Property	jainst			Total
			Assault Offenses	Forcible Sex Offenses	Murder	Other Crimes Against Persons	Total	Burglary/ B&E	Larceny	Other Crimes Against Property	Total	
Harrison	Harrison Co	Adult Female	17	0	0	0	17	0	0	0	0	17
County	SO	Adult Male	24	0	0	0	24	1	4	2	7	31
		Juvenile Female	1	0	0	0	1	0	1	0	1	2
		Juvenile Male	1	0	0	0	1	2	0	0	2	3
		Total	43	0	0	0	43	3	5	2	10	53
	Nutter Fort PD	Adult Female	0	0	0	0	0	0	0	1	1	1
F	PD	Adult Male	1	0	0	0	1	0	0	1	1	2
		Total	1	0	0	0	1	0	0	2	2	3
	Shinnston PD	Adult Female	1	0	0	0	1	0	0	0	0	1
	PD	Adult Male	2	0	0	0	2	0	0	0	0	2
		Juvenile Female	2	0	0	0	2	0	0	0	0	2
		Total	5	0	0	0	5	0	0	0	0	5
	Total		81	0	0	0	81	3	9	9	21	102
Jackson County	Jackson Co SO	Adult Female	2	0	0	0	2	0	0	1	1	3
County	30	Adult Male	12	0	0	0	12	0	0	1	1	13
		Juvenile Male	1	0	0	0	1	0	0	0	0	1
		Total	15	0	0	0	15	0	0	2	2	17
	Ravenswood	Adult Female	2	0	0	0	2	0	0	0	0	2
	PD -	Total	2	0	0	0	2	0	0	0	0	2

			Crimes Ag Persons	gainst				Crimes Ag Property	jainst			Total
			Assault Offenses	Forcible Sex Offenses	Murder	Other Crimes Against Persons	Total	Burglary/ B&E	Larceny	Other Crimes Against Property	Total	
Jackson	Ripley PD	Adult Male	2	0	0	0	2	0	0	0	0	2
County		Juvenile Female	1	0	0	0	1	0	0	0	0	1
		Juvenile Male	0	0	0	0	0	0	1	0	1	1
		Total	3	0	0	0	3	0	1	0	1	4
	Ripley SP	Adult Male	1	0	0	0	1	0	0	1	1	2
		Juvenile Female	1	0	0	0	1	0	0	0	0	1
		Total	2	0	0	0	2	0	0	1	1	3
	Total		22	0	0	0	22	0	1	3	4	26
Jefferson	Charles Town PD	Adult Female	1	0	0	0	1	0	0	2	2	3
County	PD	Adult Male	1	0	0	0	1	0	0	0	0	1
		Total	2	0	0	0	2	0	0	2	2	4
	Jefferson Co SO	Adult Male	2	0	0	0	2	0	0	0	0	2
	30	Juvenile Female	1	0	0	0	1	0	0	0	0	1
		Total	3	0	0	0	3	0	0	0	0	3
	Kearneysville SP	Adult Female	3	0	0	0	3	0	0	0	0	3
	OI ⁻	Adult Male	4	1	0	0	5	0	0	1	1	6
	Juveni	Juvenile Female	1	0	0	0	1	0	0	0	0	1
		Juvenile Male	2	0	0	0	2	0	0	0	0	2
		Total	10	1	0	0	11	0	0	1	1	12

			Crimes Ag Persons	gainst				Crimes Ag Property	ainst			Total
			Assault Offenses	Forcible Sex Offenses	Murder	Other Crimes Against Persons	Total	Burglary/ B&E	Larceny	Other Crimes Against Property	Total	
Jefferson	Total		15	1	0	0	16	0	0	3	3	19
Kanawha	Charleston PD		2	0	0	0	2	0	0	0	0	2
County	PD	Adult Female	99	0	0	0	99	1	6	20	27	126
		Adult Male	151	1	0	2	154	10	28	34	72	226
		Juvenile Female	10	0	0	0	10	0	0	0	0	10
		Juvenile Male	17	0	0	0	17	0	0	2	2	19
		Total	279	1	0	2	282	11	34	56	101	383
	Chesapeake PD	Adult Male	1	0	0	0	1	0	0	0	0	1
		Total	1	0	0	0	1	0	0	0	0	1
	Dunbar PD	Adult Female	2	0	0	0	2	0	0	1	1	3
		Adult Male	6	0	0	0	6	1	1	1	3	9
		Juvenile Male	4	0	0	0	4	0	0	0	0	4
		Total	12	0	0	0	12	1	1	2	4	16
	Kanawha Co SO	Adult Female	42	1	0	1	44	2	1	11	14	58
		Adult Male	77	1	0	0	78	6	3	21	30	108
		Juvenile Female	4	0	0	0	4	0	0	0	0	4
		Juvenile Male	9	2	0	0	11	0	0	2	2	13
		Total	132	4	0	1	137	8	4	34	46	183
	Nitro PD	Adult Female	1	0	0	0	1	0	0	0	0	1
		Adult Male	4	0	0	0	4	0	1	1	2	6

			Crimes Ag Persons	ainst				Crimes Ag Property	ainst			Total
			Assault Offenses	Forcible Sex Offenses	Murder	Other Crimes Against Persons	Total	Burglary/ B&E	Larceny	Other Crimes Against Property	Total	
Kanawha	Nitro PD	Juvenile Male	3	0	0	0	3	0	0	0	0	3
County		Total	8	0	0	0	8	0	1	1	2	10
	Quincy SP	Adult Female	0	0	0	0	0	0	0	1	1	1
		Adult Male	2	0	0	0	2	0	0	0	0	2
		Juvenile Male	2	0	0	0	2	0	0	0	0	2
		Total	4	0	0	0	4	0	0	1	1	5
	So Charleston	Adult Female	0	0	0	0	0	1	1	1	3	3
	SP	Adult Male	7	0	0	0	7	1	0	3	4	11
		Total	7	0	0	0	7	2	1	4	7	14
	South Charleston	Adult Female	7	0	0	0	7	1	1	1	3	10
	PD	Adult Male	11	0	0	0	11	1	1	1	3	14
		Total	18	0	0	0	18	2	2	2	6	24
	St Albans PD	Adult Female	0	0	0	0	0	1	0	0	1	1
		Juvenile Female	1	0	0	0	1	0	0	0	0	1
		Juvenile Male	1	0	0	0	1	0	0	0	0	1
		Total	2	0	0	0	2	1	0	0	1	3
	Turnpike - Kanawha	Adult Male	1	0	0	0	1	0	0	0	0	1
Kai		Total	1	0	0	0	1	0	0	0	0	1
	WVSC	Adult Female	1	0	0	0	1	0	0	0	0	1

			Crimes Ag Persons	jainst				Crimes Ag Property	gainst			Total
			Assault Offenses	Forcible Sex Offenses	Murder	Other Crimes Against Persons	Total	Burglary/ B&E	Larceny	Other Crimes Against Property	Total	
Kanawha	WVSC	Total	1	0	0	0	1	0	0	0	0	1
County	Total		465	5	0	3	473	25	43	100	168	641
Lewis	Lewis Co SO	Adult Male	1	0	0	0	1	0	0	0	0	1
County		Total	1	0	0	0	1	0	0	0	0	1
	Weston PD	Adult Male	2	0	0	0	2	0	0	0	0	2
		Total	2	0	0	0	2	0	0	0	0	2
	Weston SP	Adult Female	1	0	0	0	1	0	0	0	0	1
		Adult Male	2	0	0	0	2	0	0	2	2	4
		Juvenile Female	1	0	0	0	1	0	0	0	0	1
		Total	4	0	0	0	4	0	0	2	2	6
	Total		7	0	0	0	7	0	0	2	2	9
Lincoln County	Hamlin PD	Juvenile Female	2	0	0	0	2	0	0	0	0	2
County		Total	2	0	0	0	2	0	0	0	0	2
	Hamlin SP	Adult Female	0	0	0	0	0	0	1	0	1	1
		Adult Male	16	0	0	0	16	0	0	0	0	16
		Juvenile Male	3	0	0	0	3	0	0	0	0	3
		Total	19	0	0	0	19	0	1	0	1	20
	Total		21	0	0	0	21	0	1	0	1	22
Logan	Chapmanville	Adult Female	0	0	0	0	0	0	1	0	1	1

			Crimes Ag Persons	gainst				Crimes Ag Property	gainst			Total
			Assault Offenses	Forcible Sex Offenses	Murder	Other Crimes Against Persons	Total	Burglary/ B&E	Larceny	Other Crimes Against Property	Total	
Logan	Chapmanville	Total	0	0	0	0	0	0	1	0	1	1
County	Logan Co SO	Adult Female	2	0	0	0	2	0	0	0	0	2
		Adult Male	5	0	0	0	5	0	0	0	0	5
		Total	7	0	0	0	7	0	0	0	0	7
	Logan PD	Adult Female	1	0	0	0	1	0	0	0	0	1
		Adult Male	3	0	0	0	3	0	0	0	0	3
		Total	4	0	0	0	4	0	0	0	0	4
	Logan SP	Adult Female	6	0	0	0	6	0	2	1	3	9
		Adult Male	25	1	0	0	26	1	2	6	9	35
		Juvenile Male	2	0	0	0	2	0	0	0	0	2
		Total	33	1	0	0	34	1	4	7	12	46
	Total		44	1	0	0	45	1	5	7	13	58
Marion County	DNR - 1 - Marion	Juvenile Male	0	0	0	0	0	0	0	1	1	1
County	Walloff	Total	0	0	0	0	0	0	0	1	1	1
	Fairmont Campus	Adult Female	2	0	0	0	2	0	0	0	0	2
	Police	Adult Male	3	0	0	0	3	1	0	2	3	6
		Total	5	0	0	0	5	1	0	2	3	8
	Fairmont PD		0	0	0	0	0	0	0	1	1	1
		Adult Female	7	0	0	2	9	1	3	1	5	14

			Crimes Ag Persons	jainst				Crimes Aç Property	gainst			Total
			Assault Offenses	Forcible Sex Offenses	Murder	Other Crimes Against Persons	Total	Burglary/ B&E	Larceny	Other Crimes Against Property	Total	
Marion	Fairmont PD	Adult Male	11	1	0	0	12	2	0	4	6	18
County		Juvenile Male	1	0	0	0	1	0	0	0	0	1
		Total	19	1	0	2	22	3	3	6	12	34
	Fairmont SP	Adult Female	1	0	0	0	1	0	1	1	2	3
		Adult Male	2	0	0	0	2	1	1	2	4	6
		Total	3	0	0	0	3	1	2	3	6	9
	FIRE MARSHAL -	Adult Male	0	0	0	0	0	0	0	1	1	1
	MARION	Total	0	0	0	0	0	0	0	1	1	1
	Marion Co SO	Adult Female	1	0	0	0	1	0	0	1	1	2
	30	Adult Male	3	0	0	0	3	0	2	2	4	7
		Juvenile Female	1	0	0	0	1	0	0	0	0	1
		Total	5	0	0	0	5	0	2	3	5	10
	Monongah PD	Adult Male	1	0	0	0	1	0	0	0	0	1
		Total	1	0	0	0	1	0	0	0	0	1
_	Total		33	1	0	2	36	5	7	16	28	64
Marshall	Benwood PD	Adult Male	2	0	0	0	2	0	0	0	0	2
County		Total	2	0	0	0	2	0	0	0	0	2
-	Cameron PD	Adult Female	1	0	0	0	1	0	0	0	0	1
		Adult Male	0	0	0	0	0	0	0	1	1	1

			Crimes Ag Persons	gainst				Crimes Ag Property	gainst			Total
			Assault Offenses	Forcible Sex Offenses	Murder	Other Crimes Against Persons	Total	Burglary/ B&E	Larceny	Other Crimes Against Property	Total	
Marshall	Cameron PD	Total	1	0	0	0	1	0	0	1	1	2
County	Glen Dale PD	Adult Female	4	0	0	0	4	0	0	0	0	4
		Adult Male	4	0	0	0	4	0	0	0	0	4
		Total	8	0	0	0	8	0	0	0	0	8
	Marshall Co SO	Adult Female	10	0	0	0	10	0	0	0	0	10
	30	Adult Male	15	1	0	0	16	0	0	3	3	19
		Juvenile Female	7	0	0	0	7	0	0	0	0	7
		Juvenile Male	2	0	0	0	2	0	0	0	0	2
		Total	34	1	0	0	35	0	0	3	3	38
	Mc Mechen PD	Adult Female	1	0	0	0	1	0	0	0	0	1
		Adult Male	2	0	0	0	2	0	0	0	0	2
		Total	3	0	0	0	3	0	0	0	0	3
	Moundsville PD	Adult Female	1	0	0	0	1	0	1	1	2	3
		Adult Male	5	0	0	0	5	0	3	2	5	10
		Juvenile Female	2	0	0	0	2	0	0	0	0	2
		Juvenile Male	1	0	0	0	1	0	0	0	0	1
		Total	9	0	0	0	9	0	4	3	7	16
	Moundsville SP	Adult Female	0	0	0	0	0	0	1	0	1	1
		Adult Male	3	0	0	0	3	0	0	0	0	3

			Crimes Ag Persons	gainst				Crimes Ag Property	gainst			Total
			Assault Offenses	Forcible Sex Offenses	Murder	Other Crimes Against Persons	Total	Burglary/ B&E	Larceny	Other Crimes Against Property	Total	
Marshall	Moundsville	Total	3	0	0	0	3	0	1	0	1	4
County	Total		60	1	0	0	61	0	5	7	12	73
Mason	Mason Co	Adult Female	0	0	0	0	0	0	1	1	2	2
County	SO	Adult Male	6	0	0	0	6	0	0	1	1	7
		Total	6	0	0	0	6	0	1	2	3	9
	Point Pleasant PD	Adult Female	2	0	0	0	2	2	1	0	3	5
	Fleasant FD	Adult Male	8	0	0	0	8	1	1	1	3	11
		Juvenile Female	1	0	0	0	1	0	0	0	0	1
		Juvenile Male	1	0	0	0	1	0	0	0	0	1
		Total	12	0	0	0	12	3	2	1	6	18
	Point Pleasant SP	Adult Female	1	0	0	0	1	0	0	0	0	1
	i leasailt Si	Adult Male	2	0	0	0	2	0	0	0	0	2
		Juvenile Male	4	0	0	0	4	0	0	0	0	4
		Total	7	0	0	0	7	0	0	0	0	7
	Total		25	0	0	0	25	3	3	3	9	34
McDowell	FIRE MARSHAL -	Adult Female	0	0	0	0	0	0	0	1	1	1
Journey	McDOWELL	Total	0	0	0	0	0	0	0	1	1	1
	Mc Dowell Co SO	Adult Female	2	0	0	0	2	0	0	0	0	2
		Adult Male	11	0	0	0	11	0	0	0	0	11

			Crimes Ag Persons	gainst				Crimes Ag Property	gainst			Total
			Assault Offenses	Forcible Sex Offenses	Murder	Other Crimes Against Persons	Total	Burglary/ B&E	Larceny	Other Crimes Against Property	Total	
McDowell	Mc Dowell Co	Juvenile Male	1	0	0	0	1	0	0	0	0	1
County	SO	Total	14	0	0	0	14	0	0	0	0	14
	War PD	Adult Female	1	0	0	0	1	0	0	0	0	1
		Adult Male	1	0	0	0	1	0	0	0	0	1
		Total	2	0	0	0	2	0	0	0	0	2
V	Welch PD	Adult Female	2	0	0	0	2	0	0	0	0	2
		Adult Male	2	0	0	0	2	0	1	0	1	3
		Total	4	0	0	0	4	0	1	0	1	5
	Welch SP	Adult Male	2	0	0	0	2	0	0	0	0	2
		Total	2	0	0	0	2	0	0	0	0	2
	Total		22	0	0	0	22	0	1	1	2	24
Mercer County	Bluefield PD	Adult Female	20	0	0	0	20	0	1	1	2	22
County		Adult Male	18	0	0	0	18	1	1	3	5	23
		Juvenile Female	4	0	0	0	4	0	0	0	0	4
		Juvenile Male	2	0	0	0	2	0	1	0	1	3
		Total	44	0	0	0	44	1	3	4	8	52
	Concord College	Adult Female	0	0	0	0	0	0	0	1	1	1
	Security	Total	0	0	0	0	0	0	0	1	1	1
	Mercer Co	Adult Female	29	0	0	0	29	0	2	2	4	33

			Crimes Ag Persons	jainst				Crimes Ag Property	jainst			Total
			Assault Offenses	Forcible Sex Offenses	Murder	Other Crimes Against Persons	Total	Burglary/ B&E	Larceny	Other Crimes Against Property	Total	
Mercer	Mercer Co	Adult Male	43	0	0	0	43	3	1	9	13	56
County	SO	Juvenile Male	12	0	0	0	12	0	0	3	3	15
		Total	84	0	0	0	84	3	3	14	20	104
	Princeton PD	Adult Female	20	0	0	0	20	0	1	1	2	22
		Adult Male	32	0	0	0	32	0	4	6	10	42
		Juvenile Female	2	0	0	0	2	0	0	0	0	2
		Juvenile Male	2	0	0	0	2	0	0	0	0	2
		Total	56	0	0	0	56	0	5	7	12	68
	Princeton SP	Adult Female	1	0	0	0	1	1	1	1	3	4
		Adult Male	8	0	0	0	8	1	1	1	3	11
		Juvenile Female	1	0	0	0	1	0	0	0	0	1
		Juvenile Male	1	0	0	0	1	0	0	0	0	1
		Total	11	0	0	0	11	2	2	2	6	17
	Total		195	0	0	0	195	6	13	28	47	242
Mineral County	DNR - 2 - Mineral	Adult Male	1	0	0	0	1	0	0	0	0	1
Journey	wiiiioidi	Total	1	0	0	0	1	0	0	0	0	1
	Keyser PD	Adult Female	4	0	0	0	4	0	0	0	0	4
		Adult Male	4	0	0	0	4	0	0	0	0	4
		Total	8	0	0	0	8	0	0	0	0	8

			Crimes Ag Persons	gainst				Crimes Ag Property	gainst			Total
			Assault Offenses	Forcible Sex Offenses	Murder	Other Crimes Against Persons	Total	Burglary/ B&E	Larceny	Other Crimes Against Property	Total	
Mineral	Keyser SP	Adult Female	6	0	0	0	6	0	1	1	2	8
County		Adult Male	6	0	0	0	6	0	1	4	5	11
		Juvenile Female	2	0	0	0	2	0	0	0	0	2
		Juvenile Male	0	0	0	0	0	0	1	0	1	1
		Total	14	0	0	0	14	0	3	5	8	22
	Mineral Co SO	Adult Male	4	0	0	0	4	0	0	1	1	5
	30	Juvenile Male	1	0	0	0	1	0	0	0	0	1
		Total	5	0	0	0	5	0	0	1	1	6
	Potomac State College	Adult Male	1	0	0	0	1	0	0	0	0	1
	Police	Total	1	0	0	0	1	0	0	0	0	1
	Total		29	0	0	0	29	0	3	6	9	38
Mingo	Gilbert SP		0	0	0	0	0	1	0	0	1	1
County		Adult Female	1	0	0	0	1	0	0	0	0	1
		Adult Male	3	0	0	0	3	3	1	0	4	7
		Total	4	0	0	0	4	4	1	0	5	9
	Mingo Co SO	Adult Female	1	0	0	0	1	0	0	0	0	1
	gs 33 30	Adult Male	2	0	0	0	2	0	0	0	0	2
		Total	3	0	0	0	3	0	0	0	0	3
	Williamson	Adult Female	1	0	0	0	1	0	0	0	0	1

			Crimes Ag Persons	jainst				Crimes Ag Property	gainst			Total
			Assault Offenses	Forcible Sex Offenses	Murder	Other Crimes Against Persons	Total	Burglary/ B&E	Larceny	Other Crimes Against Property	Total	
Mingo	Williamson	Adult Male	0	0	0	0	0	0	0	1	1	1
County	PD	Total	1	0	0	0	1	0	0	1	1	2
	Williamson SP	Adult Male	2	0	0	0	2	0	1	0	1	3
	35	Total	2	0	0	0	2	0	1	0	1	3
	Total		10	0	0	0	10	4	2	1	7	17
Monongalia M County	DNR - 1 - Monongalia	Adult Male	0	0	0	0	0	0	0	1	1	1
	Worldrigalia	Total	0	0	0	0	0	0	0	1	1	1
	Monongalia Co SO	Adult Female	7	0	0	0	7	0	1	0	1	8
		Adult Male	10	0	0	0	10	0	0	4	4	14
		Juvenile Male	6	0	0	0	6	0	0	0	0	6
		Total	23	0	0	0	23	0	1	4	5	28
	Morgantown PD	Adult Female	8	0	0	0	8	0	1	0	1	9
		Adult Male	46	0	0	0	46	3	4	13	20	66
		Juvenile Female	3	0	0	0	3	0	0	0	0	3
		Juvenile Male	6	0	0	0	6	0	1	0	1	7
	Morgantown SP	Total	63	0	0	0	63	3	6	13	22	85
		Adult Female	12	0	0	1	13	0	0	1	1	14
		Adult Male	21	0	0	0	21	0	5	8	13	34
		Juvenile Male	2	1	0	0	3	0	0	2	2	5

			Crimes Ag Persons	ainst				Crimes Ag Property	gainst			Total
			Assault Offenses	Forcible Sex Offenses	Murder	Other Crimes Against Persons	Total	Burglary/ B&E	Larceny	Other Crimes Against Property	Total	
	Morgantown	Total	35	1	0	1	37	0	5	11	16	53
Monongalia County	West Virginia	Adult Female	2	0	0	0	2	0	1	0	1	3
	University -Police	Adult Male	3	0	0	0	3	1	3	1	5	8
		Total	5	0	0	0	5	1	4	1	6	11
	Westover PD	Adult Female	2	0	0	0	2	0	0	0	0	2
		Adult Male	6	0	0	0	6	2	0	0	2	8
		Juvenile Female	1	1	0	0	2	0	0	0	0	2
		Total	9	1	0	0	10	2	0	0	2	12
	Total		135	2	0	1	138	6	16	30	52	190
Monroe County	Monroe Co SO	Adult Male	1	0	0	0	1	0	0	0	0	1
County	30	Total	1	0	0	0	1	0	0	0	0	1
	Union SP	Adult Female	1	0	0	0	1	0	0	0	0	1
		Adult Male	1	0	0	0	1	0	0	0	0	1
		Juvenile Male	1	0	0	0	1	0	0	1	1	2
		Total	3	0	0	0	3	0	0	1	1	4
	Total		4	0	0	0	4	0	0	1	1	5
Morgan County	Berkeley Springs SP	Adult Male	1	0	0	0	1	0	0	0	0	1
County	Opinigo Oi	Juvenile Male	2	0	0	0	2	0	1	0	1	3
		Total	3	0	0	0	3	0	1	0	1	4

			Crimes Ag Persons	gainst				Crimes Ag Property	gainst			Total
			Assault Offenses	Forcible Sex Offenses	Murder	Other Crimes Against Persons	Total	Burglary/ B&E	Larceny	Other Crimes Against Property	Total	
Morgan	Morgan Co	Adult Male	3	0	0	0	3	0	1	1	2	5
County	so	Juvenile Female	1	0	0	0	1	0	0	0	0	1
		Total	4	0	0	0	4	0	1	1	2	6
	Total		7	0	0	0	7	0	2	1	3	10
Nicholas	Nicholas Co SO	Adult Female	4	0	0	0	4	1	0	2	3	7
County	30	Adult Male	21	0	1	0	22	1	1	6	8	30
		Juvenile Female	0	0	0	0	0	0	1	0	1	1
		Juvenile Male	2	0	0	0	2	0	0	0	0	2
		Total	27	0	1	0	28	2	2	8	12	40
	Summersville PD	Adult Male	3	0	0	0	3	0	0	0	0	3
	FD	Total	3	0	0	0	3	0	0	0	0	3
	Summersville SP	Adult Male	6	0	0	0	6	0	0	0	0	6
	Or .	Total	6	0	0	0	6	0	0	0	0	6
	Total		36	0	1	0	37	2	2	8	12	49
Ohio	FIRE	Adult Male	0	0	0	0	0	0	0	1	1	1
County	MARSHAL - OHIO T	Total	0	0	0	0	0	0	0	1	1	1
		Adult Female	11	0	0	0	11	0	0	0	0	11
		Adult Male	19	2	0	0	21	1	0	4	5	26
		Juvenile Female	6	0	0	0	6	0	0	1	1	7

			Crimes Ag Persons	gainst				Crimes Ag Property	jainst			Total
			Assault Offenses	Forcible Sex Offenses	Murder	Other Crimes Against Persons	Total	Burglary/ B&E	Larceny	Other Crimes Against Property	Total	
Ohio	Ohio Co SO	Juvenile Male	4	0	0	0	4	0	0	3	3	7
County		Total	40	2	0	0	42	1	0	8	9	51
	West Liberty	Adult Male	1	0	0	0	1	0	0	0	0	1
	College	Total	1	0	0	0	1	0	0	0	0	1
	Wheeling SP	Adult Male	0	0	0	0	0	0	0	1	1	1
		Total	0	0	0	0	0	0	0	1	1	1
	Total		41	2	0	0	43	1	0	10	11	54
Pendleton	_	Adult Female	3	0	0	0	3	0	0	0	0	3
County		Adult Male	5	0	0	0	5	0	1	0	1	6
		Juvenile Male	2	0	0	0	2	0	0	0	0	2
		Total	10	0	0	0	10	0	1	0	1	11
	Total		10	0	0	0	10	0	1	0	1	11
Pleasants County	Pleasants Co SO	Adult Female	1	0	0	0	1	0	0	0	0	1
County		Total	1	0	0	0	1	0	0	0	0	1
	Total		1	0	0	0	1	0	0	0	0	1
	Marlinton PD	Adult Female	1	0	0	0	1	0	0	0	0	1
		Adult Male	1	0	0	0	1	0	0	0	0	1
		Total	2	0	0	0	2	0	0	0	0	2
	Marlinton SP	Adult Female	2	0	0	0	2	0	0	0	0	2

			Crimes Ag Persons	jainst				Crimes Ag Property	jainst			Total
			Assault Offenses	Forcible Sex Offenses	Murder	Other Crimes Against Persons	Total	Burglary/ B&E	Larceny	Other Crimes Against Property	Total	
	Marlinton SP	Adult Male	7	0	0	0	7	0	1	1	2	9
Pocahontas County		Juvenile Female	2	0	0	0	2	0	0	0	0	2
		Total	11	0	0	0	11	0	1	1	2	13
	Pocahontas Co SO	Adult Female	1	0	0	0	1	0	0	1	1	2
	C0 S0	Adult Male	1	0	0	0	1	0	0	0	0	1
		Total	2	0	0	0	2	0	0	1	1	3
	Total		15	0	0	0	15	0	1	2	3	18
Preston	Preston	Adult Male	0	0	0	0	0	0	0	2	2	2
County		Total	0	0	0	0	0	0	0	2	2	2
		Adult Female	0	0	0	0	0	1	1	1	3	3
		Adult Male	1	0	0	0	1	0	0	0	0	1
		Total	1	0	0	0	1	1	1	1	3	4
	Preston Co SO	Adult Female	0	0	0	0	0	1	1	1	3	3
	30	Adult Male	6	0	0	0	6	2	1	0	3	9
		Total	6	0	0	0	6	3	2	1	6	12
	Rowlesburg PD	Juvenile Male	1	0	0	0	1	0	0	0	0	1
		Total	1	0	0	0	1	0	0	0	0	1
	Total		8	0	0	0	8	4	3	4	11	19
Putnam	Hurricane PD	Adult Female	0	0	0	0	0	0	2	1	3	3

			Crimes Ag Persons	jainst				Crimes Ag Property	gainst			Total
			Assault Offenses	Forcible Sex Offenses	Murder	Other Crimes Against Persons	Total	Burglary/ B&E	Larceny	Other Crimes Against Property	Total	
Putnam	Hurricane PD	Adult Male	2	0	0	0	2	0	0	1	1	3
County		Juvenile Male	2	0	0	0	2	0	0	0	0	2
		Total	4	0	0	0	4	0	2	2	4	8
	Putnam Co SO	Adult Female	3	0	0	0	3	0	1	4	5	8
	50	Adult Male	17	2	0	0	19	0	3	5	8	27
		Juvenile Male	2	0	0	0	2	0	0	1	1	3
		Total	22	2	0	0	24	0	4	10	14	38
	Teays Valley SP	Adult Female	1	0	0	0	1	0	1	0	1	2
	56	Adult Male	1	0	0	0	1	0	0	0	0	1
		Juvenile Male	3	0	0	0	3	0	1	0	1	4
		Total	5	0	0	0	5	0	2	0	2	7
	Winfield PD	Juvenile Male	1	0	0	0	1	0	0	0	0	1
		Total	1	0	0	0	1	0	0	0	0	1
	Winfield SP	Adult Male	2	0	0	0	2	0	0	0	0	2
		Juvenile Male	2	0	0	0	2	0	0	0	0	2
		Total	4	0	0	0	4	0	0	0	0	4
	Total		36	2	0	0	38	0	8	12	20	58
Raleigh County	Beckley PD	Adult Female	20	0	0	0	20	0	2	1	3	23
		Adult Male	27	0	0	0	27	0	1	5	6	33

			Crimes Against Persons Crimes Against Property						gainst			Total
			Assault Offenses	Forcible Sex Offenses	Murder	Other Crimes Against Persons	Total	Burglary/ B&E	Larceny	Other Crimes Against Property	Total	
Raleigh	Beckley PD	Juvenile Female	6	0	0	0	6	0	0	0	0	6
County		Juvenile Male	17	0	0	0	17	0	1	1	2	19
		Total	70	0	0	0	70	0	4	7	11	81
	Beckley SP	Adult Female	1	0	0	0	1	0	0	0	0	1
		Adult Male	4	0	0	0	4	1	1	2	4	8
		Juvenile Female	2	0	0	0	2	0	0	0	0	2
		Total	7	0	0	0	7	1	1	2	4	11
	FIRE MARSHAL - Raleigh	Adult Male	0	0	0	0	0	0	0	1	1	1
		Total	0	0	0	0	0	0	0	1	1	1
	Raleigh Co SO	Adult Female	3	0	0	0	3	0	0	0	0	3
		Adult Male	10	0	0	0	10	0	1	0	1	11
		Total	13	0	0	0	13	0	1	0	1	14
	Total		90	0	0	0	90	1	6	10	17	107
Randolph County	Elkins PD	Adult Female	2	0	0	0	2	0	1	0	1	3
County		Adult Male	4	0	0	0	4	3	2	5	10	14
		Juvenile Male	4	1	0	0	5	0	0	1	1	6
		Total	10	1	0	0	11	3	3	6	12	23
	Elkins SP	Adult Female	3	0	0	0	3	0	0	2	2	5
		Adult Male	7	0	0	0	7	0	2	2	4	11

			Crimes Ag Persons	jainst				Crimes Ag Property	gainst			Total
			Assault Offenses	Forcible Sex Offenses	Murder	Other Crimes Against Persons	Total	Burglary/ B&E	Larceny	Other Crimes Against Property	Total	
Randolph	Elkins SP	Juvenile Male	3	0	0	0	3	0	0	0	0	3
County		Total	13	0	0	0	13	0	2	4	6	19
	Randolph Co SO	Adult Female	1	0	0	0	1	0	0	0	0	1
	30	Total	1	0	0	0	1	0	0	0	0	1
	Total		24	1	0	0	25	3	5	10	18	43
Ritchie County	Harrisville SP	Adult Male	0	0	0	0	0	0	0	1	1	1
		Total	0	0	0	0	0	0	0	1	1	1
	Ritchie Co	Adult Male	1	0	0	0	1	0	0	0	0	1
	SO .	Total	1	0	0	0	1	0	0	0	0	1
	Total		1	0	0	0	1	0	0	1	1	2
Roane County	Roane Co SO	Adult Female	1	0	0	0	1	0	0	1	1	2
County		Adult Male	4	0	0	0	4	0	0	1	1	5
		Total	5	0	0	0	5	0	0	2	2	7
	Spencer PD	Adult Male	0	0	0	0	0	0	0	1	1	1
		Juvenile Female	1	0	0	0	1	0	0	0	0	1
		Total	1	0	0	0	1	0	0	1	1	2
	Spencer SP	Adult Female	0	0	0	0	0	0	0	1	1	1
		Adult Male	2	0	0	0	2	0	0	0	0	2
		Total	2	0	0	0	2	0	0	1	1	3

			Crimes Ag Persons	gainst				Crimes Ag Property	gainst			Total
			Assault Offenses	Forcible Sex Offenses	Murder	Other Crimes Against Persons	Total	Burglary/ B&E	Larceny	Other Crimes Against Property	Total	
Roane	Total		8	0	0	0	8	0	0	4	4	12
Summers	Hinton PD	Adult Male	1	0	0	0	1	0	0	0	0	1
County		Total	1	0	0	0	1	0	0	0	0	1
	Summers Co	Adult Male	2	0	0	0	2	0	0	0	0	2
	SO	Juvenile Female	1	0	0	0	1	0	0	0	0	1
		Juvenile Male	0	0	0	0	0	0	0	2	2	2
		Total	3	0	0	0	3	0	0	2	2	5
	Total		4	0	0	0	4	0	0	2	2	6
Tucker	Parsons SP	Adult Male	4	0	0	0	4	0	0	0	0	4
County		Juvenile Male	1	0	0	0	1	0	0	0	0	1
		Total	5	0	0	0	5	0	0	0	0	5
	Tucker Co SO	Adult Female	0	0	0	0	0	0	1	0	1	1
	30	Adult Male	7	0	0	0	7	0	0	1	1	8
		Total	7	0	0	0	7	0	1	1	2	9
	Total		12	0	0	0	12	0	1	1	2	14
Tyler County	Tyler Co SO	Adult Male	1	0	0	0	1	0	0	0	0	1
County		Total	1	0	0	0	1	0	0	0	0	1
	Total		1	0	0	0	1	0	0	0	0	1
Upshur	Buckhannon	Adult Female	3	0	0	0	3	0	0	1	1	4

			Crimes Ag Persons									Total
			Assault Offenses	Forcible Sex Offenses	Murder	Other Crimes Against Persons	Total	Burglary/ B&E	Larceny	Other Crimes Against Property	Total	
Upshur	Buckhannon	Adult Male	8	0	0	0	8	0	1	3	4	12
County	PD	Juvenile Male	0	0	0	0	0	0	0	1	1	1
		Total	11	0	0	0	11	0	1	5	6	17
	Buckhannon SP	Adult Female	2	0	0	0	2	0	0	0	0	2
	Ji	Adult Male	6	0	0	0	6	0	0	0	0	6
		Juvenile Female	1	0	0	0	1	0	0	0	0	1
		Juvenile Male	0	1	0	0	1	0	0	0	0	1
		Total	9	1	0	0	10	0	0	0	0	10
	Upshur Co SO	Adult Male	3	0	0	0	3	0	0	1	1	4
	30	Juvenile Female	2	0	0	0	2	0	0	0	0	2
		Juvenile Male	2	0	0	0	2	0	0	0	0	2
		Total	7	0	0	0	7	0	0	1	1	8
	Total		27	1	0	0	28	0	1	6	7	35
Wayne County	Ceredo PD	Adult Female	0	0	0	0	0	0	0	1	1	1
County		Adult Male	0	0	0	0	0	0	1	0	1	1
		Total	0	0	0	0	0	0	1	1	2	2
	Kenova PD	Adult Male	2	0	0	0	2	0	0	0	0	2
		Juvenile Male	1	0	0	0	1	0	0	0	0	1
		Total	3	0	0	0	3	0	0	0	0	3

			Crimes Ag Persons	Crimes Against Persons Crimes Against Property								Total
			Assault Offenses	Forcible Sex Offenses	Murder	Other Crimes Against Persons	Total	Burglary/ B&E	Larceny	Other Crimes Against Property	Total	
Wayne	Wayne Co	Adult Female	5	0	0	0	5	0	0	0	0	5
County	so	Adult Male	17	0	0	0	17	0	2	0	2	19
		Juvenile Male	3	0	0	0	3	0	0	0	0	3
		Total	25	0	0	0	25	0	2	0	2	27
	Wayne PD	Adult Female	1	0	0	0	1	0	0	0	0	1
		Adult Male	2	0	0	0	2	1	0	0	1	3
		Total	3	0	0	0	3	1	0	0	1	4
		Adult Female	2	0	0	0	2	0	0	1	1	3
		Adult Male	9	0	0	0	9	1	2	1	4	13
		Juvenile Male	1	0	0	0	1	0	0	0	0	1
		Total	12	0	0	0	12	1	2	2	5	17
	Total		43	0	0	0	43	2	5	3	10	53
Webster	FIRE MARSHAL -	Adult Male	0	0	0	0	0	0	0	1	1	1
County	WEBSTER	Total	0	0	0	0	0	0	0	1	1	1
	Upperglade SP	Adult Male	2	0	0	0	2	0	1	1	2	4
	55	Juvenile Female	1	0	0	0	1	0	0	0	0	1
		Juvenile Male	2	0	0	0	2	0	0	0	0	2
		Total	5	0	0	0	5	0	1	1	2	7
	Total	•	5	0	0	0	5	0	1	2	3	8

			Crimes Ag Persons	gainst				Crimes Ag Property	gainst			Total
			Assault Offenses	Forcible Sex Offenses	Murder	Other Crimes Against Persons	Total	Burglary/ B&E	Larceny	Other Crimes Against Property	Total	
Wetzel	Hundred SP	Adult Male	1	0	0	0	1	0	2	0	2	3
County		Juvenile Female	1	0	0	0	1	0	0	0	0	1
		Total	2	0	0	0	2	0	2	0	2	4
	New Martinsville	Adult Female	3	0	0	0	3	0	1	1	2	5
	PD	Adult Male	4	0	0	0	4	0	0	0	0	4
		Total	7	0	0	0	7	0	1	1	2	9
	Paden City SP	Adult Female	0	0	0	0	0	0	0	1	1	1
	SF	Adult Male	2	0	0	0	2	0	0	0	0	2
		Total	2	0	0	0	2	0	0	1	1	3
	Total		11	0	0	0	11	0	3	2	5	16
Wirt County	Elizabeth SP	Adult Male	1	0	0	0	1	0	0	1	1	2
County		Juvenile Male	0	1	0	0	1	0	0	0	0	1
		Total	1	1	0	0	2	0	0	1	1	3
	Wirt Co SO	Adult Male	0	0	0	0	0	0	1	0	1	1
		Total	0	0	0	0	0	0	1	0	1	1
•	Total		1	1	0	0	2	0	1	1	2	4
Wood	Parkersburg PD	Adult Female	7	0	0	0	7	0	1	0	1	8
		Adult Male	13	0	0	0	13	1	5	5	11	24
		Juvenile Female	3	0	0	0	3	0	2	0	2	5

			Crimes Ag Persons	gainst				Crimes Ag Property	gainst			Total
			Assault Offenses	Forcible Sex Offenses	Murder	Other Crimes Against Persons	Total	Burglary/ B&E	Larceny	Other Crimes Against Property	Total	
Wood	Parkersburg	Juvenile Male	6	4	0	0	10	0	1	0	1	11
County	PD	Total	29	4	0	0	33	1	9	5	15	48
	Parkersburg SP	Adult Male	0	0	0	0	0	0	0	1	1	1
	Si .	Total	0	0	0	0	0	0	0	1	1	1
	Vienna PD	Adult Female	2	0	0	0	2	0	2	0	2	4
		Adult Male	7	0	0	0	7	0	1	0	1	8
		Juvenile Male	7	0	0	0	7	0	0	0	0	7
		Total	16	0	0	0	16	0	3	0	3	19
	Williamstown PD	Adult Female	1	0	0	0	1	0	0	0	0	1
		Juvenile Male	1	0	0	0	1	0	0	0	0	1
		Total	2	0	0	0	2	0	0	0	0	2
	Wood Co SO	Adult Female	9	0	0	0	9	0	0	3	3	12
		Adult Male	27	0	0	0	27	5	4	1	10	37
		Juvenile Female	3	0	0	0	3	0	0	0	0	3
		Juvenile Male	4	0	0	0	4	0	0	0	0	4
		Total	43	0	0	0	43	5	4	4	13	56
	Total		90	4	0	0	94	6	16	10	32	126
County	FIRE MARSHAL -	Adult Male	0	0	0	0	0	0	0	1	1	1
	Wyoming	Total	0	0	0	0	0	0	0	1	1	1

			Crimes Ag Persons	gainst				Crimes Ag Property	jainst			Total
			Assault Offenses	Forcible Sex Offenses	Murder	Other Crimes Against Persons	Total	Burglary/ B&E	Larceny	Other Crimes Against Property	Total	
Wyoming	Jesse SP	Adult Male	0	0	0	0	0	0	1	0	1	1
County		Total	0	0	0	0	0	0	1	0	1	1
	Oceana PD	Adult Female	1	0	0	0	1	0	0	0	0	1
		Adult Male	0	0	0	0	0	1	0	0	1	1
		Juvenile Male	3	0	0	0	3	0	0	0	0	3
		Total	4	0	0	0	4	1	0	0	1	5
	Pineville PD	Juvenile Male	1	0	0	0	1	0	0	0	0	1
		Total	1	0	0	0	1	0	0	0	0	1
	Wyoming Co SO	Adult Female	1	0	0	0	1	0	0	0	0	1
	30	Adult Male	5	0	0	0	5	0	0	0	0	5
		Total	6	0	0	0	6	0	0	0	0	6
	Total		11	0	0	0	11	1	1	1	3	14
Total	otal		1,950	26	2	8	1,986	96	216	373	685	2,671

Offenses (Group "A") by Agency

2003

COUNTY	
AGEN	CY
	OFFENSE CATEGORY
	OFFENSE

OF OFFENSES

arbour	County	TOTAL			441
ı	Barbour Co SO		TOTAL	48	
•	ASSAULT OFFENSES				6
	Aggravated Assault				2
		Simple Assault			4
	BURGLARY/BREAKING & ENTERING Burglary/Breaking & Entering LARCENY/THEFT OFFENSES				11
					11
					9
		All Other Larceny			5
		Theft From Building	ı		2
	Theft From Motor Vehicle				2
	DESTRUCTION/DAMAGE/VANDALISM OF PROPERTY				22
	Destruction/Damage/Vandalism of Property				22
1	DNR - 1 - Bark	oour	TOTAL	1	
•	WEAPON LAW VIOLATIONS				1
	Weapon Law Violations				1
ı	FIRE MARSH	AL - Barbour	TOTAL	1	
•	ARSON				1
		Arson			1

2003

	- V
COUNT	l T

AGENCY

OFFENSE CATEGORY

OFFENSE

Philippi PD	TOTAL	240
ASSAULT OFFE	NSES	68
Aggravated	l Assault	12
Intimidation	n	16
Simple Ass	ault	40
BURGLARY/BRI	EAKING & ENTERING	39
Burglary/B	reaking & Entering	39
LARCENY/THEF	T OFFENSES	70
All Other La	arceny	1
Shoplifting		13
Theft From	Building	25
Theft From	Motor Vehicle	31
MOTOR VEHICL	E THEFT	4
Motor Vehi	cle Theft	4
ARSON		1
Arson		1
COUNTERFEITI	NG/FORGERY	6
Counterfeit	ing/Forgery	6
DESTRUCTION/	DAMAGE/VANDALISM OF PROPERTY	43
Destruction	n/Damage/Vandalism of Property	43
FRAUD OFFENS	SES	2
False Prete	enses/Swindle/Confidence Game	2
DRUG/NARCOT	IC OFFENSES	5
Drug/Narco	otic Violations	5
WEAPON LAW \	/IOLATIONS	2
Weapon La	w Violations	2

2003

OF OFFENSES

19

4.256

$\overline{}$	$\overline{}$	П	N	_	<u></u>
U	U	u	IN		T

Berkeley

AGENCY

Philippi SP

OFFENSE CATEGORY

OFFENSE

BURGLARY/BREAKING & ENTERING

Drug/Narcotic Violations
WEAPON LAW VIOLATIONS
Weapon Law Violations

County TOTAL

TOTAL 168 **SEX OFFENSES, FORCIBLE** 5 Forcible Fondling 2 Forcible Rape 3 **ASSAULT OFFENSES** 36 **Aggravated Assault** 7 Intimidation 9 Simple Assault 21

2003

	- V
COUNT	l T

AGENCY

OFFENSE CATEGORY

OFFENSE

erkeley Co SO	TOTAL	839
SEX OFFENSES, FO	PRCIBLE	11
Forcible Fondli	ng	7
Forcible Rape		2
Forcible Sodon	пу	1
Sexual Assault	With An Object	1
SEX OFFENSES, NO	ONFORCIBLE	1
Statutory Rape		1
ASSAULT OFFENSE	S	55
Aggravated Ass	sault	21
Intimidation		21
Simple Assault		13
ROBBERY		5
Robbery		5
BURGLARY/BREAK	ING & ENTERING	145
Burglary/Break	ing & Entering	145
LARCENY/THEFT O	FFENSES	469
All Other Larce	ny	439
Shoplifting		11
Theft From Bui	lding	2
Theft From Mot	or Vehicle	13
Theft of Motor \	Vehicle Parts/Accessories	4
MOTOR VEHICLE T	HEFT	36
Motor Vehicle 1	Theft The state of	36
ARSON		2
Arson		2
COUNTERFEITING/	FORGERY	10
Counterfeiting/	Forgery	10
DESTRUCTION/DAM	MAGE/VANDALISM OF PROPERTY	90
Destruction/Da	mage/Vandalism of Property	90
EMBEZZLEMENT		1
Embezzlement		1
FRAUD OFFENSES		11
	omatic Teller Fraud	3
	s/Swindle/Confidence Game	8
STOLEN PROPERT		1
Stolen Property	Offenses	1

2003

AGENCY OFFENSE CATEGORY OFFENSE		
		# OF OFFENSES
DRUG/NARCOTIC O	FFENSES	1
Drug/Narcotic V	iolations	1
WEAPON LAW VIOL	ATIONS	1
Weapon Law Vio	olations	1
DNR - 2 - Berkeley	TOTAL	3
DRUG/NARCOTIC O	FFENSES	2
Drug/Narcotic V	iolations	•

WEAPON LAW VIOLATIONS
Weapon Law Violations

2003

	- V
COUNT	l T

AGENCY

OFFENSE CATEGORY

OFFENSE

Martinsburg PD	TOTAL	2,027
SEX OFFENSES, FO	RCIBLE	21
Forcible Fondlin	ng	10
Forcible Rape		5
Forcible Sodom	у	5
Sexual Assault	With An Object	1
SEX OFFENSES, NO	NFORCIBLE	2
Statutory Rape		2
ASSAULT OFFENSE	S	361
Aggravated Ass	ault	61
Intimidation		41
Simple Assault		269
KIDNAPING/ABDUC	TION	4
Kidnaping/Abdu	iction	4
ROBBERY		33
Robbery		33
BURGLARY/BREAK	ING & ENTERING	140
Burglary/Breaki	ng & Entering	140
LARCENY/THEFT O	FFENSES	929
All Other Larcer	ny	390
Shoplifting		288
Theft From Moto	or Vehicle	251
MOTOR VEHICLE TH	I EFT	54
Motor Vehicle T	heft	54
ARSON		3
Arson		3
COUNTERFEITING/F	ORGERY	90
Counterfeiting/F	• •	90
	IAGE/VANDALISM OF PROPERTY	145
Destruction/Dar	nage/Vandalism of Property	145
EMBEZZLEMENT		15
Embezzlement		15
FRAUD OFFENSES		57
Credit Card/Aut	omatic Teller Fraud	11
False Pretenses	/Swindle/Confidence Game	46
STOLEN PROPERTY	OFFENSES	32
Stolen Property	Offenses	32

AGENCY OFFENSE CATEGORY	
OFFENSE	
	# OF OFFENSES
DRUG/NARCOTIC OFFENSES	105
Drug Equipment Violations	1
Drug/Narcotic Violations	104
WEAPON LAW VIOLATIONS	26
Weapon Law Violations	26

2003

	- V
COUNT	l T

AGENCY

OFFENSE CATEGORY

OFFENSE

Martinsburg SP	TOTAL	1,623
HOMICIDE OFFENSES		2
Murder and Nonneg	gligent Manslaughter	2
SEX OFFENSES, FORC	IBLE	14
Forcible Fondling		9
Forcible Rape		1
Forcible Sodomy		4
SEX OFFENSES, NONF	ORCIBLE	3
Incest		1
Statutory Rape		2
ASSAULT OFFENSES		328
Aggravated Assault	t	73
Intimidation		52
Simple Assault		207
KIDNAPING/ABDUCTIO	N	2
Kidnaping/Abduction	on	2
ROBBERY		10
Robbery		10
BURGLARY/BREAKING	& ENTERING	199
Burglary/Breaking	& Entering	199
LARCENY/THEFT OFFE	ENSES	485
All Other Larceny		62
Purse-snatching		1
Shoplifting		20
Theft From Building	9	122
Theft From Coin Op	perated Machine or Device	1
Theft From Motor V	ehicle	92
Theft of Motor Vehi	cle Parts/Accessories	196
MOTOR VEHICLE THEF	T	98
Motor Vehicle Theft	t	98
ARSON		3
Arson		3
COUNTERFEITING/FOR	RGERY	58
Counterfeiting/Forg	jery	58
DESTRUCTION/DAMAG	E/VANDALISM OF PROPERTY	213
Destruction/Damag	e/Vandalism of Property	213

2003

	v
COUNT	1

AGENCY

OFFENSE CATEGORY

OFFENSE

	# OF OFFENSES
EMBEZZLEMENT	3
Embezzlement	3
FRAUD OFFENSES	40
Credit Card/Automatic Teller Fraud	7
False Pretenses/Swindle/Confidence Game	31
Impersonation	2
STOLEN PROPERTY OFFENSES	20
Stolen Property Offenses	20
DRUG/NARCOTIC OFFENSES	115
Drug Equipment Violations	16
Drug/Narcotic Violations	101
PORNOGRAPHY/OBSCENE MATERIAL	1
Pornography/Obscene Material	1
WEAPON LAW VIOLATIONS	14
Weapon Law Violations	14
tf EASTERN PANHANDLE DRUG & VTOTAL	13
DRUG/NARCOTIC OFFENSES	12
Drug/Narcotic Violations	12
WEAPON LAW VIOLATIONS	1
Weapon Law Violations	1
Boone County TOTAL	644

2003

~	$\overline{}$	П	N	T	V
U	v	u	IN		I

AGENCY

OFFENSE CATEGORY

OFFENSE

OF OFFENSES 147 **Boone Co SO TOTAL ASSAULT OFFENSES** 58 **Aggravated Assault** 7 Intimidation 21 Simple Assault 30 **BURGLARY/BREAKING & ENTERING** 18 **Burglary/Breaking & Entering** 18 LARCENY/THEFT OFFENSES 33 **All Other Larceny** 23 **Shoplifting** Theft From Building **Theft From Motor Vehicle MOTOR VEHICLE THEFT Motor Vehicle Theft ARSON** Arson **DESTRUCTION/DAMAGE/VANDALISM OF PROPERTY** 29 **Destruction/Damage/Vandalism of Property** 29 **Danville PD TOTAL** 15 **ASSAULT OFFENSES** Simple Assault **BURGLARY/BREAKING & ENTERING Burglary/Breaking & Entering** LARCENY/THEFT OFFENSES **All Other Larceny Purse-snatching** Theft From Building Theft of Motor Vehicle Parts/Accessories MOTOR VEHICLE THEFT **Motor Vehicle Theft DRUG/NARCOTIC OFFENSES** 2 **Drug/Narcotic Violations WEAPON LAW VIOLATIONS** 1 **Weapon Law Violations**

2003

COUNTY

AGENCY

OFFENSE CATEGORY

OFFENSE

Danville SP	TOTAL	351
SEX OFFENS	SES, FORCIBLE	1
Forcible	e Fondling	1
ASSAULT OF	FFENSES	73
Aggrav	ated Assault	12
Intimida	ation	7
Simple	Assault	55
KIDNAPING/	ABDUCTION	1
Kidnap	ing/Abduction	1
BURGLARY/	BREAKING & ENTERING	30
Burglar	ry/Breaking & Entering	30
LARCENY/TH	HEFT OFFENSES	122
All Othe	er Larceny	67
Shoplif	ting	2
Theft F	rom Building	3
Theft F	rom Coin Operated Machine or Device	1
Theft F	rom Motor Vehicle	6
Theft of	f Motor Vehicle Parts/Accessories	43
MOTOR VEH	ICLE THEFT	13
Motor \	/ehicle Theft	13
ARSON		1
Arson		1
COUNTERFE	EITING/FORGERY	7
Counte	rfeiting/Forgery	7
DESTRUCTION	ON/DAMAGE/VANDALISM OF PROPERTY	51
Destruc	ction/Damage/Vandalism of Property	51
FRAUD OFFI	ENSES	3
False P	retenses/Swindle/Confidence Game	2
Imperso	onation	1
STOLEN PRO	OPERTY OFFENSES	2
Stolen	Property Offenses	2
DRUG/NARC	OTIC OFFENSES	41
Drug/N	arcotic Violations	41
WEAPON LA	W VIOLATIONS	5
Weano	n I aw Violations	-

2003

00	<u> </u>	NI.	ΓV
CU	טי	I	IT

AGENCY

OFFENSE CATEGORY

OFFENSE

	# (OF OFFENSES
DNR - 4 - Boone	TOTAL	2
DRUG/NARCOTIC OFFE	NSES	2
Drug/Narcotic Violat	ions	2
FIRE MARSHAL - Boone	TOTAL	15
ARSON		15
Arson		15
Madison PD	TOTAL	21
ASSAULT OFFENSES		12
Aggravated Assault		1
Intimidation		2
Simple Assault		9
BURGLARY/BREAKING	& ENTERING	1
Burglary/Breaking &	Entering	1
LARCENY/THEFT OFFE	NSES	1
Theft From Building		1
MOTOR VEHICLE THEF	Γ	1
Motor Vehicle Theft		1
ARSON		1
Arson		1
DESTRUCTION/DAMAG	E/VANDALISM OF PROPERT	ΓY 3
Destruction/Damage	/Vandalism of Property	3
FRAUD OFFENSES		1
False Pretenses/Swi	ndle/Confidence Game	1
DRUG/NARCOTIC OFFE		1
Drug/Narcotic Violat	ions	1

2003

\sim	$\hat{}$		NI	τ	•
U	U	u	IN		r

AGENCY

OFFENSE CATEGORY

OFFENSE

Whitesville SP	TOTAL	130
SEX OFFENSES, F	ORCIBLE	
Forcible Fond	ling	
Sexual Assaul	lt With An Object	
ASSAULT OFFENS	SES	3
Aggravated As	ssault	
Intimidation		
Simple Assau	lt	2
ROBBERY		
Robbery		
BURGLARY/BREA	KING & ENTERING	1
Burglary/Brea	king & Entering	1
LARCENY/THEFT	OFFENSES	3
All Other Larc	eny	2
Theft From Mo	otor Vehicle	
Theft of Motor	Vehicle Parts/Accessories	
MOTOR VEHICLE	THEFT	
Motor Vehicle	Theft	
ARSON		
Arson		
COUNTERFEITING	/FORGERY	
Counterfeiting	g/Forgery	
DESTRUCTION/DA	MAGE/VANDALISM OF PROPERTY	2
Destruction/D	amage/Vandalism of Property	2
FRAUD OFFENSES		
False Pretens	es/Swindle/Confidence Game	
STOLEN PROPER		
Stolen Proper		
DRUG/NARCOTIC		1
Drug Equipme		
Drug/Narcotic		1
WEAPON LAW VIC		
Weapon Law \	Violations	
County TOTAL		31

2003

	- V
COUNT	l T

AGENCY

OFFENSE CATEGORY

OFFENSE

Braxton Co SO	TOTAL	161	
SEX OFFENSES, F	ORCIBLE		3
Forcible Fondl	ling		1
Forcible Rape			1
Forcible Sodo	my		1
SEX OFFENSES, N	ONFORCIBLE		1
Statutory Rape	9		1
ASSAULT OFFENS	ES		39
Aggravated As	sault		10
Intimidation			10
Simple Assaul	t		20
BURGLARY/BREAK	KING & ENTERING		25
Burglary/Breal	king & Entering		25
LARCENY/THEFT O	OFFENSES		45
All Other Larce	eny		37
Shoplifting			2
Theft From Co	in Operated Machine or Device		1
Theft From Mo	tor Vehicle		3
Theft of Motor	Vehicle Parts/Accessories		2
MOTOR VEHICLE 1	THEFT		10
Motor Vehicle	Theft		10
COUNTERFEITING	/FORGERY		1
Counterfeiting	/Forgery		1
DESTRUCTION/DA	MAGE/VANDALISM OF PROPERTY	•	23
Destruction/Da	amage/Vandalism of Property		23
FRAUD OFFENSES	3		3
False Pretense	es/Swindle/Confidence Game		3
DRUG/NARCOTIC (OFFENSES		3
Drug/Narcotic	Violations		3
WEAPON LAW VIO			7
Weapon Law V	/iolations		7
IRE MARSHAL - Braxton	TOTAL	6	
ARSON			6
Arson			

2003

	- V
COUNT	l T

AGENCY

OFFENSE CATEGORY

OFFENSE

Sutton SP	TOTAL	182
SEX OFFENSES, FORCI	BLE	1
Forcible Fondling		1
SEX OFFENSES, NONFO	ORCIBLE	1
Incest		1
ASSAULT OFFENSES		32
Aggravated Assault		7
Intimidation		2
Simple Assault		23
ROBBERY		2
Robbery		2
BURGLARY/BREAKING	& ENTERING	8
Burglary/Breaking &	Entering	8
LARCENY/THEFT OFFE	NSES	59
All Other Larceny		23
Shoplifting		7
Theft From Building		10
Theft From Coin Ope	erated Machine or Device	1
Theft From Motor Ve	ehicle	17
Theft of Motor Vehic	le Parts/Accessories	2
MOTOR VEHICLE THEF	г	10
Motor Vehicle Theft		10
ARSON		1
Arson		1
COUNTERFEITING/FOR	GERY	1
Counterfeiting/Forge	ery	1
DESTRUCTION/DAMAGI	E/VANDALISM OF PROPERTY	28
Destruction/Damage	/Vandalism of Property	28
EMBEZZLEMENT		1
Embezzlement		1
FRAUD OFFENSES		7
Credit Card/Automat	tic Teller Fraud	1
False Pretenses/Swi	ndle/Confidence Game	6
STOLEN PROPERTY OF	FENSES	1
Stolen Property Offe	enses	1
DRUG/NARCOTIC OFFE	NSES	26
Drug/Narcotic Violat	ions	26

COUNTY				
AGE	NCY			
7.02.		7		
	OFFENSE CATEGORY]		
	OFFENSE			
			# OF OFFENSE	S
	WEAPON LAW VIOLA	TIONS		3
	Weapon Law Viol	ations		3
Brooke	County TOTAL		3	87
Bro	ooke Co SO	TOTAL	182	
<u> </u>	SEX OFFENSES, FOR			1
	Forcible Fondling			1
	ASSAULT OFFENSES		,	47
	Aggravated Assa	ult		7
	Intimidation			1
	Simple Assault			39
	BURGLARY/BREAKIN	IG & ENTERING		34
	Burglary/Breaking	g & Entering		34
	LARCENY/THEFT OF	FENSES		31
	All Other Larceny	,		17
	Theft From Motor	Vehicle		14
	MOTOR VEHICLE THI	EFT .		7
	Motor Vehicle The	eft		7
	COUNTERFEITING/FO	RGERY		7
	Counterfeiting/Fo	rgery		7
	DESTRUCTION/DAMA	AGE/VANDALISM OF PRO	PERTY	32
	Destruction/Dama	age/Vandalism of Property		32
	EMBEZZLEMENT			1
	Embezzlement			1
	FRAUD OFFENSES			4
	Credit Card/Autor	matic Teller Fraud		1
	False Pretenses/S	Swindle/Confidence Game		3
	DRUG/NARCOTIC OF			11
	Drug/Narcotic Vic			11
	WEAPON LAW VIOLA			7
	Weapon Law Viol	ations		7
DN	R - 1 - Brooke	TOTAL	5	
	DRUG/NARCOTIC OF			4
	Drug/Narcotic Vic			4
	WEAPON LAW VIOLA			1
	Weapon Law Viol	ations		1

2003

AGENCY

OFFENSE CATEGORY

OFFENSE

OFFENSE	
	# OF OFFENSES
FIRE MARSHAL - Brooke TOTAL	1
ARSON	1
Arson	1
Follansbee PD TOTAL	108
HOMICIDE OFFENSES	1
Murder and Nonnegligent Manslaughter	1
SEX OFFENSES, FORCIBLE	2
Forcible Fondling	2
ASSAULT OFFENSES	32
Aggravated Assault	3
Intimidation	3
Simple Assault	26
KIDNAPING/ABDUCTION	1
Kidnaping/Abduction	1
ROBBERY	1
Robbery	1
BURGLARY/BREAKING & ENTERING	10
Burglary/Breaking & Entering	10
LARCENY/THEFT OFFENSES	20
All Other Larceny	1
Theft From Building	8
Theft From Coin Operated Machine or Device	1
Theft From Motor Vehicle	9
Theft of Motor Vehicle Parts/Accessories	1
MOTOR VEHICLE THEFT	3
Motor Vehicle Theft	3
COUNTERFEITING/FORGERY	2
Counterfeiting/Forgery	2
DESTRUCTION/DAMAGE/VANDALISM OF PROPE	ERTY 33
Destruction/Damage/Vandalism of Property	33
FRAUD OFFENSES	2
False Pretenses/Swindle/Confidence Game	2
DRUG/NARCOTIC OFFENSES	1
Drug/Narcotic Violations	1

2003

CO	IINTY
\mathbf{c}	O1111

AGENCY

OFFENSE CATEGORY

OFFENSE

Wellsburg PD	TOTAL	28
ASSAULT OFFENSES		5
Aggravated Assau	ult	3
Simple Assault		2
BURGLARY/BREAKIN	G & ENTERING	2
Burglary/Breaking	g & Entering	2
LARCENY/THEFT OFF	ENSES	8
All Other Larceny		3
Theft From Buildi	ng	1
Theft From Motor	Vehicle	4
DESTRUCTION/DAMA	GE/VANDALISM OF PROPERTY	13
Destruction/Dama	nge/Vandalism of Property	42

2003

	- V
COUNT	l T

AGENCY

OFFENSE CATEGORY

OFFENSE

Wellsburg SP	TOTAL	70
ASSAULT OFFENSES		24
Aggravated Assau	ult	7
Intimidation		8
Simple Assault		(
BURGLARY/BREAKIN	G & ENTERING	3
Burglary/Breaking	g & Entering	;
LARCENY/THEFT OFF	ENSES	11
All Other Larceny		(
Theft From Buildi	ng	
Theft of Motor Vel	hicle Parts/Accessories	:
MOTOR VEHICLE THE	FT	3
Motor Vehicle The	eft	;
COUNTERFEITING/FO	RGERY	2
Counterfeiting/Fo	rgery	2
DESTRUCTION/DAMA	GE/VANDALISM OF PROPERTY	10
Destruction/Dama	ge/Vandalism of Property	10
EMBEZZLEMENT		1
Embezzlement		•
FRAUD OFFENSES		8
Credit Card/Auton	natic Teller Fraud	•
False Pretenses/S	Swindle/Confidence Game	(
Impersonation		
DRUG/NARCOTIC OF	FENSES	
Drug/Narcotic Vio	lations	;
PORNOGRAPHY/OBS	CENE MATERIAL	1
Pornography/Obs	cene Material	•
WEAPON LAW VIOLA	TIONS	2
Weapon Law Viol	ations	2
I County TOTAL		9,808

2003

	- V
COUNT	l T

AGENCY

OFFENSE CATEGORY

OFFENSE

Barboursville PD	TOTAL	523
ASSAULT OFFENSE	S	48
Intimidation		1
Simple Assault		47
ROBBERY		2
Robbery		2
BURGLARY/BREAKI	NG & ENTERING	33
Burglary/Breakir	ng & Entering	33
LARCENY/THEFT OF	FENSES	278
All Other Larcen	у	52
Purse-snatching	l	2
Shoplifting		146
Theft From Build	ding	5
Theft From Coin	Operated Machine or Device	3
Theft From Moto	or Vehicle	47
Theft of Motor V	ehicle Parts/Accessories	23
MOTOR VEHICLE TH	IEFT	15
Motor Vehicle Ti	neft	15
ARSON		2
Arson		2
COUNTERFEITING/F	ORGERY	14
Counterfeiting/F	orgery	14
DESTRUCTION/DAM	AGE/VANDALISM OF PROPERTY	69
Destruction/Dan	nage/Vandalism of Property	69
EMBEZZLEMENT		10
Embezzlement		10
FRAUD OFFENSES		21
Credit Card/Auto	omatic Teller Fraud	8
False Pretenses	/Swindle/Confidence Game	13
DRUG/NARCOTIC OI	FFENSES	27
Drug Equipment	Violations	2
Drug/Narcotic V	iolations	27
WEAPON LAW VIOL	ATIONS	2
Weapon Law Vic	Nations	

2003


$\overline{}$	$\overline{}$	П	N	_	<u></u>
U	U	u	IN		T

AGENCY

OFFENSE CATEGORY

OFFENSE

Cabell Co SO	TOTAL	1,499	
HOMICIDE OFFENS	SES		1
Murder and No	onnegligent Manslaughter		1
SEX OFFENSES, F	ORCIBLE		1
Forcible Fond	ling		1
ASSAULT OFFENS	ES	1	2
Aggravated As	ssault		2
Simple Assaul	t	•	10
ROBBERY		1	0
Robbery		•	10
BURGLARY/BREA	KING & ENTERING	8	8
Burglary/Brea	king & Entering	8	88
LARCENY/THEFT	OFFENSES	77	9
All Other Larc	eny	55	59
Purse-snatchi	ng		2
Shoplifting		4	12
Theft From Bu	ilding		3
Theft From Mo	otor Vehicle	17	70
Theft of Motor	Vehicle Parts/Accessories		3
MOTOR VEHICLE	THEFT	4	9
Motor Vehicle	Theft	4	19
ARSON			2
Arson			2
COUNTERFEITING	/FORGERY	2	5
Counterfeiting	/Forgery	2	25
DESTRUCTION/DA	MAGE/VANDALISM OF PROPERTY	52	4
Destruction/Da	amage/Vandalism of Property	52	24
EMBEZZLEMENT			6
Embezzlemen	t		6
FRAUD OFFENSES	6		1
False Pretense	es/Swindle/Confidence Game		1
DRUG/NARCOTIC			1
Drug/Narcotic	Violations		1
ONR - 5 - Cabell	TOTAL	4	
DRUG/NARCOTIC	OFFENSES		4
Drug/Narcotic	Violations		4



2003

	- V
COUNT	l T

AGENCY

OFFENSE CATEGORY

OFFENSE

untington PD TOTAL	6,793
HOMICIDE OFFENSES	į.
Murder and Nonnegligent Manslaughter	4
Negligent Manslaughter	•
SEX OFFENSES, FORCIBLE	62
Forcible Fondling	18
Forcible Rape	38
Forcible Sodomy	
Sexual Assault With An Object	
SEX OFFENSES, NONFORCIBLE	ţ
Incest	•
Statutory Rape	4
ASSAULT OFFENSES	997
Aggravated Assault	108
Intimidation	3:
Simple Assault	850
KIDNAPING/ABDUCTION	g
Kidnaping/Abduction	9
ROBBERY	135
Robbery	135
BURGLARY/BREAKING & ENTERING	1,011
Burglary/Breaking & Entering	1,01
LARCENY/THEFT OFFENSES	2,331
All Other Larceny	1,290
Pocket-picking	•
Purse-snatching	8
Shoplifting	17
Theft From Building	1:
Theft From Motor Vehicle	839
Theft of Motor Vehicle Parts/Accessories	10
MOTOR VEHICLE THEFT	302
Motor Vehicle Theft	302
ARSON	22
Arson	2:
BRIBERY	1
Bribery	

2003

OF OFFENSES

45

45

21

21

	11117/
(:()	IINIY
\mathbf{v}	O1411

AGENCY

OFFENSE CATEGORY

OFFENSE

PROSTITUTION OFFENSES

WEAPON LAW VIOLATIONS

Weapon Law Violations

Prostitution

COUNTERFEITING/FORGERY 191 Counterfeiting/Forgery 191 **DESTRUCTION/DAMAGE/VANDALISM OF PROPERTY** 1,203 **Destruction/Damage/Vandalism of Property** 1,203 **EMBEZZLEMENT** 14 **Embezzlement** 14 **FRAUD OFFENSES 79 Credit Card/Automatic Teller Fraud** 5 False Pretenses/Swindle/Confidence Game 74 STOLEN PROPERTY OFFENSES 4 **Stolen Property Offenses DRUG/NARCOTIC OFFENSES** 356 **Drug Equipment Violations** 37 **Drug/Narcotic Violations** 319

2003

	- V
COUNT	l T

AGENCY

OFFENSE CATEGORY

OFFENSE

untington SP	TOTAL	860
SEX OFFENSES, FO	ORCIBLE	8
Forcible Fondli	ing	6
Sexual Assault	: With An Object	2
SEX OFFENSES, NO	ONFORCIBLE	1
Incest		1
ASSAULT OFFENS		107
Aggravated As	sault	9
Intimidation		25
Simple Assault	t	73
KIDNAPING/ABDUC	CTION	1
Kidnaping/Abd	luction	1
ROBBERY		1
Robbery		1
BURGLARY/BREAK	(ING & ENTERING	69
Burglary/Break	king & Entering	69
LARCENY/THEFT C		387
All Other Larce	eny	90
Purse-snatchin	ng	18
Shoplifting		134
Theft From Bui	ilding	1
Theft From Mo	tor Vehicle	37
Theft of Motor	Vehicle Parts/Accessories	107
MOTOR VEHICLE T	HEFT	28
Motor Vehicle	Theft	28
COUNTERFEITING/	FORGERY	46
Counterfeiting/	/Forgery	46
	MAGE/VANDALISM OF PROPERTY	66
Destruction/Da	mage/Vandalism of Property	66
EMBEZZLEMENT		7
Embezzlement		7
FRAUD OFFENSES		55
0.000.000	tomatic Teller Fraud	6
False Pretense	s/Swindle/Confidence Game	43
Impersonation		6
Wire Fraud		4

2003

AGENCY OFFENSE CATEGORY OFFENSE	
	# OF OFFENSES
STOLEN PROPERTY OFFENSES	8
Stolen Property Offenses	8
DRUG/NARCOTIC OFFENSES	69
Drug Equipment Violations	1
Drug/Narcotic Violations	68
WEADON LAW VIOLATIONS	•

Weapon Law Violations

2003

	- V
COUNT	l T

AGENCY

OFFENSE CATEGORY

OFFENSE

Marshall Univ Police	TOTAL	228
ASSAULT OFFENSE	S	18
Aggravated Ass	ault	1
Intimidation		12
Simple Assault		5
ROBBERY		1
Robbery		1
BURGLARY/BREAKI	NG & ENTERING	12
Burglary/Breakii	ng & Entering	12
LARCENY/THEFT OF	FFENSES	96
All Other Larcen	ny	8
Shoplifting		2
Theft From Build	ding	69
Theft From Coin	Operated Machine or Device	1
Theft From Moto	or Vehicle	16
MOTOR VEHICLE TH	IEFT	2
Motor Vehicle T	heft	2
ARSON		3
Arson		3
COUNTERFEITING/F	ORGERY	2
Counterfeiting/F	orgery	2
DESTRUCTION/DAM	AGE/VANDALISM OF PROPERTY	40
Destruction/Dan	nage/Vandalism of Property	40
FRAUD OFFENSES		3
False Pretenses	/Swindle/Confidence Game	3
STOLEN PROPERTY	OFFENSES	5
Stolen Property	Offenses	5
DRUG/NARCOTIC O		45
Drug/Narcotic V		45
WEAPON LAW VIOL		1
Weapon Law Vid	nlations	4

2003

AGENCY

OFFENSE CATEGORY

OFFENSE

	# OF OFFENSES
Milton PD TOTAL	103
SEX OFFENSES, NONFORCIBLE	1
Statutory Rape	1
ASSAULT OFFENSES	22
Aggravated Assault	9
Intimidation	2
Simple Assault	11
BURGLARY/BREAKING & ENTERING	7
Burglary/Breaking & Entering	7
LARCENY/THEFT OFFENSES	50
All Other Larceny	9
Pocket-picking	1
Theft From Building	16
Theft From Coin Operated Machine or Devic	e 7
Theft From Motor Vehicle	17
MOTOR VEHICLE THEFT	6
Motor Vehicle Theft	6
COUNTERFEITING/FORGERY	6
Counterfeiting/Forgery	6
DESTRUCTION/DAMAGE/VANDALISM OF PR	OPERTY 8
Destruction/Damage/Vandalism of Property	8
DRUG/NARCOTIC OFFENSES	3
Drug/Narcotic Violations	3
tf HUNTINGTON DRUG & VIO CRIMITOTAL	23
DRUG/NARCOTIC OFFENSES	23
Drug/Narcotic Violations	23
Calhoun County TOTAL	111
Calhoun Co SO TOTAL	3
ASSAULT OFFENSES	1
Aggravated Assault	1
DESTRUCTION/DAMAGE/VANDALISM OF PR	_
Destruction/Damage/Vandalism of Property	2
FIRE MARSHAL - Calhoun TOTAL	1
ARSON	1
Arson	1

2003

	- V
COUNT	l T

AGENCY

OFFENSE CATEGORY

OFFENSE

Grant	sville SP	TOTAL	118
	HOMICIDE OFFENSES		•
	Murder and Nonneglig	ent Manslaughter	
	SEX OFFENSES, FORCIBI	_E	4
	Forcible Fondling		
	Forcible Rape		
	ASSAULT OFFENSES		1
	Aggravated Assault		:
	Simple Assault		1
	ROBBERY		
	Robbery		
	BURGLARY/BREAKING &	ENTERING	10
	Burglary/Breaking & E	ntering	1
	LARCENY/THEFT OFFENS	SES	3
	All Other Larceny		2
	Shoplifting		
	Theft From Building		
	Theft From Coin Opera	ated Machine or Device	
	Theft From Motor Vehi	cle	;
	Theft of Motor Vehicle	Parts/Accessories	
	MOTOR VEHICLE THEFT		;
	Motor Vehicle Theft		;
	ARSON		
	Arson		
	COUNTERFEITING/FORGE	ERY	:
	Counterfeiting/Forgery	′	
		VANDALISM OF PROPERTY	20
	Destruction/Damage/V	andalism of Property	2
	FRAUD OFFENSES		
	False Pretenses/Swind	lle/Confidence Game	
	DRUG/NARCOTIC OFFENS		1
	Drug/Narcotic Violatio	ns	1
	County TOTAL		17:

2003

OF OFFENSES

COUNTY	
AGENCY	
OFF	ENSE CATEGORY
	OFFENSE

Clay Co SO **TOTAL** 13 5 **ASSAULT OFFENSES Aggravated Assault** 2 Simple Assault 3 **BURGLARY/BREAKING & ENTERING Burglary/Breaking & Entering** LARCENY/THEFT OFFENSES **All Other Larceny** Shoplifting Theft From Building **DESTRUCTION/DAMAGE/VANDALISM OF PROPERTY**

Destruction/Damage/Vandalism of Property

2003

\sim	$\hat{}$		NI	τ	•
U	U	u	IN		r

AGENCY

OFFENSE CATEGORY

OFFENSE

Clay SP	TOTAL	164	
	HOMICIDE OFFENSES		1
	Murder and Nonnegligent Manslaugh	ter	1
	SEX OFFENSES, FORCIBLE		7
	Forcible Fondling		3
	Sexual Assault With An Object		4
	SEX OFFENSES, NONFORCIBLE		1
	Statutory Rape		1
	ASSAULT OFFENSES		28
	Aggravated Assault		8
	Intimidation		1
	Simple Assault		19
	KIDNAPING/ABDUCTION		1
	Kidnaping/Abduction		1
	ROBBERY		1
	Robbery		1
	BURGLARY/BREAKING & ENTERING		29
	Burglary/Breaking & Entering		29
	LARCENY/THEFT OFFENSES		26
	All Other Larceny		14
	Theft From Building		1
	Theft From Motor Vehicle		8
	Theft of Motor Vehicle Parts/Accesso	ries	3
	MOTOR VEHICLE THEFT		17
	Motor Vehicle Theft		17
	ARSON		3
	Arson		3
	COUNTERFEITING/FORGERY		6
	Counterfeiting/Forgery		6
	DESTRUCTION/DAMAGE/VANDALISM	OF PROPERTY	21
	Destruction/Damage/Vandalism of Pr	operty	21
	FRAUD OFFENSES		5
	Credit Card/Automatic Teller Fraud		1
	False Pretenses/Swindle/Confidence	Game	3
	Impersonation		1
	STOLEN PROPERTY OFFENSES		3
	Stolen Property Offenses		3

2003

COUNTY	
AGENCY	
OFFENSE CATEGORY	
OFFENSE	
	# OF OFFENSES
DRUG/NARCOTIC OFFENSES	13
Drug/Narcotic Violations	13
WEAPON LAW VIOLATIONS	2
Weapon Law Violations	2
FIRE MARSHAL - Clay TOTAL	3
ARSON	3
Arson	3
Doddridge County TOTAL	155
West Union PD TOTAL	29
ASSAULT OFFENSES	6
Aggravated Assault	2
Intimidation	1
Simple Assault	3
BURGLARY/BREAKING & ENTERING	9
Burglary/Breaking & Entering	9
LARCENY/THEFT OFFENSES	4
All Other Larceny	3
Theft From Coin Operated Machine or Device	1
MOTOR VEHICLE THEFT	1
Motor Vehicle Theft	1
DESTRUCTION/DAMAGE/VANDALISM OF PROPE	RTY 5
Destruction/Damage/Vandalism of Property	5
FRAUD OFFENSES	1
False Pretenses/Swindle/Confidence Game	1
DRUG/NARCOTIC OFFENSES	1
Drug/Narcotic Violations	1
WEAPON LAW VIOLATIONS	2

Weapon Law Violations

2003

$\overline{}$	$\overline{}$	П	N	_	<u></u>
U	U	u	IN		T

AGENCY

OFFENSE CATEGORY

OFFENSE

We	est Union SP	TOTAL	129
	SEX OFFENSES, FORC	CIBLE	(
	Forcible Fondling		;
	Forcible Rape		3
	ASSAULT OFFENSES		31
	Aggravated Assaul	t	7
	Intimidation		
	Simple Assault		19
	BURGLARY/BREAKING	& ENTERING	10
	Burglary/Breaking	& Entering	10
	LARCENY/THEFT OFFE	ENSES	16
	All Other Larceny		13
	Shoplifting		2
	Theft From Motor V	/ehicle	1
	MOTOR VEHICLE THE	FT .	4
	Motor Vehicle Thef	t	4
	ARSON		1
	Arson		1
	COUNTERFEITING/FOR	RGERY	2
	Counterfeiting/Forg	gery	:
	DESTRUCTION/DAMAG	SE/VANDALISM OF PROPERTY	29
	Destruction/Damag	ge/Vandalism of Property	29
	FRAUD OFFENSES		2
	False Pretenses/Sv	vindle/Confidence Game	2
	DRUG/NARCOTIC OFF		2 1
	Drug/Narcotic Viola	ations	21
	WEAPON LAW VIOLAT		7
	Weapon Law Violat	tions	Ī
te	County TOTAL		1,378

2003

COUN	TY
	AGENCY

OFFENSE CATEGORY

OFFENSE

		# OF OFFENSES
Ansted PD	TOTAL	7
ASSAULT OFFENSE	S	
Intimidation		•
Simple Assault		•
BURGLARY/BREAKI	NG & ENTERING	1
Burglary/Breakir	ng & Entering	•
LARCENY/THEFT OF	FENSES	1
All Other Larcen	у	•
COUNTERFEITING/F	ORGERY	1
Counterfeiting/F	orgery	•
DESTRUCTION/DAM	AGE/VANDALISM OF PRO	PERTY 1
Destruction/Dan	nage/Vandalism of Property	•
FRAUD OFFENSES		1
Impersonation		•
DNR - 4 - Fayette	TOTAL	2
STOLEN PROPERTY	OFFENSES	- 2
Stolen Property	Offenses	:

2003

	- V
COUNT	l T

AGENCY

OFFENSE CATEGORY

OFFENSE

ayette Co SO	TOTAL	809
HOMICIDE OFFI	ENSES	2
Murder and	d Nonnegligent Manslaughter	2
SEX OFFENSES	S, FORCIBLE	10
Forcible Fo	ondling	5
Forcible Ra	аре	5
ASSAULT OFFE	NSES	185
Aggravated	d Assault	33
Intimidatio	n	15
Simple Ass	sault	138
KIDNAPING/ABI	DUCTION	3
Kidnaping/	Abduction	3
ROBBERY		2
Robbery		2
	EAKING & ENTERING	137
• •	reaking & Entering	137
LARCENY/THEF		182
All Other L	•	157
Purse-snat	· ·	1
Shoplifting		2
Theft From	Building	1
Theft From	Coin Operated Machine or Device	3
Theft From	Motor Vehicle	17
Theft of Mo	otor Vehicle Parts/Accessories	2
MOTOR VEHICL	E THEFT	23
Motor Vehi	cle Theft	23
ARSON		6
Arson		6
COUNTERFEITI		21
	ting/Forgery	21
	DAMAGE/VANDALISM OF PROPERTY	_00
	n/Damage/Vandalism of Property	203
FRAUD OFFENS	BES d/Automatic Teller Fraud	14
		1
	enses/Swindle/Confidence Game	13
	ERTY OFFENSES perty Offenses	6
Stoleli Pro	DELLY CHEHSES	6

2003

~	$\overline{}$	П	N	T	V
U	v	u	IN		I

AGENCY

OFFENSE CATEGORY

OFFENSE

	# OF OFFENSES
DRUG/NARCOTIC OFFENSES	7
Drug/Narcotic Violations	7
WEAPON LAW VIOLATIONS	6
Weapon Law Violations	6
Fayetteville PD TOTAL	55
ASSAULT OFFENSES	7
Intimidation	3
Simple Assault	4
LARCENY/THEFT OFFENSES	39
All Other Larceny	30
Theft From Building	6
Theft From Motor Vehicle	1
Theft of Motor Vehicle Parts/Accessories	2
DESTRUCTION/DAMAGE/VANDALISM OF PROPE	ERTY 7
Destruction/Damage/Vandalism of Property	7
STOLEN PROPERTY OFFENSES	1
Stolen Property Offenses	1
DRUG/NARCOTIC OFFENSES	1
Drug/Narcotic Violations	1
FIRE MARSHAL - Fayette TOTAL	10
ARSON	10
Arson	10
Gauley Bridge PD TOTAL	11
ASSAULT OFFENSES	2
Intimidation	1
Simple Assault	1
BURGLARY/BREAKING & ENTERING	1
Burglary/Breaking & Entering	1
LARCENY/THEFT OFFENSES	1
Theft From Building	1
DESTRUCTION/DAMAGE/VANDALISM OF PROPE	•
Destruction/Damage/Vandalism of Property	7

2003

\sim	HIN	ITV
UU	יוטי	1 I I

AGENCY

OFFENSE CATEGORY

OFFENSE

Gauley Bridge SP	TOTAL	98
SEX OFFENSES, FOR	CIBLE	1
Forcible Fondling		1
ASSAULT OFFENSES		21
Aggravated Assau	ılt	1
Intimidation		1
Simple Assault		19
BURGLARY/BREAKIN	G & ENTERING	13
Burglary/Breaking	& Entering	13
LARCENY/THEFT OFF	ENSES	29
All Other Larceny		15
Theft From Buildi	ng	1
Theft From Motor	Vehicle	12
Theft of Motor Vel	nicle Parts/Accessories	1
MOTOR VEHICLE THE	FT	5
Motor Vehicle The	ft	5
ARSON		1
Arson		1
DESTRUCTION/DAMA	GE/VANDALISM OF PROPERTY	21
Destruction/Dama	ge/Vandalism of Property	21
FRAUD OFFENSES		1
False Pretenses/S	windle/Confidence Game	1
DRUG/NARCOTIC OF	ENSES	4
Drug/Narcotic Vio	lations	4
WEAPON LAW VIOLA	TIONS	2
Weapon Law Viola	ations	

2003

~	$\overline{}$	П	N	T	V
U	v	u	IN		I

AGENCY

OFFENSE CATEGORY

OFFENSE

Montgomery PD	TOTAL	115
ASSAULT OFFENSES	<u> </u>	17
Aggravated Assa	ult	1
Intimidation		6
Simple Assault		10
BURGLARY/BREAKIN	NG & ENTERING	9
Burglary/Breakin	g & Entering	9
LARCENY/THEFT OF	FENSES	46
All Other Larceny	<i>(</i>	21
Shoplifting		6
Theft From Build	ing	5
Theft From Coin	Operated Machine or Device	1
Theft From Motor	r Vehicle	11
Theft of Motor Ve	ehicle Parts/Accessories	2
MOTOR VEHICLE TH	EFT	3
Motor Vehicle Th	eft	3
ARSON		1
Arson		1
DESTRUCTION/DAM/	AGE/VANDALISM OF PROPERTY	37
Destruction/Dam	age/Vandalism of Property	37
WEAPON LAW VIOLA	ATIONS	2
Weapon Law Vio	lations	2

2003

~	$\overline{}$	П	N	T	V
U	v	u	IN		I

AGENCY

OFFENSE CATEGORY

OFFENSE

Mount Hope PD	TOTAL	75
ASSAULT OFFENSES		22
Aggravated Assault		2
Intimidation		10
Simple Assault		10
BURGLARY/BREAKING	& ENTERING	4
Burglary/Breaking &	Entering	4
LARCENY/THEFT OFFEN	ISES	11
All Other Larceny		10
Shoplifting		1
Theft From Building		1
MOTOR VEHICLE THEFT	ī	2
Motor Vehicle Theft		2
COUNTERFEITING/FORG	GERY	1
Counterfeiting/Forge	ry	1
DESTRUCTION/DAMAGE	VANDALISM OF PROPERTY	15
Destruction/Damage	/Vandalism of Property	15
STOLEN PROPERTY OF	FENSES	1
Stolen Property Offer	nses	1
DRUG/NARCOTIC OFFEI	NSES	18
Drug/Narcotic Violati	ons	18

2003

	- V
COUNT	l T

AGENCY

OFFENSE CATEGORY

OFFENSE

Oak Hill SP	TOTAL	231
SEX OFFENSE	S, FORCIBLE	4
Forcible F	ondling	2
Forcible R	Rape	2
ASSAULT OFF	ENSES	44
Aggravate	ed Assault	3
Intimidation	on	4
Simple As	ssault	37
KIDNAPING/AB	BDUCTION	1
Kidnaping	g/Abduction	1
BURGLARY/BR	REAKING & ENTERING	40
Burglary/E	Breaking & Entering	40
LARCENY/THE	FT OFFENSES	79
All Other I	Larceny	27
Shopliftin	g	1
Theft Fror	n Building	5
Theft From	m Coin Operated Machine or Device	1
Theft Fror	n Motor Vehicle	45
MOTOR VEHIC	LE THEFT	12
Motor Veh	nicle Theft	12
COUNTERFEIT	ING/FORGERY	9
Counterfe	iting/Forgery	9
DESTRUCTION	I/DAMAGE/VANDALISM OF PROPERTY	31
Destruction	on/Damage/Vandalism of Property	31
FRAUD OFFEN	SES	2
False Pret	tenses/Swindle/Confidence Game	1
Impersona	ation	1
STOLEN PROP	ERTY OFFENSES	1
Stolen Pro	operty Offenses	1
DRUG/NARCO	TIC OFFENSES	5
Drug/Naro	cotic Violations	5
WEAPON LAW	VIOLATIONS	3
Wesnon I	aw Violations	•

2003

	- V
COUNT	l T

AGENCY

OFFENSE CATEGORY

OFFENSE

Smithers PD	TOTAL	76
ASSAULT OFFEN	ISES	16
Aggravated A	Assault	3
Intimidation		6
Simple Assa	ult	7
BURGLARY/BRE	AKING & ENTERING	8
Burglary/Bre	eaking & Entering	8
LARCENY/THEFT	OFFENSES	33
All Other La	rceny	16
Purse-snatc	hing	2
Shoplifting		5
Theft From E	Building	2
Theft From C	Coin Operated Machine or Device	1
Theft From N	Motor Vehicle	6
Theft of Mot	or Vehicle Parts/Accessories	1
MOTOR VEHICLE	THEFT	3
Motor Vehic	le Theft	3
DESTRUCTION/D	DESTRUCTION/DAMAGE/VANDALISM OF PROPERTY	
Destruction/	Damage/Vandalism of Property	15
DRUG/NARCOTIC	COFFENSES	1
Drug Equipn	nent Violations	1
Turnpike - Fayette	TOTAL	13
ASSAULT OFFEN	ISES	1
Simple Assa	ult	1
LARCENY/THEFT		4
All Other La	rceny	1
Shoplifting		1
Theft From N	Motor Vehicle	2
DESTRUCTION/D	AMAGE/VANDALISM OF PROPERTY	/ 1
Destruction/	Damage/Vandalism of Property	1
STOLEN PROPER	RTY OFFENSES	1
Stolen Prope	erty Offenses	1
DRUG/NARCOTIC		6
Drug/Narcot	ic Violations	6

2003

20	IINI	TV
CU	UN	IT

AGENCY

OFFENSE CATEGORY

				# OF OFFEN	ISES
	WVU Tech-Se	curity	TOTAL	18	
	ASSA	ULT OFFENSES			2
		Intimidation			1
		Simple Assault			1
	BURG	GLARY/BREAKING	G & ENTERING		1
		Burglary/Breaking	& Entering		1
	LARC	ENY/THEFT OFF	ENSES		7
		All Other Larceny			3
		Theft From Buildin	ng		2
		Theft From Motor	Vehicle		2
	DEST	RUCTION/DAMA	GE/VANDALISM OF PROI	PERTY	2
		Destruction/Dama	ge/Vandalism of Property		2
	FRAU	JD OFFENSES			1
		False Pretenses/S	windle/Confidence Game		1
	DRUG	S/NARCOTIC OFF	ENSES		5
		Drug/Narcotic Viol	lations		5
Gilmer	County	TOTAL			238
	DNR - 6 - Gilm	ner	TOTAL	1	
	WEA	PON LAW VIOLAT	TIONS		1
		Weapon Law Viola	ations		1
	FIRE MARSH	AL - Gilmer	TOTAL	2	
	ARSO	ON			2
		Arson			2

2003

$\overline{}$	$\overline{}$	П	N	_	<u></u>
U	U	u	IN		T

AGENCY

OFFENSE CATEGORY

OFFENSE

Gilmer Co SO	TOTAL	143
ASSAULT OFFE	ENSES	30
Aggravate	d Assault	4
Intimidation	on	5
Simple As	sault	21
KIDNAPING/AB	DUCTION	1
Kidnaping	/Abduction	1
BURGLARY/BR	EAKING & ENTERING	27
Burglary/E	Breaking & Entering	27
LARCENY/THE	FT OFFENSES	38
All Other L	arceny	18
Pocket-pic	cking	1
Theft Fron	n Building	3
Theft Fron	n Coin Operated Machine or Device	1
Theft Fron	n Motor Vehicle	13
Theft of M	otor Vehicle Parts/Accessories	2
MOTOR VEHICI	LE THEFT	7
Motor Veh	icle Theft	7
ARSON		3
Arson		3
COUNTERFEIT	ING/FORGERY	3
Counterfe	iting/Forgery	3
DESTRUCTION	/DAMAGE/VANDALISM OF PROPERTY	29
Destructio	n/Damage/Vandalism of Property	29
FRAUD OFFEN	SES	2
False Pret	enses/Swindle/Confidence Game	2
STOLEN PROP	ERTY OFFENSES	2
Stolen Pro	pperty Offenses	2
DRUG/NARCOT	TIC OFFENSES	1
Drug/Narc	otic Violations	4

2003

COUNTY

AGENCY

OFFENSE CATEGORY

OFFENSE

Glenville PD	TOTAL	48
ASSAU	ULT OFFENSES	11
	Aggravated Assault	2
	Intimidation	2
	Simple Assault	7
BURG	LARY/BREAKING & ENTERING	3
	Burglary/Breaking & Entering	3
LARCI	ENY/THEFT OFFENSES	24
	All Other Larceny	13
	Pocket-picking	1
	Shoplifting	1
	Theft From Building	4
	Theft From Motor Vehicle	4
	Theft of Motor Vehicle Parts/Accessories	1
мото	R VEHICLE THEFT	1
	Motor Vehicle Theft	1
ARSO	N	1
	Arson	1
COUN	TERFEITING/FORGERY	1
	Counterfeiting/Forgery	1
DEST	RUCTION/DAMAGE/VANDALISM OF PROPERTY	6
	Destruction/Damage/Vandalism of Property	6
FRAUI	D OFFENSES	1
	Credit Card/Automatic Teller Fraud	1

2003

$\overline{}$	$\overline{}$	П	N	_	<u></u>
U	U	u	IN		T

AGENCY

OFFENSE CATEGORY

	Ľ			# OF OFFEN	SES
	Glenville SP		TOTAL	48	
	SEX OFF	ENSES, FORCIBLE			1
	For	cible Fondling			1
	ASSAUL	T OFFENSES			15
	Ag	gravated Assault			3
	Inti	midation			1
	Sin	nple Assault			11
	BURGLA	RY/BREAKING & EN	TERING		11
	Bu	rglary/Breaking & Enter	ing		11
	LARCEN	Y/THEFT OFFENSES			9
	All	Other Larceny			2
	The	eft From Building			1
	The	eft From Motor Vehicle			2
	The	eft of Motor Vehicle Part	s/Accessories		4
	MOTOR '	/EHICLE THEFT			2
	Мо	tor Vehicle Theft			2
	ARSON				1
	Ars	son			1
	DESTRU	CTION/DAMAGE/VAN	IDALISM OF PROPE	RTY	6
	De	struction/Damage/Vand	alism of Property		6
	FRAUD (FFENSES			1
	Fal	se Pretenses/Swindle/C	onfidence Game		1
	DRUG/N/	ARCOTIC OFFENSES			2
	Dru	g/Narcotic Violations			2
	Glenville State C	ollege	TOTAL	7	
	ASSAUL	T OFFENSES			1
	Sin	nple Assault			1
	DRUG/NA	ARCOTIC OFFENSES			6
	Dru	g/Narcotic Violations			6
Grant	County TO	TAL			188
	DNR - 2 - Grant		TOTAL	1	
	DRUG/N/	ARCOTIC OFFENSES			1
	Dru	g/Narcotic Violations			1

2003

		м	_	~
	u	N		T.

AGENCY

OFFENSE CATEGORY

OFFENSE	 # O	F OFFENSES
FIRE MARSHAL - GRANT	TOTAL	2
ARSON		2
Arson		2
Grant Co SO	TOTAL	109
SEX OFFENSES, FORCIB	LE	5
Forcible Fondling		1
Forcible Rape		1
Forcible Sodomy		1
Sexual Assault With A	ın Object	2
ASSAULT OFFENSES		21
Aggravated Assault		1
Intimidation		1
Simple Assault		19
ROBBERY		1
Robbery		1
BURGLARY/BREAKING &		20
Burglary/Breaking & E	Entering	20
LARCENY/THEFT OFFEN	SES	33
All Other Larceny		2
Shoplifting		1
Theft From Building		1
Theft From Motor Veh	icle	29
MOTOR VEHICLE THEFT		1
Motor Vehicle Theft		1
ARSON		1
Arson		
	VANDALISM OF PROPERTY	
Destruction/Damage/\	ranualism of Property	22
FRAUD OFFENSES False Pretenses/Swin	dle/Confidence Game	2
WEAPON LAW VIOLATIO		3
WEAPON LAW VIOLATIO Weapon Law Violation		ა 3

2003

	- V
COUNT	l T

AGENCY

OFFENSE CATEGORY

OFFENSE

Pete	rsburg SP	TOTAL	85
	SEX OFFENSES, F	FORCIBLE	4
	Forcible Fond	dling	3
	Sexual Assau	ılt With An Object	1
	SEX OFFENSES, N	NONFORCIBLE	1
	Incest		1
	ASSAULT OFFENS	SES	14
	Aggravated A	Assault	3
	Simple Assau	ult	11
	BURGLARY/BREA	AKING & ENTERING	8
	Burglary/Brea	aking & Entering	8
	LARCENY/THEFT	OFFENSES	30
	All Other Lard	ceny	18
	Theft From M	lotor Vehicle	8
	Theft of Moto	or Vehicle Parts/Accessories	4
	MOTOR VEHICLE	THEFT	3
	Motor Vehicle	e Theft	3
	ARSON		1
	Arson		1
	COUNTERFEITING	G/FORGERY	1
	Counterfeiting	g/Forgery	1
	DESTRUCTION/DA	AMAGE/VANDALISM OF PROPERTY	12
	Destruction/D	Damage/Vandalism of Property	12
	EMBEZZLEMENT		1
	Embezzlemer	nt	1
	FRAUD OFFENSE	S	5
	Credit Card/A	Automatic Teller Fraud	1
	False Pretens	ses/Swindle/Confidence Game	3
	Impersonatio	n	1
	DRUG/NARCOTIC	OFFENSES	2
	Drug/Narcotic	c Violations	2
	WEAPON LAW VIO	OLATIONS	3
	Weapon Law	Violations	3
reenbrier	County TOTAL		734

2003

COUNTI

AGENCY

OFFENSE CATEGORY

		# OF OFFEN	ISES
DNR - 4 - Greenbrier	TOTAL	6	
BURGLARY/BREAKING &	ENTERING		2
Burglary/Breaking & E	Intering		2
ARSON			1
Arson			1
STOLEN PROPERTY OFFENSES			1
Stolen Property Offens	ses		1
DRUG/NARCOTIC OFFEN	SES		2
Drug/Narcotic Violations			2
FIRE MARSHAL - Greenbrier	TOTAL	5	
ARSON			5
Arson			5

2003

	- V
COUNT	l T

AGENCY

OFFENSE CATEGORY

OFFENSE

Greenbrier Co SO	TOTAL	169
HOMICIDE OFFENSE	S	1
Murder and Noni	negligent Manslaughter	1
SEX OFFENSES, FOR	RCIBLE	3
Forcible Sodomy	1	2
Sexual Assault V	Vith An Object	1
ASSAULT OFFENSES	5	57
Aggravated Assa	nult	24
Intimidation		3
Simple Assault		30
KIDNAPING/ABDUCT	TION	3
Kidnaping/Abdu	ction	3
BURGLARY/BREAKII	NG & ENTERING	12
Burglary/Breakin	g & Entering	12
LARCENY/THEFT OF	FENSES	43
All Other Larcen	у	3
Shoplifting		2
Theft From Build	ling	21
Theft From Coin	Operated Machine or Device	1
Theft From Moto	r Vehicle	16
MOTOR VEHICLE TH	EFT	3
Motor Vehicle Th	neft	3
ARSON		2
Arson		2
COUNTERFEITING/F	ORGERY	2
Counterfeiting/Fe	orgery	2
DESTRUCTION/DAM	AGE/VANDALISM OF PROPERTY	26
Destruction/Dam	age/Vandalism of Property	26
FRAUD OFFENSES		2
Impersonation		1
Wire Fraud		1
DRUG/NARCOTIC OF	FENSES	7
Drug Equipment	Violations	1
Drug/Narcotic Vi	olations	6
WEAPON LAW VIOLA	ATIONS	8
Weapon Law Vio	lations	8

2003

\sim	HIN	ITV
CU	יוטי	1 I I

AGENCY

OFFENSE CATEGORY

OFFENSE

Lewisburg PD	TOTAL	150
ASSAULT OFFENSI	ES	34
Aggravated As	sault	6
Simple Assault		28
BURGLARY/BREAK	ING & ENTERING	1
Burglary/Break	ing & Entering	1
LARCENY/THEFT O	FFENSES	70
All Other Larce	ny	9
Shoplifting		39
Theft From Bui	lding	13
Theft From Mot	or Vehicle	8
Theft of Motor	Vehicle Parts/Accessories	1
MOTOR VEHICLE T	HEFT	6
Motor Vehicle	Γheft	6
COUNTERFEITING/	FORGERY	3
Counterfeiting/	Forgery	3
DESTRUCTION/DAM	MAGE/VANDALISM OF PROPERTY	8
Destruction/Da	mage/Vandalism of Property	8
FRAUD OFFENSES		2
False Pretense	s/Swindle/Confidence Game	2
STOLEN PROPERT	Y OFFENSES	1
Stolen Property	/ Offenses	1
DRUG/NARCOTIC C	OFFENSES	24
Drug/Narcotic \	Violations	24
WEAPON LAW VIO	LATIONS	1
Weapon Law V	iolations	1

2003

	- V
COUNT	l T

AGENCY

OFFENSE CATEGORY

OFFENSE

_ewisburg SP	TOTAL	226
HOMICIDE OFFE	NSES	1
Murder and	Nonnegligent Manslaughter	1
SEX OFFENSES,	FORCIBLE	8
Forcible For	ndling	4
Forcible So	domy	2
Sexual Assa	ault With An Object	2
SEX OFFENSES,	NONFORCIBLE	5
Statutory Ra	аре	5
ASSAULT OFFER	NSES	48
Aggravated	Assault	13
Intimidation		9
Simple Assa	ault	26
ROBBERY		1
Robbery		1
BURGLARY/BRE	AKING & ENTERING	16
Burglary/Br	eaking & Entering	16
LARCENY/THEF	T OFFENSES	82
All Other La	rceny	35
Purse-snato	hing	8
Shoplifting		2
Theft From	Building	11
Theft From	Coin Operated Machine or Device	1
Theft From	Motor Vehicle	4
Theft of Mot	tor Vehicle Parts/Accessories	21
MOTOR VEHICLI		5
Motor Vehic		5
ARSON		1
Arson		. 1
COUNTERFEITIN	IG/FORGERY	9
Counterfeiti		9
	DAMAGE/VANDALISM OF PROPERTY	31
	/Damage/Vandalism of Property	31
EMBEZZLEMEN1	• • •	1
Embezzleme	ent	1
FRAUD OFFENS	ES	8
False Preter	nses/Swindle/Confidence Game	•

2003

\sim	HIN	ITV
CU	יוטי	1 I I

AGENCY

OFFENSE CATEGORY

# C	F OFFENSES	
Impersonation	2	
STOLEN PROPERTY OFFENSES	2	
Stolen Property Offenses	2	
DRUG/NARCOTIC OFFENSES	7	
Drug/Narcotic Violations	7	
WEAPON LAW VIOLATIONS	1	
Weapon Law Violations	1	
Rainelle PD TOTAL	4	
DRUG/NARCOTIC OFFENSES	4	
Drug/Narcotic Violations	4	
Rainelle SP TOTAL	100	
ASSAULT OFFENSES	16	
Aggravated Assault	5	
Intimidation	1	
Simple Assault	10	
BURGLARY/BREAKING & ENTERING	12	
Burglary/Breaking & Entering	12	
LARCENY/THEFT OFFENSES	33	
All Other Larceny	24	
Pocket-picking	1	
Theft From Building	2	
Theft From Motor Vehicle	3	
Theft of Motor Vehicle Parts/Accessories	5	
MOTOR VEHICLE THEFT	4	
Motor Vehicle Theft	4	
DESTRUCTION/DAMAGE/VANDALISM OF PROPERTY	Y 31	
Destruction/Damage/Vandalism of Property	31	
FRAUD OFFENSES	2	
False Pretenses/Swindle/Confidence Game	2	

2003

~	$\overline{}$	П	N	T	V
U	v	u	IN		I

AGENCY

OFFENSE CATEGORY

OFFENSE

Ronceverte PD	TOTAL	64
ASSAULT OFFENSE	S	11
Aggravated Ass	ault	6
Simple Assault		6
BURGLARY/BREAK	ING & ENTERING	6
Burglary/Breaki	ng & Entering	6
LARCENY/THEFT O	FFENSES	17
Theft From Buil	ding	12
Theft From Moto	or Vehicle	5
MOTOR VEHICLE TH	HEFT	1
Motor Vehicle T	heft	1
ARSON		2
Arson		2
DESTRUCTION/DAN	IAGE/VANDALISM OF PROPER	RTY 22
Destruction/Dar	mage/Vandalism of Property	22
FRAUD OFFENSES		2
Credit Card/Aut	omatic Teller Fraud	1
False Pretenses	s/Swindle/Confidence Game	1
DRUG/NARCOTIC O	FFENSES	1
Drug/Narcotic V	liolations	1
WEAPON LAW VIOL	ATIONS	1
Weapon Law Vi	olations	1
F GREENBRIER CO DRUG	TOTAL	26
DRUG/NARCOTIC O	FFENSES	26
Drug/Narcotic V	iolations	26

2003

AGENCY

OFFENSE CATEGORY

OFFENSE	
# C	F OFFENSES
White Sulfur Springs PD TOTAL	22
ASSAULT OFFENSES	16
Aggravated Assault	2
Intimidation	2
Simple Assault	12
ROBBERY	1
Robbery	1
LARCENY/THEFT OFFENSES	1
Theft From Motor Vehicle	1
MOTOR VEHICLE THEFT	1
Motor Vehicle Theft	1
DESTRUCTION/DAMAGE/VANDALISM OF PROPERTY	Υ 3
Destruction/Damage/Vandalism of Property	3
Hampshire County TOTAL	765
Capon Bridge PD TOTAL	6
ASSAULT OFFENSES	2
Intimidation	1
Simple Assault	1
LARCENY/THEFT OFFENSES	2
All Other Larceny	1
Theft of Motor Vehicle Parts/Accessories	1
DESTRUCTION/DAMAGE/VANDALISM OF PROPERTY	Y 1
Destruction/Damage/Vandalism of Property	1
DRUG/NARCOTIC OFFENSES	1
Drug/Narcotic Violations	1
DNR - 2 - Hampshire TOTAL	3
FRAUD OFFENSES	1
False Pretenses/Swindle/Confidence Game	1
WEAPON LAW VIOLATIONS	2
Weapon Law Violations	2
FIRE MARSHAL - Hampshire TOTAL	8
ARSON	8
Arson	8

2003

	- V
COUNT	l T

AGENCY

OFFENSE CATEGORY

OFFENSE

Hampshire Co SO	TOTAL	289
SEX OFFENSES, FOR	CIBLE	1
Forcible Fondling		1
SEX OFFENSES, NON	FORCIBLE	2
Incest		1
Statutory Rape		1
ASSAULT OFFENSES		63
Aggravated Assau	ılt	19
Intimidation		5
Simple Assault		41
BURGLARY/BREAKIN	G & ENTERING	52
Burglary/Breaking	y & Entering	52
LARCENY/THEFT OFF	ENSES	46
All Other Larceny		23
Shoplifting		1
Theft From Buildin	ng	15
Theft From Motor	Vehicle	8
MOTOR VEHICLE THE	FT	5
Motor Vehicle The	eft	5
ARSON		2
Arson		2
COUNTERFEITING/FO	RGERY	8
Counterfeiting/Fo	rgery	8
DESTRUCTION/DAMA	GE/VANDALISM OF PROPERTY	51
Destruction/Dama	ge/Vandalism of Property	51
EMBEZZLEMENT		1
Embezzlement		1
FRAUD OFFENSES		5
Credit Card/Auton	natic Teller Fraud	1
False Pretenses/S	windle/Confidence Game	4
STOLEN PROPERTY	OFFENSES	3
Stolen Property O	ffenses	3
DRUG/NARCOTIC OF	ENSES	43
Drug/Narcotic Vio	lations	43
WEAPON LAW VIOLA	TIONS	4
Weapon Law Viola	ations	4

2003

~	$\overline{}$	П	N	T	V
U	v	u	IN		I

AGENCY

OFFENSE CATEGORY

OFFENSE

Romney F	PD	TOTAL	47	
-	ASSAULT OFFENSES			11
	Aggravated Assault			4
	Intimidation			2
	Simple Assault			5
Е	BURGLARY/BREAKING & EN	NTERING		5
	Burglary/Breaking & Ente	ering		5
L	ARCENY/THEFT OFFENSE	S		17
	All Other Larceny			6
	Theft From Building			1
	Theft From Motor Vehicle	•		9
	Theft of Motor Vehicle Pa	arts/Accessories		1
N	NOTOR VEHICLE THEFT			4
	Motor Vehicle Theft			4
C	COUNTERFEITING/FORGER	Υ		2
	Counterfeiting/Forgery			2
	DESTRUCTION/DAMAGE/VA	NDALISM OF PROPERTY		5
	Destruction/Damage/Van	dalism of Property		5
	RUG/NARCOTIC OFFENSE	S		3
	Drug/Narcotic Violations			3

2003

	- V
COUNT	l T

AGENCY

OFFENSE CATEGORY

OFFENSE

Romney SP	TOTAL	518
HOMICIDE OFFENS	ES	2
Murder and No	nnegligent Manslaughter	2
SEX OFFENSES, FO	DRCIBLE	8
Forcible Fondli	ng	5
Forcible Rape		1
Sexual Assault	With An Object	2
ASSAULT OFFENSE	ES	156
Aggravated Ass	sault	17
Intimidation		15
Simple Assault		127
KIDNAPING/ABDUC	TION	1
Kidnaping/Abd	uction	1
ROBBERY		1
Robbery		1
BURGLARY/BREAK	ING & ENTERING	85
Burglary/Break	ing & Entering	85
LARCENY/THEFT O	FFENSES	87
All Other Larce	ny	52
Shoplifting		2
Theft From Mot	tor Vehicle	10
Theft of Motor	Vehicle Parts/Accessories	23
MOTOR VEHICLE T	HEFT	17
Motor Vehicle 1	Γheft	17
ARSON		3
Arson		3
COUNTERFEITING/	FORGERY	6
Counterfeiting/	Forgery	6
DESTRUCTION/DAM	MAGE/VANDALISM OF PROPERTY	114
Destruction/Da	mage/Vandalism of Property	114
FRAUD OFFENSES		14
False Pretense	s/Swindle/Confidence Game	12
Impersonation		3
STOLEN PROPERT	Y OFFENSES	1
Stolen Property	/ Offenses	1
DRUG/NARCOTIC C	OFFENSES	16
Drug/Narcotic \	/iolations	16

COUNTY					
AGEI	NCY				
	OFFENS	E CATEGORY			
	OTTENO				
		OFFENSE			
				# OF OFFE	NSES
	WFA	PON LAW VIOLATI	ONS		3
	55-25	Weapon Law Violati			3
Hancock	County	TOTAL			1,263
Ch	ester PD		TOTAL	55	
	ASS/	ULT OFFENSES		-	9
		Simple Assault			9
	ROBI	BERY			1
		Robbery			1
	BURG	SLARY/BREAKING	& ENTERING		6
		Burglary/Breaking &	Entering		6
	LARC	ENY/THEFT OFFE	NSES		17
		All Other Larceny			7
		Shoplifting			3
		Theft From Motor Ve	ehicle		6
		Theft of Motor Vehic	le Parts/Accessories		1
	MOTO	OR VEHICLE THEF	т		4
		Motor Vehicle Theft			4
	COU	NTERFEITING/FOR	GERY		4
		Counterfeiting/Forg	ery		4
	DEST	RUCTION/DAMAG	E/VANDALISM OF PRO	OPERTY	14
		Destruction/Damage	e/Vandalism of Property		14
DN	IR - 1 - Han		TOTAL	1	
	STOL	EN PROPERTY OF			1
		Stolen Property Offe	enses		1
FIF	RE MARSH	AL - Hancock	TOTAL	7	
	ARSO	ON			7
		Arson			7

2003

~	$\overline{}$	П	N	T	V
U	v	u	IN		I

AGENCY

OFFENSE CATEGORY

OFFENSE

Hancock Co SO	TOTAL	232
ASSAULT OFFENSE	S	89
Aggravated Ass	ault	12
Intimidation		3
Simple Assault		74
ROBBERY		2
Robbery		2
BURGLARY/BREAKI	NG & ENTERING	32
Burglary/Breaki	ng & Entering	32
LARCENY/THEFT OF	FFENSES	40
All Other Larcen	у	17
Purse-snatching	J	1
Shoplifting		2
Theft From Build	ding	9
Theft From Moto	or Vehicle	10
Theft of Motor V	ehicle Parts/Accessories	1
MOTOR VEHICLE TH	IEFT	16
Motor Vehicle T	heft	16
DESTRUCTION/DAM	AGE/VANDALISM OF PROPERTY	36
Destruction/Dan	nage/Vandalism of Property	36
FRAUD OFFENSES		2
False Pretenses	/Swindle/Confidence Game	1
Impersonation		1
STOLEN PROPERTY	OFFENSES	1
Stolen Property	Offenses	1
DRUG/NARCOTIC O	FFENSES	11
Drug/Narcotic V	iolations	11
WEAPON LAW VIOL	ATIONS	3
Weapon Law Vid	olations	2

2003

\sim	HIN	ITV
CU	יוטי	1 I I

AGENCY

OFFENSE CATEGORY

OFFENSE

New Cumberland PD	TOTAL	42
ASSAULT OFFENSES		10
Aggravated Assau	lt	1
Simple Assault		9
ROBBERY		1
Robbery		1
BURGLARY/BREAKING	G & ENTERING	8
Burglary/Breaking	& Entering	8
LARCENY/THEFT OFF	ENSES	5
All Other Larceny		3
Theft From Motor	Vehicle	2
ARSON		1
Arson		1
DESTRUCTION/DAMA	GE/VANDALISM OF PROPERTY	8
Destruction/Dama	ge/Vandalism of Property	8
DRUG/NARCOTIC OFF	ENSES	8
Drug/Narcotic Viol	ations	8
WEAPON LAW VIOLAT	TIONS	1
Weapon Law Viola	tions	1

2003

\sim	HIN	ITV
CU	יוטי	1 I I

AGENCY

OFFENSE CATEGORY

		# OF OFFENSES
New Cumberland SP	TOTAL	22
SEX OFFENSES, FOR	RCIBLE	2
Forcible Fondling	g	2
ASSAULT OFFENSES	3	6
Aggravated Assa	ıult	2
Intimidation		1
Simple Assault		3
BURGLARY/BREAKIN	NG & ENTERING	3
Burglary/Breakin	g & Entering	3
LARCENY/THEFT OF	FENSES	4
All Other Larceny	У	1
Theft From Build	ing	1
Theft From Motor	r Vehicle	1
Theft of Motor Ve	ehicle Parts/Accessories	1
MOTOR VEHICLE TH	EFT	2
Motor Vehicle Th	eft	2
DESTRUCTION/DAM/	AGE/VANDALISM OF PRO	PERTY 2
Destruction/Dam	age/Vandalism of Property	2
FRAUD OFFENSES		3
False Pretenses/	Swindle/Confidence Game	3
tf HANCOCK-BROOKE DR	UG TOTAL	24
DRUG/NARCOTIC OF	FENSES	24
Drug/Narcotic Vi	olations	24

2003

_					
C	a		NI	T	v
U	U	u	IV		•

AGENCY

OFFENSE CATEGORY

OFFENSE

Weirton PD	TOTAL	899
SEX OFFENSE	S, FORCIBLE	11
Forcible F	ondling	4
Forcible R	Rape	5
Forcible S	Sodomy	1
Sexual As	sault With An Object	1
SEX OFFENSE	S, NONFORCIBLE	1
Statutory	Rape	1
ASSAULT OFF	ENSES	231
Aggravate	ed Assault	16
Intimidation	on	40
Simple As	ssault	175
ROBBERY		7
Robbery		7
BURGLARY/BR	REAKING & ENTERING	68
Burglary/E	Breaking & Entering	68
LARCENY/THE	FT OFFENSES	294
All Other I	Larceny	133
Pocket-pic	cking	1
Shoplifting	g	83
Theft Fron	n Building	7
Theft Fron	n Coin Operated Machine or Device	2
Theft Fron	m Motor Vehicle	60
Theft of M	lotor Vehicle Parts/Accessories	8
MOTOR VEHIC	LE THEFT	28
Motor Veh	nicle Theft	28
ARSON		1
Arson		1
COUNTERFEIT	ING/FORGERY	28
Counterfe	iting/Forgery	28
DESTRUCTION	I/DAMAGE/VANDALISM OF PROPERTY	182
Destruction	on/Damage/Vandalism of Property	182
EMBEZZLEMEI	NT	1
Embezzle	ment	1
FRAUD OFFEN	SES	45
Credit Car	rd/Automatic Teller Fraud	4

COUNT	Y			
A	AGENCY			
_	OFFENSE CATEGORY			
	OFFENSE			
			# OF OFFENS	SES
	False Pretenses/Sv	windle/Confidence Game		41
	DRUG/NARCOTIC OFF	ENSES		2
	Drug/Narcotic Viol	ations		2
Hardy	County TOTAL			308
	DNR - 2 - Hardy	TOTAL	7	
	FRAUD OFFENSES			2
	False Pretenses/Sv	windle/Confidence Game		2
	DRUG/NARCOTIC OFF	ENSES		3
	Drug/Narcotic Viola	ations		3
WEAPON LAW VIOLATIONS		TIONS		2
	Weapon Law Viola	tions		2
	FIRE MARSHAL - Hardy	TOTAL	3	
	ARSON			3
	Δrson			•

2003

	- V
COUNT	l T

AGENCY

OFFENSE CATEGORY

OFFENSE

lardy Co SO	TOTAL	71
SEX OFFENSES,	FORCIBLE	2
Forcible Fon	dling	2
SEX OFFENSES,	NONFORCIBLE	1
Incest		1
Statutory Ra	ре	1
ASSAULT OFFEN	SES	23
Aggravated A	Assault	7
Intimidation		4
Simple Assa	ult	14
BURGLARY/BRE	AKING & ENTERING	11
Burglary/Bre	aking & Entering	11
LARCENY/THEFT	OFFENSES	11
All Other Lar	ceny	1
Shoplifting		1
Theft From B	Building	5
Theft From C	oin Operated Machine or Device	1
Theft From N	lotor Vehicle	2
Theft of Moto	or Vehicle Parts/Accessories	1
MOTOR VEHICLE	THEFT	1
Motor Vehicl	e Theft	1
COUNTERFEITING	G/FORGERY	1
Counterfeitir	g/Forgery	1
DESTRUCTION/D	AMAGE/VANDALISM OF PROPERTY	11
Destruction/	Damage/Vandalism of Property	11
FRAUD OFFENSE	S	4
Credit Card/	Automatic Teller Fraud	1
False Preten	ses/Swindle/Confidence Game	3
DRUG/NARCOTIC	OFFENSES	1
Drug/Narcoti	c Violations	1
WEAPON LAW VI	OLATIONS	2
Weapon Law	Violations	2

2003

\sim	ITV
	1 T T
$\overline{}$	

AGENCY

OFFENSE CATEGORY

OFFENSE

Moorefield PD	TOTAL	91
SEX OFFENSES, NON	FORCIBLE	1
Statutory Rape		1
ASSAULT OFFENSES		19
Aggravated Assau	ılt	7
Intimidation		1
Simple Assault		12
BURGLARY/BREAKIN	G & ENTERING	10
Burglary/Breaking	& Entering	10
LARCENY/THEFT OFF	ENSES	19
All Other Larceny		12
Purse-snatching		1
Theft From Buildin	ng	2
Theft From Motor	Vehicle	5
MOTOR VEHICLE THE	FT	4
Motor Vehicle The	ft	4
COUNTERFEITING/FO	RGERY	4
Counterfeiting/For	gery	4
DESTRUCTION/DAMA	GE/VANDALISM OF PROPERTY	21
Destruction/Dama	ge/Vandalism of Property	21
FRAUD OFFENSES		6
False Pretenses/S	windle/Confidence Game	5
Impersonation		1
DRUG/NARCOTIC OFF	ENSES	4
Drug/Narcotic Vio	lations	4
WEAPON LAW VIOLA	TIONS	1
Weapon Law Viola	ations	1

2003

	- V
COUNT	l T

AGENCY

OFFENSE CATEGORY

OFFENSE

Moorefield SP	TOTAL	181
SEX OFFENSES, FOR	RCIBLE	5
Forcible Fondling	9	3
Forcible Sodomy	•	1
Sexual Assault V	/ith An Object	1
SEX OFFENSES, NO	NFORCIBLE	1
Statutory Rape		1
ASSAULT OFFENSES	5	30
Aggravated Assa	ult	2
Intimidation		4
Simple Assault		24
ROBBERY		1
Robbery		1
BURGLARY/BREAKI	NG & ENTERING	30
Burglary/Breakin	g & Entering	30
LARCENY/THEFT OF	FENSES	58
All Other Larceny	<i>(</i>	35
Shoplifting		2
Theft From Moto	r Vehicle	8
Theft of Motor Ve	ehicle Parts/Accessories	13
MOTOR VEHICLE TH	EFT	8
Motor Vehicle Th	eft	8
COUNTERFEITING/F	ORGERY	5
Counterfeiting/Fo	orgery	5
DESTRUCTION/DAM/	AGE/VANDALISM OF PROPERTY	31
Destruction/Dam	age/Vandalism of Property	31
FRAUD OFFENSES		6
False Pretenses/	Swindle/Confidence Game	5
Impersonation		2
DRUG/NARCOTIC OF	FENSES	5
Drug/Narcotic Vi	olations	F

2003

COU	NTY

AGENCY

OFFENSE CATEGORY

		# OF	OFFENSES
Wa	rdensville PD	TOTAL	13
	ASSAULT OFFENSES	<u> </u>	4
	Intimidation		1
	Simple Assault		3
	BURGLARY/BREAKIN	IG & ENTERING	2
	Burglary/Breakin	g & Entering	2
	LARCENY/THEFT OFFENSES Theft From Building		2
			2
	MOTOR VEHICLE TH	EFT	1
	Motor Vehicle Th	eft	1
	COUNTERFEITING/FO	DRGERY	1
	Counterfeiting/Fo	orgery	1
	DESTRUCTION/DAMA	AGE/VANDALISM OF PROPERTY	1
	Destruction/Dam	age/Vandalism of Property	1
	DRUG/NARCOTIC OF	FENSES	2
	Drug/Narcotic Vid	plations	2
rison	County TOTAL		2,426

2003

\sim	HIN	ITV
CU	יוטי	1 I I

AGENCY

OFFENSE CATEGORY

OFFENSE

idgeport PD TOTAL	349
ASSAULT OFFENSES	30
Aggravated Assault	3
Intimidation	9
Simple Assault	18
ROBBERY	4
Robbery	4
BURGLARY/BREAKING & ENTERING	5
Burglary/Breaking & Entering	5
LARCENY/THEFT OFFENSES	194
All Other Larceny	102
Pocket-picking	1
Purse-snatching	5
Shoplifting	48
Theft From Building	23
Theft From Coin Operated Machine or Device	3
Theft From Motor Vehicle	13
Theft of Motor Vehicle Parts/Accessories	1
MOTOR VEHICLE THEFT	1
Motor Vehicle Theft	1
COUNTERFEITING/FORGERY	14
Counterfeiting/Forgery	14
DESTRUCTION/DAMAGE/VANDALISM OF PROPERTY	64
Destruction/Damage/Vandalism of Property	64
EMBEZZLEMENT	4
Embezzlement	4
FRAUD OFFENSES	12
Credit Card/Automatic Teller Fraud	7
False Pretenses/Swindle/Confidence Game	5
Impersonation	1
STOLEN PROPERTY OFFENSES	1
Stolen Property Offenses	1
DRUG/NARCOTIC OFFENSES	16
Drug/Narcotic Violations	16
WEAPON LAW VIOLATIONS Weapon Law Violations	1

2003

	- V
COUNT	l T

AGENCY

OFFENSE CATEGORY

OFFENSE

ridgeport SP	TOTAL	425
HOMICIDE OFFENS	SES	2
Murder and No	onnegligent Manslaughter	1
Negligent Man	slaughter	1
SEX OFFENSES, F	ORCIBLE	8
Forcible Rape		7
Forcible Sodo	my	1
SEX OFFENSES, N	ONFORCIBLE	1
Incest		1
ASSAULT OFFENS	ES	91
Aggravated As	ssault	14
Intimidation		10
Simple Assaul	t	67
KIDNAPING/ABDU	CTION	1
Kidnaping/Abo	duction	1
ROBBERY		1
Robbery		1
BURGLARY/BREA		16
Burglary/Brea	king & Entering	16
LARCENY/THEFT (166
All Other Larce	eny	47
Shoplifting		2
Theft From Bu	ilding	18
Theft From Co	in Operated Machine or Device	2
Theft From Mo	otor Vehicle	20
Theft of Motor	Vehicle Parts/Accessories	77
MOTOR VEHICLE	THEFT	12
Motor Vehicle	Theft	12
ARSON		1
Arson		1
COUNTERFEITING	/FORGERY	9
Counterfeiting	/Forgery	9
DESTRUCTION/DA	MAGE/VANDALISM OF PROPERTY	83
Destruction/Da	amage/Vandalism of Property	83
FRAUD OFFENSES		17
Credit Card/Au	utomatic Teller Fraud	4
False Pretense	es/Swindle/Confidence Game	12

COUNTY	S
AG	ENCY
	OFFENSE CATEGORY
	OFFENSE

	# OF OFFENSES	
Wire Fraud	1	•
STOLEN PROPERTY OFFENSES	1	
Stolen Property Offenses	1	
DRUG/NARCOTIC OFFENSES	12	
Drug/Narcotic Violations	12	
PORNOGRAPHY/OBSCENE MATERIAL	2	
Pornography/Obscene Material	2	
WEAPON LAW VIOLATIONS	2	
Weapon Law Violations	2	

2003

COUNT	I T

AGENCY

OFFENSE CATEGORY

OFFENSE

larksburg PD	TOTAL	581
HOMICIDE OFFENS	SES	1
Murder and No	onnegligent Manslaughter	1
SEX OFFENSES, F		8
Forcible Fond	ling	5
Forcible Rape		3
SEX OFFENSES, N	IONFORCIBLE	1
Statutory Rap	e	1
ASSAULT OFFENS	SES	206
Aggravated As	ssault	17
Intimidation		20
Simple Assaul	lt	172
KIDNAPING/ABDU	CTION	1
Kidnaping/Abo	duction	1
ROBBERY		11
Robbery		11
BURGLARY/BREA	KING & ENTERING	62
Burglary/Brea	king & Entering	62
LARCENY/THEFT	OFFENSES	146
All Other Larc	eny	110
Shoplifting		22
Theft From Bu	ıilding	1
Theft From Mo	otor Vehicle	15
MOTOR VEHICLE	THEFT	6
Motor Vehicle	Theft	6
COUNTERFEITING	/FORGERY	20
Counterfeiting	g/Forgery	20
DESTRUCTION/DA	MAGE/VANDALISM OF PROPERTY	69
Destruction/Destru	amage/Vandalism of Property	69
EMBEZZLEMENT		2
Embezzlemen	t	2
EXTORTION/BLAC	KMAIL	1
Extortion/Blac	kmail	1
FRAUD OFFENSES	5	28
Credit Card/A	utomatic Teller Fraud	13
False Pretense	es/Swindle/Confidence Game	15
STOLEN PROPERT	TY OFFENSES	1

COUNTY			
AGENCY			
OFFENSE CATEGORY			
	OFFENSE		

		# OF OFFEN	SES
Stolen Property Offer	ises		1
DRUG/NARCOTIC OFFEN	ISES		7
Drug/Narcotic Violation	ons		7
WEAPON LAW VIOLATIONS			6
Weapon Law Violations			6
DNR - 1 - Harrison	TOTAL	4	
WEAPON LAW VIOLATIO	NS		4
Weapon Law Violatio	ns		4
FIRE MARSHAL - Harrison	TOTAL	5	
ARSON			5
Arson			_

2003

COUNT	I T

AGENCY

OFFENSE CATEGORY

OFFENSE

Harrison Co SO	TOTAL	859
SEX OFFENSES, FORCIBL	.E	5
Forcible Fondling		4
Forcible Rape		1
SEX OFFENSES, NONFOR	CIBLE	5
Incest		1
Statutory Rape		4
ASSAULT OFFENSES		223
Aggravated Assault		27
Intimidation		10
Simple Assault		190
ROBBERY		2
Robbery		2
BURGLARY/BREAKING &	ENTERING	123
Burglary/Breaking & E	ntering	123
LARCENY/THEFT OFFENS	SES	226
All Other Larceny		205
Shoplifting		6
Theft From Building		2
Theft From Motor Vehi	cle	13
MOTOR VEHICLE THEFT		19
Motor Vehicle Theft		19
ARSON		2
Arson		2
COUNTERFEITING/FORGE	RY	14
Counterfeiting/Forgery	,	14
DESTRUCTION/DAMAGE/\	ANDALISM OF PROPERTY	140
Destruction/Damage/V	andalism of Property	140
FRAUD OFFENSES		62
Credit Card/Automatic	Teller Fraud	32
False Pretenses/Swind	lle/Confidence Game	30
STOLEN PROPERTY OFFE	ENSES	9
Stolen Property Offens	es	9
DRUG/NARCOTIC OFFENS		21
Drug/Narcotic Violation		21
PORNOGRAPHY/OBSCEN		1
Pornography/Obscene	Material	4

2003

~	$\overline{}$	П	N	T	V
U	v	u	IN		I

AGENCY

OFFENSE CATEGORY

0.7.2.102		# OF OFFENSES	
WEAPON LAW VIOLATIONS Weapon Law Violations		3	
Lumberport PD	TOTAL	2	
ASSAULT OFFENSES		1	
Intimidation		1	
COUNTERFEITING/FORGERY	,	1	
Counterfeiting/Forgery		1	
Nutter Fort PD	TOTAL	49	
SEX OFFENSES, FORCIBLE		1	
Sexual Assault With An Ob	oject	1	
ASSAULT OFFENSES		11	
Aggravated Assault		1	
Intimidation		4	
Simple Assault		6	
BURGLARY/BREAKING & EN	TERING	8	
Burglary/Breaking & Enter	ing	8	
LARCENY/THEFT OFFENSES		14	
All Other Larceny		6	
Shoplifting		2	
Theft From Motor Vehicle		6	
MOTOR VEHICLE THEFT		2	
Motor Vehicle Theft		2	
COUNTERFEITING/FORGERY	•	1	
Counterfeiting/Forgery		1	
DESTRUCTION/DAMAGE/VAN		_	
Destruction/Damage/Vand	alism of Property	6	
FRAUD OFFENSES	lan Fransi	5	
Credit Card/Automatic Tell		1	
False Pretenses/Swindle/C		4	
DRUG/NARCOTIC OFFENSES	i	1	
Drug/Narcotic Violations		1	

2003

OF OFFENSES

^^	INITY
CO	UNIT

AGENCY

OFFENSE CATEGORY

OFFENSE

Salem PD **TOTAL** 31 **ASSAULT OFFENSES** 6 **Aggravated Assault** 1 Intimidation 3 Simple Assault 2 **BURGLARY/BREAKING & ENTERING** 3 **Burglary/Breaking & Entering** 3 LARCENY/THEFT OFFENSES 15 **All Other Larceny** 5 **Shoplifting** 2 **Theft From Building** Theft From Coin Operated Machine or Device **Theft From Motor Vehicle DESTRUCTION/DAMAGE/VANDALISM OF PROPERTY**

Destruction/Damage/Vandalism of Property

2003

\sim	ITV
	1 T T
$\overline{}$	

AGENCY

OFFENSE CATEGORY

OFFENSE

Shinnston PD	TOTAL	100
ASSAULT OI	FFENSES	43
Aggrav	ated Assault	11
Intimid	ation	14
Simple	Assault	18
ROBBERY		1
Robber	у	1
BURGLARY/	BREAKING & ENTERING	1
Burglar	ry/Breaking & Entering	1
LARCENY/TI	HEFT OFFENSES	18
All Other	er Larceny	4
Shoplif	ting	11
Theft F	rom Building	1
Theft F	rom Motor Vehicle	1
Theft o	f Motor Vehicle Parts/Accessories	1
DESTRUCTION	ON/DAMAGE/VANDALISM OF PROPERTY	3
Destruc	ction/Damage/Vandalism of Property	3
FRAUD OFFI	ENSES	10
Credit (Card/Automatic Teller Fraud	1
False P	retenses/Swindle/Confidence Game	9
DRUG/NARC	OTIC OFFENSES	23
Drug/N	arcotic Violations	23
WEAPON LA	W VIOLATIONS	1
Weapo	n Law Violations	1

2003

	- V
COUNT	l T

AGENCY

OFFENSE CATEGORY

	OFFENSE		
			# OF OFFENSES
Sto	onewood PD	TOTAL	42
	ASSAULT OFFENSES	S	10
	Aggravated Assa	ault	2
	Intimidation		1
	Simple Assault		7
	BURGLARY/BREAKII	NG & ENTERING	13
	Burglary/Breakin	ng & Entering	13
	LARCENY/THEFT OF	FENSES	12
	All Other Larcen	y	4
	Theft From Build	ling	4
	Theft From Moto	r Vehicle	4
	DESTRUCTION/DAM	AGE/VANDALISM OF PRO	PERTY 6
	Destruction/Dam	age/Vandalism of Property	6
	FRAUD OFFENSES		1
	False Pretenses/	Swindle/Confidence Game	1
tf F	IARRISON CO DRUG & V	IO CRIMEOTAL	156
	ASSAULT OFFENSES	S	1
	Simple Assault		1
	LARCENY/THEFT OF	FENSES	1
	All Other Larcen	у	1
	MOTOR VEHICLE TH	 -	1
	Motor Vehicle Th	neft	1
	FRAUD OFFENSES		5
		Swindle/Confidence Game	5
	DRUG/NARCOTIC OF		142
	Drug/Narcotic Vi		142
	WEAPON LAW VIOLA		6
	Weapon Law Vio	piations	6
Jackson	County TOTAL		706
FIR	RE MARSHAL - Jackson	TOTAL	6
	ARSON		6
	Arson		6

2003

$\boldsymbol{\sim}$	$\hat{}$		NI	τ	•
U	U	u	IN		r

AGENCY

OFFENSE CATEGORY

OFFENSE

lackson Co So	TOTAL	332
HOMIC	CIDE OFFENSES	1
	Murder and Nonnegligent Manslaughter	1
SEX C	FFENSES, FORCIBLE	6
	Forcible Fondling	\$
	Forcible Rape	3
ASSA	ULT OFFENSES	127
	Aggravated Assault	14
	Intimidation	21
	Simple Assault	92
BURG	LARY/BREAKING & ENTERING	47
	Burglary/Breaking & Entering	47
_	ENY/THEFT OFFENSES	67
	All Other Larceny	24
	Pocket-picking	1
	Purse-snatching	1
	Shoplifting	2
	Theft From Building	29
	Theft From Coin Operated Machine or Device	ce 1
	Theft From Motor Vehicle	Ę
	Theft of Motor Vehicle Parts/Accessories	į
МОТО	R VEHICLE THEFT	24
	Motor Vehicle Theft	24
ARSO	N	4
	Arson	4
COUN	TERFEITING/FORGERY	5
	Counterfeiting/Forgery	5
_	RUCTION/DAMAGE/VANDALISM OF PR	
	Destruction/Damage/Vandalism of Property	
_	D OFFENSES	3
	Credit Card/Automatic Teller Fraud	1
	False Pretenses/Swindle/Confidence Game	1
	Impersonation	1
DRUG	/NARCOTIC OFFENSES	17
	Drug/Narcotic Violations	17
WFAP	ON LAW VIOLATIONS	1

2003

\overline{C}	LINITY
CO	OIVI

AGENCY

OFFENSE CATEGORY

	# OF	OFFENSES	
Weapon Law Viola	tions	1	
Ravenswood PD	TOTAL	96	
ASSAULT OFFENSES		27	
Aggravated Assau	lt	3	
Intimidation		1	
Simple Assault		23	
BURGLARY/BREAKING	3 & ENTERING	13	
Burglary/Breaking	& Entering	13	
LARCENY/THEFT OFF	ENSES	35	
All Other Larceny		13	
Shoplifting		2	
Theft From Buildin	g	4	
Theft From Coin O	perated Machine or Device	1	
Theft From Motor \	Vehicle	15	
MOTOR VEHICLE THE	FT	4	
Motor Vehicle The	ft	4	
DESTRUCTION/DAMAG	GE/VANDALISM OF PROPERTY	16	
Destruction/Damag	ge/Vandalism of Property	16	
DRUG/NARCOTIC OFF	ENSES	1	
Drug/Narcotic Viol	ations	1	

2003

$\overline{}$	$\overline{}$	П	N	_	<u></u>
U	U	u	IN		T

AGENCY

OFFENSE CATEGORY

OFFENSE

pley PD	TOTAL	154
SEX OFFENSES,	FORCIBLE	1
Forcible For	ndling	1
ASSAULT OFFER	NSES	27
Aggravated	Assault	5
Intimidation	ı	7
Simple Assa	ault	15
KIDNAPING/ABD	DUCTION	1
Kidnaping/	Abduction	1
ROBBERY		2
Robbery		2
BURGLARY/BRE	AKING & ENTERING	6
Burglary/Br	eaking & Entering	6
LARCENY/THEF	T OFFENSES	65
All Other La	rceny	23
Pocket-pick	ing	2
Purse-snato	ching	4
Shoplifting		10
Theft From	Building	10
Theft From	Coin Operated Machine or Device	1
Theft From	Motor Vehicle	9
Theft of Mot	tor Vehicle Parts/Accessories	6
MOTOR VEHICLI	E THEFT	1
Motor Vehic	ele Theft	1
COUNTERFEITIN	IG/FORGERY	8
Counterfeiti	ng/Forgery	8
DESTRUCTION/I	DAMAGE/VANDALISM OF PROPERTY	37
Destruction	/Damage/Vandalism of Property	37
STOLEN PROPE	RTY OFFENSES	2
Stolen Prop	erty Offenses	2
DRUG/NARCOTI	C OFFENSES	4
Drug Equip	ment Violations	2
Drug/Narco	tic Violations	2

2003

$\overline{}$	$\overline{}$	П	N	_	<u></u>
U	U	u	IN		T

Jefferson

AGENCY

OFFENSE CATEGORY

OFFENSE

WEAPON LAW VIOLATIONS

County TOTAL

Weapon Law Violations

OF OFFENSES **Ripley SP TOTAL** 153 **HOMICIDE OFFENSES** 1 **Murder and Nonnegligent Manslaughter SEX OFFENSES, FORCIBLE** 6 Forcible Fondling 2 Forcible Rape 3 Sexual Assault With An Object **ASSAULT OFFENSES** 30 **Aggravated Assault** 4 Intimidation 3 Simple Assault 23 KIDNAPING/ABDUCTION 3 Kidnaping/Abduction 3 **BURGLARY/BREAKING & ENTERING** 16 **Burglary/Breaking & Entering** 16 LARCENY/THEFT OFFENSES 42 **All Other Larceny** 13 **Purse-snatching** Theft From Building **Theft From Motor Vehicle** Theft of Motor Vehicle Parts/Accessories 19 **MOTOR VEHICLE THEFT** 10 **Motor Vehicle Theft** 10 **COUNTERFEITING/FORGERY** 2 Counterfeiting/Forgery **DESTRUCTION/DAMAGE/VANDALISM OF PROPERTY** 30 **Destruction/Damage/Vandalism of Property** 30 **FRAUD OFFENSES** 6 False Pretenses/Swindle/Confidence Game 6 **DRUG/NARCOTIC OFFENSES** 6 **Drug/Narcotic Violations** 6

1

1.071

2003

	- V
COUNT	l T

AGENCY

OFFENSE CATEGORY

OFFENSE

OF OFFENSES **TOTAL Charles Town PD** 169 **ASSAULT OFFENSES** 45 **Aggravated Assault** 5 Intimidation 1 Simple Assault 39 **ROBBERY** 2 Robbery 2 **BURGLARY/BREAKING & ENTERING** 5 **Burglary/Breaking & Entering** 5 LARCENY/THEFT OFFENSES 36 **All Other Larceny** 23 Theft From Building **Theft From Motor Vehicle** 5 **MOTOR VEHICLE THEFT Motor Vehicle Theft COUNTERFEITING/FORGERY** Counterfeiting/Forgery 1 **DESTRUCTION/DAMAGE/VANDALISM OF PROPERTY** 27 **Destruction/Damage/Vandalism of Property** 27 **EMBEZZLEMENT Embezzlement FRAUD OFFENSES** False Pretenses/Swindle/Confidence Game Impersonation 1 **DRUG/NARCOTIC OFFENSES** 45 **Drug/Narcotic Violations** 45 DNR - 2 - Jefferson **TOTAL DRUG/NARCOTIC OFFENSES Drug Equipment Violations FIRE MARSHAL - Jefferson TOTAL ARSON** Arson

2003

CO	IIIN	ITV
\mathbf{v}	UIT	

AGENCY

OFFENSE CATEGORY

·	# OF OFFENSES
Harpers Ferry PD TOTAL	6
LARCENY/THEFT OFFENSES	4
All Other Larceny	3
Theft From Building	1
DESTRUCTION/DAMAGE/VANDALISM OF PRO	OPERTY 2
Destruction/Damage/Vandalism of Property	2
Jefferson Co SO TOTAL	124
SEX OFFENSES, FORCIBLE	1
Forcible Sodomy	1
ASSAULT OFFENSES	21
Aggravated Assault	2
Intimidation	5
Simple Assault	14
ROBBERY	1
Robbery	1
BURGLARY/BREAKING & ENTERING	14
Burglary/Breaking & Entering	14
LARCENY/THEFT OFFENSES	50
All Other Larceny	43
Shoplifting	4
Theft From Motor Vehicle	7
MOTOR VEHICLE THEFT	1
Motor Vehicle Theft	1
DESTRUCTION/DAMAGE/VANDALISM OF PRO	OPERTY 30
Destruction/Damage/Vandalism of Property	30
DRUG/NARCOTIC OFFENSES	1
Drug/Narcotic Violations	1
WEAPON LAW VIOLATIONS	1
Weapon Law Violations	1

2003

	- V
COUNT	l T

AGENCY

OFFENSE CATEGORY

OFFENSE

earneysville S	SP	TOTAL	763
HOMIC	IDE OFFENSES		1
I	Murder and Nonneglige	ent Manslaughter	1
SEX O	FFENSES, FORCIBL	E	3
1	Forcible Fondling		2
1	Forcible Rape		1
SEX O	FFENSES, NONFOR	CIBLE	3
I	Incest		1
:	Statutory Rape		2
ASSAU	JLT OFFENSES		135
	Aggravated Assault		15
1	Intimidation		5
;	Simple Assault		115
KIDNA	PING/ABDUCTION		2
1	Kidnaping/Abduction		2
ROBB	ERY		5
I	Robbery		
BURG	LARY/BREAKING &	ENTERING	73
I	Burglary/Breaking & E	ntering	73
LARCE	ENY/THEFT OFFENS	ES	235
	All Other Larceny		39
I	Pocket-picking		1
1	Purse-snatching		4
;	Shoplifting		36
-	Theft From Building		34
	Theft From Coin Opera	ted Machine or Device	2
	Theft From Motor Vehic	cle	49
-	Theft of Motor Vehicle	Parts/Accessories	72
мото	R VEHICLE THEFT		41
	Motor Vehicle Theft		41
ARSOI	N		1
	Arson		•
COUN	TERFEITING/FORGE	RY	32
	Counterfeiting/Forgery		32
DESTR	RUCTION/DAMAGE/\	ANDALISM OF PROPERTY	167
	Destruction/Damage/Va	andalism of Property	167

2003

$\overline{}$	$\overline{}$	П	N	_	<u></u>
U	U	u	IN		T

AGENCY

OFFENSE CATEGORY

	# OF OFFENSES	
EMBEZZLEMENT	13	
Embezzlement	13	
FRAUD OFFENSES	21	
Credit Card/Automatic Teller Fraud	4	
False Pretenses/Swindle/Confidence Game	15	
Impersonation	2	
DRUG/NARCOTIC OFFENSES	26	
Drug/Narcotic Violations	26	
WEAPON LAW VIOLATIONS	3	
Weapon Law Violations	3	
Shepherd College TOTAL	52	
SEX OFFENSES, FORCIBLE	1	
Forcible Rape	1	
ASSAULT OFFENSES	4	
Simple Assault	4	
BURGLARY/BREAKING & ENTERING	2	
Burglary/Breaking & Entering	2	
LARCENY/THEFT OFFENSES	26	
All Other Larceny	10	
Theft From Building	9	
Theft From Coin Operated Machine or Device	1	
Theft From Motor Vehicle	4	
Theft of Motor Vehicle Parts/Accessories	2	
COUNTERFEITING/FORGERY	1	
Counterfeiting/Forgery	1	
DESTRUCTION/DAMAGE/VANDALISM OF PROP	PERTY 15	
Destruction/Damage/Vandalism of Property	15	
DRUG/NARCOTIC OFFENSES	3	
Drug/Narcotic Violations	3	

COUNTY	
AGEN	CY
	OFFENSE CATEGORY
	OFFENSE

	# OF OFFENSES
Shepherdstown PD TOTAL	7
ASSAULT OFFENSES	1
Intimidation	1
BURGLARY/BREAKING & ENTERING	1
Burglary/Breaking & Entering	1
LARCENY/THEFT OFFENSES	2
All Other Larceny	2
DRUG/NARCOTIC OFFENSES	3
Drug/Narcotic Violations	3
KANAWHA County TOTAL	13,974
County 1017.	,
BCI - SO CHARLESTON TOTAL	10
BCI - SO CHARLESTON TOTAL	10
BCI - SO CHARLESTON TOTAL COUNTERFEITING/FORGERY	10
BCI - SO CHARLESTON TOTAL COUNTERFEITING/FORGERY Counterfeiting/Forgery	10
BCI - SO CHARLESTON TOTAL COUNTERFEITING/FORGERY Counterfeiting/Forgery EMBEZZLEMENT	10 1 1 1
BCI - SO CHARLESTON TOTAL COUNTERFEITING/FORGERY Counterfeiting/Forgery EMBEZZLEMENT Embezzlement	10 1 1 1 1
BCI - SO CHARLESTON TOTAL COUNTERFEITING/FORGERY Counterfeiting/Forgery EMBEZZLEMENT Embezzlement FRAUD OFFENSES	10 1 1 1 1 2
BCI - SO CHARLESTON TOTAL COUNTERFEITING/FORGERY Counterfeiting/Forgery EMBEZZLEMENT Embezzlement FRAUD OFFENSES False Pretenses/Swindle/Confidence Game	10 1 1 1 1 2 2

2003

$\overline{}$	$\overline{}$	П	N	_	<u></u>
U	U	u	IN		T

AGENCY

OFFENSE CATEGORY

OFFENSE

harleston PD	TOTAL	7,255
HOMICIDE OFFENSE	S	7
Murder and Non	negligent Manslaughter	7
SEX OFFENSES, FOI	RCIBLE	55
Forcible Fondlin	g	21
Forcible Rape		17
Forcible Sodomy	/	9
Sexual Assault V	Vith An Object	8
SEX OFFENSES, NO	NFORCIBLE	3
Statutory Rape		;
ASSAULT OFFENSE	S	1,543
Aggravated Assa	ault	339
Intimidation		237
Simple Assault		1,014
KIDNAPING/ABDUCT	TION	18
Kidnaping/Abdu	ction	18
ROBBERY		146
Robbery		146
BURGLARY/BREAKI	NG & ENTERING	759
Burglary/Breakir	ng & Entering	759
LARCENY/THEFT OF		2,246
All Other Larcen	у	1,117
Pocket-picking		2
Purse-snatching		4
Shoplifting		349
Theft From Build	ling	2
Theft From Coin	Operated Machine or Device	9
Theft From Moto	r Vehicle	72
Theft of Motor V	ehicle Parts/Accessories	29
MOTOR VEHICLE TH	EFT	406
Motor Vehicle Th	neft	400
ARSON		35
Arson		3
COUNTERFEITING/F	ORGERY	274
Counterfeiting/F	orgery	274
DESTRUCTION/DAM	AGE/VANDALISM OF PROPERTY	1,066

2003

	- V
COUNT	l T

AGENCY

OFFENSE CATEGORY

<u> #</u>	# OF OFFENSES	
Destruction/Damage/Vandalism of Property	1,066	
EMBEZZLEMENT	34	
Embezzlement	34	
FRAUD OFFENSES	236	
Credit Card/Automatic Teller Fraud	140	
False Pretenses/Swindle/Confidence Game	62	
Impersonation	38	
STOLEN PROPERTY OFFENSES	59	
Stolen Property Offenses	59	
DRUG/NARCOTIC OFFENSES	201	
Drug/Narcotic Violations	201	
GAMBLING OFFENSES	1	
Operating/Promoting/Assisting Gambling	1	
PROSTITUTION OFFENSES	38	
Assisting or Promoting Prostitution	16	
Prostitution	30	
WEAPON LAW VIOLATIONS	59	
Weapon Law Violations	59	
Chesapeake PD TOTAL	55	
ASSAULT OFFENSES	25	
Aggravated Assault	5	
Intimidation	7	
Simple Assault	13	
BURGLARY/BREAKING & ENTERING	13	
Burglary/Breaking & Entering	13	
LARCENY/THEFT OFFENSES	14	
All Other Larceny	8	
Shoplifting	1	
Theft From Building	4	
Theft From Motor Vehicle	1	
MOTOR VEHICLE THEFT	1	
Motor Vehicle Theft	1	
DESTRUCTION/DAMAGE/VANDALISM OF PROPE	RTY 2	
Destruction/Damage/Vandalism of Property	2	

COUNTY	
AGEN	CY
	OFFENSE CATEGORY
	OFFENSE

		# OF OFFEN	ISES
Clendenin PD	TOTAL	3	
ASSAULT OFFENSE	S		1
Simple Assault			1
BURGLARY/BREAKI	NG & ENTERING		2
Burglary/Breakii	ng & Entering		2
DNR - 5 - Kanawha	TOTAL	3	
DRUG/NARCOTIC O	FFENSES		3
Drug/Narcotic V	iolations		3

2003

$\boldsymbol{\sim}$	$\hat{}$		NI	τ	•
U	U	u	IN		r

AGENCY

OFFENSE CATEGORY

OFFENSE

Dunbar PD	TOTAL	471
SEX OFFEN	ISES, FORCIBLE	6
Forcib	ole Fondling	4
Forcib	ole Rape	1
Sexua	ıl Assault With An Object	1
ASSAULT C	FFENSES	129
Aggra	vated Assault	18
Intimio	dation	2
Simple	e Assault	109
ROBBERY		5
Robbe	ery	5
BURGLARY	/BREAKING & ENTERING	49
Burgla	ary/Breaking & Entering	49
LARCENY/T	THEFT OFFENSES	116
All Oth	her Larceny	74
Purse-	-snatching	1
Shopli	ifting	9
Theft I	From Building	8
Theft I	From Coin Operated Machine or Device	1
Theft I	From Motor Vehicle	22
Theft o	of Motor Vehicle Parts/Accessories	1
MOTOR VEI	HICLE THEFT	32
Motor	Vehicle Theft	32
ARSON		1
Arson		1
COUNTERF	EITING/FORGERY	10
Count	erfeiting/Forgery	10
DESTRUCT	ION/DAMAGE/VANDALISM OF PROPER	RTY 98
Destru	uction/Damage/Vandalism of Property	98
EMBEZZLE	MENT	2
Embe	zzlement	2
FRAUD OFF	FENSES	14
Credit	Card/Automatic Teller Fraud	5
False	Pretenses/Swindle/Confidence Game	7
Impers	sonation	2
STOLEN PR	ROPERTY OFFENSES	2

2003

\sim	HIN	ITV
UU	יוטי	1 I I

AGENCY

OFFENSE CATEGORY

		" OF OFFEN	050
		# OF OFFEN	SES
Stolen Property Offense	s		2
DRUG/NARCOTIC OFFENSI	ES		4
Drug/Narcotic Violations	S		4
WEAPON LAW VIOLATIONS	3		3
Weapon Law Violations			3
East Bank PD	TOTAL	7	
ASSAULT OFFENSES			3
Aggravated Assault			1
Simple Assault			2
BURGLARY/BREAKING & E	NTERING		1
Burglary/Breaking & Ent	tering		1
LARCENY/THEFT OFFENSE	ES		2
Theft From Building			2
MOTOR VEHICLE THEFT			1
Motor Vehicle Theft			1
FIRE MARSHAL - Kanawha	TOTAL	9	
ARSON	·		9
Arson			9
Glasgow PD	TOTAL	7	
LARCENY/THEFT OFFENSE	S		3
Theft From Building			2
Theft From Motor Vehicle	le		1
COUNTERFEITING/FORGER	RY		1
Counterfeiting/Forgery			1
DESTRUCTION/DAMAGE/V	ANDALISM OF PROPE	RTY	3
Destruction/Damage/Val	ndalism of Property		3

2003

	- V
COUNT	l T

AGENCY

OFFENSE CATEGORY

OFFENSE

ınawha Co SO	TOTAL	3,688
HOMICIDE OFFENSES	S	9
Murder and Nonn	egligent Manslaughter	9
SEX OFFENSES, FOR	CIBLE	60
Forcible Fondling	I	16
Forcible Rape		31
Forcible Sodomy		(
Sexual Assault W	ith An Object	9
SEX OFFENSES, NON	IFORCIBLE	2
Statutory Rape		2
ASSAULT OFFENSES	;	1,218
Aggravated Assa	ult	135
Intimidation		59
Simple Assault		1,025
KIDNAPING/ABDUCT	ION	9
Kidnaping/Abduc	tion	Ç
ROBBERY		29
Robbery		29
BURGLARY/BREAKIN	IG & ENTERING	732
Burglary/Breaking	g & Entering	732
LARCENY/THEFT OF	FENSES	603
All Other Larceny	,	80
Purse-snatching		7
Shoplifting		55
Theft From Buildi	ng	24
Theft From Coin	Operated Machine or Device	
Theft From Motor	Vehicle	416
Theft of Motor Ve	hicle Parts/Accessories	2
MOTOR VEHICLE THI	≣FT	32
Motor Vehicle The	eft	32
ARSON		41
Arson		4
COUNTERFEITING/FO	DRGERY	118
Counterfeiting/Fo	rgery	118
DESTRUCTION/DAMA	GE/VANDALISM OF PROPERTY	720
Destruction/Dama	age/Vandalism of Property	720

2003

~	$\overline{}$	П	N	T	V
U	v	u	IN		I

AGENCY

OFFENSE CATEGORY

	# OF OFFENSES	
EMBEZZLEMENT	5	
Embezzlement	5	
EXTORTION/BLACKMAIL	1	
Extortion/Blackmail	1	
FRAUD OFFENSES	42	
Credit Card/Automatic Teller Fraud	10	
False Pretenses/Swindle/Confidence Game	22	
Impersonation	10	
STOLEN PROPERTY OFFENSES	33	
Stolen Property Offenses	33	
DRUG/NARCOTIC OFFENSES	18	
Drug Equipment Violations	5	
Drug/Narcotic Violations	13	
WEAPON LAW VIOLATIONS	8	
Weapon Law Violations	8	
Marmet PD TOTAL	21	
LARCENY/THEFT OFFENSES	19	
All Other Larceny	4	
Theft From Building	7	
Theft From Motor Vehicle	8	
MOTOR VEHICLE THEFT	2	
Motor Vehicle Theft	2	

2003

	- V
COUNT	l T

AGENCY

OFFENSE CATEGORY

OFFENSE

Nitro PD	TOTAL	423
SEX OFFENSES, F	ORCIBLE	4
Forcible Fond	lling	3
Forcible Rape	•	1
ASSAULT OFFENS	SES	87
Intimidation		13
Simple Assau	lt	74
ROBBERY		2
Robbery		2
BURGLARY/BREA	KING & ENTERING	16
Burglary/Brea	king & Entering	16
LARCENY/THEFT	OFFENSES	131
All Other Larc	eny	92
Shoplifting		36
Theft From Mo	otor Vehicle	3
MOTOR VEHICLE	THEFT	9
Motor Vehicle	Theft	9
ARSON		1
Arson		1
COUNTERFEITING	S/FORGERY	24
Counterfeiting	g/Forgery	24
DESTRUCTION/DA	MAGE/VANDALISM OF PROPERTY	107
Destruction/D	amage/Vandalism of Property	107
EMBEZZLEMENT		2
Embezzlemen	t	2
FRAUD OFFENSES	S	4
Impersonation	n	4
STOLEN PROPER	TY OFFENSES	2
Stolen Proper	ty Offenses	2
DRUG/NARCOTIC		27
Drug Equipme	ent Violations	1
Drug/Narcotic	Violations	26
WEAPON LAW VIO	DLATIONS	7
Weapon Law	Violations	7

2003

	- V
COUNT	l T

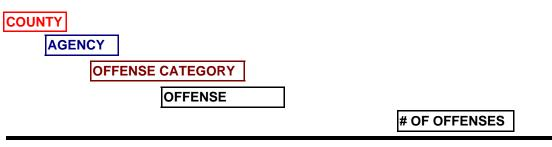
AGENCY

OFFENSE CATEGORY

OFFENSE

Quincy SP	ТОТА	AL	480
	OFFENSES, FORCIBLE		4
	Forcible Fondling		2
	Sexual Assault With An Object		2
SEX	OFFENSES, NONFORCIBLE		1
	Incest		1
ASS	AULT OFFENSES		53
	Aggravated Assault		10
	Intimidation		6
	Simple Assault		38
BUR	GLARY/BREAKING & ENTERING	G	54
	Burglary/Breaking & Entering		54
LAR	CENY/THEFT OFFENSES		169
	All Other Larceny		41
	Shoplifting		14
	Theft From Building		14
	Theft From Motor Vehicle		58
	Theft of Motor Vehicle Parts/Acce	ssories	44
MOT	OR VEHICLE THEFT		32
	Motor Vehicle Theft		32
ARS	ON		4
	Arson		4
COL	INTERFEITING/FORGERY		23
	Counterfeiting/Forgery		23
DES	TRUCTION/DAMAGE/VANDALIS	M OF PROPERTY	91
	Destruction/Damage/Vandalism o	f Property	91
EME	EZZLEMENT		3
	Embezzlement		3
FRA	UD OFFENSES	_	20
	Credit Card/Automatic Teller Frau	_	8
	False Pretenses/Swindle/Confider	nce Game	11
	Impersonation		2
STO	LEN PROPERTY OFFENSES		7
	Stolen Property Offenses		7
DRU	G/NARCOTIC OFFENSES		13
	Drug/Narcotic Violations		13
WEA	PON LAW VIOLATIONS		2

2003



2003

	- V
COUNT	l T

AGENCY

OFFENSE CATEGORY

OFFENSE

So Charleston SP	TOTAL	1,363
SEX OFFENSES, FOR	CIBLE	9
Forcible Fondling	9	5
Forcible Rape		1
Forcible Sodomy		1
Sexual Assault W	/ith An Object	2
ASSAULT OFFENSES	3	107
Aggravated Assa	ult	16
Intimidation		20
Simple Assault		71
KIDNAPING/ABDUCT	ION	1
Kidnaping/Abdud	etion	1
BURGLARY/BREAKIN	NG & ENTERING	85
Burglary/Breakin	g & Entering	85
LARCENY/THEFT OF	FENSES	808
All Other Larceny	1	134
Shoplifting		8
Theft From Build	ing	2
Theft From Motor	v Vehicle	412
Theft of Motor Ve	hicle Parts/Accessories	253
MOTOR VEHICLE TH	EFT	55
Motor Vehicle Th	eft	55
ARSON		2
Arson		2
COUNTERFEITING/FO	ORGERY	43
Counterfeiting/Fo	orgery	43
DESTRUCTION/DAMA	AGE/VANDALISM OF PROPERTY	131
Destruction/Dama	age/Vandalism of Property	131
EMBEZZLEMENT		2
Embezzlement		2
FRAUD OFFENSES		38
Credit Card/Auto	matic Teller Fraud	7
False Pretenses/s	Swindle/Confidence Game	29
Impersonation		2
STOLEN PROPERTY	OFFENSES	5
Stolen Property (Offenene	-

AGENCY OFFENSE CATEGORY OFFENSE	
	# OF OFFENSES
DRUG/NARCOTIC OFFENSES	73
Drug/Narcotic Violations	73
WEAPON LAW VIOLATIONS	3
Weapon Law Violations	3

2003

$\boldsymbol{\sim}$	$\hat{}$		NI	τ	•
U	U	u	IN		r

AGENCY

OFFENSE CATEGORY

OFFENSE

South Charleston PD TOTA	AL 810
HOMICIDE OFFENSES	
Murder and Nonnegligent Mansla	ughter 1
SEX OFFENSES, FORCIBLE	5
Forcible Fondling	3
Forcible Rape	2
ASSAULT OFFENSES	152
Aggravated Assault	23
Intimidation	36
Simple Assault	96
KIDNAPING/ABDUCTION	3
Kidnaping/Abduction	3
ROBBERY	7
Robbery	7
BURGLARY/BREAKING & ENTERING	G 63
Burglary/Breaking & Entering	63
LARCENY/THEFT OFFENSES	274
All Other Larceny	7
Pocket-picking	1
Purse-snatching	2
Shoplifting	149
Theft From Building	17
Theft From Coin Operated Machin	ne or Device 2
Theft From Motor Vehicle	91
Theft of Motor Vehicle Parts/Acce	ssories 6
MOTOR VEHICLE THEFT	1
Motor Vehicle Theft	1
ARSON	1
Arson	1
COUNTERFEITING/FORGERY	40
Counterfeiting/Forgery	40
DESTRUCTION/DAMAGE/VANDALIS	SM OF PROPERTY 197
Destruction/Damage/Vandalism o	f Property 197
EMBEZZLEMENT	9
Embezzlement	9
FRAUD OFFENSES	31
Credit Card/Automatic Teller Frau	d 11

AGENCY OFFENSE CATEGORY OFFENSE	
	# OF OFFENSES
False Pretenses/Swindle/Confidence Game	17
Impersonation	3
STOLEN PROPERTY OFFENSES	11
Stolen Property Offenses	11
DRUG/NARCOTIC OFFENSES	11
Drug Equipment Violations	10
Drug/Narcotic Violations	1

2003

COUNTY

AGENCY

OFFENSE CATEGORY

OFFENSE

lbans PD	TOTAL	252
SEX OFFENSES,	FORCIBLE	2
Forcible Ra	pe	1
Sexual Assa	ault With An Object	1
SEX OFFENSES,	NONFORCIBLE	1
Statutory Ra	ape	1
ASSAULT OFFER	NSES	47
Aggravated	Assault	ŧ.
Intimidation	ı	3
Simple Assa	ault	39
ROBBERY		3
Robbery		3
BURGLARY/BRE	AKING & ENTERING	37
Burglary/Br	eaking & Entering	37
LARCENY/THEF	T OFFENSES	104
All Other La	rceny	24
Pocket-pick	ing	1
Purse-snato	ching	1
Shoplifting		4
Theft From	Building	26
Theft From	Coin Operated Machine or Device	2
Theft From	Motor Vehicle	41
Theft of Mot	tor Vehicle Parts/Accessories	į
MOTOR VEHICLI	E THEFT	24
Motor Vehic	ele Theft	24
ARSON		2
Arson		:
COUNTERFEITIN	IG/FORGERY	17
Counterfeiti	ng/Forgery	17
DESTRUCTION/D	DAMAGE/VANDALISM OF PROPERTY	11
Destruction	/Damage/Vandalism of Property	11
FRAUD OFFENS	ES	4
Credit Card	/Automatic Teller Fraud	2
False Preter	nses/Swindle/Confidence Game	1
Wire Fraud		

2003

	- V
COUNT	l T

AGENCY

OFFENSE CATEGORY

		•		# OF OFFENS	SES
tf ME	TRO DR	RUG ENFORCEMENT	TOTAL	145	
<u></u>		G/NARCOTIC OFFENSES	=	140	144
		Drug Equipment Violation			19
		Drug/Narcotic Violations			126
Turn	oike - Ka	nawha	TOTAL	21	
		AULT OFFENSES			3
		Aggravated Assault			2
		Simple Assault			1
	MOT	OR VEHICLE THEFT			2
		Motor Vehicle Theft			2
	DEST	TRUCTION/DAMAGE/VAI	NDALISM OF PROPE	RTY	3
		Destruction/Damage/Vand	lalism of Property		3
	DRU	G/NARCOTIC OFFENSES	8		13
		Drug/Narcotic Violations			13
WVS	C Secur	ity	TOTAL	72	
	ASSA	AULT OFFENSES			19
		Aggravated Assault			1
		Intimidation			10
		Simple Assault			8
	ROB	BERY			2
		Robbery			2
	BUR	GLARY/BREAKING & EN	TERING		14
		Burglary/Breaking & Enter	ring		14
	LAR	CENY/THEFT OFFENSES	3		20
		All Other Larceny			7
		Theft From Building			10
		Theft From Motor Vehicle			3
	DEST	TRUCTION/DAMAGE/VAI		RTY	15
		Destruction/Damage/Vand	lalism of Property		15
	FRAU	JD OFFENSES			1
		Credit Card/Automatic Tel			1
	DRU	G/NARCOTIC OFFENSES	3		1
		Drug/Narcotic Violations			1
5	County	TOTAL			247

2003

		м	_	~
	u	N		T.

AGENCY

OFFENSE CATEGORY

		# OF OFFENSES
Lewis Co SO	TOTAL	13
ASSAULT OFFEN	ISES	8
Aggravated	Assault	1
Intimidation		2
Simple Assa	ult	5
LARCENY/THEF1	OFFENSES	4
All Other La	rceny	2
Theft From I	3uilding	2
DESTRUCTION/D	AMAGE/VANDALISM OF PROPE	ERTY 1
Destruction/	Damage/Vandalism of Property	1
Weston PD	TOTAL	41
ASSAULT OFFEN	ISES	27
Aggravated	Assault	1
Intimidation		2
Simple Assa	ult	24
BURGLARY/BRE	AKING & ENTERING	1
Burglary/Bre	eaking & Entering	1
LARCENY/THEFT	OFFENSES	4
All Other La	rceny	2
Theft From I	Motor Vehicle	2
MOTOR VEHICLE	THEFT	1
Motor Vehic	le Theft	1
DESTRUCTION/D	AMAGE/VANDALISM OF PROPE	ERTY 4
Destruction/	Damage/Vandalism of Property	4
DRUG/NARCOTIC	OFFENSES	3
Drug/Narcot	ic Violations	3
WEAPON LAW V	IOLATIONS	1
Weapon Lav	v Violations	1

2003

	- V
COUNT	l T

AGENCY

OFFENSE CATEGORY

OFFENSE

leston SP	TOTAL	204
HOMICIDE OFFE	NSES	1
Murder and	l Nonnegligent Manslaughter	1
SEX OFFENSES	, FORCIBLE	1
Sexual Ass	ault With An Object	1
ASSAULT OFFE	NSES	34
Aggravated	l Assault	5
Intimidation	1	7
Simple Ass	ault	22
ROBBERY		1
Robbery		1
BURGLARY/BRI	EAKING & ENTERING	2
Burglary/Bi	reaking & Entering	2
LARCENY/THEF	T OFFENSES	57
All Other La	arceny	26
Shoplifting		11
Theft From	Building	10
Theft From	Coin Operated Machine or Device	1
Theft From	Motor Vehicle	6
Theft of Mo	tor Vehicle Parts/Accessories	3
MOTOR VEHICL	E THEFT	9
Motor Vehi	cle Theft	9
ARSON		1
Arson		1
COUNTERFEITI	NG/FORGERY	10
Counterfeit	ing/Forgery	10
DESTRUCTION/	DAMAGE/VANDALISM OF PROPERTY	32
Destruction	n/Damage/Vandalism of Property	32
EMBEZZLEMEN		3
Embezzlem	ent	3
FRAUD OFFENS	· _ •	21
	l/Automatic Teller Fraud	3
False Prete	nses/Swindle/Confidence Game	17
Impersonat	ion	1
STOLEN PROPE	RTY OFFENSES	2
Stolen Prop	perty Offenses	2
DRUG/NARCOTI	IC OFFENSES	27

2003

AGENCY OFFENSE CATEGORY			
OFFENSE		# OF OFFENS	ES
		# 01 011 Little	
Drug/Narcotic Violation	ons		27
WEAPON LAW VIOLATIO	NS		3
Weapon Law Violation	ns		3
LINCOLN County TOTAL			884
FIRE MARSHAL - LINCOLN	TOTAL	3	
ARSON			3
Arson			3
Hamlin PD	TOTAL	3	
ASSAULT OFFENSES			1
Simple Assault			1
LARCENY/THEFT OFFEN	SES		1
Theft From Building			1
DRUG/NARCOTIC OFFEN	ISES		1

Drug/Narcotic Violations

2003

	- V
COUNT	l T

AGENCY

OFFENSE CATEGORY

OFFENSE

Hamlin SP	TOTAL	930
SEX	OFFENSES, FORCIBLE	10
	Forcible Fondling	5
	Forcible Rape	2
	Sexual Assault With An Object	3
SEX	OFFENSES, NONFORCIBLE	4
	Statutory Rape	4
ASS	AULT OFFENSES	301
	Aggravated Assault	41
	Intimidation	22
	Simple Assault	239
KIDN	IAPING/ABDUCTION	1
	Kidnaping/Abduction	1
ROB	BERY	3
	Robbery	3
BUR	GLARY/BREAKING & ENTERING	124
	Burglary/Breaking & Entering	124
LAR	CENY/THEFT OFFENSES	203
	All Other Larceny	89
	Shoplifting	3
	Theft From Building	31
	Theft From Motor Vehicle	27
	Theft of Motor Vehicle Parts/Accessories	54
MOT	OR VEHICLE THEFT	64
	Motor Vehicle Theft	64
ARS	ON	8
	Arson	8
COU	NTERFEITING/FORGERY	20
	Counterfeiting/Forgery	20
DES	TRUCTION/DAMAGE/VANDALISM OF PROPE	RTY 131
	Destruction/Damage/Vandalism of Property	131
EMB	EZZLEMENT	1
	Embezzlement	1
FRAI	JD OFFENSES	9
	Credit Card/Automatic Teller Fraud	1
	False Pretenses/Swindle/Confidence Game	8
STO	LEN PROPERTY OFFENSES	8

2003

COUNT	Υ			
1	AGENCY			
<u></u>	OFFENS	E CATEGORY		
	OTTENO			
		OFFENSE		
			# OF	OFFENSES
		Stolen Property Offenses		8
	DRUG	S/NARCOTIC OFFENSES	;	35
		Drug/Narcotic Violations		35
	PORI	NOGRAPHY/OBSCENE N	IATERIAL	1
		Pornography/Obscene Ma	terial	1
	WEA	PON LAW VIOLATIONS		5
		Weapon Law Violations		5
Logan	County	TOTAL		2,350
	Chapmanville	PD	TOTAL	148
		AULT OFFENSES		24
		Aggravated Assault		10
		Intimidation		7
		Simple Assault		9
	BURG	GLARY/BREAKING & EN	TERING	11
		Burglary/Breaking & Enter	ing	11
	LARC	ENY/THEFT OFFENSES		42
		All Other Larceny		13
		Shoplifting		15
		Theft From Building		1
		Theft From Motor Vehicle		13
	МОТО	OR VEHICLE THEFT		4
		Motor Vehicle Theft		4
	COU	NTERFEITING/FORGERY	•	5
		Counterfeiting/Forgery		5
	DEST	RUCTION/DAMAGE/VAN	IDALISM OF PROPERTY	28
		Destruction/Damage/Vand	alism of Property	28
	FRAU	JD OFFENSES		1
		False Pretenses/Swindle/C	Confidence Game	1
	STOL	EN PROPERTY OFFENS	SES	2
		Stolen Property Offenses		2
	DRUG	G/NARCOTIC OFFENSES	;	23
		Drug Equipment Violations	S	6
		Drug/Narcotic Violations		21
	WEA	PON LAW VIOLATIONS		2

Weapon Law Violations

2

2003

CO	IIIN	ITV
\mathbf{v}	UIT	

AGENCY

OFFENSE CATEGORY

	# O	FOFFENSES
DNR - 5 - Logan TO	TAL	5
COUNTERFEITING/FORGERY		2
Counterfeiting/Forgery		2
DRUG/NARCOTIC OFFENSES		2
Drug/Narcotic Violations		2
WEAPON LAW VIOLATIONS		1
Weapon Law Violations		1
FIRE MARSHAL - Logan TO	OTAL	3
ARSON		3
Arson		3
- 3	OTAL	140
ASSAULT OFFENSES		66
Aggravated Assault		2
Intimidation		20
Simple Assault		44
BURGLARY/BREAKING & ENTER	RING	13
Burglary/Breaking & Entering		13
LARCENY/THEFT OFFENSES		29
All Other Larceny		26
Shoplifting		2
Theft From Motor Vehicle		1
MOTOR VEHICLE THEFT		7
Motor Vehicle Theft		7
ARSON		1
Arson		1
COUNTERFEITING/FORGERY		3
Counterfeiting/Forgery		3
DESTRUCTION/DAMAGE/VANDA		16
Destruction/Damage/Vandalisr	n of Property	16
DRUG/NARCOTIC OFFENSES		5
Drug/Narcotic Violations		5

2003

COUNT	I T

AGENCY

OFFENSE CATEGORY

OFFENSE

Logan PD	TOTAL	391
ASSA	AULT OFFENSES	60
	Aggravated Assault	15
	Intimidation	5
	Simple Assault	40
BUR	GLARY/BREAKING & ENTERING	30
	Burglary/Breaking & Entering	30
LAR	CENY/THEFT OFFENSES	187
	All Other Larceny	10
	Purse-snatching	1
	Shoplifting	124
	Theft From Building	16
	Theft From Coin Operated Machine or Device	2
	Theft From Motor Vehicle	18
	Theft of Motor Vehicle Parts/Accessories	16
MOT	OR VEHICLE THEFT	5
	Motor Vehicle Theft	5
ARSO	ON	1
	Arson	1
COU	NTERFEITING/FORGERY	3
	Counterfeiting/Forgery	3
DEST	TRUCTION/DAMAGE/VANDALISM OF PROPERTY	68
	Destruction/Damage/Vandalism of Property	68
EMB	EZZLEMENT	4
	Embezzlement	4
FRAU	JD OFFENSES	6
	False Pretenses/Swindle/Confidence Game	6
STO	LEN PROPERTY OFFENSES	2
	Stolen Property Offenses	2
DRU	G/NARCOTIC OFFENSES	23
	Drug/Narcotic Violations	23
WEA	PON LAW VIOLATIONS	2
	Weapon Law Violations	2

2003

	- V
COUNT	l T

AGENCY

OFFENSE CATEGORY

OFFENSE

Logan SP TO	TAL 1,830
HOMICIDE OFFENSES	1
Murder and Nonnegligent Mans	slaughter 1
SEX OFFENSES, FORCIBLE	7
Forcible Fondling	2
Forcible Rape	2
Sexual Assault With An Object	3
SEX OFFENSES, NONFORCIBLE	4
Incest	1
Statutory Rape	3
ASSAULT OFFENSES	424
Aggravated Assault	88
Intimidation	68
Simple Assault	273
ROBBERY	12
Robbery	12
BURGLARY/BREAKING & ENTER	ING 185
Burglary/Breaking & Entering	185
LARCENY/THEFT OFFENSES	510
All Other Larceny	50
Shoplifting	16
Theft From Building	138
Theft From Coin Operated Mac	hine or Device 4
Theft From Motor Vehicle	84
Theft of Motor Vehicle Parts/Ac	ccessories 218
MOTOR VEHICLE THEFT	123
Motor Vehicle Theft	123
ARSON	12
Arson	12
COUNTERFEITING/FORGERY	50
Counterfeiting/Forgery	50
DESTRUCTION/DAMAGE/VANDAI	LISM OF PROPERTY 279
Destruction/Damage/Vandalisn	n of Property 279
EMBEZZLEMENT	3
Embezzlement	3
FRAUD OFFENSES	24
False Pretenses/Swindle/Confi	

2003

$\overline{}$	$\overline{}$	П	N	_	<u></u>
U	U	u	IN		T

AGENCY

OFFENSE CATEGORY

	# OF OFFENSES
Impersonation	4
Wire Fraud	6
STOLEN PROPERTY OFFENSES	8
Stolen Property Offenses	8
DRUG/NARCOTIC OFFENSES	152
Drug Equipment Violations	1
Drug/Narcotic Violations	152
PORNOGRAPHY/OBSCENE MATERIAL	1
Pornography/Obscene Material	1
PROSTITUTION OFFENSES	1
Assisting or Promoting Prostitution	1
WEAPON LAW VIOLATIONS	27
Weapon Law Violations	27
Man PD TOTAL	35
ASSAULT OFFENSES	4
Aggravated Assault	1
Simple Assault	3
BURGLARY/BREAKING & ENTERING	3
Burglary/Breaking & Entering	3
LARCENY/THEFT OFFENSES	7
All Other Larceny	2
Shoplifting	2
Theft From Building	1
Theft From Motor Vehicle	2
COUNTERFEITING/FORGERY	3
Counterfeiting/Forgery	3
DRUG/NARCOTIC OFFENSES	15
Drug/Narcotic Violations	15
WEAPON LAW VIOLATIONS	3
Weapon Law Violations	3
tf US 119 TASK FORCE TOTAL	39
DRUG/NARCOTIC OFFENSES	36
Drug/Narcotic Violations	36
PROSTITUTION OFFENSES	3
Prostitution	3

COUNTY			
AGENCY			
OFFENSE CATEGORY			
OFFENSE			
		# OF OFFEN	SES
West Logan PD	TOTAL	3	
LARCENY/THEFT OFFE	ENSES		2
Theft From Buildin	g		1
Theft From Motor V	/ehicle		1
DESTRUCTION/DAMAG	SE/VANDALISM OF PROF	PERTY	1
Destruction/Damag	e/Vandalism of Property		1
MARION County TOTAL		•	1,792
BCI - FAIRMONT	TOTAL	27	
DRUG/NARCOTIC OFF	ENSES		27
Drug/Narcotic Viola	ations		27
DNR - 1 - Marion	TOTAL	8	
DESTRUCTION/DAMAG	SE/VANDALISM OF PROF	PERTY	1
Destruction/Damag	e/Vandalism of Property		1
STOLEN PROPERTY O			1
Stolen Property Of			1
DRUG/NARCOTIC OFF			2
Drug/Narcotic Viola			2
WEAPON LAW VIOLAT			4

2003

\sim	HIN	ITV
UU	יוטי	1 I I

AGENCY

OFFENSE CATEGORY

OFFENSE

Fairmont Campus Police	TOTAL	122
ASSAULT OFFENSES		15
Intimidation		13
Simple Assault		2
BURGLARY/BREAKING 8	& ENTERING	12
Burglary/Breaking &	Entering	12
LARCENY/THEFT OFFEN	ISES	46
All Other Larceny		2
Theft From Building		23
Theft From Motor Vel	hicle	19
Theft of Motor Vehicl	e Parts/Accessories	2
ARSON		1
Arson		1
COUNTERFEITING/FORG	BERY	1
Counterfeiting/Forge	ry	1
DESTRUCTION/DAMAGE	/VANDALISM OF PROPERTY	46
Destruction/Damage/	Vandalism of Property	46
FRAUD OFFENSES		1
Impersonation		1

2003

	- V
COUNT	l T

AGENCY

OFFENSE CATEGORY

OFFENSE

Fairmont PD	TOTAL	931
SEX OFFENSES, FORCIBI	E	11
Forcible Fondling		1
Forcible Rape		9
Forcible Sodomy		1
SEX OFFENSES, NONFOR	CIBLE	5
Statutory Rape		5
ASSAULT OFFENSES		214
Aggravated Assault		18
Intimidation		9
Simple Assault		189
KIDNAPING/ABDUCTION		3
Kidnaping/Abduction		3
ROBBERY		12
Robbery		12
BURGLARY/BREAKING &	ENTERING	88
Burglary/Breaking & E	ntering	88
LARCENY/THEFT OFFENS	SES	274
All Other Larceny		83
Pocket-picking		1
Purse-snatching		1
Shoplifting		44
Theft From Building		79
Theft From Coin Opera	ated Machine or Device	2
Theft From Motor Vehi	cle	62
Theft of Motor Vehicle	Parts/Accessories	4
MOTOR VEHICLE THEFT		20
Motor Vehicle Theft		20
ARSON		9
Arson		9
COUNTERFEITING/FORGI	ERY	8
Counterfeiting/Forgery	1	8
DESTRUCTION/DAMAGE/	VANDALISM OF PROPERTY	211
Destruction/Damage/V	andalism of Property	211
EMBEZZLEMENT		4
Embezzlement		4

2003

COUN	ΤY	
	AG	ENCY

OFFENSE CATEGORY

<u></u>	# OF OFFENSES	
FRAUD OFFENSES	30	
Credit Card/Automatic Teller Fraud	17	
False Pretenses/Swindle/Confidence Game	14	
STOLEN PROPERTY OFFENSES	1	
Stolen Property Offenses	1	
DRUG/NARCOTIC OFFENSES	31	
Drug Equipment Violations	1	
Drug/Narcotic Violations	31	
GAMBLING OFFENSES	1	
Gambling Equipment Violations	1	
WEAPON LAW VIOLATIONS	3	
Weapon Law Violations	3	

2003

	- V
COUNT	l T

AGENCY

OFFENSE CATEGORY

OFFENSE

Fairmont SP	TOTAL	245
SEX OFFENSES	S, FORCIBLE	3
Forcible Fo	ondling	3
ASSAULT OFFE	ENSES	44
Aggravated	d Assault	7
Intimidatio	n	6
Simple Ass	sault	31
KIDNAPING/AB	DUCTION	1
Kidnaping/	/Abduction	1
BURGLARY/BR	EAKING & ENTERING	18
Burglary/B	reaking & Entering	18
LARCENY/THEF	FT OFFENSES	97
All Other L	arceny	38
Shoplifting	1	3
Theft From	n Building	1
Theft From	Coin Operated Machine or Device	3
Theft From	n Motor Vehicle	5
Theft of Mo	otor Vehicle Parts/Accessories	47
MOTOR VEHICL	E THEFT	5
Motor Vehi	icle Theft	5
COUNTERFEITI	NG/FORGERY	9
Counterfei	ting/Forgery	9
DESTRUCTION	DAMAGE/VANDALISM OF PROPERTY	41
Destruction	n/Damage/Vandalism of Property	41
EMBEZZLEMEN	IT	3
Embezzlen	nent	3
FRAUD OFFENS	SES	19
False Prete	enses/Swindle/Confidence Game	18
Impersona	tion	1
STOLEN PROPI	ERTY OFFENSES	2
Stolen Pro	perty Offenses	2
DRUG/NARCOT	IC OFFENSES	2
Drug/Narce	otic Violations	2
WEAPON LAW	VIOLATIONS	1
Weapon I a	aw Violations	_

2003

COU	YTN
000	

AGENCY

OFFENSE CATEGORY

		# OF OFFENSES	3
FIRE MARSHAL - MARION	TOTAL	7	
ARSON			7
Arson			7
Grant Town PD	TOTAL	2	
DESTRUCTION/DAMAGE/	VANDALISM OF PRO	PERTY	1
Destruction/Damage/\	/andalism of Property		1
DRUG/NARCOTIC OFFEN	SES		1
Drug/Narcotic Violatio	ons		1
Mannington PD	TOTAL	14	
ASSAULT OFFENSES			7
Aggravated Assault			1
Simple Assault			6
ROBBERY			1
Robbery			1
BURGLARY/BREAKING &	ENTERING		1
Burglary/Breaking & E	Entering		1
COUNTERFEITING/FORG	ERY		1
Counterfeiting/Forger	y		1
DRUG/NARCOTIC OFFEN	SES		4
Drug/Narcotic Violation	ons		4

2003

	- V
COUNT	l T

AGENCY

OFFENSE CATEGORY

OFFENSE

Marion Co SO	TOTAL	508
SEX OFFENSES, I	FORCIBLE	5
Forcible Fond	dling	1
Forcible Rape	•	4
SEX OFFENSES, I	NONFORCIBLE	2
Statutory Rap	oe e	2
ASSAULT OFFENS	SES	104
Aggravated A	ssault	7
Intimidation		3
Simple Assau	ılt	94
ROBBERY		1
Robbery		1
BURGLARY/BREA	KING & ENTERING	44
Burglary/Brea	aking & Entering	44
LARCENY/THEFT	OFFENSES	142
All Other Lard	ceny	64
Purse-snatch	ing	5
Shoplifting		14
Theft From B	uilding	20
Theft From C	oin Operated Machine or Device	6
Theft From M	otor Vehicle	16
Theft of Moto	r Vehicle Parts/Accessories	17
MOTOR VEHICLE	THEFT	23
Motor Vehicle	e Theft	23
ARSON		2
Arson		2
COUNTERFEITING	G/FORGERY	5
Counterfeitin	g/Forgery	5
DESTRUCTION/D/	AMAGE/VANDALISM OF PROPERTY	162
Destruction/E	Damage/Vandalism of Property	162
EMBEZZLEMENT		1
Embezzlemer	nt	1
FRAUD OFFENSE	S	8
Credit Card/A	utomatic Teller Fraud	2
False Pretens	ses/Swindle/Confidence Game	6
STOLEN PROPER	TY OFFENSES	1
Stolen Prope	rty Offenses	1

2003

AGENCY

OFFENSE CATEGORY

	# OF OFFENSES	
DRUG/NARCOTIC OFFENSES	3	
Drug/Narcotic Violations	3	
PORNOGRAPHY/OBSCENE MATE	RIAL 1	
Pornography/Obscene Material	1	
WEAPON LAW VIOLATIONS	4	
Weapon Law Violations	4	
Monongah PD TO	TAL 22	
ASSAULT OFFENSES	4	
Intimidation	2	
Simple Assault	2	
BURGLARY/BREAKING & ENTER	NG 1	
Burglary/Breaking & Entering	1	
LARCENY/THEFT OFFENSES	5	
All Other Larceny	2	
Theft From Building	1	
Theft From Motor Vehicle	2	
MOTOR VEHICLE THEFT	1	
Motor Vehicle Theft	1	
ARSON	1	
Arson	1	
COUNTERFEITING/FORGERY	1	
Counterfeiting/Forgery	1	
DESTRUCTION/DAMAGE/VANDAL	LISM OF PROPERTY 4	
Destruction/Damage/Vandalism	of Property 4	
FRAUD OFFENSES	2	
Credit Card/Automatic Teller Fr	aud 1	
False Pretenses/Swindle/Confid	dence Game 1	
STOLEN PROPERTY OFFENSES	1	
Stolen Property Offenses	1	
DRUG/NARCOTIC OFFENSES	1	
Drug/Narcotic Violations	1	
WEAPON LAW VIOLATIONS	1	
Weapon Law Violations	1	

COUNTY			
AGE	NCY		
	OFFENSE CATEGOR	Y	
	OFFENSE		
		<u>#</u>	OF OFFENSES
Riv	esville PD	TOTAL	2
	LARCENY/THEFT	OFFENSES	1
	Shoplifting		1
	DESTRUCTION/DA	MAGE/VANDALISM OF PROPER	TY 1
	Destruction/Da	amage/Vandalism of Property	1
Marshall	County TOTAL		1,057
Ве	nwood PD	TOTAL	24
	ASSAULT OFFENS	SES	7
	Simple Assaul	lt	7
	BURGLARY/BREA	KING & ENTERING	1
	Burglary/Brea	king & Entering	1
	LARCENY/THEFT	OFFENSES	13
	Shoplifting		13
	MOTOR VEHICLE	THEFT	1
	Motor Vehicle	Theft	1
	FRAUD OFFENSES	5	1
	False Pretense	es/Swindle/Confidence Game	1
	DRUG/NARCOTIC	OFFENSES	1
	Drug/Narcotic	Violations	1

2003

\sim	HIN	ITV
UU	יוטי	1 I I

AGENCY

OFFENSE CATEGORY

OFFENSE

OF OFFENSES **52 Cameron PD TOTAL SEX OFFENSES, FORCIBLE** 1 Sexual Assault With An Object 1 **ASSAULT OFFENSES** 13 **Aggravated Assault** 6 Intimidation Simple Assault **BURGLARY/BREAKING & ENTERING** 10 **Burglary/Breaking & Entering** 10 LARCENY/THEFT OFFENSES 11 **All Other Larceny Pocket-picking Purse-snatching** Theft From Building **Theft From Motor Vehicle** Theft of Motor Vehicle Parts/Accessories **MOTOR VEHICLE THEFT Motor Vehicle Theft** 2 **DESTRUCTION/DAMAGE/VANDALISM OF PROPERTY** 11 **Destruction/Damage/Vandalism of Property** 11 **FRAUD OFFENSES** 3 False Pretenses/Swindle/Confidence Game 2 Impersonation **DNR - 1 - Marshall TOTAL WEAPON LAW VIOLATIONS** 1 **Weapon Law Violations** 1

2003

20	HIN	Υ
CO	UN	HT

AGENCY

OFFENSE CATEGORY

OFFENSE

Glen Dale PD	TOTAL	38
ASSAULT OFFE	ENSES	12
Intimidation	on	1
Simple As	sault	11
BURGLARY/BR	EAKING & ENTERING	2
Burglary/B	Breaking & Entering	2
LARCENY/THEI	FT OFFENSES	8
All Other L	arceny	2
Shoplifting	9	3
Theft From	n Coin Operated Machine or Device	2
Theft From	n Motor Vehicle	1
COUNTERFEITI	ING/FORGERY	1
Counterfei	iting/Forgery	1
DESTRUCTION	/DAMAGE/VANDALISM OF PROPERTY	10
Destructio	n/Damage/Vandalism of Property	10
FRAUD OFFENS	SES	1
False Pret	enses/Swindle/Confidence Game	1
DRUG/NARCOT	TIC OFFENSES	4
Drug/Narc	otic Violations	4

2003

	- V
COUNT	l T

AGENCY

OFFENSE CATEGORY

OFFENSE

larshall Co	SO	TOTAL	542
HON	MICIDE OFFENSES		1
	Murder and Nonneglige	ent Manslaughter	1
SEX	OFFENSES, FORCIBL	.E	8
	Forcible Fondling		4
	Forcible Rape		2
	Forcible Sodomy		1
	Sexual Assault With Ar	n Object	1
SEX	OFFENSES, NONFOR	CIBLE	4
	Incest		3
	Statutory Rape		1
ASS	AULT OFFENSES		189
	Aggravated Assault		6
	Intimidation		77
	Simple Assault		107
BUR	RGLARY/BREAKING &	ENTERING	45
	Burglary/Breaking & Er	ntering	45
LAR	CENY/THEFT OFFENS	ES	96
	All Other Larceny		52
	Pocket-picking		1
	Theft From Building		17
	Theft From Coin Opera	ted Machine or Device	3
	Theft From Motor Vehi	cle	22
	Theft of Motor Vehicle	Parts/Accessories	1
MOT	OR VEHICLE THEFT		10
	Motor Vehicle Theft		10
ARS	ON		1
	Arson		1
COL	JNTERFEITING/FORGE	RY	2
	Counterfeiting/Forgery		2
DES	TRUCTION/DAMAGE/\	ANDALISM OF PROPERTY	146
	Destruction/Damage/Value	andalism of Property	146
FRA	UD OFFENSES		29
	Credit Card/Automatic	Teller Fraud	9
	False Pretenses/Swind	le/Confidence Game	20
DDI	IC/NADCOTIC OFFENS	NEC .	7

2003

AGENCY			
OFFENSE CATEGOR OFFENSE	<u>Y</u>	# OF OFFENSES	<u>;</u>
Drug Equipme	nt Violations		3
Drug/Narcotic	/iolations		6
WEAPON LAW VIO	LATIONS		1
Weapon Law V	iolations		1
Mc Mechen PD	TOTAL	6	
ASSAULT OFFENS	ES		6

Aggravated Assault Simple Assault

2003

	- V
COUNT	l T

AGENCY

OFFENSE CATEGORY

OFFENSE

Moundsville PD	TOTAL	348
SEX OFFENSES, FOR	CIBLE	1
Forcible Rape		1
ASSAULT OFFENSES		78
Aggravated Assau	lt	4
Intimidation		7
Simple Assault		67
ROBBERY		2
Robbery		2
BURGLARY/BREAKING	3 & ENTERING	24
Burglary/Breaking	& Entering	24
LARCENY/THEFT OFF	ENSES	109
All Other Larceny		50
Shoplifting		g
Theft From Buildin	g	3
Theft From Coin O	perated Machine or Device	4
Theft From Motor	/ehicle	38
Theft of Motor Veh	icle Parts/Accessories	5
MOTOR VEHICLE THE	FT	10
Motor Vehicle The	ft	10
ARSON		3
Arson		3
COUNTERFEITING/FO	RGERY	5
Counterfeiting/For	gery	5
DESTRUCTION/DAMAG	SE/VANDALISM OF PROPERTY	93
Destruction/Damag	ge/Vandalism of Property	93
EMBEZZLEMENT		1
Embezzlement		1
FRAUD OFFENSES		7
False Pretenses/St	windle/Confidence Game	7
DRUG/NARCOTIC OFF	ENSES	12
Drug/Narcotic Viol		12
WEAPON LAW VIOLAT		3
Weapon Law Viola	tions	

2003

AGENCY

OFFENSE CATEGORY

	#	FOF OFFENSES	
Moundsville SP	TOTAL	125	
SEX OFFENSES, FORCIBL	.E	4	
Forcible Fondling		3	
Forcible Sodomy		1	
ASSAULT OFFENSES		21	
Aggravated Assault		2	
Intimidation		7	
Simple Assault		12	
BURGLARY/BREAKING &	ENTERING	6	
Burglary/Breaking & E	ntering	6	
LARCENY/THEFT OFFENS	ES	26	
All Other Larceny		2	
Theft From Building		13	
Theft From Motor Vehic	cle	1	
Theft of Motor Vehicle	Parts/Accessories	10	
MOTOR VEHICLE THEFT		1	
Motor Vehicle Theft		1	
COUNTERFEITING/FORGE	RY	1	
Counterfeiting/Forgery		1	
DESTRUCTION/DAMAGE/\	ANDALISM OF PROPER	RTY 22	
Destruction/Damage/Value	andalism of Property	22	
EMBEZZLEMENT		1	
Embezzlement		1	
FRAUD OFFENSES		7	
False Pretenses/Swind	le/Confidence Game	6	
Impersonation		1	
STOLEN PROPERTY OFFE	ENSES	1	
Stolen Property Offens	es	1	
DRUG/NARCOTIC OFFENS		34	
Drug/Narcotic Violation	ıs	34	
WEAPON LAW VIOLATION		1	
Weapon Law Violations	S	1	i
Mason County TOTAL		1,037	
FIRE MARSHAL - Mason	TOTAL	4	
ARSON	_	4	
Arson		4	

2003

AGENCY OFFENSE CATEGORY OFFENSE # OF OFFENSES Hartford PD TOTAL 4 BURGLARY/BREAKING & ENTERING 2 Burglary/Breaking & Entering 2 LARCENY/THEFT OFFENSES 1 Theft From Building 1 DESTRUCTION/DAMAGE/VANDALISM OF PROPERTY 1

Destruction/Damage/Vandalism of Property

2003

	- V
COUNT	l T

AGENCY

OFFENSE CATEGORY

OFFENSE

Mason Co SO	TOTAL	295
SEX OFFENSES,	FORCIBLE	1
Forcible Rap	e	1
ASSAULT OFFEN	SES	96
Aggravated A	Assault	23
Intimidation		13
Simple Assa	ult	60
ROBBERY		1
Robbery		1
BURGLARY/BRE	AKING & ENTERING	36
Burglary/Bre	aking & Entering	36
LARCENY/THEFT	OFFENSES	22
All Other Lar	ceny	18
Theft From N	Notor Vehicle	3
Theft of Moto	or Vehicle Parts/Accessories	1
MOTOR VEHICLE	THEFT	24
Motor Vehicl	e Theft	24
ARSON		1
Arson		1
COUNTERFEITING	G/FORGERY	13
Counterfeitir	ng/Forgery	13
DESTRUCTION/D	AMAGE/VANDALISM OF PROPERTY	91
Destruction/	Damage/Vandalism of Property	91
FRAUD OFFENSE	ES .	2
False Preten	ses/Swindle/Confidence Game	1
Welfare Frau	d	1
DRUG/NARCOTIC		7
Drug/Narcoti	c Violations	7
WEAPON LAW VI	OLATIONS	1
Weapon Law	Violations	4

2003

	- V
COUNT	l T

AGENCY

Mason PD

OFFENSE CATEGORY

OFFENSE

OF OFFENSES

73

	-
ASSAULT OFFENSES	13
Aggravated Assault	4
Simple Assault	g
BURGLARY/BREAKING & ENTERING	2
Burglary/Breaking & Entering	2
LARCENY/THEFT OFFENSES	38
All Other Larceny	3
Shoplifting	24
Theft From Building	7
Theft From Motor Vehicle	4
MOTOR VEHICLE THEFT	3
Motor Vehicle Theft	3
COUNTERFEITING/FORGERY	1
Counterfeiting/Forgery	1
DESTRUCTION/DAMAGE/VANDALISM OF PROPERTY	8
Destruction/Damage/Vandalism of Property	8
FRAUD OFFENSES	1
Credit Card/Automatic Teller Fraud	1
DRUG/NARCOTIC OFFENSES	6
Drug/Narcotic Violations	6
WEAPON LAW VIOLATIONS	1
Weapon Law Violations	1
New Haven PD TOTAL	18
ASSAULT OFFENSES	6
Aggravated Assault	1
Simple Assault	5
BURGLARY/BREAKING & ENTERING	3
Burglary/Breaking & Entering	3
LARCENY/THEFT OFFENSES	7
All Other Larceny	1
Theft From Building	6
MOTOR VEHICLE THEFT	1
Motor Vehicle Theft	1
DESTRUCTION/DAMAGE/VANDALISM OF PROPERTY	1
Destruction/Damage/Vandalism of Property	1

TOTAL

2003

	- V
COUNT	l T

AGENCY

OFFENSE CATEGORY

OFFENSE

Point Pleasant PD	TOTAL	512
SEX OFFENSES, FOR	CIBLE	3
Forcible Rape		2
Sexual Assault W	ith An Object	1
ASSAULT OFFENSES		112
Aggravated Assau	ult	6
Intimidation		25
Simple Assault		81
ROBBERY		1
Robbery		1
BURGLARY/BREAKIN	G & ENTERING	48
Burglary/Breaking	g & Entering	48
LARCENY/THEFT OFF	FENSES	177
All Other Larceny		43
Shoplifting		9
Theft From Buildi	ng	40
Theft From Coin C	Operated Machine or Device	2
Theft From Motor	Vehicle	68
Theft of Motor Vel	hicle Parts/Accessories	15
MOTOR VEHICLE THE	FT	18
Motor Vehicle The	eft	18
COUNTERFEITING/FO	RGERY	10
Counterfeiting/Fo	rgery	10
DESTRUCTION/DAMA	GE/VANDALISM OF PROPERTY	120
Destruction/Dama	nge/Vandalism of Property	120
FRAUD OFFENSES		7
False Pretenses/S	Swindle/Confidence Game	7
STOLEN PROPERTY (OFFENSES	1
Stolen Property O	ffenses	1
DRUG/NARCOTIC OF		12
Drug/Narcotic Vio		12
WEAPON LAW VIOLA		3
Weapon Law Viola	ations	3

2003

AGENCY

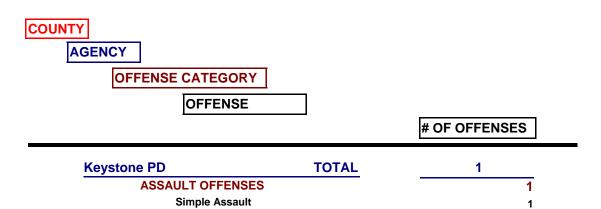
OFFENSE CATEGORY

Arson

OFFENSE

OF OFFENSES **Point Pleasant SP TOTAL** 188 **HOMICIDE OFFENSES** 1 **Murder and Nonnegligent Manslaughter SEX OFFENSES, FORCIBLE** Forcible Fondling Forcible Rape Forcible Sodomy 3 **ASSAULT OFFENSES** 31 **Aggravated Assault** Intimidation Simple Assault 23 **BURGLARY/BREAKING & ENTERING** 13 **Burglary/Breaking & Entering** 13 LARCENY/THEFT OFFENSES 49 **All Other Larceny** 7 **Shoplifting Theft From Building** 21 Theft From Coin Operated Machine or Device 1 **Theft From Motor Vehicle** Theft of Motor Vehicle Parts/Accessories 16 **MOTOR VEHICLE THEFT** 15 **Motor Vehicle Theft** 15 **COUNTERFEITING/FORGERY** 3 Counterfeiting/Forgery 3 **DESTRUCTION/DAMAGE/VANDALISM OF PROPERTY** 28 **Destruction/Damage/Vandalism of Property** 28 **FRAUD OFFENSES** 11 False Pretenses/Swindle/Confidence Game 11 **DRUG/NARCOTIC OFFENSES** 30 **Drug/Narcotic Violations** 30 **WEAPON LAW VIOLATIONS** 2 **Weapon Law Violations** 2 McDOWELL 1,065 **County TOTAL** FIRE MARSHAL - McDOWELL **TOTAL** 16 **ARSON** 16

16



2003

COUNTY

AGENCY

OFFENSE CATEGORY

OFFENSE

Mc Dowell Co SO	TOTAL	567
HOMICIDE OFFENSE	ES .	3
Murder and Non	negligent Manslaughter	3
SEX OFFENSES, FO	RCIBLE	2
Forcible Fondlir	g	1
Forcible Rape		1
ASSAULT OFFENSE	S	164
Aggravated Ass	ault	16
Intimidation		50
Simple Assault		99
KIDNAPING/ABDUC	ΓΙΟΝ	1
Kidnaping/Abdu	ction	1
ROBBERY		1
Robbery		1
BURGLARY/BREAKI	NG & ENTERING	65
Burglary/Breaki	ng & Entering	65
LARCENY/THEFT OF	FFENSES	121
All Other Larcer	у	11
Shoplifting		1
Theft From Build	ding	87
Theft From Moto	or Vehicle	16
Theft of Motor V	ehicle Parts/Accessories	6
MOTOR VEHICLE TH	IEFT	20
Motor Vehicle T	neft	20
ARSON		6
Arson		6
COUNTERFEITING/F	ORGERY	5
Counterfeiting/F	• •	5
DESTRUCTION/DAM	AGE/VANDALISM OF PROPERTY	53
Destruction/Dan	nage/Vandalism of Property	53
FRAUD OFFENSES		7
	/Swindle/Confidence Game	7
STOLEN PROPERTY		10
Stolen Property		10
DRUG/NARCOTIC O		100
Drug/Narcotic V		100
WEAPON LAW VIOL	ATIONS	Q

2003

COUN	ΤY	
	AG	ENG

OFFENSE CATEGORY

		# OF OFFENSES
Weapon	Law Violations	8
North Fork PD	TOTAL	1
COUNTERFE	ITING/FORGERY	1
Counter	feiting/Forgery	1
War PD	TOTAL	21
ASSAULT OF	FENSES	7
Intimida	tion	1
Simple A	Assault	6
BURGLARY/E	BREAKING & ENTERING	1
Burglary	/Breaking & Entering	1
LARCENY/TH	EFT OFFENSES	7
Theft Fre	om Building	6
Theft of	Motor Vehicle Parts/Accessories	1
MOTOR VEHI	CLE THEFT	1
Motor V	ehicle Theft	1
DESTRUCTIO	N/DAMAGE/VANDALISM OF PRO	PERTY 4
Destruc	tion/Damage/Vandalism of Property	4
FRAUD OFFE	NSES	1
False Pr	etenses/Swindle/Confidence Game	1

2003

	- V
COUNT	l T

AGENCY

OFFENSE CATEGORY

OFFENSE

Welch PD	TOTAL	370
ASS	AULT OFFENSES	134
	Aggravated Assault	31
	Intimidation	17
	Simple Assault	87
BUR	GLARY/BREAKING & ENTERING	22
	Burglary/Breaking & Entering	22
LAR	CENY/THEFT OFFENSES	85
	All Other Larceny	24
	Pocket-picking	1
	Purse-snatching	1
	Shoplifting	13
	Theft From Building	25
	Theft From Coin Operated Machine or Device	5
	Theft From Motor Vehicle	7
	Theft of Motor Vehicle Parts/Accessories	9
МОТ	OR VEHICLE THEFT	7
	Motor Vehicle Theft	7
COU	NTERFEITING/FORGERY	8
	Counterfeiting/Forgery	8
DES	TRUCTION/DAMAGE/VANDALISM OF PRO	PERTY 94
	Destruction/Damage/Vandalism of Property	94
FRA	JD OFFENSES	4
	False Pretenses/Swindle/Confidence Game	4
DRU	G/NARCOTIC OFFENSES	12
	Drug/Narcotic Violations	12
WEA	PON LAW VIOLATIONS	3
	Weapon Law Violations	2

2003

COUNTY

AGENCY

OFFENSE CATEGORY

OFFENSE

W	elch SP TO	OTAL	184
	SEX OFFENSES, FORCIBLE		4
	Forcible Rape		1
	Forcible Sodomy		1
	Sexual Assault With An Object	t	2
	ASSAULT OFFENSES		44
	Aggravated Assault		10
	Intimidation		5
	Simple Assault		29
	ROBBERY		2
	Robbery		2
	BURGLARY/BREAKING & ENTER	RING	39
	Burglary/Breaking & Entering		39
	LARCENY/THEFT OFFENSES		41
	All Other Larceny		29
	Shoplifting		1
	Theft From Building		2
	Theft From Motor Vehicle		5
	Theft of Motor Vehicle Parts/A	ccessories	4
	MOTOR VEHICLE THEFT		12
	Motor Vehicle Theft		12
	ARSON		1
	Arson		1
	COUNTERFEITING/FORGERY		3
	Counterfeiting/Forgery		3
	DESTRUCTION/DAMAGE/VANDA	LISM OF PROPERTY	34
	Destruction/Damage/Vandalis	m of Property	34
	FRAUD OFFENSES		2
	False Pretenses/Swindle/Conf	idence Game	2
	STOLEN PROPERTY OFFENSES		1
	Stolen Property Offenses		1
	WEAPON LAW VIOLATIONS		1
	Weapon Law Violations		1
cer	County TOTAL		5,185

2003

OF OFFENSES

COUNTY	
AG	BENCY
	OFFENSE CATEGORY
	OFFENSE

Athens PD TOTAL 6 ASSAULT OFFENSES 1 Simple Assault 1 BURGLARY/BREAKING & ENTERING 1 Burglary/Breaking & Entering 1 LARCENY/THEFT OFFENSES 2 Theft From Building 2 DESTRUCTION/DAMAGE/VANDALISM OF PROPERTY 1 Destruction/Damage/Vandalism of Property 1 DRUG/NARCOTIC OFFENSES 1

Drug/Narcotic Violations

2003

	- V
COUNT	l T

AGENCY

OFFENSE CATEGORY

OFFENSE

Bluefield PD	TOTAL	889
SEX OFFENSES,	FORCIBLE	5
Forcible Fon	dling	3
Forcible Rap	e	1
Forcible Sod	omy	1
SEX OFFENSES,	NONFORCIBLE	1
Statutory Ra	ре	1
ASSAULT OFFEN	SES	214
Aggravated A	Assault	40
Intimidation		33
Simple Assa	ult	144
ROBBERY		6
Robbery		6
BURGLARY/BRE	AKING & ENTERING	82
Burglary/Bre	aking & Entering	82
LARCENY/THEFT	OFFENSES	259
All Other Lar	ceny	190
Shoplifting		8
Theft From E	Building	6
Theft From C	oin Operated Machine or Device	2
Theft From N	Notor Vehicle	52
Theft of Moto	or Vehicle Parts/Accessories	1
MOTOR VEHICLE	THEFT	25
Motor Vehicl	e Theft	25
ARSON		5
Arson		5
COUNTERFEITING	G/FORGERY	13
Counterfeitir	ng/Forgery	13
DESTRUCTION/D	AMAGE/VANDALISM OF PROPERTY	184
Destruction/	Damage/Vandalism of Property	184
EMBEZZLEMENT		1
Embezzleme	nt	1
EXTORTION/BLA	CKMAIL	1
Extortion/Bla	ackmail	1
FRAUD OFFENSE	ES .	11
Credit Card/	Automatic Teller Fraud	3
False Preten	ses/Swindle/Confidence Game	•

2003

	- V
COUNT	l T

AGENCY

OFFENSE CATEGORY

	# OF OFFENSES
Impersonation	2
STOLEN PROPERTY OFFENSES	1
Stolen Property Offenses	1
DRUG/NARCOTIC OFFENSES	59
Drug Equipment Violations	1
Drug/Narcotic Violations	58
WEAPON LAW VIOLATIONS	19
Weapon Law Violations	19
Concord College Security TOTAL	46
ASSAULT OFFENSES	3
Aggravated Assault	3
BURGLARY/BREAKING & ENTERING	2
Burglary/Breaking & Entering	2
LARCENY/THEFT OFFENSES	26
Theft From Building	20
Theft From Motor Vehicle	4
Theft of Motor Vehicle Parts/Accessories	2
DESTRUCTION/DAMAGE/VANDALISM OF PROPE	ERTY 9
Destruction/Damage/Vandalism of Property	9
DRUG/NARCOTIC OFFENSES	6
Drug/Narcotic Violations	6
DNR - 4 - Mercer TOTAL	1
DRUG/NARCOTIC OFFENSES	1
Drug/Narcotic Violations	1
FIRE MARSHAL - MERCER TOTAL	5
ARSON	5
Arson	5

2003

^^	INT
CO	UNIY

AGENCY

OFFENSE CATEGORY

OFFENSE

Matoaka PD	TOTAL	22
ASSAULT OFFEN	SES	9
Aggravated A	Assault	2
Intimidation		2
Simple Assa	ult	5
LARCENY/THEFT	OFFENSES	1
All Other Lar	ceny	1
COUNTERFEITING	G/FORGERY	1
Counterfeitir	g/Forgery	1
DESTRUCTION/D	AMAGE/VANDALISM OF PROPERTY	Υ 3
Destruction/	Damage/Vandalism of Property	3
DRUG/NARCOTIC	OFFENSES	6
Drug Equipm	nent Violations	1
Drug/Narcoti	c Violations	5
WEAPON LAW VI	OLATIONS	2
Weapon Law	Violations	2

2003

$\overline{}$	$\overline{}$	П	N	_	<u></u>
U	U	u	IN		T

AGENCY

OFFENSE CATEGORY

OFFENSE

lercer Co SO	TOTAL	2,052
HOMICIDE OFFE	NSES	2
Murder and	Nonnegligent Manslaughter	2
SEX OFFENSES,	FORCIBLE	14
Forcible For	ndling	6
Forcible Rap	De .	4
Forcible Soc	domy	2
Sexual Assa	ult With An Object	2
SEX OFFENSES,	NONFORCIBLE	1
Statutory Ra	pe	1
ASSAULT OFFEN	ISES	591
Aggravated .	Assault	89
Intimidation		158
Simple Assa	ult	349
KIDNAPING/ABD	UCTION	12
Kidnaping/A	bduction	12
ROBBERY		17
Robbery		17
BURGLARY/BRE	AKING & ENTERING	330
Burglary/Bre	eaking & Entering	330
LARCENY/THEFT	OFFENSES	425
All Other La	rceny	109
Purse-snatc	hing	1
Shoplifting		52
Theft From E	Building	129
Theft From 0	Coin Operated Machine or Device	10
Theft From I	Motor Vehicle	91
Theft of Mot	or Vehicle Parts/Accessories	35
MOTOR VEHICLE	THEFT	63
Motor Vehic	le Theft	63
ARSON		20
Arson		20
COUNTERFEITIN	G/FORGERY	80
Counterfeiti	ng/Forgery	80
DESTRUCTION/D	AMAGE/VANDALISM OF PROPERTY	306
Dostruction	Damago/Vandalism of Property	000

2003

COUNTY

AGENCY

OFFENSE CATEGORY

OFFENSE

OF OFFENSES **EMBEZZLEMENT** 3 **Embezzlement** 3 **EXTORTION/BLACKMAIL** 1 Extortion/Blackmail 1 **FRAUD OFFENSES** 67 **Credit Card/Automatic Teller Fraud** 2 False Pretenses/Swindle/Confidence Game 53 Impersonation 11 **Welfare Fraud** 1 **STOLEN PROPERTY OFFENSES 12 Stolen Property Offenses** 12 **DRUG/NARCOTIC OFFENSES** 82 **Drug/Narcotic Violations** 82 **WEAPON LAW VIOLATIONS** 19 **Weapon Law Violations** 19

2003

COUNT	I T

AGENCY

OFFENSE CATEGORY

OFFENSE

Princeton PD	TOTAL	1,289
SEX OFFENSES,	FORCIBLE	12
Forcible Fon	dling	6
Forcible Rap	oe e	6
SEX OFFENSES,	NONFORCIBLE	1
Incest		1
ASSAULT OFFEN	ISES	344
Aggravated A	Assault	55
Intimidation		102
Simple Assa	ult	188
ROBBERY		9
Robbery		9
BURGLARY/BRE	AKING & ENTERING	99
Burglary/Bre	eaking & Entering	99
LARCENY/THEFT	OFFENSES	388
All Other Lar	ceny	151
Purse-snatch	hing	1
Shoplifting		70
Theft From E	Building	58
Theft From C	Coin Operated Machine or Device	16
Theft From N	Motor Vehicle	66
Theft of Moto	or Vehicle Parts/Accessories	26
MOTOR VEHICLE	THEFT	17
Motor Vehicl	le Theft	17
ARSON		7
Arson		7
COUNTERFEITING	G/FORGERY	73
Counterfeitir	ng/Forgery	73
DESTRUCTION/D	AMAGE/VANDALISM OF PROPERTY	247
Destruction/	Damage/Vandalism of Property	247
EMBEZZLEMENT		5
Embezzleme	ent	5
FRAUD OFFENSE	ES	21
Credit Card/	Automatic Teller Fraud	5
False Preten	ses/Swindle/Confidence Game	15
Wire Fraud		_

2003

COUNTY	
AGEN	CY
	OFFENSE CATEGORY

#	OF OFFENSES	
STOLEN PROPERTY OFFENSES Stolen Property Offenses	1	
DRUG/NARCOTIC OFFENSES	45	
Drug Equipment Violations Drug/Narcotic Violations	6 43	
PROSTITUTION OFFENSES Prostitution	7 7	
WEAPON LAW VIOLATIONS Weapon Law Violations	8	

2003

COUNT	I T

AGENCY

OFFENSE CATEGORY

OFFENSE

rinceton SP	тот	AL	987
HOMICIE	E OFFENSES		2
Mu	rder and Nonnegligent Mansl	aughter	2
SEX OFF	ENSES, FORCIBLE		11
Fo	rcible Fondling		1
Se	xual Assault With An Object		10
SEX OFF	ENSES, NONFORCIBLE		1
Sta	tutory Rape		1
ASSAUL	T OFFENSES		169
Ag	gravated Assault		27
Int	midation		30
Sir	nple Assault		112
KIDNAPI	NG/ABDUCTION		2
Kid	Inaping/Abduction		2
ROBBER	Y		7
Ro	bbery		7
BURGLA	RY/BREAKING & ENTERIN	NG .	131
Bu	rglary/Breaking & Entering		131
	Y/THEFT OFFENSES		390
All	Other Larceny		199
Ро	cket-picking		1
Pu	rse-snatching		1
Sh	oplifting		39
The	eft From Building		12
Th	eft From Motor Vehicle		28
Th	eft of Motor Vehicle Parts/Acc	essories	111
MOTOR	VEHICLE THEFT		44
Mo	tor Vehicle Theft		44
ARSON			4
Ars	son		4
COUNTE	RFEITING/FORGERY		25
	unterfeiting/Forgery		25
	CTION/DAMAGE/VANDALI		132
De	struction/Damage/Vandalism	of Property	132
	LEMENT		5
Em	bezzlement		5
FRAUD (DEFENSES		33

2003

	- V
COUNT	l T

AGENCY

OFFENSE CATEGORY

	# OF OFFENSES
False Pretenses/Swindle/Confidence Game	29
Impersonation	7
STOLEN PROPERTY OFFENSES	3
Stolen Property Offenses	3
DRUG/NARCOTIC OFFENSES	13
Drug/Narcotic Violations	13
PORNOGRAPHY/OBSCENE MATERIAL	1
Pornography/Obscene Material	1
WEAPON LAW VIOLATIONS	10
Weapon Law Violations	10
tf SO REGIONAL DRUG & VIO CRIMEOTAL	252
DRUG/NARCOTIC OFFENSES	252
Drug/Narcotic Violations	252
Turnpike - Mercer TOTAL	6
ASSAULT OFFENSES	1
Intimidation	1
DRUG/NARCOTIC OFFENSES	4
Drug/Narcotic Violations	4
WEAPON LAW VIOLATIONS	1
Weapon Law Violations	1
Mineral County TOTAL	1,067
DNR - 2 - Mineral TOTAL	2
ASSAULT OFFENSES	1
Intimidation	1
DRUG/NARCOTIC OFFENSES	1
Drug/Narcotic Violations	1
FIRE MARSHAL - MINERAL TOTAL	10
ARSON	10
Arson	10

2003

	- V
COUNT	l T

AGENCY

OFFENSE CATEGORY

OFFENSE

eyser PD	TOTAL	389
SEX OFF	ENSES, FORCIBLE	4
For	cible Fondling	3
For	cible Rape	1
ASSAULT	T OFFENSES	53
Agg	gravated Assault	12
Inti	midation	3
Sim	nple Assault	38
KIDNAPII	NG/ABDUCTION	1
Kid	Inaping/Abduction	1
ROBBER	Υ	7
Rol	bbery	7
BURGLA	RY/BREAKING & ENTERING	43
Bur	rglary/Breaking & Entering	43
LARCEN'	Y/THEFT OFFENSES	107
All	Other Larceny	40
Poo	cket-picking	1
Pur	rse-snatching	3
Sho	oplifting	6
The	eft From Building	24
The	eft From Motor Vehicle	31
The	eft of Motor Vehicle Parts/Accessories	2
MOTOR \	VEHICLE THEFT	11
Mot	tor Vehicle Theft	11
COUNTE	RFEITING/FORGERY	5
Cou	unterfeiting/Forgery	5
DESTRU	CTION/DAMAGE/VANDALISM OF PROF	PERTY 108
Des	struction/Damage/Vandalism of Property	108
EMBEZZI	LEMENT	1
Em	bezzlement	1
FRAUD C	OFFENSES	17
Cre	edit Card/Automatic Teller Fraud	1
Fals	se Pretenses/Swindle/Confidence Game	15
Imp	personation	1
DRUG/NA	ARCOTIC OFFENSES	31
Dru	g/Narcotic Violations	21

2003

AGENCY OFFENSE CATEGORY OFFENSE # OF OFFENSES WEAPON LAW VIOLATIONS Weapon Law Violations 1

2003

	- V
COUNT	l T

AGENCY

OFFENSE CATEGORY

OFFENSE

Keyser SP	TOTAL	509
SEX	(OFFENSES, FORCIBLE	5
	Forcible Fondling	4
	Sexual Assault With An Object	1
ASS	SAULT OFFENSES	75
	Aggravated Assault	17
	Intimidation	7
	Simple Assault	51
KID	NAPING/ABDUCTION	1
	Kidnaping/Abduction	1
RO	BBERY	1
	Robbery	1
BUF	RGLARY/BREAKING & ENTERING	76
	Burglary/Breaking & Entering	76
LAR	RCENY/THEFT OFFENSES	144
	All Other Larceny	38
	Shoplifting	40
	Theft From Building	1
	Theft From Coin Operated Machine or Device	2
	Theft From Motor Vehicle	35
	Theft of Motor Vehicle Parts/Accessories	32
MO ⁻	TOR VEHICLE THEFT	17
	Motor Vehicle Theft	17
ARS	SON	2
	Arson	2
COL	JNTERFEITING/FORGERY	15
	Counterfeiting/Forgery	15
DES	STRUCTION/DAMAGE/VANDALISM OF PROPERTY	109
	Destruction/Damage/Vandalism of Property	109
EME	BEZZLEMENT	5
	Embezzlement	5
FRA	AUD OFFENSES	31
	Credit Card/Automatic Teller Fraud	1
	False Pretenses/Swindle/Confidence Game	30
STC	DLEN PROPERTY OFFENSES	7
	Stolen Property Offenses	7
DRU	JG/NARCOTIC OFFENSES	13

AGENCY OFFENSE CATEGORY OFFENSE	# OF OFFENSES
Drug/Narcotic Violations	13
WEAPON LAW VIOLATIONS	4
Weapon Law Violations	4

2003

	- V
COUNT	l T

AGENCY

OFFENSE CATEGORY

OFFENSE

ineral Co SO	TOTAL	172
HOMICIDE OFFENS	SES	1
Murder and No	nnegligent Manslaughter	1
SEX OFFENSES, FO	ORCIBLE	2
Sexual Assault	: With An Object	2
ASSAULT OFFENS	ES	54
Aggravated As	sault	7
Intimidation		1
Simple Assault	t	46
KIDNAPING/ABDU	CTION	1
Kidnaping/Abd	uction	1
ROBBERY		3
Robbery		3
BURGLARY/BREAK	(ING & ENTERING	18
Burglary/Break	king & Entering	18
LARCENY/THEFT C		31
All Other Larce	eny	9
Shoplifting		5
Theft From Bu	ilding	5
Theft From Mo	tor Vehicle	11
Theft of Motor	Vehicle Parts/Accessories	1
MOTOR VEHICLE T	HEFT	4
Motor Vehicle	Theft	4
ARSON		4
Arson		4
COUNTERFEITING	FORGERY	7
Counterfeiting	/Forgery	7
DESTRUCTION/DAI	MAGE/VANDALISM OF PROPERTY	14
Destruction/Da	mage/Vandalism of Property	14
EMBEZZLEMENT		1
Embezzlement		1
FRAUD OFFENSES		20
Credit Card/Au	tomatic Teller Fraud	1
False Pretense	s/Swindle/Confidence Game	19
STOLEN PROPERT	Y OFFENSES	3
Stolen Propert		3
DRUG/NARCOTIC (OFFENSES	6

2003

\sim	HIN	ITV
CU	יוטי	1 I I

AGENCY

OFFENSE CATEGORY

		OTTENOL	<u> </u>		
				# OF OFFEN	ISES
		Drug/Narcotic Violations			6
	WEA	PON LAW VIOLATIONS			3
		Weapon Law Violations			3
	Piedmont PD		TOTAL	2	
	ASSA	AULT OFFENSES			1
		Intimidation			1
	DEST	RUCTION/DAMAGE/VA	NDALISM OF PROP	ERTY	1
		Destruction/Damage/Vand	dalism of Property		1
	Potomac Stat	e College Police	TOTAL	66	
	ASSA	AULT OFFENSES			6
		Aggravated Assault			1
		Intimidation			2
		Simple Assault			4
	BURG	GLARY/BREAKING & EN	ITERING		4
		Burglary/Breaking & Ente	ring		4
	LARC	ENY/THEFT OFFENSES	3		23
		Theft From Building			20
		Theft From Motor Vehicle			3
	COU	NTERFEITING/FORGER	Υ		1
		Counterfeiting/Forgery			1
	DEST	RUCTION/DAMAGE/VA		ERTY	15
		Destruction/Damage/Vand	dalism of Property		15
	FRAU	JD OFFENSES	U Farand		3
		Credit Card/Automatic Te			1
		False Pretenses/Swindle/			3
	STOL	EN PROPERTY OFFEN			4
	5514	Stolen Property Offenses			4
	DRUG	G/NARCOTIC OFFENSE: Drug/Narcotic Violations	5		8
ingo	Country				8 672
lingo		TOTAL			012
	DNR - 5 - Ming		TOTAL	1	
	WEA	PON LAW VIOLATIONS			1
		Weapon Law Violations			1

2003

CO	IIIN	ITV
\mathbf{U}	UIT	

AGENCY

OFFENSE CATEGORY

01121102		
	#	OF OFFENSES
FIRE MARSHAL - MINGO	TOTAL	13
ARSON		1;
Arson		1:
Gilbert SP	TOTAL	170
SEX OFFENSES, FORCIBLE		
Forcible Fondling		
ASSAULT OFFENSES		4:
Aggravated Assault		2
Intimidation		
Simple Assault		2
ROBBERY		
Robbery		
BURGLARY/BREAKING & ENTERING		20
Burglary/Breaking & Ent	ering	2
LARCENY/THEFT OFFENSE	S	54
All Other Larceny		3
Theft From Building		
Theft From Motor Vehicle	e	
Theft of Motor Vehicle Pa	arts/Accessories	
MOTOR VEHICLE THEFT		1
Motor Vehicle Theft		1
COUNTERFEITING/FORGER	Υ	
Counterfeiting/Forgery		
DESTRUCTION/DAMAGE/VA	NDALISM OF PROPER	RTY 1;
Destruction/Damage/Van	dalism of Property	1
FRAUD OFFENSES		
False Pretenses/Swindle	/Confidence Game	
Impersonation		
DRUG/NARCOTIC OFFENSE	S	1:
Drug/Narcotic Violations		1:
WEAPON LAW VIOLATIONS		•
Weapon Law Violations		

2003

OF OFFENSES

AGENCY OFFENSE CATEGORY OFFENSE

Mingo Co SO	TOTAL	32
ASSAULT OFFENSES		30
Intimidation		5
Simple Assault		25
MOTOR VEHICLE THEFT		2
Motor Vehicle Theft		2

2003

	- V
COUNT	l T

AGENCY

OFFENSE CATEGORY

OFFENSE

Williamson PD	TOTAL	238
HOMICIDE OFFENSE	ES	1
Murder and Non	negligent Manslaughter	1
SEX OFFENSES, FO	RCIBLE	5
Forcible Fondlir	ng	2
Forcible Rape		3
ASSAULT OFFENSE	S	48
Aggravated Ass	ault	8
Intimidation		1
Simple Assault		39
ROBBERY		3
Robbery		3
BURGLARY/BREAKI	ING & ENTERING	34
Burglary/Breaki	ng & Entering	34
LARCENY/THEFT OF	FFENSES	68
All Other Larcer	ny	42
Theft From Build	ding	6
Theft From Moto	or Vehicle	16
Theft of Motor V	ehicle Parts/Accessories	6
MOTOR VEHICLE TH	HEFT	9
Motor Vehicle T	heft	9
ARSON		1
Arson		1
COUNTERFEITING/F	FORGERY	3
Counterfeiting/F	Forgery	3
DESTRUCTION/DAM	AGE/VANDALISM OF PROPERTY	56
Destruction/Dan	nage/Vandalism of Property	56
EMBEZZLEMENT		1
Embezzlement		1
FRAUD OFFENSES		1
	/Swindle/Confidence Game	1
DRUG/NARCOTIC O		5
Drug/Narcotic V	iolations	5
WEAPON LAW VIOL	ATIONS	1
Weapon Law Vid	olations	4

2003

	- V
COUNT	l T

AGENCY

OFFENSE CATEGORY

OFFENSE

Villiamson SP	TOTAL	273
HOMICIDE OFFEN	SES	1
Murder and N	onnegligent Manslaughter	1
SEX OFFENSES, F	ORCIBLE	6
Forcible Fond	lling	4
Forcible Rape		1
Forcible Sodo	omy	1
ASSAULT OFFENS	SES	41
Aggravated A	ssault	8
Intimidation		6
Simple Assau	lt	27
KIDNAPING/ABDU	CTION	1
Kidnaping/Ab	duction	1
BURGLARY/BREA	KING & ENTERING	48
Burglary/Brea	king & Entering	48
LARCENY/THEFT	OFFENSES	95
All Other Larc	eny	27
Theft From Bu	uilding	6
Theft From Co	oin Operated Machine or Device	2
Theft From Mo	otor Vehicle	6
Theft of Motor	r Vehicle Parts/Accessories	54
MOTOR VEHICLE	THEFT	32
Motor Vehicle	Theft	32
ARSON		2
Arson		2
COUNTERFEITING		6
Counterfeiting		6
	MAGE/VANDALISM OF PROPERTY	20
	amage/Vandalism of Property	20
FRAUD OFFENSES		6
	utomatic Teller Fraud	1
	es/Swindle/Confidence Game	2
Impersonation		3
STOLEN PROPER		3
Stolen Proper		3
DRUG/NARCOTIC		10
Drug/Narcotic	Violations	10

COUNTY	
AGEN	ICY
	OFFENSE CATEGORY
	OFFENSE

	# OF OFFENSES
WEAPON LAW VIOLATIONS Weapon Law Violations	2 2
MONOE County TOTAL	1
FIRE MARSHAL - MONROE TO	TAL 1
ARSON	<u></u>
Arson	1
Monongalia County TOTAL	4,503
DNR - 1 - Monongalia TO	TAL 6
STOLEN PROPERTY OFFENSES	<u> </u>
Stolen Property Offenses	1
WEAPON LAW VIOLATIONS	5
Weapon Law Violations	5
FIRE MARSHAL - Monongalia TO	TAL 15
ARSON	15
Arson	15
Granville PD TO	TAL 8
ASSAULT OFFENSES	2
Aggravated Assault	1
Simple Assault	1
LARCENY/THEFT OFFENSES	6
All Other Larceny	2
Theft From Building	1
Theft From Motor Vehicle	2
Theft of Motor Vehicle Parts/Ac	ccessories 1

2003

	- V
COUNT	l T

AGENCY

OFFENSE CATEGORY

OFFENSE

onongalia Co SO	TOTAL	1,063
HOMICIDE OFFENSES	<u> </u>	1
Murder and Nonne	egligent Manslaughter	1
SEX OFFENSES, FOR	CIBLE	7
Forcible Fondling		5
Forcible Rape		1
Sexual Assault Wi	th An Object	1
ASSAULT OFFENSES		186
Aggravated Assau	It	29
Intimidation		62
Simple Assault		96
KIDNAPING/ABDUCTION	ON	1
Kidnaping/Abduct	ion	1
ROBBERY		15
Robbery		15
BURGLARY/BREAKIN	G & ENTERING	112
Burglary/Breaking	& Entering	112
LARCENY/THEFT OFF	ENSES	346
All Other Larceny		157
Purse-snatching		6
Shoplifting		26
Theft From Buildir	ng	31
Theft From Coin C	perated Machine or Device	g
Theft From Motor	Vehicle	118
MOTOR VEHICLE THE	FT	40
Motor Vehicle The	ft	40
ARSON		3
Arson		3
COUNTERFEITING/FO	RGERY	12
Counterfeiting/For	gery	12
	GE/VANDALISM OF PROPERTY	261
	ge/Vandalism of Property	261
EMBEZZLEMENT		3
Embezzlement		3
FRAUD OFFENSES		47
Credit Card/Autom		24
False Pretenses/S	windle/Confidence Game	21

COUNTY	
AG	ENCY
	OFFENSE CATEGORY
	OFFENSE

	# OF OFFENSES	
Impersonation	2	
STOLEN PROPERTY OFFENSES	6	
Stolen Property Offenses	6	
DRUG/NARCOTIC OFFENSES	12	
Drug/Narcotic Violations	12	
WEAPON LAW VIOLATIONS	9	
Weapon Law Violations	9	

2003

	- V
COUNT	l T

AGENCY

OFFENSE CATEGORY

OFFENSE

Morgantown PD	TOTAL	1,870
SEX OFFENSES, FORC	CIBLE	16
Forcible Fondling		2
Forcible Rape		12
Forcible Sodomy		1
Sexual Assault Wit	h An Object	1
SEX OFFENSES, NONF	FORCIBLE	2
Statutory Rape		2
ASSAULT OFFENSES		256
Aggravated Assaul	lt	74
Intimidation		53
Simple Assault		131
ROBBERY		17
Robbery		17
BURGLARY/BREAKING	8 & ENTERING	129
Burglary/Breaking	& Entering	129
LARCENY/THEFT OFF	ENSES	661
All Other Larceny		161
Purse-snatching		2
Shoplifting		117
Theft From Buildin	g	135
Theft From Coin O	perated Machine or Device	7
Theft From Motor \	/ehicle	185
Theft of Motor Veh	icle Parts/Accessories	57
MOTOR VEHICLE THE	FT	26
Motor Vehicle Thef		26
ARSON		4
Arson		4
COUNTERFEITING/FOI	RGERY	42
Counterfeiting/For	gery	42
DESTRUCTION/DAMAG	SE/VANDALISM OF PROPERTY	583
Destruction/Damag	ge/Vandalism of Property	583
EMBEZZLEMENT		1
Embezzlement		1
FRAUD OFFENSES		64
Credit Card/Autom	atic Teller Fraud	21

COUNTY	
AG	ENCY
	OFFENSE CATEGORY
	OFFENSE

	# OF OFFENSES	
False Pretenses/Swindle/Confidence Game	41	
Impersonation	2	
STOLEN PROPERTY OFFENSES	18	
Stolen Property Offenses	18	
DRUG/NARCOTIC OFFENSES	38	
Drug Equipment Violations	4	
Drug/Narcotic Violations	36	
WEAPON LAW VIOLATIONS	6	
Weapon Law Violations	6	

2003

	- V
COUNT	l T

AGENCY

OFFENSE CATEGORY

OFFENSE

organtown SP	TOTAL	1,196
SEX OFFENSES, FO	DRCIBLE	20
Forcible Fondli	ng	10
Forcible Rape		7
Sexual Assault	With An Object	3
SEX OFFENSES, NO	ONFORCIBLE	4
Statutory Rape		4
ASSAULT OFFENSI	ES	257
Aggravated Ass	sault	15
Intimidation		38
Simple Assault		205
KIDNAPING/ABDUC	CTION	3
Kidnaping/Abd	uction	3
ROBBERY		1
Robbery		1
BURGLARY/BREAK		134
Burglary/Break	ing & Entering	134
LARCENY/THEFT O		311
All Other Larce	ny	159
Shoplifting		65
Theft From Bui	lding	19
Theft From Coi	n Operated Machine or Device	4
Theft From Mot	tor Vehicle	49
Theft of Motor	Vehicle Parts/Accessories	18
MOTOR VEHICLE T	HEFT	60
Motor Vehicle	Γheft	60
ARSON		6
Arson		6
COUNTERFEITING/	FORGERY	17
Counterfeiting/	Forgery	17
	MAGE/VANDALISM OF PROPERTY	252
Destruction/Da	mage/Vandalism of Property	252
EMBEZZLEMENT		8
Embezzlement		8
FRAUD OFFENSES		87
	tomatic Teller Fraud	8
False Pretense	s/Swindle/Confidence Game	76

2003

	- V
COUNT	l T

AGENCY

OFFENSE CATEGORY

	# OF OFFENSES
Impersonation	6
STOLEN PROPERTY OFFENSES	3
Stolen Property Offenses	3
DRUG/NARCOTIC OFFENSES	22
Drug/Narcotic Violations	22
WEAPON LAW VIOLATIONS	4
Weapon Law Violations	4
Star City PD TOTAL	36
ASSAULT OFFENSES	3
Aggravated Assault	1
Simple Assault	2
BURGLARY/BREAKING & ENTERING	3
Burglary/Breaking & Entering	3
LARCENY/THEFT OFFENSES	9
All Other Larceny	4
Theft From Building	1
Theft From Coin Operated Machine or Device	1
Theft From Motor Vehicle	3
MOTOR VEHICLE THEFT	2
Motor Vehicle Theft	2
DESTRUCTION/DAMAGE/VANDALISM OF PROP	ERTY 14
Destruction/Damage/Vandalism of Property	14
FRAUD OFFENSES	1
False Pretenses/Swindle/Confidence Game	1
STOLEN PROPERTY OFFENSES	2
Stolen Property Offenses	2
DRUG/NARCOTIC OFFENSES	2
Drug/Narcotic Violations	2
tf MON VALLEY DRUG TASK FORCEOTAL	14
FRAUD OFFENSES	1
False Pretenses/Swindle/Confidence Game	1
DRUG/NARCOTIC OFFENSES	13
Drug/Narcotic Violations	13

2003

$\overline{}$	$\overline{}$	П	N	_	<u></u>
U	U	u	IN		T

AGENCY

OFFENSE CATEGORY

OFFENSE

West Virginia University -Police TOTAL	510
ASSAULT OFFENSES	24
Aggravated Assault	1
Intimidation	11
Simple Assault	12
BURGLARY/BREAKING & ENTERING	5
Burglary/Breaking & Entering	5
LARCENY/THEFT OFFENSES	237
All Other Larceny	22
Purse-snatching	1
Theft From Building	176
Theft From Coin Operated Machine or Device	2
Theft From Motor Vehicle	26
Theft of Motor Vehicle Parts/Accessories	10
MOTOR VEHICLE THEFT	2
Motor Vehicle Theft	2
COUNTERFEITING/FORGERY	5
Counterfeiting/Forgery	5
DESTRUCTION/DAMAGE/VANDALISM OF PROPERTY	165
Destruction/Damage/Vandalism of Property	165
FRAUD OFFENSES	10
Credit Card/Automatic Teller Fraud	2
False Pretenses/Swindle/Confidence Game	8
DRUG/NARCOTIC OFFENSES	56
Drug Equipment Violations	5
Drug/Narcotic Violations	56
WEAPON LAW VIOLATIONS	1
Weapon Law Violations	1

2003

u	 , 14	

AGENCY

OFFENSE CATEGORY

			# OF OFFENSES
Westover	· PD	TOTAL	225
	SEX OFFENSES, FORC	IBLE	2
	Forcible Fondling		2
	ASSAULT OFFENSES		43
	Aggravated Assault	t	13
	Intimidation		2
	Simple Assault		28
	ROBBERY		7
	Robbery		7
	BURGLARY/BREAKING	& ENTERING	28
	Burglary/Breaking	& Entering	28
	LARCENY/THEFT OFFE	ENSES	72
	All Other Larceny		32
	Pocket-picking		1
	Shoplifting		16
	Theft From Building	3	4
	Theft From Motor V	ehicle	14
	Theft of Motor Vehi	cle Parts/Accessories	6
	MOTOR VEHICLE THEF	т	10
	Motor Vehicle Theft	!	10
	ARSON		1
	Arson		1
	COUNTERFEITING/FOR	RGERY	5
	Counterfeiting/Forg	jery	5
	DESTRUCTION/DAMAG	E/VANDALISM OF PROPE	RTY 52
	Destruction/Damag	e/Vandalism of Property	52
1	FRAUD OFFENSES		2
	False Pretenses/Sw	vindle/Confidence Game	2
	DRUG/NARCOTIC OFFE	ENSES	1
	Drug Equipment Vi	olations	1
,	WEAPON LAW VIOLAT	IONS	1
	Weapon Law Violat	ions	1
Monroe Cou	inty TOTAL		302
Alderson		TOTAL	1
	MOTOR VEHICLE THEF	-	1
	Motor Vehicle Theft	İ	1

2003

~	$\overline{}$	П	N	T	V
U	v	u	IN		I

AGENCY

OFFENSE CATEGORY

	#	OF OFFENSES
DNR - 4 - Monroe	TOTAL	3
DRUG/NARCOTIC OF	FENSES	3
Drug/Narcotic Vi	olations	3
Monroe Co SO	TOTAL	93
ASSAULT OFFENSE	S	54
Aggravated Assa	ault	9
Intimidation		6
Simple Assault		39
BURGLARY/BREAKI	NG & ENTERING	3
Burglary/Breakir	ng & Entering	3
LARCENY/THEFT OF	FENSES	24
All Other Larcen	у	18
Theft From Build	ling	4
Theft From Moto	or Vehicle	1
Theft of Motor V	ehicle Parts/Accessories	1
MOTOR VEHICLE TH	IEFT	1
Motor Vehicle Th	neft	1
DESTRUCTION/DAM	AGE/VANDALISM OF PROPER	TY 10
Destruction/Dam	nage/Vandalism of Property	10
WEAPON LAW VIOL	ATIONS	1
Weapon Law Vic	plations	1
Peterstown PD	TOTAL	4
ASSAULT OFFENSE	s	2
Simple Assault		2
	AGE/VANDALISM OF PROPER	TY 1
Destruction/Dam	nage/Vandalism of Property	1
DRUG/NARCOTIC OF	FFENSES	1
Drug/Narcotic Vi	olations	1

2003

_					
C			NI	T	v
U	U	u	IV		•

AGENCY

OFFENSE CATEGORY

OFFENSE

Union SP	TOTAL	215
SEX	(OFFENSES, FORCIBLE	(
	Forcible Rape	
	Sexual Assault With An Object	
ASS	SAULT OFFENSES	4
	Aggravated Assault	1
	Intimidation	
	Simple Assault	2
ROI	BBERY	
	Robbery	
BUI	RGLARY/BREAKING & ENTERING	4
	Burglary/Breaking & Entering	4
LAF	RCENY/THEFT OFFENSES	6
	All Other Larceny	2
	Shoplifting	
	Theft From Building	2
	Theft From Motor Vehicle	2
	Theft of Motor Vehicle Parts/Accessories	
MO	TOR VEHICLE THEFT	;
	Motor Vehicle Theft	
COL	UNTERFEITING/FORGERY	1
	Counterfeiting/Forgery	1
DES	STRUCTION/DAMAGE/VANDALISM OF PROPERTY	2
	Destruction/Damage/Vandalism of Property	2
EMI	BEZZLEMENT	
	Embezzlement	
FRA	AUD OFFENSES	
	False Pretenses/Swindle/Confidence Game	
STO	DLEN PROPERTY OFFENSES	
	Stolen Property Offenses	
DRI	JG/NARCOTIC OFFENSES	
	Drug/Narcotic Violations	
WE	APON LAW VIOLATIONS	
	Weapon Law Violations	
County	/ TOTAL	50

2003

	- V
COUNT	l T

AGENCY

OFFENSE CATEGORY

OFFENSE

Berkeley Springs SP	TOTAL	235
SEX OFFENSES, FOR	CIBLE	5
Forcible Fondling		3
Forcible Sodomy		1
Sexual Assault Wit	th An Object	1
SEX OFFENSES, NONI	FORCIBLE	2
Statutory Rape		2
ASSAULT OFFENSES		43
Aggravated Assau	lt	5
Intimidation		10
Simple Assault		29
BURGLARY/BREAKING	G & ENTERING	41
Burglary/Breaking	& Entering	41
LARCENY/THEFT OFF	ENSES	63
All Other Larceny		21
Shoplifting		1
Theft From Buildin	g	9
Theft From Motor	V ehicle	11
Theft of Motor Veh	icle Parts/Accessories	22
MOTOR VEHICLE THE	FT	13
Motor Vehicle The	ft	13
ARSON		1
Arson		1
COUNTERFEITING/FO	RGERY	4
Counterfeiting/For	gery	4
DESTRUCTION/DAMAG	GE/VANDALISM OF PROPERTY	46
Destruction/Damag	ge/Vandalism of Property	46
FRAUD OFFENSES		3
False Pretenses/St	windle/Confidence Game	3
STOLEN PROPERTY C	FFENSES	3
Stolen Property Of	fenses	3
DRUG/NARCOTIC OFF		6
Drug/Narcotic Viol	ations	6
WEAPON LAW VIOLAT		3
Weapon Law Viola	tions	•

AGENCY OFFENSE CATEGO OFFENSE	 _	
		# OF OFFENSES
DNR - 2 - Morgan	TOTAL	3
FRAUD OFFENSI	ES	3
False Preten	ses/Swindle/Confidence Game	3

2003

$\overline{}$	_			_	
	n	u	N		Y

AGENCY

OFFENSE CATEGORY

OFFENSE

organ Co SO	TOTAL	328
SEX OFFENSES, FOR	CIBLE	4
Forcible Rape		4
ASSAULT OFFENSES	3	85
Aggravated Assa	ult	9
Intimidation		20
Simple Assault		56
KIDNAPING/ABDUCT	ION	2
Kidnaping/Abduc	tion	2
ROBBERY		1
Robbery		1
BURGLARY/BREAKIN	IG & ENTERING	30
Burglary/Breaking	g & Entering	30
LARCENY/THEFT OF	FENSES	73
All Other Larceny	•	50
Purse-snatching		2
Shoplifting		3
Theft From Buildi	ing	2
Theft From Motor	· Vehicle	10
Theft of Motor Ve	hicle Parts/Accessories	6
MOTOR VEHICLE THE	EFT	12
Motor Vehicle The	eft	12
ARSON		1
Arson		1
COUNTERFEITING/FO	DRGERY	3
Counterfeiting/Fo	orgery	3
DESTRUCTION/DAMA	AGE/VANDALISM OF PROPERTY	104
Destruction/Dama	age/Vandalism of Property	104
FRAUD OFFENSES		3
Credit Card/Autor	matic Teller Fraud	1
False Pretenses/S	Swindle/Confidence Game	2
STOLEN PROPERTY	OFFENSES	2
Stolen Property C	Offenses	2
DRUG/NARCOTIC OF		7
Drug/Narcotic Vic	plations	7
WEAPON LAW VIOLA		1
Weapon Law Viol	ations	1

2003

COUN.	ГΥ
Т	

NICHOLAS

AGENCY

OFFENSE CATEGORY

County TOTAL

CENTRAL WV DRUG TF

OFFENSE

SEX OFFENSES, FORCIBLE

1,282 **TOTAL 13**

Sexual Assault With An Object		1
ASSAULT OFFENSES		1
Aggravated Assault		1
BURGLARY/BREAKING & ENTERING		1
Burglary/Breaking & Entering		1
COUNTERFEITING/FORGERY		1
Counterfeiting/Forgery		1
FRAUD OFFENSES		2
False Pretenses/Swindle/Confidence Game		1
Impersonation		1
DRUG/NARCOTIC OFFENSES		6
Drug/Narcotic Violations		6
WEAPON LAW VIOLATIONS		1
Weapon Law Violations		1
DNR - 3 - Nicholas TOTAL	1	
DRUG/NARCOTIC OFFENSES		1
Drug/Narcotic Violations		1
FIRE MARSHAL - NICHOLAS TOTAL	6	
ARSON		6
Arson		6

2003

$\overline{}$	$\overline{}$	П	N	_	<u></u>
U	U	u	IN		T

AGENCY

OFFENSE CATEGORY

OFFENSE

Nicholas Co SO	TOTAL	916
HOMICIDE OFFENS	SES	1
Murder and No	nnegligent Manslaughter	1
SEX OFFENSES, F	ORCIBLE	9
Forcible Fondl	ing	1
Forcible Rape		5
Forcible Sodor	my	2
Sexual Assaul	With An Object	1
ASSAULT OFFENS	ES	239
Aggravated As	sault	26
Intimidation		53
Simple Assaul	t	163
KIDNAPING/ABDU	CTION	1
Kidnaping/Abo	luction	1
BURGLARY/BREAK	(ING & ENTERING	93
Burglary/Break	king & Entering	93
LARCENY/THEFT C	OFFENSES	228
All Other Larce	eny	75
Pocket-picking	l	2
Shoplifting		26
Theft From Bu	ilding	62
Theft From Co	in Operated Machine or Device	4
Theft From Mo	tor Vehicle	38
Theft of Motor	Vehicle Parts/Accessories	21
MOTOR VEHICLE T	HEFT	35
Motor Vehicle	Theft	35
ARSON		4
Arson		4
COUNTERFEITING	FORGERY	15
Counterfeiting	/Forgery	15
DESTRUCTION/DA	MAGE/VANDALISM OF PROPERTY	184
Destruction/Da	mage/Vandalism of Property	184
EMBEZZLEMENT		1
Embezzlement		1
FRAUD OFFENSES		24
Credit Card/Au	tomatic Teller Fraud	•

2003

		м	_	~
	u	N		T.

AGENCY

OFFENSE CATEGORY

	# OF OFFENSES
False Pretenses/Swindle/Confidence Game	22
STOLEN PROPERTY OFFENSES	10
Stolen Property Offenses	10
DRUG/NARCOTIC OFFENSES	51
Drug Equipment Violations	13
Drug/Narcotic Violations	51
WEAPON LAW VIOLATIONS	5
Weapon Law Violations	5
Richwood PD TOTAL	11
ASSAULT OFFENSES	1
Simple Assault	1
LARCENY/THEFT OFFENSES	5
Shoplifting	3
Theft From Building	2
DESTRUCTION/DAMAGE/VANDALISM OF PROP	ERTY 1
Destruction/Damage/Vandalism of Property	1
DRUG/NARCOTIC OFFENSES	4
Drug/Narcotic Violations	4

2003

~	$\overline{}$	П	N	T	V
U	v	u	IN		I

AGENCY

OFFENSE CATEGORY

OFFENSE

Richwood SP	TOTAL	48
ASSAULT OFFENS	SES	2
Simple Assau	lt	2
BURGLARY/BREA	KING & ENTERING	5
Burglary/Brea	king & Entering	5
LARCENY/THEFT	OFFENSES	12
All Other Lard	eny	2
Shoplifting		2
Theft of Moto	r Vehicle Parts/Accessories	8
MOTOR VEHICLE	THEFT	1
Motor Vehicle	Theft	1
COUNTERFEITING	G/FORGERY	2
Counterfeiting	g/Forgery	2
DESTRUCTION/DA	MAGE/VANDALISM OF PROPERTY	4
Destruction/D	amage/Vandalism of Property	4
EMBEZZLEMENT		1
Embezzlemer	t	1
FRAUD OFFENSE	S	2
Credit Card/A	utomatic Teller Fraud	1
False Pretens	es/Swindle/Confidence Game	1
DRUG/NARCOTIC	OFFENSES	15
Drug Equipme	ent Violations	2
Drug/Narcotic	Violations	15
PORNOGRAPHY/0	DBSCENE MATERIAL	1
Pornography/	Obscene Material	1
WEAPON LAW VIO	DLATIONS	1
Weapon Law	Violations	1

2003

	- V
COUNT	l T

AGENCY

OFFENSE CATEGORY

OFFENSE

Summersville PD	TOTAL	292
SEX OFFENSES, FOR	CIBLE	1
Forcible Rape		1
ASSAULT OFFENSES		39
Intimidation		16
Simple Assault		24
BURGLARY/BREAKIN	IG & ENTERING	17
Burglary/Breaking	g & Entering	17
LARCENY/THEFT OFF	FENSES	83
All Other Larceny		24
Purse-snatching		1
Shoplifting		35
Theft From Buildi	ng	3
Theft From Coin (Operated Machine or Device	2
Theft From Motor	Vehicle	17
Theft of Motor Ve	hicle Parts/Accessories	2
MOTOR VEHICLE THE	FT	6
Motor Vehicle The	eft	6
ARSON		2
Arson		2
COUNTERFEITING/FO	RGERY	17
Counterfeiting/Fo	rgery	17
DESTRUCTION/DAMA	GE/VANDALISM OF PROPERTY	40
Destruction/Dama	age/Vandalism of Property	40
EMBEZZLEMENT		1
Embezzlement		1
FRAUD OFFENSES		12
Credit Card/Autor	natic Teller Fraud	1
False Pretenses/S	Swindle/Confidence Game	12
STOLEN PROPERTY	OFFENSES	7
Stolen Property O	offenses	7
DRUG/NARCOTIC OF	FENSES	60
Drug Equipment \	/iolations	1
Drug/Narcotic Vio	lations	59
WEAPON LAW VIOLA	TIONS	4
Weapon Law Viel	ations	

2003

	- V
COUNT	l T

AGENCY

OFFENSE CATEGORY

OFFENSE

ummersville SP	TOTAL	178
SEX OFFENSES, FO	RCIBLE	3
Forcible Sodom	у	1
Sexual Assault	With An Object	2
SEX OFFENSES, NO	NFORCIBLE	1
Statutory Rape		1
ASSAULT OFFENSE	S	26
Aggravated Ass	ault	5
Intimidation		3
Simple Assault		19
KIDNAPING/ABDUC	TION	1
Kidnaping/Abdu	ıction	1
ROBBERY		1
Robbery		1
BURGLARY/BREAK		27
Burglary/Breaki	ng & Entering	27
LARCENY/THEFT O		39
All Other Larcer	ny	14
Purse-snatching	9	1
Shoplifting		1
Theft From Buil	ding	2
Theft From Motor	or Vehicle	5
Theft of Motor V	ehicle Parts/Accessories	16
MOTOR VEHICLE TH	HEFT	12
Motor Vehicle T	heft	12
ARSON		2
Arson		2
COUNTERFEITING/F	FORGERY	9
Counterfeiting/F	Forgery	9
	IAGE/VANDALISM OF PROPERTY	35
	nage/Vandalism of Property	35
EMBEZZLEMENT		1
Embezzlement		1
FRAUD OFFENSES	and taller French	9
	omatic Teller Fraud	2
	s/Swindle/Confidence Game	6
Impersonation		1

COUN	TY				
	AGENCY				
	OFFENSI	E CATEGORY			
	-	OFFENSE			
		OTTENOE		# OF OFFEN	050
				# OF OFFEN	SES
	STOL	EN PROPERTY OFFENS	SES		2
		Stolen Property Offenses			2
	DRUG	S/NARCOTIC OFFENSES	;		9
		Drug/Narcotic Violations			9
Ohio	County	TOTAL			555
	Bethlehem PD)	TOTAL	16	
	ASSA	ULT OFFENSES			3
		Simple Assault			3
	LARC	ENY/THEFT OFFENSES			10
		All Other Larceny			1
		Theft From Building			3
		Theft From Motor Vehicle			5
		Theft of Motor Vehicle Part	ts/Accessories		1
	DEST	RUCTION/DAMAGE/VAN	IDALISM OF PROP	ERTY	3
		Destruction/Damage/Vand	alism of Property		3
	DNR - 1 - Ohio)	TOTAL	1	
	WEAR	PON LAW VIOLATIONS			1
		Weapon Law Violations			1
	FIRE MARSHA	AL - OHIO	TOTAL	4	
	ARSC)N			4
		Arson			4

2003

$\boldsymbol{\sim}$	$\hat{}$		NI	τ	•
U	U	u	IN		r

AGENCY

OFFENSE CATEGORY

OFFENSE

Ohio Co SO	TOTAL	347
SEX OFFEN	ISES, FORCIBLE	5
Forcib	le Fondling	1
Forcit	le Sodomy	1
Sexua	l Assault With An Object	3
SEX OFFEN	ISES, NONFORCIBLE	2
Statut	ory Rape	2
ASSAULT C	FFENSES	134
Aggra	vated Assault	23
Intimi	dation	42
Simple	e Assault	71
KIDNAPING	/ABDUCTION	2
Kidna	ping/Abduction	2
ROBBERY		3
Robbe	ery	3
BURGLARY	BREAKING & ENTERING	33
Burgla	ary/Breaking & Entering	33
LARCENY/1	HEFT OFFENSES	42
All Oti	ner Larceny	10
Shopl	ifting	2
Theft	From Building	9
Theft	From Coin Operated Machine or Device	1
Theft	From Motor Vehicle	18
Theft	of Motor Vehicle Parts/Accessories	2
MOTOR VE	HICLE THEFT	12
	Vehicle Theft	12
ARSON		4
Arson		4
COUNTERF	EITING/FORGERY	5
Count	erfeiting/Forgery	5
DESTRUCT	ION/DAMAGE/VANDALISM OF PROPER	RTY 63
Destru	uction/Damage/Vandalism of Property	63
EMBEZZLE	MENT	2
Embe	zzlement	2
FRAUD OFF	FENSES	7
Credit	Card/Automatic Teller Fraud	2
False	Pretenses/Swindle/Confidence Game	5

2003

\sim	HIN	ITV
CU	יוטי	1 I I

AGENCY

OFFENSE CATEGORY

	# OF OFFENSES	
STOLEN PROPERTY OFFENSES	4	
Stolen Property Offenses	4	
DRUG/NARCOTIC OFFENSES	20	
Drug/Narcotic Violations	20	
PROSTITUTION OFFENSES	2	
Prostitution	2	
WEAPON LAW VIOLATIONS	5	
Weapon Law Violations	5	
tf OHIO VALLEY DRUG & VIO CRIMETOTAL	6	
DRUG/NARCOTIC OFFENSES	6	
Drug/Narcotic Violations	6	
West Liberty College TOTAL	58	
ASSAULT OFFENSES	1	
Aggravated Assault	1	
BURGLARY/BREAKING & ENTERING	2	
Burglary/Breaking & Entering	2	
LARCENY/THEFT OFFENSES	43	
Purse-snatching	2	
Theft From Building	36	
Theft From Motor Vehicle	4	
Theft of Motor Vehicle Parts/Accessories	1	
MOTOR VEHICLE THEFT	1	
Motor Vehicle Theft	1	
COUNTERFEITING/FORGERY	1	
Counterfeiting/Forgery	1	
DESTRUCTION/DAMAGE/VANDALISM OF PROPE	RTY 9	
Destruction/Damage/Vandalism of Property	9	
DRUG/NARCOTIC OFFENSES	1	
Drug/Narcotic Violations	1	

2003

CO	HIN	TV
$\mathbf{c}\mathbf{c}$	UIV	

AGENCY

OFFENSE CATEGORY

OFFENSE

OF OFFENSES 142 Wheeling SP **TOTAL SEX OFFENSES, FORCIBLE** 3 Forcible Fondling Forcible Rape **Forcible Sodomy ASSAULT OFFENSES** 27 **Aggravated Assault** Intimidation 5 Simple Assault 16 **BURGLARY/BREAKING & ENTERING** 10 **Burglary/Breaking & Entering** 10 LARCENY/THEFT OFFENSES 45 **All Other Larceny** 17 Theft From Building **Theft From Motor Vehicle** Theft of Motor Vehicle Parts/Accessories 23 **MOTOR VEHICLE THEFT Motor Vehicle Theft ARSON** Arson **COUNTERFEITING/FORGERY** Counterfeiting/Forgery **DESTRUCTION/DAMAGE/VANDALISM OF PROPERTY** 29 **Destruction/Damage/Vandalism of Property** 29 **FRAUD OFFENSES Credit Card/Automatic Teller Fraud** False Pretenses/Swindle/Confidence Game **STOLEN PROPERTY OFFENSES** 3 **Stolen Property Offenses** 3 **DRUG/NARCOTIC OFFENSES** 14 **Drug Equipment Violations** 1 **Drug/Narcotic Violations** 13 **Pendleton** 138 **County TOTAL**

2003

$\overline{}$	$\overline{}$	П	N	_	<u></u>
U	U	u	IN		T

AGENCY

PLEASANTS County TOTAL

OFFENSE CATEGORY

OFFENSE

OF OFFENSES Franklin SP **TOTAL** 152 **SEX OFFENSES, FORCIBLE** 3 Forcible Rape 2 Sexual Assault With An Object 1 **ASSAULT OFFENSES** 60 **Aggravated Assault** Intimidation 4 Simple Assault 53 **ROBBERY** Robbery **BURGLARY/BREAKING & ENTERING Burglary/Breaking & Entering** LARCENY/THEFT OFFENSES 23 **All Other Larceny** 13 **Purse-snatching Shoplifting Theft From Building Theft From Motor Vehicle** Theft of Motor Vehicle Parts/Accessories **MOTOR VEHICLE THEFT Motor Vehicle Theft ARSON** Arson **DESTRUCTION/DAMAGE/VANDALISM OF PROPERTY** 36 **Destruction/Damage/Vandalism of Property** 36 **FRAUD OFFENSES** False Pretenses/Swindle/Confidence Game **STOLEN PROPERTY OFFENSES Stolen Property Offenses DRUG/NARCOTIC OFFENSES Drug/Narcotic Violations** 9 **WEAPON LAW VIOLATIONS** 3 **Weapon Law Violations** 3

91

2003

CO	IIIN	ITV
\mathbf{U}	UIT	

AGENCY

OFFENSE CATEGORY

OTTENOL		
		# OF OFFENSES
FIRE MARSHAL - PLEASANTS	TOTAL	1
ARSON		1
Arson		1
Pleasants Co SO	TOTAL	3
ASSAULT OFFENSES		1
Simple Assault		1
BURGLARY/BREAKING & E	ENTERING	1
Burglary/Breaking & En	itering	1
DESTRUCTION/DAMAGE/V	ANDALISM OF PROP	ERTY 1
Destruction/Damage/Va	Indalism of Property	1
St Marys PD	TOTAL	44
ASSAULT OFFENSES		11
Aggravated Assault		4
Intimidation		1
Simple Assault		•
BURGLARY/BREAKING & F	ENTERING	8
Burglary/Breaking & En	itering	:
LARCENY/THEFT OFFENS	ES	13
All Other Larceny		
Pocket-picking		•
Theft From Building		:
Theft From Coin Operat	ted Machine or Device	:
Theft From Motor Vehic	ele	2
COUNTERFEITING/FORGE	RY	3
Counterfeiting/Forgery		;
EMBEZZLEMENT		1
Embezzlement		1
FRAUD OFFENSES		2
False Pretenses/Swindl	e/Confidence Game	2
DRUG/NARCOTIC OFFENS	ES	Ę
Drug/Narcotic Violation	S	
WEAPON LAW VIOLATION	S	1
Weapon Law Violations	i	1

2003

AGENCY

OFFENSE CATEGORY

OFFENSE	
(OF OFFENSES
St Marys SP TOTAL	44
SEX OFFENSES, FORCIBLE	3
Forcible Fondling	2
Sexual Assault With An Object	1
SEX OFFENSES, NONFORCIBLE	2
Statutory Rape	2
ASSAULT OFFENSES	11
Aggravated Assault	3
Simple Assault	8
BURGLARY/BREAKING & ENTERING	1
Burglary/Breaking & Entering	1
LARCENY/THEFT OFFENSES	5
All Other Larceny	1
Theft From Building	3
Theft From Motor Vehicle	1
MOTOR VEHICLE THEFT	1
Motor Vehicle Theft	1
COUNTERFEITING/FORGERY	4
Counterfeiting/Forgery	4
DESTRUCTION/DAMAGE/VANDALISM OF PROPERT	ΓΥ 6
Destruction/Damage/Vandalism of Property	6
FRAUD OFFENSES	3
False Pretenses/Swindle/Confidence Game	3
STOLEN PROPERTY OFFENSES	1
Stolen Property Offenses	1
DRUG/NARCOTIC OFFENSES	6
Drug/Narcotic Violations	6
WEAPON LAW VIOLATIONS	1
Weapon Law Violations	1
POCAHONTAScounty TOTAL	324
FIRE MARSHAL - POCAHONTAS TOTAL	1
ARSON	1
Arson	1

2003

OF OFFENSES

3

10

10

COUNTY	

AGENCY

OFFENSE CATEGORY

OFFENSE

All Other Larceny

Marlinton PDTOTAL30ASSAULT OFFENSES10Aggravated Assault2Simple Assault8BURGLARY/BREAKING & ENTERING7Burglary/Breaking & Entering7LARCENY/THEFT OFFENSES3

DESTRUCTION/DAMAGE/VANDALISM OF PROPERTY

Destruction/Damage/Vandalism of Property

2003

COUNTY

AGENCY

OFFENSE CATEGORY

OFFENSE

Marlinton SP		TOTAL	206
ASSA	ULT OFFENSES		55
	Aggravated Assault		8
	Intimidation		12
	Simple Assault		36
ROBI	BERY		1
	Robbery		1
BURG	SLARY/BREAKING & ENT	ERING	23
	Burglary/Breaking & Entering	ng	23
LARC	ENY/THEFT OFFENSES		35
	All Other Larceny		21
	Pocket-picking		1
	Theft From Building		7
	Theft From Coin Operated M	Machine or Device	1
	Theft From Motor Vehicle		3
	Theft of Motor Vehicle Parts	s/Accessories	2
МОТ	OR VEHICLE THEFT		6
	Motor Vehicle Theft		6
ARSO	DN		1
	Arson		1
COU	NTERFEITING/FORGERY		4
	Counterfeiting/Forgery		4
DEST	RUCTION/DAMAGE/VANI	DALISM OF PROPERTY	45
	Destruction/Damage/Vanda	lism of Property	45
EMBI	EZZLEMENT		1
	Embezzlement		1
FRAU	ID OFFENSES		5
	False Pretenses/Swindle/Co	onfidence Game	5
STOL	EN PROPERTY OFFENSE	S	1
	Stolen Property Offenses		1
DRU	S/NARCOTIC OFFENSES		24
	Drug/Narcotic Violations		24
WEA	PON LAW VIOLATIONS		4
	Weapon I aw Violations		4

2003

u	 , 14	

AGENCY

OFFENSE CATEGORY

	# (OF OFFENSES
Pocahontas Co SO	TOTAL	140
ASSAULT OFFENSES		35
Aggravated Assault		3
Intimidation		1
Simple Assault		31
BURGLARY/BREAKING	& ENTERING	26
Burglary/Breaking &	Entering	26
LARCENY/THEFT OFFEI	NSES	25
All Other Larceny		12
Shoplifting		1
Theft From Building		5
Theft From Coin Ope	erated Machine or Device	1
Theft From Motor Ve	hicle	5
Theft of Motor Vehic	le Parts/Accessories	1
MOTOR VEHICLE THEF	Г	2
Motor Vehicle Theft		2
COUNTERFEITING/FOR	GERY	1
Counterfeiting/Forge	ery	1
DESTRUCTION/DAMAGI	E/VANDALISM OF PROPERT	Υ 36
Destruction/Damage	/Vandalism of Property	36
FRAUD OFFENSES		2
Credit Card/Automat	tic Teller Fraud	1
False Pretenses/Swi	ndle/Confidence Game	1
DRUG/NARCOTIC OFFE	NSES	12
Drug/Narcotic Violat	ions	12
WEAPON LAW VIOLATION	ONS	1
Weapon Law Violation	ons	1
eston County TOTAL		499
DNR - 1 - Preston	TOTAL	9
FRAUD OFFENSES		2
False Pretenses/Swi	ndle/Confidence Game	2
WEAPON LAW VIOLATION	ONS	7
Weapon Law Violation	ons	7

2003

COUNTY

AGENCY

OFFENSE CATEGORY

	#	OF OFFENSES	
FIRE MARSHAL - PRESTON	TOTAL	4	
ARSON		4	
Arson		4	
Kingwood PD	TOTAL	13	
ASSAULT OFFENSES		4	
Simple Assault		4	
BURGLARY/BREAKING &	ENTERING	1	
Burglary/Breaking & E	intering	1	
LARCENY/THEFT OFFENS	SES	3	
All Other Larceny		1	
Shoplifting		1	
Theft From Motor Veh	icle	1	
MOTOR VEHICLE THEFT		1	
Motor Vehicle Theft		1	
COUNTERFEITING/FORG	ERY	1	
Counterfeiting/Forger	/	1	
DESTRUCTION/DAMAGE/	VANDALISM OF PROPER	TY 2	
Destruction/Damage/\	andalism of Property	2	
WEAPON LAW VIOLATION	NS	1	
Weapon Law Violation	ıs	1	

2003

	- V
COUNT	l T

AGENCY

OFFENSE CATEGORY

OFFENSE

ngwood SP	TOTAL	235
SEX OFFENSES,	FORCIBLE	6
Forcible For	ndling	4
Forcible Rap	pe e	1
Sexual Assa	ult With An Object	1
SEX OFFENSES,	NONFORCIBLE	1
Statutory Ra	ipe	1
ASSAULT OFFEN	ISES	59
Aggravated .	Assault	5
Intimidation		3
Simple Assa	ult	51
ROBBERY		2
Robbery		2
BURGLARY/BRE	AKING & ENTERING	22
Burglary/Bre	eaking & Entering	22
LARCENY/THEFT	OFFENSES	55
All Other La	rceny	44
Pocket-picki	ing	1
Purse-snatc	hing	3
Theft From B	Building	1
Theft From I	Motor Vehicle	3
Theft of Mot	or Vehicle Parts/Accessories	3
MOTOR VEHICLE	THEFT	13
Motor Vehic	le Theft	13
ARSON		1
Arson		1
COUNTERFEITIN	G/FORGERY	6
Counterfeiti	ng/Forgery	6
DESTRUCTION/D	AMAGE/VANDALISM OF PROPERTY	44
Destruction/	Damage/Vandalism of Property	44
EMBEZZLEMENT		1
Embezzleme	•	1
FRAUD OFFENSE	- •	10
False Preten	ses/Swindle/Confidence Game	9
Impersonation	on	1
DRUG/NARCOTIC	COFFENSES	13
Drug Equipr	nent Violations	1

COUNTY		
AGENCY		
OFFENSE CATEGORY	1	
OFFENSE		
	·	# OF OFFENSES
Drug/Narcotic \	/iolations	13
WEAPON LAW VIO	_ATIONS	1
Weapon Law V	iolations	1
Masontown PD	TOTAL	1
BURGLARY/BREAKING & ENTERING		1
Burglary/Breaking & Entering		1

2003

	- V
COUNT	l T

AGENCY

OFFENSE CATEGORY

OFFENSE

TOTA	L	244
OFFENSES		58
avated Assault		10
idation		9
le Assault		39
Y/BREAKING & ENTERING	6	36
lary/Breaking & Entering		36
THEFT OFFENSES		62
ther Larceny		33
From Building		13
From Coin Operated Machine	e or Device	5
From Motor Vehicle		9
of Motor Vehicle Parts/Acces	ssories	2
HICLE THEFT		10
r Vehicle Theft		10
		2
n		2
		6
		6
		44
•	Property	44
		1
		1
		14
	-	1
	ce Game	13
		3
• •		3
		6
		6
		2
	avated Assault idation ble Assault Y/BREAKING & ENTERING lary/Breaking & Entering THEFT OFFENSES ther Larceny From Building From Coin Operated Machine From Motor Vehicle of Motor Vehicle Parts/Acces HICLE THEFT or Vehicle Theft The FEITING/FORGERY Interfeiting/Forgery TION/DAMAGE/VANDALISI TRUCKION/DAMAGE/VANDALISI TRUCKION/DAM	avated Assault idation ide Assault Y/BREAKING & ENTERING lary/Breaking & Entering THEFT OFFENSES ther Larceny if From Building if From Coin Operated Machine or Device if From Motor Vehicle if of Motor Vehicle Parts/Accessories EHICLE THEFT in Vehicle Theft In FEITING/FORGERY Interfeiting/Forgery TION/DAMAGE/VANDALISM OF PROPERTY Fruction/Damage/Vandalism of Property EMENT In EZZIEMENT IN EZZ

2003

	- V
COUNT	l T

AGENCY

OFFENSE CATEGORY

		# OF OFFENSES
Rowlesburg PD	TOTAL	14
ASSAULT OF	ENSES	4
Intimidat	ion	2
Simple A	ssault	2
BURGLARY/B	REAKING & ENTERING	2
Burglary	/Breaking & Entering	2
LARCENY/THI	EFT OFFENSES	1
All Other	Larceny	1
DESTRUCTION	N/DAMAGE/VANDALISM OF PROPE	ERTY 3
Destruct	ion/Damage/Vandalism of Property	3
DRUG/NARCO	OTIC OFFENSES	3
Drug/Nar	cotic Violations	3
WEAPON LAV	V VIOLATIONS	1
Weapon	Law Violations	1
Terra Alta PD	TOTAL	26
ASSAULT OF	ENSES	10
Aggravat	ed Assault	2
Simple A	ssault	8
BURGLARY/B	REAKING & ENTERING	2
Burglary	/Breaking & Entering	2
LARCENY/THI	EFT OFFENSES	3
All Other	Larceny	2
Theft of I	Motor Vehicle Parts/Accessories	1
COUNTERFEITING/FORGERY		1
Counterf	eiting/Forgery	1
DESTRUCTION	N/DAMAGE/VANDALISM OF PROPE	ERTY 7
Destruct	ion/Damage/Vandalism of Property	7
FRAUD OFFEI	NSES	2
False Pre	etenses/Swindle/Confidence Game	2
DRUG/NARCO	TIC OFFENSES	1
Drug/Nar	cotic Violations	1
Putnam County TOTAL		2,616

COUNTY	
AG	BENCY
	OFFENSE CATEGORY
	OFFENSE

		# OF OFFENSES
DNR - 5 - Putnam	TOTAL	4
ASSAULT OFFENSES		1
Simple Assault		1
DRUG/NARCOTIC OFFENSES		3
Drug/Narcotic Violations		3
FIRE MARSHAL - PUTNAM	TOTAL	4
ARSON		3
Arson		3
WEAPON LAW VIOLATIONS		1
Weapon Law Violation	s	1

2003

$\overline{}$	$\overline{}$	П	N	_	<u></u>
U	U	u	IN		T

AGENCY

OFFENSE CATEGORY

OFFENSE

urricane PD	TOTAL	285
SEX OFFENSES, F	ORCIBLE	1
Forcible Fond	ling	1
ASSAULT OFFENS	ES	43
Aggravated As	ssault	3
Intimidation		20
Simple Assaul	t	20
KIDNAPING/ABDU	CTION	1
Kidnaping/Abo	duction	1
BURGLARY/BREA	KING & ENTERING	15
Burglary/Brea	king & Entering	15
LARCENY/THEFT (OFFENSES	93
All Other Larce	eny	18
Shoplifting		1
Theft From Bu	ilding	31
Theft From Co	in Operated Machine or Device	7
Theft From Mo	otor Vehicle	35
Theft of Motor	Vehicle Parts/Accessories	1
MOTOR VEHICLE	THEFT	12
Motor Vehicle	Theft	12
ARSON		2
Arson		2
COUNTERFEITING	/FORGERY	5
Counterfeiting	/Forgery	5
DESTRUCTION/DA	MAGE/VANDALISM OF PROPERTY	92
Destruction/Da	amage/Vandalism of Property	92
EMBEZZLEMENT		1
Embezziemen	t	1
FRAUD OFFENSES	3	4
Credit Card/Au	utomatic Teller Fraud	3
False Pretense	es/Swindle/Confidence Game	1
STOLEN PROPERT	TY OFFENSES	2
Stolen Propert	y Offenses	2
DRUG/NARCOTIC	OFFENSES	11
Drug/Narcotic		11
WEAPON LAW VIO	LATIONS	3
Weapon Law \	/iolations	3

2003

	- V
COUNT	l T

AGENCY

OFFENSE CATEGORY

OFFENSE

Putnam Co SO	TOTAL	1,921
SEX OFFENSES, FOR	RCIBLE	24
Forcible Fondling	9	16
Forcible Rape		8
ASSAULT OFFENSES	5	655
Aggravated Assa	ult	47
Intimidation		232
Simple Assault		378
KIDNAPING/ABDUCT	ION	1
Kidnaping/Abdud	ction	1
ROBBERY		3
Robbery		3
BURGLARY/BREAKIN	NG & ENTERING	223
Burglary/Breakin	g & Entering	223
LARCENY/THEFT OF	FENSES	541
All Other Larceny	<i>(</i>	331
Purse-snatching		2
Shoplifting		27
Theft From Build	ing	5
Theft From Coin	Operated Machine or Device	2
Theft From Motor	r Vehicle	169
Theft of Motor Ve	ehicle Parts/Accessories	5
MOTOR VEHICLE TH	EFT	59
Motor Vehicle Th	eft	59
ARSON		10
Arson		10
COUNTERFEITING/FO	ORGERY	61
Counterfeiting/Fo	orgery	61
DESTRUCTION/DAMA	AGE/VANDALISM OF PROPERTY	282
Destruction/Dam	age/Vandalism of Property	282
EMBEZZLEMENT		4
Embezzlement		4
FRAUD OFFENSES		35
Credit Card/Auto	matic Teller Fraud	4
False Pretenses/	Swindle/Confidence Game	22
Impersonation		•

2003

COUNTY	
AG	ENCY
	OFFENSE CATEGORY

	# OF OFFENSES	
STOLEN PROPERTY OFFENSES	2	•
Stolen Property Offenses	2	
DRUG/NARCOTIC OFFENSES	9	
Drug Equipment Violations	5	
Drug/Narcotic Violations	4	
PROSTITUTION OFFENSES	2	
Assisting or Promoting Prostitution	1	
Prostitution	1	
WEAPON LAW VIOLATIONS	8	
Weapon Law Violations	8	

2003

	- V
COUNT	l T

AGENCY

OFFENSE CATEGORY

OFFENSE

eays Valley SP	TOTAL	268
SEX OFFENSES, FOR	CIBLE	4
Forcible Fondling		2
Forcible Rape		1
Sexual Assault W	ith An Object	1
SEX OFFENSES, NON	IFORCIBLE	1
Statutory Rape		1
ASSAULT OFFENSES		50
Aggravated Assa	ult	9
Intimidation		11
Simple Assault		30
ROBBERY		1
Robbery		1
BURGLARY/BREAKIN	IG & ENTERING	22
Burglary/Breaking	g & Entering	22
LARCENY/THEFT OF	FENSES	93
All Other Larceny		47
Shoplifting		12
Theft From Buildi	ng	4
Theft From Coin (Operated Machine or Device	1
Theft From Motor	Vehicle	12
Theft of Motor Ve	hicle Parts/Accessories	17
MOTOR VEHICLE THE	FT	11
Motor Vehicle The	eft	11
COUNTERFEITING/FO	RGERY	22
Counterfeiting/Fo	rgery	22
DESTRUCTION/DAMA	GE/VANDALISM OF PROPERTY	34
Destruction/Dama	age/Vandalism of Property	34
EMBEZZLEMENT		4
Embezzlement		4
FRAUD OFFENSES		10
False Pretenses/S	Swindle/Confidence Game	9
Impersonation		1
STOLEN PROPERTY	OFFENSES	1
Stolen Property C	offenses	1
DRUG/NARCOTIC OF	FENSES	14
Drug/Narcotic Vic	lations	14

2003

~	$\overline{}$	П	N	T	V
U	v	u	IN		I

AGENCY

OFFENSE CATEGORY

	# OF OFFENSES
GAMBLING OFFENSES	1
Operating/Promoting/Assisting Gambling	1
Winfield PD TOTAL	53
ASSAULT OFFENSES	15
Aggravated Assault	5
Intimidation	3
Simple Assault	7
BURGLARY/BREAKING & ENTERING	4
Burglary/Breaking & Entering	4
LARCENY/THEFT OFFENSES	23
All Other Larceny	12
Shoplifting	2
Theft From Building	3
Theft From Motor Vehicle	6
MOTOR VEHICLE THEFT	2
Motor Vehicle Theft	2
DESTRUCTION/DAMAGE/VANDALISM OF PROP	ERTY 8
Destruction/Damage/Vandalism of Property	8
DRUG/NARCOTIC OFFENSES	1
Drug/Narcotic Violations	1

2003

$\boldsymbol{\sim}$	$\hat{}$		NI	τ	•
U	U	u	IN		r

AGENCY

OFFENSE CATEGORY

OFFENSE

Vinfield SP	TOTAL	_	139
HOMICIE	E OFFENSES		1
Mu	rder and Nonnegligent Manslaugl	hter	1
SEX OFF	ENSES, FORCIBLE		1
Fo	rcible Fondling		1
SEX OFF	ENSES, NONFORCIBLE		3
Inc	est		2
Sta	tutory Rape		1
ASSAUL	T OFFENSES		23
Ag	gravated Assault		6
Inti	midation		3
Sin	nple Assault		14
BURGLA	RY/BREAKING & ENTERING		6
Bu	rglary/Breaking & Entering		6
LARCEN	Y/THEFT OFFENSES		45
All	Other Larceny		10
Sh	oplifting		1
The	eft From Building		g
The	eft From Coin Operated Machine o	or Device	1
The	eft From Motor Vehicle		8
The	eft of Motor Vehicle Parts/Access	ories	16
MOTOR '	VEHICLE THEFT		8
Мо	tor Vehicle Theft		8
COUNTE	RFEITING/FORGERY		5
Co	unterfeiting/Forgery		5
DESTRU	CTION/DAMAGE/VANDALISM	OF PROPERTY	23
De	struction/Damage/Vandalism of P	roperty	23
EMBEZZ	LEMENT		1
Em	bezzlement		1
FRAUD (OFFENSES		13
Cre	edit Card/Automatic Teller Fraud		1
Fal	se Pretenses/Swindle/Confidence	Game	10
Im	personation		2
DRUG/N	ARCOTIC OFFENSES		8
Dru	ug Equipment Violations		3
Dri	ıg/Narcotic Violations		5

AGE	OFFENSE CATEGORY			
	OFFENSE		# OF OFFENS	ES
	PORNOGRAPHY/OB			1
	Pornography/Ob	scene Material		1
	WEAPON LAW VIOL	ATIONS		1
	Weapon Law Vio	olations		1
RALEIGH	County TOTAL		2	,760
ВС	I - BECKELY	TOTAL	27	
	DRUG/NARCOTIC O	FFENSES		26
	Drug/Narcotic V	iolations		26
	WEAPON LAW VIOL	ATIONS		1
	Weapon Law Vid	olations		1

2003

COUNTY

AGENCY

OFFENSE CATEGORY

OFFENSE

Beckley PD	TOTAL	2,098
SEX OF	FENSES, FORCIBLE	11
Fo	orcible Fondling	3
Fo	orcible Rape	7
Fo	orcible Sodomy	1
SEX OF	FENSES, NONFORCIBLE	5
In	cest	3
St	atutory Rape	2
ASSAUL	LT OFFENSES	334
Ą	ggravated Assault	54
In	timidation	16
Si	mple Assault	267
KIDNAP	ING/ABDUCTION	3
Ki	dnaping/Abduction	3
ROBBE	RY	10
Re	obbery	10
BURGL	ARY/BREAKING & ENTERING	100
В	urglary/Breaking & Entering	100
	NY/THEFT OFFENSES	850
Al	I Other Larceny	464
Po	ocket-picking	1
Pt	urse-snatching	9
SI	noplifting	222
Th	neft From Building	30
TH	neft From Coin Operated Machine or Device	6
TH	neft From Motor Vehicle	104
Tł	neft of Motor Vehicle Parts/Accessories	16
MOTOR	VEHICLE THEFT	49
M	otor Vehicle Theft	49
ARSON		3
Aı	rson	3
COUNT	ERFEITING/FORGERY	70
Co	ounterfeiting/Forgery	70
DESTRU	JCTION/DAMAGE/VANDALISM OF PROPERTY	425
De	estruction/Damage/Vandalism of Property	425
EMPE7	71 EMENIT	2

2003

$\overline{}$	IINITV
CO	OIN I I

AGENCY

OFFENSE CATEGORY

OFFENSE

OF OFFENSES **Embezzlement** 3 **FRAUD OFFENSES** 58 **Credit Card/Automatic Teller Fraud** 8 False Pretenses/Swindle/Confidence Game 48 Impersonation 5 **STOLEN PROPERTY OFFENSES** 6 **Stolen Property Offenses** 6 **DRUG/NARCOTIC OFFENSES** 129 **Drug Equipment Violations** 4 **Drug/Narcotic Violations** 129 **PROSTITUTION OFFENSES** 1 **Assisting or Promoting Prostitution** 1 **WEAPON LAW VIOLATIONS** 29 **Weapon Law Violations** 29

2003

$\overline{}$	$\overline{}$	П	N	_	<u></u>
U	U	u	IN		T

AGENCY

OFFENSE CATEGORY

OFFENSE

Beckley SP	TOTAL	580
SEX OFFEN	ISES, FORCIBLE	7
Forcib	ole Fondling	3
Forcib	ole Sodomy	2
Sexua	al Assault With An Object	2
SEX OFFEN	ISES, NONFORCIBLE	3
Incest	t	2
Statut	ory Rape	3
ASSAULT C	OFFENSES	93
Aggra	vated Assault	15
Intimi	dation	22
Simple	e Assault	56
KIDNAPING	S/ABDUCTION	2
Kidna	ping/Abduction	2
BURGLARY	//BREAKING & ENTERING	57
Burgla	ary/Breaking & Entering	57
LARCENY/1	THEFT OFFENSES	197
All Otl	her Larceny	53
Purse	snatching	3
Shopl	ifting	6
Theft	From Building	12
Theft	From Motor Vehicle	20
Theft	of Motor Vehicle Parts/Accessories	104
MOTOR VE	HICLE THEFT	37
Motor	Vehicle Theft	37
COUNTERF	FEITING/FORGERY	21
Count	terfeiting/Forgery	21
DESTRUCT	TION/DAMAGE/VANDALISM OF PROPERTY	105
Destru	uction/Damage/Vandalism of Property	105
FRAUD OF	FENSES	24
Credit	t Card/Automatic Teller Fraud	6
False	Pretenses/Swindle/Confidence Game	18
STOLEN PR	ROPERTY OFFENSES	3
Stoler	n Property Offenses	3
DRUG/NAR	COTIC OFFENSES	24
Drug I	Equipment Violations	

COUNTY	
AGENCY	
OFF	ENSE CATEGORY
	OFFENSE

		# OF OFFENSE	S
Drug/Narcotic Violation	ons		23
WEAPON LAW VIOLATIO	NS		4
Weapon Law Violatio	ns		4
DNR - 4 - Raleigh	TOTAL	1	
STOLEN PROPERTY OF	ENSES		1
Stolen Property Offer	ises		1
FIRE MARSHAL - Raleigh	TOTAL	12	
ARSON			12
Arson			12

2003

$\overline{}$	$\overline{}$	П	N	_	<u></u>
U	U	u	IN		T

AGENCY

OFFENSE CATEGORY

OFFENSE

Raleigh Co SO	TOTAL	287
ASSAULT OFFENSES		93
Aggravated Assault		5
Intimidation		26
Simple Assault		63
ROBBERY		1
Robbery		1
BURGLARY/BREAKING	& ENTERING	31
Burglary/Breaking &	Entering	31
LARCENY/THEFT OFFEI	NSES	100
All Other Larceny		70
Pocket-picking		1
Shoplifting		7
Theft From Building		3
Theft From Motor Ve	hicle	16
Theft of Motor Vehic	le Parts/Accessories	3
MOTOR VEHICLE THEF	Γ	6
Motor Vehicle Theft	•	6
ARSON		3
Arson		3
COUNTERFEITING/FOR	GERY	5
Counterfeiting/Forge	ery	5
	E/VANDALISM OF PROPERTY	36
Destruction/Damage	/Vandalism of Property	36
FRAUD OFFENSES		7
False Pretenses/Swi	ndle/Confidence Game	7
DRUG/NARCOTIC OFFE	NSES	3
Drug/Narcotic Violat	ions	3
PROSTITUTION OFFENS	SES	1
Prostitution		1
Rhodell PD	TOTAL	1
LARCENY/THEFT OFFEI	NSES	1
Theft From Building		1

2003

$\overline{}$	$\overline{}$	П	N	_	<u></u>
U	U	u	IN		T

AGENCY

OFFENSE CATEGORY

# OF	OFFENSES
Sophia PD TOTAL	2
ASSAULT OFFENSES	1
Simple Assault	1
COUNTERFEITING/FORGERY	1
Counterfeiting/Forgery	1
tf TRI-LATERAL DRUG NETWORK TEAMAL	45
DRUG/NARCOTIC OFFENSES	43
Drug/Narcotic Violations	43
WEAPON LAW VIOLATIONS	2
Weapon Law Violations	2
Turnpike - Raleigh TOTAL	39
LARCENY/THEFT OFFENSES	4
All Other Larceny	2
Shoplifting	1
Theft From Motor Vehicle	1
COUNTERFEITING/FORGERY	3
Counterfeiting/Forgery	3
DESTRUCTION/DAMAGE/VANDALISM OF PROPERTY	8
Destruction/Damage/Vandalism of Property	8
STOLEN PROPERTY OFFENSES	1
Stolen Property Offenses	1
DRUG/NARCOTIC OFFENSES	22
Drug/Narcotic Violations	22
WEAPON LAW VIOLATIONS	1
Weapon Law Violations	1
andolph County TOTAL	1,638

2003

$\overline{}$	$\overline{}$	П	N	_	<u></u>
U	U	u	IN		T

AGENCY

OFFENSE CATEGORY

OFFENSE

Elkins PD	TOTAL	872
SEX OF	FENSES, FORCIBLE	7
Fo	orcible Fondling	3
Fo	orcible Rape	1
Fo	orcible Sodomy	1
Se	exual Assault With An Object	2
ASSAUL	T OFFENSES	145
Ag	ggravated Assault	30
Int	timidation	9
Si	mple Assault	106
ROBBEI	RY	4
Ro	obbery	4
BURGLA	ARY/BREAKING & ENTERING	50
Вι	urglary/Breaking & Entering	50
LARCEN	NY/THEFT OFFENSES	318
Al	l Other Larceny	33
Po	ocket-picking	1
Pι	ırse-snatching	1
Sh	noplifting	33
Th	neft From Building	85
Th	neft From Coin Operated Machine or Device	2
Th	neft From Motor Vehicle	151
Th	neft of Motor Vehicle Parts/Accessories	42
MOTOR	VEHICLE THEFT	21
Me	otor Vehicle Theft	21
ARSON		2
Ar	son	2
COUNTE	ERFEITING/FORGERY	13
Co	ounterfeiting/Forgery	13
DESTRU	JCTION/DAMAGE/VANDALISM OF PROPERTY	233
De	estruction/Damage/Vandalism of Property	233
	ZLEMENT	1
Er	nbezzlement	1
	OFFENSES	25
	Ilse Pretenses/Swindle/Confidence Game	25
STOLEN	I DDADEDTY AFFENCES	_

2003

COUNTY AGENCY OFFENSE CATEGORY OFFENSE # OF OFFENSES **Stolen Property Offenses** 5 **DRUG/NARCOTIC OFFENSES** 16 **Drug Equipment Violations** 1 **Drug/Narcotic Violations** 16 **WEAPON LAW VIOLATIONS** 1 **Weapon Law Violations**

2003

\sim	ITV
	1 T T
$\overline{}$	

AGENCY

OFFENSE CATEGORY

OFFENSE

Elkins SP	TOTAL	832
HOMICIDE OFFENSES		1
Murder and Nonne	gligent Manslaughter	1
SEX OFFENSES, FORC	CIBLE	18
Forcible Fondling		9
Forcible Rape		4
Forcible Sodomy		2
Sexual Assault Wit	h An Object	3
SEX OFFENSES, NONF	ORCIBLE	1
Statutory Rape		1
ASSAULT OFFENSES		196
Aggravated Assaul	t	16
Intimidation		14
Simple Assault		166
ROBBERY		1
Robbery		1
BURGLARY/BREAKING	& ENTERING	69
Burglary/Breaking	& Entering	69
LARCENY/THEFT OFFI	ENSES	233
All Other Larceny		110
Shoplifting		48
Theft From Buildin	g	28
Theft From Coin O	perated Machine or Device	1
Theft From Motor \	/ehicle	45
Theft of Motor Veh	icle Parts/Accessories	1
MOTOR VEHICLE THE	FT	20
Motor Vehicle Thef	t	20
ARSON		3
Arson		3
COUNTERFEITING/FOR	RGERY	44
Counterfeiting/For	gery	44
DESTRUCTION/DAMAG	SE/VANDALISM OF PROPERTY	160
Destruction/Damaç	ge/Vandalism of Property	160
EMBEZZLEMENT		3
Embezzlement		3
FRAUD OFFENSES		15
Credit Card/Autom	atic Teller Fraud	2

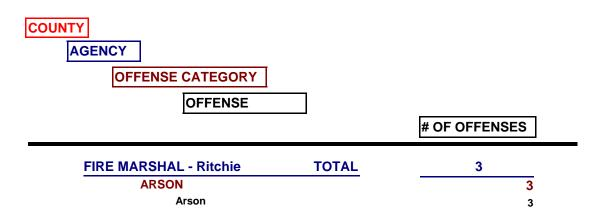
2003

	- V
COUNT	l T

AGENCY

OFFENSE CATEGORY

<u></u>	# OF OFFENSES
False Pretenses/Swindle/Confidence Game	12
Wire Fraud	1
STOLEN PROPERTY OFFENSES	8
Stolen Property Offenses	8
DRUG/NARCOTIC OFFENSES	56
Drug/Narcotic Violations	56
WEAPON LAW VIOLATIONS	4
Weapon Law Violations	4
FIRE MARSHAL - RANDOLPH TOTAL	3
ARSON	3
Arson	3
Randolph Co SO TOTAL	72
SEX OFFENSES, FORCIBLE	2
Forcible Rape	2
ASSAULT OFFENSES	23
Aggravated Assault	3
Intimidation	1
Simple Assault	19
KIDNAPING/ABDUCTION	1
Kidnaping/Abduction	1
BURGLARY/BREAKING & ENTERING	15
Burglary/Breaking & Entering	15
LARCENY/THEFT OFFENSES	10
All Other Larceny	3
Shoplifting	1
Theft From Building	2
Theft From Motor Vehicle	4
MOTOR VEHICLE THEFT	2
Motor Vehicle Theft	2
COUNTERFEITING/FORGERY	2
Counterfeiting/Forgery	2
DESTRUCTION/DAMAGE/VANDALISM OF PROP	ERTY 15
Destruction/Damage/Vandalism of Property	15
DRUG/NARCOTIC OFFENSES	2
Drug/Narcotic Violations	2
Ritchie County TOTAL	318



2003

	- V
COUNT	l T

AGENCY

OFFENSE CATEGORY

OFFENSE

arrisville SP	TOTAL	232
SEX OFFENSES, FO	RCIBLE	1
Forcible Fondlin	ng	1
ASSAULT OFFENSE	S	44
Aggravated Ass	ault	13
Intimidation		1
Simple Assault		30
KIDNAPING/ABDUC	TION	1
Kidnaping/Abdu	ıction	1
BURGLARY/BREAK	ING & ENTERING	16
Burglary/Breaki	ng & Entering	16
LARCENY/THEFT O	FFENSES	50
All Other Larcer	ny	43
Shoplifting		1
Theft From Moto	or Vehicle	5
Theft of Motor V	/ehicle Parts/Accessories	1
MOTOR VEHICLE TH	HEFT	9
Motor Vehicle T	heft	g
ARSON		1
Arson		1
COUNTERFEITING/F	FORGERY	39
Counterfeiting/F	Forgery	39
DESTRUCTION/DAN	IAGE/VANDALISM OF PROPERTY	25
Destruction/Dar	nage/Vandalism of Property	25
EMBEZZLEMENT		1
Embezzlement		1
FRAUD OFFENSES		10
False Pretenses	s/Swindle/Confidence Game	9
Impersonation		1
DRUG/NARCOTIC O	FFENSES	34
Drug Equipmen	t Violations	2
Drug/Narcotic V	iolations	32
WEAPON LAW VIOL	ATIONS	1
Weapon Law Vi	olations	4

2003

\sim	ITV
	1 T T
$\overline{}$	

AGENCY

OFFENSE CATEGORY

OFFENSE

OF OFFENSES **87 Ritchie Co SO TOTAL SEX OFFENSES, FORCIBLE** 2 Forcible Fondling 2 **SEX OFFENSES, NONFORCIBLE Statutory Rape ASSAULT OFFENSES** 18 **Aggravated Assault** 3 Intimidation Simple Assault 11 **BURGLARY/BREAKING & ENTERING** 9 **Burglary/Breaking & Entering** 9 LARCENY/THEFT OFFENSES 21 **All Other Larceny** 5 **Pocket-picking** Theft From Building **Theft From Motor Vehicle MOTOR VEHICLE THEFT** 5 **Motor Vehicle Theft** 5 **ARSON** 3 **COUNTERFEITING/FORGERY** Counterfeiting/Forgery **DESTRUCTION/DAMAGE/VANDALISM OF PROPERTY** 22 Destruction/Damage/Vandalism of Property 22 **FRAUD OFFENSES** 1 False Pretenses/Swindle/Confidence Game 1 **DRUG/NARCOTIC OFFENSES** 4 **Drug/Narcotic Violations** 4 Roane **County TOTAL** 591

2003

\sim	\sim		
		INI	·
v		, ,	

AGENCY

OFFENSE CATEGORY

OFFENSE

toane Co SO	TOTAL	334
HOMICIDE OFFEN	SES	1
Murder and N	onnegligent Manslaughter	1
SEX OFFENSES, F	ORCIBLE	2
Forcible Fond	lling	2
ASSAULT OFFENS	SES	64
Aggravated As	ssault	11
Intimidation		4
Simple Assau	lt	49
KIDNAPING/ABDU	CTION	1
Kidnaping/Ab	duction	1
ROBBERY		2
Robbery		2
BURGLARY/BREA	KING & ENTERING	26
Burglary/Brea	king & Entering	26
LARCENY/THEFT	OFFENSES	96
All Other Larc	eny	54
Shoplifting		1
Theft From Bu	uilding	28
Theft From Mo	otor Vehicle	8
Theft of Motor	Vehicle Parts/Accessories	5
MOTOR VEHICLE	THEFT	10
Motor Vehicle	Theft	10
ARSON		2
Arson		2
COUNTERFEITING	FORGERY	4
Counterfeiting	g/Forgery	4
DESTRUCTION/DA	MAGE/VANDALISM OF PROPERTY	94
Destruction/D	amage/Vandalism of Property	94
FRAUD OFFENSES		1
False Pretens	es/Swindle/Confidence Game	1
STOLEN PROPER		2
Stolen Proper		2
DRUG/NARCOTIC		18
Drug Equipme		1
Drug/Narcotic		17
WEAPON LAW VIC	DLATIONS	11

2003

		м	_	~
	u	N		T.

AGENCY

OFFENSE CATEGORY

OFFENSE

OF OFFENSES **Weapon Law Violations** 11 **TOTAL** 224 **Spencer PD HOMICIDE OFFENSES** Murder and Nonnegligent Manslaughter 1 SEX OFFENSES, NONFORCIBLE **Statutory Rape** 1 **ASSAULT OFFENSES** 39 **Aggravated Assault** 6 Intimidation Simple Assault 34 **BURGLARY/BREAKING & ENTERING** 9 **Burglary/Breaking & Entering** LARCENY/THEFT OFFENSES **79 All Other Larceny** 9 Shoplifting 28 Theft From Building 13 Theft From Coin Operated Machine or Device 3 **Theft From Motor Vehicle** 22 Theft of Motor Vehicle Parts/Accessories **MOTOR VEHICLE THEFT** 5 **Motor Vehicle Theft** 5 **COUNTERFEITING/FORGERY** 8 Counterfeiting/Forgery 8 **DESTRUCTION/DAMAGE/VANDALISM OF PROPERTY 73 Destruction/Damage/Vandalism of Property** 73 **EMBEZZLEMENT Embezzlement FRAUD OFFENSES** False Pretenses/Swindle/Confidence Game **DRUG/NARCOTIC OFFENSES Drug/Narcotic Violations WEAPON LAW VIOLATIONS Weapon Law Violations**

2003

$\overline{}$	$\overline{}$	П	N	_	<u></u>
U	U	u	IN		T

AGENCY

Spencer SP

OFFENSE CATEGORY

OFFENSE

ASSAULT OFFENSES

Aggravated Assault

118 39 10 4 25

OF OFFENSES

Intimidation	4
Simple Assault	25
BURGLARY/BREAKING & ENTERING	8
Burglary/Breaking & Entering	8
LARCENY/THEFT OFFENSES	19
All Other Larceny	14
Theft From Motor Vehicle	4
Theft of Motor Vehicle Parts/Accessories	1
MOTOR VEHICLE THEFT	2
Motor Vehicle Theft	2
COUNTERFEITING/FORGERY	2
Counterfeiting/Forgery	2
DESTRUCTION/DAMAGE/VANDALISM OF PROPERTY	40
Destruction/Damage/Vandalism of Property	40
FRAUD OFFENSES	3
Credit Card/Automatic Teller Fraud	2
False Pretenses/Swindle/Confidence Game	1
DRUG/NARCOTIC OFFENSES	5
- - - - - - - - - -	

TOTAL

2003

\sim	I IN	ITV
UU	יוטי	1 I I

AGENCY

OFFENSE CATEGORY

OFFENSE

Hinton PD	TOTAL	91
SEX OFFENSES,	FORCIBLE	1
Forcible For	ndling	1
ASSAULT OFFER	NSES	30
Aggravated	Assault	8
Simple Assa	ault	22
ROBBERY		4
Robbery		4
BURGLARY/BRE	AKING & ENTERING	4
Burglary/Br	eaking & Entering	4
LARCENY/THEF	T OFFENSES	31
All Other La	rceny	25
Shoplifting		3
Theft From	Building	1
Theft From	Motor Vehicle	1
Theft of Mot	tor Vehicle Parts/Accessories	1
MOTOR VEHICLI	E THEFT	3
Motor Vehic	le Theft	3
ARSON		2
Arson		2
COUNTERFEITIN	IG/FORGERY	1
Counterfeiti	ng/Forgery	1
DESTRUCTION/I	DAMAGE/VANDALISM OF PROPERTY	13
Destruction	/Damage/Vandalism of Property	13
DRUG/NARCOTI	C OFFENSES	1
Drug/Narco	tic Violations	1
WEAPON LAW V	IOLATIONS	1
Weapon Lav	w Violations	

2003

\sim	I IN	ITV
UU	יוטי	1 I I

AGENCY

OFFENSE CATEGORY

OFFENSE

Hinton SP	TOTAL	95
SEX OFFENSES	S, FORCIBLE	1
Sexual Ass	sault With An Object	1
SEX OFFENSES	S, NONFORCIBLE	1
Statutory F	Заре	1
ASSAULT OFFE	ENSES	9
Aggravate	d Assault	1
Intimidatio	on .	1
Simple Ass	sault	7
BURGLARY/BR	EAKING & ENTERING	24
Burglary/B	Breaking & Entering	24
LARCENY/THEI	FT OFFENSES	24
All Other L	.arceny	11
Purse-sna	tching	1
Theft From	n Building	4
Theft From	n Coin Operated Machine or Device	1
Theft From	n Motor Vehicle	6
Theft of Mo	otor Vehicle Parts/Accessories	1
MOTOR VEHICI	LE THEFT	7
Motor Veh	icle Theft	7
ARSON		1
Arson		1
COUNTERFEITI	NG/FORGERY	1
Counterfei	iting/Forgery	1
DESTRUCTION	/DAMAGE/VANDALISM OF PROPERTY	Y 24
Destructio	n/Damage/Vandalism of Property	24
DRUG/NARCOT	TC OFFENSES	2
Drug/Narc	otic Violations	2
WEAPON LAW	VIOLATIONS	1
Weapon La	aw Violations	1

2003

OF OFFENSES

\sim	I IN	ITV
UU	יוטי	1 I I

Taylor

AGENCY

OFFENSE CATEGORY

OFFENSE

DRUG/NARCOTIC OFFENSES

WEAPON LAW VIOLATIONS

County TOTAL

Drug/Narcotic Violations

Weapon Law Violations

Summers Co SO TOTAL 135 **SEX OFFENSES, FORCIBLE** 2 Forcible Fondling 1 Forcible Rape **SEX OFFENSES, NONFORCIBLE Statutory Rape** 1 **ASSAULT OFFENSES** 59 **Aggravated Assault** 12 Intimidation 4 Simple Assault 43 **ROBBERY** Robbery **BURGLARY/BREAKING & ENTERING** 20 **Burglary/Breaking & Entering** 20 LARCENY/THEFT OFFENSES 20 **All Other Larceny** 15 **Pocket-picking Shoplifting** Theft From Building Theft of Motor Vehicle Parts/Accessories **MOTOR VEHICLE THEFT Motor Vehicle Theft** 6 **ARSON** 2 **COUNTERFEITING/FORGERY** Counterfeiting/Forgery **DESTRUCTION/DAMAGE/VANDALISM OF PROPERTY** 8 Destruction/Damage/Vandalism of Property 8

10

10

2

2003

~	$\overline{}$	П	N	T	V
U	v	u	IN		I

AGENCY

OFFENSE CATEGORY

OFFENSE

Grafton PD	TOTAL	45
ASSAULT OFFE	ENSES	5
Aggravated	d Assault	1
Simple Ass	sault	4
BURGLARY/BR	EAKING & ENTERING	9
Burglary/B	reaking & Entering	9
LARCENY/THEF	FT OFFENSES	20
All Other L	arceny	4
Shoplifting	J	5
Theft From	n Building	4
Theft From	n Motor Vehicle	7
MOTOR VEHICL	LE THEFT	2
Motor Vehi	icle Theft	2
COUNTERFEITI	NG/FORGERY	1
Counterfei	ting/Forgery	1
DESTRUCTION	DAMAGE/VANDALISM OF PROPERTY	2
Destruction	n/Damage/Vandalism of Property	2
DRUG/NARCOT	TC OFFENSES	5
Drug/Narco	otic Violations	5
WEAPON LAW	VIOLATIONS	1
Weapon La	aw Violations	1

2003

AGENCY

OFFENSE CATEGORY

OFFENSE

		# OI	FOFFENSES
Graft	on SP	TOTAL	64
	SEX OFFENSES,	FORCIBLE	3
	Forcible For	ndling	2
	Sexual Assa	ault With An Object	1
	ASSAULT OFFER	NSES	13
	Aggravated	Assault	4
	Intimidation	ı	1
	Simple Assa	ault	8
	BURGLARY/BRE	AKING & ENTERING	9
	Burglary/Br	eaking & Entering	9
	LARCENY/THEF	T OFFENSES	14
	All Other La	rceny	2
	Purse-snato	ching	1
	Theft From	Building	2
	Theft From	Motor Vehicle	4
	Theft of Mot	tor Vehicle Parts/Accessories	5
	COUNTERFEITIN	IG/FORGERY	10
	Counterfeiti	ng/Forgery	10
	DESTRUCTION/D	DAMAGE/VANDALISM OF PROPERTY	15
	Destruction	/Damage/Vandalism of Property	15
Taylo	r Co SO	TOTAL	39
	ASSAULT OFFER	NSES	3
	Simple Assa	ault	3
	KIDNAPING/ABD		1
	Kidnaping/ <i>F</i>		1
		EAKING & ENTERING	6
		eaking & Entering	6
	LARCENY/THEF		23
	All Other La	·	5
	Theft From	· ·	13
	Theft From	Motor Vehicle	5
	MOTOR VEHICLI		1
	Motor Vehic		1
		DAMAGE/VANDALISM OF PROPERTY	•
	Destruction	/Damage/Vandalism of Property	5
ker	County TOTAL		188

2003

\sim	I IN	ITV
UU	יוטי	1 I I

AGENCY

OFFENSE CATEGORY

OFFENSE

011 21102	# OF OFFENSES	
DNR - 1 - Tucker TOTAL	2	
DRUG/NARCOTIC OFFENSES	1	
Drug/Narcotic Violations	1	
WEAPON LAW VIOLATIONS	1	
Weapon Law Violations	1	
FIRE MARSHAL - TUCKER TOTAL	1	
ARSON	1	
Arson	1	
Parsons SP TOTAL	121	
SEX OFFENSES, FORCIBLE	5	
Forcible Fondling	1	
Forcible Sodomy	4	
ASSAULT OFFENSES	31	
Aggravated Assault	2	
Intimidation	3	
Simple Assault	27	
BURGLARY/BREAKING & ENTERING	5	
Burglary/Breaking & Entering	5	
LARCENY/THEFT OFFENSES	26	
All Other Larceny	21	
Theft From Building	5	
MOTOR VEHICLE THEFT	1	
Motor Vehicle Theft	1	
COUNTERFEITING/FORGERY	3	
Counterfeiting/Forgery	3	
DESTRUCTION/DAMAGE/VANDALISM (
Destruction/Damage/Vandalism of Pro	operty 36	
FRAUD OFFENSES	5	
False Pretenses/Swindle/Confidence	Game 4	
Impersonation	1	
DRUG/NARCOTIC OFFENSES	6	
Drug Equipment Violations	1	
Drug/Narcotic Violations	6	
WEAPON LAW VIOLATIONS	1	
Weapon Law Violations	1	

2003

COUNTY	
AGENC'	Υ
	OFFENSE CATEGORY
	OFFENSE

OF OFFENSES **Tucker Co SO TOTAL 70 SEX OFFENSES, FORCIBLE** 2 Forcible Fondling 2 **SEX OFFENSES, NONFORCIBLE Statutory Rape ASSAULT OFFENSES** 31 **Aggravated Assault** 8 Intimidation 1 Simple Assault 22 **BURGLARY/BREAKING & ENTERING** 2 **Burglary/Breaking & Entering** 2 LARCENY/THEFT OFFENSES 15 **All Other Larceny** 13 **Shoplifting** Theft of Motor Vehicle Parts/Accessories **MOTOR VEHICLE THEFT Motor Vehicle Theft** 1 **DESTRUCTION/DAMAGE/VANDALISM OF PROPERTY** 17 **Destruction/Damage/Vandalism of Property** 17 **WEAPON LAW VIOLATIONS** 1 **Weapon Law Violations** 1 **Tyler** 63 **County TOTAL Paden City PD TOTAL** 3 LARCENY/THEFT OFFENSES Theft From Building 1 **MOTOR VEHICLE THEFT** 1 **Motor Vehicle Theft DRUG/NARCOTIC OFFENSES Drug/Narcotic Violations**

2003

^^	INITY
CO	UNIT

AGENCY

OFFENSE CATEGORY

OFFENSE

		10111110		# OF OFFENSES
				# OF OFFEROES
Ту	ler Co SO		TOTAL	60
	ASS/	ULT OFFENSE	S	10
		Aggravated Ass	ault	2
		Intimidation		1
		Simple Assault		7
	BURG	SLARY/BREAKI	ING & ENTERING	14
		Burglary/Breaki	ng & Entering	14
	LARC	ENY/THEFT OI	FFENSES	3
		All Other Larcer	ny	3
	ARSO	ON		2
		Arson		2
	DES1	RUCTION/DAM	IAGE/VANDALISM OF PROP	ERTY 26
		Destruction/Dan	nage/Vandalism of Property	26
	EMBI	EZZLEMENT		1
		Embezzlement		1
	DRU	S/NARCOTIC O	FFENSES	3
		Drug/Narcotic V	iolations	3
	WEA	PON LAW VIOL	ATIONS	1
		Weapon Law Vie	olations	1
JPSHUR	County	TOTAL		721
ВС	CI - BUCKH	ANNON	TOTAL	45
	DRU	S/NARCOTIC O	FFENSES	45
		Drug/Narcotic V	iolations	45

2003

COUNTY

AGENCY

OFFENSE CATEGORY

OFFENSE

Buckhannon PD	TOTAL	202
SEX OFFENSES, FO	RCIBLE	7
Forcible Fondlin	ng	2
Forcible Rape		4
Forcible Sodom	у	1
ASSAULT OFFENSE	S	62
Aggravated Ass	ault	4
Intimidation		3
Simple Assault		56
BURGLARY/BREAK	ING & ENTERING	13
Burglary/Breaki	ng & Entering	13
LARCENY/THEFT O	FFENSES	56
All Other Larcer	ny	10
Shoplifting		11
Theft From Buil	ding	22
Theft From Moto	or Vehicle	13
MOTOR VEHICLE TH	HEFT	4
Motor Vehicle T	heft	4
COUNTERFEITING/F	FORGERY	6
Counterfeiting/F	Forgery	6
DESTRUCTION/DAN	IAGE/VANDALISM OF PROPERTY	30
Destruction/Dar	nage/Vandalism of Property	30
EMBEZZLEMENT		2
Embezzlement		2
FRAUD OFFENSES		9
Credit Card/Aut	omatic Teller Fraud	3
False Pretenses	s/Swindle/Confidence Game	6
Impersonation		1
STOLEN PROPERTY	/ OFFENSES	1
Stolen Property	Offenses	1
DRUG/NARCOTIC O	FFENSES	9
Drug/Narcotic V	iolations	9
WEAPON LAW VIOL	ATIONS	1
Weapon Law Vi	olations	1

2003


	- V
COUNT	l T

AGENCY

OFFENSE CATEGORY

OFFENSE

uckhannon SP	TOTAL	284
HOMICIDE OFFENS	ES	2
Murder and No	nnegligent Manslaughter	2
SEX OFFENSES, FO	DRCIBLE	5
Forcible Fondli	ng	2
Forcible Rape		3
ASSAULT OFFENSI	ES	75
Aggravated Ass	sault	8
Intimidation		21
Simple Assault		48
BURGLARY/BREAK	ING & ENTERING	33
Burglary/Break	ing & Entering	33
LARCENY/THEFT O	FFENSES	65
All Other Larce	ny	24
Shoplifting		1
Theft From Bui	lding	1
Theft From Mot	tor Vehicle	25
Theft of Motor	Vehicle Parts/Accessories	14
MOTOR VEHICLE T	HEFT	10
Motor Vehicle	Γheft	10
ARSON		3
Arson		3
COUNTERFEITING/	FORGERY	11
Counterfeiting/	Forgery	11
DESTRUCTION/DAM	MAGE/VANDALISM OF PROPERTY	55
Destruction/Da	mage/Vandalism of Property	55
FRAUD OFFENSES		2
Credit Card/Au	tomatic Teller Fraud	1
False Pretense	s/Swindle/Confidence Game	1
DRUG/NARCOTIC C	OFFENSES	14
Drug Equipmer	nt Violations	4
Drug/Narcotic \	/iolations	14
WEAPON LAW VIO	LATIONS	3
Weapon Law V	iolations	3



2003

\sim	$\hat{}$		NI	τ	•
U	U	u	IN		r

AGENCY

OFFENSE CATEGORY

OFFENSE

Upshur Co SO	TOTAL	257
HOMICIDE OFFENSES	<u> </u>	1
Murder and Nonn	egligent Manslaughter	1
SEX OFFENSES, FOR	CIBLE	6
Forcible Fondling		5
Forcible Sodomy		1
SEX OFFENSES, NON	FORCIBLE	1
Statutory Rape		1
ASSAULT OFFENSES		76
Aggravated Assau	ult	8
Intimidation		6
Simple Assault		62
KIDNAPING/ABDUCTI		1
Kidnaping/Abduc	tion	1
BURGLARY/BREAKIN	G & ENTERING	24
Burglary/Breaking	g & Entering	24
LARCENY/THEFT OFF		47
All Other Larceny		23
Shoplifting		2
Theft From Buildi	ng	7
Theft From Coin C	Operated Machine or Device	2
Theft From Motor	Vehicle	11
Theft of Motor Ve	hicle Parts/Accessories	2
MOTOR VEHICLE THE	FT	9
Motor Vehicle The	eft	9
ARSON		3
Arson		3
COUNTERFEITING/FO	RGERY	15
Counterfeiting/Fo	rgery	15
DESTRUCTION/DAMA	GE/VANDALISM OF PROPERTY	52
Destruction/Dama	ge/Vandalism of Property	52
EMBEZZLEMENT		1
Embezzlement		1
FRAUD OFFENSES		18
	natic Teller Fraud	2
False Pretenses/S	Swindle/Confidence Game	15
Impersonation		1

A	GENCY			
	OFFENSE CAT	EGORY		
	OF	FENSE		
			# OF OFFEN	ISES
	STOLEN DE			4
		OPERTY OFFENSES Property Offenses		1
		COTIC OFFENSES		1
		Narcotic Violations		1
	_	AW VIOLATIONS		1
		on Law Violations		1
Wayne	County TOTA			1,821
	Ceredo PD	TOTAL	79	
		ISES, FORCIBLE		1
	Forcik	le Fondling		1
	ASSAULT C	FFENSES		15
	Aggra	vated Assault		6
	Simple	e Assault		9
	ROBBERY			1
	Robbe	ery		1
	BURGLARY	/BREAKING & ENTERING		5
	Burgla	ary/Breaking & Entering		5
		HEFT OFFENSES		31
		ner Larceny		4
	Shopl	ifting		3
	Theft	From Building		16
	Theft	From Motor Vehicle		8
	MOTOR VE	HICLE THEFT		4
	Motor	Vehicle Theft		4
		EITING/FORGERY		2
		erfeiting/Forgery		2
		ION/DAMAGE/VANDALISM OF PROPE	RTY	15
		uction/Damage/Vandalism of Property		15
		COTIC OFFENSES		4
		Narcotic Violations		4
		AW VIOLATIONS on Law Violations		1
			2	1
	DNR - 5 - Wayne	TOTAL COTIC OFFENSES	3	3
		Narcotic Violations		3
				J

2003

u	-	, 14	

AGENCY

OFFENSE CATEGORY

OFFENSE

(OF OFFENSES
FIRE MARSHAL - Wayne TOTAL	10
ARSON	9
Arson	9
WEAPON LAW VIOLATIONS	1
Weapon Law Violations	1
Kenova PD TOTAL	271
SEX OFFENSES, FORCIBLE	3
Forcible Fondling	2
Sexual Assault With An Object	1
ASSAULT OFFENSES	60
Aggravated Assault	40
Intimidation	3
Simple Assault	17
ROBBERY	1
Robbery	1
BURGLARY/BREAKING & ENTERING	23
Burglary/Breaking & Entering	23
LARCENY/THEFT OFFENSES	114
All Other Larceny	45
Pocket-picking	1
Shoplifting	3
Theft From Building	32
Theft From Motor Vehicle	27
Theft of Motor Vehicle Parts/Accessories	6
MOTOR VEHICLE THEFT	7
Motor Vehicle Theft	7
DESTRUCTION/DAMAGE/VANDALISM OF PROPERT	ΓY 55
Destruction/Damage/Vandalism of Property	55
FRAUD OFFENSES	2
Credit Card/Automatic Teller Fraud	1
False Pretenses/Swindle/Confidence Game	1
DRUG/NARCOTIC OFFENSES	5
Drug/Narcotic Violations	5
WEAPON LAW VIOLATIONS	1
Weapon Law Violations	1

2003

	- V
COUNT	l T

AGENCY

OFFENSE CATEGORY

OFFENSE

Wayne Co SO	TOTAL	606
SEX OFFEN	SES, FORCIBLE	1
Forcibl	le Fondling	1
ASSAULT O	FFENSES	326
Aggrav	vated Assault	7
Intimid	ation	88
Simple	Assault	231
ROBBERY		1
Robbe	ry	1
BURGLARY	BREAKING & ENTERING	101
Burgla	ry/Breaking & Entering	101
LARCENY/T	HEFT OFFENSES	96
All Oth	er Larceny	47
Theft F	rom Building	3
Theft F	rom Motor Vehicle	44
Theft o	of Motor Vehicle Parts/Accessories	2
MOTOR VEH	IICLE THEFT	52
Motor '	Vehicle Theft	52
DESTRUCTI	ON/DAMAGE/VANDALISM OF PROPERTY	12
Destru	ction/Damage/Vandalism of Property	12
STOLEN PR	OPERTY OFFENSES	1
Stolen	Property Offenses	1
DRUG/NARO	COTIC OFFENSES	15
Drug/N	larcotic Violations	15
WEAPON LA	AW VIOLATIONS	1
Weapo	n Law Violations	1

2003

00	<u> </u>	NI.	ΓV
CU	טי	I	IT

AGENCY

OFFENSE CATEGORY

OFFENSE

Wayne PD	TOTAL	58
ASSAULT O	FFENSES	26
Intimid	lation	5
Simple	e Assault	21
BURGLARY	/BREAKING & ENTERING	4
Burgla	ry/Breaking & Entering	4
LARCENY/T	HEFT OFFENSES	13
All Oth	ner Larceny	2
Shopli	fting	1
Theft F	From Motor Vehicle	8
Theft o	of Motor Vehicle Parts/Accessories	2
MOTOR VEH	HICLE THEFT	4
Motor	Vehicle Theft	4
ARSON		1
Arson		1
DESTRUCTI	ION/DAMAGE/VANDALISM OF PROPER	RTY 9
Destru	ction/Damage/Vandalism of Property	9
FRAUD OFF	ENSES	1
False I	Pretenses/Swindle/Confidence Game	1

2003

	- V
COUNT	l T

AGENCY

OFFENSE CATEGORY

OFFENSE

Wayne SP	TOTAL	877
SEX OFFENSES, FOR	RCIBLE	11
Forcible Fondling	9	4
Sexual Assault W	/ith An Object	7
SEX OFFENSES, NO	NFORCIBLE	3
Statutory Rape		3
ASSAULT OFFENSES	5	195
Aggravated Assa	ult	49
Intimidation		22
Simple Assault		126
ROBBERY		4
Robbery		4
BURGLARY/BREAKIN	NG & ENTERING	150
Burglary/Breakin	g & Entering	150
LARCENY/THEFT OF	FENSES	229
All Other Larceny	<i>'</i>	103
Shoplifting		8
Theft From Build	ing	16
Theft From Motor	r Vehicle	96
Theft of Motor Ve	ehicle Parts/Accessories	7
MOTOR VEHICLE TH	EFT	60
Motor Vehicle Th	eft	60
ARSON		3
Arson		3
COUNTERFEITING/F	ORGERY	23
Counterfeiting/Fo	orgery	23
DESTRUCTION/DAM/	AGE/VANDALISM OF PROPERTY	121
Destruction/Dam	age/Vandalism of Property	121
EMBEZZLEMENT		2
Embezzlement		2
FRAUD OFFENSES		11
False Pretenses/	Swindle/Confidence Game	10
Impersonation		1
STOLEN PROPERTY	OFFENSES	5
Stolen Property 0	Offenses	5
DRUG/NARCOTIC OF	FENSES	55
Drug/Narcotic Vid	olations	55

COUNTY			
AGENCY			
OFFENSE CATEGORY			
OFFENSE			
		# OF OFFENS	SES
WEAPON LAW VIOLA	TIONS		2
Weapon Law Viol	ations		2
Webster County TOTAL			278
DNR - 3 - Webster	TOTAL	7	
DRUG/NARCOTIC OF	FENSES		7
Drug/Narcotic Vio	lations		7
FIRE MARSHAL - WEBSTER	TOTAL	1	
ARSON			1
Arson			4

2003

\sim	ITV
	1 T T
$\overline{}$	

AGENCY

OFFENSE CATEGORY

OFFENSE

Upperglade SP	TOTAL	293
SEX OFFENSES, FORCI	BLE	1
Forcible Rape		1
SEX OFFENSES, NONFO	PRCIBLE	1
Statutory Rape		1
ASSAULT OFFENSES		63
Aggravated Assault		13
Intimidation		12
Simple Assault		39
KIDNAPING/ABDUCTION	l	1
Kidnaping/Abduction	1	1
BURGLARY/BREAKING	& ENTERING	37
Burglary/Breaking &	Entering	37
LARCENY/THEFT OFFE	NSES	69
All Other Larceny		24
Shoplifting		3
Theft From Building		16
Theft From Coin Ope	erated Machine or Device	1
Theft From Motor Ve	hicle	11
Theft of Motor Vehic	le Parts/Accessories	14
MOTOR VEHICLE THEFT	г	9
Motor Vehicle Theft		9
ARSON		1
Arson		1
COUNTERFEITING/FORG	GERY	5
Counterfeiting/Forge	ery	5
DESTRUCTION/DAMAGE	E/VANDALISM OF PROPERTY	54
Destruction/Damage	/Vandalism of Property	54
FRAUD OFFENSES		7
False Pretenses/Swi	ndle/Confidence Game	6
Impersonation		1
STOLEN PROPERTY OF	FENSES	1
Stolen Property Offe	nses	1
DRUG/NARCOTIC OFFE	NSES	40
Drug Equipment Vio	lations	2
Drug/Narcotic Violat	ions	38
WEAPON LAW VIOLATION	ONS	3

2003

|--|

AGENCY

OFFENSE CATEGORY

OFFENSE

	OFFENSE		
		#	FOF OFFENSES
	Weapon Law Violations		3
Wetzel	County TOTAL		503
	DNR - 1 - Wetzel	TOTAL	3
	WEAPON LAW VIOLATIONS Weapon Law Violations		3 3
	FIRE MARSHAL - WETZEL	TOTAL	1
	ARSON Arson	_	1 1
	Hundred SP	TOTAL	101
	SEX OFFENSES, FORCIBLI		1
	Sexual Assault With An	Object	1
	ASSAULT OFFENSES		25
	Aggravated Assault		3
	Intimidation		5
	Simple Assault		17
	BURGLARY/BREAKING & E		13
	Burglary/Breaking & En	•	13
	LARCENY/THEFT OFFENSI	S	18
	All Other Larceny		4
	Shoplifting		1
	Theft From Building		5
	Theft From Motor Vehic		2
	Theft of Motor Vehicle F	arts/Accessories	6
	MOTOR VEHICLE THEFT		3
	Motor Vehicle Theft		3
	COUNTERFEITING/FORGEI	RY	2
	Counterfeiting/Forgery	AND ALION OF BRODE	2
	DESTRUCTION/DAMAGE/V		
	Destruction/Damage/Va FRAUD OFFENSES	ndansin of Property	21
	FRAUD OFFENSES False Pretenses/Swindle	e/Confidence Game	2
	DRUG/NARCOTIC OFFENS		14
	Drug/Narcotic Violation		14
	WEAPON LAW VIOLATION		2
	Weapon Law Violations		2

2003

\sim	$\hat{}$		NI	τ	•
U	U	u	IN		r

AGENCY

OFFENSE CATEGORY

OFFENSE

New Martinsville PD	TOTAL	277
SEX OFFENSES, FOR	CIBLE	2
Forcible Rape		1
Sexual Assault Wi	th An Object	1
ASSAULT OFFENSES		54
Aggravated Assau	ilt	7
Intimidation		9
Simple Assault		39
KIDNAPING/ABDUCTI	ON	1
Kidnaping/Abduct	ion	1
BURGLARY/BREAKIN	G & ENTERING	20
Burglary/Breaking	& Entering	20
LARCENY/THEFT OFF	ENSES	96
All Other Larceny		52
Shoplifting		12
Theft From Coin C	perated Machine or Device	3
Theft From Motor	Vehicle	27
Theft of Motor Vel	nicle Parts/Accessories	2
MOTOR VEHICLE THE	FT	4
Motor Vehicle The	ft	4
ARSON		1
Arson		1
COUNTERFEITING/FO	RGERY	4
Counterfeiting/Fo	gery	4
DESTRUCTION/DAMA	GE/VANDALISM OF PROPERTY	86
Destruction/Dama	ge/Vandalism of Property	86
FRAUD OFFENSES		2
False Pretenses/S	windle/Confidence Game	2
STOLEN PROPERTY (OFFENSES	2
Stolen Property O		2
DRUG/NARCOTIC OFF	FENSES	4
Drug/Narcotic Vio	lations	4

2003

	- V
COUNT	l T

AGENCY

OFFENSE CATEGORY

OFFENSE

OF OFFENSES

Paden City SP	TOTAL	119	
ASSAULT OFFENSES			13
Aggravated Assau	ult		3
Simple Assault			10
BURGLARY/BREAKIN	IG & ENTERING		5
Burglary/Breaking	g & Entering		5
LARCENY/THEFT OFF	ENSES		23
All Other Larceny			6
Purse-snatching			2
Theft From Buildin	ng		1
Theft From Motor	Vehicle		14
MOTOR VEHICLE THE	FT		1
Motor Vehicle The	eft		1
COUNTERFEITING/FO	RGERY		5
Counterfeiting/Fo	rgery		5
DESTRUCTION/DAMA	GE/VANDALISM OF PROPERTY		20
Destruction/Dama	age/Vandalism of Property		20
FRAUD OFFENSES			7
False Pretenses/S	Swindle/Confidence Game		7
DRUG/NARCOTIC OF	FENSES		42
Drug/Narcotic Vio	lations		42
WEAPON LAW VIOLA	TIONS		3
Weapon Law Viola	ations		3
Vetzel Co SO	TOTAL	20	
ASSAULT OFFENSES			6
Intimidation			1
Simple Assault			5
BURGLARY/BREAKIN	IG & ENTERING		7
Burglary/Breaking	g & Entering		7
LARCENY/THEFT OFF	FENSES		2
All Other Larceny			1
Theft From Coin C	Operated Machine or Device		1
MOTOR VEHICLE THE	FT		1
Motor Vehicle The	eft		1
DESTRUCTION/DAMA	GE/VANDALISM OF PROPERTY		4
DESTRUCTION/DAMA			

2003

CO	IIIN	ITV
\mathbf{U}	UIT	

AGENCY

OFFENSE CATEGORY

OFFENSE

County T	OTAL	206
DNR - 6 - Wirt	TOTAL	2
DRUG/N	IARCOTIC OFFENSES	2
Dı	ug/Narcotic Violations	2
Elizabeth SP	TOTAL	141
SEX OF	FENSES, FORCIBLE	4
Fo	orcible Fondling	3
Se	exual Assault With An Object	1
ASSAUL	T OFFENSES	31
Αç	ggravated Assault	(
In	timidation	
Si	mple Assault	20
BURGL	ARY/BREAKING & ENTERING	16
Ві	urglary/Breaking & Entering	10
LARCEN	NY/THEFT OFFENSES	32
Al	l Other Larceny	19
Th	neft From Building	•
Th	neft From Motor Vehicle	1
Th	neft of Motor Vehicle Parts/Accessories	s ,
MOTOR	VEHICLE THEFT	7
Me	otor Vehicle Theft	7
COUNTI	ERFEITING/FORGERY	1
Co	ounterfeiting/Forgery	•
DESTRU	JCTION/DAMAGE/VANDALISM OF	PROPERTY 35
De	estruction/Damage/Vandalism of Prope	erty 3
	OFFENSES	2
	alse Pretenses/Swindle/Confidence Ga	•
	I PROPERTY OFFENSES	2
	olen Property Offenses	
	IARCOTIC OFFENSES	
	rug/Narcotic Violations	9
	N LAW VIOLATIONS	
	eapon Law Violations	2
FIRE MARSHAL	- Wirt TOTAL	2
ARSON		2

2003

	- V
COUNT	l T

AGENCY

OFFENSE CATEGORY

OFFENSE

# OF OFFENSES Wirt Co SO TOTAL 71 HOMICIDE OFFENSES		OFFENSE			
HOMICIDE OFFENSES			•	# OF OFFENSES	
HOMICIDE OFFENSES		Wirt Co SO	TOTAL	74	
Negligent Manslaughter			TOTAL		
SEX OFFENSES, FORCIBLE 2 Forcible Fondiling 1 1 1 1 1 1 1 1 1				•	
Forcible Fondling				_	
ASSAULT OFFENSES Simple Assault Simple Assault BURGLARY/BREAKING & ENTERING Burglary/Breaking & Entering 25 LARCENYTHEFT OFFENSES All Other Larceny 27 Theft From Building 28 Theft From Motor Vehicle 10 MOTOR VEHICLE THEFT Motor Vehicle Theft ARSON 29 Arson 20 COUNTERFEITING/FORGERY Counterfeiting/Forgery 11 DESTRUCTION/DAMAGE/VANDALISM OF PROPERTY Destruction/Damage/Vandalism of Property WEAPON LAW VIOLATIONS Weapon Law Violations 20 Wood County TOTAL 21 DNR - 6 - Wood TOTAL 22 DRUG/NARCOTIC OFFENSES Drug/Narcotic Violations WEAPON LAW VIOLATIONS Weapon Law Violations 11 FIRE MARSHAL - WOOD TOTAL 3 ARSON 3		•		_	
Simple Assault		Forcible Rape		1	
Simple Assault		ASSAULT OFFENSES		11	
Burglary/Breaking & Entering 25		Simple Assault			
LARCENY/THEFT OFFENSES		BURGLARY/BREAKING & EN	TERING	25	
All Other Larceny Theft From Building Theft From Motor Vehicle MOTOR VEHICLE THEFT Motor Vehicle Theft ARSON Arson COUNTERFEITING/FORGERY Counterfeiting/Forgery DESTRUCTION/DAMAGE/VANDALISM OF PROPERTY Destruction/Damage/Vandalism of Property TOUSTRUCTION OF PROPERTY WEAPON LAW VIOLATIONS Weapon Law Violations DNR - 6 - Wood TOTAL DRUG/NARCOTIC OFFENSES Drug/Narcotic Violations 1 WEAPON LAW VIOLATIONS Weapon Law VIOLATIONS Weapon Law Violations 1 WEAPON LAW VIOLATIONS WEAPON LAW VIOLATIONS WEAPON LAW VIOLATIONS Weapon Law Violations 1 FIRE MARSHAL - WOOD TOTAL 3 ARSON 3		Burglary/Breaking & Ente	ring	25	
Theft From Building		LARCENY/THEFT OFFENSES	3	14	
Theft From Motor Vehicle		All Other Larceny		2	
MOTOR VEHICLE THEFT Motor Vehicle Theft ARSON ARSON Arson COUNTERFEITING/FORGERY Counterfeiting/Forgery DESTRUCTION/DAMAGE/VANDALISM OF PROPERTY Destruction/Damage/Vandalism of Property WEAPON LAW VIOLATIONS Weapon Law Violations DNR - 6 - Wood TOTAL DRUG/NARCOTIC OFFENSES Drug/Narcotic Violations 1 WEAPON LAW VIOLATIONS WEAPON LAW VIOLATIONS WEAPON LAW VIOLATIONS TOTAL DRUG/NARCOTIC OFFENSES TOUG/NARCOTIC OFFENSES TOUGHNARCOTIC OF		Theft From Building		2	
Motor Vehicle Theft ARSON Arson COUNTERFEITING/FORGERY Counterfeiting/Forgery DESTRUCTION/DAMAGE/VANDALISM OF PROPERTY Destruction/Damage/Vandalism of Property WEAPON LAW VIOLATIONS Weapon Law Violations DNR - 6 - Wood TOTAL DRUG/NARCOTIC OFFENSES Drug/Narcotic Violations WEAPON LAW VIOLATIONS DRUG/NARCOTIC OFFENSES Drug/Narcotic Violations 1 WEAPON LAW VIOLATIONS WEAPON LAW VIOLATIONS WEAPON LAW VIOLATIONS TOTAL FIRE MARSHAL - WOOD TOTAL ARSON 3		Theft From Motor Vehicle		10	
ARSON 2 Arson 2 COUNTERFEITING/FORGERY 1 Counterfeiting/Forgery 1 DESTRUCTION/DAMAGE/VANDALISM OF PROPERTY 7 Destruction/Damage/Vandalism of Property 7 WEAPON LAW VIOLATIONS 2 Weapon Law Violations 2 Wood County TOTAL 4,517 DNR - 6 - Wood TOTAL 2 DRUG/NARCOTIC OFFENSES 1 Drug/Narcotic Violations 1 WEAPON LAW VIOLATIONS 1 WEAPON LAW VIOLATIONS 1 WEAPON LAW VIOLATIONS 1 Weapon Law Violations 1 FIRE MARSHAL - WOOD TOTAL 3 ARSON 3		MOTOR VEHICLE THEFT		6	
Arson 2 COUNTERFEITING/FORGERY 1 Counterfeiting/Forgery 1 DESTRUCTION/DAMAGE/VANDALISM OF PROPERTY 7 Destruction/Damage/Vandalism of Property 7 WEAPON LAW VIOLATIONS 2 Weapon Law Violations 2 Wood County TOTAL 4,517 DNR - 6 - Wood TOTAL 2 DRUG/NARCOTIC OFFENSES 1 Drug/Narcotic Violations 1 WEAPON LAW VIOLATIONS 1 WEAPON LAW VIOLATIONS 1 WEAPON LAW VIOLATIONS 1 Weapon Law Violations 1 FIRE MARSHAL - WOOD TOTAL 3 ARSON 3		Motor Vehicle Theft		6	
COUNTERFEITING/FORGERY		ARSON		2	
Counterfeiting/Forgery		Arson		2	
DESTRUCTION/DAMAGE/VANDALISM OF PROPERTY 7 Destruction/Damage/Vandalism of Property 7 7 WEAPON LAW VIOLATIONS 2 Weapon Law Violations 2 2		COUNTERFEITING/FORGER)	(1	
Destruction/Damage/Vandalism of Property WEAPON LAW VIOLATIONS Weapon Law Violations 2 Wood County TOTAL 4,517 DNR - 6 - Wood TOTAL 2 DRUG/NARCOTIC OFFENSES 1 Drug/Narcotic Violations 1 WEAPON LAW VIOLATIONS 1 Weapon Law Violations 1 FIRE MARSHAL - WOOD TOTAL 3 ARSON 3		Counterfeiting/Forgery		1	
WEAPON LAW VIOLATIONS 2 Weapon Law Violations 2 Wood County TOTAL 4,517 DNR - 6 - Wood TOTAL 2 DRUG/NARCOTIC OFFENSES 1 Drug/Narcotic Violations 1 WEAPON LAW VIOLATIONS 1 Weapon Law Violations 1 FIRE MARSHAL - WOOD TOTAL 3 ARSON 3				ERTY 7	
Weapon Law Violations 2		•	lalism of Property	7	
Wood County TOTAL 4,517 DNR - 6 - Wood TOTAL 2 DRUG/NARCOTIC OFFENSES 1 Drug/Narcotic Violations 1 WEAPON LAW VIOLATIONS 1 Weapon Law Violations 1 FIRE MARSHAL - WOOD TOTAL 3 ARSON 3				2	
DNR - 6 - Wood TOTAL 2 DRUG/NARCOTIC OFFENSES 1 Drug/Narcotic Violations 1 WEAPON LAW VIOLATIONS 1 Weapon Law Violations 1 FIRE MARSHAL - WOOD TOTAL 3 ARSON 3		Weapon Law Violations		2	1
DRUG/NARCOTIC OFFENSES Drug/Narcotic Violations 1 WEAPON LAW VIOLATIONS Weapon Law Violations 1 FIRE MARSHAL - WOOD TOTAL ARSON 3	Wood	County TOTAL		4,517	
Drug/Narcotic Violations 1 WEAPON LAW VIOLATIONS 1 Weapon Law Violations 1 FIRE MARSHAL - WOOD TOTAL 3 ARSON 3		DNR - 6 - Wood	TOTAL	2	
WEAPON LAW VIOLATIONS 1 Weapon Law Violations 1 FIRE MARSHAL - WOOD TOTAL ARSON 3		DRUG/NARCOTIC OFFENSES	3	1	
Weapon Law Violations 1 FIRE MARSHAL - WOOD TOTAL 3 ARSON 3		Drug/Narcotic Violations		1	
FIRE MARSHAL - WOOD TOTAL 3 ARSON 3				1	
ARSON 3		Weapon Law Violations		1	
		FIRE MARSHAL - WOOD	TOTAL	3	
Arson 3		ARSON		3	
		Arson		3	

2003

	- V
COUNT	l T

AGENCY

OFFENSE CATEGORY

OFFENSE

rkersburg PD	TOTAL	2,444
HOMICIDE OFFENSES	S	1
Murder and Nonn	egligent Manslaughter	1
SEX OFFENSES, FOR	CIBLE	40
Forcible Fondling	I	11
Forcible Rape		20
Forcible Sodomy		5
Sexual Assault W	ith An Object	4
SEX OFFENSES, NON	IFORCIBLE	14
Statutory Rape		14
ASSAULT OFFENSES	•	477
Aggravated Assa	ult	30
Intimidation		58
Simple Assault		393
KIDNAPING/ABDUCT	ION	4
Kidnaping/Abduc	tion	4
ROBBERY		15
Robbery		15
BURGLARY/BREAKIN	IG & ENTERING	231
Burglary/Breaking	g & Entering	231
LARCENY/THEFT OF	FENSES	864
All Other Larceny	,	244
Pocket-picking		Ę
Purse-snatching		7
Shoplifting		137
Theft From Buildi	ng	145
Theft From Coin	Operated Machine or Device	3
Theft From Motor	Vehicle	305
Theft of Motor Ve	hicle Parts/Accessories	18
MOTOR VEHICLE THI	=FT	72
Motor Vehicle The		72
ARSON		16
Arson		16
COUNTERFEITING/FO	DRGERY	77
Counterfeiting/Fo		77
•	GE/VANDALISM OF PROPERTY	441

2003

COUNTY

AGENCY

OFFENSE CATEGORY

OFFENSE

	# OF OFFENSES	
Destruction/Damage/Vandalism of Property	441	
EMBEZZLEMENT	10	
Embezzlement	10	
EXTORTION/BLACKMAIL	1	
Extortion/Blackmail	1	
FRAUD OFFENSES	88	
Credit Card/Automatic Teller Fraud	16	
False Pretenses/Swindle/Confidence Game	71	
Impersonation	1	
STOLEN PROPERTY OFFENSES	4	
Stolen Property Offenses	4	
DRUG/NARCOTIC OFFENSES	72	
Drug/Narcotic Violations	72	
WEAPON LAW VIOLATIONS	13	
Weapon Law Violations	13	

2003

$\overline{}$	$\overline{}$	П	N	_	<u></u>
U	U	u	IN		T

AGENCY

OFFENSE CATEGORY

OFFENSE

Parkersburg SP	TOTAL	285	
ASSAULT OFFENSES			27
Aggravated Assault			4
Intimidation			8
Simple Assault			15
BURGLARY/BREAKING &	ENTERING		37
Burglary/Breaking & E	Entering		37
LARCENY/THEFT OFFENS	SES		110
All Other Larceny			105
Theft From Motor Veh	icle		4
Theft of Motor Vehicle	Parts/Accessories		1
MOTOR VEHICLE THEFT			21
Motor Vehicle Theft			21
ARSON			2
Arson			2
COUNTERFEITING/FORG	ERY		7
Counterfeiting/Forger	у		7
DESTRUCTION/DAMAGE/	VANDALISM OF PROPERTY		55
Destruction/Damage/\	andalism of Property		55
EMBEZZLEMENT			1
Embezzlement			1
FRAUD OFFENSES			10
Credit Card/Automatic	: Teller Fraud		1
False Pretenses/Swind	dle/Confidence Game		7
Impersonation			2
DRUG/NARCOTIC OFFEN	SES		15
Drug/Narcotic Violatio	ns		15
PARKERSBURG VIO CRIME NA	RC TFOTAL	2	
DRUG/NARCOTIC OFFEN	SES		2
Drug/Narcotic Violatio	ons		2

2003

	- V
COUNT	l T

AGENCY

OFFENSE CATEGORY

OFFENSE

Vienna PD	TOTAL	461
SEX OFF	FENSES, FORCIBLE	4
Fo	rcible Fondling	1
Fo	rcible Rape	2
Se	xual Assault With An Object	1
SEX OFF	FENSES, NONFORCIBLE	2
Sta	atutory Rape	2
ASSAUL	T OFFENSES	80
Ag	gravated Assault	5
Int	imidation	27
Sir	nple Assault	48
ROBBER	RY	1
Ro	bbery	1
BURGLA	ARY/BREAKING & ENTERING	12
Bu	rglary/Breaking & Entering	12
_	Y/THEFT OFFENSES	204
All	Other Larceny	73
Pu	rse-snatching	4
Sh	oplifting	91
The	eft From Building	2
Th	eft From Coin Operated Machine or Device	2
Th	eft From Motor Vehicle	34
Th	eft of Motor Vehicle Parts/Accessories	1
MOTOR	VEHICLE THEFT	5
Mo	otor Vehicle Theft	5
ARSON		2
Ars	son	2
COUNTE	RFEITING/FORGERY	16
Co	ounterfeiting/Forgery	16
DESTRU	CTION/DAMAGE/VANDALISM OF PROPERTY	89
De	struction/Damage/Vandalism of Property	89
EMBEZZ	LEMENT	6
Em	nbezzlement	6
	OFFENSES	17
Cro	edit Card/Automatic Teller Fraud	9
Fal	lea Protoneas/Swindla/Confidence Game	-

COUNTY	
AG	ENCY
	OFFENSE CATEGORY
	OFFENSE

	# OF OFFENSES	
Impersonation	2	
Wire Fraud	1	
STOLEN PROPERTY OFFENSES	1	
Stolen Property Offenses	1	
DRUG/NARCOTIC OFFENSES	17	
Drug/Narcotic Violations	17	
WEAPON LAW VIOLATIONS	2	
Weapon I aw Violations	2	

2003

\sim	\sim		
		INI	·
v		, ,	

AGENCY

OFFENSE CATEGORY

OFFENSE

/illiamstown PD	TOTAL	113
SEX OFFENSES, FOR	CIBLE	2
Forcible Fondling		1
Forcible Rape		1
ASSAULT OFFENSES		25
Aggravated Assau	lt	3
Intimidation		5
Simple Assault		17
ROBBERY		1
Robbery		1
BURGLARY/BREAKING	G & ENTERING	6
Burglary/Breaking	& Entering	6
LARCENY/THEFT OFF	ENSES	38
All Other Larceny		16
Pocket-picking		2
Theft From Buildin	g	6
Theft From Motor	V ehicle	14
MOTOR VEHICLE THE	FT	1
Motor Vehicle The	ft	1
COUNTERFEITING/FO	RGERY	3
Counterfeiting/For	gery	3
DESTRUCTION/DAMA	GE/VANDALISM OF PROPERTY	24
Destruction/Damag	ge/Vandalism of Property	24
FRAUD OFFENSES		10
Credit Card/Autom	atic Teller Fraud	1
False Pretenses/St	windle/Confidence Game	9
DRUG/NARCOTIC OFF	ENSES	3
Drug Equipment V	iolations	1
Drug/Narcotic Viol	ations	2

2003

\sim	$\hat{}$		NI	τ	•
U	U	u	IN		r

AGENCY

OFFENSE CATEGORY

OFFENSE

lood Co SO		TOTAL	1,514
SEX O	FFENSES, FORCIBLE		26
	Forcible Fondling		13
	Forcible Rape		6
	Sexual Assault With An C	bject	7
SEX O	FFENSES, NONFORCI	BLE	3
	Statutory Rape		3
ASSA	JLT OFFENSES		406
	Aggravated Assault		235
	Intimidation		72
	Simple Assault		101
KIDNA	PING/ABDUCTION		4
	Kidnaping/Abduction		4
ROBB	ERY		2
	Robbery		2
BURG	LARY/BREAKING & EN	ITERING	132
	Burglary/Breaking & Ente	ring	132
LARCI	ENY/THEFT OFFENSES	3	348
	All Other Larceny		206
	Shoplifting		3
	Theft From Building		30
	Theft From Coin Operated	d Machine or Device	2
	Theft From Motor Vehicle		97
	Theft of Motor Vehicle Pa	rts/Accessories	12
МОТО	R VEHICLE THEFT		36
	Motor Vehicle Theft		36
ARSO	N		13
	Arson		13
COUN	TERFEITING/FORGER	Υ	37
	Counterfeiting/Forgery		37
DEST	RUCTION/DAMAGE/VA	NDALISM OF PROPERTY	387
	Destruction/Damage/Van	dalism of Property	387
	ZZLEMENT		1
	Embezzlement		1
	OFFENSES		33
	Credit Card/Automatic Te	ller Fraud	7
	False Pretenses/Swindle/	Confidence Game	25

COUNTY	
AGENCY	
OFF	ENSE CATEGORY
	OFFENSE

		# OF OFFENSES
	Wire Fraud	1
	STOLEN PROPERTY OFFENSES	3
	Stolen Property Offenses	3
	DRUG/NARCOTIC OFFENSES	68
	Drug Equipment Violations	2
	Drug/Narcotic Violations	67
	PORNOGRAPHY/OBSCENE MATERIA	L 2
	Pornography/Obscene Material	2
	WEAPON LAW VIOLATIONS	8
	Weapon Law Violations	8
Wyoming	County TOTAL	511
FIR	E MARSHAL - Wyoming TOTAL	_ 12
	ARSON	12
	Arson	12

2003

	- V
COUNT	l T

AGENCY

OFFENSE CATEGORY

OFFENSE

esse SP	TOTAL	86
SEX OFFENSES	S, FORCIBLE	3
Forcible Fo	ondling	1
Forcible Ra	ape	2
ASSAULT OFFE	ENSES	9
Aggravated	d Assault	5
Intimidatio	n	1
Simple Ass	sault	3
ROBBERY		1
Robbery		1
BURGLARY/BR	EAKING & ENTERING	11
Burglary/B	reaking & Entering	11
LARCENY/THEF	T OFFENSES	33
All Other L	arceny	11
Theft From	n Building	8
Theft From	Coin Operated Machine or Device	1
Theft From	Motor Vehicle	7
Theft of Mo	otor Vehicle Parts/Accessories	6
MOTOR VEHICL	E THEFT	2
Motor Vehi	icle Theft	2
ARSON		2
Arson		2
COUNTERFEITI	NG/FORGERY	2
Counterfei	ting/Forgery	2
	DAMAGE/VANDALISM OF PROPERTY	9
Destruction	n/Damage/Vandalism of Property	9
FRAUD OFFENS		6
Credit Card	d/Automatic Teller Fraud	2
False Prete	enses/Swindle/Confidence Game	4
	ERTY OFFENSES	4
	perty Offenses	4
DRUG/NARCOT		4
Drug/Narce	otic Violations	

2003

		м	_	~
	u	N		T.

AGENCY

OFFENSE CATEGORY

OFFENSE

Mullens PD	TOTAL	27
SEX OFFENSES,	FORCIBLE	1
Forcible For	ndling	1
ASSAULT OFFER	NSES	2
Simple Assa	ault	2
BURGLARY/BRE	AKING & ENTERING	5
Burglary/Br	eaking & Entering	5
LARCENY/THEF	T OFFENSES	7
All Other La	rceny	3
Shoplifting		1
Theft From	Motor Vehicle	3
MOTOR VEHICLI	E THEFT	1
Motor Vehic	le Theft	1
DESTRUCTION/E	DAMAGE/VANDALISM OF PROPERT	ΓΥ 10
Destruction	/Damage/Vandalism of Property	10
FRAUD OFFENS	ES	1
False Preter	nses/Swindle/Confidence Game	1

2003

\sim	I IN	ITV
UU	יוטי	1 I I

AGENCY

OFFENSE CATEGORY

OFFENSE

Oceana PD	TOTAL	182
SEX OFFENSES	, FORCIBLE	1
Forcible Fo	ndling	1
SEX OFFENSES	, NONFORCIBLE	1
Statutory R	ape	1
ASSAULT OFFE	NSES	70
Aggravated	Assault	12
Intimidation	1	2
Simple Ass	ault	56
BURGLARY/BRE	EAKING & ENTERING	24
Burglary/Br	eaking & Entering	24
LARCENY/THEF	T OFFENSES	33
Shoplifting		22
Theft From	Coin Operated Machine or Device	3
Theft From	Motor Vehicle	8
MOTOR VEHICL	E THEFT	2
Motor Vehic	cle Theft	2
ARSON		1
Arson		1
COUNTERFEITIN	NG/FORGERY	13
Counterfeit	ing/Forgery	13
DESTRUCTION/I	DAMAGE/VANDALISM OF PROPERTY	9
Destruction	/Damage/Vandalism of Property	9
FRAUD OFFENS	ES	1
False Prete	nses/Swindle/Confidence Game	1
STOLEN PROPE	RTY OFFENSES	1
Stolen Prop	perty Offenses	1
DRUG/NARCOTI	C OFFENSES	26
Drug/Narco	tic Violations	26

2003

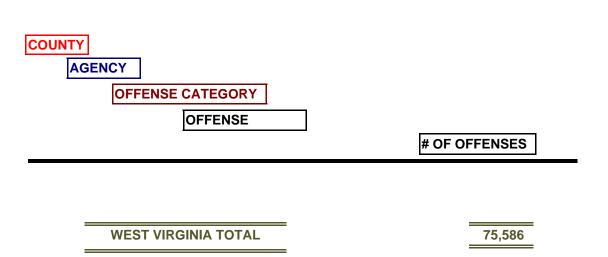
	- V
COUNT	l T

AGENCY

OFFENSE CATEGORY

OFFENSE

OF OFFENSES Pineville PD **TOTAL** 41 **ASSAULT OFFENSES** 17 **Aggravated Assault** Intimidation Simple Assault 12 **BURGLARY/BREAKING & ENTERING Burglary/Breaking & Entering** LARCENY/THEFT OFFENSES Theft From Building Theft of Motor Vehicle Parts/Accessories **MOTOR VEHICLE THEFT Motor Vehicle Theft COUNTERFEITING/FORGERY** Counterfeiting/Forgery **DESTRUCTION/DAMAGE/VANDALISM OF PROPERTY** Destruction/Damage/Vandalism of Property **FRAUD OFFENSES** False Pretenses/Swindle/Confidence Game **DRUG/NARCOTIC OFFENSES Drug/Narcotic Violations** Wyoming Co SO **TOTAL** 169 **ASSAULT OFFENSES 52 Aggravated Assault** 10 Simple Assault 42 **BURGLARY/BREAKING & ENTERING** 89 **Burglary/Breaking & Entering** 89 LARCENY/THEFT OFFENSES 17 **All Other Larceny** 8 Purse-snatching **Theft From Motor Vehicle** Theft of Motor Vehicle Parts/Accessories **MOTOR VEHICLE THEFT Motor Vehicle Theft** 5 **DESTRUCTION/DAMAGE/VANDALISM OF PROPERTY** 6 Destruction/Damage/Vandalism of Property



ARRESTS (Group "A" and "B") by AGENCY

		# of ARRESTS	Adult Arrests	Juvenile Arrests
Barbour Cou	nty			
Barbour Co SO				
Aggravated Assault		2	2	0
Simple Assault		1	1	0
Bad Checks		19	19	0
Runaway		2	0	2
Barbour Co SO	TOTAL	24	22	2
DNR - 1 - Barbour				
Weapon Law Violations	3	1	0	1
All Other Offenses		18	18	0
DNR - 1 - Barbour	TOTAL	19	18	1
Philippi PD				
Aggravated Assault		2	2	0
Simple Assault		26	21	5
Intimidation		3	3	0
Burglary/Breaking & Entering		9	8	1
Counterfeiting/Forgery		3	3	0
Destruction/Damage/Vandalism of Property		7	7	0
False Pretenses/Swindle/Confidence Game		1	1	0
Shoplifting		10	10	0
Theft From Building		5	4	1
Theft From Motor Vehicle		18	10	8
Motor Vehicle Theft		2	2	0
Drug/Narcotic Violations		4	4	0
Weapon Law Violations		1	1	0
Disorderly Conduct		15	14	1
Driving Under The Influence		5	5	0
Drunkenness		6	6	0
Liquor Law Violations		7	4	3
Trespass of Real Property		2	2	0
All Other Offenses		31	28	3
Others		2	1	1
Philippi PD	TOTAL	159	136	23

		# of ARRESTS	Adult Arrests	Juvenile Arrests
Philippi SP		<u>-</u>		
Forcible Fondling		1	1	0
Statutory Rape		2	2	0
Aggravated Assault		5	5	0
Simple Assault		15	15	0
Intimidation		2	2	0
Burglary/Breaking & Enterin	g	6	6	0
Counterfeiting/Forgery		4	4	0
Destruction/Damage/Vanda	lism of Property	10	9	1
Theft From Building		3	3	0
Drug/Narcotic Violations		3	3	0
Weapon Law Violations		2	2	0
Bad Checks		1	1	0
Driving Under The Influence	;	14	14	0
Family Offenses (Nonviolen	t)	1	1	0
Liquor Law Violations		4	4	0
Trespass of Real Property		1	1	0
All Other Offenses		13	12	1
Others		2	2	0
Philippi SP	TOTAL	89	87	2
Barbour County	TOTAL	291	263	28
Berkeley County	/			
Berkeley Co SO				
Forcible Fondling		2	1	1
Aggravated Assault		6	5	1
Simple Assault		3	2	1
Intimidation		1	1	0
Burglary/Breaking & Enterin	g	3	3	0
Destruction/Damage/Vanda	lism of Property	2	1	1
Drug/Narcotic Violations		1	1	0
Weapon Law Violations		1	1	0
Driving Under The Influence	•	75	75	0
Drunkenness		2	2	0
All Other Offenses		15	15	0
Others		9	7	2
Berkeley Co SO	TOTAL	120	114	6
DNR - 2 - Berkelev				
Drug/Narcotic Violations		2	2	0
Weapon Law Violations		1	1	0
Trespass of Real Property		1	1	0
All Other Offenses		126	119	4
DNR - 2 - Berkeley	TOTAL	130	123	4

	# of ARRESTS	Adult Arrests	Juvenile Arrests
Martinsburg PD	_		
Forcible Sodomy	4	2	2
Sexual Assault With An Object	1	1	0
Forcible Fondling	2	2	0
Statutory Rape	1	1	0
Aggravated Assault	34	26	8
Simple Assault	173	148	25
Intimidation	17	14	3
Kidnaping/Abduction	4	4	0
Robbery	11	9	2
Arson	1	1	0
Burglary/Breaking & Entering	20	17	3
Counterfeiting/Forgery	26	26	0
Destruction/Damage/Vandalism of Property	42	35	7
False Pretenses/Swindle/Confidence Game	9	9	0
Credit Card/Automatic Teller Fraud	3	3	0
Shoplifting	314	192	122
Theft From Motor Vehicle	2	2	0
Motor Vehicle Theft	8	6	2
Stolen Property Offenses	25	20	5
Drug/Narcotic Violations	97	78	19
Drug Equipment Violations	1	0	1
Weapon Law Violations	12	10	2
Bad Checks	10	10	0
Curfew/Loitering/Vagrancy Violations	92	21	71
Disorderly Conduct	130	124	6
Driving Under The Influence	64	63	1
Drunkenness	311	308	3
Family Offenses (Nonviolent)	2	2	0
Liquor Law Violations	159	153	6
Runaway	7	0	7
Trespass of Real Property	87	70	17
All Other Offenses	590	554	36
Others	67	51	16
Martinsburg PD TOTAL	2,326	1,962	364

	# of ARRESTS	Adult Arrests	Juvenile Arrests
Martinsburg SP	_	_	
Murder and Nonnegligent Manslaughter	1	1	0
Forcible Rape	2	2	0
Forcible Sodomy	1	1	0
Forcible Fondling	4	4	0
Aggravated Assault	38	33	5
Simple Assault	82	76	6
Intimidation	21	21	0
Kidnaping/Abduction	1	1	0
Robbery	8	4	4
Arson	1	1	0
Burglary/Breaking & Entering	28	18	10
Counterfeiting/Forgery	23	22	1
Destruction/Damage/Vandalism of Property	10	10	0
False Pretenses/Swindle/Confidence Game	3	3	0
Shoplifting	11	8	3
Theft From Building	6	5	1
Theft From Motor Vehicle	5	2	3
Theft of Motor Vehicle Parts/Accessories	3	2	1
Motor Vehicle Theft	6	6	0
Stolen Property Offenses	13	13	0
Drug/Narcotic Violations	98	90	8
Drug Equipment Violations	14	13	1
Weapon Law Violations	6	6	0
Bad Checks	1	1	0
Disorderly Conduct	1	1	0
Driving Under The Influence	235	233	2
Drunkenness	32	32	0
Family Offenses (Nonviolent)	1	1	0
Liquor Law Violations	36	30	6
Trespass of Real Property	5	5	0
All Other Offenses	69	66	3
Others	5	5	0
Martinsburg SP TOTAL	770	716	54
tf Eastern Panhandle Dru			
Drug/Narcotic Violations	7	7	0
tf Eastern Panhandle Drug & VTOTAL	7	7	0
BERKELEY County TOTAL	3,353	2,922	428
Boone County			

		# of ARRESTS	Adult Arrests	Juvenile Arrests
Boone Co SO				
Simple Assault		6	6	0
Driving Under The Influen	nce	2	2	0
Boone Co SO	TOTAL	8	8	0
Danville PD				
Drug/Narcotic Violations		2	2	0
Driving Under The Influe	nce	3	3	0
Drunkenness		1	1	0
Danville PD	TOTAL	6	6	0
Danville SP				
Statutory Rape		1	1	0
Aggravated Assault		7	6	1
Simple Assault		35	35	0
Intimidation		2	2	0
Kidnaping/Abduction		1	1	0
Burglary/Breaking & Ente	ering	2	2	0
Counterfeiting/Forgery		2	1	1
Destruction/Damage/Vandalism of Property		1	1	0
False Pretenses/Swindle	/Confidence Game	2	2	0
Shoplifting		2	1	1
Motor Vehicle Theft		2	2	0
Stolen Property Offenses	5	2	2	0
Drug/Narcotic Violations		41	39	2
Weapon Law Violations		5	5	0
Driving Under The Influe	nce	27	27	0
Drunkenness		2	2	0
Family Offenses (Nonvio	lent)	1	1	0
Liquor Law Violations	·	14	14	0
Trespass of Real Proper	ty	1	1	0
All Other Offenses		44	44	0
Others		8	8	0
Danville SP	TOTAL	202	197	5
DNR - 4 - Boone				
Drug/Narcotic Violations		2	2	0
All Other Offenses		52	45	7
DNR - 4 - Boone	TOTAL	54	47	7

		# of ARRESTS	Adult Arrests	Juvenile Arrests
Madison PD		-	_	
Aggravated Assault		1	1	0
Simple Assault		8	8	0
Intimidation		1	1	0
Arson		1	1	0
Burglary/Breaking & Enter	ring	1	1	0
False Pretenses/Swindle/		1	1	0
Madison PD	TOTAL	13	13	0
Whitesville SP				
Aggravated Assault		3	3	0
Simple Assault		6	6	0
Intimidation		2	2	0
Arson		1	1	0
Burglary/Breaking & Ente	ring	2	0	2
Theft of Motor Vehicle Parts/Accessories		1	1	0
Stolen Property Offenses		1	1	0
Drug/Narcotic Violations		19	16	3
Drug Equipment Violation	S	1	1	0
Weapon Law Violations		2	2	0
Driving Under The Influen	ce	7	7	0
Drunkenness		2	2	0
Liquor Law Violations		2	1	1
All Other Offenses		5	5	0
Others		1	1	0
Whitesville SP	TOTAL	55	49	6
Boone County	TOTAL	338	320	18

		# of ARRESTS	Adult Arrests	Juvenile Arrests
Braxton Co S	n			
Forcible Rape	<u> </u>	1	1	0
Statutory Rape		1	1	0
Aggravated Assa	ault	7	7	0
Simple Assault		16	16	0
Intimidation		6	6	0
Arson		1	1	0
Burglary/Breakin	a & Enterina	4	4	0
	age/Vandalism of Property	3	3	0
Shoplifting		1	1	0
Motor Vehicle Th	neft	1	1	0
Drug/Narcotic Vi		3	2	1
Weapon Law Vic		2	2	0
Driving Under Th		35	35	0
Drunkenness		1	1	0
All Other Offense	es	7	7	0
Others		5	4	1
Braxton Co SO	TOTAL	94	92	2
DNR - 3 - Brax	rton			
All Other Offense		8	8	0
DNR - 3 - Braxton	TOTAL	8	8	0
Sutton SD				
Sutton SP Aggravated Assa	ault	3	3	0
Simple Assault	auit	14	13	1
Intimidation		2	2	0
Robbery		- 1	1	0
Arson		1	1	0
Counterfeiting/Fo	orgery	1	1	0
	/Swindle/Confidence Game	2	2	0
	matic Teller Fraud	1	1	0
Shoplifting		4	4	0
Motor Vehicle Th	neft	1	1	0
Drug/Narcotic Vi		20	20	0
Weapon Law Vic		1	1	0
Driving Under Th		21	21	0
Drunkenness		2	2	0
Liquor Law Viola	tions	3	3	0
Trespass of Rea		3	3	0
All Other Offense		14	14	0
Others		2	2	0
Sutton SP	TOTAL	96	95	1
Braxton Co	ounty TOTAL	198	195	3

		# of ARRESTS	Adult Arrests	Juvenile Arrests
Brooke Cour	nty			
Brooke Co SO				
Aggravated Assault		5	5	0
Simple Assault		14	14	0
Burglary/Breaking & Ente	ering	2	2	0
Counterfeiting/Forgery		3	3	0
Destruction/Damage/Var	ndalism of Property	3	3	0
Theft From Motor Vehicle	е	4	4	0
Motor Vehicle Theft		1	1	0
Drug/Narcotic Violations		11	11	0
Weapon Law Violations		6	6	0
Bad Checks		9	9	0
Disorderly Conduct		3	3	0
Driving Under The Influe	nce	24	24	0
Drunkenness		1	1	0
Family Offenses (Nonvio	lent)	1	1	0
Liquor Law Violations		3	3	0
Trespass of Real Proper	ty	1	1	0
All Other Offenses		26	26	0
Others		1	1	0
Brooke Co SO	TOTAL	118	118	0
DNR - 1 - Brooke				
Drug/Narcotic Violations		4	3	1
Weapon Law Violations		1	1	0
All Other Offenses		28	26	2
DNR - 1 - Brooke	TOTAL	33	30	3

	# of ARRESTS	Adult Arrests	Juvenile Arrests
Follansbee PD			
Murder and Nonnegligent Manslaugh	1	1	0
Forcible Fondling	1	1	0
Aggravated Assault	3	3	0
Simple Assault	13	13	0
Kidnaping/Abduction	1	1	0
Burglary/Breaking & Entering	4	4	0
Counterfeiting/Forgery	1	1	0
Destruction/Damage/Vandalism of P		3	0
False Pretenses/Swindle/Confidence		4	0
Theft From Building	3	3	0
Theft From Coin Operated Machine		2	0
Drug/Narcotic Violations	1	1	0
Curfew/Loitering/Vagrancy Violations	7	0	7
Disorderly Conduct	1	1	<u>-</u>
	11	11	0
Driving Under The Influence All Other Offenses	1	1	0 0
Others	1	1	
	-	1 	0
Follansbee PD TOT	58	51	7
Wellsburg PD			
Simple Assault	2	2	0
Burglary/Breaking & Entering	1	1	0
Disorderly Conduct	1	1	0
Driving Under The Influence	15	15	0
All Other Offenses	10	10	0
Others	1	1	0
Wellsburg PD TOT	30	30	0
Weilobdig 1 D	30	30	•
Wellsburg SP			
Aggravated Assault	3	3	0
Simple Assault	2	2	0
Intimidation	1	1	0
Burglary/Breaking & Entering	1	1	0
Motor Vehicle Theft	1	1	0
Drug/Narcotic Violations	5	5	0
Weapon Law Violations	2	1	1
Driving Under The Influence	7	7	0
Family Offenses (Nonviolent)	1	1	0
All Other Offenses	9	9	0
Others	2	2	0
Wellsburg SP TOT	34	33	1
Brooke County TOT	273	262	11
Cabell County			

		# of ARRESTS	Adult Arrests	Juvenile Arrests
Barboursville PD				
Simple Assault		7	2	5
Arson		3	0	3
Burglary/Breaking & Ente	ring	1	1	0
Destruction/Damage/Van		2	2	0
False Pretenses/Swindle/	Confidence Game	1	1	0
Shoplifting		155	119	36
Motor Vehicle Theft		1	0	1
Drug/Narcotic Violations		25	19	6
Weapon Law Violations		2	2	0
Disorderly Conduct		1	1	0
Driving Under The Influer	nce	37	37	0
Drunkenness		5	5	0
Trespass of Real Propert	у	3	2	1
All Other Offenses		49	43	6
Others		4	3	1
Barboursville PD	TOTAL	296	237	59
Cabell Co SO				
Bad Checks		118	117	0
Disorderly Conduct		1	1	0
Driving Under The Influer	nce	71	71	0
Drunkenness		101	101	0
Family Offenses (Nonviol	ent)	1	1	0
Trespass of Real Propert	у	1	1	0
All Other Offenses		617	603	9
Cabell Co SO	TOTAL	910	895	9
DNR - 5 - Cabell				
Drug/Narcotic Violations		4	4	0
All Other Offenses		44	43	1
DNR - 5 - Cabell	TOTAL	48	47	1

		# of ARRESTS	Adult Arrests	Juvenile Arrests
Huntington PD				
Murder and Nonneglig	ent Manslaughter	2	2	0
Negligent Manslaughte	er	1	1	0
Forcible Rape		4	4	0
Forcible Fondling		2	2	0
Aggravated Assault		26	24	2
Simple Assault		219	188	31
Kidnaping/Abduction		2	2	0
Robbery		26	23	3
Arson		3	1	2
Burglary/Breaking & E	ntering	67	51	16
Counterfeiting/Forgery	1	18	18	0
Destruction/Damage/\	/andalism of Property	19	14	5
False Pretenses/Swind	dle/Confidence Game	4	3	1
Shoplifting		20	17	3
Motor Vehicle Theft		22	18	4
Stolen Property Offens	ses	15	10	5
Drug/Narcotic Violation	ns	269	239	30
Prostitution		30	30	0
Assisting or Promoting	Prostitution	12	12	0
Weapon Law Violation	is .	24	18	6
Bad Checks		32	32	0
Disorderly Conduct		87	86	1
Driving Under The Infl	uence	208	206	2
Drunkenness		219	202	16
Liquor Law Violations		37	31	6
Trespass of Real Prop	erty	3	3	0
All Other Offenses		324	303	21
Others		32	20	12
Huntington PD	TOTAL	1,727	1,560	166

		# of ARRESTS	Adult Arrests	Juvenile Arrests
Huntington SP				
Forcible Fondling		1	1	0
Aggravated Assault		2	2	0
Simple Assault		20	19	1
Intimidation		4	4	0
Burglary/Breaking & Er	ntering	4	4	0
Counterfeiting/Forgery		8	7	1
False Pretenses/Swind	lle/Confidence Game	7	7	0
Impersonation		1	1	0
Shoplifting		176	127	49
Theft From Motor Vehi	cle	1	1	0
Motor Vehicle Theft		1	1	0
Stolen Property Offens	es	8	8	0
Drug/Narcotic Violation	IS	57	54	3
Weapon Law Violations	S	3	3	0
Driving Under The Influ	ience	48	48	0
Drunkenness		1	1	0
Liquor Law Violations		15	13	2
Runaway		1	0	1
Trespass of Real Propo	erty	2	2	0
All Other Offenses		48	43	5
Others		8	8	0
Huntington SP	TOTAL	416	354	62
Marshall Univ Poli	ice			
Burglary/Breaking & Er	ntering	3	3	0
Destruction/Damage/V	andalism of Property	3	3	0
False Pretenses/Swind	lle/Confidence Game	1	1	0
Shoplifting		2	2	0
Theft From Motor Vehi	cle	1	1	0
Motor Vehicle Theft		1	1	0
Stolen Property Offens	es	4	4	0
Drug/Narcotic Violations		57	57	0
Weapon Law Violations	3	1	1	0
Disorderly Conduct		1	1	0
Driving Under The Influ	ience	7	7	0
Drunkenness		16	16	0
Liquor Law Violations		175	173	2
Trespass of Real Propo	erty	2	2	0
All Other Offenses		4	4	0
Marshall Univ Police	TOTAL	278	276	2

		# of ARRESTS	Adult Arrests	Juvenile Arrests
Milton PD		-		
Aggravated Assault		1	1	0
Intimidation		1	1	0
Counterfeiting/Forgery		1	1	0
Destruction/Damage/V	andalism of Property	1	1	0
Motor Vehicle Theft		1	0	1
Drug/Narcotic Violation	ns	3	2	1
Driving Under The Influ	uence	9	9	0
Drunkenness		4	4	0
All Other Offenses		2	2	0
Milton PD	TOTAL	23	21	2
tf Huntington Drug Drug/Narcotic Violation tf Huntington Drug & V CABELL County	os Vio CrimTOTAL	23 23 3,721	23 23 3,413	0 0 301
Calhoun Cou	ınty			
Calhoun Co SO				
Aggravated Assault		1	1	0
Destruction/Damage/V	andalism of Property	1	1	0
Calhoun Co SO	TOTAL	2	2	0
DNR - 6 - Calhoun	<u> </u>			
Driving Under The Influ	uence	1	1	0
All Other Offenses		26	26	0
DNR - 6 - Calhoun	TOTAL	27	27	0

			# of ARRESTS	Adult Arrests	Juvenile Arrests
Grantsvill	le SP				
Murder and Nonnegligent Manslaughter		2	1	1	
Forcible Ra	ape		1	1	0
Forcible Fo	ondling		3	2	1
Aggravate	d Assault		1	1	0
Simple Ass	sault		8	7	1
Burglary/B	reaking & Enteri	ng	2	2	0
	ting/Forgery		2	2	0
Shoplifting			1	1	0
Motor Veh			1	1	0
Drug/Narco	otic Violations		11	11	0
•	der The Influenc	e	27	27	0
-	Violations		5	3	2
	of Real Property		2	2	0
All Other C			9	9	0
Others			6	6	0
Grantsville S	SP .	TOTAL	81	76	5
Calhoun	County	TOTAL	110	105	5
Clay	Count	У			
Clav Co S	80				
Aggravate	d Assault		2	2	0
Simple Ass	sault		3	3	0
Burglary/B	reaking & Enteri	ng	1	1	0
Destruction	n/Damage/Vand	alism of Property	3	3	0
Shoplifting		1	1	0	
Theft From	n Building		1	1	0
Others			2	2	0
Clay Co SO		TOTAL	13	13	0

		# of ARRESTS	Adult Arrests	Juvenile Arrests
Clav SP		_		
Sexual Assault With An O	bject	2	0	2
Aggravated Assault		3	3	0
Simple Assault		11	8	3
Burglary/Breaking & Enter	ring	5	5	0
Counterfeiting/Forgery		1	1	0
Destruction/Damage/Vand	dalism of Property	2	2	0
Theft From Motor Vehicle		1	1	0
Motor Vehicle Theft		2	1	1
Stolen Property Offenses		3	2	1
Drug/Narcotic Violations		8	8	0
Weapon Law Violations		2	1	1
Disorderly Conduct		1	1	0
Driving Under The Influen	ce	9	8	1
All Other Offenses		4	4	0
Others		1	1	0
Clay SP	TOTAL	55	46	9
DNR - 3 - Clav				
All Other Offenses		16	16	0
DNR - 3 - Clay	TOTAL	16	16	0
Clay County	TOTAL	84	75	9
Doddridge Coun	ty			
DNR - 6 - Doddridge				
All Other Offenses		32	30	2
DNR - 6 - Doddridge	TOTAL	32	30	2
West Union PD				
Aggravated Assault		2	2	0
Simple Assault		3	3	0
Burglary/Breaking & Enter		6	4	2
Destruction/Damage/Vand	• •	1	1	0
False Pretenses/Swindle/0		1	1	0
Theft From Coin Operated	d Machine or Device	1	0	1
Motor Vehicle Theft		1	1	0
Drug/Narcotic Violations		1	1	0
Weapon Law Violations		2	2	0
Liquor Law Violations		1	1	0
All Other Offenses		4	4	0
West Union PD	TOTAL	23	20	3

		# of ARRESTS	Adult Arrests	Juvenile Arrests
West Union SP		_		
Aggravated Assault		6	6	0
Simple Assault		13	13	0
Intimidation		4	4	0
Counterfeiting/Forgery		2	2	0
Destruction/Damage/Vanda	alism of Property	3	3	0
False Pretenses/Swindle/C	onfidence Game	1	1	0
Shoplifting		2	2	0
Motor Vehicle Theft		2	1	1
Drug/Narcotic Violations		3	3	0
Weapon Law Violations		5	5	0
Disorderly Conduct		2	2	0
Driving Under The Influence	e	11	11	0
Drunkenness		1	1	0
All Other Offenses		11	11	0
Others		2	2	0
West Union SP	TOTAL	68	67	1
Doddridge County	TOTAL	123	117	6
Fayette Count	у			
Ansted PD				
Burglary/Breaking & Enteri	ng	1	1	0
Driving Under The Influence	e	2	2	0
Ansted PD	TOTAL	3	3	0
DNR - 4 - Favette				
Stolen Property Offenses		1	1	0
All Other Offenses		41	40	1
DNR - 4 - Fayette	TOTAL	42	41	1

		# of ARRESTS	Adult Arrests	Juvenile Arrests
Favette Co SO		_	_	
Murder and Nonnegligent	Manslaughter	2	2	0
Forcible Fondling	g	1	1	0
Aggravated Assault		6	6	0
Simple Assault		34	33	1
Intimidation		4	4	0
Kidnaping/Abduction		1	1	0
Arson		1	1	0
Burglary/Breaking & Enter	ring	4	4	0
Counterfeiting/Forgery	3	1	0	1
Destruction/Damage/Vand	dalism of Property	3	3	0
False Pretenses/Swindle/		1	1	0
Motor Vehicle Theft		3	1	2
Stolen Property Offenses		4	4	0
Drug/Narcotic Violations		2	1	1
Weapon Law Violations		1	1	0
Disorderly Conduct		1	1	0
Driving Under The Influen	ce	23	23	0
All Other Offenses		9	9	0
Others		1	1	0
Fayette Co SO	TOTAL	102	97	5
Favetteville PD				
Simple Assault		2	2	0
Intimidation		1	1	0
Stolen Property Offenses		2	2	0
Drug/Narcotic Violations		1	1	0
Driving Under The Influen	ce	5	5	0
Fayetteville PD	TOTAL	11	11	0
Gaulev Bridge SP				
Forcible Fondling		1	1	0
Aggravated Assault		1	1	0
Simple Assault		7	7	0
Arson		1	1	0
Counterfeiting/Forgery		1	1	0
Destruction/Damage/Vand	dalism of Property	1	1	0
Theft From Motor Vehicle		1	1	0
Motor Vehicle Theft		1	1	0
Drug/Narcotic Violations		4	3	1
Disorderly Conduct		1	1	0
Driving Under The Influen	ce	5	5	0
All Other Offenses		5	5	0
Gauley Bridge SP	TOTAL	29	28	1

		# of ARRESTS	Adult Arrests	Juvenile Arrests
Montgomery PD				
Simple Assault		7	7	0
Intimidation		2	2	0
Burglary/Breaking & En	tering	3	0	3
Destruction/Damage/Va	andalism of Property	1	1	0
Shoplifting		4	4	0
Weapon Law Violations	;	1	1	0
Disorderly Conduct		12	12	0
Driving Under The Influ	ence	4	4	0
Drunkenness		28	28	0
Liquor Law Violations		3	3	0
All Other Offenses		4	4	0
Others		3	3	0
Montgomery PD	TOTAL	72	69	3
Mount Hope PD				
Aggravated Assault		1	1	0
Simple Assault		4	4	0
Destruction/Damage/Va	andalism of Property	1	1	0
Drug/Narcotic Violations	S	7	7	0
Driving Under The Influ	ence	5	5	0
Liquor Law Violations		1	1	0
All Other Offenses		6	6	0
Others		2	2	0
Mount Hope PD	TOTAL	27	27	0
Oak Hill SP				
Aggravated Assault		2	2	0
Simple Assault		17	17	0
Intimidation		2	2	0
Burglary/Breaking & En	tering	1	1	0
Counterfeiting/Forgery		1	1	0
Destruction/Damage/Va	andalism of Property	4	4	0
Drug/Narcotic Violations		1	1	0
Weapon Law Violations	3	2	2	0
Disorderly Conduct		1	1	0
Driving Under The Influ	ence	29	29	0
All Other Offenses		9	9	0
Oak Hill SP	TOTAL	69	69	0

		# of ARRESTS	Adult Arrests	Juvenile Arrests
Smithers PD		-		
Aggravated Assault		2	2	0
Simple Assault		6	6	0
Burglary/Breaking & Enter	ing	4	2	2
Destruction/Damage/Vand	dalism of Property	1	1	0
Shoplifting		3	3	0
Drug Equipment Violations	3	1	1	0
Driving Under The Influence	ce	12	12	0
Drunkenness		3	3	0
Others		1	1	0
Smithers PD	TOTAL	33	31	2
Turnpike - Favette				
Shoplifting		1	1	0
Theft From Motor Vehicle		1	1	0
Drug/Narcotic Violations		7	7	0
Driving Under The Influen	ce	6	6	0
All Other Offenses		4	4	0
Others		1	1	0
Turnpike - Fayette	TOTAL	20	20	0
Fayette County	TOTAL	408	396	12
Gilmer Coun	ty			
DNR - 6 - Gilmer				
Weapon Law Violations		1	1	0
All Other Offenses		36	31	5
DNR - 6 - Gilmer	TOTAL	37	32	5
Gilmer Co SO				
Aggravated Assault		1	1	0
Simple Assault		3	3	0
Pocket-picking		1	1	0
Theft of Motor Vehicle Par	ts/Accessories	1	1	0
Driving Under The Influen	ce	2	2	0
All Other Offenses		2	2	0
Gilmer Co SO	TOTAL	10	10	0

		# of ARRESTS	Adult Arrests	Juvenile Arrests
Glenville PD				
Aggravated Assault		1	1	0
Simple Assault		2	2	0
Intimidation		1	1	0
Destruction/Damage/Vanda	alism of Property	2	2	0
Shoplifting		1	1	0
Theft From Building		1	1	0
Motor Vehicle Theft		2	1	1
Driving Under The Influence	e	14	14	0
Drunkenness		4	4	0
Liquor Law Violations		5	5	0
Trespass of Real Property		1	1	0
All Other Offenses		6	3	3
Others		2	2	0
Glenville PD	TOTAL	42	38	4
Glenville SP				
Aggravated Assault		1	1	0
Simple Assault		8	8	0
Destruction/Damage/Vanda	alism of Property	1	1	0
Drug/Narcotic Violations		2	2	0
Bad Checks		4	4	0
Driving Under The Influence	е	1	1	0
All Other Offenses		8	7	1
Glenville SP	TOTAL	25	24	1
Glenville State Collec	ae			
Simple Assault		1	1	0
Drug/Narcotic Violations		1	1	0
Glenville State College	TOTAL	2	2	0
Gilmer County	TOTAL	116	106	10
Grant Count	У			
DNR - 2 - Grant				
Drug/Narcotic Violations		1	0	1
Driving Under The Influence	е	1	1	0
All Other Offenses		79	72	3
DNR - 2 - Grant	TOTAL	81	73	4
FIRE MARSHAL - GR	ANT			
Arson		1	1	0
FIRE MARSHAL - GRANT	TOTAL	1	1	0

		# of ARRESTS	Adult Arrests	Juvenile Arrests
Grant Co SO		_		
Forcible Rape		1	1	0
Forcible Sodomy		1	0	1
Sexual Assault With An C	bject	1	1	0
Forcible Fondling	,	1	1	0
Aggravated Assault		1	1	0
Simple Assault		16	16	0
Intimidation		1	1	0
Arson		1	1	0
Burglary/Breaking & Ente	ring	2	2	0
Destruction/Damage/Van		1	1	0
False Pretenses/Swindle/		2	2	0
Motor Vehicle Theft		1	1	0
Weapon Law Violations		3	3	0
Driving Under The Influen	ce	8	7	1
Family Offenses (Nonviole		1	1	0
Liquor Law Violations	,	2	2	0
Trespass of Real Property	У	2	2	0
All Other Offenses		3	2	1
Others		2	2	0
Grant Co SO	TOTAL	50	47	3
Petersburg SP				
Forcible Fondling		2	2	0
Aggravated Assault		4	4	0
Simple Assault		5	5	0
Burglary/Breaking & Ente	rina	1	1	0
Destruction/Damage/Van		1	1	0
False Pretenses/Swindle/		1	1	0
Drug/Narcotic Violations		1	1	0
Driving Under The Influen	ice	2	2	0
Drunkenness		1	1	0
Family Offenses (Nonviole	ent)	4	4	0
Liquor Law Violations	,	1	0	1
All Other Offenses		7	6	1
Others		6	6	0
Petersburg SP	TOTAL	36	34	2
tf Dotomac Highland	1 Druc			
tf Potomac Highland Druc Drug/Narcotic Violations		3	3	0
tf Potomac Highland Drug & ViTOTAL		3	3	0
Grant County	TOTAL	171	158	9
Greenbrier Coun	tv			

		# of ARRESTS	Adult Arrests	Juvenile Arrests
DNR - 4 - Greenbrie	ar			
Arson	-1	1	1	0
Burglary/Breaking & Ente	erina	2	2	0
Stolen Property Offenses		1	1	0
Drug/Narcotic Violations		2	2	0
All Other Offenses		57	50	7
DNR - 4 - Greenbrier	TOTAL	63	56	7
Orașanbrian Ca CO				
Greenbrier Co SO Aggravated Assault		16	16	0
Simple Assault		16	15	1
-		1	13	•
Counterfeiting/Forgery	adaliam of Dranarty	1	1	0
Destruction/Damage/Var False Pretenses/Swindle		1	1	0
	/Confidence Game		1	0
Wire Fraud		1	1	0
Shoplifting		1	1	0
Theft From Building	_	1	1	0
Theft From Motor Vehicle	е	-	! E	0
Drug/Narcotic Violations		6 1	5	1
Drug Equipment Violation	ns	2	1	0
Weapon Law Violations			2	0
Driving Under The Influe	nce	33	33	0
Liquor Law Violations		1	1	0
All Other Offenses		3	3	0
Greenbrier Co SO	TOTAL	85	83	2
Lewisburg PD				
Aggravated Assault		3	3	0
Simple Assault		15	15	0
Counterfeiting/Forgery		1	1	0
Destruction/Damage/Var	ndalism of Property	4	4	0
False Pretenses/Swindle	/Confidence Game	1	1	0
Shoplifting		3	3	0
Theft From Building		5	5	0
Stolen Property Offenses	3	1	1	0
Drug/Narcotic Violations		6	6	0
Weapon Law Violations		1	1	0
Driving Under The Influe	nce	32	32	0
Drunkenness		2	2	0
Liquor Law Violations		2	2	0
Trespass of Real Proper	ty	1	1	0
All Other Offenses		3	3	0
Others		1	1	0
Lewisburg PD	TOTAL	81	81	0

		# of ARRESTS	Adult Arrests	Juvenile Arrests
Lewisburg SP				
Murder and Nonnegliger	nt Manslaughter	1	1	0
Aggravated Assault		5	5	0
Simple Assault		3	3	0
Destruction/Damage/Va	ndalism of Property	3	3	0
False Pretenses/Swindle	e/Confidence Game	2	2	0
Shoplifting		1	1	0
Drug/Narcotic Violations	3	4	4	0
Weapon Law Violations		1	1	0
Disorderly Conduct		1	1	0
Driving Under The Influe	ence	30	28	2
All Other Offenses		7	7	0
Others		4	2	2
Lewisburg SP	TOTAL	62	58	4
Rainelle PD				
Drug/Narcotic Violations	3	4	4	0
Driving Under The Influe	ence	3	3	0
Rainelle PD	TOTAL	7	7	0
Rainelle SP				
Aggravated Assault		4	4	0
Simple Assault		6	6	0
Intimidation		1	1	0
Burglary/Breaking & Ent	tering	1	1	0
Rainelle SP	TOTAL	12	12	0
Ronceverte PD				
Aggravated Assault		5	4	1
Simple Assault		7	7	0
Burglary/Breaking & Ent	tering	4	4	0
Credit Card/Automatic T	eller Fraud	1	1	0
Theft From Building		4	3	1
Theft From Motor Vehic	le	1	1	0
Drug/Narcotic Violations		1	0	1
Driving Under The Influe	ence	11	11	0
Liquor Law Violations		2	2	0
All Other Offenses		10	10	0
Ronceverte PD	TOTAL	46	43	3

		# of ARRESTS	Adult Arrests	Juvenile Arrests
White Sulfur Springs	PD			
Aggravated Assault	<u> </u>	2	2	0
Simple Assault		13	13	0
Intimidation		2	2	0
Robbery		3	3	0
Destruction/Damage/Vandal	ism of Property	3	3	0
Driving Under The Influence		55	55	0
All Other Offenses		3	3	0
White Sulfur Springs PD	TOTAL	81	81	0
Greenbrier County	TOTAL	437	421	16
Hampshire County	1			
Capon Bridge PD Simple Assault		1	1	0
Driving Under The Influence		2	2	0
Capon Bridge PD	TOTAL	3	3	0
DNR - 2 - Hampshire				
False Pretenses/Swindle/Co	nfidence Game	1	1	0
Weapon Law Violations		2	2	0
Driving Under The Influence		1	1	0
All Other Offenses		110	102	7
DNR - 2 - Hampshire	TOTAL	114	106	7

		# of ARRESTS	Adult Arrests	Juvenile Arrests
Hampshire Co SO				
Forcible Fondling		1	1	0
Incest		1	1	0
Aggravated Assault		17	17	0
Simple Assault		35	32	3
Intimidation		5	5	0
Arson		1	1	0
Burglary/Breaking & En	tering	19	19	0
Counterfeiting/Forgery		3	3	0
Destruction/Damage/Va	indalism of Property	2	2	0
Shoplifting		1	1	0
Theft From Building		2	2	0
Motor Vehicle Theft		2	0	2
Stolen Property Offense	es	5	5	0
Drug/Narcotic Violations	3	34	33	1
Weapon Law Violations		2	2	0
Driving Under The Influe	ence	41	41	0
Drunkenness		10	9	1
Liquor Law Violations		7	7	0
All Other Offenses		26	24	2
Others		5	5	0
Hampshire Co SO	TOTAL	219	210	9
Romnev PD				
Aggravated Assault		4	3	1
Simple Assault		4	4	0
Intimidation		2	2	0
Counterfeiting/Forgery		2	2	0
Destruction/Damage/Va	indalism of Property	1	1	0
Motor Vehicle Theft		1	1	0
Drug/Narcotic Violations	3	2	2	0
Disorderly Conduct		8	8	0
Driving Under The Influence	ence	10	10	0
Drunkenness		5	5	0
Liquor Law Violations		1	1	0
All Other Offenses		3	3	0
Others		6	3	3
Romney PD	TOTAL	49	45	4

		# of ARRESTS	Adult Arrests	Juvenile Arrests
Romnev SP		_		
Murder and Nonnegligent Mar	 nslaughter	1	1	0
Forcible Rape	.o.aug.no.	1	1	0
Sexual Assault With An Object	:t	1	1	0
Forcible Fondling	•	2	2	0
Incest		1	0	1
Aggravated Assault		12	12	0
Simple Assault		52	52	0
Intimidation		7	7	0
Burglary/Breaking & Entering		4	4	0
Destruction/Damage/Vandalis	m of Property	6	6	0
Shoplifting	,,	1	1	0
Motor Vehicle Theft		3	3	0
Drug/Narcotic Violations		16	16	0
Weapon Law Violations		1	1	0
Disorderly Conduct		1	1	0
Driving Under The Influence		53	53	0
Drunkenness		12	12	0
Family Offenses (Nonviolent)		4	4	0
Liquor Law Violations		22	19	3
Trespass of Real Property		1	1	0
All Other Offenses		37	37	0
Others		2	2	0
Romney SP	TOTAL	240	236	4
Hampshire County	TOTAL	625	600	24
Hancock County				
Chester PD				
Simple Assault		3	3	0
Counterfeiting/Forgery		1	1	0
Driving Under The Influence		1	1	0
All Other Offenses		3	3	0
Chester PD	TOTAL	8	8	0
DNR - 1 - Hancock				
Stolen Property Offenses		1	1	0
All Other Offenses		56	56	0
DNR - 1 - Hancock	TOTAL	57	57	0
FIRE MARSHAL - Hand	oc			
Arson	<u>-</u>	1	1	0
FIRE MARSHAL - Hancock	TOTAL	1	1	0

		# of ARRESTS	Adult Arrests	Juvenile Arrests
Hancock Co SO		_		
Aggravated Assault		6	6	0
Simple Assault		50	43	7
Intimidation		2	2	0
Robbery		4	4	0
Destruction/Damage/Vandalis	m of Property	2	2	0
Impersonation	in or rioporty	1	_ 1	0
Purse-snatching		1	1	0
Theft From Building		2	2	0
Theft From Motor Vehicle		2	2	0
Motor Vehicle Theft		2	2	0
Stolen Property Offenses		1	1	0
Drug/Narcotic Violations		12	11	1
Weapon Law Violations		2	2	0
Bad Checks		3	3	0
Disorderly Conduct		10	10	0
Driving Under The Influence		125	125	0
Drunkenness		4	4	0
Liquor Law Violations		3	3	0
Trespass of Real Property		9	6	3
All Other Offenses		17	14	3
Others		1	1	0
Hancock Co SO	TOTAL	259	245	14
New Cumberland PD				
Aggravated Assault		1	1	0
Simple Assault		6	6	0
Burglary/Breaking & Entering		2	2	0
Counterfeiting/Forgery		1	1	0
Theft From Motor Vehicle		1	0	1
Drug/Narcotic Violations		8	8	0
Disorderly Conduct		4	4	0
Driving Under The Influence		28	28	0
All Other Offenses		2	2	0
New Cumberland PD	TOTAL	53	52	1
New Cumberland SP				
Aggravated Assault		2	2	0
Simple Assault		1	1	0
Disorderly Conduct		1	1	0
Driving Under The Influence		70	70	0
Drunkenness		1	1	0
All Other Offenses		6	6	0
New Cumberland SP	TOTAL	81	81	0

			# of ARRESTS	Adult Arrests	Juvenile Arrests
tf Hanco	ck-Brooke Dr	uq			
	tic Violations		18	17	1
tf Hancock-E	Brooke Drug	TOTAL	18	17	1
Weirton Pl	D				
Bad Checks	5		4	4	0
Disorderly C			23	23	0
Driving Und	er The Influence		101	101	0
Drunkennes			66	66	0
· · · · · · · · · · · · · · · · · · ·	nses (Nonviolent)		1	1	0
Liquor Law			2	2	0
-	Real Property		4	4	0
All Other Of	fenses		61	61	0
Weirton PD		TOTAL	262	262	0
Hancock	County	TOTAL	739	723	16
Hardy	County				
DNR - 2 - H	-lardy				
	nses/Swindle/Con	 fidence Game	2	2	0
	tic Violations		3	3	0
Weapon Law Violations		2	2	0	
Driving Under The Influence		3	2	0	
All Other Of			112	101	3
DNR - 2 - Hard	dy	TOTAL	122	110	3
Hardy Co	so				
Forcible For			1	0	1
Incest			1	1	0
Aggravated	Assault		4	4	0
Simple Assa	ault		10	10	0
Intimidation			3	3	0
Burglary/Bre	eaking & Entering		1	1	0
Counterfeiti	ng/Forgery		1	1	0
Destruction/	/Damage/Vandalis	m of Property	1	1	0
False Preter	nses/Swindle/Con	fidence Game	3	3	0
Shoplifting			3	3	0
Drug/Narco	tic Violations		1	1	0
Weapon La	w Violations		1	1	0
Driving Und	er The Influence		5	5	0
All Other Of	fenses		3	3	0
Hardy Co SO		TOTAL	38	37	1

		# of ARRESTS	Adult Arrests	Juvenile Arrests
Moorefield PD				
Aggravated Assault		4	4	0
Simple Assault		11	11	0
Intimidation		1	1	0
Counterfeiting/Forgery	1	4	4	0
Destruction/Damage/\		5	5	0
False Pretenses/Swind		2	2	0
Theft From Building		1	1	0
Motor Vehicle Theft		2	2	0
Drug/Narcotic Violation	ns	4	4	0
Bad Checks		1	1	0
Driving Under The Infl	uence	43	43	0
Trespass of Real Prop	perty	2	2	0
All Other Offenses		10	10	0
Others		1	1	0
Moorefield PD	TOTAL	91	91	0
Moorefield SP				
Sexual Assault With A	n Ohiect	1	0	1
Forcible Fondling	ar Object	1	1	0
Aggravated Assault		3	3	0
Simple Assault		20	20	0
Intimidation		1	1	0
Burglary/Breaking & E	ntering	5	5	0
Counterfeiting/Forgery		5	5	0
Destruction/Damage/\		1	1	0
False Pretenses/Swind		3	3	0
Shoplifting	ale/colliderice came	2	2	0
Theft From Building		- 1	- 1	0
Theft From Motor Veh	icle	1	1	0
Motor Vehicle Theft	1010	1	1	0
Drug/Narcotic Violation	ns	3	3	0
Bad Checks		1	1	0
Driving Under The Influence		12	12	0
Drunkenness		1	1	0
Family Offenses (Non	violent)	6	6	0
Liquor Law Violations	··-·-/	2	1	1
Trespass of Real Prop	perty	- 1	1	0
All Other Offenses	· - · · ·	17	16	1
Others		7	7	0
Moorefield SP	TOTAL	95	92	3

			<u>-</u>		
			# of ARRESTS	Adult Arrests	Juvenile Arrests
Warden	sville PD				
Simple Assault			1	1	0
Burglary	/Breaking & Enteri	ng	1	1	0
	rcotic Violations		2	2	0
-	rly Conduct		1	1	0
	Jnder The Influence	e	1	1	0
Drunker			1	1	0
Wardensvi	ille PD	TOTAL	7	7	0
Hardy	County	TOTAL	353	337	7
Harriso	n Count	у			
Bridgep	ort PD				
Aggravated Assault		1	1	0	
Simple Assault		17	15	2	
Intimida	tion		1	1	0
Burglary	/Breaking & Enteri	ng	1	1	0
Counter	feiting/Forgery		2	2	0
Destruct	tion/Damage/Vand	alism of Property	1	1	0
Shoplifti	ng		59	36	23
Theft Fr	om Building		2	2	0
Theft Fr	om Coin Operated	Machine or Device	1	1	0
Drug/Na	rcotic Violations		15	9	6
Weapon	Law Violations		1	1	0
Driving l	Under The Influence	e	14	13	1
Drunker	nness		2	2	0
Liquor Law Violations		7	4	3	
All Othe	r Offenses		34	32	2
Others			82	57	25
Bridgeport	t PD	TOTAL	240	178	62

	# of ARRESTS	Adult Arrests	Juvenile Arrests
Bridgeport SP	_		
Forcible Rape	6	6	0
Forcible Fondling	3	3	0
Statutory Rape	2	2	0
Aggravated Assault	13	12	1
Simple Assault	35	35	0
Intimidation	2	2	0
Burglary/Breaking & Entering	2	2	0
Counterfeiting/Forgery	4	4	0
Destruction/Damage/Vandalism of Property	8	8	0
False Pretenses/Swindle/Confidence Game	2	2	0
Impersonation	1	1	0
Shoplifting	2	2	0
Theft From Building	3	3	0
Theft From Motor Vehicle	1	1	0
Motor Vehicle Theft	1	1	0
Stolen Property Offenses	1	1	0
Drug/Narcotic Violations	11	10	1
Weapon Law Violations	1	1	0
Bad Checks	1	1	0
Driving Under The Influence	45	44	1
Family Offenses (Nonviolent)	19	19	0
All Other Offenses	27	27	0
Others	9	9	0
Bridgeport SP TOTAL	199	196	3

		# of ARRESTS	Adult Arrests	Juvenile Arrests
Clarksburg PD				
Murder and Nonnegligen	t Manslaughter	1	1	0
Forcible Fondling	-	1	1	0
Statutory Rape		1	1	0
Aggravated Assault		8	8	0
Simple Assault		83	73	10
Intimidation		1	1	0
Robbery		1	1	0
Burglary/Breaking & Ente	ering	4	4	0
Counterfeiting/Forgery		3	3	0
Destruction/Damage/Var	dalism of Property	1	1	0
False Pretenses/Swindle	/Confidence Game	1	1	0
Credit Card/Automatic Te	eller Fraud	5	5	0
Shoplifting		12	11	1
Theft From Motor Vehicle	e	1	1	0
Stolen Property Offenses	3	1	1	0
Drug/Narcotic Violations		6	6	0
Weapon Law Violations		2	2	0
Bad Checks		1	1	0
Driving Under The Influen	nce	32	32	0
Drunkenness		22	22	0
Liquor Law Violations		3	3	0
Trespass of Real Proper	ty	2	2	0
All Other Offenses		46	44	2
Others		15	14	1
larksburg PD	TOTAL	253	239	14
DNR - 1 - Harrison				
Weapon Law Violations		4	4	0
All Other Offenses		86	81	5
NR - 1 - Harrison	TOTAL	90	85	5

		# of ARRESTS	Adult Arrests	Juvenile Arrests
Harrison Co SO	'			
Forcible Fondling		2	2	0
Statutory Rape		_ 1	- 1	0
Aggravated Assault		12	12	0
Simple Assault		95	86	9
Intimidation		2	2	0
Robbery		1	1	0
Burglary/Breaking & Entering		30	26	4
Counterfeiting/Forgery		5	5	0
Destruction/Damage/Vandalis	m of Property	5	5	0
False Pretenses/Swindle/Conf	idence Game	34	34	0
Credit Card/Automatic Teller F	raud	18	18	0
Shoplifting		3	3	0
Motor Vehicle Theft		4	3	1
Stolen Property Offenses		3	3	0
Drug/Narcotic Violations		21	20	1
Pornography/Obscene Materia	al	1	1	0
Weapon Law Violations		3	3	0
Bad Checks		16	16	0
Driving Under The Influence		53	52	1
Drunkenness		14	14	0
Family Offenses (Nonviolent)		2	2	0
All Other Offenses		103	100	3
Others		14	12	2
Harrison Co SO	TOTAL	442	421	21
Lumberport PD				
Driving Under The Influence		1	1	0
Liquor Law Violations		3	0	3
All Other Offenses		1	1	0
Lumberport PD	TOTAL	5	2	3
Nutter Fort PD				
Sexual Assault With An Objec	 t	1	1	0
Aggravated Assault	•	1	1	0
Simple Assault		5	5	0
Burglary/Breaking & Entering		4	4	0
Counterfeiting/Forgery		1	1	0
Shoplifting		2	2	0
Drug/Narcotic Violations		_ 1	1	0
Driving Under The Influence		17	17	0
Trespass of Real Property		1	1	0
All Other Offenses		4	4	0
Others		2	2	0
Nutter Fort PD	TOTAL	39	39	0

		# of ARRESTS	Adult Arrests	Juvenile Arrests
Salem PD				
Simple Assault		1	1	0
Burglary/Breaking & Enteri	ina	1	1	0
Salem PD	TOTAL	2	2	0
	_			-
Shinnston PD		•	•	_
Aggravated Assault		6	6	0
Simple Assault		11	10	1
Intimidation		1	1	0
Robbery		2	2	0
Burglary/Breaking & Enteri		1	1	0
Destruction/Damage/Vand		1	1	0
False Pretenses/Swindle/C		3	3	0
Credit Card/Automatic Tell	ler Fraud	1	1	0
Shoplifting		9	9	0
Drug/Narcotic Violations		23	22	1
Weapon Law Violations		1	1	0
Disorderly Conduct		4	4	0
Driving Under The Influence	ce	29	29	0
Drunkenness		17	16	1
Liquor Law Violations		9	6	3
Trespass of Real Property		1	1	0
All Other Offenses		5	5	0
Others		3	2	1
Shinnston PD	TOTAL	127	120	7
Stonewood PD				
Simple Assault		1	1	0
Stonewood PD	TOTAL	1	1	0
tf Harrison Co Drug	& Vio			
False Pretenses/Swindle/0		2	1	1
Motor Vehicle Theft		1	1	0
Drug/Narcotic Violations		74	70	4
Weapon Law Violations		2	2	0
All Other Offenses		5	5	0
tf Harrison Co Drug & Vio	CrinTOTAL	84	79	5
HARRISON County	TOTAL	1,482	1,362	120
Jackson Count	ty			
DNR - 6 - Jackson				
All Other Offenses		59	54	5
DNR - 6 - Jackson	TOTAL	59	54	5

		# of ARRESTS	Adult Arrests	Juvenile Arrests
Jackson Co SO		_		
Murder and Nonnegliger	nt Manslaughter	1	1	0
Aggravated Assault		6	6	0
Simple Assault		33	33	0
Intimidation		5	5	0
Burglary/Breaking & Ent	tering	4	4	0
Counterfeiting/Forgery		1	1	0
Destruction/Damage/Va	ndalism of Property	1	1	0
Purse-snatching		1	1	0
Motor Vehicle Theft		1	0	1
Drug/Narcotic Violations	3	11	11	0
Weapon Law Violations		1	1	0
Driving Under The Influe	ence	43	43	0
Drunkenness		1	1	0
All Other Offenses		10	9	1
Jackson Co SO	TOTAL	119	117	2
Ravenswood PD				
Aggravated Assault		3	3	0
Simple Assault		23	18	5
Intimidation		1	1	0
Burglary/Breaking & Ent	tering	5	2	3
Destruction/Damage/Va		6	5	1
Shoplifting		2	2	0
Theft From Motor Vehic	le	4	4	0
Motor Vehicle Theft		3	3	0
Drug/Narcotic Violations	3	1	1	0
Driving Under The Influe	ence	23	23	0
Drunkenness		1	1	0
Liquor Law Violations		4	0	4
Runaway		1	0	1
All Other Offenses		5	3	2
Others		3	3	0
Ravenswood PD	TOTAL	85	69	16

		# of ARRESTS	Adult Arrests	Juvenile Arrests
Riplev PD		_		
Aggravated Assault		2	2	0
Simple Assault		3	3	0
Intimidation		1	1	0
Kidnaping/Abduction		1	1	0
Robbery		2	2	0
Burglary/Breaking & Enteri	ing	1	1	0
Destruction/Damage/Vand	-	1	1	0
Shoplifting		1	1	0
Theft From Building		1	1	0
Theft From Motor Vehicle		1	0	1
Stolen Property Offenses		2	2	0
Drug/Narcotic Violations		1	1	0
Drug Equipment Violations	3	3	3	0
Driving Under The Influence	ce	18	18	0
All Other Offenses		2	2	0
Ripley PD	TOTAL	40	39	1
Riplev SP				
Simple Assault		10	10	0
Intimidation		1	1	0
Motor Vehicle Theft		1	1	0
Drug/Narcotic Violations		4	4	0
Driving Under The Influence	ce	13	13	0
Ripley SP	TOTAL	29	29	0
Jackson County	TOTAL	332	308	24
Jefferson Count	:y			
Charles Town PD				
Aggravated Assault		6	6	0
Simple Assault		28	28	0
Intimidation		1	1	0
Robbery		1	1	0
Counterfeiting/Forgery		1	0	1
Destruction/Damage/Vand		3	3	0
False Pretenses/Swindle/C	confidence Game	3 3	3	0
Theft From Building		5 56	3	0
Drug/Narcotic Violations		32	48	8
Driving Under The Influence Drunkenness	J e	2	32 2	0
Others		2	2	0
	TOTAL			0
Charles Town PD	TOTAL	138	129	9

			_	
		# of ARRESTS	Adult Arrests	Juvenile Arrests
DNR - 2 - Jefferson				
Drug Equipment Violation	ns	1	1	0
Drunkenness		1	1	0
Trespass of Real Propert	у	2	2	0
All Other Offenses		169	163	3
DNR - 2 - Jefferson	TOTAL	173	167	3
Harpers Ferry PD				
Driving Under The Influer	nce	2	2	0
Drunkenness		1	1	0
Harpers Ferry PD	TOTAL	3	3	0
Jefferson Co SO				
Forcible Sodomy		1	1	0
Aggravated Assault		2	2	0
Simple Assault		6	6	0
Destruction/Damage/Van	dalism of Property	1	1	0
Drug/Narcotic Violations		1	1	0
Disorderly Conduct		2	2	0
Driving Under The Influence		8	8	0
All Other Offenses		1	1	0
Others		4	4	0
Jefferson Co SO	TOTAL	26	26	0

		# of ARRESTS	Adult Arrests	Juvenile Arrests
Kearnevsville SP		<u> </u>		
Murder and Nonnegligent Ma	nelaughter	1	1	0
Forcible Fondling	insiaugniei	1	1	0
Incest		2	2	0
Aggravated Assault		7	7	0
Simple Assault		49	45	4
Intimidation		1	1	0
Robbery		1	1	0
Burglary/Breaking & Entering	I	6	6	0
Counterfeiting/Forgery	,	16	16	0
Destruction/Damage/Vandali	sm of Property	7	6	1
False Pretenses/Swindle/Cor		7	7	0
Shoplifting		23	21	2
Theft From Building		3	3	0
Theft From Coin Operated M	achine or Device	2	2	0
Theft of Motor Vehicle Parts/	Accessories	1	1	0
Motor Vehicle Theft		7	7	0
Drug/Narcotic Violations		22	21	1
Pornography/Obscene Mater	ial	1	1	0
Weapon Law Violations		2	2	0
Bad Checks		3	3	0
Driving Under The Influence		74	74	0
Drunkenness		3	3	0
Family Offenses (Nonviolent))	1	1	0
Liquor Law Violations		7	5	2
Trespass of Real Property		5	5	0
All Other Offenses		33	33	0
Others		16	14	2
Kearneysville SP	TOTAL	301	289	12
Shepherd College				
Simple Assault		1	1	0
Drug/Narcotic Violations		3	3	0
Drunkenness		8	8	0
Liquor Law Violations		12	12	0
Shepherd College	TOTAL	24	24	0
Shepherdstown PD				
Drug/Narcotic Violations		3	3	0
Driving Under The Influence		8	8	0
Drunkenness		4	4	0
Liquor Law Violations		10	10	0
All Other Offenses		2	2	0
Shepherdstown PD	TOTAL	27	27	0
Jefferson County	TOTAL	692	665	24

		# of ARRESTS	Adult Arrests	Juvenile Arrests
KANAWHA Count	t y			
BCI - SO Charleston				
Counterfeiting/Forgery		1	1	0
Drug Equipment Violations	3	2	2	0
BCI - SO Charleston	TOTAL	3	3	0
Charleston PD				
Murder and Nonnegligent	Manslaughter	1	1	0
Statutory Rape		1	1	0
Aggravated Assault		99	98	1
Simple Assault		292	279	13
Intimidation		62	49	13
Kidnaping/Abduction		1	1	0
Robbery		15	13	2
Arson		4	4	0
Burglary/Breaking & Enter	ing	19	15	4
Counterfeiting/Forgery		36	36	0
Destruction/Damage/Vand	•	27	22	5
False Pretenses/Swindle/0	Confidence Game	6	5	1
Credit Card/Automatic Tell	ler Fraud	3	3	0
Impersonation		5	5	0
Purse-snatching		1	0	1
Shoplifting		269	235	34
Theft From Building		1	1	0
Theft From Motor Vehicle		12	12	0
Theft of Motor Vehicle Par	ts/Accessories	1	1	0
Motor Vehicle Theft		30	17	13
Stolen Property Offenses		36	32	4
Drug/Narcotic Violations		139	127	12
Operating/Promoting/Assis	sting Gambling	1	1	0
Prostitution		38	38	0
Assisting or Promoting Pro	stitution	12	11	1
Weapon Law Violations		33	32	1
Bad Checks		2	2	0
Disorderly Conduct		10	9	1
Driving Under The Influence	ce	106	106	0
Drunkenness		631	631	0
Family Offenses (Nonviole	ent)	3	3	0
Liquor Law Violations		19	19	0
Trespass of Real Property		10	9	1
All Other Offenses		613	599	14
Others		35	34	1
Charleston PD	TOTAL	2,573	2,451	122

		# of ARRESTS	Adult Arrests	Juvenile Arrests
DNR - 5 - Kanawha				
Drug/Narcotic Violations		3	2	1
All Other Offenses		140	127	12
DNR - 5 - Kanawha	TOTAL	143	129	13
Dunbar PD				
Forcible Fondling		1	1	0
Aggravated Assault		5	5	0
Simple Assault		34	33	1
Robbery		2	2	0
Burglary/Breaking & Entering		4	4	0
Counterfeiting/Forgery		1	1	0
Destruction/Damage/Van	dalism of Property	3	2	1
Shoplifting		3	3	0
Theft From Motor Vehicle)	1	1	0
Stolen Property Offenses	;	2	2	0
Drug/Narcotic Violations		3	2	1
Drunkenness		2	2	0
All Other Offenses		4	3	1
Others		1	1	0
Dunbar PD	TOTAL	66	62	4

		# of ARRESTS	Adult Arrests	Juvenile Arrests
Kanawha Co SO				
Murder and Nonneglige	ent Manslaughter	2	2	0
Forcible Rape		3	3	0
Aggravated Assault		48	43	5
Simple Assault		400	379	21
Intimidation		7	7	0
Kidnaping/Abduction		1	1	0
Robbery		7	4	3
Arson		2	1	1
Burglary/Breaking & Er	ntering	28	25	3
Counterfeiting/Forgery		9	9	0
Destruction/Damage/Value	andalism of Property	47	43	4
Extortion/Blackmail		1	1	0
False Pretenses/Swind	lle/Confidence Game	2	2	0
Shoplifting	Shoplifting		13	1
Theft From Motor Vehic	cle	7	5	2
Stolen Property Offens	es	11	10	1
Drug/Narcotic Violation	IS	9	9	0
Drug Equipment Violati	ions	1	1	0
Weapon Law Violations	3	1	1	0
Bad Checks		3	3	0
Disorderly Conduct		21	21	0
Driving Under The Influ	ience	68	67	1
Drunkenness		96	95	1
Family Offenses (Nonv	riolent)	1	1	0
Liquor Law Violations		16	16	0
Trespass of Real Prope	erty	17	14	3
All Other Offenses		537	515	22
Others		2	2	0
Kanawha Co SO	TOTAL	1,361	1,293	68
Nitro PD		_		
Simple Assault		1	1	0
Nitro PD	TOTAL	1	1	0

		# of ARRESTS	Adult Arrests	Juvenile Arrests
Quincy SP		_		
Forcible Fondling		1	1	0
Aggravated Assault		5	5	0
Simple Assault		22	21	1
Intimidation		1	1	0
Burglary/Breaking & Entering		2	2	0
Counterfeiting/Forgery		4	4	0
Destruction/Damage/Vandalism of F	Property	4	3	1
False Pretenses/Swindle/Confidence		4	4	0
Credit Card/Automatic Teller Fraud	c Game	3	3	0
Shoplifting		9	8	1
Theft From Building		1	1	0
Motor Vehicle Theft		3	1	2
Stolen Property Offenses		4	4	0
Drug/Narcotic Violations		13	13	_
Weapon Law Violations		1	1	0
		3	3	0
Disorderly Conduct		16	16	0
Driving Under The Influence		7	7	0
Drunkenness		4	-	0
Liquor Law Violations		9	4	0
All Other Offenses		9 7	8	1
Others		-	6	1
Quincy SP TO	TAL	123	116	7
So Charleston SP				
Aggravated Assault		7	5	2
Simple Assault		37	36	1
Intimidation		3	3	0
Burglary/Breaking & Entering		5	5	0
Counterfeiting/Forgery		2	2	0
Destruction/Damage/Vandalism of F	Property	6	6	0
False Pretenses/Swindle/Confidence		7	5	2
Shoplifting	.	5	5	0
Motor Vehicle Theft		2	2	0
Stolen Property Offenses		5	4	1
Drug/Narcotic Violations		67	64	3
Weapon Law Violations		2	2	0
Bad Checks		_ 1	_ 1	0
Disorderly Conduct		1	1	0
Driving Under The Influence		21	21	0
Drunkenness		1	1	0
Trespass of Real Property		2	2	0
All Other Offenses		20	19	1
Others		3	2	1
	TAI			-
So Charleston SP TO	TAL	197	186	11

		# of ARRESTS	Adult Arrests	Juvenile Arrests
South Charleston PD				
Aggravated Assault	<u> </u>	13	13	0
Simple Assault		25	24	1
Intimidation		2	2	0
Kidnaping/Abduction		1	1	0
Burglary/Breaking & Entering		6	6	0
Counterfeiting/Forgery		6	6	0
Destruction/Damage/Vandalisi	m of Property	8	8	0
False Pretenses/Swindle/Conf	idence Game	7	7	0
Credit Card/Automatic Teller F	raud	1	1	0
Shoplifting		138	138	0
Theft From Building		1	1	0
Theft From Motor Vehicle		1	0	1
Stolen Property Offenses		6	5	1
Drug Equipment Violations		4	4	0
Curfew/Loitering/Vagrancy Vio	lations	11	1	10
Disorderly Conduct		12	12	0
Driving Under The Influence		12	11	1
Drunkenness		32	32	0
Liquor Law Violations		6	6	0
Trespass of Real Property		2	2	0
All Other Offenses		49	47	2
Others		3	3	0
South Charleston PD	TOTAL	346	330	16
St Albans PD				
Forcible Sodomy		1	1	0
Statutory Rape		1	1	0
Aggravated Assault		3	3	0
Simple Assault		12	12	0
Counterfeiting/Forgery		4	4	0
Shoplifting		1	1	0
Theft From Building		1	1	0
Theft From Motor Vehicle		2	2	0
Motor Vehicle Theft		2	2	0
St Albans PD	TOTAL	27	27	0
tf Metro Drug Enforcen	<u>ne</u>			
Drug/Narcotic Violations		136	133	3
Drug Equipment Violations		28	28	0
All Other Offenses		1	1	0
tf Metro Drug Enforcement	TOTAL	165	162	3

		# of ARRESTS	Adult Arrests	Juvenile Arrests
Turnpike - Kanawha		_		
Simple Assault		1	1	0
Motor Vehicle Theft		2	2	0
Drug/Narcotic Violations		12	12	0
Driving Under The Influence	Э	20	20	0
Liquor Law Violations		1	1	0
All Other Offenses		2	2	0
Turnpike - Kanawha	TOTAL	38	38	0
WVSC Security				
Simple Assault		2	2	0
Intimidation		1	1	0
Burglary/Breaking & Enterir	ng	2	2	0
Destruction/Damage/Vanda	alism of Property	3	0	3
Trespass of Real Property		1	1	0
WVSC Security	TOTAL	9	6	3
Kanawha County	TOTAL	5,052	4,804	247
Lewis County	У			
DNR - 3 - Lewis				
All Other Offenses		37	34	1
DNR - 3 - Lewis	TOTAL	37	34	1
Lewis Co SO				
Aggravated Assault		1	1	0
Simple Assault		5	3	2
Intimidation		1	1	0
Theft From Building		1	1	0
Driving Under The Influence	е	14	14	0
Drunkenness		1	1	0
Family Offenses (Nonvioler	nt)	1	1	0
Liquor Law Violations		1	0	1
All Other Offenses		4	3	1
Others		1	1	0
Lewis Co SO	TOTAL	30	26	4

		# of ARRESTS	Adult Arrests	Juvenile Arrests
Weston PD				
Aggravated Assault		1	1	0
Simple Assault		25	21	4
Intimidation		2	2	0
Burglary/Breaking & Ente	ring	1	1	0
Destruction/Damage/Van		5	5	0
Theft From Motor Vehicle		1	1	0
Motor Vehicle Theft		1	0	1
Drug/Narcotic Violations		3	2	1
Weapon Law Violations		1	1	0
Driving Under The Influer	nce	18	16	2
Liquor Law Violations		2	2	0
All Other Offenses		2	2	0
Weston PD	TOTAL	62	54	8
Weston SP				
Aggravated Assault		3	3	0
Simple Assault		14	14	0
Intimidation		4	4	0
Kidnaping/Abduction		1	1	0
Counterfeiting/Forgery		3	3	0
Destruction/Damage/Vandalism of Property		1	1	0
False Pretenses/Swindle/	Confidence Game	1	1	0
Shoplifting		9	9	0
Theft From Building		7	5	2
Theft of Motor Vehicle Pa	arts/Accessories	3	3	0
Motor Vehicle Theft		3	3	0
Stolen Property Offenses		1	1	0
Drug/Narcotic Violations		28	28	0
Weapon Law Violations		1	1	0
Bad Checks		3	3	0
Driving Under The Influer	nce	16	16	0
Drunkenness		3	3	0
Family Offenses (Nonviol	ent)	2	2	0
Liquor Law Violations		9	5	4
All Other Offenses		25	23	2
Others		4	4	0
Weston SP	TOTAL	141	133	8
_ewis County	TOTAL	270	247	21

			# of ARRESTS	Adult Arrests	Juvenile Arrests
DNR - 5 - Li	ncoln		<u> </u>		
Driving Under			1	1	0
All Other Offe			57	53	1
DNR - 5 - Linco		TOTAL	58	54	1
				•	•
<u>Hamlin PD</u>					
Simple Assau			2	0	2
Theft From Bu	uilding		2	2	0
Hamlin PD		TOTAL	4	2	2
Hamlin SP					
Forcible Rape			1	1	0
Forcible Sodo	my		1	1	0
Forcible Fond	ling		4	4	0
Statutory Rap	е		1	1	0
Aggravated A			29	28	1
Simple Assau	lt		92	92	0
Intimidation			5	5	0
Robbery			1	1	0
Burglary/Brea	king & Enterin	ng	6	6	0
Counterfeiting			3	3	0
		lism of Property	10	10	0
False Pretens	es/Swindle/Co	onfidence Game	3	3	0
Theft From Bu	uilding		1	1	0
Motor Vehicle	-		3	3	0
Stolen Proper	ty Offenses		3	1	2
Drug/Narcotic			31	31	0
Weapon Law			2	2	0
Driving Under		e	38	38	0
Drunkenness			4	3	1
Liquor Law Vi	olations		7	4	3
Trespass of R	eal Property		2	2	0
All Other Offenses		41	41	0	
Others			9	8	1
Hamlin SP		TOTAL	297	289	8
Lincoln	County	TOTAL	359	345	11
Logan	County	/			

		# of ARRESTS	Adult Arrests	Juvenile Arrests
Chapmanville PD		-		
Aggravated Assault		10	10	0
Simple Assault		5	5	0
Burglary/Breaking & Entering		1	1	0
Counterfeiting/Forgery		3	3	0
Shoplifting		3	3	0
Theft From Building		1	1	0
Motor Vehicle Theft		1	1	0
Drug/Narcotic Violations		5	5	0
Driving Under The Influence		5	5	0
Drunkenness		2	2	0
All Other Offenses		2	2	0
Others		2	2	0
Chapmanville PD	TOTAL	40	40	0
DNR - 5 - Logan				
Counterfeiting/Forgery		2	2	0
Drug/Narcotic Violations		2	2	0
Weapon Law Violations		2	1	0
Driving Under The Influence		1	1	0
All Other Offenses		131	109	21
DNR - 5 - Logan	TOTAL	138	115	21
Logan Co SO				
Aggravated Assault		1	1	0
Simple Assault		23	23	0
Intimidation		16	16	0
Shoplifting		1	1	0
Motor Vehicle Theft		1	1	0
Drug/Narcotic Violations		5	5	0
Driving Under The Influence		12	12	0
Drunkenness		1	1	0
All Other Offenses		1	1	0
Logan Co SO	TOTAL	61	61	0

		# of ARRESTS	Adult Arrests	Juvenile Arrests
Logan PD		_		
Aggravated Assault		10	10	0
Simple Assault		10	9	1
Intimidation		4	4	0
Burglary/Breaking &	Entering	4	4	0
Counterfeiting/Forge	ry	1	1	0
Destruction/Damage	/Vandalism of Property	6	4	2
False Pretenses/Swi	ndle/Confidence Game	1	1	0
Shoplifting		121	99	22
Theft From Building		2	2	0
Theft From Coin Ope	erated Machine or Device	2	2	0
Theft of Motor Vehicl	e Parts/Accessories	1	1	0
Drug/Narcotic Violati	ons	14	5	9
Weapon Law Violation	ons	1	1	0
Disorderly Conduct		1	1	0
Driving Under The In	fluence	7	7	0
Drunkenness		6	6	0
Liquor Law Violations	6	1	1	0
Trespass of Real Pro	perty	1	1	0
All Other Offenses		3	3	0
Others		3	2	1
Logan PD	TOTAL	199	164	35

		# of ARRESTS	Adult Arrests	Juvenile Arrests
Logan SP				
Murder and Nonneg	ligent Manslaughter	1	1	0
Forcible Rape		1	1	0
Sexual Assault With	An Object	1	1	0
Incest	•	3	3	0
Statutory Rape		1	1	0
Aggravated Assault		61	60	1
Simple Assault		170	165	5
Intimidation		20	20	0
Robbery		6	6	0
Burglary/Breaking &	Entering	23	22	1
Counterfeiting/Forge	_	8	8	0
Destruction/Damage	e/Vandalism of Property	19	18	1
	indle/Confidence Game	4	4	0
Wire Fraud		1	1	0
Shoplifting		7	6	1
Theft From Building		29	28	1
Theft From Coin Op	erated Machine or Device	3	3	0
Theft From Motor V	ehicle	10	10	0
Theft of Motor Vehic	cle Parts/Accessories	9	8	1
Motor Vehicle Theft		24	17	7
Stolen Property Offe	enses	8	7	1
Drug/Narcotic Violat	tions	137	133	4
Assisting or Promoti	ing Prostitution	1	1	0
Weapon Law Violati	ons	10	10	0
Bad Checks		2	2	0
Disorderly Conduct		4	4	0
Driving Under The In	nfluence	81	81	0
Drunkenness		19	18	1
Liquor Law Violation	ns	2	2	0
Runaway		1	0	1
Trespass of Real Pr	operty	16	16	0
All Other Offenses		68	67	1
Others		7	7	0
Logan SP	TOTAL	757	731	26

	# of ARRESTS	Adult Arrests	Juvenile Arrests
Man PD			•
Aggravated Assault	1	1	0
Simple Assault	3	3	0
Burglary/Breaking & Entering	6	6	0
Counterfeiting/Forgery	2	2	0
False Pretenses/Swindle/Confidence Game	1	1	0
Shoplifting	2	2	0
Theft From Building	1	1	0
Theft From Motor Vehicle	2	2	0
Drug/Narcotic Violations	16	15	1
Weapon Law Violations	3	3	0
Driving Under The Influence	42	42	0
Drunkenness	14	14	0
All Other Offenses	1	1	0
Others	2	2	0
Man PD TOTAL	96	95	1
tf US 119 Task Force			
Drug/Narcotic Violations	29	29	0
Prostitution	3	3	0
tf U S 119 Task Force TOTAL	32	32	0
LOGAN County TOTAL	1,323	1,238	83
MARION County			
BCI - Fairmont			
Drug/Narcotic Violations	51	51	0
BCI - Fairmont TOTAL	51	51	0
DNR - 1 - Marion			
Destruction/Damage/Vandalism of Property	1	1	0
Stolen Property Offenses	1	0	1
Drug/Narcotic Violations	2	2	0
Weapon Law Violations	4	4	0
All Other Offenses	82	81	0
DNR - 1 - Marion TOTAL	90	88	1
Fairmont Campus Police			
Simple Assault	1	1	0
Intimidation	1	1	0
Theft From Building	1	1	0
Fairmont Campus Police TOTAL	3	3	0

		# of ARRESTS	Adult Arrests	Juvenile Arrests
Fairmont PD				
Forcible Rape		4	4	0
Statutory Rape		3	2	0
Aggravated Assault		7	7	0
Simple Assault		109	106	2
Intimidation		2	2	0
Kidnaping/Abduction		2	2	0
Robbery		2	2	0
Arson		3	1	2
Burglary/Breaking & Er	ntering	14	10	4
Counterfeiting/Forgery		4	4	0
Destruction/Damage/V	andalism of Property	12	6	6
False Pretenses/Swind	lle/Confidence Game	5	5	0
Credit Card/Automatic	Teller Fraud	1	1	0
Shoplifting		33	29	4
Theft From Building		19	17	2
Theft From Motor Vehi	cle	4	4	0
Motor Vehicle Theft		5	2	3
Drug/Narcotic Violation	ns	27	24	3
Weapon Law Violations	S	1	1	0
Bad Checks		2	2	0
Disorderly Conduct		14	14	0
Driving Under The Influ	ience	75	73	2
Liquor Law Violations		9	7	2
Runaway		2	0	2
Trespass of Real Prop	erty	1	1	0
All Other Offenses		101	97	4
Others		9	9	0
airmont PD	TOTAL	470	432	36
an mont i b	IOIAL	470	432	30

		# of ARRESTS	Adult Arrests	Juvenile Arrests
Fairmont SP		_		
Aggravated Assault		3	3	0
Simple Assault		17	16	1
Intimidation		3	3	0
Burglary/Breaking & Enterin	g	3	3	0
Counterfeiting/Forgery		4	4	0
Destruction/Damage/Vanda	lism of Property	6	2	4
False Pretenses/Swindle/Co	onfidence Game	4	4	0
Shoplifting		1	1	0
Theft of Motor Vehicle Parts	/Accessories	1	1	0
Motor Vehicle Theft		1	0	1
Stolen Property Offenses		1	1	0
Drug/Narcotic Violations		2	2	0
Bad Checks		3	3	0
Driving Under The Influence		15	15	0
Liquor Law Violations		1	1	0
All Other Offenses		11	11	0
Others		9	9	0
Fairmont SP	TOTAL	85	79	6
Grant Town PD				
Drug/Narcotic Violations		1	1	0
Grant Town PD	TOTAL	1	1	0
Mannington PD				
Aggravated Assault		1	1	0
Simple Assault		6	6	0
Burglary/Breaking & Enterin	g	1	1	0
Counterfeiting/Forgery		1	1	0
Drug/Narcotic Violations		2	2	0
Bad Checks		1	1	0
Disorderly Conduct		1	1	0
Driving Under The Influence		25	25	0
All Other Offenses		2	2	0
Mannington PD	TOTAL	40	40	0

2003

		# of ARRESTS	Adult Arrests	Juvenile Arrests
Marion Co SO				
Forcible Rape		1	1	0
Forcible Fondling		1	1	0
Statutory Rape		1	1	0
Aggravated Assault		3	3	0
Simple Assault		76	69	7
Intimidation		3	3	0
Burglary/Breaking & E	ntering	6	5	1
Counterfeiting/Forgery		2	2	0
Destruction/Damage/V	andalism of Property	15	15	0
False Pretenses/Swind	lle/Confidence Game	2	2	0
Credit Card/Automatic	Teller Fraud	1	1	0
Shoplifting		13	12	1
Theft From Building		1	0	1
Motor Vehicle Theft		8	8	0
Stolen Property Offens	es	1	1	0
Drug/Narcotic Violation	ns	5	3	2
Pornography/Obscene	Material	1	1	0
Weapon Law Violation	S	3	3	0
Bad Checks		1	1	0
Disorderly Conduct		1	1	0
Driving Under The Influ	uence	48	46	2
Liquor Law Violations		2	2	0
Trespass of Real Prop	erty	2	2	0
All Other Offenses		16	14	2
Others		7	7	0
Marion Co SO	TOTAL	220	204	16
Monongah PD				
False Pretenses/Swind	lle/Confidence Game	1	1	0
Theft From Building		1	1	0
Others		2	2	0
Monongah PD	TOTAL	4	4	0
Marion County	TOTAL	964	902	59

Marshall County

		# of ARRESTS	Adult Arrests	Juvenile Arrests
Benwood PD				<u></u>
Simple Assault		8	7	1
Shoplifting		16	16	0
Drug/Narcotic Violations		1	1	0
Bad Checks		1	1	0
Driving Under The Influe	nce	1	1	0
Drunkenness		2	2	0
All Other Offenses		1	1	0
Benwood PD	TOTAL	30	29	1
Cameron PD				
Sexual Assault With An	Object	1	1	0
Aggravated Assault		2	2	0
Simple Assault		2	2	0
Burglary/Breaking & Ente	ering	2	2	0
Destruction/Damage/Var	ndalism of Property	2	2	0
Theft From Motor Vehicle	е	1	1	0
Disorderly Conduct		1	1	0
Driving Under The Influe	nce	3	3	0
Drunkenness		5	5	0
All Other Offenses		2	2	0
Cameron PD	TOTAL	21	21	0
DNR - 1 - Marshall				
Weapon Law Violations		1	1	0
All Other Offenses		38	36	2
DNR - 1 - Marshall	TOTAL	39	37	2
Glen Dale PD				
Simple Assault		15	14	1
Shoplifting		1	1	0
Drug/Narcotic Violations		3	3	0
Disorderly Conduct		1	1	0
Driving Under The Influe	nce	10	10	0
All Other Offenses		12	12	0
Others		1	1	0
Glen Dale PD	TOTAL	43	42	1

		# of ARRESTS	Adult Arrests	Juvenile Arrests
Marshall Co SO				
Murder and Nonneglige	ent Manslaughter	1	1	0
Incest	· ·	1	1	0
Aggravated Assault		4	4	0
Simple Assault		37	33	4
Intimidation		6	1	5
Burglary/Breaking & En	tering	2	2	0
Destruction/Damage/Va	andalism of Property	4	4	0
False Pretenses/Swind	le/Confidence Game	1	1	0
Credit Card/Automatic	Teller Fraud	1	1	0
Theft From Motor Vehic	cle	1	1	0
Motor Vehicle Theft		1	1	0
Drug/Narcotic Violation	S	5	2	3
Weapon Law Violations	3	1	1	0
Bad Checks		41	41	0
Driving Under The Influ	ence	47	47	0
Drunkenness		6	5	1
Liquor Law Violations		4	2	2
Runaway		9	0	9
Trespass of Real Prope	erty	1	1	0
All Other Offenses		131	92	39
Others		1	1	0
Marshall Co SO	TOTAL	305	242	63
Mc Mechen PD				
Aggravated Assault		1	1	0
Simple Assault		6	6	0
Disorderly Conduct		1	1	0
Driving Under The Influ	ence	3	3	0
Drunkenness		2	2	0
All Other Offenses		1	1	0
Mc Mechen PD	TOTAL	14	14	0

	# of ARRESTS	Adult Arrests	Juvenile Arrests
Moundsville PD			
Aggravated Assault	3	3	0
Simple Assault	40	33	7
Robbery	1	1	0
Counterfeiting/Forgery	2	2	0
Destruction/Damage/Vandalism of Proper		<u>-</u> 5	2
False Pretenses/Swindle/Confidence Gam		1	0
Shoplifting	3	2	1
Theft From Motor Vehicle	4	4	0
Motor Vehicle Theft	1	1	0
Drug/Narcotic Violations	10	7	3
Weapon Law Violations	1	1	0
Bad Checks	18	18	0
Disorderly Conduct	40	40	0
Driving Under The Influence	26	26	0
Drunkenness	15	15	0
Family Offenses (Nonviolent)	2	2	0
Liquor Law Violations	9	5	4
Trespass of Real Property	2	1	1
All Other Offenses	39	35	4
Others	8	8	0
	_	_	•
Moundsville PD TOTAL	232	210	22
Moundsville SP			
Forcible Fondling	2	2	0
Aggravated Assault	4	4	0
Simple Assault	10	7	3
Intimidation	1	1	0
Burglary/Breaking & Entering	3	2	1
Counterfeiting/Forgery	1	1	0
Destruction/Damage/Vandalism of Proper	tv 3	3	0
False Pretenses/Swindle/Confidence Gam		1	0
Theft From Building	1	1	0
Stolen Property Offenses	1	1	0
Drug/Narcotic Violations	37	36	1
Driving Under The Influence	15	15	0
Drunkenness	1	1	0
All Other Offenses	10	10	0
Others	1	1	0
Moundsville SP TOTAL	91	86	5
Marshall County TOTAL	775	681	94
			34
Mason County			

		# of ARRESTS	Adult Arrests	Juvenile Arrests
DNR - 5 - Mason				
Trespass of Real Property		1	1	0
All Other Offenses		80	71	8
DNR - 5 - Mason	TOTAL	81	72	8
Mason Co SO				
Aggravated Assault		3	3	0
Simple Assault		12	12	0
Arson		1	1	0
Burglary/Breaking & Entering		7	7	0
Counterfeiting/Forgery		1	1	0
Motor Vehicle Theft		1	1	0
Drug/Narcotic Violations		3	3	0
Driving Under The Influence		2	2	0
All Other Offenses		6	6	0
Others		1	1	0
Mason Co SO	TOTAL	37	37	0
Mason PD				
Aggravated Assault		2	2	0
Simple Assault		7	7	0
Theft From Motor Vehicle		1	1	0
Motor Vehicle Theft		1	1	0
Drug/Narcotic Violations		1	1	0
Weapon Law Violations		1	1	0
Disorderly Conduct		1	1	0
Driving Under The Influence		22	22	0
All Other Offenses		4	4	0
Others		1	1	0
Mason PD	TOTAL	41	41	0
New Haven PD				
Simple Assault		1	1	0
Driving Under The Influence		1	1	0
New Haven PD	TOTAL	2	2	0

			# of ARRESTS	Adult Arrests	Juvenile Arrests
Point Plea	sant PD				
Aggravated			2	2	0
Simple Assa			26	26	0
Intimidation			6	6	0
	eaking & Entering	ם	5	5	0
Counterfeiti		,	2	2	0
	Damage/Vandal	ism of Property	2	2	0
	nses/Swindle/Co		4	4	0
Shoplifting			5	5	0
Theft From	Building		2	1	1
Theft From	Motor Vehicle		3	2	1
Motor Vehic	le Theft		1	1	0
Stolen Prop	erty Offenses		2	2	0
Drug/Narcot	tic Violations		11	9	2
Weapon Lav	w Violations		1	0	1
Disorderly C	Conduct		1	1	0
Driving Und	er The Influence		24	23	1
Drunkennes	SS		10	10	0
Family Offer	nses (Nonviolent)	1	1	0
Liquor Law '	Violations		31	27	4
All Other Of	fenses		3	2	1
Others			2	2	0
Point Pleasan	t PD	TOTAL	144	133	11
Point Plea	sant SP				
Forcible Soc			1	1	0
Aggravated	Assault		2	2	0
Simple Assa	ault		11	11	0
Intimidation			5	2	3
Burglary/Bre	eaking & Entering	9	2	1	1
Destruction/	Damage/Vandal	ism of Property	3	3	0
False Preter	nses/Swindle/Co	nfidence Game	3	3	0
Theft From	Building		2	2	0
Motor Vehic	le Theft		2	1	1
Drug/Narcot	tic Violations		27	27	0
Weapon Lav	w Violations		1	1	0
Driving Under The Influence		14	14	0	
Drunkennes	ss		2	2	0
Liquor Law '	Violations		16	10	6
Trespass of	Real Property		2	2	0
All Other Of	fenses		7	7	0
Others			1	1	0
Point Pleasan	t SP	TOTAL	101	90	11
Mason	County	TOTAL	406	375	30

	# of ARRESTS	Adult Arrests	Juvenile Arrests
McDowell County			
DNR - 4 - McDowell			
All Other Offenses	15	15	0
DNR - 4 - McDowell TOTAL	15	15	0
FIRE MARSHAL - McDOW			
Arson	1	1	0
FIRE MARSHAL - McDOWELL TOTAL	1	1	0
Kevstone PD			
Simple Assault	1	1	0
Keystone PD TOTAL	1	1	0
Mc Dowell Co SO			
Murder and Nonnegligent Manslaughter	2	2	0
Forcible Fondling	3	3	0
Aggravated Assault	15	15	0
Simple Assault	81	80	1
Intimidation	41	41	0
Kidnaping/Abduction	1	1	0
Arson	1	1	0
Burglary/Breaking & Entering	17	17	0
Counterfeiting/Forgery	4	4	0
Destruction/Damage/Vandalism of Property	7	7	0
False Pretenses/Swindle/Confidence Game	8	8	0
Shoplifting	1	1	0
Theft From Building	13	13	0
Theft From Motor Vehicle	11	11	0
Motor Vehicle Theft	4	4	0
Stolen Property Offenses	4	4	0
Drug/Narcotic Violations	74	73	1
Weapon Law Violations	4	4	0
Bad Checks	61	61	0
Driving Under The Influence	72	72	0
Drunkenness	1	1	0
Liquor Law Violations	3	3	0
Trespass of Real Property	2	2	0
All Other Offenses	118	118	0
Others	5	5	0
Mc Dowell Co SO TOTAL	553	551	2

		_		
		# of ARRESTS	Adult Arrests	Juvenile Arrests
War PD				
Simple Assault		5	5	0
Intimidation		4	4	0
Destruction/Damage/Vand	lalism of Property	1	1	0
Theft From Building		5	4	1
Driving Under The Influence	ce	3	3	0
All Other Offenses		6	6	0
War PD	TOTAL	24	23	1
Welch PD				
Aggravated Assault		29	29	0
Simple Assault		82	82	0
Intimidation		17	17	0
Burglary/Breaking & Enter	ing	1	1	0
Counterfeiting/Forgery		3	3	0
Destruction/Damage/Vandalism of Property		6	4	2
False Pretenses/Swindle/0	Confidence Game	4	4	0
Pocket-picking		1	1	0
Shoplifting		12	11	1
Theft From Building		2	2	0
Motor Vehicle Theft		1	1	0
Drug/Narcotic Violations		12	11	1
Weapon Law Violations		2	2	0
Bad Checks		13	13	0
Disorderly Conduct		4	4	0
Driving Under The Influence	ce	27	27	0
Drunkenness		32	32	0
Liquor Law Violations		11	11	0
Trespass of Real Property		4	4	0
All Other Offenses		13	13	0
Others		4	4	0
Welch PD	TOTAL	280	276	4

			# of ARRESTS	Adult Arrests	Juvenile Arrests
Welch SF	•				
Forcible S			1	1	0
Aggravate	d Assault		8	8	0
Simple As	sault		20	20	0
Intimidatio	n		4	4	0
Robbery			1	1	0
Burglary/B	reaking & Enteri	ng	5	5	0
Counterfei	ting/Forgery		1	1	0 0 1 0
Destructio	n/Damage/Vand	alism of Property	2	2	
Motor Veh	icle Theft		2 1 1 1	1	
Stolen Pro	perty Offenses			1	
Weapon Law Violations Disorderly Conduct			1 1 1 1	1	0
				1	0
Driving Un	der The Influenc	е	5 5 2 2 4 4	5	0
Drunkenne	ess			2 4	0 0
All Other C	Offenses				
Others			1	1	0
Welch SP		TOTAL	59	58	1
McDowell	County	TOTAL	933	925	8
Mercer	Count	у			
Athens P	D				
Simple As			1	1	0
Drug/Narc	otic Violations		1	1	0
Athens PD		TOTAL	2	2	0

		# of ARRESTS	Adult Arrests	Juvenile Arrests
Bluefield PD		_		
Forcible Fondling		2	2	0
Statutory Rape		1	1	0
Aggravated Assault		27	25	2
Simple Assault		97	91	6
Intimidation		8	8	0
Arson		1	1	0
Burglary/Breaking & Entering	9	10	8	2
Destruction/Damage/Vandal	ism of Property	14	9	5
Extortion/Blackmail		1	1	0
Shoplifting		7	7	0
Theft From Motor Vehicle		1	1	0
Motor Vehicle Theft		3	3	0
Drug/Narcotic Violations		63	55	8
Drug Equipment Violations		2	2	0
Weapon Law Violations		15	15	0
Curfew/Loitering/Vagrancy V	iolations (4	0	4
Disorderly Conduct		46	42	4
Driving Under The Influence		65	65	0
Drunkenness		24	23	1
Family Offenses (Nonviolent)	2	2	0
Liquor Law Violations		23	21	2
Trespass of Real Property		6	6	0
All Other Offenses		120	116	4
Others		8	8	0
Bluefield PD	TOTAL	550	512	38
Concord College Secu	<u>ıritv</u>			
Aggravated Assault		3	3	0
Theft From Building		1	1	0
Liquor Law Violations		1	1	0
Concord College Security	TOTAL	5	5	0
DNR - 4 - Mercer				
Drug/Narcotic Violations	_	1	1	0
Driving Under The Influence		1	1	0
All Other Offenses		30	25	5
DNR - 4 - Mercer	TOTAL	32	27	5

		# of ARRESTS	Adult Arrests	Juvenile Arrests
Matoaka PD				
Aggravated Assault		2	2	0
Simple Assault		5	5	0
Intimidation		2	2	0
Counterfeiting/Forge	ery	1	1	0
Destruction/Damage	/Vandalism of Property	5	5	0
Drug/Narcotic Violati	ions	5	5	0
Drug Equipment Vio	lations	1	1	0
Weapon Law Violation	ons	2	2	0
Disorderly Conduct		3	3	0
Driving Under The Ir	nfluence	17	17	0
Drunkenness		2	2	0
Liquor Law Violations		1	1	0
All Other Offenses		5	5	0
Others		1	1	0
Matoaka PD	TOTAL	52	52	0

		# of ARRESTS	Adult Arrests	Juvenile Arrests
Mercer Co SO		-		
Murder and Nonneglig	ent Manslaughter	2	2	0
Sexual Assault With A		1	1	0
Forcible Fondling	•	1	1	0
Statutory Rape		1	1	0
Aggravated Assault		54	51	3
Simple Assault		201	195	6
Intimidation		44	43	1
Kidnaping/Abduction		2	2	0
Robbery		8	8	0
Arson		3	3	0
Burglary/Breaking & E	nterina	38	35	3
Counterfeiting/Forgery		27	27	0
Destruction/Damage/\		13	12	1
False Pretenses/Swind	· · ·	33	33	0
Impersonation	a.o, coc	2	2	0
Welfare Fraud		1	1	0
Wire Fraud		1	1	0
Shoplifting		36	34	2
Theft From Building		10	10	0
	ated Machine or Device	3	3	0
Theft From Motor Veh		1	1	0
Theft of Motor Vehicle		4	4	0
Motor Vehicle Theft	. 4.16,7.10000001100	9	9	0
Stolen Property Offens	ses	5	5	0
Drug/Narcotic Violation		83	83	0
Weapon Law Violation		10	9	1
Bad Checks	.•	305	304	1
Disorderly Conduct		31	29	2
Driving Under The Infl	uence	97	95	2
Drunkenness	401100	6	6	0
Family Offenses (Nonv	violent)	5	5	0
Liquor Law Violations	· ioioni,	28	23	5
Runaway		3	0	3
Trespass of Real Prop	perty	18	17	1
All Other Offenses	,,	302	297	5
Others		9	9	0
Mercer Co SO	TOTAL	1,397	1,361	36

		# of ARRESTS	Adult Arrests	Juvenile Arrests
Princeton PD		-		
Forcible Rape		2	2	0
Forcible Fondling		2	2	0
Incest		2	2	0
Aggravated Assault		15	14	1
Simple Assault		64	64	0
Intimidation		15	15	0
Robbery		5	5	0
Arson		1	1	0
Burglary/Breaking &	Entering	8	6	2
Counterfeiting/Forge		12	12	0
Destruction/Damage	Vandalism of Property	7	7	0
False Pretenses/Swi	ndle/Confidence Game	2	2	0
Shoplifting		31	30	1
Theft From Building		1	1	0
Theft From Coin Ope	erated Machine or Device	1	1	0
Theft From Motor Ve	hicle	3	3	0
Motor Vehicle Theft		2	2	0
Stolen Property Offe	nses	1	1	0
Drug/Narcotic Violati	ons	32	31	1
Prostitution		6	6	0
Weapon Law Violation	ons	3	3	0
Bad Checks		3	3	0
Curfew/Loitering/Vag	rancy Violations	5	0	5
Disorderly Conduct		95	92	3
Driving Under The In	fluence	40	39	1
Family Offenses (Nonviolent)		2	2	0
Liquor Law Violations	3	45	37	8
Runaway		1	0	1
Trespass of Real Pro	perty	10	8	2
All Other Offenses		155	108	47
Others		16	16	0
Princeton PD	TOTAL	587	515	72

		# of ARRESTS	Adult Arrests	Juvenile Arrests
Princeton SP				
Murder and Nonnegligent Manslaughter		1	1	0
Sexual Assault With An Ol		1	0	1
Aggravated Assault	•	11	11	0
Simple Assault		53	49	4
Intimidation		8	7	1
Robbery		2	2	0
Burglary/Breaking & Enter	ing	9	9	0
Counterfeiting/Forgery		3	3	0
Destruction/Damage/Vand	lalism of Property	7	6	1
False Pretenses/Swindle/0		4	4	0
Shoplifting		36	33	3
Motor Vehicle Theft		3	3	0
Stolen Property Offenses		1	1	0
Drug/Narcotic Violations		10	10	0
Weapon Law Violations		2	2	0
Disorderly Conduct		1	1	0
Driving Under The Influence	ce	40	40	0
Drunkenness		3	3	0
Liquor Law Violations		1	1	0
Trespass of Real Property	,	3	3	0
All Other Offenses		19	19	0
Others		11	11	0
Princeton SP	TOTAL	229	219	10
tf So Regional Drug	& Vic			
Drug/Narcotic Violations		17	17	0
tf So Regional Drug & Vid	CrirTOTAL	17	17	0
Turnpike - Mercer				
Intimidation		1	1	0
Drug/Narcotic Violations	Drug/Narcotic Violations		4	0
Driving Under The Influence		10	10	0
All Other Offenses		3	3	0
Turnpike - Mercer	TOTAL	18	18	0
Mercer County	TOTAL	2,889	2,728	161
Mineral Count	tv			

			_	
		# of ARRESTS	Adult Arrests	Juvenile Arrests
DNR - 2 - Mineral		_	_	
Simple Assault		1	1	0
Intimidation		1	1	0
Drug/Narcotic Violation	S	1	1	0
Driving Under The Influ	ience	1	1	0
All Other Offenses		65	65	0
DNR - 2 - Mineral	TOTAL	69	69	0
Kevser PD				
Aggravated Assault		7	6	1
Simple Assault		23	17	6
Intimidation		2	2	0
Robbery		2	2	0
Burglary/Breaking & Entering		13	8	5
Destruction/Damage/Va	andalism of Property	9	4	5
False Pretenses/Swind	le/Confidence Game	2	2	0
Shoplifting		8	6	2
Theft From Building		2	2	0
Theft From Motor Vehic	cle	2	1	1
Motor Vehicle Theft		1	0	1
Drug/Narcotic Violation	S	38	34	4
Disorderly Conduct		14	14	0
Driving Under The Influ	ience	30	30	0
Drunkenness		12	12	0
Liquor Law Violations		21	19	2
All Other Offenses		6	3	3
Others		2	2	0
Keyser PD	TOTAL	194	164	30

		# of ARRESTS	Adult Arrests	Juvenile Arrests
Kevser SP				
Forcible Sodomy		1	1	0
Aggravated Assault		15	15	0
Simple Assault		32	32	0
Intimidation		6	6	0
Arson		1	1	0
Burglary/Breaking & Ente	ring	5	3	2
Counterfeiting/Forgery		3	3	0
Destruction/Damage/Van	dalism of Property	5	5	0
False Pretenses/Swindle/	Confidence Game	21	21	0
Shoplifting		26	26	0
Motor Vehicle Theft		1	1	0
Stolen Property Offenses		4	4	0
Drug/Narcotic Violations		12	12	0
Weapon Law Violations		1	1	0
Bad Checks		4	4	0
Driving Under The Influen	ice	24	24	0
Drunkenness		1	1	0
Family Offenses (Nonviol		3	3	0
Trespass of Real Property	у	5 28	5	0
All Other Offenses		4	28 4	0
Others		-	•	0
Keyser SP	TOTAL	202	200	2
Mineral Co SO				
Murder and Nonnegligent	Manslaughter	1	1	0
Aggravated Assault		6	6	0
Simple Assault		22	22	0
Burglary/Breaking & Ente	ring	3	3	0
Counterfeiting/Forgery		2	2	0
False Pretenses/Swindle/	Confidence Game	4	4	0
Theft From Building		1	1	0
Stolen Property Offenses		4	4	0
Drug/Narcotic Violations		5	5	0
Weapon Law Violations		2	2	0
Driving Under The Influen	ice	30	30	0
Drunkenness		1	1	0
Trespass of Real Property	у	1	1	0
All Other Offenses		16	16	0
Others		1	1	0
Mineral Co SO	TOTAL	99	99	0
Piedmont PD				
Simple Assault		1	1	0
Liquor Law Violations		1	1	0
Piedmont PD	TOTAL	2	2	0

		# of ARRESTS	Adult Arrests	Juvenile Arrests
Potomac State Collect	ae Po	_		
Aggravated Assault		4	4	0
Simple Assault		3	3	0
Intimidation		1	1	0
Burglary/Breaking & Enterir	ng	3	0	3
Counterfeiting/Forgery		2	2	0
Destruction/Damage/Vanda	alism of Property	3	3	0
False Pretenses/Swindle/C	onfidence Game	3	3	0
Theft From Building		2	2	0
Stolen Property Offenses		5	5	0
Drug/Narcotic Violations		11	10	1
Drunkenness		6	6	0
Liquor Law Violations		11	11	0
Trespass of Real Property		1	1	0
All Other Offenses		1	1	0
Potomac State College Po	lice TOTAL	56	52	4
Mineral County	TOTAL	622	586	36
Mingo Count	У			
DNR - 5 - Mingo				
Weapon Law Violations		1	0	1
All Other Offenses		103	94	5
DNR - 5 - Mingo	TOTAL	104	94	6
Gilbert SP				
Aggravated Assault		16	16	0
Simple Assault		13	13	0
Intimidation		1	1	0
Burglary/Breaking & Entering	ng	5	5	0
Destruction/Damage/Vanda		9	3	6
Theft From Building		1	1	0
Motor Vehicle Theft		2	2	0
Drug/Narcotic Violations		14	14	0
Disorderly Conduct		1	1	0
Driving Under The Influence	Э	3	3	0
Drunkenness	-	2	2	0
All Other Offenses		2	2	0
Others		4	4	0
Gilbert SP	TOTAL	73	67	6

		# of ARRESTS	Adult Arrests	Juvenile Arrests
Mingo Co SO				
Simple Assault		25	25	0
Intimidation		5	5	0
Driving Under The Infl	luence	52	52	0
Mingo Co SO	TOTAL	82	82	0
Williamson PD				
Forcible Fondling		2	2	0
Aggravated Assault		9	9	0
Simple Assault		29	28	1
Burglary/Breaking & E	Entering	9	6	3
Counterfeiting/Forgery	y	2	2	0
Destruction/Damage/Vandalism of Property		4	4	0
Credit Card/Automatic	Teller Fraud	1	1	0
Wire Fraud		2	2	0
Theft From Motor Veh	nicle	1	1	0
Theft of Motor Vehicle	Parts/Accessories	1	1	0
Motor Vehicle Theft		2	2	0
Drug/Narcotic Violatio	ns	33	33	0
Weapon Law Violations		1	1	0
Disorderly Conduct		5	5	0
Driving Under The Influence		23	23	0
Drunkenness		3	3	0
All Other Offenses		12	12	0
Others		7	7	0
Williamson PD	TOTAL	146	142	4

			# of ARRESTS	Adult Arrests	Juvenile Arrests
Williamso	on SP				
Statutory F			1	1	0
Aggravated			5	5	0
Simple Ass			14	14	0
Intimidation			1	1	0
Kidnaping/	'Abduction		1	1	0
	reaking & Enteri	ng	8	7	1
	ting/Forgery		3	3	0
		alism of Property	1	0	1
False Prete	enses/Swindle/C	onfidence Game	2	2	0
Impersona	tion		1	1	0
Theft of Mo	otor Vehicle Part	s/Accessories	2	2	0
Motor Vehi	icle Theft		1	1	0
Stolen Pro	perty Offenses		2	2	0
	otic Violations		7	6	1
-	der The Influenc	e	9	8	1
Drunkenne			8	8	0
All Other C	Offenses		10	9	1
Others			4	4	0
Williamson S	SP	TOTAL	80	75	5
Mingo	County	TOTAL	485	460	21
Mononga	ilia Count	у			
	Monongalia	<u>1</u>			_
	perty Offenses		1	1	0
=	aw Violations		5	5	0
All Other C			103	93	8
DNR - 1 - Mo	nongalia	TOTAL	109	99	8
FIRE MAR	RSHAL - Mo	<u>nonc</u>	_		
Arson			1	1	0
FIRE MARSH	IAL - Monong	alia TOTAL	1	1	0
<u>Granville</u>					
Aggravated			1	0	1
Simple Ass			1	1	0
All Other C			2	0	2
Granville PD		TOTAL	4	1	3

	# of ARRESTS	Adult Arrests	Juvenile Arrests
Monongalia Co SO			
Murder and Nonnegligent Manslaughter	2	0	2
Forcible Fondling	1	1	0
Aggravated Assault	9	8	1
Simple Assault	41	33	8
Intimidation	4	4	0
Kidnaping/Abduction	1	1	0
Robbery	11	10	1
Arson	1	1	0
Burglary/Breaking & Entering	1	0	1
Counterfeiting/Forgery	2	2	0
Destruction/Damage/Vandalism of Property	6	6	0
False Pretenses/Swindle/Confidence Game	5	5	0
Credit Card/Automatic Teller Fraud	1	1	0
Shoplifting	10	7	3
Theft From Building	5	2	3
Motor Vehicle Theft	7	4	3
Stolen Property Offenses	4	3	1
Drug/Narcotic Violations	11	11	0
Weapon Law Violations	4	4	0
Bad Checks	1	1	0
Disorderly Conduct	2	1	1
Driving Under The Influence	161	161	0
Liquor Law Violations	7	7	0
Runaway	2	0	2
Trespass of Real Property	1	1	0
All Other Offenses	50	48	2
Others	7	7	0
Monongalia Co SO TOTAL	357	329	28

		# of ARRESTS	Adult Arrests	Juvenile Arrests
Morgantown PD		_		
Forcible Rape		2	1	1
Forcible Fondling		1	1	0
Aggravated Assault		44	36	8
Simple Assault		63	50	13
Intimidation		7	6	1
Robbery		3	3	0
Arson		3	0	3
Burglary/Breaking & Er	ntering	7	3	4
Counterfeiting/Forgery		22	22	0
Destruction/Damage/Va	andalism of Property	27	26	1
False Pretenses/Swind	le/Confidence Game	22	21	1
Credit Card/Automatic	Teller Fraud	1	1	0
Impersonation		2	2	0
Shoplifting		129	84	45
Theft From Building		17	12	5
Theft From Motor Vehic	cle	3	2	1
Theft of Motor Vehicle	Theft of Motor Vehicle Parts/Accessories		2	0
Motor Vehicle Theft		3	3	0
Stolen Property Offens	es	4	4	0
Drug/Narcotic Violation	S	29	21	8
Drug Equipment Violati	ions	1	0	1
Weapon Law Violations	3	5	3	2
Bad Checks		2	2	0
Curfew/Loitering/Vagra	ncy Violations	5	0	5
Disorderly Conduct		159	154	5
Driving Under The Influ	ience	110	108	2
Drunkenness		28	28	0
Liquor Law Violations		411	396	15
Runaway		10	0	10
Trespass of Real Prope	erty	8	7	1
All Other Offenses		85	52	33
Others		6	6	0
Morgantown PD	TOTAL	1,221	1,056	165

		# of ARRESTS	Adult Arrests	Juvenile Arrests
Morgantown SP		_		
Forcible Rape		2	1	1
Forcible Fondling		1	1	0
Aggravated Assault		6	6	_
		99	91	0
Simple Assault			_	8
Intimidation		7	7	0
Arson		1	1	0
Burglary/Breaking & Entering		6	5	1
Counterfeiting/Forgery		4	4	0
Destruction/Damage/Vandalis		27	19	8
False Pretenses/Swindle/Con	ifidence Game	8	8	0
Shoplifting		66	45	21
Theft From Building		2	2	0
Theft From Motor Vehicle		1	0	1
Motor Vehicle Theft		9	7	2
Stolen Property Offenses		1	0	1
Drug/Narcotic Violations		23	19	4
Weapon Law Violations		1	1	0
Bad Checks		2	2	0
Driving Under The Influence		78	76	2
Drunkenness		3	3	0
Family Offenses (Nonviolent)		3	3	0
Liquor Law Violations		6	3	3
Trespass of Real Property		8	6	2
All Other Offenses		41	37	4
Others		11	7	4
Morgantown SP	TOTAL	416	354	62
Star City PD				
Simple Assault		1	1	0
Destruction/Damage/Vandalis	sm of Property	2	2	0
Theft From Building		1	1	0
Motor Vehicle Theft		2	0	2
Stolen Property Offenses		1	1	0
Drug/Narcotic Violations		1	1	0
Disorderly Conduct		3	3	0
Driving Under The Influence		14	14	0
Drunkenness		5	5	0
All Other Offenses		2	2	0
Others		1	1	0
	TOTAL	-		_
Star City PD	TOTAL	33	31	2
tf Monongalia Valley D	<u> Dru</u>	F	F	•
Drug/Narcotic Violations		5	5	0
tf Monongalia Valley Drug	TOTAL	5	5	0

	# of ARRESTS	Adult Arrests	Juvenile Arrests
West Virginia University -			
Aggravated Assault	1	1	0
Simple Assault	7	7	0
Destruction/Damage/Vandalism of Property	ty 12	12	0
False Pretenses/Swindle/Confidence Gam	ne 3	3	0
Theft From Building	10	10	0
Drug/Narcotic Violations	75	75	0
Disorderly Conduct	30	30	0
Driving Under The Influence	12	12	0
Drunkenness	38	38	0
Liquor Law Violations	293	289	4
Trespass of Real Property	1	1	0
All Other Offenses	3	3	0
West Virginia University -PolicTOTAL	485	481	4
Westover PD			
Aggravated Assault	9	7	2
Simple Assault	20	17	3
Robbery	8	7	1
Burglary/Breaking & Entering	2	2	0
Counterfeiting/Forgery	1	1	0
Destruction/Damage/Vandalism of Property	ty 3	0	3
Shoplifting	12	9	3
Motor Vehicle Theft	2	2	0
Weapon Law Violations	1	1	0
Bad Checks	1	1	0
Disorderly Conduct	4	3	1
Driving Under The Influence	9	9	0
Drunkenness	3	3	0
Trespass of Real Property	1	1	0
All Other Offenses	9	7	2
Others	7	6	1
Westover PD TOTAL	92	76	16
Monongalia County TOTAL	2,723	2,433	288
Monroe County			
Alderson PD			
Statutory Rape	1	1	0
Counterfeiting/Forgery	1	1	0
Motor Vehicle Theft	1	1	0
Alderson PD TOTAL	3	3	0
/ IIII III	•	3	•

		# of ARRESTS	Adult Arrests	Juvenile Arrests
DNR - 4 - Monroe		_	_	
Drug/Narcotic Violations		3	3	0
All Other Offenses		16	15	1
DNR - 4 - Monroe	TOTAL	19	18	1
Monroe Co SO				
Aggravated Assault		5	5	0
Simple Assault		6	6	0
Intimidation		1	1	0
Theft of Motor Vehicle Parts/	Accessories	1	1	0
Motor Vehicle Theft		1	1	0
Weapon Law Violations		1	1	0
Trespass of Real Property		1	1	0
Monroe Co SO	TOTAL	16	16	0
Union SP				
Aggravated Assault		5	5	0
Simple Assault		5	5	0
Intimidation		1	1	0
Robbery		1	1	0
Counterfeiting/Forgery		1	1	0
Theft From Building		1	1	0
Driving Under The Influence		9	9	0
All Other Offenses		1	1	0
Others		1	1	0
Union SP	TOTAL	25	25	0
Monroe County	TOTAL	63	62	1

		# of ARRESTS	Adult Arrests	Juvenile Arrests
Berkelev Springs S	P	_		
Forcible Fondling		1	0	1
Statutory Rape		2	2	0
Aggravated Assault		4	2	2
Simple Assault		10	10	0
Intimidation		7	5	2
Counterfeiting/Forgery		3	2	1
Destruction/Damage/Var	ndalism of Property	4	4	0
False Pretenses/Swindle	/Confidence Game	1	1	0
Shoplifting		2	2	0
Stolen Property Offenses	3	1	1	0
Drug/Narcotic Violations		6	4	2
Pornography/Obscene M	laterial	2	2	0
Weapon Law Violations		1	1	0
Disorderly Conduct		1	1	0
Drunkenness		2	2	0
Liquor Law Violations		5	5	0
Trespass of Real Proper	ty	2	2	0
All Other Offenses		16	10	6
Others		2	1	1
Berkeley Springs SP	TOTAL	72	57	15
DNR - 2 - Morgan				
False Pretenses/Swindle	/Confidence Game	3	3	0
All Other Offenses		30	30	0
DNR - 2 - Morgan	TOTAL	33	33	0

		# of ARRESTS	Adult Arrests	Juvenile Arrests
Morgan Co SO				
Forcible Rape		2	2	0
Aggravated Assault		3	3	0
Simple Assault		11	10	1
Intimidation		4	4	0
Kidnaping/Abduction		2	2	0
Robbery		1	1	0
Burglary/Breaking & Entering		1	1	0
Counterfeiting/Forgery		1	1	0
Destruction/Damage/Vandalisi	m of Property	3	3	0
False Pretenses/Swindle/Conf		1	1	0
Shoplifting		2	1	1
Stolen Property Offenses		2	2	0
Drug/Narcotic Violations		5	4	1
Bad Checks		5	5	0
Disorderly Conduct		2	2	0
Driving Under The Influence		62	62	0
Liquor Law Violations		2	2	0
Runaway		1	0	1
Trespass of Real Property		2	2	0
All Other Offenses		20	19	1
Others		3	3	0
Morgan Co SO	TOTAL	135	130	5
Morgan County	TOTAL	240	220	20
NICHOLAS County				
Central WV Drug		•	•	
Drug/Narcotic Violations		3	3	0
Central WV Drug	TOTAL	3	3	0
DNR - 3 - Nicholas				
Drug/Narcotic Violations		1	1	0
All Other Offenses		41	37	4
DNR - 3 - Nicholas	TOTAL	42	38	4
FIRE MARSHAL - NICH	<u>OL</u>			
Arson		1	1	0
FIRE MARSHAL - NICHOLAS	TOTAL	1	1	0

		# of ARRESTS	Adult Arrests	Juvenile Arrests
Nicholas Co SO				
Murder and Nonneglige	nt Manslaughter	3	3	0
Forcible Rape	J	1	1	0
Aggravated Assault		18	17	1
Simple Assault		81	81	0
Intimidation		7	7	0
Robbery		2	2	0
Burglary/Breaking & Ent	erina	14	14	0
Counterfeiting/Forgery	3	8	8	0
Destruction/Damage/Va	ndalism of Property	4	4	0
False Pretenses/Swindle		8	8	0
Shoplifting		18	17	1
Theft From Building		6	6	0
Theft From Motor Vehic	le	2	2	0
Theft of Motor Vehicle F		2	2	0
Motor Vehicle Theft		4	3	1
Stolen Property Offense	·s	3	3	0
Drug/Narcotic Violations		39	39	0
Weapon Law Violations		4	4	0
Bad Checks		94	94	0
Driving Under The Influe	ence	41	41	0
Drunkenness		3	3	0
Family Offenses (Nonvi	olent)	2	2	0
Liquor Law Violations	,	6	3	3
Trespass of Real Prope	rty	8	7	1
All Other Offenses	,	96	96	0
Others		17	17	0
Nicholas Co SO	TOTAL	491	484	7
Richwood PD				
Simple Assault		1	1	0
Destruction/Damage/Va	ndalism of Property	1	1	0
Shoplifting		3	3	0
Theft From Building		2	2	0
Drug/Narcotic Violations	;	3	3	0
Disorderly Conduct		8	8	0
Driving Under The Influence	ence	11	11	0
Drunkenness		65	65	0
Liquor Law Violations		1	1	0
All Other Offenses		1	1	0
Richwood PD	TOTAL	96	96	0

		# of ARRESTS	Adult Arrests	Juvenile Arrests
Richwood SP				
Murder and Nonneglige	ent Manslaughter	1	1	0
Simple Assault		1	1	0
Destruction/Damage/Va	andalism of Property	1	1	0
False Pretenses/Swind	le/Confidence Game	2	2	0
Shoplifting		1	1	0
Drug/Narcotic Violation	S	6	6	0
Drunkenness		4	4	0
Liquor Law Violations		1	1	0
All Other Offenses		3	3	0
Richwood SP	TOTAL	20	20	0
Summersville PD				
Simple Assault		14	13	1
Intimidation		4	4	0
Arson		1	1	0
Burglary/Breaking & Er	ntering	9	3	6
Counterfeiting/Forgery		6	6	0
Destruction/Damage/Va	andalism of Property	3	2	1
False Pretenses/Swind	le/Confidence Game	8	8	0
Shoplifting		42	34	8
Theft From Building		1	1	0
Theft From Motor Vehice	cle	1	1	0
Motor Vehicle Theft		5	4	1
Stolen Property Offens	es	5	4	1
Drug/Narcotic Violation	S	55	52	3
Drug Equipment Violati	ons	1	1	0
Weapon Law Violations	5	1	1	0
Driving Under The Influ	ience	28	28	0
Drunkenness		60	60	0
Liquor Law Violations		14	14	0
Trespass of Real Prope	erty	2	2	0
All Other Offenses		5	5	0
Others		4	3	1
Summersville PD	TOTAL	269	247	22

		# of ARRESTS	Adult Arrests	Juvenile Arrests
Summersville SP				
Forcible Fondling		2	2	0
Aggravated Assault		5	5	0
Simple Assault		5	4	1
Arson		1	1	0
Burglary/Breaking & Enter	ring	2	2	0
Counterfeiting/Forgery		3	3	0
Destruction/Damage/Vand	dalism of Property	1	1	0
False Pretenses/Swindle/6	Confidence Game	2	2	0
Purse-snatching		1	1	0
Theft From Motor Vehicle		1	1	0
Motor Vehicle Theft		3	3	0
Drug/Narcotic Violations		7	7	0
Driving Under The Influen	ce	10	9	1
Liquor Law Violations		3	3	0
All Other Offenses		9	9	0
Summersville SP	TOTAL	55	53	2
Nicholas County	TOTAL	977	942	35
Ohio Coun	ty			
Bethlehem PD				
Simple Assault		3	3	0
Driving Under The Influen	ce	3	3	0
All Other Offenses		4	4	0
Bethlehem PD	TOTAL	10	10	0
DNR - 1 - Ohio				
Weapon Law Violations		1	1	0
All Other Offenses		20	17	3
DNR - 1 - Ohio	TOTAL	21	18	3

		# of ARRESTS	Adult Arrests	Juvenile Arrests
Ohio Co SO		<u></u>		
Aggravated Assault		11	11	0
Simple Assault		40	39	1
Intimidation		6	6	0
Kidnaping/Abduction		1	1	0
Burglary/Breaking & Enter	ing	2	1	1
Counterfeiting/Forgery		3	3	0
Destruction/Damage/Vand	dalism of Property	1	1	0
Shoplifting		1	1	0
Motor Vehicle Theft		2	0	2
Stolen Property Offenses		2	2	0
Drug/Narcotic Violations		15	13	2
Prostitution		6	5	1
Weapon Law Violations		3	3	0
Bad Checks		1	1	0
Driving Under The Influen	ce	92	90	2
Liquor Law Violations		9	3	6
Runaway		1	0	1
Trespass of Real Property	,	1	1	0
All Other Offenses		93	92	1
Others		1	1	0
Ohio Co SO	TOTAL	291	274	17
tf Ohio Vallev Drug 8	R Via			
Drug/Narcotic Violations	X VIO	9	9	0
tf Ohio Valley Drug & Vio	CrimTOTAL	9	9	0
Wheeling SP		4	4	•
Forcible Fondling		1	1	0
Statutory Rape		2	2	0
Aggravated Assault		3	3	0
Simple Assault		5	5	0
Intimidation	L P. (D. (1	1	0
Destruction/Damage/Vand	alism of Property	3	3	0
Stolen Property Offenses		3	3	0
Drug/Narcotic Violations		14	14	0
Drug Equipment Violations		1	1	0
Driving Under The Influence	ce	7	7	0
All Other Offenses		32	32	0
Wheeling SP	TOTAL	72	72	0
Ohio County	TOTAL	403	383	20
Pendleton Coun	tv			

		# of ARRESTS	Adult Arrests	Juvenile Arrests
DNR - 2 - Pendleton				
All Other Offenses		56	53	3
DNR - 2 - Pendleton	TOTAL	56	53	3
Franklin SP				
Forcible Fondling		1	0	1
Aggravated Assault		4	4	0
Simple Assault		28	27	1
Intimidation		4	4	0
Burglary/Breaking & Entering		1	1	0
Destruction/Damage/Vandalis	m of Property	2	2	0
False Pretenses/Swindle/Conf	idence Game	4	4	0
Theft From Building		1	1	0
Motor Vehicle Theft		2	2	0
Drug/Narcotic Violations		9	7	2
Weapon Law Violations		2	2	0
Driving Under The Influence		16	16	0
Drunkenness		1	1	0
Family Offenses (Nonviolent)		1	1	0
Liquor Law Violations		8	6	2
All Other Offenses		18	12	6
Franklin SP	TOTAL	102	90	12
Pendleton Co SO				
Disorderly Conduct		1	1	0
Pendleton Co SO	TOTAL	1	1	0
Pendleton County	TOTAL	159	144	15
Pleasants County				
DNR - 6 - Pleasants				
Driving Under The Influence		1	1	0
All Other Offenses		26	25	1
DNR - 6 - Pleasants	TOTAL	27	26	1
Pleasants Co SO				
Simple Assault		1	1	0
Driving Under The Influence		8	8	0
Family Offenses (Nonviolent)		2	2	0
All Other Offenses		3	3	0
Pleasants Co SO	TOTAL	14	14	0

		# of ARRESTS	Adult Arrests	Juvenile Arrests
St Marvs PD		<u></u>		
Aggravated Assault		4	4	0
Simple Assault		5	5	0
Intimidation		1	1	0
Burglary/Breaking & Enterin	a	2	1	1
Counterfeiting/Forgery	5	2	2	0
False Pretenses/Swindle/Co	onfidence Game	2	2	0
Theft From Building		1	1	0
Drug/Narcotic Violations		4	4	0
Weapon Law Violations		1	1	0
Driving Under The Influence	•	17	17	0
Liquor Law Violations		1	1	0
All Other Offenses		2	2	0
Others		2	2	0
St Marys PD	TOTAL	44	43	1
St Marys SP				
Sexual Assault With An Obj	ect	1	1	0
Forcible Fondling	001	1	1	0
Aggravated Assault		2	2	0
Simple Assault		6	6	0
Drug/Narcotic Violations		7	7	0
Weapon Law Violations		1	1	0
Bad Checks		2	2	0
Driving Under The Influence	;	3	3	0
Family Offenses (Nonviolen	t)	1	1	0
Liquor Law Violations		6	5	1
All Other Offenses		3	3	0
St Marys SP	TOTAL	33	32	1
Pleasants County	TOTAL	118	115	3
Pocahontas County	/			
DNR - 3 - Pocahontas				
All Other Offenses		29	24	5
DNR - 3 - Pocahontas	TOTAL	29	24	5
Marlinton PD				
Aggravated Assault		3	3	0
Simple Assault		6	6	0
Destruction/Damage/Vanda	lism of Property	2	2	0
Driving Under The Influence		4	4	0
Liquor Law Violations		4	4	0
All Other Offenses		1	1	0
Marlinton PD	TOTAL	20	20	0

	# of ARRESTS	Adult Arrests	Juvenile Arrests
Marlinton SP	_		•
Aggravated Assault	6	6	0
Simple Assault	23	23	0
Intimidation	5	5	0
Burglary/Breaking & Entering	3	3	0
Destruction/Damage/Vandalism of Property	1	1	0
False Pretenses/Swindle/Confidence Game	1	1	0
Theft From Building	4	4	0
Motor Vehicle Theft	3	3	0
Drug/Narcotic Violations	24	21	3
Weapon Law Violations	1	1	0
Bad Checks	1	1	0
Disorderly Conduct	1	1	0
Driving Under The Influence	16	16	0
Liquor Law Violations	7	6	1
Trespass of Real Property	1	1	0
All Other Offenses	1	1	0
Others	2	2	0
Marlinton SP TOTAL	100	96	4
Pocahontas Co SO			
Aggravated Assault	4	4	0
Simple Assault	29	29	0
Intimidation	1	1	0
Burglary/Breaking & Entering	9	7	2
Destruction/Damage/Vandalism of Property	2	2	0
Shoplifting	1	1	0
Drug/Narcotic Violations	10	9	1
Driving Under The Influence	26	26	0
Family Offenses (Nonviolent)	1	1	0
Liquor Law Violations	5	4	1
All Other Offenses	4	4	0
Others	1	1	0
Pocahontas Co SO TOTAL	93	89	4
Pocahontas County TOTAL	242	229	13
PRESTON County			
Albright PD			
Driving Under The Influence	1	1	0
Albright PD TOTAL	1	1	0

		# of ARRESTS	Adult Arrests	Juvenile Arrests
DNR - 1 - Preston		_		
False Pretenses/Swind	dle/Confidence Game	2	2	0
Weapon Law Violation	S	7	7	0
All Other Offenses		66	58	8
DNR - 1 - Preston	TOTAL	75	67	8
Kingwood PD				
Simple Assault		2	2	0
Destruction/Damage/V	andalism of Property	2	2	0
Theft From Motor Vehi	icle	2	2	0
Driving Under The Influ	uence	3	3	0
Kingwood PD	TOTAL	9	9	0
Kingwood SP				
Forcible Fondling		1	1	0
Aggravated Assault		1	1	0
Simple Assault		22	22	0
Intimidation		2	2	0
Burglary/Breaking & Er	ntering	1	1	0
Counterfeiting/Forgery		1	1	0
Destruction/Damage/V	andalism of Property	2	2	0
Theft of Motor Vehicle	Parts/Accessories	1	1	0
Drug/Narcotic Violation	าร	4	4	0
Driving Under The Influ	uence	30	30	0
Family Offenses (Nonv	violent)	1	1	0
All Other Offenses		10	10	0
Others		1	1	0
Kingwood SP	TOTAL	77	77	0

	# of ARRESTS	Adult Arrests	Juvenile Arrests
Preston Co SO	<u> </u>		
Forcible Rape	1	1	0
Aggravated Assault	13	13	0
Simple Assault	28	27	1
Intimidation	7	7	0
Burglary/Breaking & Entering	1	1	0
Counterfeiting/Forgery	5	5	0
Destruction/Damage/Vandalism of Pro	erty 4	4	0
False Pretenses/Swindle/Confidence G		5	0
Motor Vehicle Theft	3	3	0
Stolen Property Offenses	2	2	0
Drug/Narcotic Violations	9	8	1
Weapon Law Violations	1	1	0
Bad Checks	20	20	0
Driving Under The Influence	64	64	0
Drunkenness	1	1	0
Family Offenses (Nonviolent)	1	1	0
Trespass of Real Property	1	1	0
All Other Offenses	43	43	0
Others	6	6	0
Preston Co SO TOTA	_ 215	213	2
Rowlesburg PD			
Simple Assault	2	2	0
Destruction/Damage/Vandalism of Pro	ertv 1	1	0
Drug/Narcotic Violations	2	2	0
Driving Under The Influence	11	11	0
Liquor Law Violations	1	1	0
All Other Offenses	4	4	0
Rowlesburg PD TOTA	_ 21	21	0
Terra Alta PD			
Aggravated Assault	2	1	1
Simple Assault	3	3	0
Destruction/Damage/Vandalism of Pro		2	0
Terra Alta PD TOTA		<u>-</u> 6	1
Preston County TOTA	L 405	394	11
Putnam County			
DNR - 5 - Putnam			
Simple Assault	1	1	0
Drug/Narcotic Violations	3	2	1
All Other Offenses	93	86	6
DNR - 5 - Putnam TOTA		89	7

		# of ARRESTS	Adult Arrests	Juvenile Arrests
Hurricane PD		_		
Aggravated Assault		3	3	0
Simple Assault		3	3	0
Intimidation		2	2	0
Kidnaping/Abduction		2	2	0
Burglary/Breaking & E	-ntering	1	1	0
Destruction/Damage/		8	8	0
	dle/Confidence Game	1	1	0
Theft From Building	alo, cominacinos camo	1	1	0
	rated Machine or Device	2	2	0
Theft of Motor Vehicle		1	_ 1	0
Motor Vehicle Theft	7 410/7 (0000001100	1	1	0
Stolen Property Offen	ses	1	1	0
Drug/Narcotic Violatio		8	8	0
Weapon Law Violation		2	2	0
Disorderly Conduct	10	_ 1	_ 1	0
Driving Under The Inf	luence	17	17	0
Drunkenness	1401100	2	2	0
All Other Offenses		6	- 6	0
Hurricane PD	TOTAL	62	62	0
Trufficarie i D	TOTAL	02	02	· ·
Putnam Co SO				
Forcible Fondling		3	3	0
Aggravated Assault		12	12	0
Simple Assault		112	112	0
Intimidation		19	19	0
Burglary/Breaking & E	Entering	5	5	0
Counterfeiting/Forger	y	1	1	0
Destruction/Damage/	Vandalism of Property	24	24	0
False Pretenses/Swin	dle/Confidence Game	2	2	0
Theft From Motor Veh	nicle	6	6	0
Motor Vehicle Theft		3	3	0
Stolen Property Offen	ses	3	3	0
Drug/Narcotic Violatio	ons	1	1	0
Drug Equipment Viola	ations	2	2	0
Weapon Law Violation	ns	3	3	0
Bad Checks		13	13	0
Disorderly Conduct		2	2	0
Driving Under The Inf	luence	88	88	0
Drunkenness		3	3	0
Family Offenses (Non	violent)	1	1	0
Trespass of Real Prop		6	6	0
All Other Offenses		28	27	1
Others		7	7	0
Putnam Co SO	TOTAL	344	343	1

		# of ARRESTS	Adult Arrests	Juvenile Arrests
Teavs Valley SP		<u> </u>		
Aggravated Assault		3	3	0
Simple Assault		8	8	0
Intimidation		1	1	0
Burglary/Breaking & En	tering	1	1	0
Counterfeiting/Forgery		1	1	0
False Pretenses/Swind	le/Confidence Game	1	1	0
Shoplifting		10	9	1
Motor Vehicle Theft		1	1	0
Stolen Property Offense	es	1	1	0
Drug/Narcotic Violation		13	12	1
Operating/Promoting/A		1	1	0
Driving Under The Influ	-	12	12	0
Drunkenness		3	3	0
Liquor Law Violations		5	5	0
Trespass of Real Prope	erty	1	1	0
All Other Offenses	•	14	12	2
Others		4	4	0
Teays Valley SP	TOTAL	80	76	4
Winfield PD				
Aggravated Assault		1	0	1
Simple Assault		4	3	1
Intimidation		1	0	1
Destruction/Damage/Va	andalism of Property	1	1	0
Shoplifting		1	1	0
Theft From Building		2	0	2
Motor Vehicle Theft		1	0	1
Drug/Narcotic Violations		1	0	1
Trespass of Real Prope	erty	2	2	0
All Other Offenses		3	2	1
Others		1	1	0
Winfield PD	TOTAL	18	10	8

			# of ARRESTS	Adult Arrests	Juvenile Arrests
Winfield S	SP				
	d Nonnegligent N	//anslaughter	2	2	0
Forcible Fo	ondling		1	1	0
Aggravated	d Assault		3	3	0
Simple Ass	sault		4	4	0
False Prete	enses/Swindle/C	onfidence Game	6	5	1
Credit Card	d/Automatic Telle	er Fraud	4	2	2
Shoplifting			1	1	0
Theft From	n Building		1	1	0
Motor Vehi	icle Theft		1	1	0
Drug/Narco	otic Violations		5	5	0
Drug Equip	oment Violations		2	2	0
Driving Un	Driving Under The Influence		3	3	0
Family Offe	enses (Nonviolei	nt)	2	2	0
Liquor Law	Violations		2	2	0
All Other C	Offenses		11	10	1
Others			1	1	0
Winfield SP		TOTAL	49	45	4
Putnam	County	TOTAL	650	625	24
RALEIGH	l Count	У			
BCI - Bec					
Drug/Narco	otic Violations		14	14	0
BCI - Beckley	y	TOTAL	14	14	0

		# of ARRESTS	Adult Arrests	Juvenile Arrests
ecklev PD				
Forcible Rape		1	1	0
Forcible Sodomy		1	1	0
Forcible Fondling		1	1	0
Incest		3	3	0
Aggravated Assault		33	28	4
Simple Assault		161	128	32
Intimidation		5	4	1
Robbery		6	2	4
Burglary/Breaking & Entering		14	8	6
Counterfeiting/Forgery		15	15	0
Destruction/Damage/Vandalism	of Property	56	39	17
False Pretenses/Swindle/Confid		36	36	0
Credit Card/Automatic Teller Fr	aud	1	1	0
Impersonation		3	3	0
Pocket-picking		1	1	0
Shoplifting		244	173	71
Theft From Building		9	8	1
Theft From Motor Vehicle		5	3	2
Motor Vehicle Theft		12	9	3
Stolen Property Offenses		6	5	1
Drug/Narcotic Violations		121	111	10
Assisting or Promoting Prostitut	ion	1	1	0
Weapon Law Violations		18	15	3
Bad Checks		1	1	0
Curfew/Loitering/Vagrancy Viola	ations	10	1	9
Disorderly Conduct		20	11	9
Driving Under The Influence		148	148	0
Drunkenness		598	595	3
Liquor Law Violations		29	25	4
Runaway		4	0	4
Trespass of Real Property		3	3	0
All Other Offenses		115	92	23
Others		24	18	5
kley PD	TOTAL	1,705	1,490	212

		# of ARRESTS	Adult Arrests	Juvenile Arrests
Beckley SP		<u> </u>		
Forcible Sodomy		1	1	0
Sexual Assault With An Obje	ect	2	2	0
Forcible Fondling		1	1	0
Statutory Rape		1	1	0
Aggravated Assault		10	9	1
Simple Assault		37	33	4
Intimidation		13	13	0
Kidnaping/Abduction		1	1	0
Burglary/Breaking & Entering	J	8	8	0
Counterfeiting/Forgery		8	8	0
Destruction/Damage/Vandali	sm of Property	6	6	0
False Pretenses/Swindle/Co	nfidence Game	10	10	0
Purse-snatching		1	1	0
Shoplifting		5	5	0
Theft From Building		1	1	0
Theft of Motor Vehicle Parts/	Accessories	2	2	0
Motor Vehicle Theft		3	3	0
Stolen Property Offenses		2	2	0
Drug/Narcotic Violations		20	20	0
Drug Equipment Violations		1	1	0
Weapon Law Violations		2	2	0
Driving Under The Influence		44	44	0
Drunkenness		1	1	0
Runaway		1	0	1
All Other Offenses		28	27	1
Others		6	6	0
Beckley SP	TOTAL	215	208	7
DNR - 4 - Raleigh				
Stolen Property Offenses		1	1	0
All Other Offenses		50	48	2
DNR - 4 - Raleigh	TOTAL	51	49	2
FIRE MARSHAL - Rale	<u>iah</u>			
Arson		1	1	0
FIRE MARSHAL - Raleigh	TOTAL	1	1	0

		# of ARRESTS	Adult Arrests	Juvenile Arrests
Raleigh Co SO				
Aggravated Assault		5	5	0
Simple Assault		26	26	0
Intimidation		2	2	0
Robbery		1	1	0
Burglary/Breaking & Enterir	ng	4	4	0
Destruction/Damage/Vanda	alism of Property	1	1	0
False Pretenses/Swindle/C	onfidence Game	3	3	0
Shoplifting		2	2	0
Theft From Motor Vehicle		2	1	1
Drug/Narcotic Violations		2	2	0
Prostitution		1	1	0
Bad Checks		11	11	0
Driving Under The Influence	е	9	9	0
Drunkenness		11	11	0
Family Offenses (Nonvioler	nt)	1	1	0
Liquor Law Violations		4	4	0
Trespass of Real Property		1	0	1
All Other Offenses		27	26	1
Others		2	2	0
Raleigh Co SO	TOTAL	115	112	3
tf Tri-Lateral Drug Ne	twor			
Drug/Narcotic Violations		48	45	3
Weapon Law Violations		1	1	0
tf Tri-Lateral Drug Network	(TetTOTAL	49	46	3
Turnpike - Raleigh				
Stolen Property Offenses		1	1	0
Drug/Narcotic Violations		22	20	2
Weapon Law Violations		1	1	0
Driving Under The Influence	е	41	41	0
Liquor Law Violations		2	2	0
All Other Offenses		12	12	0
Turnpike - Raleigh	TOTAL	79	77	2
Raleigh County	TOTAL	2,229	1,997	229
Randolph Count	у			
DNR - 3 - Randolph				
All Other Offenses		46	45	1
DNR - 3 - Randolph	TOTAL	46	45	1

	# of ARRESTS	Adult Arrests	Juvenile Arrests
Ikins PD			
Forcible Sodomy	1	1	0
Sexual Assault With An Object	2	2	0
Statutory Rape	1	1	0
Aggravated Assault	17	17	0
Simple Assault	56	55	1
Intimidation	5	4	1
Robbery	1	1	0
Burglary/Breaking & Entering	23	22	1
Counterfeiting/Forgery	5	5	0
Destruction/Damage/Vandalism of Property	16	15	1
False Pretenses/Swindle/Confidence Game	11	11	0
Impersonation	1	1	0
Shoplifting	23	16	7
Theft From Building	13	12	1
Theft From Motor Vehicle	10	10	0
Motor Vehicle Theft	1	1	0
Drug/Narcotic Violations	10	8	2
Curfew/Loitering/Vagrancy Violations	5	0	5
Disorderly Conduct	29	29	0
Driving Under The Influence	26	25	1
Drunkenness	34	33	1
Liquor Law Violations	18	12	6
Runaway	27	0	27
Trespass of Real Property	2	2	0
All Other Offenses	23	23	0
Others	4	4	0
tins PD TOTAL	364	310	54

	# of ARRESTS	Adult Arrests	Juvenile Arrests
Elkins SP			
Forcible Fondling	1	1	0
Incest	2	2	0
Aggravated Assault	7	7	0
Simple Assault	76	76	0
Intimidation	6	6	0
Robbery	1	1	0
Burglary/Breaking & Entering	15	14	1
Counterfeiting/Forgery	15	15	0
Destruction/Damage/Vandalism of Property	15	13	2
False Pretenses/Swindle/Confidence Game	2	2	0
Shoplifting	53	47	6
Theft From Building	8	8	0
Motor Vehicle Theft	2	2	0
Stolen Property Offenses	8	8	0
Drug/Narcotic Violations	55	49	6
Weapon Law Violations	3	3	0
Bad Checks	1	1	0
Disorderly Conduct	3	3	0
Driving Under The Influence	67	65	2
Drunkenness	8	8	0
Liquor Law Violations	85	65	20
Runaway	2	0	2
Trespass of Real Property	1	1	0
All Other Offenses	56	43	13
Others	7	7	0
Elkins SP TOTAL	499	447	52
Randolph Co SO			
Forcible Rape	1	1	0
Aggravated Assault	1	1	0
Simple Assault	10	10	0
Burglary/Breaking & Entering	1	1	0
Counterfeiting/Forgery	1	1	0
Driving Under The Influence	8	8	0
Drunkenness	2	2	0
Runaway	1	0	1
Trespass of Real Property	1	1	0
All Other Offenses	5	5	0
Randolph Co SO TOTAL	31	30	1
Randolph County TOTAL	940	832	108
Ritchie County			

	# of ARRESTS	Adult Arrests	Juvenile Arrests
DNR - 6 - Ritchie			
All Other Offenses	70	66	4
DNR - 6 - Ritchie TOTAL	70	66	4
Harrisville SP			
Aggravated Assault	6	6	0
Simple Assault	21	19	2
Kidnaping/Abduction	1	1	0
Destruction/Damage/Vandalism of Property	2	2	0
Shoplifting	1	1	0
Theft From Motor Vehicle	1	1	0
Motor Vehicle Theft	1	0	1
Drug/Narcotic Violations	23	23	0
Drug Equipment Violations	1	1	0
Weapon Law Violations	1	1	0
Driving Under The Influence	20	20	0
Drunkenness	5	5	0
Family Offenses (Nonviolent)	1	1	0
Liquor Law Violations	5	3	2
Trespass of Real Property	2	2	0
All Other Offenses	21	20	1
Others	2	0	2
Harrisville SP TOTAL	114	106	8
Ritchie Co SO			
Bad Checks	19	19	0
Driving Under The Influence	5	5	0
Family Offenses (Nonviolent)	3	3	0
All Other Offenses	7	7	0
Ritchie Co SO TOTAL	34	34	0
Ritchie County TOTAL	218	206	12
Roane County			
DNR - 6 - Roane			
Driving Under The Influence	1	1	0
All Other Offenses	80	75	5
DNR - 6 - Roane TOTAL	81	76	5

		# of ARRESTS	Adult Arrests	Juvenile Arrests
Roane Co SO		_		
Murder and Nonneglig	nent Manslaughter	2	2	0
Sexual Assault With A		1	1	0
Forcible Fondling	in Object	2	1	1
Aggravated Assault		6	6	0
		26	23	0
Simple Assault Intimidation		4	23 4	3
		1	•	0
Robbery	ta ka ata a	2	1	0
Burglary/Breaking & E			2	0
Counterfeiting/Forgery		1	1	0
Destruction/Damage/\		21	21	0
False Pretenses/Swin	dle/Confidence Game	1	1	0
Shoplifting		1	1	0
Theft From Building		2	2	0
Motor Vehicle Theft		4	3	1
Stolen Property Offen		4	4	0
Drug/Narcotic Violatio		19	18	1
Weapon Law Violation	ns	7	7	0
Bad Checks		29	28	1
Disorderly Conduct		4	4	0
Driving Under The Infl	uence	29	29	0
Drunkenness		8	8	0
Liquor Law Violations		10	8	2
Trespass of Real Prop	perty	2	2	0
All Other Offenses	·	37	37	0
Others		8	8	0
Roane Co SO	TOTAL	231	222	9
Spencer PD				
Murder and Nonneglig	rent Manslaughter	1	1	0
Statutory Rape	gent mansiauginer	1	1	0
Aggravated Assault		4	4	0
Simple Assault		14	14	0
Destruction/Damage/\	/andalism of Property	5	5	0
False Pretenses/Swin		2	2	_
	die/Coriliderice Garrie	25	14	0 11
Shoplifting The fit France Market Nobiale		6	6	
Theft From Motor Vehicle		1		0
Theft of Motor Vehicle Parts/Accessories			1	0
Drug/Narcotic Violatio		1	0	1
Weapon Law Violation		1	1	0
Driving Under The Infl	uence	3	3	0
Drunkenness		15	15	0
Trespass of Real Prop	perty	1	1	0
All Other Offenses		6	6	0
Spencer PD	TOTAL	86	74	12

			# of ARRESTS	Adult Arrests	Juvenile Arrests
Spencer S	D		<u> </u>		
	Nonnegligent M		1	1	0
Statutory Ra		anolaaginoi	1	1	0
Aggravated	•		7	7	0
Simple Assa			15	15	0
Intimidation			3	3	0
	eaking & Enterin	g	1	1	0
Counterfeitir			1	1	0
		lism of Property	17	17	0
Drug/Narcot	•	. ,	4	3	1
	er The Influence)	17	17	0
Drunkennes			1	1	0
Liquor Law \	Violations		2	2	0
All Other Off			6	6	0
Spencer SP		TOTAL	76	75	1
Roane	County	TOTAL	474	447	27
Summers	County	l			
DNR - 4 - S	Summers				
All Other Of			37	30	7
DNR - 4 - Sum	mers	TOTAL	37	30	7
Ditit 4 Outil		IOIAL	01	00	•
Hinton PD					
Aggravated	Assault		4	4	0
Simple Assa	ault		9	9	0
Robbery			2	2	0
Shoplifting			1	1	0
Drug/Narcot	ic Violations		1	1	0
Weapon Lav	w Violations		1	1	0
Driving Und	er The Influence)	7	7	0
Others			1	1	0
Hinton PD		TOTAL	26	26	0
Hinton SP					
Statutory Ra	ape		1	1	0
Aggravated			1	1	0
Simple Assa			6	6	0
•	eaking & Enterin	a	4	4	0
	-	lism of Property	1	1	0
		onfidence Game	1	1	0
Theft From I			1	1	0
	er The Influence	1	4	4	0
Others	o. The initiation	•	3	3	0
Hinton SP		TOTAL	22	22	0
		IOIAL	~~		•

			# of ARRESTS	A duit Amaada	
			# OF ARRESTS	Adult Arrests	Juvenile Arrests
Summers Co	SO				
Aggravated Ass	sault		4	4	0
Simple Assault			9	9	0
Burglary/Breaki	ng & Enterir	ng	1	1	0
Counterfeiting/F	orgery		1	1	0
Drug/Narcotic V	/iolations		5	5	0
Driving Under T	he Influence	Э	19	19	0
All Other Offens	ses		3	3	0
Summers Co SO		TOTAL	42	42	0
Summers C	ounty	TOTAL	127	120	7
Taylor	County	У			
DNR - 1 - Tay	/lor				
All Other Offens	ses		16	15	1
DNR - 1 - Taylor		TOTAL	16	15	1
Grafton PD					
Simple Assault			3	3	0
Burglary/Breaki	ng & Enterir	ng	1	1	0
Counterfeiting/F	orgery		1	1	0
Destruction/Dar	mage/Vanda	alism of Property	1	1	0
Shoplifting			1	1	0
Drug/Narcotic V	/iolations		4	4	0
Weapon Law V	iolations		1	1	0
Driving Under T	he Influence	Э	12	12	0
Drunkenness			4	4	0
Liquor Law Violations			5	5	0
Trespass of Real Property			1	1	0
All Other Offenses		5	5	0	
Others			1	1	0
Grafton PD		TOTAL	40	40	0

			# of ARRESTS	Adult Arrests	Juvenile Arrests
Grafton S	Р		_		
	sault With An Ob	ject	1	1	0
Forcible Fo	ondling		1	1	0
Aggravated	d Assault		3	2	1
Simple Ass	sault		5	5	0
Counterfeit	ting/Forgery		3	3	0
Destruction	n/Damage/Vanda	alism of Property	1	1	0
Driving Und	der The Influence	е	4	4	0
Drunkenne	ess		1	1	0
Liquor Law	Violations Violations		1	1	0
Trespass o	of Real Property		1	1	0
All Other O	offenses		2	2	0
Grafton SP		TOTAL	23	22	1
Taylor	County	TOTAL	79	77	2
Tucker	Count	У			
DNR - 1 -	Tucker				
	otic Violations		1	0	1
-	aw Violations		1	1	0
All Other O			60	55	0
DNR - 1 - Tuc	ker	TOTAL	62	56	1
Parsons S	SP				
Forcible Fo			1	1	0
Aggravated	d Assault		1	1	0
Simple Ass			21	21	0
Intimidation	า		1	1	0
Destruction	n/Damage/Vanda	alism of Property	6	2	4
Theft of Mo	otor Vehicle Part	s/Accessories	1	1	0
Drug/Narco	otic Violations		5	4	1
Weapon La	aw Violations		1	1	0
Bad Check	S		2	2	0
Driving Und	der The Influence	е	14	13	1
Drunkenne	ess		3	3	0
Liquor Law	Violations		5	1	4
Trespass o	of Real Property		1	1	0
All Other O			10	7	3
Parsons SP		TOTAL	72	59	13

		# of ARRESTS	Adult Arrests	Juvenile Arrests
Tucker Co SO				
Forcible Fondling		1	1	0
Statutory Rape		1	1	0
Aggravated Assault		9	9	0
Simple Assault		22	21	1
Burglary/Breaking & Entering		3	1	2
Destruction/Damage/Vandal	ism of Property	6	6	0
Shoplifting		1	1	0
Weapon Law Violations		1 2	1	0
Driving Under The Influence Trespass of Real Property		2	2 2	0 0
All Other Offenses		4	2	2
Tucker Co SO	TOTAL	52	47	5
Tucker County	TOTAL	186	162	19
Tyler County	1			
DNR - 6 - Tyler				
All Other Offenses		24	20	3
DNR - 6 - Tyler	TOTAL	24	20	3
Paden City PD				
Theft From Building		1	1	0
Motor Vehicle Theft		1	1	0
Drug/Narcotic Violations		1	0	1
Driving Under The Influence		5	5	0
Liquor Law Violations		5 6	5 0	0
All Other Offenses	T0T41	_	_	6
Paden City PD	TOTAL	19	12	7
Tyler Co SO	<u></u>	4	_	
Forcible Rape		1 1	1	0
Aggravated Assault		4	1 4	0
Simple Assault Burglary/Breaking & Entering		4	2	0 2
Destruction/Damage/Vandal		2	2	0
Drug/Narcotic Violations	isin or rioperty	3	2	1
Weapon Law Violations		1	_ 1	0
Bad Checks		2	2	0
Driving Under The Influence		16	16	0
Drunkenness		8	7	1
Liquor Law Violations		10	10	0
All Other Offenses		8	8	0
Tyler Co SO	TOTAL	60	56	4
Tyler County	TOTAL	103	88	14

		# of ARRESTS	Adult Arrests	Juvenile Arrests
UPSHUR Cou	nty			
BCI - Buckhannon				
Drug/Narcotic Violations		1	1	0
BCI - Buckhannon	TOTAL	1	1	0
Buckhannon PD				
Forcible Rape		3	3	0
Forcible Fondling		2	0	2
Aggravated Assault		3	2	1
Simple Assault		48	42	6
Intimidation		2	2	0
Burglary/Breaking & En	tering	5	2	3
Counterfeiting/Forgery		4	2	2
Destruction/Damage/Va	andalism of Property	21	13	8
False Pretenses/Swindl	e/Confidence Game	4	4	0
Credit Card/Automatic	Teller Fraud	1	1	0
Shoplifting		17	7	10
Theft From Building		11	9	2
Motor Vehicle Theft		1	1	0
Stolen Property Offense	es	1	1	0
Drug/Narcotic Violations	S	8	7	1
Weapon Law Violations	;	2	2	0
Bad Checks		1	1	0
Disorderly Conduct		2	2	0
Driving Under The Influ	ence	58	56	2
Drunkenness		30	30	0
Liquor Law Violations		60	47	13
Trespass of Real Prope	erty	2	2	0
All Other Offenses		13	11	2
Others		3	3	0
Buckhannon PD	TOTAL	302	250	52

		# of ARRESTS	Adult Arrests	Juvenile Arrests
Buckhannon SP				
Forcible Fondling		1	0	1
Aggravated Assault		3	3	0
Simple Assault		27	23	4
Intimidation		1	0	1
Arson		1	1	0
Burglary/Breaking & Entering	9	13	5	8
Counterfeiting/Forgery		3	3	0
Destruction/Damage/Vandal	ism of Property	12	6	6
Credit Card/Automatic Teller	Fraud	1	0	1
Shoplifting		1	1	0
Theft From Motor Vehicle		1	1	0
Motor Vehicle Theft		2	2	0
Stolen Property Offenses		2	1	1
Drug/Narcotic Violations		12	11	1
Weapon Law Violations		2	2	0
Bad Checks		2	2	0
Driving Under The Influence		15	15	0
Drunkenness		6	6	0
Family Offenses (Nonviolent)	3	3	0
Liquor Law Violations		5	3	2
Trespass of Real Property		1	1	0
All Other Offenses		52	23	29
Others		5	4	1
Buckhannon SP	TOTAL	171	116	55
DNR - 3 - Upshur Co				
All Other Offenses		13	11	2
ONR - 3 - Upshur Co	TOTAL	13	11	2

		# of ARRESTS	Adult Arrests	Juvenile Arrests
Upshur Co SO		-		
	gligent Manslaughter	1	1	0
Forcible Fondling	giigoin maileidaginei	4	4	0
Aggravated Assaul	lt	6	4	2
Simple Assault		48	40	8
Intimidation		1	1	0
Arson		4	4	0
Burglary/Breaking	& Entering	3	3	0
Counterfeiting/Forg		2	1	1
	ge/Vandalism of Property	5	4	1
	windle/Confidence Game	7	6	1
Credit Card/Autom	atic Teller Fraud	2	1	1
Shoplifting		2	1	1
Motor Vehicle The	ft	2	2	0
Stolen Property Of	fenses	1	1	0
Drug/Narcotic Viola		1	1	0
Bad Checks		2	2	0
Driving Under The	Influence	13	13	0
All Other Offenses		12	11	1
Others		3	3	0
Upshur Co SO	TOTAL	119	103	16
Upshur Cou	nty TOTAL	606	481	125
Wayne C	ounty			
Ceredo PD				
Aggravated Assau	lt	1	1	0
Simple Assault		2	2	0
Burglary/Breaking		3	3	0
Counterfeiting/Forg		1	1	0
	windle/Confidence Game	1	1	0
Shoplifting		3	3	0
Theft From Buildin		1	1	0
Motor Vehicle The		1	1	0
Drug/Narcotic Viola		5	5	0
Weapon Law Viola		1	1	0
Disorderly Conduc		3	3	0
Driving Under The		23	23	0
Trespass of Real F		1	1	0
All Other Offenses		8	8	0
Ceredo PD	TOTAL	54	54	0

		# of ARRESTS	Adult Arrests	Juvenile Arrests
DNR - 5 - Wayne				
Drug/Narcotic Violations		3	3	0
All Other Offenses		112	105	6
DNR - 5 - Wayne	TOTAL	115	108	6
DINK - 3 - Wayne	TOTAL	115	100	0
FIRE MARSHAL - Wavn	ie			
Arson		2	2	0
FIRE MARSHAL - Wayne	TOTAL	2	2	0
Kenova PD				
Aggravated Assault		14	14	0
Simple Assault		7	6	1
Intimidation		1	0	1
Burglary/Breaking & Entering		2	2	0
Credit Card/Automatic Teller F	raud	1	1	0
Shoplifting		2	2	0
Drug/Narcotic Violations		4	4	0
Weapon Law Violations		1	1	0
Disorderly Conduct		7	7	0
Driving Under The Influence		30	29	1
Drunkenness		10	9	1
Liquor Law Violations		3	2	1
Trespass of Real Property		2	0	2
All Other Offenses		36	36	0
Others		1	1	0
Kenova PD	TOTAL	121	114	7
Wavne Co SO				
Forcible Fondling		1	1	0
Aggravated Assault		6	6	0
Simple Assault		68	68	0
Intimidation		13	13	0
Robbery		2	2	0
Burglary/Breaking & Entering		7	7	0
Theft From Motor Vehicle		14	14	0
Motor Vehicle Theft		5	5	0
Stolen Property Offenses		1	1	0
Drug/Narcotic Violations		15	15	0
Weapon Law Violations		1	1	0
Driving Under The Influence		61	61	0
Drunkenness		5	5	0
Trespass of Real Property		3	3	0
All Other Offenses		23	21	2
Wayne Co SO	TOTAL	225	223	2

			# of ARRESTS	Adult Arrests	Juvenile Arrests
Wavne F	PD				
Simple A			1	1	0
Shopliftin	ng		1	1	0
Driving U	Inder The Influenc	е	4	4	0
Trespass	s of Real Property		1	1	0
Wayne PD		TOTAL	7	7	0
Wayne S	SP				
	ssault With An Ob	ject	1	1	0
Forcible	Fondling		3	2	1
Aggravat	ted Assault		17	15	2
Simple A	ssault		50	48	2
Robbery			1	1	0
Burglary/	Breaking & Enteri	ng	9	8	1
Counterf	eiting/Forgery		7	7	0
Destructi	ion/Damage/Vanda	alism of Property	4	2	2
False Pre	etenses/Swindle/C	onfidence Game	1	1	0
Shopliftin	ng		3	1	2
Theft Fro	om Building		2	2	0
Theft Fro	om Motor Vehicle		5	5	0
Motor Ve	ehicle Theft		1	1	0
Stolen Pi	roperty Offenses		3	3	0
Drug/Nar	rcotic Violations		50	43	7
Weapon	Law Violations		1	1	0
Disorderl	ly Conduct		1	1	0
Driving U	Jnder The Influenc	е	29	29	0
Drunkeni	ness		7	7	0
Liquor La	aw Violations		8	6	2
Trespass	s of Real Property		3	3	0
All Other	Offenses		26	26	0
Others			6	6	0
Wayne SP		TOTAL	238	219	19
Wayne	County	TOTAL	762	727	34
Webster	r Count	у			
DNR - 3	- Webster				
	rcotic Violations		8	8	0
All Other	Offenses		55	54	1
DNR - 3 - W	/ebster	TOTAL	63	62	1

		# of ARRESTS	Adult Arrests	Juvenile Arrests
Upperglade SP		-		
Statutory Rape		1	1	0
Aggravated Assault		8	7	1
Simple Assault		22	22	0
Intimidation		2	2	0
Counterfeiting/Forgery		12	7	5
Destruction/Damage/Vanda	lism of Property	1	1	0
False Pretenses/Swindle/Co		2	2	0
Motor Vehicle Theft	ormaorios Came	1	_ 1	0
Stolen Property Offenses		2	2	0
Drug/Narcotic Violations		19	14	5
Drug Equipment Violations		2	2	0
Driving Under The Influence)	18	18	0
Drunkenness		3	3	0
Liquor Law Violations		3	1	2
Trespass of Real Property		1	1	0
All Other Offenses		8	4	4
Others		2	1	1
Upperglade SP	TOTAL	107	89	18
Webster County	TOTAL	170	151	19
Wetzel County	/			
DNR - 1 - Wetzel				
Weapon Law Violations		3	3	0
All Other Offenses		32	32	0
DNR - 1 - Wetzel	TOTAL	35	35	0
Hundred SP				
Aggravated Assault		1	0	1
Simple Assault		7	5	2
Intimidation		2	2	0
Burglary/Breaking & Enterin	g	3	0	3
Counterfeiting/Forgery		3	3	0
Destruction/Damage/Vanda	lism of Property	4	1	3
False Pretenses/Swindle/Co	onfidence Game	1	1	0
Shoplifting		1	1	0
Drug/Narcotic Violations		7	6	1
Driving Under The Influence)	7	7	0
Liquor Law Violations		1	1	0
All Other Offenses		8	7	1
Others		2	2	0
Hundred SP	TOTAL	47	36	11

New Martinsville PD				# of ARRESTS	Adult Arrests	Juvenile Arrests
Aggravated Assault 1	New Marti	nsville PD		_		
Simple Assault 19				1	1	0
Burglary/Breaking & Entering 3				19	18	_
Counterfeiting/Forgery	· · · · · · · · · · · · · · · · · · ·		na			1
Destruction/Damager/Vandalism of Property 15 10 5 Shoplifting 10 6 4 4 Theft From Motor Vehicle 8 8 6 2 Stolen Property Offenses 1 1 1 0 Drug/Narcotic Violations 4 3 1 1 0 Drug/Narcotic Violations 4 3 1 1 1 0 Drug/Narcotic Violations 4 3 1 1 1 0 Driving Under The Influence 11 11 11 0 Drug/Narcotic Violations 2 2 2 0 Driving Under The Influence 11 11 1 0 Drug/Narcotic Violations 1 1 1 0 Drug/Narcotic Violations 1 0 1 Drug/Narcotic Violations 2 2 2 0 Drug/Narcotic Violations 1 0 1 Drug/Narcotic Violations 2 2 2 0 Drug/Narcotic Violations 2 2 2 0 Drug/Narcotic Violations 1 0 1 Drug/Narcotic Violations 2 2 2 0 Drug/Narcotic Violations 1 1 0 Drug/Na			3	1	1	0
Shoplifting			lism of Property	15	10	5
Theft From Motor Vehicle Stolen Property Offenses 1		J	, ,	10	6	4
Drug/Narcotic Violations		Motor Vehicle		8	6	2
Drug/Narcotic Violations	Stolen Prop	erty Offenses		1	1	0
Disorderly Conduct 2 2 2 0		=		4	3	1
Driving Under The Influence	-			2	2	0
All Other Offenses 2 1 1 1 1 0 Others 2 1 1 1 1 1 1 1 1 1 1 1 1 1 1 1 1 1 1			9	11	11	0
New Martinsville PD				1	1	0
Paden City SP	Others			2	1	1
Aggravated Assault 1	New Martinsv	rille PD	TOTAL	78	63	15
Aggravated Assault 1	Paden City	v SP				
Counterfeiting/Forgery 2 2 0 Motor Vehicle Theft 1 1 0 Drug/Narcotic Violations 47 47 0 Weapon Law Violations 1 0 1 Driving Under The Influence 8 7 1 Drunkenness 5 5 0 Liquor Law Violations 2 2 2 All Other Offenses 12 12 0 Others 1 1 0 Paden City SP TOTAL 82 80 2 Wetzel Co SO TOTAL 82 80 2 Wetzel Co SO Entering 2 2 2 0 Intimidation 1 1 1 0 0 Burglary/Breaking & Entering 1 1 1 0 0 Motor Vehicle Theft 1 1 1 0 0 0 1 1 0 0 0 2 0 1 0 0 0 0 0 1 0 0 <				1	1	0
Motor Vehicle Theft 1 1 0 Drug/Narcotic Violations 47 47 0 Weapon Law Violations 1 0 1 Driving Under The Influence 8 7 1 Drunkenness 5 5 0 Liquor Law Violations 2 2 2 All Other Offenses 12 12 0 Others 1 1 0 Paden City SP TOTAL 82 80 2 Wetzel Co SO 2 2 2 0 Forcible Rape 2 2 2 0 Simple Assault 5 5 5 0 Intimidation 1 1 1 0 Burglary/Breaking & Entering 1 1 0 Motor Vehicle Theft 1 1 0 Driving Under The Influence 5 5 0 Liquor Law Violations 1 1 1 Runaway 2 0 2 All Other Offenses 2 2	Simple Assa	ault		2	2	0
Motor Vehicle Theft 1 1 0 Drug/Narcotic Violations 47 47 0 Weapon Law Violations 1 0 1 Driving Under The Influence 8 7 1 Drunkenness 5 5 0 Liquor Law Violations 2 2 0 All Other Offenses 12 12 0 Others 1 1 0 Paden City SP TOTAL 82 80 2 Wetzel Co SO TOTAL 1 1 0 Driving Law Violation 1 1 1 0 Burglary/Breaking & Entering 1 1 1 0 Motor Vehicle Theft 1 1 0 0 Driving Under The Influence 5 5 0 0 2 Liquor Law Violations 1	Counterfeiti	ng/Forgery		2	2	0
Weapon Law Violations 1 0 1 Driving Under The Influence 8 7 1 Drunkenness 5 5 0 Liquor Law Violations 2 2 2 All Other Offenses 12 12 0 Others 1 1 0 Paden City SP TOTAL 82 80 2 Wetzel Co SO 2 2 2 0 Forcible Rape 2 2 2 0 Simple Assault 5 5 5 0 Intimidation 1 1 1 0 Burglary/Breaking & Entering 1 1 1 0 Motor Vehicle Theft 1 1 1 0 Driving Under The Influence 5 5 5 0 Liquor Law Violations 1 1 1 0 Runaway 2 0 2 All Other Offenses 2 2 0 Wetzel Co SO TOTAL 262 232 30				1	1	0
Driving Under The Influence 8 7 1 Drunkenness 5 5 0 Liquor Law Violations 2 2 0 All Other Offenses 12 12 12 0 Others 1 1 1 0 Paden City SP TOTAL 82 80 2 Wetzel Co SO TOTAL 82 80 2 Wetzel Co SO 2 2 2 0 Simple Assault 5 5 5 0 Intimidation 1 1 1 0 Burglary/Breaking & Entering 1 1 0 Motor Vehicle Theft 1 1 0 Driving Under The Influence 5 5 0 Liquor Law Violations 1 1 1 0 Runaway 2 0 2 0 2 All Other Offenses 2 2 0 0 2 Wetzel Co	Drug/Narco	tic Violations		47	47	0
Drunkenness 5 5 0 Liquor Law Violations 2 2 0 All Other Offenses 12 12 0 Others 1 1 0 Paden City SP TOTAL 82 80 2 Wetzel Co SO Simple Assault 5 5 0 Forcible Rape 2 2 2 0 Simple Assault 5 5 0 Intimidation 1 1 0 Burglary/Breaking & Entering 1 1 0 Motor Vehicle Theft 1 1 0 Driving Under The Influence 5 5 0 Liquor Law Violations 1 1 0 Runaway 2 0 2 All Other Offenses 2 2 0 Wetzel Co SO TOTAL 20 18 2 Wetzel Co SO TOTAL 262 232 30	Weapon La	w Violations		1	0	1
Drunkenness 5 5 0 Liquor Law Violations 2 2 0 All Other Offenses 12 12 0 Others 1 1 0 Paden City SP TOTAL 82 80 2 Wetzel Co SO Simple Assault 5 5 0 Forcible Rape 2 2 2 0 Simple Assault 5 5 0 Intimidation 1 1 0 Burglary/Breaking & Entering 1 1 0 Motor Vehicle Theft 1 1 0 Driving Under The Influence 5 5 0 Liquor Law Violations 1 1 0 Runaway 2 0 2 All Other Offenses 2 2 0 Wetzel Co SO TOTAL 20 18 2 Wetzel Co SO TOTAL 262 232 30	=		9	8	7	1
All Other Offenses Others 1 1 1 0 Paden City SP TOTAL 82 80 2 Wetzel Co SO Forcible Rape Simple Assault Intimidation Intimidation Burglary/Breaking & Entering Motor Vehicle Theft Driving Under The Influence Liquor Law Violations Runaway All Other Offenses Wetzel Co SO TOTAL 20 18 2 Wetzel County TOTAL 262 232 30	Drunkennes	SS		5	5	0
All Other Offenses	Liquor Law	Violations		2	2	0
Wetzel Co SO 2 Forcible Rape 2 2 0 Simple Assault 5 5 0 Intimidation 1 1 0 Burglary/Breaking & Entering 1 1 0 Motor Vehicle Theft 1 1 0 Driving Under The Influence 5 5 0 Liquor Law Violations 1 1 0 Runaway 2 0 2 All Other Offenses 2 2 0 Wetzel Co SO TOTAL 20 18 2 Wetzel County TOTAL 262 232 30				12	12	0
Wetzel Co SO Forcible Rape 2 2 0 Simple Assault 5 5 0 Intimidation 1 1 0 Burglary/Breaking & Entering 1 1 0 Motor Vehicle Theft 1 1 0 Driving Under The Influence 5 5 0 Liquor Law Violations 1 1 0 Runaway 2 0 2 All Other Offenses 2 2 0 Wetzel Co SO TOTAL 20 18 2 Wetzel Co SO TOTAL 262 232 30				1	1	0
Forcible Rape 2 2 0			TOTAL	82	80	2
Simple Assault 5 5 0 Intimidation 1 1 0 Burglary/Breaking & Entering 1 1 0 Motor Vehicle Theft 1 1 0 Driving Under The Influence 5 5 0 Liquor Law Violations 1 1 0 Runaway 2 0 2 All Other Offenses 2 2 0 Wetzel Co SO TOTAL 20 18 2 Wetzel Co SO TOTAL 262 232 30	Wetzel Co	SO				
Intimidation 1 1 0 Burglary/Breaking & Entering 1 1 0 Motor Vehicle Theft 1 1 0 Driving Under The Influence 5 5 0 Liquor Law Violations 1 1 0 Runaway 2 0 2 All Other Offenses 2 2 0 Wetzel Co SO TOTAL 20 18 2 Wetzel County TOTAL 262 232 30	Forcible Ra	ре		2	2	0
Burglary/Breaking & Entering 1 1 0 Motor Vehicle Theft 1 1 0 Driving Under The Influence 5 5 0 Liquor Law Violations 1 1 0 Runaway 2 0 2 All Other Offenses 2 2 0 Wetzel Co SO TOTAL 20 18 2 Wetzel County TOTAL 262 232 30	Simple Assa	ault		5	5	0
Motor Vehicle Theft 1 1 0 Driving Under The Influence 5 5 0 Liquor Law Violations 1 1 0 Runaway 2 0 2 All Other Offenses 2 2 0 Wetzel Co SO TOTAL 20 18 2 Wetzel County TOTAL 262 232 30	Intimidation			1	1	0
Driving Under The Influence 5 5 0 Liquor Law Violations 1 1 0 Runaway 2 0 2 All Other Offenses 2 2 0 Wetzel Co SO TOTAL 20 18 2 Wetzel County TOTAL 262 232 30	Burglary/Bre	eaking & Enterin	ıg	1	1	0
Liquor Law Violations 1 1 0 Runaway 2 0 2 All Other Offenses 2 2 0 Wetzel Co SO TOTAL 20 18 2 Wetzel County TOTAL 262 232 30	Motor Vehic	le Theft		1	1	0
Runaway 2 0 2 All Other Offenses 2 2 0 Wetzel Co SO TOTAL 20 18 2 Wetzel County TOTAL 262 232 30	Driving Und	er The Influence	9	5	5	0
All Other Offenses 2 2 0 Wetzel Co SO TOTAL 20 18 2 Wetzel County TOTAL 262 232 30	Liquor Law	Violations		1	1	0
Wetzel Co SOTOTAL20182WetzelCountyTOTAL26223230	Runaway			2	0	2
Wetzel County TOTAL 262 232 30	All Other Of	fenses		2	2	0
· · · · · · · · · · · · · · · · · · ·	Wetzel Co SO)	TOTAL	20	18	2
Wirt County	Wetzel	County	TOTAL	262	232	30
	Wirt	County	<u> </u>			

			# of ARRESTS	Adult Arrests	Juvenile Arrests
DNR - 6	- Wirt		<u> </u>		
	arcotic Violations		2	2	0
-	Under The Influence	Э	1	1	0
	r Offenses		58	58	0
DNR - 6 - V	Virt	TOTAL	61	61	0
Elizabet	th SP				
Sexual /	Assault With An Ob	ject	3	3	0
Forcible	Fondling		1	1	0
Aggrava	ated Assault		2	2	0
Simple /	Assault		5	5	0
Intimida	tion		2	2	0
Destruct	tion/Damage/Vanda	lism of Property	1	1	0
Drug/Na	arcotic Violations		5	5	0
Weapor	Law Violations		1	1	0
Driving I	Under The Influence	Э	7	6	1
All Othe	r Offenses		3	3	0
Elizabeth S	SP	TOTAL	30	29	1
Wirt Co	so				
Simple /	Assault		4	4	0
Bad Che	ecks		12	12	0
Driving (Under The Influence	e	13	13	0
Liquor L	aw Violations		2	2	0
All Othe	r Offenses		11	11	0
Wirt Co SC		TOTAL	42	42	0
Wirt	County	TOTAL	133	132	1
Wood	Count	/			
<u>DNR -</u> 6	- Wood				
	arcotic Violations		1	1	0
Weapon Law Violations		1	1	0	
Liquor Law Violations		1	1	0	
Trespass of Real Property		1	1	0	
All Othe	r Offenses		172	164	8
DNR - 6 - V	Vood	TOTAL	176	168	8

	# of ARRESTS	Adult Arrests	Juvenile Arrests
arkersburg PD			
Murder and Nonnegligent Manslaughter	1	1	0
Sexual Assault With An Object	1	0	1
Forcible Fondling	1	0	1
Incest	1	0	1
Statutory Rape	3	2	1
Aggravated Assault	11	7	4
Simple Assault	101	59	42
Intimidation	11	8	3
Kidnaping/Abduction	1	0	1
Robbery	4	2	2
Burglary/Breaking & Entering	20	5	15
Counterfeiting/Forgery	6	2	4
Destruction/Damage/Vandalism of Property	21	8	13
False Pretenses/Swindle/Confidence Game	4	4	0
Credit Card/Automatic Teller Fraud	1	1	0
Impersonation	1	0	1
Shoplifting	74	4	70
Theft From Building	7	3	4
Theft From Motor Vehicle	13	2	11
Motor Vehicle Theft	6	0	6
Stolen Property Offenses	3	3	0
Drug/Narcotic Violations	25	15	10
Assisting or Promoting Prostitution	1	1	0
Weapon Law Violations	10	3	7
Bad Checks	12	12	0
Disorderly Conduct	34	33	1
Driving Under The Influence	332	332	0
Drunkenness	357	355	0
Family Offenses (Nonviolent)	4	4	0
Liquor Law Violations	131	131	0
Runaway	1	0	1
Trespass of Real Property	4	4	0
All Other Offenses	261	260	1
Others	12	10	2
kersburg PD TOTAL	1,475	1,271	202

		# of ARRESTS	Adult Arrests	Juvenile Arrests
Parkersburg SP		_		
Forcible Fondling		1	1	0
Aggravated Assault		1	1	0
Simple Assault		4	4	0
Burglary/Breaking & E	- Intering	1	1	0
Destruction/Damage/\		3	3	0
Credit Card/Automatic		1	1	0
Motor Vehicle Theft		4	3	1
Drug/Narcotic Violatio	ns	14	13	1
Driving Under The Infl		16	16	0
All Other Offenses		19	19	0
Others		1	1	0
Parkersburg SP	TOTAL	65	63	2
tf Parkersburg Vi	o Crime			
Drug/Narcotic Violatio		3	3	0
tf Parkersburg Vio Cri	me Narc TOTAL	3	3	0
Vienna PD				
Forcible Rape		1	1	0
Forcible Fondling		1	1	0
Statutory Rape		1	1	0
Aggravated Assault		3	3	0
Simple Assault		21	21	0
Intimidation		2	2	0
Burglary/Breaking & E	intering	2	2	0
Counterfeiting/Forgery	/	4	4	0
Destruction/Damage/\	/andalism of Property	8	8	0
False Pretenses/Swin	dle/Confidence Game	2	2	0
Credit Card/Automatic	: Teller Fraud	1	1	0
Shoplifting		56	55	1
Theft From Motor Veh	icle	2	2	0
Motor Vehicle Theft		1	1	0
Drug/Narcotic Violatio	ns	12	12	0
Weapon Law Violation	ns	1	1	0
Bad Checks		2	2	0
Disorderly Conduct		1	1	0
Driving Under The Infl	uence	45	45	0
Drunkenness		1	1	0
Liquor Law Violations		3	3	0
All Other Offenses		7	7	0
Others		17	17	0
Vienna PD	TOTAL	194	193	1

		# of ARRESTS	Adult Arrests	Juvenile Arrests
Williamstown PD				
Forcible Rape		1	1	0
Aggravated Assault		2	2	0
Simple Assault		1	1	0
Intimidation		1	1	0
Robbery		2	2	0
Counterfeiting/Forgery		1	1	0
Destruction/Damage/Va	andalism of Property	3	1	2
False Pretenses/Swindl	e/Confidence Game	2	2	0
Theft From Building		1	1	0
Motor Vehicle Theft		1	0	1
Drug/Narcotic Violations	S	1	1	0
Bad Checks		1	1	0
Disorderly Conduct		1	1	0
Driving Under The Influ	ence	5	5	0
Drunkenness		3	3	0
All Other Offenses		6	3	3
Others		3	3	0
Williamstown PD	TOTAL	35	29	6

		# of ARRESTS	Adult Arrests	Juvenile Arrests
Wood Co SO				
Forcible Fondling		1	1	0
Aggravated Assault		50	49	1
Simple Assault		33	32	1
Intimidation		12	11	1
Kidnaping/Abduction		1	1	0
Robbery		4	4	0
Burglary/Breaking & Entering		8	7	1
Counterfeiting/Forgery		7	6	1
Destruction/Damage/Vandalis	sm of Property	21	19	2
False Pretenses/Swindle/Con	fidence Game	5	5	0
Credit Card/Automatic Teller	Fraud	3	3	0
Shoplifting		1	1	0
Theft From Building		1	1	0
Theft From Motor Vehicle		4	4	0
Motor Vehicle Theft		5	3	2
Stolen Property Offenses		2	2	0
Drug/Narcotic Violations		52	52	0
Drug Equipment Violations		1	1	0
Weapon Law Violations		4	3	1
Bad Checks		3	3	0
Disorderly Conduct		13	12	1
Driving Under The Influence		141	140	1
Drunkenness		87	87	0
Family Offenses (Nonviolent)		22	22	0
Liquor Law Violations		91	63	28
Trespass of Real Property		10	3	7
All Other Offenses		78	68	10
Others		4	4	0
Wood Co SO	TOTAL	664	607	57
Wood County	TOTAL	2,612	2,334	276
Wyoming County				
DNR - 4 - Wyoming				
All Other Offenses		33	31	2
DNR - 4 - Wyoming	TOTAL	33	31	2
FIRE MARSHAL - Wvo	<u>mir</u>	2		_
Arson		2	2 2	0
FIRE MARSHAL - Wyoming	TOTAL	2	0	

		# of ARRESTS	Adult Arrests	Juvenile Arrests
Jesse SP			_	
Aggravated Assault	<u></u>	2	2	0
Simple Assault		2	2	0
Intimidation		2	2	0
Burglary/Breaking & Entering	1	2	2	0
Counterfeiting/Forgery	,	1	1	0
Theft From Building		1	1	0
Drug/Narcotic Violations		7	7	0
Others		2	2	0
Jesse SP	TOTAL	19	19	0
Mullens PD				
Burglary/Breaking & Entering	 1	1	1	0
Mullens PD	TOTAL	1	1	0
manono i B	TOTAL	•	•	
Oceana PD				
Aggravated Assault		4	4	0
Simple Assault		19	18	1
Arson		1	1	0
Burglary/Breaking & Entering)	6	6	0
Shoplifting		17	15	2
Drug/Narcotic Violations		17	15	2
Driving Under The Influence		9	9	0
Liquor Law Violations		11	6	5
All Other Offenses		3	3	0
Oceana PD	TOTAL	87	77	10
Pineville PD				
Simple Assault		3	2	1
Burglary/Breaking & Entering)	3	3	0
Counterfeiting/Forgery		1	1	0
Destruction/Damage/Vandal	sm of Property	1	1	0
False Pretenses/Swindle/Co	nfidence Game	1	1	0
Drug/Narcotic Violations		3	3	0
Bad Checks		1	1	0
Driving Under The Influence		13	13	0
All Other Offenses		6	6	0
Pineville PD	TOTAL	32	31	1
Wyoming Co SO				
Aggravated Assault		1	1	0
Simple Assault		6	6	0
Others		1	1	0
Wyoming Co SO	TOTAL	8	8	0
Wyoming County	TOTAL	182	169	13

2003

of ARRESTS | Adult Arrests | Juvenile Arrests |

WEST VIRGINIA TOTAL 42,987 39,741 3,188

NOTE

Some arrests did not report an age, so they could not be counted in either the juvenile or adult category. This explains why sometimes the two columns do NOT add to the total in the # ofArrests column.

This report only counts the one arrest listed in the incident for the person arrested. It does not include additional offenses in the incident that were cleared by the arrest.

Section III Special Topics

Seized Drug Report Summary

"Crack" Cocaine		
	Drug Type Measure	Quantity
	Dose Units/Items Gram	454.56 6,044.49
	Not Reported	8.00
	Ounce	28.23
	Pound	3.00
Amphetamines/Methamphetamines		
	Drug Type Measure	Quantity
	Dose Units/Items Fluid Ounce	180.00 22.00
	Gallon	6.00
	Gram	292.97
	Not Reported	4.00
	Ounce Pound	26.20 1.00
Barbituates		
Darbituates	Drug Type Measure	Quantity
	Dose Units/Items	903.01
	Gram	20.00
Cocaine		
	Drug Type Measure	Quantity
	Dose Units/Items	82.00
	Gram Milliliter	1,231.74 6.00
	Not Reported	14.00
	Ounce	42.55
	Pound	1.50
Hashish		
	Drug Type Measure	Quantity
	Gram	5.70
Heroin		
	Drug Type Measure	Quantity
	Dose Units/Items Gram	291.00 95.81
	Ounce	0.10
LSD		
LOD	Drug Type Measure	Quantity
	Dose Units/Items	1.00
	Fluid Ounce Gram	1.50 2.00
	Giam	2.00
Marijuana	Duize Time Meaning	Ourantitus
	Drug Type Measure Dose Units/Items	Quantity 445.25
	Gallon	1.00
	Gram	26,250.17
	Kilogram	20.00
	Milliliter	118.70

Seized Drug Report Summary

	Not Reported Number of Plants Ounce	66.00 3,027.00 212.54
	Pound	386.44
Morphine	Down Town Manager	0
	Drug Type Measure Dose Units/Items	Quantity 732.00
	Gram Milliliter	37.05 304.00
Opium		
	Drug Type Measure	Quantity
	Dose Units/Items Gram	190.00 1.00
Other Depressants (Glutethimide, Quaalude	es, etc.)	
	Drug Type Measure	Quantity
	Dose Units/Items Gram	1,360.15 14.04
Other Drugs (Antidepressants, Tranquilizer	rs, etc.)	
	Drug Type Measure	Quantity
	Dose Units/Items Fluid Ounce	2,153.50 7.00
	Gram	26.05
	Not Reported	4.00
Other Hallucinogens (BMDA, DMT, Mescali		
	Drug Type Measure	Quantity
	Dose Units/Items Gram	5.00 13.00
	Not Reported	1.00
	Number of Plants Ounce	8.50
		0.00
Other Narcotics (Codeine, Demerol, Dilaud		0
	Drug Type Measure Dose Units/Items	Quantity 9,028.31
	Gram	131.01
	Milliliter Not Reported	21.00 4.00
	Ounce	1.00
Other Stimulants (Adipex, Fastine, Benzadi		
	Drug Type Measure	Quantity
	Dose Units/Items Gram	292.50 26.00
	Not Reported	1.00
	Ounce	1.76
PCP		
	Drug Type Measure	Quantity
	Dose Units/Items	1.00

Seized Drug Report Summary

2003

Unknown Type Drug

Drug Type Measure	Quantity
Dose Units/Items	1,426.01
Gram	67.20
Not Reported	13.00
Ounce	1.00

DOMESTIC VIOLENCE

2003

Domestic violence is a phenomenon that erodes the infrastructure of our families; our social makeup and our culture as well threaten the integrity of our future. Because the West Virginia legislature has recognized the importance of addressing this issue, the WV code (§ 48-27-101) expresses that:

"Every person has a right to be safe and secure in his or her home and family and to be free from domestic violence.

Children are often physically assaulted or witness violence against one of their parents or other family or household members, violence which too often untimely results in death. These children may suffer deep and lasting emotional harm from victimization and exposure from domestic violence.

Domestic violence is a major health and law enforcement problem with enormous costs to the state in both dollars and human lives. It affects people of all racial and ethnic backgrounds and all socioeconomic classes; and

Domestic violence can be deterred, prevented or reduced by legal intervention that treats this problem with the seriousness that it deserves."

"Domestic violence "or "abuse" in West Virginia is defined by §48-27-202 as the occurrence of one or more of the following acts between family or household members:

"Attempting to cause or intentionally knowingly or recklessly causing physical harm to another with or without dangerous or deadly weapons;

Placing another in reasonable apprehension of physical harm; Creating fear of physical harm by harassment, psychological abuse or threatening acts;

Committing either sexual assault or sexual abuse...; Holding, confining detaining or abducting another person against that person's will."

The following reports summarize the information on Domestic Violence in West Virginia as reported to law enforcement during 2003.

Domestic Violence

2003 Offenses and Time of Day

	0.00:00	1.00:00	2.00:00	3.00:00	4.00:00	5.00:00	6.00:00	7.00:00	8.00:00	9.00:00	10.00:0	11.00:0	12.00:0	13.00:0	14.00:0	15.00:0	16.00:0	17.00:0	18.00:0	19.00:0	20.00:0	21.00:0	22.00:0	23.00:0	Others	Total
Aggravated Assault	104	33	46	27	20	16	15	17	19	17	24	21	35	20	25	35	36	56	62	63	75	72	68	58	5	969
Forcible Fondling	41	2	0	1	1	2	3	1	3	2	6	1	7	4	0	6	8	0	-5	1	0	1	2	0	4	. 101
Forcible Rape	13	2	1	1	0	0	0	0	0	5	1	0	3	0	2	1	0	1	1	1	1	3	5	3	2	46
Forcible Sodomy	8	0	0	0	0	0	0	0	2	0	0	0	2	2	0	2	2	3	1	3	1	0	4	3	0	33
Incest	1	1	0	0	0	1	0	0	1	0	1	0	0	0	0	1	1	0	0	0	0	0	0	0	0	7
Intimidation	102	42	25	37	19	21	15	19	40	32	40	38	68	46	41	44	55	55	74	69	67	83	58	80	3	1,173
Kidnaping/Abduction	8	1	1	0	1	0	1	1	3	0	0	0	2	1	1	1	4	2	3	4	3	1	3	1	0	42
Murder and Nonnegligent	2	1	0	1	0	0	0	0	0	0	4	1	0	0	0	0	3	1	0	3	0	1	0	0	0	17
Sexual Assault With An Object	10	0	1	0	1	0	0	1	2	0	1	0	3	0	2	1	1	0	1	3	0	3	0	1	1	32
Simple Assault	443	271	234	198	117	90	67	99	139	129	168	171	269	245	251	247	322	355	380	359	416	441	418	398	7	6,234
Statutory Rape	9	0	2	1	1	0	0	0	0	3	1	2	0	0	2	0	0	1	3	4	0	0	0	0	0	29
Total	741	353	310	266	160	130	101	138	209	188	246	234	389	318	324	338	432	474	530	510	563	605	558	544	22	8,683

NOTE

An INCIDENT (or investigation) may involve more than one offense. This explains why domestic violence totals vary in different reports.

Times are listed in military time. Offenses that did not have a time reported were not included in this report.

Offenses and Incident Month

2003 Domestic Violence

	((01) Jan	(02) Feb	(03) Mar	(04) Apr	(05) May	(06) Jun	(07) Jul	(08) Aug	(09) Sep	(10) Oct	(11) Nov	(12) Dec	Total
Aggravated Assault	89	81	111	108	131	132	125	114	101	130	99	88	1,309
Forcible Fondling	16	9	13	6	14	17	11	14	7	9	15	10	141
Forcible Rape	5	6	7	3	4	4	2	8	4	6	5	4	58
Forcible Sodomy	2	0	1	8	4	7	2	3	2	2	0	5	36
Incest	1	1	3	5	1	1	3	2	0	0	0	1	18
Intimidation	123	128	104	93	115	153	108	114	108	102	96	83	1,327
Kidnaping/Abduction	6	8	10	2	4	5	5	15	3	5	3	6	72
Murder and Nonnegligent Manslaughter	4	3	2	2	1	3	1	2	2	1	1	2	24
Negligent Manslaughter	0	0	0	0	0	0	0	1	0	0	0	0	1
Sexual Assault With An Object	5	2	7	2	8	3	1	3	1	5	3	2	42
Simple Assault	595	561	629	587	631	669	666	692	631	593	558	517	7,329
Statutory Rape	11	2	5	2	5	7	8	3	0	6	3	2	54
Total	857	801	892	818	918	1,001	932	971	859	859	783	720	10,411

NOTE

An INCIDENT (or investigation) may involve more than one offense. This explains the difference in domestic violence totals in different reports.

Offenses and Victim to Offender Relationships

	Child of Intimate Partner	Estrange d Spouse	Homose xual Relations hip	Intimate Partner	Other Househo Id Member	Victim was Boyfrien d/Girlfrie nd	Victim was Child	Victim was Common -Law Spouse	Victim was Ex-Spou se	Victim was Grandchi Id	Victim was Grandpa rent	Victim was Inlaw	Victim was Other Family Member	Victim was Parent	Victim was Sibling (Brother or Sister)	Victim was Spouse	Victim was Stepchild	Victim was Steppare nt	Victim was Stepsibli ng (Stepbrot her or Stepsiste	Total
Aggravated Assault	14	20	6	167	26	100	234	60	23	9	8	28	67	105	57	304	22	14	2	1,266
Forcible Fondling	6	0	0	5	9	2	38	1	1	9	1	3	28	0	5	1	13	6	4	132
Forcible Rape	2	1	0	18	2	5	7	2	1	1	0	0	8	0	2	4	2	0	1	56
Forcible Sodomy	2	0	0	4	0	1	2	2	2	3	0	0	8	0	5	2	3	0	1	35
Incest	0	0	0	0	0	1	10	0	0	0	0	0	0	0	2	0	5	0	0	18
Intimidation	6	72	4	210	10	109	43	90	64	1	7	26	51	113	42	410	7	16	1	1,282
Kidnaping/ Abduction	0	3	0	9	1	2	28	4	7	2	0	0	1	2	0	12	1	0	0	72
Murder and Nonneglige nt Manslaugh	0	0	0	1	1	5	2	1	0	1	0	1	1	3	3	4	1	0	0	24

	Child of Intimate Partner	Estrange d Spouse	Homose xual Relations hip	Intimate Partner	Other Househo Id Member	Victim was Boyfrien d/Girlfrie nd	Victim was Child	Victim was Common -Law Spouse	Victim was Ex-Spou se	Victim was Grandchi Id	Victim was Grandpa rent	Victim was Inlaw	Victim was Other Family Member	Victim was Parent	Victim was Sibling (Brother or Sister)	Victim was Spouse	Victim was Stepchild	Victim was Steppare nt	Victim was Stepsibli ng (Stepbrot her or Stepsiste	Total
Negligent Manslaugh ter	0	0	0	0	0	0	1	0	0	0	0	0	0	0	0	0	0	0	0	1
Sexual Assault With An Object	0	0	0	4	5	3	5	0	0	4	0	0	6	0	1	4	7	1	0	40
Simple Assault	17	176	52	1,346	69	718	358	643	154	12	24	157	322	499	439	2,065	91	75	14	7,231
Statutory Rape	1	0	0	1	5	6	17	0	0	3	0	0	10	0	2	0	2	1	0	48
Total	48	272	62	1,765	128	952	745	803	252	45	40	215	502	722	558	2,806	154	113	23	10,205

NOTE

This report lists offenses. An INCIDENT may contain more than one offense. This explains differences in domestic violence totals in various reports.

Victim/Offender Relationship and Weapon Used During Offense

	Asphyxiati on (by Drowning, Strangula	Blunt Object (Club, Hammer,	Drugs/Na rcotics/SI eeping Pills	Fire/Incen diary Device	Firearm (Type Not Stated)	Handgun	Handgun - Automatic	Knife/Cutt ing Instrumen t (Icepick,	Motor Vehicle (When Used as	None	Other	Other Firearm	Personal Weapons (Hands, Feet,	Poison	Rifle	Rifle - Automatic	Shotgun	Shotgun - Automatic	Unknown	Total
Child of Intimate Partner	0	2	0	0	0	0	0	3	0	1	2	0	32	0	0	0	0	0	5	45
Estranged Spouse	0	3	0	0	0	1	0	5	0	36	10	0	148	0	0	0	0	0	4	207
Homosexual Relationship	0	3	0	0	0	0	0	2	0	8	2	0	42	0	0	0	0	0	1	58
Intimate Partner	0	17	0	0	4	21	1	35	4	240	52	1	1,171	0	1	0	2	0	40	1,589
Other Household Member	0	4	0	0	1	2	0	9	0	23	2	0	79	0	1	0	0	0	2	123
Victim was Boyfriend/Girl friend	1	5	1	1	2	3	2	19	2	61	32	0	717	0	2	0	3	0	9	860
Victim was Child	0	6	2	0	1	11	0	5	2	144	50	0	434	0	4	0	2	0	28	689
Victim was Common-La w Spouse	0	4	0	1	0	3	0	12	3	94	25	0	565	0	4	0	5	0	10	726

	Asphyxiati on (by Drowning, Strangula	Blunt Object (Club, Hammer,	Drugs/Na rcotics/SI eeping Pills	Fire/Incen diary Device	Firearm (Type Not Stated)	Handgun	Handgun - Automatic	Knife/Cutt ing Instrumen t (Icepick,	Motor Vehicle (When Used as	None	Other	Other Firearm	Personal Weapons (Hands, Feet,	Poison	Rifle	Rifle - Automatic	Shotgun	Shotgun - Automatic	Unknown	Total
Victim was Ex-Spouse	0	2	0	0	1	1	0	2	0	38	3	0	136	0	2	0	0	0	7	192
Victim was Grandchild	0	0	0	0	0	1	0	0	0	11	3	0	26	0	0	0	0	0	0	41
Victim was Grandparent	0	1	0	0	0	0	0	3	0	5	1	0	24	0	0	0	0	0	0	34
Victim was Inlaw	0	6	0	0	1	5	1	5	1	21	5	0	142	0	2	0	3	0	2	194
Victim was Other Family Member	0	5	0	0	1	10	0	11	0	61	24	0	335	0	3	2	1	2	7	462
Victim was Parent	0	9	0	0	5	3	2	18	1	82	31	0	473	0	2	0	1	0	6	633
Victim was Sibling (Brother or Sister)	0	5	0	0	2	4	1	18	1	67	24	1	389	1	3	0	2	0	8	526
Victim was Spouse	0	17	0	0	9	21	0	23	5	318	67	0	1,894	0	7	0	11	0	53	2,425
Victim was Stepchild	0	2	0	0	1	1	0	1	0	20	8	0	113	0	0	0	0	0	1	147
Victim was Stepparent	0	3	0	0	0	0	0	6	0	17	12	0	59	1	1	0	0	0	5	104
Victim was Stepsibling (Stepbrother or Stepsister)	0	0	0	0	0	0	0	0	0	3	2	0	17	0	0	0	0	0	0	22
Total	1	94	3	2	28	87	7	177	19	1250	355	2	6796	2	32	2	30	2	188	9,077

			Victim Se	x	_		Victim Race	•		Victim Eth	nicity		Vict	tim Resident S	tatus
Offense	Age Group	Male	Female	Unk	White	Black	Asian	Indian	Unk	Hispanic	NonHisp.	Unk	Resident	NonResiden	Unk
Aggravated Assault															
	'00' - Unknown	13	15	0	23	1	0	0	4	0	14	14	23	2	3
	10 and Under	92	82	1	143	20	2	0	10	1	145	29	151	23	1
	11 - 12	17	19	0	33	1	0	0	2	0	31	5	33	3	0
	13 - 14	15	13	0	27	1	0	0	0	0	22	6	21	6	1
	15	3	10	0	13	0	0	0	0	0	12	1	11	2	0
	16	6	13	0	18	1	0	0	0	0	14	5	19	0	0
	17	6	12	0	18	0	0	0	0	0	15	3	18	0	0
	18	13	19	0	27	5	0	0	0	0	26	6	31	1	0
	19	7	14	0	16	5	0	0	0	0	21	0	21	0	0
	20	3	22	0	23	2	0	0	0	0	22	3	24	1	0
	21	6	25	0	27	4	0	0	0	1	25	5	25	4	2
	22	9	25	0	30	2	0	0	2	0	28	6	30	2	0
	23	9	17	0	23	2	0	0	1	1	21	4	26	0	0
	24	10	21	0	29	2	0	0	0	0	26	5	28	2	0
	25 - 29	53	110	0	153	9	0	0	1	0	140	23	142	13	1
	30 - 34	35	98	0	123	8	0	0	2	0	114	19	117	8	3
	35 - 39	37	91	0	120	7	0	0	1	0	107	21	115	5	2
	40 - 44	52	76	0	113	13	1	0	1	0	110	18	114	9	0
	45 - 49	33	65	0	89	9	0	0	0	0	83	15	93	3	0
	50 - 54	20	21	0	35	5	0	0	1	0	36	5	37	3	0
	55 - 59	13	17	0	29	1	0	0	0	0	25	5	25	5	0
	60 - 64	6	8	0	14	0	Ö	Ö	Ö	Ö	8	6	13	1	Ö
	65 and Over	8	12	0	18	2	0	0	Ō	0	20	0	20	0	0
Forcible Fondling				-		_		-	-	-				-	
	'00' - Unknown	0	1	0	1	0	0	0	0	0	1	0	1	0	0
	10 and Under	32	51	0	78	1	0	2	2	0	69	14	70	11	0
	11 - 12	2	14	0	15	0	0	1	0	0	14	2	15	1	0
	13 - 14	1	15	0	15	1	0	0	0	0	13	3	14	2	0
	15	1	6	0	7	0	0	0	0	0	6	1	7	0	0
	16	0	2	0	2	0	0	0	0	0	1	1	1	1	0
	17	0	2	0	2	0	0	0	0	0	2	0	2	0	0
	18	0	1	0	1	0	0	0	0	0	1	0	1	0	0
	20	0	1	0	1	0	0	0	0	0	1	0	1	0	0
	21	0	2	0	2	0	0	0	0	0	2	0	2	0	0
	22	0	1	0	1	0	0	0	0	0	1	0			
	25 - 29	0	3	0	3	0	0	0	0	0	3	0	3	0	0

			Victim Se	x	_	,	Victim Race	•		Victim Et	hnicity		Vic	tim Resident S	tatus
Offense	Age Group	Male	Female	Unk	White	Black	Asian	Indian	Unk	Hispanic	NonHisp.	Unk	Resident	NonResiden	Unk
	30 - 34	0	1	0	1	0	0	0	0	0	0	1	1	0	0
	35 - 39	0	2	0	2	0	0	0	0	0	1	1	2	0	0
Forcible Rape		-		-			_	-						_	-
	10 and Under	0	8	0	8	0	0	0	0	0	8	0	6	2	0
	11 - 12	0	5	0	5	0	0	0	0	0	5	0	3	1	0
	13 - 14	0	9	Ö	9	Ö	Ō	0	Ö	0	8	1	8	0	0
	15	0	10	0	10	0	0	0	0	0	9	1	9	0	0
	16	0	5	0	5	0	0	0	0	0	5	0	4	0	0
	17	0	1	0	1	0	0	0	0	0	1	0	1	0	0
	19	0	1	0	1	0	0	0	0	0	1	0	0	1	0
	20	0	1	0	1	0	0	0	0	0	1	0	1	0	0
	22	0	3	0	2	1	0	0	0	0	3	0	1	0	0
	23	0	3	0	3	0	0	0	0	0	2	1	2	0	0
	25 - 29	0	1	0	1	0	0	0	0	0	1	0	1	0	0
	30 - 34	0	2	0	2	0	0	0	0	0	2	0	2	0	0
	35 - 39	0	5	0	5	0	0	0	0	0	5	0	5	0	0
	40 - 44	0	1	0	1	0	0	0	0	0	1	0	1	0	0
	45 - 49	0	2	0	1	1	0	0	0	0	2	0	1	0	0
Forcible Sodomy															
	'00' - Unknown	1	0	0	1	0	0	0	0	0	1	0	1	0	0
	10 and Under	10	8	0	17	1	0	0	0	0	18	0	14	3	0
	11 - 12	1	1	0	1	0	0	0	1	0	1	1	2	0	0
	13 - 14	0	1	0	1	0	0	0	0	0	1	0	1	0	0
	15	1	1	0	1	0	0	0	1	0	1	1	1	0	1
	17	0	1	0	1	0	0	0	0	0	1	0	1	0	0
	20	0	1	0	1	0	0	0	0	0	1	0	0	1	0
	25 - 29	0	2	0	2	0	0	0	0	0	2	0	1	1	0
	30 - 34	0	2	0	2	0	0	0	0	0	2	0	2	0	0
	35 - 39	0	1	0	1	0	0	0	0	0	0	1	1	0	0
	40 - 44	0	3	0	3	0	0	0	0	0	3	0	3	0	0
	45 - 49	0	1	0	1	0	0	0	0	0	1	0	1	0	0
	50 - 54	0	1	0	0	0	0	0	1	0	0	1	0	0	1
Incest															
	10 and Under	2	4	0	6	0	0	0	0	0	6	0	4	1	0
	11 - 12	0	3	0	3	0	0	0	0	0	3	0	1	0	0
	13 - 14	1	2	0	3	0	0	0	0	0	3	0	2	0	0
	17	0	1	0	1	0	0	0	0	0	1	0	1	0	0

			Victim Se	x	_	,	Victim Race	•		Victim Eth	nnicity		Vic	tim Resident S	tatus
Offense	Age Group	Male	Female	Unk	White	Black	Asian	Indian	Unk	Hispanic	NonHisp.	Unk	Resident	NonResiden	Unk
	19	0	1	0	1	0	0	0	0	0	1	0			
	25 - 29	1	3	0	4	0	0	0	0	0	4	0	1	3	0
Intimidation															
	'00' - Unknown	34	104	1	127	2	0	0	10	0	29	110	132	1	3
	10 and Under	4	4	0	8	0	0	0	0	0	8	0	8	0	0
	11 - 12	2	0	0	2	0	0	0	0	0	2	0	2	0	0
	13 - 14	5	0	0	4	1	0	0	0	0	3	2	4	0	0
	15	2	5	0	6	1	0	0	0	0	6	1	7	0	0
	16	4	6	0	10	0	0	0	0	0	8	2	9	0	0
	17	4	8	0	12	0	0	0	0	0	12	0	9	0	0
	18	1	19	0	17	0	0	0	3	0	17	3	15	4	0
	19	6	16	0	19	3	0	0	0	0	19	3	17	2	0
	20	4	37	0	38	3	0	0	0	0	37	4	36	3	0
	21	5	43	0	46	1	1	0	0	0	39	9	45	2	0
	22	6	35	0	39	1	0	0	1	0	38	3	29	8	0
	23	4	34	0	34	3	0	0	1	0	31	7	29	4	0
	24	7	46	0	49	4	0	0	0	0	45	8	46	6	0
	25 - 29	22	150	0	155	14	2	0	1	0	157	14	147	8	0
	30 - 34	22	139	0	152	9	0	0	0	0	137	24	136	13	0
	35 - 39	22	128	0	140	7	0	0	3	0	135	15	130	16	0
	40 - 44	30	103	0	125	7	1	0	0	0	118	15	118	7	0
	45 - 49	26	75	0	93	5	1	0	2	0	85	16	88	4	1
	50 - 54	13	35	0	45	3	0	0	0	0	42	6	44	2	0
	55 - 59	9	24	0	33	0	0	0	0	0	29	4	27	1	0
	60 - 64	4	9	0	13	0	0	0	0	0	11	2	12	0	0
	65 and Over	9	22	0	30	1	0	0	0	1	26	4	25	1	0
Kidnaping/Abduction															
	'00' - Unknown	2	3	0	4	0	0	0	1	0	4	1	4	0	1
	10 and Under	14	9	0	22	0	0	0	1	0	21	2	14	7	0
	11 - 12	1	1	0	1	0	0	0	1	0	1	1	2	0	0
	13 - 14	0	2	0	2	0	0	0	0	0	2	0	2	0	0
	17	0	2	0	1	0	0	0	1	0	1	1	2	0	0
	18	0	1	0	1	0	0	0	0	0	0	1	0	1	0
	19	0	3	0	3	0	0	0	0	0	3	0	3	0	0
	20	0	1	0	1	0	0	0	0	0	1	0	1	0	0
	22	1	3	0	4	0	0	0	0	0	2	2	2	2	0
	23	0	1	0	1	0	0	0	0	0	1	0	1	0	0

			Victim Se	x	_	•	Victim Race	e		Victim Ethi	nicity		Vic	tim Resident S	tatus
Offense	Age Group	Male	Female	Unk	White	Black	Asian	Indian	Unk	Hispanic N	NonHisp.	Unk	Resident	NonResiden	Unk
	24	0	2	0	2	0	0	0	0	0	2	0	2	0	0
	25 - 29	1	4	0	4	1	0	0	0	0	5	0	2	3	0
	30 - 34	4	4	0	7	1	0	0	0	0	8	0	6	2	0
	35 - 39	3	2	0	4	1	0	0	0	0	5	0	5	0	0
	40 - 44	2	0	0	2	0	0	0	0	0	2	0	2	0	0
	45 - 49	1	1	0	1	1	0	0	0	0	2	0	2	0	0
	50 - 54	3	0	0	3	0	0	0	0	0	3	0	3	0	0
	55 - 59	0	1	0	1	0	0	0	0	0	1	0	1	0	0
Murder and Nonneglige	ent Manslaughter														
	10 and Under	3	0	0	3	0	0	0	0	0	3	0	3	0	0
	18	0	2	0	2	0	0	0	0	0	1	1	0	2	0
	20	0	1	0	1	0	0	0	0	0	1	0	1	0	0
	35 - 39	2	1	0	3	0	0	0	0	0	2	1	3	0	0
	40 - 44	1	3	0	4	0	0	0	0	0	4	0	3	0	0
	45 - 49	2	5	0	6	1	0	0	0	0	7	0	6	1	0
	50 - 54	0	1	0	1	0	0	0	0	0	1	0	1	0	0
	55 - 59	0	2	0	2	0	0	0	0	0	2	0	2	0	0
	60 - 64	1	0	0	1	0	0	0	0	0	1	0	1	0	0
Negligent Manslaughte	er														
	10 and Under	1	0	0	1	0	0	0	0	0	1	0	1	0	0
Sexual Assault With Ar	n Object														
	10 and Under	3	14	0	17	0	0	0	0	0	17	0	11	2	0
	11 - 12	0	2	0	2	0	0	0	0	0	2	0	1	1	0
	13 - 14	2	4	0	5	1	0	0	0	0	5	1	6	0	0
	15	1	2	0	2	0	0	0	1	0	2	1	2	0	1
	21	1	2	0	3	0	0	0	0	0	3	0	2	1	0
	22	0	2	0	2	0	0	0	0	0	2	0	2	0	0
	30 - 34	0	2	0	2	0	0	0	0	0	2	0	2	0	0
	35 - 39	0	2	0	2	0	0	0	0	0	2	0	2	0	0
	40 - 44	1	0	0	1	0	0	0	0	0	1	0	1	0	0
	45 - 49	0	1	0	1	0	0	0	0	0	1	0	1	0	0
	50 - 54	0	2	0	2	0	0	0	0	0	2	0	2	0	0
Simple Assault															
	'00' - Unknown	72	204	2	258	4	0	0	16	1	79	198	254	8	8
	10 and Under	48	38	0	80	6	0	0	0	1	77	8	73	5	0
	11 - 12	32	27	0	52	5	0	0	2	0	48	11	53	0	1
	13 - 14	48	51	0	93	5	1	0	0	0	91	8	85	5	0

Victim Offense/Age and Characteristics 2003 Domestic Violence

			Victim Sex	x	_	,	Victim Race	e		Victim Et	hnicity		Vict	im Resident St	atus
Offense	Age Group	Male	Female	Unk	White	Black	Asian	Indian	Unk	Hispanic	NonHisp.	Unk	Resident	NonResiden	Unk
	15	20	55	0	89	4	0	0	0	0	87	6	82	7	0
	16	38 32	66	0	93	4 5	0	0	0	0	90	8	89	3	0
	17	35	87	0	93 114	Ω Q	0	0	0	0	110	12	90	13	1
	18	41	162	0	188	14	0	0	1	1	178	24	161	19	0
	19	35	190	0	197	27	0	0	1	0	197	28	181	23	0
	20	39	200	0	215	23	0	0	1	0	204	35	184	29	0
	21	38	227	0	240	24	0	0	1	1	236	28	209	23	5
	22	34	208	0	221	19	0	0	2	2	212	28	192	24	2
	23	44	233	0	247	28	0	0	2	1	240	36	230	16	1
	24	56	219	1	243	29	1	0	3	2	245	29	219	23	0
	25 - 29	189	928	0	1,021	89	1	0	6	4	1,014	99	901	103	4
	30 - 34	180	816	0	924	61	1	0	10	3	898	95	817	75	5
	35 - 39	204	683	0	817	62	0	1	7	1	790	96	738	62	5
	40 - 44	192	519	0	652	54	0	0	5	2	641	68	599	51	5
	45 - 49	139	337	0	444	31	1	0	0	1	425	50	385	34	0
	50 - 54	66	148	0	195	15	2	0	2	2	190	22	182	11	1
	55 - 59	63	71	0	126	6	0	0	2	0	115	19	106	13	0
	60 - 64	27	56	0	81	1	0	0	1	0	75	8	73	2	2
	65 and Over	34	58	0	89	3	0	0	0	0	81	11	75	7	0
Statutory Rape															
	10 and Under	1	27	0	28	0	0	0	0	0	26	2	20	6	2
	11 - 12	0	2	0	2	0	0	0	0	0	2	0	1	1	0
	13 - 14	1	11	0	9	2	0	0	1	0	9	3	11	0	0
	15	2	3	0	5	0	0	0	0	0	4	1	5	0	0
	16	0	2	0	1	1	0	0	0	0	1	1	2	0	0
	17	0	11	0	_ 1	0	0	0	0	0	1	0	1	0	0
	Total	2,504	7,760	5	9,429	702	15	4	119	26	8,810	1,432	8,579	788	63

NOTE

This report lists offenses. An INCIDENT may contain more than one offense. This explains difference in domestic violence totals in various reports.

Domestic Violence

						Exter Abus			Ac	tion Taken			
	Total Investi- gations	Is the Complainant the Victim?	Repeat Complainants	How many previous calls?	Simple Assaults	Aggra- vated Assaults	Homicides	Other	Arrest	Refferal	Other	Average Response Time in minutes	Total Time Involved in hours
Barbour County													
Philippi PD	31	30	11	35	23	2	0	6	17	11	3	3	46
Philippi SP	18	18	7	15	12	1	0	8	12	9	10	17	45
TOTAL for Barbour County	49	48	18	50	35	3	o	14	29	20	13	8	91
Berkeley County	ì												
Berkeley Co SO	27	17	2	22	2	4	0	21	3	1	23	9	831
Martinsburg PD	132	101	33	80	116	16	0	42	90	21	67	3	324
Martinsburg SP	187	195	79	172	135	40	0	44	85	100	34	13	367
TOTAL for Berkeley County	346	313	114	274	253	60	o	107	178	122	124	9	1,522
Boone County													
Boone Co SO	46	43	14	24	27	4	0	15	5	37	4	15	59
Madison PD	10	10	0	0	9	0	0	3	10	0	2	4	22
Danville PD	4	4	1	2	4	0	0	0	0	2	2	16	4

						Abus			Ad	ction Taken			
	Total Investi- gations	Is the Complainant the Victim?	Repeat Complainants	How many previous calls?	Simple Assaults	Aggra- vated Assaults	Homicides	Other	Arrest	Refferal	Other	Average Response Time in minutes	Total Time Involved in hours
Danville SP	44	45	8	23	38	5	0	3	30	11	11	13	149
Whitesville SP	19	14	5	7	12	2	0	6	7	4	9	21	83
TOTAL for Boone County	123	116	28	56	90	11	0	27	52	54	28	14	317
Braxton County													
Braxton Co SO	19	19	3	3	10	10	0	3	17	1	5	8	48
Sutton SP	12	9	3	4	13	1	0	2	10	2	4	23	50
TOTAL for Braxton County	31	28	6	7	23	11	0	5	27	3	9	14	98
Brooke County	ï												
Brooke Co SO	29	29	3	5	29	1	0	0	8	2	20	10	464
Follansbee PD	18	19	6	20	14	0	1	5	8	5	7	5	59
Wellsburg PD	1	1	0	0	1	0	0	0	0	1	0	5	1
Wellsburg SP	9	7	2	9	3	4	0	2	2	1	6	12	18
TOTAL for Brooke County	57	56	11	34	47	5	1	7	18	9	33	9	542
Cabell County													
Cabell Co SO	8	10	1	1	6	0	1	4	3	4	4	20	17
Barboursville PD	19	36	6	13	33	0	0	4	2	33	2	9	98
Huntington PD	444	461	16	46	439	7	0	23	164	286	19	14	5,209
Milton PD	12	11	2	4	5	5	0	2	1	8	3	5	253

						Exter Abus			Ac	tion Taken			
	Total Investi- gations	Is the Complainant the Victim?	Repeat Complainants	How many previous calls?	Simple Assaults	Aggra- vated Assaults	Homicides	Other	Arrest	Refferal	Other	Average Response Time in minutes	Total Time Involved in hours
Marshall Univ Police	1	1	0	0	0	0	0	1	0	0	1	10	1
Huntington SP	68	54	25	100	43	6	0	28	18	44	17	10	109
TOTAL for Cabell County	552	573	50	164	526	18	1	62	188	375	46	13	5,687
Calhoun County													
Calhoun Co SO	1	1	1	2	0	1	0	0	0	0	1	20	30
Grantsville SP	6	6	2	2	8	1	0	0	5	4	0	13	38
TOTAL for Calhoun County	7	7	3	4	8	2	0	0	5	4	1	14	68
Clay County													
Clay Co SO	2	2	0	0	1	1	0	0	2	0	0	18	185
Clay SP	14	10	5	7	8	3	1	3	5	4	6	16	93
TOTAL for Clay County	16	12	5	7	9	4	1	3	7	4	6	17	278
Doddridge County													
West Union SP	20	20	5	13	13	3	0	4	14	6	0	1	72
TOTAL for Doddridge County	20	20	5	13	13	3	0	4	14	6	0	1	72
Fayette County													
Fayette Co SO	89	100	8	16	91	9	1	21	36	3	83	16	235
Fayetteville PD	4	4	0	0	2	0	0	2	3	0	1	3	138
Montgomery PD	6	5	1	2	1	1	0	5	5	3	1	8	173
Mount Hope PD	9	12	0	4	3	1	0	8	0	1	11	5	45

						Exter Abus			Ac	ction Taken			
	Total Investi- gations	Is the Complainant the Victim?	Repeat Complainants	How many previous calls?	Simple Assaults	Aggra- vated Assaults	Homicides	Other	Arrest	Refferal	Other	Average Response Time in minutes	Total Time Involved in hours
Smithers PD	5	6	2	15	3	1	0	2	5	0	1	96	263
WVU Tech-Security	1	1	0	0	0	0	0	1	0	0	1	10	1
Gauley Bridge PD	1	1	1	4	0	0	0	1	0	1	0	1	1
Gauley Bridge SP	17	13	9	27	15	1	0	2	8	7	3	14	50
Oak Hill SP	31	27	8	38	24	2	0	7	3	11	19	48	387
TOTAL for Fayette County	163	169	29	106	139	15	1	49	60	26	120	23	1,293
Gilmer County	ī												
Gilmer Co SO	13	10	2	6	10	0	0	3	3	0	10	54	1,764
Glenville PD	4	3	0	1	13	1	0	1	2	0	13	93	46
Glenville SP	6	5	3	10	5	0	0	1	3	1	2	28	17
TOTAL for Gilmer County	23	18	5	17	28	1	o	5	8	1	25	54	1,827
Grant County	1												
Grant Co SO	18	15	1	4	14	1	0	5	15	0	5	15	419
Petersburg SP	13	9	4	3	9	1	0	7	6	4	7	14	49
TOTAL for Grant County	31	24	5	7	23	2	0	12	21	4	12	15	468
Greenbrier County													
Greenbrier Co SO	39	29	6	11	20	28	1	6	22	4	29	16	1,702
Lewisburg PD	14	10	0	7	12	3	0	0	8	2	5	5	85

						Exter Abus			Ad	ction Taken			
	Total Investi- gations	Is the Complainant the Victim?	Repeat Complainants	How many previous calls?	Simple Assaults	Aggra- vated Assaults	Homicides	Other	Arrest	Refferal	Other	Average Response Time in minutes	Total Time Involved in hours
Ronceverte PD	4	5	2	32	0	4	0	2	6	0	0	12	11
White Sulfur Springs PD	9	12	9	21	11	1	0	0	11	0	1	6	28
Lewisburg SP	29	16	5	9	9	9	1	10	7	6	16	16	663
Rainelle SP	3	3	1	2	2	1	0	0	3	0	0	6	9
TOTAL for Greenbrier County	98	75	23	82	54	46	2	18	57	12	51	13	2,498
Hampshire County	j .												
Hampshire Co SO	38	46	7	30	39	19	0	7	50	3	16	23	2,680
Romney PD	3	1	3	6	2	1	0	0	2	0	1	34	6
Capon Bridge PD	1	1	0	0	1	0	0	0	1	0	0	1	5
Romney SP	87	147	37	91	116	14	4	22	45	31	80	35	343
TOTAL for Hampshire County	129	195	47	127	158	34	4	29	98	34	97	31	3,034
Hancock County	j .												
Hancock Co SO	48	27	2	5	46	9	0	2	42	5	10	13	118
Chester PD	4	4	0	0	4	0	0	0	2	0	2	7	10
Weirton PD	129	119	9	59	101	3	0	25	7	35	87	4	1,544
New Cumberland PD	4	3	1	1	4	0	0	0	4	0	0	533	100
New Cumberland SP	2	2	1	4	1	1	0	0	2	0	0	6	8
TOTAL for Hancock County	187	155	13	69	156	13	0	27	57	40	99	17	1,780

						Exter Abus			Ad	ction Taken			
	Total Investi- gations	Investi- the	t Repeat Complainants	How many previous calls?	Simple Assaults	Aggra- vated Assaults	Homicides	Other	Arrest	Refferal	Other	Average Response Time in minutes	Total Time Involved in hours
Hardy County													
Hardy Co SO	14	18	4	11	10	5	0	6	8	0	13	16	142
Moorefield PD	9	14	5	7	6	4	0	5	14	0	1	9	1,036
Wardensville PD	1	0	0	0	1	0	0	0	1	0	0	30	1
Moorefield SP	26	32	13	27	25	4	0	11	16	7	17	20	111
TOTAL for Hardy County	50	64	22	45	42	13	o	22	39	7	31	17	1,290
Harrison County													
Harrison Co SO	149	141	55	162	169	27	0	9	91	62	52	20	438
Bridgeport PD	12	20	5	14	11	1	0	8	16	0	4	8	123
Clarksburg PD	118	111	25	67	121	10	0	19	90	4	56	6	209
Salem PD	3	4	3	5	2	1	0	1	2	0	2	3	47
Shinnston PD	20	18	5	13	8	5	0	7	5	6	9	4	1,195
Stonewood PD	5	5	1	1	2	2	0	1	0	0	5	5	19
Nutter Fort PD	8	7	0	0	4	0	0	6	4	2	4	4	658
Bridgeport SP	59	40	21	65	41	9	1	18	37	13	19	17	534
TOTAL for Harrison County	374	346	115	327	358	55	1	69	245	87	151	13	3,223
Jackson County]												
Jackson Co SO	94	87	31	55	72	9	0	23	35	23	46	12	1,279
Ravenswood PD	13	13	4	9	10	2	0	1	11	1	1	2	37

						Exter Abus			Ac	tion Taken			
	Total Investi- gations	Is the Complainant the Victim?	Repeat Complainants	How many previous calls?	Simple Assaults	Aggra- vated Assaults	Homicides	Other	Arrest	Refferal	Other	Average Response Time in minutes	Total Time Involved in hours
Ripley PD	6	6	0	2	4	0	0	2	0	0	6	3	4
Ripley SP	21	13	4	12	14	0	1	7	9	4	9	11	3,153
TOTAL for Jackson County	134	119	39	78	100	11	1	33	55	28	62	11	4,473
Jefferson County													
Jefferson Co SO	7	6	0	0	5	2	0	1	4	0	4	881	7
Charles Town PD	31	24	0	0	27	6	0	1	31	28	25	4	48
Kearneysville SP	77	72	23	64	67	10	0	12	36	37	16	14	173
TOTAL for Jefferson County	115	102	23	64	99	18	0	14	71	65	45	64	228
Kanawha County													
Kanawha Co SO	751	786	118	310	793	67	1	123	227	418	353	26	3,121
Charleston PD	656	952	494	2,089	646	149	0	257	350	554	150	32	60,098
Dunbar PD	87	57	20	27	76	11	0	8	19	61	17	4	112
Nitro PD	51	50	0	0	50	0	0	4	19	34	1	5	2,364
St Albans PD	33	32	1	1	26	2	0	5	9	1	23	3	0
South Charleston PD	66	72	22	74	53	10	0	26	20	46	23	5	447
Chesapeake PD	3	3	0	0	0	2	0	1	0	0	3	5	3
East Bank PD	2	2	0	0	1	1	0	0	0	0	2	5	2
WVSC Security	4	3	0	0	1	1	0	2	0	3	1	2	2

						Exten Abus			Ac	tion Taken		Total	
	Total Investi- gations	Is the Complainant the Victim?	Repeat Complainants	How many previous calls?	Simple Assaults	Aggra- vated Assaults	Homicides	Other	Arrest	Refferal	Other	Average Response Time in minutes	Total Time Involved in hours
Quincy SP	28	27	16	59	17	5	0	8	13	6	11	13	77
So Charleston SP	60	59	6	32	49	5	0	14	18	2	48	11	351
TOTAL for Kanawha County	1,741	2,043	677	2,592	1,712	253	1	448	675	1,125	632	24	66,577
Lewis County													
Lewis Co SO	8	5	3	5	5	2	0	2	6	2	1	24	93
Weston PD	22	3	4	8	20	1	0	1	21	0	1	2	564
Weston SP	12	8	1	2	14	4	0	2	15	0	5	26	52
TOTAL for Lewis County	42	16	8	15	39	7	0	5	42	2	7	13	709
Lincoln County	ì												
Hamlin SP	189	176	58	184	159	20	0	30	68	76	65	15	398
TOTAL for Lincoln County	189	176	58	184	159	20	О	30	68	76	65	15	398
Logan County	ì .												
Logan Co SO	34	36	3	4	32	0	0	5	18	17	2	29	97
Logan PD	31	29	0	0	17	10	0	7	20	6	8	6	34
Man PD	1	1	0	1	1	0	0	0	1	0	0	5	3
Chapmanville PD	9	8	2	8	2	6	0	1	7	0	2	11	307
Logan SP	250	255	124	420	181	43	0	80	187	73	110	14	693
TOTAL for Logan County	325	329	129	433	233	59	0	93	233	96	122	14	1,134

			Repeat	previous		Abus		- Other	Ac	tion Taken			
	Total Investi- gations	Is the Complainar the Victim?			Simple Assaults	Aggra- vated Assaults	Homicides	Other	Arrest	Refferal	Other	Average Response Time in minutes	Total Time Involved in hours
Marion County													
Marion Co SO	47	62	1	0	52	2	0	8	55	0	7	3	2,003
Fairmont PD	111	122	49	51	104	3	0	15	74	44	84	10	294
Mannington PD	4	4	0	2	4	0	0	0	3	0	1	5	166
Fairmont Campus Police	5	5	0	0	0	0	0	5	0	1	4	6	5
Fairmont SP	24	20	2	8	17	3	0	4	2	6	16	9	65
TOTAL for Marion County	191	213	52	61	177	8	0	32	134	51	112	8	2,533
Marshall County													
Marshall Co SO	99	90	23	44	102	1	0	28	46	34	53	4	2,731
Benwood PD	5	12	10	38	12	0	0	0	12	0	0	42	1,226
Cameron PD	4	3	2	5	2	1	0	2	4	1	2	4	616
Glen Dale PD	8	11	4	8	20	0	0	0	20	0	0	1	524
Mc Mechen PD	5	3	1	2	8	1	0	0	9	0	0	3	649
Moundsville PD	36	38	18	46	39	0	0	1	31	6	3	43	106
Moundsville SP	5	3	0	0	3	4	0	1	6	0	2	15	33
TOTAL for Marshall County	162	160	58	143	186	7	0	32	128	41	60	14	5,885
Mason County													
Mason Co SO	49	48	23	45	40	7	0	6	13	6	34	14	59
Point Pleasant PD	45	42	3	8	35	2	0	13	21	21	8	4	13

						Exter Abus			Ad	ction Taken			Total Time Involved in hours
	Total Investi- gations	Is the Complainant the Victim?	Repeat pr	How many previous calls?	Simple Assaults	Aggra- vated Assaults	Homicides	Other	Arrest	Refferal	Other	Average Response Time in minutes	
New Haven PD	1	1	0	0	1	0	0	0	1	0	0	5	2
Mason PD	5	6	5	15	3	2	0	1	2	0	4	2	152
Point Pleasant SP	25	22	14	24	18	1	1	8	7	9	12	14	256
TOTAL for Mason County	125	119	45	92	97	12	1	28	44	36	58	10	482
McDowell County]												
Mc Dowell Co SO	90	94	1	1	61	4	2	33	43	13	44	15	6,620
Keystone PD	1	1	1	3	1	0	0	0	1	0	0	20	2
War PD	3	2	0	0	2	0	0	4	4	1	1	20	415
Welch PD	55	58	29	110	37	16	0	5	57	0	1	5	2,145
Welch SP	16	14	5	8	10	4	0	2	11	0	5	19	30
TOTAL for McDowell County	165	169	36	122	111	24	2	44	116	14	51	12	9,212
Mercer County	1												
Mercer Co SO	376	400	161	365	296	40	2	157	207	247	41	15	698
Bluefield PD	128	156	35	109	129	16	0	48	88	25	82	5	1,081
Princeton PD	169	187	75	421	126	34	0	95	71	86	100	4	789
Matoaka PD	3	4	0	1	1	2	0	1	1	0	3	5	4
Princeton SP	85	81	28	72	70	11	0	12	26	41	28	13	245

						Exten Abus			Ac	ction Taken			
	Total Investi- gations	Is the Complainant the Victim?	Repeat Complainants	How many previous calls?	Simple Assaults	Aggra- vated Assaults	Homicides	Other	Arrest	Refferal	Other	Average Response Time in minutes	Total Time Involved in hours
TOTAL for Mercer County	761	828	299	968	622	103	2	313	393	399	254	10	2,817
Mineral County	ī												
Mineral Co SO	36	35	12	15	35	4	0	5	16	10	18	11	81
Keyser PD	22	23	1	26	21	8	0	4	16	4	13	5	565
Piedmont PD	1	1	0	0	0	0	0	1	0	0	1	5	1
Keyser SP	47	60	24	73	37	12	0	13	24	6	32	25	141
TOTAL for Mineral County	106	119	37	114	93	24	0	23	56	20	64	16	788
Mingo County	1												
Mingo Co SO	27	28	7	28	25	0	0	3	20	0	8	31	66
Williamson PD	26	26	3	66	19	3	1	6	19	3	7	11	1,481
Williamson SP	32	34	7	21	25	4	0	10	21	11	17	23	90
Gilbert SP	28	25	6	19	15	11	0	5	22	5	4	16	2,794
TOTAL for Mingo County	113	113	23	134	84	18	1	24	82	19	36	21	4,431
Monongalia County													
Monongalia Co SO	82	88	62	125	53	13	4	39	22	16	71	45	1,575

Morgantown PD

West Virginia University -Poli 1

Westover PD

						Exten Abus			Ac	tion Taken		Total	
	Total Investi- gations	Is the Complainant the Victim?	Repeat Complainants		Simple Assaults	Aggra- vated Assaults	Homicides	Other	Arrest	Refferal	Other	Average Response Time in minutes	Total Time Involved in hours
Morgantown SP	152	122	76	194	123	5	0	40	51	35	82	14	363
TOTAL for Monongalia County	317	325	163	376	249	49	4	108	114	58	240	20	3,196
Monroe County													
Monroe Co SO	37	36	17	50	29	6	0	3	6	2	32	22	121
Union SP	29	27	2	12	23	4	0	7	7	4	27	2	39
TOTAL for Monroe County	66	63	19	62	52	10	0	10	13	6	59	13	160
Morgan County]												
Morgan Co SO	41	45	8	14	29	6	0	13	18	0	30	8	64
Berkeley Springs SP	25	16	8	23	19	2	0	4	4	7	14	19	45
TOTAL for Morgan County	66	61	16	37	48	8	o	17	22	7	44	12	109
Nicholas County]												
Nicholas Co SO	117	114	35	60	108	17	0	48	61	66	46	31	401
Summersville PD	16	17	3	5	10	0	0	8	12	1	5	5	66
Central WV Drug	1	2	0	0	0	0	0	2	0	0	2	10	4
Richwood SP	1	1	1	3	1	0	0	0	1	0	0	5	2
Summersville SP	18	32	21	43	19	10	0	5	11	6	17	27	88
TOTAL for Nicholas County	153	166	60	111	138	27	0	63	85	73	70	28	561
Ohio County]												
Ohio Co SO	70	97	8	19	86	19	0	30	34	25	76	17	6,719

				_		Abus			Ad	Action Taken			
	Total Investi- gations	Is the Complainant the Victim?	Repeat Complainants	How many previous calls?	Simple Assaults	Aggra- vated Assaults	Homicides	Other	Arrest	Refferal	Other	Average Response Time in minutes	Total Time Involved in hours
Wheeling SP	16	11	2	5	9	4	0	3	6	3	7	6	37
TOTAL for Ohio County	86	108	10	24	95	23	0	33	40	28	83	15	6,756
Pendleton County	1												
Franklin SP	34	32	6	13	36	2	0	4	13	14	15	20	93
TOTAL for Pendleton County	34	32	6	13	36	2	0	4	13	14	15	20	93
Pleasants County													
St Marys PD	7	4	0	2	2	6	0	1	4	0	5	3	680
St Marys SP	6	6	1	1	5	1	0	0	4	0	2	8	16
TOTAL for Pleasants County	13	10	1	3	7	7	0	1	8	0	7	5	696
Pocahontas County													
Pocahontas Co SO	26	30	9	18	25	2	0	3	21	2	7	21	82
Marlinton PD	5	9	2	1	3	6	0	0	5	0	4	8	19
Marlinton SP	27	35	15	28	29	7	0	9	28	3	14	55	149
TOTAL for Pocahontas County	58	74	26	47	57	15	o	12	54	5	25	36	250
Preston County													
Preston Co SO	34	31	22	144	28	5	0	6	30	4	5	15	437
Kingwood PD	1	1	1	1	1	0	0	0	1	0	0	4	300
Terra Alta PD	8	7	3	10	7	1	0	0	3	3	2	4	18

						Exten Abus			Ac		Total		
	Total Investi- gations	Is the Complainant the Victim?	Repeat Complainants	How many previous calls?	Simple Assaults	Aggra- vated Assaults	Homicides	Other	Arrest	Refferal	Other	Average Response Time in minutes	Total Time Involved in hours
Rowlesburg PD	1	1	0	0	1	0	0	0	1	0	0	7	60
Kingwood SP	41	33	13	50	34	4	0	9	22	8	17	17	71
TOTAL for Preston County	85	73	39	205	71	10	o	15	57	15	24	15	886
Putnam County	ĺ												
Putnam Co SO	334	315	62	519	202	17	0	125	61	245	38	6	2,758
Hurricane PD	14	15	5	26	5	1	0	11	7	6	4	6	450
Winfield PD	2	1	0	0	0	1	0	1	0	0	2	8	2
Winfield SP	16	11	9	27	6	7	0	6	3	4	12	8	62
Teays Valley SP	24	18	9	22	17	4	0	3	6	13	5	8	35
TOTAL for Putnam County	390	360	85	594	230	30	o	146	77	268	61	6	3,307
Raleigh County	j .												
Raleigh Co SO	63	82	7	6	52	2	0	28	21	55	6	27	289
Beckley PD	139	231	22	47	188	15	0	28	95	36	100	13	620
Sophia PD	1	1	0	0	1	0	0	0	0	1	0	5	1
Beckley SP	45	36	17	62	32	4	0	17	36	4	13	12	480
TOTAL for Raleigh County	248	350	46	115	273	21	o	73	152	96	119	16	1,390
Randolph County													
Randolph Co SO	10	8	1	8	9	0	0	1	5	0	5	13	211

						Extent of Abuse				Action Taken			Total
	Total Investi- gations	Is the Complainant the Victim?	Repeat Complainants	How many previous calls?	Simple Assaults	Aggra- vated Assaults	Homicides	Other	Arrest	Refferal	Other	Average Response Time in minutes	Total Time Involved in hours
Elkins PD	53	54	29	64	41	9	0	11	21	37	3	3	114
Elkins SP	107	92	28	62	95	17	9	30	64	30	61	15	1,370
TOTAL for Randolph County	170	154	58	134	145	26	9	42	90	67	69	11	1,695
Ritchie County													
Ritchie Co SO	12	6	0	0	7	0	0	9	4	7	5	28	23
Harrisville SP	30	21	6	55	20	11	0	2	16	10	7	14	96
TOTAL for Ritchie County	42	27	6	55	27	11	0	11	20	17	12	18	119
Roane County													
Roane Co SO	29	26	1	2	17	8	0	6	10	1	20	63	76
Spencer PD	10	12	6	15	8	2	0	3	6	0	7	9	1,582
Spencer SP	20	17	5	25	15	3	0	3	13	1	7	26	44
TOTAL for Roane County	59	55	12	42	40	13	o	12	29	2	34	41	1,702
Summers County													
Summers Co SO	35	34	7	17	26	8	0	5	5	0	34	14	49
Hinton PD	18	18	3	4	15	3	0	2	8	1	11	4	24
Hinton SP	4	4	1	1	4	0	0	0	2	0	2	14	7
TOTAL for Summers County	57	56	11	22	45	11	0	7	15	1	47	11	80
Taylor County													
Grafton PD	2	2	1	1	2	0	0	0	1	0	1	5	31

						Abus			Ad	ction Taken			Total Time
	Total Investi- gations	Is the Complainant the Victim?	Repeat Complainants	How many previous calls?	Simple Assaults	Aggra- vated Assaults	Homicides	Other	Arrest	Refferal	Other	Average Response Time in minutes	Total Time Involved in hours
Grafton SP	10	8	1	1	10	2	0	1	10	1	2	9	64
TOTAL for Taylor County	12	10	2	2	12	2	0	1	11	1	3	8	95
Tucker County	ī												
Tucker Co SO	15	14	3	7	8	5	0	2	15	0	0	14	46
Parsons SP	18	18	9	21	18	0	0	3	13	1	7	13	47
TOTAL for Tucker County	33	32	12	28	26	5	o	5	28	1	7	13	93
Tyler County]												
Tyler Co SO	4	4	1	1	3	1	0	0	0	0	4	4	5
TOTAL for Tyler County	4	4	1	1	3	1	o	0	0	0	4	4	5
Upshur County]												
Upshur Co SO	36	31	3	30	30	3	0	4	24	1	12	9	75
Buckhannon PD	29	32	20	68	31	4	0	8	34	3	8	6	106
Buckhannon SP	47	45	19	53	31	4	1	23	18	31	14	16	159
TOTAL for Upshur County	112	108	42	151	92	11	1	35	76	35	34	11	340
Wayne County													
Wayne Co SO	237	261	131	491	177	8	0	76	67	151	43	20	12,232
Ceredo PD	4	4	2	8	1	3	0	0	1	0	3	4	62
Kenova PD	21	18	3	6	4	17	0	0	9	4	8	4	397

					Extent of Abuse				Ac	tion Taken	Average	Total	
	Total Investi- gations	Is the Complainant the Victim?	Repeat Complainants	How many previous calls?	Simple Assaults	Aggra- vated Assaults	Homicides	Other	Arrest	Refferal	Other	Average Response Time in minutes	Total Time Involved in hours
Wayne PD	17	17	7	19	14	0	0	3	1	13	3	10	648
Wayne SP	108	110	37	191	84	29	0	9	41	67	14	24	207
TOTAL for Wayne County	385	410	180	715	280	57	o	88	119	235	71	19	13,546
Webster County	j .												
Upperglade SP	36	27	15	38	19	11	0	13	24	0	19	18	136
TOTAL for Webster County	36	27	15	38	19	11	o	13	24	0	19	18	136
Wetzel County	ì												
Wetzel Co SO	3	3	1	1	2	0	0	1	2	0	1	10	17
New Martinsville PD	21	18	21	159	24	4	0	10	18	4	16	13	62
Paden City SP	7	6	2	6	5	2	0	0	2	0	5	30	82
Hundred SP	12	11	1	1	14	2	0	4	5	1	14	14	183
TOTAL for Wetzel County	43	38	25	167	45	8	0	15	27	5	36	16	344
Wirt County	ì .												
Wirt Co SO	4	5	0	0	5	0	0	0	2	2	1	13	15
Elizabeth SP	18	16	8	22	9	5	0	6	7	5	8	32	248
TOTAL for Wirt County	22	21	8	22	14	5	0	6	9	7	9	29	263
Wood County													
Wood Co SO	269	246	49	127	48	211	0	66	49	191	85	11	18,038
Parkersburg PD	147	147	44	42	153	2	0	29	71	62	51	5	302

						Abuse				Action Taken			
	Total Investi- gations	Is the Complainant the Victim?	Repeat Complainants	How many previous calls?	Simple Assaults	Aggra- vated Assaults	Homicides	Other	Arrest	Refferal	Other	Average Response Time in minutes	Total Time Involved in hours
Vienna PD	49	39	12	15	28	2	0	29	10	43	6	3	63
Williamstown PD	19	15	3	18	11	2	0	6	3	10	6	2	368
Parkersburg SP	19	18	1	3	10	3	0	6	4	15	4	15	107
TOTAL for Wood County	503	465	109	205	250	220	o	136	137	321	152	9	18,878
Wyoming County	1												
Wyoming Co SO	24	22	0	0	22	2	0	0	6	8	10	19	1,725
Mullens PD	1	1	0	0	1	0	0	0	0	0	1	11	56
Pineville PD	8	8	0	1	3	1	0	4	1	3	4	4	54
Oceana PD	30	27	10	32	26	3	0	3	15	5	12	3	81
Jesse SP	5	4	0	1	1	2	0	2	3	0	2	21	19
TOTAL for Wyoming County	68	62	10	34	53	8	0	9	25	16	29	10	1,935
Total for West Virginia	9,400	9,816	2,945	9,592	7,981	1,451	33	2,441	4,445	4,058	3,687	17	180,390

NOTE

Total Investigations is the DISTINCT COUNT of incidents. Other categories count the number of Offenses, so the total may be larger than the number of investigations.

SEXUAL ASSAULTS

2003

Sexual offenses in Incident Based Reporting are Forcible (Forcible Rape, Forcible Sodomy, Sexual Assault with an Object and Forcible Fondling) and Nonforcible (Statutory Rape and Incest). These offenses are crimes, not acts of uncontrolled sexual lust. The victims may be of either sex and of any age. The offense of Forcible Rape requires that the victim and offender to be of opposite sexes, while the other offenses may have both the victim and offender of the same sex.

	<u>VICTIMS</u>	<u>OFFENDERS</u>
Gender	85% were female 15% were male	5% were female 93% were male
Race	94% were white 4% were black 2% were other or unknown	82% were white 11% were black 7% were other or unknown
Age	Average age was 16.8 Most common age was 14 70% were juveniles	Average age was 26.8 Most common age was 24 31% were juveniles

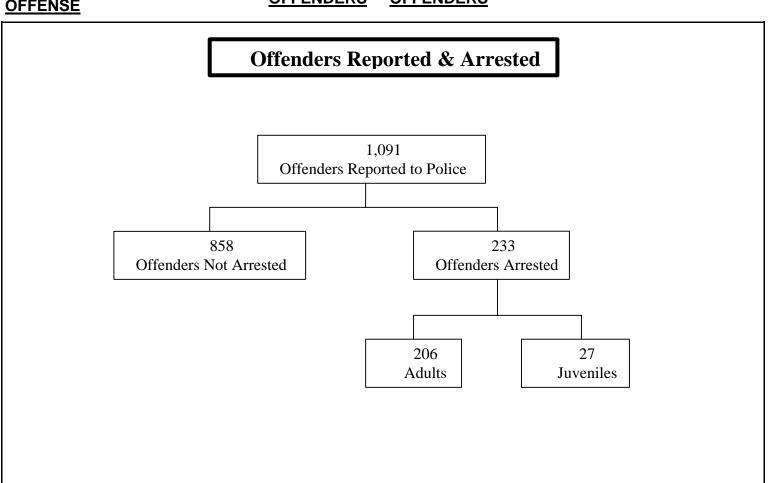
Sexual Assaults - Offender Status by Offenses Reported

<u>OFFENSE</u>		<u>ULT</u> NDERS	JUVEN OFFEND	
Forcible Rape	29	%	17 '	%
Forcible Sodomy	6	%	16 '	%
Sexual Assault With An Object	13	%	17 '	%
Forcible Fondling	37	%	39 '	%
Statutory Rape	12	%	11 '	%
Incest	3	%	1 '	%

<u>ADULT</u> **OFFENDERS**

JUVENILE OFFENDERS

OFFENSE



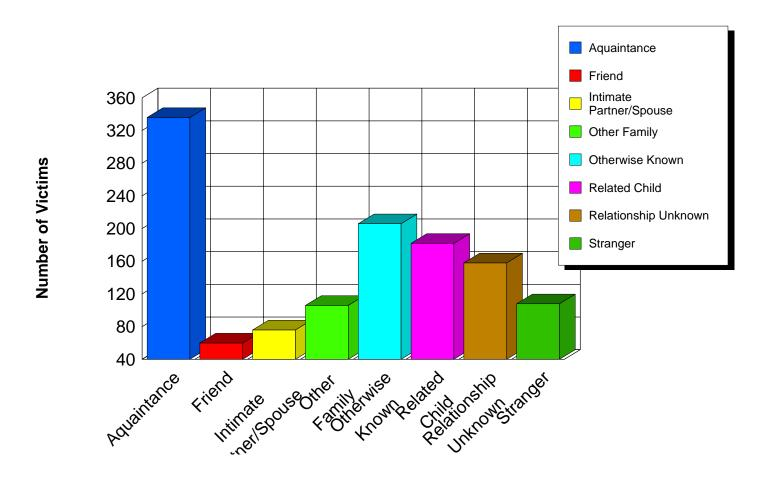
Sexual Assaults - Adult vs. Juvenile Victims

OFFENSE	ADULT VICTIMS	JUVENILE VICTIMS
Forcible Fondling	25 %	43 %
Forcible Rape	47 %	18 %
Forcible Sodomy	10 %	7 %
Incest	1 %	3 %
Sexual Assault With An Object	17 %	12 %
Statutory Rape	0 %	17 %

OFFENDER WAS	ADULT VICTIMS	JUVENILE VICTIMS
NOT RELATED to Victim	91%	71%
RELATED to Victim	9%	29%

Sexual Assault - Victim's Relationship to Offender

2003



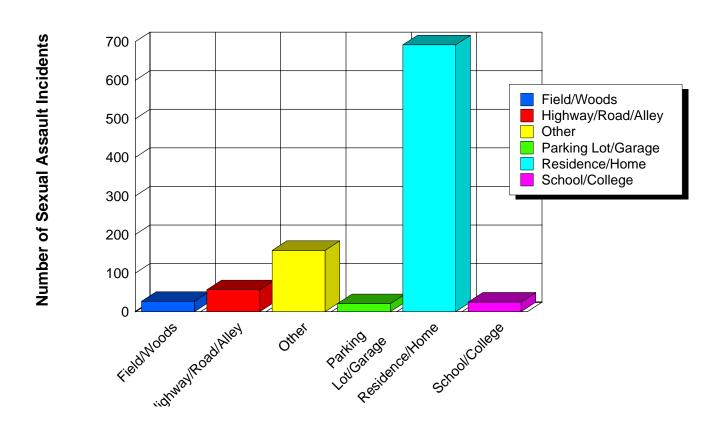
NOTE

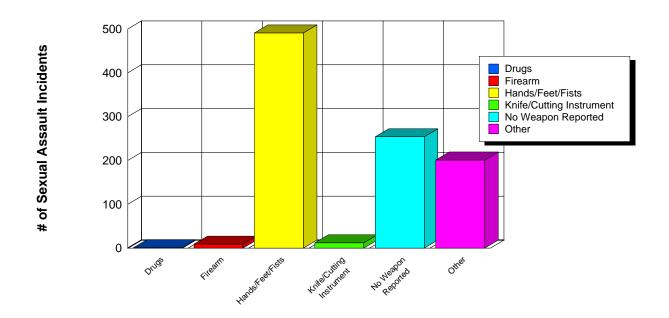
Related Child includes child, grandchild, stepchild, child of boyfriend/girlfriend and child of intimate partner. Intimate Partner/Spouse includes spouse, ex-spouse, cohabitating partner, boyfriend/girlfriend, estranged spouse, intimate partner and homosexual partner.

Other Family includes parent, in-law, sibling, grandparent, stepparent, stepsibling and parent.

Otherwise Known includes employer, employee, babysittee, other household member, neighbor and otherwise known.

Sexual Asault - Location





Hate/Bias Crimes

2003

Bias incidents having a racial, religious, ethnic, sexual or gender component as well as crimes against individuals with a handicap, manifest themselves in a wide spectrum of criminal activities. These bias incidents jeopardize the active and open pursuit of freedom and opportunity. They attack our citizens based on their race, religion, ethnic heritage sexual orientation, handicap, political affiliation or gender. Closely linked to such heritage are individual values, beliefs and identities which are constitutionally protected and are challenged by bias motivated crimes. Not only is the person who is personally touched by these offenses victimized, but the entire class of individual residing in the community is affected, as well as damaging the basic fabric of society.

In response to a growing concern about such crimes, the President, on April 23, 1990 signed into law the "Hate Crime Statistics Act of 1990", which required the Attorney General to establish guidelines and collect, as part of the UCR program, data "...about crimes that manifest evidence of prejudice based on race, religion, sexual orientation or ethnicity..." Disability was added to the act in 1997.

West Virginia also recognizes the right for its citizens to be "... free from any violence, or intimidation by threat of violence committed against their persons or property because of their race, color religion, ancestry, national origin, political affiliation or sex."§61-6-2 also states that "if any person does by force or threat of force, willfully injure, intimidate or interfere with or attempt to injure, intimidate or interfere with, or oppress or threaten any other person in the free exercise or enjoyment of any right or privilege secured to him or her... or ... if any person conspires with another person conspires with another person or persons to willfully injure, oppress threaten or intimidate or interfere with any citizen... and in willful furtherance thereof to assemble with one or more persons for the purpose of teaching any technique or means capable of causing property damage, bodily injury or death when such person or persons intend to employ such techniques or means to violate... they shall be guilty of a felony."

Hate crimes are not separate distinct crimes, but rather "traditional" offenses motivated by an offender's bias. For example, an offender may commit an assault because of his/her bias against the victim's race, religion, sexual orientation, ethnicity/national origin, disability, gender or political affiliation. So it's not necessary to list these offenses in a new crime category. Hate crime data is obtained by collecting additional information about crimes currently being reported to the UCR program, with the bias motivations being specifically addressed. Because of the difficulty in determining an offender's subjective motivation in the commission of a crime, bias is to be reported only after law enforcement investigation revealed sufficient evidence that offender's actions were motivated, in whole or in part, in bias.

These reports summarize the hate/bias incidents in West Virginia <u>as reported to law enforcement</u>.

Agencies Reporting Hate Crimes By Bias Motivation

	Ethnicity/ National Origin	Gender Bias	Political Affiliation Bias	Racial Bias	Religious Bias	Sexual Orientatio n Bias	Total
Barboursville PD				1			1
Beckley PD				1	1		2
Berkeley Co SO					1		1
Fayette Co SO				2			2
Fayetteville PD				1			1
Huntington PD				4	1	5	10
Kanawha Co SO			4	1		1	6
Logan SP				1			1
Marion Co SO				1			1
Marshall Univ Police					1		1
Mercer Co SO				1			1
Monongalia Co SO				1			1
Morgantown PD		1					1
New Martinsville PD	1						1
Ohio Co SO		1					1
Parkersburg PD				1			1
Parsons SP		2					2
Preston Co SO						1	1
South Charleston PD				1			1
Westover PD				1			1
Total	1	4	4	17	4	7	37

Location of Hate Crime Incidents By Bias Motivation

	Ethnicity/ National	Gender Bias	Political Affiliation	Racial Bias	Religious Bias	Sexual Orientati	Total
Drug Store/Doctors Office/Hospital						1	1
Field/Woods						1	1
Highway/Road/Alley		1		2		2	5
Hotel/Motel/Etc.			1				1
Other/Unknown	1		1	3		1	6
Parking Lot/Garage				3			3
Residence/Home			2	7	2	2	13
Restaurant		2		1			3
School/College		1			2		3
Service/Gas Station				1			1

	Ethnicity/ National	Gender Bias	Political Affiliation	Racial Bias	Religious Bias	Sexual Orientati	Total
Total	1	4	4	17	4	7	37

Number of Incidents by Bias Motivation and Type of Offense

		Crimes Ag Persons	gainst			Crimes Against Property						Total	
		Forcible Rape	Intimidation	Simple Assault	Total	All Other Larceny	Burglary/Bre aking & Entering	Destruction/ Damage/Van dalism of Property	Motor Vehicle Theft	Shoplifting	Theft From Motor Vehicle	Total	
Ethnicity/N ational Origin Bias	Anti-Hispani c			1	1								1
	Total			1	1								1
Gender Bias	Sexual Bias	1	1	2	4								4
	Total	1	1	2	4								4
Political Affiliation Bias	Political Affiliation Bias						1	1	1	1		4	4
	Total						1	1	1	1		4	4

		Crimes Ag Persons	gainst			Crimes Against Property							
		Forcible Rape	Intimidation	Simple Assault	Total	All Other Larceny	Burglary/Bre aking & Entering	Destruction/ Damage/Van dalism of Property	Motor Vehicle Theft	Shoplifting	Theft From Motor Vehicle	Total	
Racial Bias	Anti-Black		5	2	7		1	1			1	3	10
	Anti-White			4	4			2			1	3	7
	Total		5	6	11		1	3			2	6	17
Religious Bias	Anti-Islamic (Moslem)		1		1								1
	Anti-Multi-R eligious Group			1	1								1
	Anti-Other Religion						1					1	1
	Anti-Protest ant										1	1	1
	Total		1	1	2		1				1	2	4
Sexual Orientatio n Bias	Anti-Female Homosexua I (Lesbian)					1	3		1			5	5

		Crimes Ag Persons	ainst			Crimes Against Property							
		Forcible Rape	Intimidation	Simple Assault	Total	All Other Larceny	Burglary/Bre aking & Entering	Destruction/ Damage/Van dalism of Property	Motor Vehicle Theft	Shoplifting	Theft From Motor Vehicle	Total	
Sexual Orientatio n Bias	Anti-Homos exual (Gays and Lesbians)			1	1								1
	Anti-Male Homosexua I (Gay)		1		1								1
	Total		1	1	2	1	3		1			5	7
Total		1	8	11	20	1	6	4	2	1	3	17	37

Incidents, Offenses, Known Offenders and Victims by Bias Motivation

BIAS MOTIV	ATION	INCIDENTS	OFFENSES	KNOWN OFFENDERS VICTIMS		
Ethnicity/Na	tional Origin	1	1	1	1	
	Anti-Hispanic	1	1	1	1	
Gender		4	4	4	4	
	Sexual Bias	4	4	4	4	
Political Affi	liation	4	8	6	8	
	Political Affiliation Bias	4	8	6	8	
Race		17	36	31	36	
	Anti-Black	10	24	22	24	
	Anti-White	7	12	9	12	
Religion		4	5	3	5	
	Anti-Islamic (Moslem)	1	1	1	1	
	Anti-Multi-Religious Group	1	2	2	2	
	Anti-Other Religion	1	1	0	1	
	Anti-Protestant	1	1	0	1	
Sexual Orier	ntation	7	9	5	9	
	Anti-Female Homosexual (Lesbian)	5	6	2	6	
	Anti-Homosexual (Gays and Lesbians)	1	2	2	2	
	Anti-Male Homosexual (Gay)	1	1	1	1	
TOTAL		37	6	3 50	63	

APPENDIX Offense Definitions

The national UCR Program collects and reports crime incident data for the Nation, states, counties, and cities, through NIBRS and the state programs such as WVIBR. Essential to the maintenance of uniform and consistent data is the utilization of standard definitions of the offenses which are set forth and explained on the following pages.

The definitions, which were developed for NIBRS and WVIBR, are not meant to be used for charging persons with crimes. To the contrary, they are meant to be "receptacles" or "pigeonholes" for reporting crimes that are committed throughout the United States. The purpose for UCR, as developed by law enforcement, is to provide a "common denominator" language which transcends varying local and state laws. State statutes and local ordinances must be very specific in defining crimes so that persons facing prosecution will know the exact charges being placed against them. On the other hand, the definitions used in the NIBRS and WVIBR are generic in order not to exclude varying state and Federal statutes relating to the same type of crime.

Accordingly, the offense definitions in NIBRS are based on the common law definitions found in *Black's Law Dictionary*, as well as those used in the *Uniform Crime Reporting Handbook* and the NCIC Uniform Offense Classifications. Since most state statutes are also based on the common law definitions, even though they may vary as to specifics, most should fit into the corresponding NIBRS and WVIBR offense classifications.

State statute definitions may cross the NIBRS definitions and vice versa. In these cases, the non-conforming offenses should be reported according to their NIBRS offense classifications. For example, some states have "larceny" statutes which are so broadly worded they include the crime of embezzlement. If an embezzlement, as defined in NIBRS, is perpetuated within such a state, it should be reported to the FBI as Embezzlement, not Larceny/Theft, even though the offender is charged locally with larceny.

There are 22 Group "A" crime categories made up of 46 Group "A" offenses. The crime categories are listed below in alphabetical order. Immediately following the name of each category is an indication of whether it involves a "Crime Against Person", "Crime Against Property" or "Crime Against Society." For purposes of this report, violent crimes are murder and nonnegligent manslaughter, forcible sex offenses, assault offenses, kidnapping/abduction and robbery.

NIBRS/WVIBR GROUP A OFFENSE DEFINITIONS

1. Arson (Crime Against Property)

Definition: To unlawfully and intentionally damage, or attempt to damage, any real or

personal property by fire or incendiary device.

2. Assault Offense (Crime Against Person)

Definition: An unlawful attack by one person upon another.

[Note: By definition, there can be no "attempted" assaults, only "completed" assaults.]

(a) Aggravated Assault

Definition: An unlawful attack by one person upon another wherein the offender uses a

weapon or displays it in a threatening manner, or the victim suffers obvious severe or aggravated bodily injury involving apparent broken bones, loss of teeth, possible internal injury, severe laceration, or loss of consciousness.

[Note: For purposes of Aggravated Assault reporting, a "weapon" is a commonly known weapon (a gun, knife, club, etc.) or any other item which, although not usually thought of as a weapon,

becomes one when used in a manner that could cause the types of severe bodily injury described in the above definition.

A "severe laceration" is one which should receive medical attention.

A "loss of consciousness" must be the direct result of force inflicted on the victim by the offender.]

(b) Simple Assault

Definition: An unlawful physical attack by one person upon another where neither the

offender displays a weapon, nor the victim suffers obvious severe or aggravated bodily injury involving apparent broken bones, loss of teeth, possible internal

injury, severe laceration, or loss of consciousness.

(c) Intimidation

Definition: To unlawfully place another person in reasonable fear of bodily harm through

the use of threatening words and/or other conduct, but without displaying a

weapon or subjecting the victim to actual physical attack.

[Note: This offense includes stalking]

3. Bribery (Except "Sports Bribery") (Crime Against Property)

Definition: The offering, giving, receiving, or soliciting of anything of value (i.e., a bribe,

gratuity, or kickback) to sway the judgment or action of a person in a position of

trust or influence.

[Note: If the bribery involves changing the outcome of a sporting contest or event, it is reported under Gambling Offenses as Sports Tampering, not Bribery.]

4. Burglary/Breaking and Entering (Crime Against Property)

Definition: The unlawful entry into a building or other structure with intent to commit a

felony or theft.

[Note: An unlawful entry can be made with or without force. Forced entry is where force of any degree or a mechanical contrivance of any kind (e.g., passkey or skeleton key is used to unlawfully enter a building or other structure. An unforced entry is one where the unlawful entry is achieved through an unlocked door or window.]

5. Counterfeiting/Forgery (Crime Against Property)

Definition: The altering, copying, or imitation of something without authority or right, with

the intent to deceive or defraud by passing the copy or thing altered or imitated as that which is original or genuine: or the selling, buying, or possession of an altered, copied, or imitated thing with the intent to deceive or defraud.

6. Destruction/Damage/Vandalism of Property (Except "Arson") (Crime Against Property)

Definition: To willfully or maliciously destroy, damage, deface, or otherwise injure real or

personal property without the consent of the owner or the person having

custody or control of it.

[Note: This offense is reported <u>only if</u> the reporting agency deems that substantial injury to property has occurred. This offense includes a broad range of injury to property, i.e., from deliberate, extensive destruction at one extreme to mischievous, less extensive damage to the other extreme. It does not include destruction or damage to property caused by the crime of Arson. Incidental damage (e.g., a forced door, broken window, dynamited safe, etc. resulting from another offense (e.g., Burglary, Assault, Homicide, Larceny, Robbery, etc.) is also reported

in this offense category if the reporting agency deems the amount of damage to be <u>substantial</u>. However, for the crime of Arson, incidental damage resulting from fighting the fire is included as part of the loss caused by burning.]

7. Drug/Narcotic Offenses (Except "Driving Under the Influence") (Crimes Against Society)

Definition: The violation of the laws prohibiting the production, distribution, and/or use of

certain controlled substances and the equipment or devices utilized in their

preparation and/or use.

(a) Drug/Narcotic Violation

Definition: The unlawful cultivation, manufacture, distribution, sale, purchase, use,

possession, transportation, or importation of any controlled drug or narcotic

substance.

(b) Drug Equipment Violation

Definition: The unlawful manufacture, sale, purchase, possession, or transportation of

equipment or devices utilized in preparing and/or using drugs or narcotics.

8. Embezzlement (Crime Against Property)

Definition: The unlawful misappropriation by an offender to his/her own use or purpose, of

money, property, or some other thing of value entrusted to his/her care, custody,

or control.

Extortion/Blackmail (Crime Against Property)

Definition: To unlawfully obtain money, property, or any other thing of value, either tangible

or intangible, through the use or threat of force, misuse of authority, threat of criminal prosecution, threat of destruction of reputation or social standing, or

through other coercive means.

10. Fraud Offenses (Except "Counterfeiting/Forgery" and "Bad Checks") (Crimes Against Property)

Definition: The intentional perversion of the truth for the purpose of inducing another

person or other entity in reliance upon it to part with some thing of value or to

surrender a legal right.

(a) False Pretenses/Swindle/Confidence Game

Definition: The intentional misrepresentation of existing fact or condition, or the use of

some other deceptive scheme or device, to obtain money, goods, or other

things of value.

(b) Credit Card/Automatic Teller Machine Fraud

Definition: The unlawful use of a credit (or debit) card or automatic teller machine for

fraudulent purposes.

(c) Impersonation

Definition: Falsely representing one's identity or position and acting in the character or

position thus unlawfully assumed, to deceive others and thereby gain profit or

advantage, enjoy some right or privilege, or subject another person or entity to an expense, charge, or liability which would not have otherwise been incurred.

(d) Welfare Fraud

Definition: The use of deceitful statements, practices, or devices to unlawfully obtain

welfare benefits.

(e) Wire Fraud

Definition: The use of an electric or electronic communications facility to intentionally

transmit a false and/or deceptive message in furtherance of a fraudulent activity.

11. Gambling Offenses (Crimes Against Society)

Definition: To unlawfully bet or wager money or something else of value; assist, promote,

or operate a game of chance for money or some other stake; possess or transmit wagering information; manufacture, sell, purchase, possess, or

transport gambling equipment, devices, or goods; or tamper with the outcome of

a sporting event or contest to win a gambling advantage.

(a) Betting/Wagering

Definition: To unlawfully stake money or something else of value on the happening of an

uncertain event or on the ascertainment of a fact in dispute.

(b) Operating/Promoting/Assisting Gambling

Definition: To unlawfully operate, promote, or assist in the operation of a game of chance,

lottery, or other gambling activity.

[Note: This offense includes bookmaking, numbers running, transmitting wagering information,

etc.]

(c) Gambling Equipment Violations

Definition: To unlawfully manufacture, sell, buy, possess, or transport equipment, devices,

and/or goods, used for gambling purposes.

(d) Sports Tampering

Definition: To unlawfully alter, meddle in, or otherwise interfere with a sporting contest or

event for the purpose of gaining a gambling advantage.

[Note: This offense includes engaging in bribery for gambling purposes. For example, if a jockey was bribed to lose a horse race, it would be reported as Sports Tampering, not Bribery.]

Homicide Offenses (Crimes Against Persons)

Definition: The killing of one human being by another.

(a) Murder and Nonnegligent Manslaughter

Definition: The willful (nonnegligent) killing of one human being by another.

[Note: "Assault to Murder" and "Attempted Murder" are reported as Aggravated Assault.]

(b) Negligent Manslaughter

Definition: The killing of another person through negligence.

(c) Justifiable Homicide (not a crime)

Definition: The killing of a perpetrator of a serious criminal offense by a peace officer in the

line of duty; or the killing, during the commission of a serious criminal offense, of

the perpetrator by a private individual.

[Note: A "serious criminal offense" is a felony or high misdemeanor. The crime that was being committed when the justifiable homicide took place must be reported as a separate incident, therefore, justifiable homicide cases involve two incidents rather than one.]

13. Kidnaping/Abduction (Crime Against Person)

Definition: The unlawful seizure, transport, and/or detention of a person against his/her will,

or of a minor without the consent of his/her custodial parent(s) or legal guardian.

[Note: Kidnaping/Abduction includes hostage-taking.]

14. Larceny/Theft (Crime Against Property)

Definition: The unlawful taking, carrying, leading, or riding away of property from the

possession, or constructive possession, of another person.

(a) Pocket-picking

Definition: The theft of articles from another person's physical possession by stealth where

the victim usually does not become immediately aware of the theft.

(b) Purse-snatching

Definition: The grabbing or snatching of a purse, handbag, etc., from the physical

possession of another person.

[Note: If more force is used than is actually necessary to snatch the purse form the grasp of the person, or if the victim resists the theft in any way, then a strong-arm Robbery occurred, rather than Purse-snatching.]

(c) Shoplifting

Definition: The theft, by someone other than an employee of the victim, of goods or

merchandise exposed for sale.

(d) Theft From Building

Definition: A theft from within a building which is either open to the general public or where

the offender has legal access.

(e) Theft From Coin-Operated Machine or Device

Definition: A theft from a machine or device which is operated or activated by the use of

coins.

(f) Theft From Motor Vehicle

Definition: The theft of articles from a motor vehicle, whether locked or unlocked.

(g) Theft of Motor Vehicle Part or Accessories

Definition: The theft of any part or accessory affixed to the interior or exterior of a motor

vehicle in a manner in which would make the item an attachment of the vehicle

or necessary for its operation.

(h) All Other Larceny

Definition: All thefts which do not fit in any of the definition of the specific subcategories of

Larceny/Theft listed above.

[Note: This subcategory includes thefts from fenced enclosures, boats and airplanes. Thefts of animals, lawn mowers, lawn furniture, hand tools and farm and construction equipment are also included where no break-in of a structure was involved.]

15. Motor Vehicle Theft (Crime Against Property)

Definition: The theft of a motor vehicle.

[Note: A "motor vehicle" is defined for UCR purposes as a self-propelled vehicle that runs on land surface and not on rails and which fits in one of the following property descriptions: One offense is counted for each vehicle stolen.]

- **Automobiles**-Sedans, coupes, station wagons, convertibles, taxicabs, or other similar motor vehicles which serve the primary purpose of transporting people.
- Buses-Motor vehicles which are specifically designed (but not necessarily used) to transport groups of people on a commercial basis.
- Recreational Vehicles-Motor vehicles which are specifically designed (but not necessarily used) to transport people and also provide them temporary lodging for recreational purposes.
- Trucks-Motor vehicles which are specifically designed (but not necessarily used) to transport cargo on a commercial basis.
- Other Motor Vehicles-Any other motor vehicles (e.g., motorcycles, motor scooters, trail bikes, ATV's, mopeds, snowmobiles, golf carts) whose primary purpose is to transport people.

16. Pornography/Obscene Material (Crime Against Society)

Definition: The violation of laws or ordinances prohibiting the manufacture, publishing,

sale, purchase, or possession of sexually explicit material, e.g., literature,

photographs, etc.

17. Prostitution Offenses (Crimes Against Society)

Definition: To unlawfully engage in or promote sexual activities for profit.

(a) Prostitution

Definition: To unlawfully engage in sexual relations for profit.

[Note: This offense includes prostitution by both males and females.]

(b) Assisting or Promoting Prostitution

Definition: To solicit customers or transport persons for prostitution purposes; to own,

manufacture, or operate a dwelling or other establishment for the purpose of providing a place where prostitution is performed; or to otherwise assist or

promote prostitution.

18. Robbery (Crime Against Property)

Definition:

The taking or attempting to take, anything of value under confrontational circumstances from the control, custody, or care of another person by force or threat of force or violence and/or by putting the victim in fear of immediate harm.

[Note: Because some type of assault is an element of the crime of Robbery, an assault is not reported as a separate crime as long as it was performed in furtherance of the robbery. However, if the injury results in death, a Homicide Offense is reported. The "victims" of a robbery include not only the persons or other entities (businesses, financial institutions, etc.) from whom the property was taken (or attempted to be taken), but also those persons toward whom the robber(s) directed force or threat of force in perpetrating the offense. Therefore, although the primary victim in a bank robbery would be the "Financial Institution", the teller toward whom the robber pointed a gun and made a demand is also reported as a victim.

19. Sex Offenses, Forcible (Crimes Against Persons)

Definition: Any se

Any sexual act directed against another person, either male or female, forcibly and/or against that person's will; or not forcibly or against that person's will where the victim is incapable of giving consent.

(a) Forcible Rape (Except "Statutory Rape")

Definition:

The carnal knowledge of a person forcibly, either male or female and/or against that person's will; or not forcibly or against that person's will where the victim is incapable of giving consent because of his/her temporary or permanent mental or physical incapacity.

[Note: If force was used or threatened, the crime is classified as Forcible Rape regardless of the age of the victim or the relationship to the offender. If force was used or threatened and the victim was under the statutory age of consent or related to the offender within the degrees where marriage is prohibited, the crime is classified as Statutory Rape or Incest, respectively. Temporary mental or physical incapacity includes drug facilitated sexual assaults.]

(b) Forcible Sodomy

Definition:

Oral or anal sexual intercourse with another person, either male or female, forcibly and/or against that person's will; or not forcibly and/or against that person's will where the victim is incapable of giving his/her consent because of his/her youth or because of his/her temporary or permanent mental or physical incapacity.

(c) Sexual Assault With An Object

Definition:

To use an object or instrument to unlawfully, penetrate, however slightly, the genital or anal opening of the body of another person (either male or female) forcibly and/or against his/her will; or not forcibly and/or against his/her will where the victim is incapable of giving his/her consent because of his/her youth or because of his/her temporary or permanent mental or physical incapacity.

[Note: An "object" or "instrument" is anything used by the offender other than the offender's genitalia. Examples are a finger, bottle, handgun, stick, etc.]

(d) Forcible Fondling

Definition:

The touching of the private body parts of another person, either male or female, for the purpose of sexual gratification, forcibly and/or against that person's will; or not forcibly and/or against that person's will where the victim is incapable of giving consent because of his/her youth or because of his/her temporary or permanent mental or physical incapacity.

[Note: Forcible fondling includes "indecent liberties" and "child molesting". Because Forcible Fondling is an element of Forcible Rape, Forcible Sodomy, and Sexual Assault With An Object, it should be reported only if it is the **sole** forcible sex offense committed against the victim.]

20. Sex Offenses, Nonforcible (Except "Prostitution Offenses")

(Crimes Against Persons)

Definition: Unlawful, nonforcible sexual intercourse.

(a) Incest

Definition: Nonforcible sexual intercourse between persons who are related to each other

within the degrees wherein marriage is prohibited by law.

(b) Statutory Rape

Definition: Nonforcible sexual intercourse with a person who is under the statutory age of

consent.

[Note: If force was used or threatened or the victim was incapable of giving consent because of his/her youth or mental impairment, either temporary or permanent, the offense should be classified as Forcible Rape, not Statutory Rape.]

21. Stolen Property Offenses (Crimes Against Property)

Definition: Receiving, buying, selling, possessing, concealing, or transporting any property

with the knowledge that it has been unlawfully taken, as by burglary,

embezzlement, fraud, larceny, robbery, etc. Examples include Areceiving or transferring stolen goods, receiving or dispensing of property stolen in another

state.@

22. Weapon Law Violations (Crimes Against Society)

Definition: The violation of laws or ordinances prohibiting the manufacture, sale, purchase,

transportation, possession, concealment, or use of firearms, cutting instruments,

explosives, incendiary devices, or other deadly weapons.

GROUP B OFFENSES

There are 11 Group B offense categories and they encompass all of the crimes which are not Group A offenses, with the exception of most traffic offenses. Only arrestee data (or Group B Arrest Reports) need to be reported for Group B Crimes.

Bad Checks

Definition: Knowingly and intentionally writing and/or negotiating checks drawn against

insufficient or nonexistent funds.

Curfew/Loitering/Vagrancy Violations

Definition: The violation of a court order, regulation, ordinance, or law requiring the

withdrawal of persons from the streets or other specified areas; prohibiting persons from remaining in an area or place in an idle or aimless manner; or prohibiting persons from going from place to place without visible means of

support.

Disorderly Conduct

Definition: Any behavior that tends to disturb the public peace or decorum, scandalize the

community, or shock the public sense of morality.

Diving Under the Influence

Definition: Driving or operating a motor vehicle or common carrier while mentally or

physically impaired as the result of consuming an alcoholic beverage or using a

drug or narcotic.

Drunkenness

Definition: To drink alcoholic beverages to the extent that one's mental faculties and

physical coordination are subsequently impaired.

Family Offenses

Definition: Unlawful, nonviolent acts by a family member (or legal guardian) which threaten

the physical, mental, or economic well-being or morals of another family

member and which are not classified as other offenses, such as Assault, Incest,

Statutory Rape, etc.

Liquor Law Violations

Definition: The violation of laws or ordinances prohibiting the manufacture, sale, purchase,

transportation, possession, or use of alcoholic beverages.

Peeping Tom

Definition: To secretly look through a window, doorway, keyhole, or other aperture for the

purpose of voveurism.

Runaway

Definition: A person under the age of 18 years of age who has left home without the

permission of his/her parent(s) or legal guardian.

Trespass of Real Property

Definition: To unlawfully enter land, a dwelling, or other real property.

All Other Offenses

Definition: All crimes which are not Group A offenses and not included in one of the

specifically named Group B crime categories listed above.